
# MAY 1998 £2.75 × 2

# **Propagation Special**



AOR's latest hand-held scanner

### **WORLD EXCLUSIVE**

See the first pictures in *SWM!* 







# Top Receiver IC-R8500 now even better with PC remote software option!

You wanted to hear everything that's going down on the streets and the IC-R8500 lets you do that, and the rest! This fabulous receiver covers 100kHz~2GHz in all modes and includes IF shift, APF, AND NOW direct RS-232C computer compatability, thanks to a totally new software option that allows radio operation via your PC keyboard. The IC-R8500 appeals to professionals and serious listeners who demand top performance, but - at respectable prices.



- Wide 100kHz~2GHz coverage
- 10Hz resolution
- Superior, all-mode Rx
- SSB(USB,LSB), CW, AM, FM and WFM
- Also CW,AM and FM narrows


- IF shift and APF standard
- Noise-blanker
- Selectable AGC functions
- Compact size 287 x 112 x 309 (mm)
- RF attenuator
- Large, easy-to-read function display

- 1000 memory channels
- RS232C interface
- Versatile scanning
- Selectable tuning steps
- 3 different antenna connections
- S-meter squelch





Icom (UK) Ltd. Sea Street Herne Bay Kent CT6 8LD. Telephone: 01227 741741. Fax: 01227 741742. internet: http://www.icomuk.co.uk e-mail: icomsales@icomuk.co.uk



### **ALINCO DJ-X10E**

- RECEIVES 100kHz 2000MHz
- MULTI MODE RECEPTION
- 1200 MEMORY CHANNELS
- ◆ CHANNEL SCOPE SPECTRUM ANALYSER
   ◆ CHANNEL SCOPE PEAK SEARCH
- ADVANCED SCANNING FEATURES
- USER FRIENDLY FEATURES
- LARGE CLEAR ILLUMINATED DISPLAYTIMER FUNCTIONS
- BATTERY SAVE FACILITY SQUELCH CONTROL
- STYLISH CABINET WITH LARGE SPEAKER
- A SUPER SENSITIVE RECEIVER
- DUAL VFOs
- FACILITIES FOR CLONING ANOTHER SET
- BUILT IN 24 HOUR CLOCK
- DISPLAY CONTRAST CONTROL
- LOW BATTERY ALARM
- SWITCHABLE ATTENUATOR
- SELECTABLE CONTROL BEEP TONE
- KEYPAD LOCK CONTROL

### DJ-X10E includes FREE

- MAINS DROP IN CHARGER
- NICAD BATTERY PACK 4.8V DC 700mAH NiCad battery
- BELT CLIP
- CARRYING STRAP
- FLEXIBLE LOW PROFILE ANTENNA

### OPTIONAL EXTRÂS

EBC-6 ......Mobile Mounting Bracket .....£12.95 EME-6 ......Earphone ......

### **YUPITERU MVT 3300**

An exciting new handheld FREQUENCY:
66 - 88MHz 30 but at a price you can afford! The receiver has "breathtaking performance" ensuring this set is destined to be a number one seller



- 66 88MHz 300 470MHz 108 -170MHz 806 - 1000MHz
- MODES: AM/NFM
- STEPS: 5, 6.25, 10, 12.5, 25kHz
- MEMORIES: 200
- BAND MEMORIES: 10 (user re-programmable)

  • PRIORITY CHANNELS: 10
- SCANISEARCH SPEED: 30 per sec
- POWER: Requires
- 4 x AA batteries
- SUPPLIED WITH: Antenna, Earpiece, Carrying Strap and built-in Desk Stand



Send SAE 4 x 1st Class stamps to receive our latest catalogue & FRIEE sample copy of RadioActive magazine [back issue]

# 10 reasons

- We offer FRIENDLY expert advice
- We will ENDEAVOUR to price match
- We hold LARGE stocks
- We offer SAME DAY despatch
- We give a NO-QUIBBLE quarantee
- We carry full spares back-up
- We have IN-HOUSE SERVICE facilities
- We are UK DISTRIBUTORS for Yupiteru
- We have been established 28 YEARS!
- All our SCANNERS are CE approved

**DEALERS!** - for further details contact **Phil Jeffery** 

in our TRADE DEPARTMENT Intl (0044) 1705 698113 Intl (0044) 1705 690626



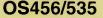
# Got Opto? Now is the time to get it!

**Innovative Products** For A Modern **Planet** 

**Xplorer** 



### R11 Test Receiver:





### Optolinx Universal Interface:

3000A+





- Cub, M1, 3000APlus:



**R11** 





hile on the job or just having fun, take along an Optoelectronics product and experience an entire world of wireless communications.

If you need to calibrate a radio oscillator or just find frequencies around town, you will always be prepared with an **Optoelectronics** product. Experience the performance of Test Receivers, Frequency Counters. Computer Control interfaces as so many professional technicians and hobbyist alike have relied upon to get the job done.

www. optoelectronics. com

5821 NE 14th Avenue • Ft. Lauderdale, FL 33334 EMail• sales@optoelectronics.com

### HAYDON COMMUNICATIONS

132 High Street • Middlesex • HA8 7EL Telephone: 0181•951•5781 Fax: 0181•951•5782


### NEVADA COMMUNICATIONS

189 London Rd. • Portsmouth • Hampshire • PO2 9AE Telephone: (01705) 662154 Fax: (01705) 690626

### WATERS & STANTON ELECTRONICS

22 Main Rd. • Hockley • Essex • SS5 4QS Telephone: (01702) 206835 Fax: (01702) 205843

### May 1998 Issue



### **Broadcast**

- 10 Bandscan America
- 11 LM&S

### **Propagation Special**

- 39 NVIS Propagation Jacques d'Avignon VE3VIA
- 44 Propagation Forecast Jacques d'Avignon VE3VIA
- 45 Propagation Extra Kevin Nice G7TZC
- 48 Solar Flux & SSN Jacques d'Avignon VE3VIA
- 52 Field Radios & Jungle Operation Mr A.J. Martin
- 61 HF Broadcasting & The Solar Cycle lan Liston-Smith G4JQT

33

5

84

83

73 98 100

### features

- 20 Small Loop Antennas Building & Deploying - Part 2 Joe Carr K4IPV
- 33 What Makes A Landmark? John Wilson G3PCY
- 67 Well Kept Wartime Secret Eric Westman
- 75 A Half Wave UHF Antenna For Hand-Held Scanners

Andrew Howlett G1HBE

### egular colum

- cgalai (				
Airband	86	Editorial	9	Rallies
Amateur Bands Round-up	77	Info in Orbit	89	Satellite TV News
Bandscan America	10	LM&S	11	SSB Utility Listening
Book Profiles	54	MilAir	88	Subscription Offer
Book Store	96	Next Month	64	Trading Post
Communiqué	4	Order Form	99	What's in PW
Competition	28	Propagation Extra	45	
Decode	80	Propagation Forecast	44	
DXTV	78	QSL	8	8 9
			-	

WIN TICKETS TO THE INTERNATIONAL AIR TATTOO - PAGE 2

Vol. 56 Issue 5 April 1998 ISSN 0037-4261 **ON SALE APRIL 23** Next issue on sale May 28

### EDITOR:

Dick Ganderton, C. Eng., MIEE, G8VFH

### ASSISTANT EDITOR

Kevin Nice, BRS95787, G7TZC **NEWS AND PRODUCTION:** 

Zoë Crabb

ART EDITOR:

Steve Hunt PAGE LAYOUTS/SCANNING:

Paul Blachford

### EDITORIAL

Arrowsmith Court, Station Approach, Broadstone,

Dorset BH18 8PW Telephone: (01202) 659910 Facsimile: (01202) 659950

If you wish to send E-mail to anyone at SWM then our

Internet domain name is: pwpub.demon.co.uk Simply add the forename of the

person you wish to contact. For example: dick@pwpub.demon.co.uk

> **BOOKS & SUBSCRIPTIONS** ALL ORDERS

Michael Hurst (01202) 659930 (Out-of-hours service by answering

machine) ADVERTISEMENT DEPARTMENT

(Broadstone)

ADVERTISING SALES: Chris Steadman MBIM

ADVERTISEMENT PRODUCTION: Carol Trevartor

ADVERTISEMENT TYPESETTING: Peter Eldrett

> Telephone: (01202) 659920 Facsimile: (01202) 659950

ADVERTISEMENT MANAGER Roger Hall G4TNT PD Box 948, London SW6 2DS

Telephone: 0171-731 6222 Facsimile: 0171-384 1031 Mobile: (0585) 851385

### © PW PUBLISHING LTD. 1998.

© PW PUBLISHING LTD. 1998.

Oppright in all drawings, photographs and articles published in Short Wave Magazine fully protected and reproduction or imitation in whole or in part is expressly forbiddin. All reasonals per percautions are taken by Short Wave Magazine to ensure that the advice and data given to our readers is reliable. We cannot accept legal responsibility for it. Prices are those current as we go to press. Short Wave Magazine, USPS No. 006996; is published monthly for £30 (UK) per year by PW Publishing Ltd., Arrowsmith Court, Station Approach, Broadstone, Dorse £1H 8 PW. Second Class Postage paid at South Hackensack.
Postmaster, Send USA address changes to Royal Mail International, ¿Co Yollowstone International, 2375 Pratt Boulevard, Elk Grove Village, it. 50007-9597.

DISCLAIMER, Short Wave Magazine wishes in no way to either condone, or encourage, listeners to monitor frequencies and services which are prohibited by law. We respectfully refer you all to both the Wireless Teligraphy Act 1949, and the Interception of Communications Act 1935. Some of the products offered for sale in advertisements in this magazine may have been obtained from abroad or from unauthorised sources. Short Wave Magazine advises readers contemplating mail order to enquire whether the products are suitable for use in the UK and have full after-sales back-up available. The Publishers of Short Wave Magazine

wish to point out that it is the responsibility of readers to ascertain the legality or otherwise of items offered for sale by advertisers in this magazine.

Cover Aurorae Australis - the 'Southern lights' Courtesy NASA



QSL

### Please Help!

Please try and help to make Zoë's job easier by filling in your Trading Post forms as neatly and clearly as possible. Please write in BLOCK CAPITALS and always check your contact details are correct, you'd be surprised at the many who incorrectly write their own telephone number!

### Don't Forget!


Remember, you can still receive a full listing of 'Grassroots' by sending a stamped self-addressed envelope to Lorna Mower at the Editorial Offices, Please mark your envelope 'Grassroots List'. If you have Internet access, take a look at

www.pwpub.demon.co.uk /SWM/grassroots

### Red Rose ORP Festival

The West Manchester Radio Club are holding their 2nd QRP Festival at Fornby Hall, Atherton on Sunday 7th June 1998, There are large spacious halls at ground level with ample free parking, disabled facilities, refreshments, bar, talk-in on 2m, Bring & Buy stall and much more

Contact Leslie Jackson, 1 Belvedere Road, Atherton, Manchester M46 9LQ for more details.





# FXCHISIV

### NEW AOR SCANNER FOR THE UK

As always, SWM brings you the hot news first. AOR are set to launch a new hand-held scanner onto the UK market.

The new model is due to arrive towards the end of May. The totally new design will include the all important 8.33 kHz airband channel step is correctly implemented (eight-and-one-third, 33, 66,

We understand that the new radio will not replace the AR8000, production of both units is due to continue in parallel.

- Our research indicates that the key features of this new radio are:
- Wide frequency coverage from 530kHz to 2040MHz all mode: a.m., narrow a.m., u.s.b., I.s.b., c.w., auto, w.f.m., n.f.m., s.f.m.
- Wide variety of tuning step sizes from 50Hz upward including 8.33kHz and proper step adjust (as per the AR5000), a.f.c. for spoton automatic tuning and noise limiter.
- Preselected v.h.f. front-end for superior signal handling.
- 45MHz i.f. for improved short wave reception, plug-in medium wave bar antenna with negative feedback circuit.
- Flexible dynamic memory bank layout memory banks may be varied in size between 10 and 90 channels each. 1000 memories, 20 memory banks, 40 search banks.
- Large I.c.d. with contrast control, higher resolution signal meter and multi-function bandscope with adjustable width and save trace
- Optional internal 'Slot Card' allowing the following options: Memory Slot Card - increase storage to 4000 memories, 160 search

CTCSS Slot Card.

Record chip Slot Card -records up to 20 seconds of audio. Tone eliminator Slot Card, plus more.

- New four-way arrow key for navigation through on-screen menus, side mounted rotary tuner in addition to tuning from arrow keys and keypad
- Computer control side mounted robust connector for optional lead
- Scratch resistant 'military green' cabinet with hard keys and revised top panel knobs

For more information on this exciting new hand-held, contact:

AOR (UK) Ltd., 4E East Mill, Bridgefoot, Belper, Derbyshire DE56 2UA. Tel: (01773) 880788, FAX: (01773) 880780, E-mail: info@aor.co.uk or via the web: www.demon.co.uk/aor

Be sure to keep you eyes peeled for the definitive review in SWM!

### OPERATION FROM PABAY

During the 26-28th May 1998 Andrew GM3VLB/P will be operating from the Isle of Pabay. At the same time, it is hoped that the Stamp Club of Pabay Station, callsign GMOPNS (Pabay Near Skye), will be activated from the island, under the control of Jeff Harris G3LWM. Operations are expected to be on both 40 and 80m.

A special stamp has been issued to commemorate Andrew's activity on the Island. So, anyone who wishes to receive QSLs direct with the special stamps and also is interested in the other new Pabay Stamp, they should send an s.a.e. to G3LWM, 44 Fourth Avenue, Frinton on Sea, Essex CO13 9DX.

The Pabay Web Site address is http://www.netstamps.com/pabay and the address for DXpedition information is http://www.netstamps.com/pabay/dxped.htm



### **DOUBLE FIGURES!**

Formed in 1988, the Scarborough Special Events Group consists of radio amateurs ranging in age from teenagers to senior citizens, with calls ranging from G3s to 2E1s and M0s. However, one thing they all have in common, is innovation, enthusiasm, experience and excitement

To mark the occasion of their 10th Anniversary, the Group will be on air during the weekend of the 13-14th June using the club callsign GX0000. All contacts will be acknowledged with a special anniversary full colour souvenir QSL card featuring a selection of the Group's most popular QSL cards.

The main h.f. station will be active around 3.725MHz s.s.b. and there will be other stations on c.w., 2m and RTTY. Regular listeners who collect

Scarborough's QSL cards and newcomers to the hobby are most welcome to send in a report, either direct to the club callsign or via the Bureau.



Members of the Scarborough Special Events Group who operated from RAF Fylingdales, Britain's Ballistic Missile Early Warning Station.

### White Papers

The well-known and respected RDI White Papers, which are produced by the International Broadcasting Corporation in the USA and give an in-depth report on the many popular receivers, are still available from the SWM Book Store.

Each report costs £6 and will be of tremendous value in helping you make that vital decision before spending your hard-earned cash. The list of available White Papers is as below:

PW-01 AOR AR3030

PW-02 Drake R8A

PW-03 Drake SW8

PW-04 Icom R71A/D/E

PW-05 Icom R9000

PW-06 JRC NRD-535

PW-07 Kenwood R-5000

PW-08 Lowe HF-150

PW-09 Sony ICF-2010/ICF-2001D

PW-10 Yaesu FRG-100

P\\\/\_11 How to interpret receiver specifications and lab tests

PW-12 Popular outdoor antennas

Please note that P&P is included for any quantity!

Order from the Book Store now by contacting Shelagh or Michael on (01202) 659930 or FAX your order on (01202) 659950 or alternatively

E-mail at: bookstore@pwpub.demon.co.uk

### **NEW RANGE**

To compliment the recently reintroduced Datatester 64K, Datalines has now added a range of three interface adapters to the standard V.24 unit.

Adapters for RS-422, V.35 and X.21 interface standards make the Datatester 64K a particularly versatile piece of equipment. The unit is completely portable, powered by internal batteries or a mains adapter making a very useful every day communications test tool

The interface adapters simply plug in and lock into the purpose built bus connector on the base unit, the X.21 and RS422 adapters provide a full signal patching facility. The Datatester 64K and interface adapters are robustly constructed and particularly suitable for daily use in a workshop of field service environment

More information from Peter Lagesse at Datalines Communications Ltd. on (01908) 370011, E-mail:

101546.3567@compuserve.com

# rallies

to be held at the Yelverton Memorial Village Hall, Meavy Lane, Yelverton, Devon. There will be parking for 600 cars and access for disabled visitors. There will be trade stands, a Bring & Buy, refreshments, etc. Doors open at 1030, talk-in on S22. There are beautiful views over Dartmoor, so ideal for a picnic, why not bring the whole family? Ron G7LLG on (01822) 852586

May 4: The Mid-Cheshire Amateur Radio Society present their annual Radio, Computer & Electronics Rally to be held at the Civic Hall, Winsford, Cheshire. Doors open at 10.30am for disabled visitors (11am others). Admission is £1. There will be a large Bring & Buy, full catering with bar service and free parking. Talk-in on 2m. Trade enquiries on (01606) 77787 or general enquiries on (01606) 592207.

May 10: The Drayton Manor Radio & Computer Rally will be held at Drayton Manor Park, Fazeley, Tamworth, Staffordshire on the A4091. Main traders are in four marquees, there will also be a large outside traders flea market, a Bring & Buy stall, local clubs and special interest stands. Doors open 1000 onwards. For Trader information call Norman on 0121-422 9787, for general enquires, call Peter G6DRN on 0121-443 1189, evenings

May 17: The Mid-Ulster Amateur Radio Club Rally. The rally will be open to the public from 12 noon traders will have access from 9am. The venue is again the Silverwood Hotel, Lurgan, Co. Armagh. **Jim** Lappin GI0OND on (01762) 851179

May 17: The Dunstable Downs Radio Club will be holding its Annual Amateur Radio Car Boot Sale at the Stockwood Country Park, Luton, Bedfordshire. The site opens at 0900 until 1300. Leave M1 at junction 10a, turn left and follow igns for 'Mossman Collection'. alk-in on S22. Note new address for bookings! Please do not use any er address or 'phone numbe DDRC, PO Box 4053, Dunstable, Beds LU5 5ZJ.

May 17: The Rippon & District Amateur Radio Society (RADARS) are holding their 41st Northern Mobile Rally at The Pavilion, Great Yorkshire Showground, Harrogate. There will be the usual traders, a Bring & Buy and quality catering (possibly a bar). Doors open at 1030. Access behind Sainsbury's off A661 Wetherby Road, Gerald Brady G0UFI on (01765) 640229 (combined 'phone and FAX number), E-mail: woody@tangon.demon.co.uk or packet at g1uxp@gb7cym

May 24: The 22nd East Suffolk Wireless Revival (organised by Ipswich RC, Martlesham RS and the Felixstowe & DARS) is to be held at Stoke High School, SSE of main rail station, map ref TM164435. This Radio & Computer Rally is open from 10am (9.30am for disabled visitors) until 4pm. Talk in on S22. Further details from Sam Jewell G4DDK on (01394) 448495, E-mail jewell@btinterbet.com

May 24: The Plymouth Radio Club Raily is to be held at the College of Further Education, Kings Road, Devonport Plymouth It will run between 1030 and 1600. There will be Morse testing on demand and there will also be a canteen serving. meals, snacks and drinks and a licensed bar also. There is ample free parking at the venue and easy access for the disabled. Talk-in will be on S22 and the venue will be signposted on the A38 'Devon ExpressWay', Anyone who would

CONTINUED ON PAGE 7



### New Venue!

### The Barry Amateur Radio Society Radio & Computer

Fair has changed its venue for February 21st 1999. The new and improved venue will be held at the **Holmview** 

Leisure Centre, Skomer Road, Barry.

More information from Brian GW0PUP on (01222) 832253 (combined telephone and FAX number).


### **NOW ON CDROM**

The latest version of the *Maplin Catalogue* has been re-designed and re-formatted, bringing it up-to-date with current technology. The twice annually published guide is now also available on CDROM, as well as its more traditional print format.

Over 1 000 new products are featured and the development of the CDROM means that the selecting and ordering of goods has never been easier. Once the required item is found, it can be transferred directly onto the order form by highlighting the product and clicking on the 'add to order' button.

Once the order is filled, the unit prices are automatically totalled and a finished purchase order can be printed off, which includes personal ordering details - records of previous orders are kept on the disk for easy reference. However, Maplin advises that orders should continue to be FAXed or posted.

To order your new catalogue call (01702) 554002 or alternatively visit the website on http://www.maplin.co.uk



### ANNIVERSARY CELEBRATIONS

Originally founded in 1957 by Rev. Arthur W.
Shepherd G3NJB, as the Huddersfield South Methodist
Radio Club and, finally, becoming the World
Association of Christian Radio Amateurs and
Listeners in 1958, WACRAL is well established in the
amateur radio world.

To celebrate its 40th year, the Association will organise a number of special events, in which all amateurs and families are invited to participate, including a major activity weekend on air, a mass gathering at Whitsun and a Birthday Weekend Conference. Details of the full programme and a location guide is available from G4UJW, 52 Wellfield Road, Alrewas, Burton-on-Trent DE13

**7EZ, Tel: (01283) 791213**.

However, if you would just like to find out more about the organisation, contact WACRAL's Membership Secretary **G3XNX, 51 Alma Road, Brixham TQ5 8QR, Tel: (01803) 854504.** 

### Wind & Watermills

The Wind & Watermills Special Event Station 1998 will take place on Sunday 10th May, which again coincides with National Mills Day. The Denby Dale ARS will co-ordinate the event. So, please register your station with Tony G4LLZ, QTHR, by 30th April (enclosing an s.a.e.). Further information from Tony on (01484) 664360.

# YOUNG AMATEUR OF THE YEAR '98

The Radiocommunications Agency (RA), in conjunction with the Radio Society of Great Britain (RSGB), have recently announced the Young Amateur of the Year Award 1998. The Award, which is for the most outstanding achievement by a young amateur radio enthusiast, is open to anyone under 18 who has an interest in radio. Candidates do not have to be licence holders to apply.

The prize for the most outstanding achievement between 1 August 1997 and 31 July 1998 will be awarded by the RA and presented at the RSGB's HF Convention in September 1998. All entrants will receive a copy of the RSGB's Amateur Radio Logbook, while the winner will receive a £300 cash prize from the Agency, and amateur radio equipment from the RSGB. Both winner and runner-up will also be invited to visit the Agency's Radio Monitoring Station at Baldock, Hertfordshire.

The closing date for applications is 31 July 1998 and the award is open to any resident of the UK, the €hannel Islands, the Isle of Man, who has not reached his or her 18th birthday by the closing date. Entrants must be nominated by an adult sponsor, however there is no requirement for entrants (or nominees) to hold an Amateur Radio Licence.

Application should be sent to: Young Amateur of the Year Award, Radio Society of Great Britain, Lambda House, Cranbourne Road, Potters Bar, Herts EN6 3JE, Tel: (01707) 659015.



### DUAL AIRBAND FROM CHELCOM



The Airmaster 117-137MHz and 224-400MHz airband antenna is a high performance, dedicated, civil and military airband antenna. Two pairs of angled dipoles cover the 117-137MHz civil band, and six pairs of angled dipoles cover the 224-400MHz military band nominal impedance is  $50\Omega$  via an N-type connector.

This unique design is claimed to out-perform general purpose, broadband, scanner antennas, because it is resonant only on its design

1995 and July 1996. Contact frequencies, thus providing stronger signals within its operating

Michael or Shelagh in the range and reducing unwanted signals from outside these frequencies.

Weighing 1.35kg and with a length of 1.140m the antenna is construction of stainless steel, heavily chromed brass and anodised aluminium. Airmaster is supplied complete with mounting tube and brackets, etc., for mounting to masts up to 60mm diameter.

For more information contact Chelcom Aerials, Riverside House, Homecroft Drive, Cheltenham, Goucesterhire GL51 9SN Tel:/FAX: (01242) 680653, E-mail: enquiries@chelcom.com or take a look at their web site at: www.chelcom.co.uk

### Airband Special

A quick note from our Book Store. If you were really taken back with interest in last month's Airband Special, you may be interested to know that we still have three previous Airband Editions available, all at £1 each! These are March 1994, April 1995 and July 1996. Contact Michael or Shelagh in the Book Store on (01202) 659930, E-mail:

bookstore@pwpub.demon.
co.uk or use the Order Form
on page 99 of this issue to
order the issues you want.

### WAVECOM W41PC CARD

Market research has shown that many radio enthusiasts are also avid PC users. Now these two interests can be enjoyed by utilising the Wavecom W41PC card with a PC. The card itself boasts dual Digital Signal Processors handling more than 64 million instructions

per second (MIPS), along with 4Mb on-board memory and a well tested software package. The system ensures optimal data demodulation even under extreme adverse reception conditions.

Set-up is easily completed via the *Windows* based software program, which has been developed by Wavecom Elektronik AG. The current software revision allows for the decoding of 70 modes across h.f., v.h.f., u.h.f. and s.h.f. ranges. When used in conjunction with SHOC Radio manager and the universally known Klingenfuss Verlag database, the user has an almost unlimited range of PC scanning options available.

A total of four W41PC cards can be fitted inside one PC ensuring concurrent monitoring of up to four data transmissions at any one time. Constant software upgrades, ease of use and product commitment ensures that Wavecom with the End User will always remain at the forefront of the radio monitoring market.

For full product details, contact Sight Systems Ltd., Wavecom Sales & Marketing, Woods Way, Worthing, West Sussex BN12 4QY, Tel: (01903) 242001, or a product portfolio can be found on the website at www.sightsystems.mcmail.com

### HIGH-TEMPERATURE SWITCH

Recent developments in solder technology towards no clean flux put stress on components caused by the need for increased preheating to activate the no-clean flux. Some have been experiencing problems with existing components due to the increased heat exposure.

UNIMEC high-temperature switch versions are made of the high performance plastics LCP (Liquid Crystal Polymer), which is widely used in military and space applications. The advantages are a temperature range extended to +160° and increased lifetime of 10 million operations.

Due to its modular design UNIMEC can be programmed to provide eight different contact combinations by selecting the pins in use on the p.c.b. Both momentary and alternate versions are available. More information from Quiller Switches Ltd., 2 Paisley Road, Bournemouth, Dorset BH6 5EU, Tel: (01202) 436777, FAX: (01202) 421255.

Switch for high temperature applications.

### SCANMASTER LP1300

Nevada Communications have a

new beam antenna out - called the
Scanmaster LP1300 Wideband Beam - this log
periodic antenna covers 105-1300MHz, and is capable
of both receive and transmit over this range and as such,

should appeal to a wide variety of enthusiasts. Nevada say it is particularly useful for scanner enthusiasts where it can substantially outperform a conventional discone antenna.

Supplied with a mounting hardware kit that allows for vertical or horizontal mounting on masts up to 50mm (2in) dia., the Scanmaster LP1300 is available for £99.95. Contact Nevada at 189 London Road, North End, Portsmouth, Hants PO2 9AE, Tel: (01705) 662145, FAX: (01805) 690626 for more information.

Send your news to Zoë Crabb at the Editorial Offices

## rallies

like more information should contact **Stephen Ramsden**, during office hours, on **(01752) 662051**.

May 24: The Three Counties Radio & Computer Rally is to be held at Perdiswell Leisure Centre, Bilford Road, Worcester Easy access from junction 6 (Worcester North) M5. There will be the usual mix of trade stands with radio and computer dealers, Bring & Buy, refreshments and a licensed bar. Doors open from 1030 to 1700 and admission is £1.50 Free parking. Eddie Cotton G4PQZ on (01905) 773181.

May 30/31: Peterborough Radio Festival '98 will be held in the Sacrewell Farm & Country Centre, Wansford, Nr. Peterborough. There will be activities for all the family, displays and exhibitions, caravan and camping facilities, disco and BBQ (Saturday) and a Radio Car Boot Sale (Sunday). More information from Vince Edwards on (01733) 331211 or G8NGZ@compuserve.com

June 7: The Royal Naval Amateur Radio Society are holding their annual mobile rally at The Playing Field, opposite HMS Collingwood, Fareham, Hants (off MZ7 at J11, follow A32 & B3385 towards Leenon-the-Solent). All the usual RNARS Rally attractions, with trade stands, Bring & Buy, RAYNET, SUNPAC, Club stands and a talk-in via PC/PH. There is also a children's play area and various other stalls and attractions. A grand day out! Further details from the Secretary, RNARS, 103 Torrington Road, North End, Portsmouth.

June 7: The Spalding Radio Rally is to be held at Springfields Exhibition Centre, Springfields, Spalding, starting at 10am. Talk-in on S22. There is easy access for any disabled visitors, a licensed bar and catering, trade stands, a huge car boot area and acres of free parking. Mick Pell G1APV on (0976) 271796 or David G7VQH on (0966) 36282 or Dennis Hoult G4OO on (01775) 750382.

June 14: The Nunsfield House Amateur Radio Group present the 29th Elvaston Castle National Radio Rally taking place at the Elvaston Castle Country Park on the B5010, five miles south east of Derby. There will be all the usual traders plus Special Interest Groups, a grand Bring & Buy and a huge flea market. Over 48,000 square feet of marquees makes this the largest outdoor rally in Europe. With crafts, bands, a museum farm, childrens entertainment and woodland walks, there is something for all the family. The venue also has a Caravan Club approved site. Talk in is provided by GB2ECR on S22 and SU22. Brian Reid G1CUH on (01332) 751412 (combined telephone and FAX number).

June 14: The Bangor & District Amateur Radio Society are holding their major radio and computer rally at the Clandeboye Lodge Hotel (formerly The George), Estate Road, Bangor, County Down starting at 12 noon (11.30 for disabled visitors). This year's event will feature a full range of trade stands, including major cross channel names a Bring & Buy and computer software, etc. Free parking, facilities for the disabled, full range of meals and bar services available throughout the day. Morse tests available on demand, operational stations and GI3XRC/Prunning all day. Admission is £2, under 16s go free. Talk-in on Ch22. Roy GI0WVN on (01247) 460716 or Stuart GI4OCK on (01247)

### Dear Sir

Some time ago you promised us that you would not have any more of the unreadable print that had started to creep in. Now, here we are a few issues later and it is getting worse and worse.

In the February issue, pages 12, 13, 16 and 17 were bad. I would be surprised if you did not have a complaint from Multicomm 2000 about their advert, which is almost unreadable.

You say in this month's Editorial, which again is more difficult to read, with smaller print and a black background, that you are going to have even more colour. What is the point of all this colour, it does not make it any easier to read and must cost a fortune to print. It seems that we are paying for a load of colour that is not needed.

I have for the past few issues found that there seems to be less and less of any real interest in the magazine and it has become very boring. I am considering whether it's worth renewing my subscription.

The article on the lonosphere Indoors, for instance, must be of interest to only a tiny minority and for the rest of us are just wasted pages. I also do not see the point in reviewing a receiver that is very old and out of production, there are many new pieces of equipment that have not been reviewed that are of much more interest.

I suppose the next review will be the AR88 or perhaps the R1155. As you say, there are going to be vast improvements in the next issue, so I will wait and see what it is going to be like before deciding about my subscription.

# G.E.R. Denman Portsmouth Hants

Magazines change, just as fashions in clothes change. Our Art Editor wants to try new ideas - often only now becoming available at a cost that can be afforded - and I, as Editor, want to see the magazine looking appealing to new and old readers alike. Not all ideas, however, work and I appreciate readers telling me what, in their opinion, hasn't worked. What advertisers do with the space they have bought is not totally under my control. They get their feedback from how well their advertisement has worked by the response to it.

When it comes to editorial content, I try to provide what I believe readers will find useful and interesting. Before labelling articles like 'The Ionosphere Indoors' as "of interest to only a tiny minority", ponder on the fact that every listener is governed by propagation, which in turn is governed by the ionosphere. Likewise, old receivers not only have their followers - who also make up a large section of SWM readers - but can often give an insight into development of radio over the years. Ed.

Is there something you want to get off your chest? Do you have a problem fellow readers can solve? If so then drop a line to the Editor.

THE BEST LETTER
WILL RECEIVE A £20
VOUCHER TO SPEND
ON ANY SWM
SERVICE.

### Dear Sir

May I draw your attention to the front cover of April's issue of *Short Wave Magazine*, namely the bottom aircraft, the B1B. The whole picture is in reverse! The code belongs to the 384th Bombardment Wing, Heavy, McConnell AFB, Kansas, OZ being the 'Land Of Oz'.

Many thanks for an interesting magazine.

### John Bookner Warwickshire

Ooops, someone put the trannies in the scanner the wrong way up! Our 'arty type' has been sent off to read The Wizard of Oz. Yellow bricks must be very strong to take the weight of the B1B on take-off and landing! **Ed.** 

### Help Wanted

### Dear Sir

Firstly, may I say what a class publication, it gets better every month, both in content and presentation. As a relative newcomer to short wave radio and SWM I get frustrated and feel that I may lose interest because of the assumption that everyone who reads SWM knows all the basics of radio and antenna construction.

As the nearest radio club is 100 miles or so away, I have no practical guidance and therefore rely on *SWM* and other publications. Without exception I have yet to see a photo or diagram showing how to wire up a tuning capacitor from one soldering point to another before fitting it into a circuit. As I have several variable tuning capacitors taken from old radios, I could use them in many of the projects in *SWM*.

Finally, how do you work out the value when there are no markings on capacitors?

PS. What happened to Fig. 5 diagrams in the Small Loop Antenna feature?

### Gordon Griffiths Kingussie Inverness-shire

You will find the missing pictures in Part 2 this month. Sorry for the inconvenience. **KN**.

### Dear Sir

Please could we have more practical circuits for long wave enthusiasts. Whilst I and many other devoted s.w. listeners thoroughly enjoy all the other h.f. bands, I know there are others out here in radio land who would love more I.w. circuits.

### B. N. Freestone G8BNF Louth Lincolnshire

Do you crave receivers or antennas? Ed.

### **Dear Sir**

I wonder if your people can help me at all? I have just bought a scanner, hand-held (Yupiteru MVT-7100) along with Mr Rouse's book *Scanning 3*. It is suggested one connects to an outside antenna, along with an antenna tuner? I have scanned your magazine, contacted a lot of advertisers and local radio dealers with regard to an antenna, and all gave me different answers.

As you have no axe to grind, perhaps you could suggest an antenna whether outside or in and if I need a tuner for same and what make, etc. As I am on a pension and budget, I need to watch the cost.

I trust one of your technical people can help as I am keen to progress. Since buying the scanner, I have had plenty of happy hours, at my age too, I feel I have started to take in life.

### K. Griffiths Rochdale

Mr Griffiths, we covered this very subject some time ago via this very forum. If you refer to page 37 of June '96 (back issues available) you will find the answer - KN.

### Dear Sir

May I make an appeal through your magazine. I was a member of RAIBC but lost contact with them 2-3 years ago when I moved from 8 Appleby Road, Blackpool FY2 OSN to my present address.

I have a Century 21D receiver which I got through the kindness of G3LWY Francis Wooley (I am an invalid). The receiver has worked well from 1985 to today, however, the cause of the trouble is the u.s.b./l.s.b. has some wires coming loose, so nothing at all can be heard on any band.

Also the long wave change switch has loosened and needs looking at. I must stress that this has all happened in

normal wear and tear of use, no force was used at any time. I have no means of returning the RX for repair so it will need collecting.

I would like to re-join the organisation again and if they could supply another RX of general coverage I would be most grateful. I hope someone from the organisation will see the appeal and contact me. My 'phone number is (01253) 596133 any evening after 7pm.

### Peter Singleton Blackpool

### Dear Sir

Could any reader please help with a instruction manual for a Yaesu FRT-7700 a.t.u., or could you tell me where to look for one?

Many thanks.

### Barry, 15 Mountbatten Drive, Newport, Isle of Wight, PO30 5SG.

### Dear Sir

I recently purchased an AR2002 from a local rally and I remember way back in 1987 a feature, in *Practical Wireless*, on a computer interface for this rig.

It was available from Lowe Electronics at the time and called 'rc-pack', but of course, is not available now. Garex also produced something similar called 'Scanmaster', I think

Any help from yourself or *SWM* readers on tracking down one of these interfaces and software at a reasonable cost would be appreciated.

This brings me on to the subject of articles in *SWM*. I would like to see construction features, such as a computer interface for popular scanners or h.f. rigs, as the cost of commercially made units is beyond a lot of people's means.

Also, how about reviewing some of the cheaper rigs or kits?

An example being my WXSAT receiver which was purchased from Cirkit as a ready assembled and aligned unit for about £75, works extremely well and is far cheaper than rigs from Timestep, etc. All that I had to do was mount it in a suitable box.

Regards

Peter Hawkes Wombourne South Staffs.

### Help Found

### Dear Sir

Re: The Medfrex Antenna *SWM* March 98

Just a few lines that might be of interest to your readers who are thinking of constructing the above antenna. After reading the article, I decided I would like to build it, so I contacted MMG Neosid with a view to buying the ferrite rods.

However, they informed me that they did not, or were not making them, but they went on to say that a lot of interest had been shown regarding the rods. They took my name and address and said they would keep me informed regards future developments.

They kept their word because a few days ago, 25th March 98, I received a letter from a supplier who was acting on behalf of MMG Neosid. If you would like to pass on this information to your readers, here it is.

Supplier: Stewart Eletronics Ltd., Eagle Trading Estate, Brookers Road, Billingshurst, W. Sussex RH14 9YZ, Tel: (01403) 784861. Order code 37-355-31 (12.7 x 200 in F14), £7.50 each, £5.50 for P&P and VAT at 17.5%.

J. Hill Lancashire

### Dear Sir

Re the letter from GM4VST about a repair to his PK-232 - Nevada should be able to repair it for him if he has no success in finding help locally.

I'm sending GM4VST a card to let him know about Nevada, but thought I'd also E-mail you in case you want to mention it in the magazine.

Regards.

### Ian Brothwell G4EAN Secretary, BARTG

E-mail: ian@bartg.demon.co.uk

### Dear Si

Having read the letter by Patrick Connor of Wiltshire (March *SWM*), I would like to praise Lake Electronics for their help. As a newcomer to radio, I bought one of their Carlton 3 kits and having made it, was unable to get it to work, so I sent it back to them on a Thursday by first class post and was amazed to receive it back on the following Tuesday with all my mistakes rectified and one third of the cost was the recorded delivery charge.

Again, my thanks go to Alan Lake.

S. J. Edwards

### The Irish Navy

### Dear Ed

In the April issue, on page 36, an article about the Irish Navy, stating that we have a fleet of five mine-sweepers, all ex-Royal Navy. However, this is not the case - the current fleet is as follows:

Two Minesweepers, ex-Royal Navy, LE Orla P41 LE Ciara P40

Four Patrol Vessels, built in Cork
LE Deirdre P20
LE Emer P21
LE Aoife P22
LE Aisling P23

One Helicopter Patrol Vessel, built in Cork
LE Eithne P31

The total fleet is, therefore, seven ships, with three new ships, plus a new Irish-Lights ship on order, which can be also be tasked for SAR and carries a helicopter on board. All the above ships can also act as 'on-scene commander' during a major SAR.

Regards,
Philip Doherty
Waterford
Ireland

### Trial By E-mail Listserver

### Dear Sir

I am disappointed to learn of the demise of the 'Scanning' column, which I always found informative and easy to read as a beginner. I note that in the April edition you stated that there will be more content on scanning elsewhere in the magazine, but that month there was none.

Already there have been E-mails on the Euro Scanner Listserver commenting on the changes and some have said they will cancel their orders. I ask you to reconsider, or at least to give a fuller explanation of the reason for the changes, or I may cancel mine too.

Regards.

### James McGahan

E-Mail: V0117JM@SOLENT.AC.UK

# ed's comments

The response to the 'new look' SWM has been mixed. We have had several short and to the point messages stating that "it looks good, keep it up." However, one group believes that it has been short changed. Some members of the 'euroscanner' list on the Internet are convinced that SWM has abandoned scanners and scanning and devoted more pages to what they term 'nonradio related' subjects such as broadcasting, airband and television.

Nothing could be further from the truth. 'Scanning' as a regular column at the back of the magazine has been replaced by articles on Scanning in the middle. Just as the four pages devoted each month to broadcasting under the heading LM&S have been moved to the

front Any magazine that wants to survive needs to continually evolve. SWM is no different. That it meets the needs of 'listeners' is obvious by its continued success - Its circulation is more than four times that of other UK listening magazines. The hobby of 'listening', 'monitoring' is probably a better description, encompasses many areas of interest. 'Scanning' is only one of them and SWM has to cater for a very much wider range of interests. There are readers who probably think that too much space is devoted to 'Scanning' and that the magazine should be carrying columns on many other topics. Mine is the enviable task of trying to keep everybody satisfied.

### Propagation

This month's special subject is Propagation. Now, before readers take me to task for devoting pages to a 'non-radio related' subject, let me just say that every radio transmission, no matter what its mode or what information it is carrying, is subject to the laws of physics, in this case covered by the heading 'Propagation'. Every listener should know the elementary facts governing propagation. Why not try studying the subject - keep a daily note of weather conditions and how well those radio signals that interest you performed. After a while, you should be able to make reasonable estimates of what is likely to happen to the radio signals you regularly listen to. Dick Ganderton G8VFH

Gerry L. Dexter c/o SWM Editorial Offices, Arrowsmith Court, Station Approach, Broadstone, Dorset BH18 8PW

Bandscan America

E-mail: gdexter@pwpub. demon.co.uk



Radio Miami International (9.955MHz) sends this full size confirmation with the earth in muted colours as the background.

new religious short wave broadcaster has come on the air from Chile, a country which

> doesn't have a lot of active short wave stations. The station is Radio Vision Cristina, which began testing in March - and may well be in full action by now.

Christian Vision purchased the former transmitting facility of long silent La Voz de Chile, located near Santiago. The station plans to cover all of South and Central

4.855

4.887

4.890

4.905

Radio La Hora, Cusco

Radio Chota, Chota

Radio Villa Rica, Huancavelica

Radio La Oroya, La Oroya

America using four 100kW transmitters feeding an extensive antenna system.

Spanish and Portuguese language broadcasts are produced at studios in Miami, Florida, and then fed to the transmitters via satellite. But the

organisation's headquarters are in England at Ryder Street, West Bromwich, West Midlands B70 0El.

The group also operates Christian Voice, located in Zambia. A full schedule of Voz Cristiana hasn't been issued as of this writing. The test broadcasts took place on 21.550, variable.

The organisation's web site www.christian-vision.org - lets you Email a reception report. You can also send an E-mail direct to the station via vozing@interaccess.cl

The newest USA short wave broadcaster is WWBS in Macon, Georgia. Its initial (test) frequency was 11.910 with tests scheduled anytime between 0000 and 1200. Once things have been checked out, their broadcast day will likely start at 0000, though they probably won't begin to operate with a full schedule at first.

Still another US short wave station will take to the air later in the year. Alan Weiner! who has tried for years to obtain approval for a short wave station, has at last been

granted a licence and will operate a 50kW station in the state of Maine.

### **Station News**

Uruguay's SODRE (Servicio Official de Diffusion Radio Electrica - when's the last time you saw that spelled that out?) currently operates on 6.125 from 1000 to 0300 (part of that time it relays local medium wave Radio Educativa). Its 9.620 (momentarily inactive) during the same period, part of the time relaying SODRE medium wave.

Also heard from time to time are Radio Oriental on 11.735 up until sign-off some minutes after 0000. Another is Emisora Ciudad de Montevideo, 9,650, heard around 0000. This one doesn't use much power so it takes some digging, helped along by good conditions and minimal QRM.

People continue to receive those single sideband relays of local Argentine medium wave and f.m. stations. These don't seem to go by any regular schedule so you have to make regular stops at their known hide-outs.

The frequency 15.820 (upper sideband) has had Radio Rivadavia recently, as well as Radio Provincia de Buenos Aires and another Buenos Aires station -'FM News'. Yet another one is 'FM Feeling'. The period around 2200-0200 seems the most likely time to hear these.

Is Nicaragua's Radio Miskut putting out more power of late? Its 5.770 signal is often well heard from 1200 sign-on, as well as in the early evenings here. The station also seems to stay on past its listed 0130 sign off time more often than it used to.

Radio Cristal in the Dominican Republic continues to be heard fairly regularly on its 5.012 spot (actually, there's more than one 'spot' since it varies a bit from day to day). This one is scheduled until

Some really good news - maybe! Several DXers in North America have been noting improved signals from Radio Tahiti on 15.170. A sort of death watch has been underway for a year or two now since Radio Tahiti's 49 and 25 metre band transmitters gave up the ghost and the signals on 19 metres got weaker and weaker.

Radio Tahiti's people even said that when the last short wave transmitter died that would be the end. Now, however, it appears the 19 metre outlet may have been repaired. Another positive point - the station is back on its assigned frequency after years of hovering around the 15.167 mark. It wouldn't hurt to send Radio Tahiti a note of appreciation!

Brazilian short wave stations noted in the Americas since last time include the following:

3.205	Radio Ribeirao Preto, Ribeirao Preto
3.375	Radio Educadora, Guajara Mirim
3.385	Radio Educação Rural, Tefe
4.765	Radio Rural, Santarem
4.775	Radio Liberal, Belem
4.795	Radiodifusora Aquidauana, Aquidauana
4.815	Radio Difusora, Londrina
4.825	Radio Educadora, Braganca
4.865	Radio Verds Florestas, Cruzeiro do Sul
4.875	Radiodifusora de Roraima, Boa Vista
4.935	Radio Capizaba, Vitoria
4.945	Emisora Rural, Petrolina
4.975	Radio Mundial, Sao Paulo
6.105	Radio Cultura, Foz du Iguacu
6.150	Radio Record, Sao Paulo
5.035	Radio Educacao Rural, Coari
9.585	Radio Globo, Sao Paulo
9.630	Radio Aparecida, Aparecida
9.665	Radio Marumby, Florianapolis
11.805	Radio Globo, Sao Paulo
11.815	Radio Goiania, Goiania
15.415	Radio Clube Ribeirao Preto, Ribeirao Preto

Best reception times are from around 2200 on the higher bands, 0000 and later on lower frequencies. In America, we also hear them very early in the mornings, i.e. 0800. The action in Peru continues at its always frantic pace (that's not a complaint!)

He	re's a summary of recent hearings (frequencies of
vary slig	htly).
3.235	Radio Luz y Sonido, Huanuco
3.250	Radio Comas
3.330	Ondas del Huallaga, Huanaco
3.339	Radio Altura, Cerro de Pasco
3.870	Radio Adventista Mundial, Celendin
4.039	Radio Marginal, Tocache
4.190	Radio San Juan, Aramango
4.300	Radio Huallgayoc, Huallgayoc
4.390	Radio Nueva Sensacion, Chiclayo
4.420	Radio Bambamarca, Bambamarca
4.460	Radio Nor Andina, Celendin
4.485	Radio Frecuenca VH, Celendin
4.534	Radio Horizonte, Chachapoyas
4.549	Radio Soledad, Parcoy
4.571	Radio Uno, Chiclayo (ex Radio Gotas de Oro)
4.746	Huanta 2000, Huanta
4.775	Radio Tarma, Tarma
4.790	Radio Atlantida, Iquitos
4.826	Radio Sicuani, Sicuani

4.905	Radio La Oroya, La Oroya
4.914	Radio Cora del Peru, Lima
4.934	Radio Tropical, Tarapoto
4.950	Radio Madre de Dios, Puerto Maldonado
4.955	Radio Cultural Amuata, Ayachuco
4.971	Radio Imagen, Tarapoto
4.991	Radio Ancash, Huaraz
4.996	Radio Andina, Huanaco
5.015	Radio Juliaca, Juliaca
5.025	Radio Quillabamba, Quillabamba
5.039	Radio Libertad, Junin
5.046	Radio Integracion, Abancay
5.084	Radio Mundo, Cusco
5.097	Radio Eco, Iquitos
5.305	Radio La Immaculada
5.324	Radio Origen, Huancavelica
5.414	Radio Lajas, Lajas
5.471	Radio San Nicolas, Rodriguez Mendoza
5.522	Radio Sudamerica, Cutervo
5.561	Radio El Sol, Pucara
5.637	Radio Peru, , San Ignacio
5.658	Radio Illucan, Cutervo
5.767	Radio Master, Moyobamba
5.677	Radio Frecuencia San Ignacio, San Ignacio
5.730	Radio Santiago, Puerto Galilea
5.819	Radio Victoria, Lima
5.970	Radio El Sol, Lima
5.981	Radio Chasqui, Cusco
5.995	Radio Melodia, Arequipa
6.061	Radio JSV, Huanuco
6.095	Radio Nacional, Lima
6.115	Radio Union, Lima
6.174	Radio Tawantinsuyo, Cusco
6.188	Radio Oriente, Yurimaguas
6.204	Radio Cusco, Cusco
6.261	Radio JVL, Consuelo
6.405	Radio Huarmaca, Huarmaca
6.420	Radio Mi Frontera, Chirinos District
6.480	Radio Altura, Huarmaca
6.536	Radiodifusora Huancabamba, Huancabamba
6.675	Radio Ondas del Rio Maranon, Aramango
6.726	Radio Satelite, Santa Cruz
6.811	Ondas del Rio Mayo, Nueva Cajamarca
7.003	Radio La Voz de la Huarinjas, Huancabamba
7.040	Radio San Ignacio, San Ignacio
7.142	Radio Ayabaca, Ayabaca
7.746	Radio Cristal, San Hilarion District
7.740	nadio enstal, dan imanon district
Peruvia	ns can often be caught at sign-on (0900, 1000) and are
	ell heard in our evenings - 0000 and onwards.
0150 WE	ar near a mour evenings - 0000 and onwards.

### THE UK'S BEST SELLING INDEPENDENT AMATEUR RADIO



Tex Swann G1TEX has more hints and tips for all you electonics enthusiasts.

### REVIEWED!


Mobile enthusiast Richard Newton G0RSN tries out the NEW Kenwood TM-G707.

### NEW QUARTERLY COLUMNI

Well known Australian Amateur Chris Edmondson VK3CE sends the first of his reports on the Amateur Radio scene 'down under'.

### COMPETITION TIME!

It's that time of year again – we publish the rules for the 16th PW QRP contest.



## **ADVERTISERS INDEX**

Hoka Electronics	82
Howes C M	72
Icom UK	101
Interproducts	92
Javiation	82
Jaycee Electronics	95
Lake Electronics	92
LAR Communications Centre	95
Leicester AR Show	92
Lowe Electronics12/13.	OBC
Martin Lynch & Son	.50/51
Monitoring Times	91
Moonraker	74
Multicomm 200030/31,	58/59
Nevada Communications IFC/1,	36/37
Northern Shortwave Centre	95

Optoelectronics 2
Pervisell82
Photavia Press92
Photo Acoustics65
Remote Imaging Group95
RSGB71
Simon Collings95
SMC60
Solid State Electronics76
SRP Trading40/41
Sunrise Electronics66
The Shortwave Shop74
Timestep Weather Systems91
TrackAir Communications
Waters & Stanton18/19
Wellbrook Communications76

PUBLISHED on the fourth Thursday of each month by PW Publishing Ltd., Arrowsmith Court, Station Approach, Broadstone, Dorset BH18 8PW. Printed in England by Southernprint (Web Offset), Factory Road, Upton Industrial Estate, Poole, Dorset BH16 5SN. Tel: (01202) 622226. Distributed by Seymour, Windsor House, 1270 London Road, Norbury, London SW16 4DH. Tel: 0181-679 1899, Fax: 0181-679 8907. Telex: 881245. Sole Agents for Australia and New Zealand – Gordon and Gotch (Asia) Ltd.; South Africa – Central News Agency Ltd. Subscriptions INLAND £30, EUROPE £35, REST OF WORLD (Airsaver) £38, REST OF WORLD (Airsaver) £36, Broadstone, Dorset BH18 8PW. SHORT WAVE MAGAZINE is sold subject to the following conditions, namely that it shall not without the written consent of the publishers first having been given, be lent, re-sold, hired out or otherwise disposed of by way of trade at more than the recommended selling price shown on the cover and that it shall not be lent, re-sold, hired out or otherwise disposed of in a mutilated condition or in any unauthorised cover by way of Trade, or affixed to or as part of any publication or advertising, literary or pictorial matter whatsoever.



### JRC NRD 345G

Broadcast and Shortwave listener. JRC build some of the World's finest receivers and this is no exception.

Designed to give clarity and interference free reception.

- AM synchronous detector
- Low noise PLL chip
- Wide dynamic range
- Sensitive receiver
- Noise blanker
- RS232 computer I/F
- 100 memories
- Clock/Timer functions
- Supplied c/w AC mains adaptor



### YAESU FRG-100

This receiver provides solid coverage from 50kHz to 30MHz with all mode reception of AM, SSB and CW. 50 fully tunable memory channels store frequency, mode and filter selections. The FRG-100 has twin 12 hour and 24 hour programmable clocks with on timer and sleep timer. The set requires 12V DC.

FM option available - add £39



### **DRAKE SW2**

A new low cost receiver with exceptional sensitivity, selectivity and dynamic range

- 100kHz 30MHz
- AM/SSB
- 100 memories
- Easy tuningDual antenna inputs
- 12V DC operation



### **DRAKE R8B**

- AM, FM, USB, LSB, RTTY, CW
- Freq range: 100kHz-30MHz 1000 memories
- RS 232 computer interface

R

### ICOM PCR-1000 ICOM'S NEW COMPUTER RADIO SYSTEM • 100kHz - 1300MHz All mode reception £319.00 Plus LOTS MORE PRICE **PCR OPTION** MATCH **DSP UNIT UT 106** £59.95





SYNTHESISED RECEIVER FM STEREOIMWILWISW PLL

- 307 memories (261 in SW, 18 each in MW/FM, 9 in
- LW plus priority station)

**3169.00** 

- ATS auto scan and preset in priority pf signal strength in FM/MW/LW bands
- E2 PROM for memory
- FM stereo via earphones
- 29 pages SW stations memory, 9 mems in every page
- 8 characters for editing station name
- Built-in 42 world cities time plus DST devicer
- Battery & signal strength indicator

PORTABLE SHORTWAVE RADIO

- Covers 153kHz 30MHz
- AM/SSB/CW & 87.6 108MHz FM
- FM stereo via earphones
- 10 key Direct Access Tuning 22 Station presets
- LCD diplay
- Tone control
- External antenna & record jacks
- Clock/Timer with sleep & standby functions-

COM

0 0 S G GG GGG AARL-E PRO SEARCH M M/

Includes compact reel antenna & carrying case

### **AOR AR8000** STILL the No1 seller!

400 **(3)** 

(2)

- All mode FM, WFM, SSB, CW, AM 500kHz-1900MHz
- Computer control
- Data clone
  1000 Memories
- C/w NiCads & charger

£299.00

### ICOM IC-R10

- All mode FM, WFM, SSB, CW, AM RX
- Newly designed 'BUSY CATCH SCAN'
- (0.5MHz -1300MHz)
- 1000 memory channels
- VSC (Voice Scan Control) Full computer access
- capability Auto mode & tuning step
   4 AA NiCads or
- 4.5-16V ex power supply

£259.00



### YUPITERU **MVT 7100 EU**

Yupiteru's own EMC version of this popular radio.

- 530kHz-1650MHz
- AM/FM/WFM/SSB/CW
- 1000 MemoriesC/w NiCads & charger

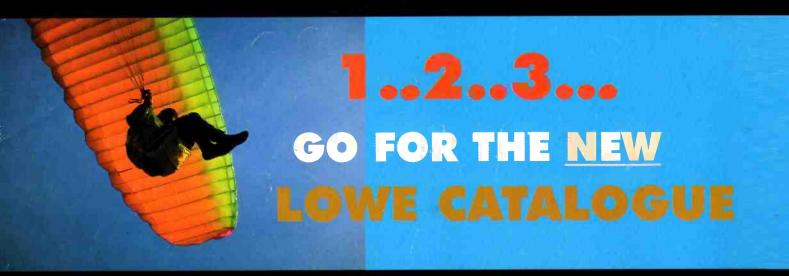
£269.00

### YUPITERU **MVT 9000 EU**

Yupiteru's flagship model, with a range exceeding 2000MHz, a real time bandscope, twin VFO receiver, and a host of other features. EU version is especially designated by Yupiteru for the UK and Europe.

- 189 London Road North End Portsmouth PO2 9AE
- E-MAIL info@nevada.co.uk http://www.nevada.co.uk

ail & Mail Order 01705 662145 Facsimile 01705 690626



### COMMUNICATIONS

**AMATEUR RADIO** 

**GPS NAVIGATION** 


SHORT WAVE LISTENING

AIRBAND RADIO

**SCANNERS** 

### WEATHER MONITORING

Over the last 20 years we have built a solid reputation with our customers for providing exciting and innovative products, backed up by the finest service and support expertise available anywhere in the UK. We havespecialised in the sale of everything for the airband radio enthusiast, ranging from simple VHF only receivers to multiband scanners covering all civil, military and HF communications channels. We manufacture some of the best short wave receivers in the world, and also supply radio decoding software, ham radio equipment, weather monitoring station equipment and much, much more. We have just produced our first ever 80 page full colour mail order catalogue, and you now have the chance to receive this ABSOLUTELY FREE. With no obligation to purchase at all, we are confident that you will find one of the most comprehensive product offerings in this area of technology available anywhere in the world. We are also confident that you will find something there to interest



you. Just send four first class stamps to cover the postage to Lowe Electronics, and we will send our bumper colour catalogue by return.



### **LOWE ELECTRONICS LTD**

Chesterfield Road
Matlock
Derbyshire DE4 5LE
Telephone 01629 580800
Fax 01629 580020
Email: info@lowe.co.uk

URL: http://www.lowe.co.uk

BACACCAST

FERTURE

MEUS

# LM&S

The information herein is based upon actual reception by listeners in this country and abroad. New contributors are always welcome just send the details of the broadcast(s) you have been hearing to me with your name and address. I will write to you.

COMPETITION

### **Long Wave Reports**

Note: I.w. & m.w. frequencies in kHz; s.w. in MHz; Time in UTC (=GMT).

Unless otherwise stated, all logs were compiled during February.

At 0355UTC on the 8th **Alan Roberts** (Quebec, Canada) picked up a broadcast from DLF via Aholming, Germany on **207kHz** for the first time ever. He rated the 500kW transmission SIO222. At that time four l.w. stations in Germany were audible and he noticed that the DLF outlet at Donebach on **153kHz** was carrying the same programme. The broadcast from DRB via Oranienburg (500kW) on **177** was different until 0400, when all three shared a news bulletin in German, which was read by a lady. After the news DRB resumed its independent programming.

Very welcome first reports came from **David Stevenson** in Swansea and **Ernie Strong** in Ramsey, Cambs. Ernie compiled his list during daylight whereas David did so mainly after dark-see chart. Listeners who are unfamiliar with this band should bear in mind that during daylight only the radio waves which travel over the Earth's surface (ground waves) may reach a point of reception. Any which travel upwards (sky waves) will be absorbed by the highly ionised lowest (D) layer of the lonosphere. After sunset the D-layer gradually disappears to expose the next higher (E) layer, which behaves like a giant mirror in the sky. It may reflect back to Earth the sky waves from quite distant stations!

### **Medium Wave Reports**

The conditions at night for the propagation of m.w. transmissions over transatlantic paths were often poor during February but the broadcasts from a few stations in E. Canada and E. USA did reach

the UK.
The night of the 5th proved to be the best for **John Slater** in Scalloway,

best for **John Slater** in Scalloway,
Shetland. He heard WEEI in Boston, MA on **850** (SlO333 at 0500); WCBS New York, NY
on **880** (SlO333 at 0510); CJFX Antigonish,
NS on **580** (SlO333 at 0800); also WBBR in
New York, NY on **1130** (SlO433 at 0805).
On the 24th & 25th he logged WBBR as
SlO222 at 0625 but no others were
identified.

The band was searched after 0300 on the 12th by **David Edwardson** in Wallsend. Although six stations were heard only three in New York, NY could be identified - WABC on **770** rated SINPO 24542 at 0315; WCBS on **880** was 23452 at 0325; WINS on **1010** was 24532 at 0333.

More frequent checks were made by Robert Connolly in Kilkeel, Co.Down. On the 6th he heard CKVO in Clarenville, NF on 710 (23332 at 0100); CHAM Hamilton, ON on 820 (22222 at 0110); WCMQ Miami Springs, FL on 1700 (23332 at 0110). At 0200 on the 10th he logged WINS as 22332. Four stations were heard on the 13th - CFRA Ottawa, ON on 580 (22222 at 0105);

CKVO (22222 at 0115); WCMQ (23332 at 0120); WTOP Washington, DC on **1500** (23232 at 0130). On the 23rd only CKVO could be identified (32322 at 0045).

800HS

The broadcasts from many of the m.w. stations in N. Africa, Europe, Russia and Scandinavia also reached the UK after dark - see chart. During the evening of the 27th **Ted Harris** (Manchester) listened to the broadcasts from fourteen stations in Germany and thereby improved his knowledge of the language. Some quite distant stations were also logged during daylight. Whilst the BBC R4 Lots Road relay on **720kHz** was off-air at 1505 on the 23rd, **Brian Keyte** (Bookham) was able to receive the ground waves from the co-channel Lisnagarvey 10kW R4 outlet, which rated 22431. He has found it worthwhile to check the BBC Engineering Information on Ceefax page 698 for opportunities to log unusual stations when a strong local transmitter is off-air.

Quite a few of the local radio stations were mentioned in the reports. Over on the Isle of Wight **George Millmore** (Wootton) compiled an interesting log during daylight - see chart. No doubt the sea paths accounted for the strong signals he received from stations on the Channel Isles and along the coast from Cornwall to Kent but some of the outlets inland were received well too!

### **Short Wave Reports**

The **25MHz** (**11m**) band remained silent here during February but the propagation forecast charts in *SWM* suggest that it could now be used to reach listeners in some areas, so perhaps it will be included in a few of the broadcast schedules being implemented during the weekend of March 28/29.

Some improvement in reception has been evident in the 21MHz (13m) band and a number of broadcasts to specific target areas can often be received here during the day. Those noted in the reports came from the Voice of Turkey 21.715 (Tur to W.Asia, Australia 0500-1000), rated 44333 at 0630 in Scalloway; UAER, Abu Dhabi 21.630 (Ar to N.Africa, Eur 0600-0900) 45545 at 0834 by Vic Prier in Colyton; BSKSA Saudi Arabia 21.495 (Ar [Holy Quran] to SE.Asia 0900-1200) 23232 at 0915 by Robert Hughes in Liverpool; R.Prague via Litomysl 21.705 (Eng to S.Asia, W.Africa 1000-1030) 35333 at 1021 by Darren Beasley in Bridgwater; UAER, Dubai 21.605 (Eng to Eur 1030-1100) 55545 at 1030 by Simon Hockenhull in E.Bristol; RAI Rome 21.520 (It to Africa 0600-1300) 34333 at 1035 Thomas Williams in Truro; HCJB Quito, Ecuador 21.455 (Eng., u.s.b. + p.c.) 33333 at 1210 by Bernard Curtis in Stalbridge; R.Nederlands via Madagascar 21.480 (Ind to SE.Asia 1130-1325) 43333 at 1225 by Rhoderick Illman in Oxted; RAI Rome 21.520/21.535/21.710 (Tt [Football] to Lat Amer, Africa 1330-1700, Sun only) 35543 at 1330 in Wallsend; R.Prague via Litomysl 21.700 (Eng to E.Africa 1400-1430) 22222 at 1405 by Chris Shorten in Norwich; BBC via Cyprus 21.470 (Eng to E.Africa 1400-1700) 44444 at 1430 in Kilkeel; BBC via Ascension Is 21.660 (Eng to W/E/S.Africa 1100-1700) 44433 at 1445 by **Stan Evans** in Herstmonceux & SIO333 at 1600 by Philip Rambaut in Macclesfield; WYFR via Okeechobee, USA 21.525 (Eng, Fr, Port to Eur, Africa 1600-2000) 34343 at 1714 by John Eaton in Woking.

Broadcasts from several continents can usually be received in the 17MHz (16m) band during daylight hours. In the morning they include R.Australia via Shepparton 17.750 (Eng to Asia 0600-0900), rated 25552 at 0640 in Scalloway; Voice of Russia 17.860 (Eng [WS]) 44433 at 0845 in Herstmonceux; R.Slovakia Int via Rimavska Sobota 17.485 (Eng to Australia 0830-0857) SIO333 at 0851 by Francis Hearne in N.Bristol; Africa No.1, Gabon 17.630 (Fr to W.Africa 0700-1100, 1200-1600) 35544 at 0903 by Fred Pallant in Storrington; R.Prague, Czech Rep 17.485 (Eng to W.Africa 1000-1030) 34333 at 1003 in Truro; AIR via Bangalore 17.387 (Eng to Pacific areas 1000-1100) 44333 at 1039 by Tony Hall in Freshwater Bay, IoW; Israel R, Jerusalem 17.545 (Heb [Home Sce rly] to W.Eur.

Freq (kHz)	Station	VE CH Country	Power (kW)	Listener
153	Donebach DLF	Germany	500	A*,B*,C,D,E,G,H*,I
162	Allouis	France	2000	A*,B*,D,E,G,H*,I
171	B'shakovo etc	Russia	1200	A* D* F H* (
171	Lvov	Ukraine	500	D*
177	Dranienburg	Germany	750	A*,B*,C,D*,E,H*,I
183	Saarlouis	Germany	2000	A*.B*.D*.E.G.H*
189	Tbilisi	Georgia	500	A*,C*
198	Droitwich BBC	UK	500	B*,D,E,G,H,I
207	Munich DLF	Germany	500	A*,B*,C*,E,F*,H*,I
207	Azilal	Morocco	800	C*
216	Roumoules RMC	S.France	1400	A*,C,D,E,G,H*.I
225	Raszyn Resv	Poland	?	A*,C*,D*
234	Beidweiler	Luxembourg	2000	A*,D,E,H*,I
243	Kalundborg	Denmark	300	A*,C,D,E,I,J
252	Tipaza	Algeria	1500	H*
252	Atlantic 252	S.Ireland	500	A*,E,G,H,I,J,K
261	Burg(R.Ropa)	Germany	200	E.H*.I
270	Topolna	Czech Rep	1500	D*.E.G
Note: logge		vere logged d	uring dar	kness. All other entries we
Note: logger Long V	Entries marked * w d during daylight or Wave Chart ers:-	/ere logged d at dawn/dus	uring dar	
Note: logger Long V Listen (A)	Entries marked * w d during daylight or Wave Chart ers:- John Eaton, Wok	/ere logged d at dawn/dus	uring dar	
Note: logger Long V Listen (A) (B)	Entries marked * w d during daylight or Wave Chart ers:- John Eaton, Wok Ted Harris, Manc	/ere logged d at dawn/dus ing. hester.	uring dar	
Note: logger Long V Listen (A) (B)	Entries marked * w d during daylight or Wave Chart ers:- John Eaton, Wok Ted Harris, Manc Simon Hockenhul	vere logged d at dawn/dus ing. hester. I, E.Bristol.	uring dar	
Note: logger Long V Listen (A) (B) (C)	Entries marked * w d during daylight or Wave Chart ers:- John Eaton, Wok Ted Harris, Manc Simon Hockenhul Sheila Hughes, N	vere logged d at dawn/dus ing. hester. I, E.Bristol. forden.	luring dar	
Note: logger Long \ Listen (A) (B) (C) (D)	Entries marked * w d during daylight or Wave Chart ers:- John Eaton, Wok Ted Harris, Manc Simon Hockenhul Sheila Hughes, M George Millmore,	vere logged d at dawn/dus ing. hester. I, E.Bristol. forden. , Wootton, lo	luring dar sk.	
Note: logger Long V Listen (A) (B) (C) (D) (E) (F)	Entries marked * w d during daylight or Wave Chart ers:- John Eaton, Wok Ted Harris, Manc Simon Hockenhul Sheila Hughes, N George Millmore, Alan Roberts, Qu	ing. hester. I, E.Bristol. forden. Wootton, loebec, Canada	luring dar sk.	
Note: logger Long \ Listen (A) (B) (C) (C) (E) (F) (G)	Entries marked * w d during daylight or Wave Chart ers:- John Eaton, Wok Ted Harris, Manc Simon Hockenhul Sheila Hughes, N George Millmore, Alan Roberts, Qui Tom Smyth, Co.Fe	vere logged d at dawn/dus ing. hester. I, E.Bristol. forden. Wootton, lo ebec, Canada	luring dar sk.	
Note: logger Long V Listen (A) (B) (C) (D) (E) (F) (G) (H)	Entries marked * w d during daylight or Wave Chart ers:- John Eaton, Wok Ted Harris, Manc Simon Hockenhul Sheila Hughes, N George Millmore Alan Roberts, Our Tom Smyth, Co-Fe David Stevensh	/ere logged d at dawn/dus ing. hester. I, E.Bristol. forden. , Wootton, lo becc, Canada ermanagh. Swansea.	luring dar sk.	
Note: logger Long V Listen (A) (B) (C)	Entries marked * w d during daylight or Wave Chart ers:- John Eaton, Wok Ted Harris, Manc Simon Hockenhul Sheila Hughes, N George Millmore, Alan Roberts, Qui Tom Smyth, Co.Fe	ing. hester. I, E. Bristol. forden. Wootton, loebec, Canadarmanagh. Swansea. ssey, Cambs.	luring dar sk.	

# NOW in the UK from Lowe!

World Beating Products from a name YOU can trust

# GRE

GRE, who made the classic scanner workhorses, the Pro-2004 and the Pro 60, Pro 64, Pro 2041, and Pro 2042

Superior products with sensitivity and interference rejection way above anything available on the market today



### **PSR 244**

The new PSR244 scanner lets you in on all the action. This scanner gives you direct access to over 24,000 exciting frequencies including those used by radio hams, civil aircraft and many other users. You can select up to 50 channels to scan and change your selections at any time.

Five Channel Storage Banks.

Lets you store five channels in each bank

Two Second Scan delay.

Delays scanning for two seconds

Channel Skip.

Lets you set your scanner to keep channels you select from being scanned.

Memory Bank Scan

Lets you scan frequencies you store in any of the scanners channel storage banks.

Direct Channel Access.

Lets you directly access any stored channel while you scan the banks.

Priority Channel

Lets you select one channel which will be checked every two seconds.

Frequency Coverage.

68.0000 to 88.0000 (5khz NFM)

Civil Aircraft 118.0000 to 136.9875 (25khz AM)

Utilities 137.0000 to 174.0000 (5khz NFM)

Utilities/Amateur 380.0 to 512.0000 (12.5khz NFM) UHF Accessories included

Belt Clip, Rubber duck antenna, Instruction manual, Requires 6 x AA batteries ( not supplied)

### Lowe Price €129.95

### RF SYSTEMS PRICES DOWN

For some years now we have been proud to represent the Dutch company RF Systems in the UK. They manufacture a wide range of very innovative antenna products for Short Wave Listeners based on technology developed for the military market, and have sold many thousands of antennas all over the world. Due to the continuing strength of the pound against European currencies, we are able to pass on the lower import prices to our customers.

Here is a selection of the most popular models - all available from stock and fully guaranteed for 12 months-

### Magnetic Long Wire Balun



The original model that started it all - not to be confused with cheap copies. Uses special military grade ferrite to ensure optimum magnetic transfer of signals over a wide frequency range.

Price now only £33.00

### MLB isolator

A matching transformer based on MLB technology that fits in the coax downlead at the rear of your receiver to remove mains borne noise components. When used in conjunction with an MLB, this gives the lowest noise antenna system that money can buy. Really!

Price now £22.00

### DX One Professional Active Antenna

A Beverage on your balcony?

The ultimate in SW active antennas. We have supplied dozens of these for critical high performance applications such as military and Government monitoring and hotel radio distribution systems. Covers 10kHz to 85Mhz with exceptional active amplifier specifications.

Price now only £295.00

### AA150 active antenna

Originally designed to match our own HF150 receiver, this high performance small active antenna is only the size of a mobile whip, yet gives excellent results for those without long back gardens in which to put up a wire. Comes complete with a mains power unit and DC splitter box to enable it to be used with any make of receiver.

Price now £148.00

### Magnetic Transfer Antenna

An HF antenna helically wound on a 2 metre pole with integral MLB. The whole antenna is shrouded in weather resistant fibreglass for mounting on a fence or chimney. Gives excellent results due to its carefully designed elliptical polarisation field pattern. Covers 500 Khz to 30Mhz. **Price now down to only £125.00** 

### DX10 Active Antenna

An economy active antenna for HF using a specially designed amplifier whose gain increases with frequency, thus giving excellent results with older receivers. Only 90 cm long and complete with mains power unit. **Price now £125.00** 

### AA1 Antenna Adapter

This natty little device allows you to properly connect a long wire antenna into a portable receiver that does not have an antenna socket. Complete with built in attenuator for optimum matching to your receiver.

Price now only £31.00



# Lowe Electronics Ltd



### Clear Digital Sound with the NEW JRC NRD-545 DSP Receiver

The latest model in the JRC range, the new NRD 545, which is their first receiver using DSP (Digital Signal Processing) from the IF stages onwards.

The DSP enables a wide choice of digitally implemented filters to be provided, together with IF shift and continuously variable passband width. The combination of these facilities gives the NRD 545 a level of performance than has previously been unheard of in a receiver costing less than £10,000.

Every equipment reviewer that has had the opportunity to try the NRD 545 to date has been amazed at the performance that JRC engineers have managed to cram into this small box.



### **A STUNNING** receiver... here are just a FEW of the OUTSTANDING features:

0.1 to 29.999999MHz USB, LSB, RTTY, AM, FM 1Hz Tuning Steps (selectable) Huge Memory Capability DSP All-Mode Detection DSP Digital IF Filter DSP Pass-Band Shift DSP Noise reduction **DSP** Beat Canceller

DPS Noise Blanker

DSP Notch Filter DSP AGC

DSP BFO

DSP RF Gain

DSP Squelch

DSP Tone Control

DSP S-meter

High Sensitivity

Wide Dynamic Range

Variable Tuning

Multiple Scan Modes

Clock Timer

Sleep Timer

RTTY Fine Tuning

### What Chris Lorek, **G4HCL** says about the NRD-545\*

"sometimes has a dream, and it came true when he tried the NRD-545 in his shack"

"I believe the NRD-545 to be the very best HF receiver I've ever had the pleasure of using in my amateur shack"

"feel safe in the knowledge that the performance was well up to that of the very best receivers available"

"being able to narrow the IF bandwidth right down gave superb results"

"exceptionally good filter responses"

\*"Ham Radio Today Review", April 1998

> **Lowe Price** £1595.00 including VAT

### **Lowe Electronics Catalogue**

Yes, its true. Due to the outstanding success of our first catalogue which we delivered to 15,000 customers, we've decided to bring out the next issue -

Full of interesting products with comprehensive descriptions, and still FREE! We've added new products that are JUST shipping! Plus of course, the usual fantastic LOWE deals and our service back-up which is second to none.

Don't be left out - order yours

- Communications
- Amateur Radio
- **GPS** Navigation
- Short Wave Listening
- Airband Radio
- Scanners
- Weather Monitoring

Lowe Electronics

Just send four first class stamps to receive your own catalogue!

### **Lowe Electronics Ltd**

Chesterfield Road, Matlock Derbyshire, DE4 5LE Telephone (General Enquiries) 01629 580800, Fax 01629 580020

### Orders FREEPHONE 0800 174749

Email: info@lowe.co.uk URRL: http://www.lowe.co.uk

Showroom opening hours are 9.30am to 5pm Mon-Fri and 10am to 4pm on Sat, but check with our local branches as times may vary

### Branches

Bristol & Wales, 79 Gloucester Road, Patchway, Bristol BS12 5QJ, Tel 0117 931 5263 Fax 0117 931 5270

North East, Unit 18B, Airport Industrial Estate, Newcastle, NE3 2EF, Tel 0191 214 5424, Fax 0191 214 0761

South West, 117 Beaumont Road, St Judes, Plymouth PL4 9EF Tel 01752 257224 Fax 01752 257225

N.America 0700-1455) 43343 at 1040 in Liverpool; R.Pakistan, Islamabad **17.835** (Eng to Eur 1100-1120) 55555 at 1105 in Norwich; DW via Rwanda **17.800** (Eng to W.Africa 1100-1150) 32442 at 1112 in Bridgwater; Vatican R, Italy **17.550** (It, Fr, Eng to Eur, Asia 1100-1200) 54444 at 1120 by Tom Winzor in Plymouth.

After mid-day RFI via Fr.Guiana 17.575 (Eng to Africa, Asia 1200-1300) was 33323 at 1200 in Stalbridge; R.Ukraine, Kiev 17.725 (Eng to Eur? 1200-1300) 54354 at 1200 in Woking; R.Romania Int, Bucharest 17.745 (Eng to Eur, N.America 1300-1355) 44444 at 1330 by Sheila Hughes in Morden; BBC via Skelton & Woofferton, UK 17.640 (Eng to E.Eur, M.East, E.Africa 0700-1500) 44554 at 1355 by John Parry in Larnaca, Cyprus; BBC via Antigua, W.Indies 17.840 (Eng to S/C.America 1400-1700) 34443 at 1405 in Kilkeel; BBC via Ascension Is 17.830 (Eng to W/C.Africa 0730-1000, 1100-2100) 33333 at 1645 by Ernest Wiles in NE.Bedford; BBC via Sackville, Canada 17.840 (Eng to N.America 1700-1900) SIO433 at 1820 in Macclesfield; WYFR via Okeechobee, USA 17.555 (Eng to Eur 1600-1945) 44444 at 1845 in Colyton.

The conditions in the 15MHz (19m) band have also been improving and broadcasts from stations in several continents are audible during the day. They include R.Finland via Pori 15.225 (Eng, Lat to Asia, Pacific 0900-0930), rated 44444 at 0920 in Truro; BBC via Cyprus 15.575 (Eng to E.Eur, M.East 0600-1500) 54444 at 1024 in Plymouth; R.Pakistan, Islamabad 15.530 (Eng to Eur 1100-1120) 55555 at 1113 in Norwich; WEWN via Vandiver, USA 15.745 (Eng to Eur, Africa? 1200-1755?) 54444 at 1200 in Morden; R.Bulgaria, Sofia 15.130 (Eng to Eur 1200-1300) 54444 at 1208 in Freshwater Bay; VOIRI Tehran, Iran 15.084 (Home Sce relay) 34343 at 1225 in Woking; BBC via Seychelles 15.420 (Eng to Africa 1300-1700) 33443 at 1325 in Cyprus; V of Turkey, Ankara 15.290 (Eng to Eur, Asia, Pacific 1330-1430) 54454 at 1330 in Liverpool; WWCR Nashville, USA 15.685 (Eng to N.America, Eur 1100-2200) 44444 at 1430 in Kilkeel; RCl via Sines, Portugal 15.325 (Eng to Eur, M.East, Africa 1430-1500) 45544 at 1432 in Bridgwater; WYFR via Okeechobee 15.695 (Eng to Eur, Africa 1600-1845) 44433 at 1605 in Herstmonceux: Channel Africa via Meyerton 15.240 (Eng., Port to W.Africa 1700-1755) 44444 at 1700 by Gerald Guest in Dudley; KTBN Salt Lake City, USA 15.590 (Eng to N.America 1600-0000) 44444 at 1715 in NE.Bedford; VOA via Greenville, USA? 15.120 (Eng to Eur, N.Africa 1700-1800) 33333 at 1730 in Stalbridge; RAE Buenos Aires, Argentina 15.345 (Eng, Fr, Ger, It, Sp to Eur, N.Africa 1800-0000) 24322 at 1829 by Vera Brindley in Woodhall Spa; R.Nederlands via Bonaire, Ned.Antilles 15.315 (Eng to Africa 1830-2025) 42333 at 1830 in Colyton; DW via Rwanda 15.135 (Eng to Africa 1900-1950) 54333 at 1930 in Scalloway; RNB Brazil 15.265 (Port, Eng, Ger to Eur 1630-2020) 34322 at 1942 in Oxted.

Some broadcasters are making good use of the 13MHz (22m) band. They include R.Austria Int via Moosbrunn 13.730 (Eng to Eur, Australia 0830-0900), rated SIO333 at 0857 in N.Bristol; R.Pyongyang, Korea 13.790 (Russ to CIS 0700-1000) 24333 at 0916 in Oxted; UAER, Dubai 13.675 (Eng to Eur 1030-1055) 44444 at 1030 in Morden; R.Norway Int 13.800 (Norw [Eng Sun] to SE.Asia, W.Australia 1300-1330) 23222 at 1300 in Truro; UAER, Dubai 13.675 (Ar to Eur 1055-1330) 34443 at 1309 in Woking; R.Kuwait via Kabd 13.620 (Ar to Eur, N.America 0930-1605) 44344 at 1400 in Liverpool; R.Prague, Czech Rep 13.580 (Eng to Europe, E.Africa, N.America 1400-1427) 43343 at 1420 in Norwich; WWCR Nashville, USA 13.845 (Eng to Africa 1400-0000) 34443 at 1420 in Kilkeel; AIR via Bangalore 13.720 (Swa to E.Africa 1515-1615) SIO444 at 1530 in Macclesfield; R.Norway int 13.800 (Norw [Eng Sun] to E/C.Africa 1600-1630) 34433 at 1600 by Ross Lockley in Galashiels; WHRI South Bend, USA 13.760 (Eng to E.USA, Eur 1500-2200?) 44344 at 1820 in Woodhall Spa; UAER, Dubai 13.675 (Ar to Eur 1640-2100) 44434 at 1835 in Colyton; WEWN Birmingham, USA 13.615 (Eng to N.America, Eur 1600-2000) 23232 at 1910 in Bridgwater; RCI via Sackville 13.650 (Fr, Eng to Eur, Africa 2000-2200) 44333 at 2100 in Scalloway; VOA via Selebi-Phikwe, Botswana 13.710 (Eng to Africa 1600-2130?) 44344 at

Noted in the 11MHz (25m) band during the morning were the BBC via Masirah Is 11.760 (Eng to M.East 0300-0915) rated 33453

LO	CAL RADIO	CH	ART	•	(kHz) 1170	Station 1170AM, High Wycombe	BBC	e.m.r.p (kW) 0.25	Listener E.G
					1242	InvictaSG, Maidstone	1	0.25	E*.G
Freq	Station	ILR	e.m.r.n	Listener	1242	loW Radio, Wootton	i	0.50	G,H
kHz)		BBC	(kW)				1		
558	Construm London	100	0.80	CHI	1251	Amber SGR, Bury StEd	1	0.76	_A,G
	Spectrum, London	-		G,H,J	1260	Brunel CG, Bristol	1	1.60	Н
585	R.Solway	В	2.00	A	1260	R. York	В	0.50	Α
603	Cheltenham R.	1	0.10	A,D,G,H,J	1296	Radio XL, Birmingham	1	5.00	_A,E*,G,H,J*
603	InvictaSG,Litt'brne	1	0.10	E*,G,H			1		
		D			1305	Big Easy Magic AM	1	0.15	A
630	R.Bedfordshire(3CR)	В	0.20	A,B,D,E,F,G,H	1305	Premier via ?		0.50	G,H
630	R.Cornwall	В	2.00	A,H,J	1305	Touch AM, Newport	1	0.20	Н
657	R.Clwyd	В	2.00	A,G,H	1323	S.Coast R,Southwick	i	0.50	E.G.H
657	R.Cornwall	В	0.50	A,G,H,J			-		
		D			1323	SomersetSnd,Bristol	В	0.63	C,E,G,J
666	Gemini AM, Exeter	1	0.34	F,G,H,J,K	1332	Premier, Battersea	1	1.00	G,H
666	R.York	В	0.80	A,G	1332	Cl.Gold 1332,Pt'bo	1	0.60	A.G
729	BBC Essex	В	0.20	B,G,H			i		
				D,E,G	1359	BreezeAM,Chelmsford		0.28	E*,G
738	Hereford/Worcester	В	0.037		1359	Cl.Gold B9, C'try	1	0.27	G
756	R.Cumbria	В	1.00	A,E	1359	R.Solent	В	0.85	Н
756	R.Maldwyn, Powys	1	0.63	A,E,G,H,J	1359	Touch AM, Cardiff	Í	0.20	- <u>'</u>
765	BBC Essex	В	0.50	G,H		Coult Aivi, Caluill	D		
				0,11	1368	Southern Counties R	В	0.50	E*,G,H
774	R.Kent	В	0.70	B,E,G,H	1368	Wiltshire Sound	В	0.10	Н
774	R.Leeds	В	0.50	A,G	1413	Premier via ?	1	0.50	G.H.J*
774	Cl.Gold 774, Glos	1	0.14	G.H		Yks Dales R, Skipton	i	0.10	
		i			1413	iks Dales H, Skipton	1		Α
792	Cl.Gold 792,Bedford	1	0.27	G,H	1431	Breeze AM, Southend		0.35	E*,G,H
792	R.Foyle	В	1.00	A,I	1431	Cl.Gold, Reading	1	0.14	E*,G,H,J*
801	R.Devon & Dorset	В	2.00	A,D,G,H,J,K	1449	R.Peterboro/Cambs	В	0.15	A,G
828	Cl.Gold 828, Luton	Ī	0.20	G,J		n.reterburb/cambs			Α,υ
		1			1458	R.Cumbria	В	0.50	A
828	2CR CG, Bournemouth	1	0.27	Н	1458	R.Devon & Dorset	В	2 00	_ A,H
828	Townland R, Ulster		0.80	A,I	1458	Sunrise, London	1	50.00	D,G,H,J*
837	R.Cumbria/Furness	В	1.50	A	1476	CountySnd,Guildford	i	0.50	C*,G,H
837	Asian Netwk Leics	В	0.45	E.G.H.J			1		
					1485	Cl.Gold, Newbury	1	1.00	D,G
855	R.Devon & Dorset	В	1.00	A,H,K	1485	R.Humberside (Hull)	В	1.00	G
855	R.Lancashire	В	1.50	A	1485	R.Merseyside	В	1.20	A,E*,H,I
855	R.Norfolk, Postwick	В	1.50	E,G,H					
		I			1485	Southern Counties R	В	1.00	G,H
855	Sunshine 855, Ludlow		0.15	D,E,G,J	1503	R.Stoke-on-Trent	В	1.00	A,E*,G
873	R.Norfolk, W.Lynn	В	0.30	B,E,G	1521	R.1521 Craigavon, NI	1	0.50	A,I
936	Brunel CG, W.Wilts	1	0.18	E,G,H	1521	Fame 1521, Reigate	1	0.64	G.H
936	Yks Dales R, Howes	1	1.00	A,G			D		
945		i	0.20	G	1530	R.Essex	В	0.15	_ <u>G.H</u>
	Derby (Gem AM)	1			1530	Cl.Gold W.Yorks	1	0.74	A,G
945	S.Coast R, Bexhill	1	0.75	E,G,H,I*	1530	Cl.Gold Worcester	1	0.52	D,G,H
954	Gemini AM, Torquay		0.32	G,H,J,K	1548	R.Bristol	В	5.00	H,J*
954	Cl.Gold 954, H'ford	1	0.16	G			0		
		1			1548	Capital G, London	1	97.50	G,H,J*
963	Asian Sd, Manchester	1	0.80	A	1548	Magic 1548 Liverp'l	1	4.40	A
963	Liberty R, Hackney Liberty R, Southall	1	1.00	G	1557	R.Lancashire	В	0.25	A
972	Liberty R. Southall	1	1.00	G			ı		Ĝ
	D. Davier O. Daviet	D			1557	Mellow, Clacton	1	0.125	
990	R.Devon & Dorset	В	1.00	A,E,G,H,J,K	1557	Cl.Gold 1557, N.hant	1	0.76	_ G,J*
990	WABC, Wolverhamptor	11	0.09	E,G	1557	S.Coast R, So'ton	1	0.50	G,H
999	Gem AM, Nottingham	1	0.25	G	1584	KCBC, Kettering	i	0.04	- G
999	Red Rose 9-99 P'stn	1	0.80	Δ		NODO, NELLETHING	-		
		D			1584	London Turkish R	1	0.20	_ G
999	R.Solent	В	1.00	B*,E,G,H	1584	R.Nottingham	В	1.00	E*,G
999	Valleys R. Aberdare		0.300	J	1584	R.Shropshire	В	0.50	A,H
1017	WABC, Shrewsbury	1	0.70	A,E,G			I		
		D			1584	Tay, Perth	1	0.21	G
1026	R.Cambridgeshire	В	0.50	G	1602	R.Kent	В	0.25	_ A,E,G,H
1026	Downtown, Belfast		1.70	A,I					
1026	R.Jersey	В	1.00	G,H,J	Noto:	Entries marked * were log	h hann	uring dark	nace All othe
1035	RTL Country 1035	I	1.00	G,H					
1000		D			entries	were logged during dayl	ignt or	at dawn/	ausk.
1035	R.Sheffield	В	1.00	A					
1035	N.Sound 2, Aberdeen		0.78	A,G*	Listen	ers'-			
1116	R.Derby	В	1.20	A,G					
					(A)	Robert Connolly, Kilkeel.			
1116	R.Guernsey	В	0.50	G,H	(B)	John Eaton, Woking.			
1116	Valleys R.Ebbw Vale	1	0.50	D	(C)	Francis Hearne, N.Bristol			
1152	LBC 1152	1	23.50	G.H	(D	)Simon Hockenhull, E.Bris			
1152	Pic'ly 1152 Manch's	i	1.50	A			Stul.		
	Pic'ly 1152, Manch'r	-			(E)	Sheila Hughes, Morden.			
1152	Xtra-AM, Birmingham		3.00	C,G	(F)	Rhoderick IIIman, Oxted.			
1161	R.Bedfordshire(3CR)	В	0.10	E,G	(G)	Brian Keyte, Bookham.			
1161	Brunel CG, Swindon	1	0.16	E,G,H			on I-11	A /	
		D			(H)	George Millmore, Wootte		٧.	
1161	Southern Counties R	В	1.00	E,G,H	(1)	Tom Smyth, Co.Fermanag	gh.		
1161	Tay AM, Dundee		1.40	G	(J)	David Stevenson, Swans			
1170	GNR, Stockton	1	0.32	A	(K)				
1170	SCR, Portsmouth	Í	0.50	E,G,H	(K)	Tom Winzor, Plymouth.			
		1							
1170	Swansea Snd, Swansea	3	0.58	C,J					

Station

HR

at 0555 in Cyprus; Voice of Greece, Athens 11.645 (Gr, Eng to Eur 0600-0800) 55555 at 0606 in Plymouth; R.New Zealand Int 11.905 (Eng to Pacific areas 0459-0816 Mon-Fri, 0459-0758 Sat/Sun) 25333 at 0700 in NE.Bedford; Slovak R.Int, via Velke Kostolany 11.990 (Eng, Slov to Australia 0830-0927) 43333 at 0830 in Morden; HCJB Quito, Ecuador 12.005 (Eng to Caribbean 1100-1600) 41133 at 1119 by David Hall in Morpeth.

During the afternoon Polish R, Warsaw 11.815 (Eng to Eur 1300-1355) was 44343 at 1328 in Bridgwater; R.Sweden via Horby? 11.650 (Eng to N.America 1430-1500) 33333 at 1430 in Truro; RCI via Sines, Portugal 11.915 (Eng, Fr to Eur, Africa 1430-1600) 43333 at 1440 in Stalbridge; Voice of Israel, Jerusalem 12.080 (Eng to W.Eur, N.America 1500-1530) SIO444 at 1530 in Macclesfield; Voice of Hope via Georgia 12.120 (Eng to Eur? 1500?-1655?) 34433 at 1530 in Galashiels; WWCR Nashville, USA 12.160 (Eng to N.America, Eur 1400-2200) 44433 at 1605 in Herstmonceux; R.Australia via Shepparton 11.660 (Eng to Asia 1330-1700) 45444 at 1615 in E.Bristol; REE via Noblejas 12.035 (Sp to Eur 0700-1700) 55555 at 1620 in Liverpool; R.Jordan via Al Karanah 11.690 (Eng to W.Eur, E.USA 1100-1730) 55444 at 1700 by Clare Pinder in Appleby; BSKSA via Riyadh? 11.715 (Ar to M.East, N.Africa, W.Eur 1700-1800) 33332 at 1717 in Oxted.

Later, R.Nederlands via Meyerton 11.655 (Eng to Africa 1730-2025) was rated SIO433 at 1730 by Tom Smyth in Co.Fermanagh; BBC via Skelton & Woofferton, UK 12.095 (Eng to Eur, N/W.Africa 0500-2100) 45434 at 1750 in Freshwater Bay; R.Kuwait via Kabd

11.990 (Eng to Eur, N.America 1800-2100) 44444 at 1820 in Woodhall Spa; AIR via Bangalore 11.620 (Eng, Hi to Europe 1745-2230) 34433 at 1845 in Colyton; HCJB Quito, Ecuador 12.015 (Eng to Eur 1900-2200) 43333 at 1913 in Norwich; R.Nac da Amazonia, Brazil 11.780 (Port 0900-0200) 25533 at 2140 in Wallsend; WYFR Okeechobee, USA 11.580 (Eng to Eur, Africa 2100-2300) 34333 at 2225 in Scalloway; BBC via Kranji, Singapore 11.955 (Eng to F.East 2200-0300) 34443 at 0130 in Kilkeel; RAE Argentina 11.710 (Eng to N.America 0200-0300) 33333 at 0250 by Bill Griffith in W.London

In the **9MHz** (**31m**) band R.New Zealand's broadcast to Pacific areas on **9.700** (Eng 0816-1206 Mon-Fri, 0758-1206 Sat/Sun) was rated 43433 at 0820 in NE.Bedford; 34343 at 1004 in Bridgwater & 33333 at 1134 in Truro. Also mentioned in the reports were KTWR Guam 9.865 (Eng to Asia 1000-1100), noted as 23322 at 1000 in Morpeth; SRI via Schwarzenburg **9.885** (Eng, Ger, Fr, It to SE.Asia 1100-1330) 44444 at 1152 in Oxted; R.Sweden via Horby **9.705** (Eng to Asia 1330-1400) 55544 at 1340 in Herstmonceux; BSKSA Riyadh **9.730** (Ar to N/C.Africa 1600-1800) 43343 at 1640 in Liverpool; TWR Manzini, Swaziland **9.500** (Eng to C.Africa 1600-1830) 43444 at 1702 in Woking; Africa No.1, Gabon **9.580** (Fr to

C.Africa 0500-2300) SIO322 at 1815 in Macclesfield; R.Nederlands via Madagascar **9.605** (Eng to Africa 1730-2025) 44444 at 1830 in Woodhall Spa; R.Australia via Shepparton 9.500 (Eng to Asia, Pacific 1430-2200) 44434 at 2000 in E.Bristol; R.Nac del Paraguay **9.735** (Sp 0800-0400) 24542 at 2141 in Wallsend; RCl via Sackville **9.755** (Eng [CBC progs] to USA, Caribbean 2300-0100) SIO333 at 2356 in N. Bristol; VOA via Thailand **9.850** (Eng to S.Asia 0100-0300) 34443 at 0200 in Kilkeel.

Some of the broadcasts to Europe in this band come from HCJB Quito, Ecuador **9.365** (Eng 0700-0900) heard at 0700 in Appleby; SRI via Sarnen **9.535** (Eng, Ger, Fr, It 1100-1330) rated 33333 at 1100 in Truro; Polish R, Warsaw **9.525** (Eng 1300-1355) 44444 at 1330 in Morden; R.Romania Int, Bucharest **9.690** (Eng 1700-1755) 33433 at 1700 in Galashiels; Voice of Turkey, Ankara **9.540** (Eng 1930-2030, also to Africa) 55555 at 1953 in Storrington; Israel R, Jerusalem **9.365** (Eng 2000-2025, also to USA) 44333 at 2020 in Freshwater Bay; R.Thailand, Udon Thani **9.535** (Eng 2030-2045) 33333 at 2030 in Dudley; AIR via Aligarh? **9.950** (Hi, Eng 1745-2230) 43333 at 2048 in Norwich; Voice of Armenia, Yerevan **9.965** (Eng 2115-2145) 33333 at 2130 in Stalbridge; RCl via Sackville **9.805** (Fr, Eng 2000-2230, also to Africa) 44334 at 2210 in Colyton; R.Taipei Int via WYFR, USA

۸E	DIUM WA	VE C	HART		(kHz)		Country	Power (kW)	Listener	Freq (kHz)	Station		Power (kW)	Listener
eq	Station	Country	Power	Listener	801	Ajlun RNE1 via ?	Jordan	2000	H* A*.H*	1215	Virgin via ?	UK	?	H,J,K
Hz)		,	(kW)	=10101101	810	Madrid(SER)	Spain_	30	A*.F*	1224	Vidin	Bulgaria	500	H*
520	Hof-Saale (BR)	Germany	0.2	V.	810		Spain	20		1260	SER via ?	Spain		H*,K
531	Ain Beida	Algeria	600/300	A*,J*,K*			UK	100	A*,E*,F,G,H,K*	1260	Guildford (V)	UK	0.5	H,J
31	Berg		20	A*,B*,K*	819	Batra	Egypt	450	A*,H*	1269	Neumunster(DLF)	Germany	600	B*,H*,K
531		Germany		A , B , N	819		France	50	A*	1269	COPE via ?	Spain	?	Н
	Beromunster	Switzerland		H	837		France	200	A,J*	1278	Dublin/Cork(RTE2)	Ireland (S)	10	C*,E,G,H*,J,
40	Wavre	Belgium	150/50	A,H	837	COPE via ?	Spain	?	H*,K*	1287	RFE via ?	Czech Rep.	400	H*
540	Sidi Bennour	Morocco	600	A*,H*,K*	846	Rome	Italy	540	A.H*	1287	Lerida(SER)	Spain	10	H*
549	Les Trembles	Algeria	600	A*,H*	855	RNE1 via ?	Spain	7	A,H*,K*	1296	Valencia(COPE)	Spain	10	H*,K*
549	Thurnau (DLF)	Germany	200	A.B*,F.H.K	864	Santah	Egypt	500	H*	1296	Orfordness(BBC)	UK	500	
558	RNE5 via ?	Spain	7	H*.K*	864	Paris	France	300	A.H	1305				G,J
67	Tullamore(RTE1)	Ireland (S)	500	A.D.F.G.H.J.K* M	873						Rzeszow	Poland	100	H*
576	Muhlacker(SDR)	Germany	500	A,B*,H*			Germany_	150	B*,F,G H*	1305	RNE5 via ?	Spain	?	H*
76	Barcelona(RNE5)				873	Zaragoza(SER)	Spain	20	H*	1314	Kvitsoy	Norway	1200	H,K,L
		Spain	50	H*,K*	882	COPÉ via ?	Spain	?	A	1323	W'brunn (V.Russia)	Germany	1000/150	B*,E,I
85	Paris(FIP)	France	8	A,H	882		UK	100	E,F,G,H,J,K,M	1332	Rome	Italy	300	E*.H*
85	Madrid(RNE1)	Spain	200	A*,F,H*,K*	891	Algiers	Algeria	600/30	00 A,H*	1341	Lisnagarvey(BBC)	Ireland (N)	100	C*,D*,G,H*,
85		UK	2	G,J	900		Czech Rep	25	H*	1350	Nancy/Nice	France	100	H*
94	Frankfurt(HR)	Germany	1000/400	A*,B*,H	900		Spain	7	A.H*	1350	Cesvaine/Kuldiga	Latvia	50	H*
94	Oujda-1	Morocco	100	H*	909		UK	140	A*,H,J	1359				
94	Muge	Portugal	100	A*	909		UK	50	K K		Arganda (RNE-FS)	Spain	600	H*.K
303	Lyon	France	300	E*,K						1368	Foxdale(Manx R)	I.O.M.	20	D*,E*,G*,H*
303	Sevilla(RNE5)	Spain			918		Slovenia	600/10	00 H*	1377	Lifle	France	300	H,K*
			50	E*,K*	918		Spain	20	K*	1386	Bolshakovo	Russia	2500	H*,K
303	Sousse	Tunisia	10	H*	927		Belgium	300	A,H,K*	1395	Fllake	Albania	1000	H*
303	Newcastle(BBC)	UK	2	E*,G	936	Bremen	Germany	100	B*,H*,J,K	1395	Lopic	Netherlands	120/40	A*.H.K*
12	Athlone(RTE2)	Ireland (S)	100	A*,F,G,H,J,K*	936		Italy	20	A*,H*	1404	Brest	France	20	A*,E*,H
12	RNE1 via ?	Spain	10	K*	954		Czech Rep.	200	H*	1413	RNE5 via ?	Spain	2	A*.H*.K*
21	Wavre	Belgium	80	A*,H	954		Spain Spain	20	A*,H*,K*	1422	Heusweiler(DLF)		1200,000	
	RNE1 via ?	Spain	10	K*	963			600	A*,H*,I*			Germany	1200/600	
30	Vigra	Norway	100	H			Finland		Α",Π",Ι"	1422	Valmiera	Latvia	50	A*
30	Tunis-Diedeida		600	A*	963		Ireland (S)	10	K.,	1440	Marnach(RTL)	Luxembourg		H,J,K
		Tunisia			972		Germany	300	B*,K	1449	Squinzano (RAI)	Italy	50	H*
39	Praha(Liblice)	Czech	1500	A*,H*	981	Alger	Algeria	600/30	00 A*,H*,K*	1467	Monte Carlo(TWR)	Monaco	1000/400	H*.K*
39	RNE1 via ?	Spain	7	A*,H*,K*	990	Berlin	Germany	300	A.B*.H*	1476	Wien-Bisamberg	Austria	600	F*
48	RNE1 via ?	Spain	10	H*,K*	990	R.Bilbao(SER)	Spain	10	A*	1485	SER via ?	Spain	7	E*
48	Orfordness(BBC)	UK	500	D,G,H	990	Tywyn(BBC)	UK	1	G.K*	1494	Clermont-Ferrand	France	20	A.H.K*
57	Napoli	Italy	120	A*.H*	999		Germany	20	V.	1494				
57	Madrid(RNE5)	Spain	20	H*.K*	999				A + F		St.Petersburg	Russia	1000	H*
57	Wrexham(BBCWales)		2	E.E.G			Spain	50	A*,E	1503	Stargard	Poland	300	H*
	MesskirchRohrd(SWF)				1008		Holland	400	A*,H,K,L	1503	RNE5 via ?	Spain	?	Н
			150	B*,H*,J K*	1017		Germany	600	A*,B*,H*	1512	Wolvertem	Belgium	600	A*,E*,H*,I,K
66	Lisboa	Portugal	135	A*	1017	RNE5 via ?	Spain	?	H*	1521	Kosice(Cizatice)	Slovakia	600	H*
75	Lopic(R10 Gold)	Holland	120	A*,D,F,H	1026	SER via ?	Spain	?	A*,H*	1530	Vatican R	Italy	150/450	Δ* G H*
84	Sevilla(RNE1)	Spain	500	A*,H*,K*	1035		Portugal	120	H*	1539	Mainflingen(ERF)	Germany	350(700)	
84	Avala(Beograd-1)	Yugoslavia	2000	A*,H*	1044		Spain	2	A*	1539	SER via ?	Spain	330(700)	N# 0
93		UK	150	H,K	1044			10	H*	1339			200	A-
93		UK	1	1	1053		Spain		П	1557	Nice	France	300	J
02		Germany	5	A*,B*			Spain	10	K	1566	Sarnen	Switzerland	300	A*,H*
					1053		UK	?	H,K,M	1575	Genova	Italy	50	A*
02	TWR via Monte Carlo		300	H*	1062		Denmark	250	A*,H,K*	1575	SER via ?	Spain	5	A*,H*,K*
11		France	300	A*,D,F,H,K*	1062		Italy	?	H*	1584	SER via ?	Spain	2	H*,K*
11		Germany	5	B*	1071		France	?	A*	1593	Holzkirchen(VOA)	Germany	150	H*,J,K*
11		Morocco	600	H*	1071		France	20	H*	1602	SER via ?	Spain	7	A*,K*
20		Ireland (N)	10	G	1071		Spain	5	H*	1602	Vitoria(EI)	Spain	10	H* K*
20		UK	0.5	G,H,J,K	1080		Spain	2	A*.H*	1602	R.Beograd		10	V*
29		Ireland (S)	10	A,G,H*,J	1089		UK	2		1002	mbeuglad	Yugoslavia	-	N
29		Spain	?	A*,H*				1=00	HJK					
38			4	E,H	1098		Slovakia	1500	A*,H*		Entries marked * were			II other entrie
		France			1098	RNE5 via ?	Spain	7	H*	were l	ogged during daylight	or at dawn/du	sk.	
38	Poznan	Poland	300	A*,H*	1107		Germany	10	A*					
38		Spain	500	A,F,H*	1107	Talk R.UK via ?	UK .	?	H,K					
47		Holland_	400	A,D,F,H	1116		Italy	150	A*.H*	Listene	ers.			
56	Braunschweig(DLF)	Germany	800/200	A,B*,E*,H*,K*	1125		Belgium	20	H**	(A)	John Eaton, Woking.			
56		Spain	5	E,F,H*	1125		Croatia	100	A*	(B)	Ted Harris, Manches	tor		
		UK	2	J.K	1125			100						
65		Switzerland	500	A.H*			Spain	- 1	A*,E,H*	(C)	Francis Hearne, N.Br			
			300		1125		UK	1	E,G,K	(D)	Simon Hockenhull, E.			
	RNE1 via ?	Spain		A*,E*,H*	1134	COPE via ?	Spain	2	A*,H*	(E)	Sheila Hughes, Mord			
		UK	1	K	1134	Zadar(Croatian R)	Yugoslavia		00 H*,K*	(F)	Rhoderick Illman, Ox			
83	Leipzig(MDR)	Germany	100	B*,F,H*	1143		Germany	10	G	(G)	Brian Keyte, Gt Book			
	Miramar(R.Porto)	Portugal	100	H*	1143		Spain	2	A* H*	(H)	George Millmore, Wi			
	Limoges	France	300	A,F,H,KB	1152		Spain	10	H*		Clara Dindar white in	Apploby		
		Germany_	5	H*						(1)	Clare Pinder, while in	Appleby.		
92		Spain	20	11	1179		Sweden	600	H*.L	(J)	Tom Smyth, Co.Ferma			
			20	A*,H*,K*	1188		Belgium	5	Н	(K)	David Stevenson, Sw			
92		UK	0.0	J	1188		Hungary	135	H*	(L)	Thomas Williams, Tra			
)1	Munchen-Ismaning	Germany	300	A	1197		UK	7	H.K	(M)	Tom Winzor, Plymout			

India India Sao Tome

Ecuador

4.940

4 950

4.960

AIR Guwahati

AIR Srinagar VOA via Sao Tome R.Federacion, Sucua

QSL

REVIEW BOOKS

5U8S

BROROCAST) PROJECT COMPETITION

9.985 (Eng 2200-2300) SIO333 at 2300 in Co, Fermanagh.

India

Swaziland

Nigeria

1925

2 00

A B E.H.I.N

4.760

4.760

TWR Manzini

R.Integracao FRCN Kaduna

FEATURE

Quite a few of the broadcasts in the 7MHz (41m) band are intended for European listeners. Amongst those noted were VOA via Greece? 7.170 (Eng 0400-0700, also to N. Africa), rated 33453 at 0545 in Cyprus; Vatican R, Italy 7.250 (Eng 0600-0620) 54444 at 0604 in Plymouth; R.Japan via Woofferton, UK 7.230 (Jap, Eng. 0600-0800) 54444 at 0700 in Appleby; Monitor R.Int via WSHB 7.535 (Eng [Various Sat/Sun] 0400-0958) 44444 at 0826 in Woking; AWR via Forli, Italy 7.230 (Eng 0900-1000) 44333 at 0930 in Scalloway; R.Portugal 7.110 (Port 0600-1300) 44444 at 1129 in Oxted; Sudwestfunk via Rohrdorf 7.265 (Ger 24hrs) 33233 at 1245 in Liverpool; AIR via Aligarh? 7.410 (Hi, Eng 1745-2230) SIO444 at 1820 in Macclesfield; VOIRI Tehran 7.260 (Eng 1930-2028, also to M.East) 32432 at 1931 in Bridgwater; Voice of the Mediterranean via Russia? 7.440 (Eng 2000-2100) 44444 at 2005 in Morden; Israel R, Jerusalem 7.465 (Eng 2000-2025, also to USA) 22222 at 2020 in Truro; DW via Sines 7.285 (Eng 2000-2050) 44444 at 2030 in Galashiels; RCI via Skelton, UK 7.235 (Eng 2100-2230, also to Africa) 23322 at 2105 in E.Bristol; R.Bulgaria, Sofia 7.530 (Eng. 2000-2100) 55555 at 2110 by Peter Pollard in Rugby; R.Romania Int, Bucharest 7.195 (Eng 2100-2156) 54444 at 2114 in Norwich; China R.Int via Russia 7.170 (Eng 2200-2257) 43334 at 2200 in Dudley; R.Ukraine via Myklolayiv 7.150 (Eng 2230-2300) 53444 at

Some to other areas may also be received here. They include KTBN via Salt Lake City 7.510 (Eng to N.America 0000-1600), logged as 23322 at 1035 in Morpeth; R.Prague, Czech Rep 7.345 (Eng to N.America 2230-2257) 44344 at 2230 in Woodhall Spa; R.Austria Int via Moosbrunn 7.325 (Ger, Fr, Eng to N.America 0000-0230?) SIO444 at 0130 in Co.Fermanagh; WJCR Upton, USA 7.490 (Eng to E.USA 24hrs) 34443 at 0135 in Kilkeel.

In the 6MHz (49m) band HCJB Quito 5.865 (Eng to Eur 0700-0900) was 45554 at 0709 in Wallsend; WEWN Birmingham, USA 5.825 (Eng to Eur 2100?-1000) 54444 at 0710 in NE.Bedford; Croatian R via Deanovic 6.180 (Eng, Cr to Eur) 32332 at 0700 in W.London; KAIJ Denton, USA 5.810 (Eng to N.America 0000-1400) 23322 at 0859 in Morpeth; WWCR Nashville, USA **5.935** (Eng to USA 0100-1400) 24433 at 0940 in Oxted; R.Nederlands via Julich 6.045 (Eng to Eur 1130-1325) 55555 at 1130 in Dudley; R.Nederlands via Wertachtal **5.975** (Eng to Eur 1130-1325) 54444 at 1210 in Plymouth; SRI via Lenk 6.165 (Eng, Fr, Ger, It to Eur 0500-2030) 55533 at 1350 in Herstmonceux.

Later, Vatican R, Italy 5.883 (Various to Eur [Hung 1815-1830]) was SIO555 at 1820 in Macclesfield; R.Pyongyang, Korea 6.575 (Eng to Eur 2100-2155) 33333 at 2120 in Galashiels; China R.Int via ? 6.950 (Eng to Eur 2000-2157) 43433 at 2115 in Freshwater Bay; Polish R, Warsaw 6.035 (Eng to Eur 2030-2125) 33443 at 2120 in Rugby; RCI via Skelton, UK 5.995 (Eng to Eur, Africa 2100-2200) 22322 at 2150 in E.Bristol; RCl via Sackville 5.925 (Eng to Eur, Africa 2100-2200) 44554 at 2156 in Bridgwater; R. Taipei Int via WYFR? 5.810 (Eng to Eur 2200-2300) 33233 at 2200 in Appleby; R.Ukraine Int. 5.905 (Eng to Eur 2200-2300) SIO444 at 2200 in Co.Fermanagh; BBC via Antigua, W.Indies 5.975 (Eng to C/N.America 2100-0800) 32223 at 2200 in Stalbridge; Deutschland R. Berlin 6.005 (Ger to Eur 24hrs) 32232 at 2225 in Liverpool; R.Prague, Czech Rep. 5.930 (Eng to USA 2230-2300) 54544 at 2230 in Morden; R.Austria Int via Moosbrunn 6.155 (Eng to Eur 2230-2300) 43444 at 2230 in Truro; WHRI South Bend, USA 5.745 (Eng to E.USA, Eur 2200-0400) 45444 at 2340 in Woking; Voice of Greece 6.260 (Gr, Eng to N.America 0000-0350) SIO333 at 0146 in N.Bristol; R.Nederlands via Dushanbe 5.905 (Eng to S.Asia 0030-0125) 33443 at 0150 in Kilkeel.

I,J E,F,I K,N B

0005

### LIST OF EQUIPMENT USED LM&S \$February, #March, \*April'98

- \$ # \* Darr in Beasley, Bridgwater, Yaesu FRG-100 + a.t.u. + 15m wire

- CR70A + a.t.u. + r.w.

  Eric Duncan, St Andrews: Icom IC-R8500 + 1.75m diam m.w. Icop or W-Q
- The bullets, 33-March Students, Identify 19-100004 F1,73m and milk Bulp of 44-4 John Eaton, Woking: JRC NRD-345 + Datong AD270 or a.t.u. + r.w. David Edwardson, Wallsend: Trio R-600 + Pi-Balun + invert V trap dipole or 2.5m X 2.5m loop.
  Stan Evans, Herstmonceux: Kenwood R-2000 + 8alun + 11m wire in loft.
- Bill Griffith, W.London: JRC NRD-535 + 25m wire. Alec Griffiths, Thurso: Radio Shack PRO-2045 or Philips AS440 or Sanyo
- Alec Girmins, Inuizo, Aladio Shadix PHD-2495 or Philips ASA440 or St 63001 or Stepeletone MBR-7 or Vega Selena + Jejoele or r.w. Gerald Guest, Dudley: Roberts RC818 + r.w. (location 300m a.s.l.) David Hall, Morpeth. ADR AR7030 + 13m wire. Tony Hall, Frashwater Bay, IOW: Yeasu FIG-7 + 13m wire or RE845 Ted Harris, Manchester: Roberts RC818

- Tean Pains, Manchester, Noberts No.16
  Francis Hearne, M Pistrois Sharp W01370 r.rw.
  Brian Heath, Stapleton: JRC NRD-5357 r.rw.
  Simon Hockenhull, E.Bristol: Roberts RRIV: Todt, Bush TR130.
  Robert Hughes, "Liverpool: Lower H=725 Europa + PR-150 or ADR AR7030 +
  15m indoor wire or Drake R8E + RF Systems MTA on roof.
- Sheila Hughes, Morden: Sony ICF-7600DS + loop or Panasonic DR48 + 15m
- \$#" Rhoderick Illman, Dxted: Kenwood R-5000 + r.w. or AN-1 \$#" Brian Keyte, Bookham: AOR AR7030 + r.w. or loop.

\$ # \* Ross Lockley, Galashiels: Realistic DX-300 + a.t.u. + 40m wire or Sangean

John Slater, Scalloway. Tom Smyth, Co.Fermanagh Ernest Wiles, NE.Bedford.

Thomas Williams, Truro

(N)

(O) (P) (Q)

- ATS903A

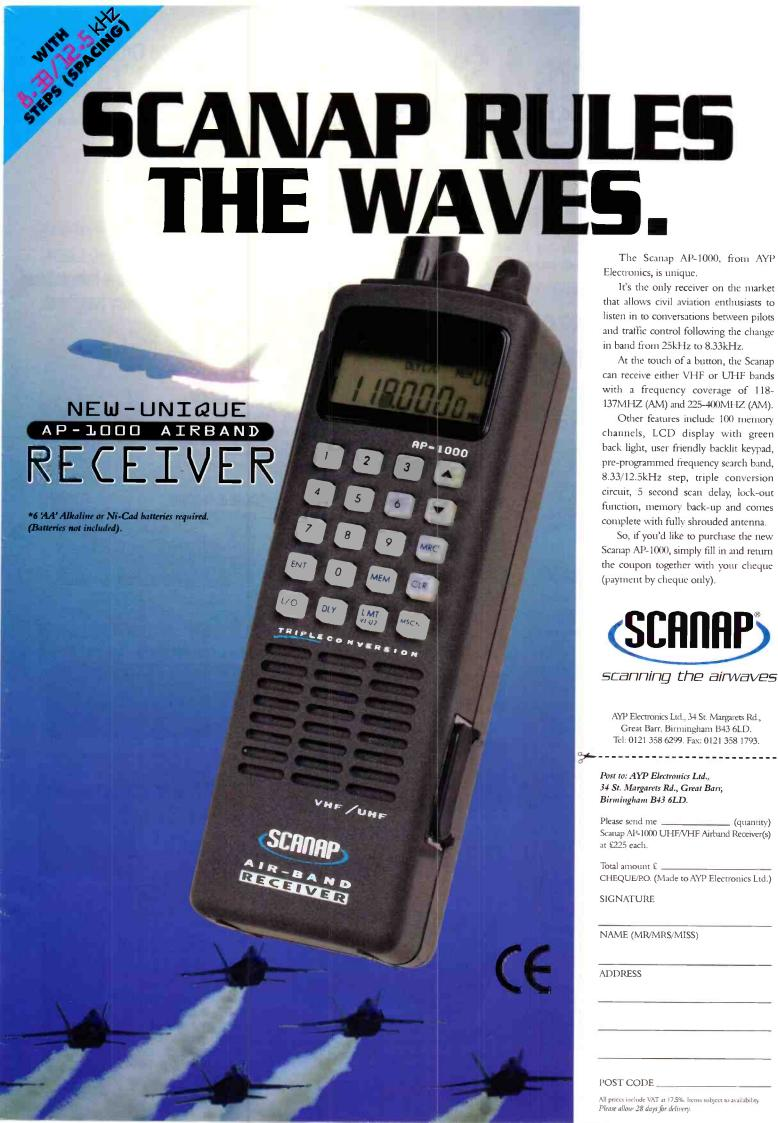
  Eddie McKeown, Newry, Tatung TMR 7602.

  George Millmore, Wootton, IoW: Sangean ATS-803A or Racal RA17L + loop.
  Fred Pallant, Storrington: Tion R-2000. + Howes CTUB at u. + r.w.

  John Parry, Lamaca, Oprous: Realistic DX394 + r.w.

  Clair Pinder, while in Appieby, JRC NR0-525 + a.t.u. + r.w or Sony ICFSTANSES.

- SVIDO.
  Peter Pollard, Rugby, Sony ICF-2001D + r.w.
  Vic Prier, Colyton; RCA AR88LF + a.t.u. + 20m horizontal loop in loft or Redifion R551N + active vertical in loft.
  Paul Pytos, Hulti-Fisher 55 timer 1-3m wire or loop.
  Philip Rambaut, Macclesfield: Int.Marine Radio R 700M + r.w.
- Frillip Aardhadt, Modersteine in: Norman about n 7,004 + 1.w Tom Read, Macclesfield: Tatung TMR 7602 + at 1.u + 10m wire. Richard Reynolds, Guildford. Sangean ATS-803A + l.w./m w. loop or 60m digole or r.w. in 14m Arthur 14m Arthur
- Tom Smyth, Co. Fernmangh: Sangean ATS-803.0 A Morphy Richards R191.
  Tony Stuckells, Thornton Heath. AGR ART/303 + 20m. wire or loop.
  Film! Idownsend, London: Love HF-225 + preselector + rtw. or loop.
  Emest Wiles, NE, Bedford: AKD Target HF3 + a t. u. + Windom.
- Ernest Wiles, while in Malta, Tenerife & Tunisia: AKD Target HF3 + indoor
- Thomas Williams, Truro: Gundig Yacht Boy 206 or Sharp 5454 + r.w. Tom Winzor, Plymouth: Kenwood R-1000 or Trio 9R59D or Trio 59D 9RS + Miller ant.





Certificate A4942

22, Main Road, Hockley, Essex. SS5 4QS Open Monday - Saturday 9.00am to 5.30pm

Web Site Latest info:

http://www.waters-and-stanton.co.uk



### PRICE MATCH



We will match or beat our competitors' prices on genuine new UK stock.

Our huge buying power plus our 24 years experience gives you the kind of deal that no other company can match! Call us Today

Free-Phone Order Line

E-mail: sales@wsplc.demon.co.uk

Web: http://www.waters-and-stanton.co.uk

Orders: 0500 737388

01702 206835 **Enquiries** 01702 206835

01702 204965 **FAX** 01702 205843

E-mail sales@wsplc.demon.co.uk

On any product over £100, simply pay 10% now and the balance 3 months later INTEREST FREE Subject to credit status SCOOP PURCHASE!

Open Mon-Sat 9.00AM - 5.30PM

Short Wave

### **MVT-7000 Scanner Special**

1998 Catalogue

Are you buying at the best prices?

tener? Make sure by getting the

Radio Communications

Are you aware of over 1400 different

products for the ham operator and lis-

industry standard catalogue for 1998



### Save £70! Was £249.95

# Now £179.95

- \* WFM, NFM, AM
- \* 200 Memories in 10 banks \* 20 channels per second
- speed Programmable Steps
- Illuminated Display
- \* Audio and Carrier Search
- Signal Strength meter
- \* RF atenuator switch
- \* Ni-cads and AC charger

Your chance to purchase this popular Yupiteru scanner at a verv specila price. Full UK warranty included.

\* Largest in Europe

\* 176 Colour Pages \* 1000 Photographs

\* Over 400 Products \* Technical Specifications \* News Snippets

Now established as the fore-

tion is completely new with

every page in full colour and

almost every item illustrated.

can get the best guide ever.

Garmin

**GPS-III** With complete

moving map of the UK &

Europe

For the cost of a magazine you

most equipment guide this edi-



### Realistic DX-394 Short Wave Receiver

\* 150kHz - 29.999MHz \* AM LSB USB CW \* AC Mains supply built-in \* External 12V socket \* Whip antenna supplied \* External SO-239 antenna socket \* Built-in speaker \* S-meter \* 100Hz steps

\* Fine tuning control for SSB \* Digital display \* Pre-set broadcast bands \* Built-in clock and timer \* Alarm \* Dimmer \* RF gain \* Noise blanker \* 160 Memories \* Temporary memo storage \* Dial lock

\* 20dB attenuator There's much more - Get your order in today.

### Yupiteru MVT-9000 Ours are



### **CE Approved**

Not all versions are - buy from us and be confident - of legal UK stock!!

- 530kHz to 2039MHz
- 1000 Alphanumeric Memories
- Duplex monitoring & tracking
- USB LSB CW AM FM
- Channel spectrum scope
- \* Blistering scanning speed
- Good performer on the SW bands
- Totally programmable
- Multiple tuning steps
- Extremely sensitive front-end
- Good strong sugnal performance
- Includes AC charger and Ni-cads

### KENWOOD R-5000



- 100kHz 30MHz SSB CW AM FM
- 100 Memories 10Hz steps
- \* 3 IF Filters
- \* Analogue S-meter \* Dual AGC
- Dual Noise Blanker
- Wide dynamic range Notch filter
- IF shift control
- Built-in timer Built-in AC supply

### Ext. 12v DC operation

5kHz - 30MHz SSB - CW - AM, Dual Filters, 60

Memories, Front-end bandpass filters, Internal 8 x AA ni-cad holder plus charger, 12V or 230V external supply - see Review this month

### ICOM ICR-8500

### £1549

212.95

plus £1.50

Postage



- 100kHz 2GHz SSB CW FM WFM AM 1000 Memories 4 IF Bandwidths Alphanumeric display Analogue S-meter

- RS-232 interface IF shift & Audio filter
  - Keypad entry option Min tuning step 10Hz 12v DC supply Windows software £49.95

### Fairhaven RD-500 20kHz - 1.75GHz £799.95



The new Fairhaven RD-500 offers you wide band coverage on all modes SSB - CW - FM AM. The enormous memory capacity and alphanumeric display enables you to build up a very comprehensive

### WAT-2 Short Wave ATU **WATSON**

- 500kHz 30MHz £69.95 6 Band Positions
- "Q" Control
- Long wire systems
- Coax feed systems SO-239 output
- Size 84x55x60mm





The GPS-38 can give your location within 50ft! Totally self-contained, it runs from 4 x AA cells and has a live route display that traces your progress graphically. Measures distance, speed, altitude, Lat/Long, and even WAB grid locator!



12 channel receiver means fast positioning from switch-on, and the display width can be zoomed to cover from 500ft to 5,000 miles. Sit the GPS-III on the dashboard and watch your progress as you travel. Display rotates vertical or horizontal. We have the latest UK version

The new GPS-III is loaded with a moving map covering millions of miles of motorways, ordinary roads, railways, rivers and shorelines.

### EEES.. on Batteries



- \* Rechargeable Alkaline
- \* 1.5V cells
- \* No memory effects
- \* Charging mid cycle is OK
- \* 5 year charge shelf life
- \* 3 times capacity of ni-cads Very low cost

### **Price Down**

This is a brand new technology which has major advantages over nicads. Now you get a 1.5v cell that will hold its charge for up to 5 years and has 3 times the current capacity of normal ni-cads. We are offering these at a very special price direct from Canada. In stock

Starter Kit comprising 4 x AA and AC charger 4 x AA cells - fully charged 8 x AA cells - fully charged £5.95 £10.99 4 x AAA cells - fully charged £6.25

### PR-7030 PLUS Anniversary Edition Whilst Stock Lasts!



\*0 · 32MHz \*SSB CW AM FM Data \*AM Synchronous \*100 Memories \*4 fil-ters fitted \* Switched Pre-amp \* Passband tuning \* Enhanced AGC \* Noise spike compression \* Six level attenuator \* Bar S-meter \* AC adaptor included

### AR-7030 Standard model £694.95

Accessories:		
CNB-401		£11.95
CSA-401		£36.95
WSC-1000	Soft case	£14.95

### **AOR AR-8000 Scanner**



- £299.95 500kHz - 1900MHz
- WFM, NFM, SSB, AM 1000 Memory Channels
- 20 Search Banks
- 30 ch. per second search Band Scope Display
- Password Protect
- Computer control outlet
- Signal Strength meter
- Illuminated Display
- Programmable Steps
- Ni-cads and AC charges

### £249.95

### MVT-7100 Scanner

- 100kHz 1650MHz
- NFM, WFM, SSB, AM 1000 Memories
- Signal Strength Meter Illuminated keypad - display
- 500 Ch. pass memories
- \* 30 Ch. per second speed
- Unique mode scan
- \* Ni-cads & AC Charge



This portable active antenna covers 300kHz - 30MHz and also provides adjustable front-end selectivity. Ideal for use indoors and outside portable operation, it is the answer to those looking for a compact antenna system for short wave work

### 24 Hour Digital WallClock £34.95

### + Temperature & Date

- \* 265mm diameter
- \* 24/12 hours LCD
- \* 55mm digits
- \* date day month
- \* Celsius / Fahrenheit
- \* 2 x AAA cells
- **Available**





### AT-2000 Listener ATU

For the very best in ATUs the AT-2000 has to be the choice. Hundreds in use around the UK - it's the



£99.95

### MFJ-784B DSP filter

MFJ tunable DSP filter

- Works with any receiver or transceiver
- \* This filter is fully programmable with memories \* 16 factory pre-set positions for easy use
- \* Plugs directly into the headphone socket
- \* Drives speaker or headset to good volume
- \* Requires 12v DC at approx. 500mA.

### **URISON GPS Active Antenna**



- 1.6GHz GPS ant.
- 39.95 Low profile for car
- \* Magnetic mount design
- \* 6dB-gain design
- \* Guarantees improved range
- \* BNC terminated coax.
- \* OK for Garmin etc.

### **OptoElectronics Scout**

- \* 10MHz 1.4GHz
- 400 Memories

- Interfaces with AR-8000
- Ni-cads and charger



### Watson





### SALE

### **Micro Counter**

New from Optoelectronics is the Techtoyz counter that is "pager" size and can clip on to your belt. Claimed to be the smallest in the world, it covers 10MHz to 1.2GHz. Runs for 10 hours from 1 x AA cell



### Opto R11

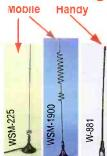
A nearfield receiver that covers 30MHz -2GHz in less than a second and locks onto any FM signal providing good speaker output and instant deviation reading. Includes nicads and charger. £369.95



- \* Mounts handy or GPS on dash grill
- \* The safe way to go mobile
- \* Quick release feature.
- \* Doesn't use nasty adhesive!



### Scanning Antennas



### Aeronautical, Marine Emergency Services W-881 Super gainer 25 - 1900MHz BNC

VSM-1900 Mobile 1ini magnet antenna 5 - 1900MHz plus cable fited BNC £29.95

£19.95

### VSM-225 Airband Mobile /lini magnet antenna 'HF/UHF airband plus

able fitted BNC

£29.95

### ICOM PCR-1000 FREE ACARS Software! PRICE MATCH OMPATIBLE NEW DSP Module £59,95

10kHz to 1300MHz SSB FM AM computer receiver. The

remote black box plugs directly into your PC. Because it can be positioned remotely from the PC, their is no problem with interference. The is the next generation of VEW DSP version £369.95 receivers - here now! Its perfor-

mance knocked our socks off.

### WATSON Hunter Counter



### **Amazing Price**

- \* 10MHz-3GHz
- 8 Digit Display
- \* Battery Save
- Hold button 6hr batt life
- \* Ni-cads
- \* Charger
- \* Antenna

### Yaesu FRG-100



Probably one of the most underated receivers on the market. It covers the complete short wave spectrum and performs better than anyting else in this price bracket. With our 10-day approval you can't go wrong! Runs from 12V. Suitable matching power supply £44.95.

### ICOM IC-R10

WMM-1



### Save £80! 500kHz - 1300MHz

- NFM, WFM, AM, SSB 14 tuning steps
- \* 1000 Memories
- Multi scan modes \* Real-time band scope
- Noise blanker
- bypass memories
- Inc. Ni-cad & Charger

### Watson

### Multimode Modem \* Needs PC 286 or hetter Packet AMTOR CW

SSTV, Fax, RTTY NAVTEX SYNOP Transmit and receive

Includes software No external power required \* Connects to RS-232





# Small Loop Antennas Building and Deploying





Last month in part one we ommited to feature the pictures Fig. 1.5a, b & d so here they are. The photo shown was Fig. 1.5c

ast month Joe Carr took a look at the basic loop antenna, the theory behind its ability to discriminate between interfering stations, some construction details, and started to discuss how to actually use the loop antenna. This month he looks a bit more at deploying the loop. After all, it's in the use that a project proves its merit.

### Deploying the Loop - Coaxis Stations

The ability of the loop antenna to null interference results from the fact that the maxima and the nulls Fig. 2.1: Use of a spoiler loop to null, coaxis, same or adjacent are separated by 90°. Thus, the loop antenna has two nulls 180° apart. Although some less-thanideal loops have different null depths on the two sides, most well constructed loops have a balanced situation unless there is some local object distorting the pattern. This geometry means that the best null occurs when the undesired signal arrives from a direction that is 90 degrees with respect to the desired signal. In that ideal situation, the maxima is aimed at the desired station and the null at the interfering station.

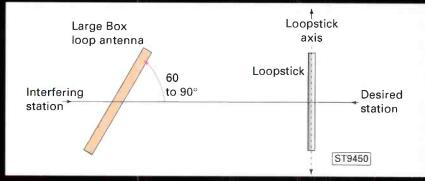
But what happens when the interfering station and the desired station are on the same axis? If both are in the same direction, the answer is "not much." But if they arrive from opposite directions (as in Fig. 2.1), then there is quite bit we can do. One solution is to use a loop in conjunction with a sense antenna, while another is to place a spoiler loop behind the receiver loop. Let's take a look at both options.

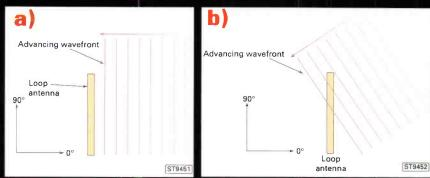
Figure 2.1 shows the use of a spoiler loop placed between the receiver antenna (a loopstick) and the offending station. The spoiler loop is a box loop of similar dimensions to the Sports Fans Loop in Part 1. It is skewed on the axis 60° to 90°, the exact amount being determined experimentally for each situation. The spoiler is placed 300 to 900mm behind the receiver antenna, again the exact amount being determined experimentally. Although the use of a loopstick is shown (the assumption being that a portable m.w. radio is being used for reception), a box loop can also be used for the receiver. Indeed, when a communications receiver is used, both loops will be

### Deploying the Loop Antenna in **Elevation Extent**

Most discussions of loop antennas assume that the signal arrives in the horizontal plane, i.e. at an angle of 0° with respect to the horizon (Fig. 2.2a). For most ground wave signals, this is the situation. But for sky wave signals, the angle of arrival is higher than 0°. For example, in Fig. 2.2b, the signal arrives at a 45° angle, while at Fig. 2.2c it arrives at a 90° angle.

Unfortunately, loop sensitivity is not uniform at all elevation angles. Figure 2.3 shows the relative sensitivity of a typical loop antenna for different angles of arrival, and for different ground conductivity and dielectric properties. Curve A in Fig. 2.3 shows the response when the loop is over ground with poor conductivity, while curve B shows shows the response over ground with good conductivity. Note that there are only a few values shown on the axes of Fig. 2.3. The reason is that this graph is to show the concept. Any attempt at more precision would be fallacious because it would pertain only to one location with one specific ground dielectric and conductivity situation Short Wave Magazine, May 1998





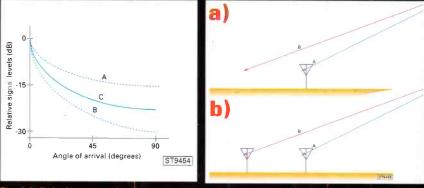


Fig. 2.4: Effects of changing angle of arrival.

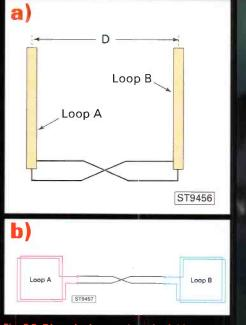


Fig. 2.5: Diversity loops: a) vertical; b)

REGULAR | MENS | FERTURE | BRORDCRST | PROJECT | SPECIAL | COMPETITION | OSL | REVIEW | BOOKS | SUBS | PROMO | Palomar PAntenna

(there is too much variability to make any one graph meaningful). Most people would find performance more resembling curve C. The point to take away from Fig. 2.3, however, is that two factors will affect the signal strength received: angle of arrival and the properties of the ground underneath the antenna.

A solution to the angle of arrival problem is to provide the loop antenna with an AZ-EL mount similar to those used by amateur astronomers on their telescopes. The azimutal function would take care of pointing the loop at the station, while the elevation function would accommodate different angles of arrival.

Sky waves can be notoriously fickle, as anyone who'se tried to listen to fading short wave signals will attest. Unfortunately, instabilities in the ionosphere cause the angle of arrival of sky wave signals to shift. In Fig. 2.4a, the antenna will pick up a decent signal when the signal's angle of arrival is as line A, but when the ionosphere shifts, depressing the angle of arrival at bit, the signal will overshoot. The antenna will pick up considerably less signal, or none at all. A solution to this problem is to use a pair of antennas in what is called 'space diversity reception' (Fig. 2.4b). In this case, two antennas, usually space half wavelength apart, are connected together so that the signal will increase in one as it fades in the other.

A approach proposed by Jasik [1961] is to use a diversity loop antenna array, such as Fig. 2.5; the configuration in Fig. 2.5a is a vertically oriented scheme, while that in Fig. 2.5b is horizontally oriented. In both cases, the loops are spaced a distance (d) apart that is less than quarter wavelength, but not too much less. My best guess is that the spacing ought to be 0.1 to 0.25λ. The exact spacing for a particular frequency and location should be found experimentally.

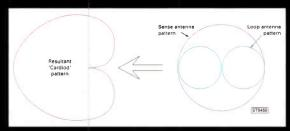
The antenna configurations of Fig. 2.5 are not for free, however. The patterns of the loops alters. Depending on the positioning of the two loops, the pattern may deteriorate rather badly, although at some spacings it will be a rather clean "four-leaf clover" pattern.

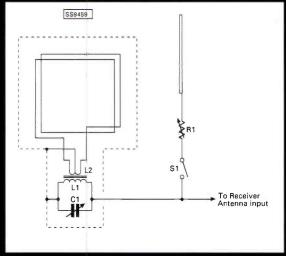
The feedline harness between the loops is phase reversed to provide a 180° phasing difference. The feedline to the receiver is connected to the feedline approximately midway between the two antennas.

### Deploying the Loop Antenna -Undirectional Nulling

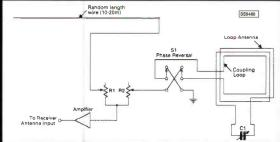
The pattern of the ideal loop antenna is a figureof-eight, with nulls orthogonal to the plane of the loop and maxima in line with the loop plane. Nearby objects can distort the pattern. Various problems seen include filling in the nulls, or making the nulls uneven, or altering the positioning so that the nulls are not exactly 180° apart. One reason for using a shielded loop is to overcome these effects. In this section, let's look at loop antennas in which the pattern is intentionally distorted.

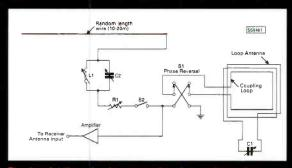
One problem with loop antennas is that they are bidirectional: you have two maxima 180° apart, and two minima, 180° apart, with the nulls and the maxima being orthogonal to each other. This pattern results in a problem that especially afflicts radio direction finding (RDF) applications of the loop. In RDF work, the loop is aimed at the station such that the null intercepts the

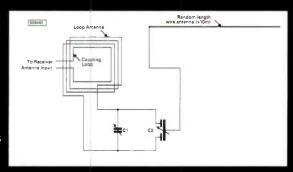




g. 2.7: Use of a sense antenna to produce cardioid







g. 2.10: a) use of a differential capacitor nd amplitude control; b) a differential ca

# HAYDON COMMUNICATIONS

MAIL ORDER: 0181-951 5781/2

London showroom & Mail Order 132 High St. Edgware, Middx HA8 7EL. Tel: 0181-951 5781/2. Fax: 0181-951 5782 Open Mon-Fri 9.30-5.30pm. Sat 9.30-2pm



(NEXT DAY DELIVERY £10 TO MOST AREAS)

W. Midlands showroom

Unit 1, Canal View Ind. Est., Brierley Hill, W. Mids. Tel: 01384 481681

Open Mon-Fri 9.30-5pm. Sat 9.30-2pm





### SCANNERS

### AR-8000

The UK's best selling handheld scanner. Covers everything from 500kHz-1900MHz. All mode. AM, NFM, WFM, USB, LSB + CW.

ONLY £289,00

Soft case for AR-8000	.£17		95
ARE-125 girhand filter	270	ú	nn



### MVT-7100EU

Wideband handheld scanner covers 500kHz-1650MHz. (All mode).

SALE PRICE £ ] 99.00 Soft case for 7100EU .....£19.99



### MVT-9000

The ultimate handheld scanner on the market. Covers 530kHz-2039MHz (all mode). Outperforms any other handheld on the market.

ONLY (£3) 11 (9) (9) 5

Soft case for MVT-9000.....£19.99



### ICOM IC-R10

The latest high tech scanner. Covers 500kHz-1300MHz. (All mode).

ONLY £2259,00 Soft case for IC-R10....£13.95 Standard AX-400.....£199.95

### COMMUNICATION RECEIVERS



### AR-5000

The AR-5000 advances the frontiers of performance providing excellent strong

signal handling, high sensitivity and wide band coverage. Covers 10kHz-2600MHz.



### 

Next generation" technology brings you super wide band,

all mode coverage from 0.1-2GHz. It's a professional quality communications receiver with versatile features from high speed scanning to computer control.



### AR-3000A

This highly acclaimed reciever has set its own place in today's demanding market. Your listening horizons are truly extended by its Rx range of

100kHz to over 2GHz and high level performance is achieved by its electronically swiched 15 band pass filter



### BEARCAT UBC-9000XLT

An amazing receiver with

coverage from 25-1300MHz. 500 memories give ample storage along with auto store, selectable mode, turbo scan (100 channels per sec) alpha numeric facility and much



# **AOR AR7030**

Third anniversary special edition. Buy one this month

and get a UPNB7030 notch filter & noise blanker & telescopic antenna free of charge.



### YAESU FRG-100

Brilliant short wave receiver.

Outperforms any other receiver in its price bracket.

ONLY £399.95



### TARGET HF-3

**Budget communications** receiver. Comes complete with mains PSU and long wire aerial.

ONLY £149.95

HF-3M as above plus WEFAX decoder .....£199.95



### AR-7030

Award winning communication receiver with synchronous AM + remote control. It has been reviewed

by almost every country in Europe with outstanding comments.

ONLY £689.00

### MANA SPECIA

### FAIRHAVEN RD-500



20kHz-1.75GHz. ONLY £749.95



<sup>≝</sup>PCR-1000

10kHz-1300MHz, SSB FM, AM computer receiver.

### KENWOOD R-5000



Communications receiver. ONLY 2899.95

AR-3000A	As new£549.95	AR-7030	As new	C400 05	Target HF-3	VGC	C100 05
AR-8500	Immaculate £1099.95	NRD-525G	As new		AR-2001	25-550MHz	
R-8000	Excellent condition£259.00	Drake R8E	With VHF converter	THE RESIDENCE OF THE PARTY OF T	Opto Scout	As new	
MVT-7200	As new£229.95		VGC		Opto Cub	As new	
AR-2700	VGC £149.95		VGC		ICF-7600D	SW portable	
MVT-7100	As new £169.95		As new.	THE RESERVE OF THE PERSON NAMED IN	MVT-7000	VGC	
PRO-62	VGC £149.95		As new.		PRO-44	Handheld scanner	
PRO-46	VGC£99.95		As new	The State of the Land of the Land	PCR-1000	As new	THE RESERVE AND PARTY OF THE PA

# HAYDON COMMUNICATIO

L ORDER: 0181-951 5781/2

London showroom & Mail Order 132 High St. Edgware, Middx HA8 7EL. Tel: 0181-951 5781/2. Fax: 0181-951 5782 Open Mon-Fri 9.30-5.30pm. Sat 9.30-2pm



W. Midlands showroom

Unit 1, Canal View Ind. Est., Brierley Hill, W. Mids.

Tel: 01384 481681

Open Mon-Fri 9.30-5pm. Sat 9.30-2pm





### OPTOEL ECTRONICS



### TECHTOYZ MICRO COUNTER

Optoelectronics are ready to pioneer the market by proudly introducing the latest in technology for frequency counter, the

Techtoyz Micro counter. It is the smallest frequency counter in the world with a frequency coverage of 10MHz-2GHz. The AA alkaline battery which powers the counter acts as the antenna, so no external antenna is needed.

SALE PRICE 适/ 岁。岁为

Micro DTMF Decoder......

.....only £89.95



### OPTO CUB

Miniature frequency finder covers 10MHz-2.8GHz. Includes nicads, charger & antenna. Beware of cheap look-alikes. This is the only counter below £100 with digital capture.

RRP S189: SALE PRICE (29)(9)





### OPTO SCOUT 3.1-Mk2

Latest mini frequency finder from Optoelectronics. It will capture and memorise up to 400 frequencies that can be recalled directly into the AR-8000. Supplied with ant,

nicads and fast charger. RRP \$399.

SALE PRICE £349.9 This month we're giving away a free DB-32 with every Scout sold.



### NEW R11

Nearfield FM test receiver covers 30MHz-2GHz.

SALE PRICE **£**299.95



### THE XPLORER

How much would you pay for a freg counter. R-10 Interc'r freq., recorder, decoder, deviation meter and GPS interface? The Xplorer does it all!

RRP 5899: SALE PRICE 25(5)9/9/000



### Icom R10 + Scout

R10 + Opto Scout including reaction tune data lead. £649.



BUY THE AR-8000 + OPTO SCOUT TOGETHER INCLUDING **MODIFICATION &** 

CONNECTING CABLE, RRP \$829.

SPECIAL OFFER {\$(6)29) (0)(0)

### SCANNING ACCESSORIES

# NEW Q-TEK HF

Superb quality short wave ATU. Ideal for scanners. Out performs any other tuner of its size. 100kHz-30MHz. BNC input/output.

Connect to a long wire and you'll notice the difference.

### NEW Q-TEK HF-M3

Superb high quality mini (20" along) HF antenna with micro mag mount. Gives ideal HF reception whilst in the car. Supplied with coax & BNC plug fitted. (O-30MHz)

95 p&p £3.50

### SCANMASTER SP-55

Boost reception of your scanner with this pre-amp. 25-1500MHz, variable gain, band pass filters.

RRP £69.95 P&P £3.50

### **Q-TEK HF INDUCTIVE** INTERFACE

Allows the connection of any HF antenna to any scanner that has a BNC connector. Simply connect the long wire antenna to the push terminal on the top of the interface and attach to your scanner in place of your existing antenna.

# POLICE STYLE HOLSTER HHC-2

Matches all handhelds can be worn on the belt or attached to the quick release body holster.

P&P £1



### EP-300

Deluxe over the ear earpiece.

5) + P&P £1

### MA-339

Mobile holder for handhelds

+ P&P £2

QS-200

Air vent holder ......£9.99 P&P £2

### QS-300

A fully adjustable desk top stand for use with all handhelds. Fitted coaxial fly (FAI) with BNC & SO239 connectors

OUR PRICE (2) 9,9/5 P&P £2

### HANDHELD ANTENNAS

### **REGULAR-GAINER RH-770**

21cm flexible whip that is ideal as replacement

OUR PRICE £ 1 2.99 P&P £1

### **SUPER-GAINER RH-9000**

40cm flexible model for the ultimate in gain.

OUR PRICE \$16,99 P&P \$1

NEW DB-32 A miniature wideband antenna. Receives 30 - 1200MHz, BNC fitting only

1.5" long. It's superb (for its size). 29.95

TSA-6671

BNC magmount...

£22.95

### AIR-44

Prof quality base antenna for AIR. (Civil & military). Due to popular demand we have now introduced a SO-239 version of the highly popular AIR-44N (1.7m long).

£69°,95 p&p £8.50

AIR-33 (As above) 1m long .....£44.95 P&P £5

### Q-TEK APOLLO 2000

A brilliant new compact indoor antenna that covers 0-1650MHz and is just 20" tall (collapsed). Supplied with coax and BNC plug fitted.

ONLY 249 95 P&P \$5

### **Q-TEK HYPER SCAN**

Receive 25-2000MHz. A high performance wideband antenna with PL-259 fitting. Complete with mounting brackets.

OUR PRICE

95 P&P £8.50

### **Q-TEK D.C. 2000**

A high performance wideband antenna offering superb performance from 25-2000MHz. Transmit range:- 6m, 2m, 70cm, 32cm & 23cm (power handling 200W). Fitted with low loss 'N' type connector. Supplied with mounting brackets.

OUR PRICE PA

P&P £8.50



### NISSEI HS-8000

Miniature wideband scanning antenna covers 25MHz-2.8GHz, Includes 5m coax + BNC fitted. (4" long).

Short Wave Magazine, May 1998

# AMAZING PRICES GUARANTEED! PHONE NOW - YOU'LL GET FIRST-CLASS SERVICE, SAVINGS AND SUPPORT.

### NEW PRODUCTS



### THE Q-TEK INTRUDER MODEL QT-2000

Superb quality wideband receiving antenna. Covers 100kHz-2GHz (all mode). ★ Size only 290 wide x 430 high x 45mm deep. ★ Can be mounted like a picture frame on a

wall ★ Can be loft mounted ★ Mounted externally like an alarm box \* 2 x SO239 sockets.

For HF:- this unit utilises 6 independent HF "inductively" shortened verticals and has a separate wire connection for using the internal MLB (Magnetic Balun).

For VHF/UHF:- thats a semi-secret, although a clever mixture of fan dipole arrays and inductively fed elements help maximise it's performance:- It's the most compact all round aerial that works very well!

Ideal indoor or out.





### The BK Scanning UK Scanning Directory

6th Edition **New UK Scanning Directory** (6th edition). 25-1.8GHz.

(P&P £2).

### GARMIN PRODUCTS



### GARMIN GPS-III

The latest hand-held GPS with a pre-loaded map of Europe.

ONLY £339.95 Free post



### **GARMIN GPS-38**

Budget hand-held GPS with built-in antenna.

ONLY

£99,95



### NEW **GPS-12 NAVIGATOR**

(now with 24 hour battery life) 12 channel receiver, Includes:- UTM, ordanance survey, waterproof to IPX-7 standard).

SALE PRICE £ 1 29 95

GPS-12XL	(Includes Europe C.P.D.)	£209.95
GPS-II	New version	£245.00
Cigar power	lead	£20.00
Optional active magmount antenna£39.95		



### SONY SW-100E

Award winning miniature portable SW receiver. Its performance is brilliant for its size. The best shortwave receiver for under \$250.

RRP £220. SALE PRICE £ 1 419.95 Active areial/100E.....£54.95



### SANGEAN ATS-818

Award winning portable SW receiver. (All mode 0-30MHz). RRP £169.95.

OUR PRICE **£119**.95



### ROBERTS R-809

Portable SW receiver continuous AM coverage. 150kHz-30MHz.

OUR PRICE 😕/



Superb Sony active base compact short wave antenna (0-30MHz). Indoor or outdoor use.

AN-1

Improve the reception of your portable. Works with ony receiver.

OUR PRICE (£559)



### SONY SW-55E

Superb quality portable SW receiver with 125 presets. 100Hz step tuning for shortwave. Includes compact antenna, stereo headphones and

carry case. RRP £299.95.

SALE PRICE **£235.00** 



### ROBERTS R-861

Portable SW receiver with SSB and RDS. RRP £199.95.

OUR PRICE  $(69)_{0}(0)(0)$ 



### ROBERTS RC-828

Portable all mode SW receiver with built-in cassette recorder.

### Q-TEK HF-30

An amazing new design concept in compact HF antennas. Thanks to its six-stage multi resonant coil system stacked vertically utilising a magnetic balun at the base you can obtain better results than ever experienced from a compact-vertical HF antenna. (SO-239 fitting: 4' high - clamps to any mast up to 2" dia), 0-30MHz.



7/9) 9)5 (DEL £8.50)

SUPERB HF SHORTWAVE ANTENNA

### NEW SP-1 SPYWIRE

Ideal for any receiver. Receives all short wave bands. All mode, no ATU required. Built in balun. S0239 connection.

+ £3 P&P SO239



### Q-TEK LW-2

The ultimate in high quality long wire antenna kits. Complete ready to go wire antenna that should last forever - don't forget you get what you pay for!

(0-30MHz) length - adjustable up to 150ft.

;39°95 p&p.£5. (All parts - high quality and replaceable)



### PALSTAR AA30

0-30MHz

Short wave active antenna.

### **NEW Q-TEK BALUN**

Short wave magnetic long wire adaptor for any short wave receiver. Simply screw onto receiver & connect the wire via supplied screw terminal. (It's brilliant).

PL-259 Wire/screw



### **HOWES CT-U9**

SW ATU with built-in balun. SO239 fittings.

ONLY 69.95 P&P £4 CT-U8 SW ATU. £49.95 P&P £4



# AN-71 PORTABLE

1.8-30MHz unwinds to 28ft. Supplied with clip adaptor. Winds back in seconds. Great for portable

use, indoors etc. Connects to any receiver.

OUR PRICE 29.95 P&P £1

# CARRIER WAVE UK



112 Withy Hill Road, Sutton Coldfield B75 6HP

VAT No: 580 6713 31



### **PSR239**

200 channel VHF/AIR/UHF/900MHz portable scanning receiver.

Specifications: \* 200 programmable channels

Frequency range: \* 68-88, 108-137 (AM), 137,174, 380-512, 806-960MHz

Features: ★ Access to 31,000 different frequencies \* 10 key direct access ★ 10 scanning banks

for grouping frequencies \* Direct access to desired scan bank while scanning \* Upper and lower limits frequency search ★ Priority channel ★ Air band reception \* One temporary monitor channel \* 2 second scan delay

Tel: 0121-378 5595 Fax: 0121-378 5422

E-mail: CarrierWave@compuserve.com



20 channel UHF/VHF portable scanning receiver.

Specifications: \* 20 programmable channels.

Frequency range: \* 68-88, 137-174. 380-512MHz

Features: ★ Access to 22,000

frequencies \* 10 key direct access

★ Channel lock-out ★ LCD back light on/off \* 2 second scan delay



### **PSR244**

50 channel VHF/AIR/UHF portable scanning receiver. Specifications: ★ 50 programmable channels

Frequency range: ★ 68-88, 108-137 (AM), 137-174, 380-512MHz Features: \* Access to 24,000 frequencies \* 10 key direct access ★ Priority channel ★ Air band reception \* One temporary

monitor channel \* 2 second scan

THESE MODELS ARE AVAILABLE BY MAIL ORDER FROM CARRIER WAVE UK. PAYMENT CAN BE MADE BY CHEQUE, CREDIT CARD OR SWITCH







**GRE HAVE BEEN MANUFACTURING SCANNING RECEIVERS** FOR THE PAST 25 YEARS AND HAVE NOW JUST LAUNCHED THEIR OWN **BRAND MODELS ONTO** THE UK MARKET.

# ARWASIES

**Dedicated Civil & Military Airband Antenna** 

For those who take airband seriously

Airmaster is a high permormance antenna, designed specifically for the 117-137 MHz civil, and the 224-400 MHz military airbands. In fact the Airmaster is eight separate antennas in one package, two elements cover civil, and six elements cover military frequencies.

This unique design out-performs general purpose, broadband, scanner antennas, because it is resonant only on its design frequencies, thus providing stronger signals within, and reducing unwanted signals from outside these frequencies.

Constructed of stainless steel, heavily chromed brass & anodised aluminium. Complete with mounting brackets & "V" bolts.


£59.95 inc VAT Carriage £5.00 (UK mainland)



AERIAL DESIGN & MANUFACTURE

Tel/fax 01242 680653

www.chelcom.com Email sales@chelcom.com Riverside House, Homecroft Drive, Cheltenham GL51 9SN





signal. The null being so much sharper than the maxima makes the bearing obtained from the null much more accurate than a maxima bearing. But there are two nulls, 180° apart. The best you can say is that the signal is arriving either from one direction or its opposite.

The solution to the problem is to create a undirectional loop antenna that has but one null. **Figure 2.6** shows how this is done. If a loop antenna, with its figure-of-eight pattern, is paired with an omnidirectional sense antenna (with a circular pattern), then the algebraic sum of the two patterns is a cardioid shape: it has one broad maxima and one narrow null, positioned 180° relative to each other.

One approach to making a loop with a cardioid pattern is shown in Fig. 2.7. A loop is paired in close proximity with a small telescoping whip antenna. The loop shown here is shielded, and that is preferred, but non-shielded loops can also be used. The loop is tuned by L1 and C1, rather than the inductance of the loop. The purpose of C1/L1 is not simply to resonate to the desired frequency, but also to provide some phase shifting. The proper setting of C1 is close to, but slightly off, resonance. Potentiometer R1 is used to adjust the amplitude of the signal from the whip so that it matches the loop signal amplitude. In some cases, a phasing network is also included with the sense whip.

Both Fig. 2.8 and Fig. 2.9 show methods for using what many people erroneously call a 'long wire' antenna as the sense antenna. In truth, it's not a long wire (which would have to be  $\geq 2\lambda$  to qualify as a 'long wire'), but rather a random length wire antenna. For this application, the wire should be 10 to 20 meters long, although longer and shorter lengths of wire would probably also work. In both of these antenna systems the signal is picked off from a resonant loop by a oneturn coupling loop. A d.p.d.t. phase reversal switch is used to help position (or detect) the null. In Fig. 2.8, a pair of potentiometers, R1 and R2, are used to adjust the relative amplitudes of the two signals before they are summed at the input of the amplifier. The variation of Fig. 9 shows the use of a series potentiometer (R1) to adjust the amplitude. Network L1/C1 is used to adjust the phase of the signal from the random length wire antenna. The correct adjustment point will be slightly off resonance. Another variant is shown in Fig. 2.10a. The tuning capacitor (C1) that resonates the loop is in parallel with a 'differential variable capacitor' (C2a/b). This type of capacitor has two sections positioned 180° from each other (Fig. 2.10b). The total capacitance of the series-connected pair is constant, but the capacitance of each sections changes differentially. In others, as C2a increases, C2b decreases by the same amount. Thus, the pair, C2a and C2b, connected in series will exhibit a constant capacitance as far as C1 and the loop inductance is concerned, but will alter the phase and amplitude of the signal from the sense antenna.

### Conclusion

There seems to be an awful lot of articles and book chapter on small loop antennas. Indeed, my own Receiving Antenna Handbook and Practical Antenna Handbook have chapters on loops, and my mail indicates that they are among the most popular chapters. One reason for the popularity of small loops is that they offer a compact means for dramatically improving the signal-to-noise and desired-signal-to-undesired-signal ratios. In this two-part series we discussed what is often missing from those articles: how to actually make the best use of the loop antenna.

### References for Parts 1 & 2

ARRL (1988). *The ARRL Antenna Book*. Newington, CT.: American Radio Relay League.

Carr, Joseph J. (1994). "Small Loop Antennas for MW, AM BCB, LF and VLF Reception - Part 1." *Elektor Electronics* (UK), June 1994, pp. 58 - 63

Carr, Joseph J. (1994). "Small Loop Antennas for MW, AM BCB, LF and VLF Reception - Part 2." Elektor Electronics (UK), July/August 1994, pp. 104 - 109.

Carl, Joseph J. (1994). Joe Carr's Receiving Antenna Handbook. Solana Beach, CA:HighText Publications.

Carr, Joseph J. (1994). *Practical Antenna Handbook - 2nd Edition*. Blue Ridge Summit, PA:TAB/McGraw-Hill.

Jasik, Henry, editor (1960). *Antenna Engineering Handbook*. New York: McGraw-Hill Book Co.

Kraus, John D. (1950). Antennas. New York: McGraw-Hill Book Co.

Lankford, Dallas (1981). "Loop Antennas Theory and Practice." National Radio Club (USA). Reprint A-37.

Moxon, Les (1982). HF Antennas for all Locations. Potters Bar, Herts., England: Radio Society of Great Britain.

Nelson, Gordon P. (1965). "Improving Loop Antennas Part II." National Radio Club (USA). Reprint A-1.


Nelson, Gordon P. (n.d.). "Patterned Controlled Loops for the Medium Wave DXer." National Radio Club (USA). Reprint A-6.

Nelson, Gordon P. (1965). "High Precision Direction Finding of Medium Wave Skywave Signals." National Radio Club (USA). Reprint A-1 (repeat number, different paper).

Nelson, Gordon P. (n.d.). "The Vertical Pickup Pattern of the MW Loop Antenna." National Radio Club (USA). Reprint A-12.

Swain, Paul (n.d.). "Loop/Longwire Combined Antennae." National Radio Club (USA). Reprint A-36,





### **Entry Coupon NORDSEARCH**

C E 0 E В В D ī S P Ē S F G Т R N ī L L A D S Н T T A R 0 T Т O j E T н L E G F W C E C M A F R 0 K R ī L R A Y T R 0 R N T A ī A L D A K 0 T Α S F A F E v A F S н 0 R T W E

### **WORDS TO FIND:**

CELEBRATION EIGHTY YEARS ROYAL AIR **FORCE** BERLIN AIRLIFT FAIRFORD **FLYING** STATIC **DAKOTAS** DISPLAY RIAT TIGER **MOTHS HAWK** JET NIMROD **EFA SHORTWAVE**  So, how do you win tickets? Well, all you have to do is to find the words hidden in the wordsearch. When you have completed the wordsearch, there will be 13 letters left. When these are rearranged, they will complete the following statement:

The Royal International Air Tattoo 1998 commemorates the 50th Anniversary of the

(fill in	missing	words	above
----------	---------	-------	-------

Address.....

...Post Code.....

### **ENTRIES TO REACH US BY 28TH MAY 1998**

POST TO: Short Wave Magazine, Air Tattoo Competition, Arrowsmith Court, Station Approach, Broadstone, Dorset BH18 8PW.

From time to time the RAF Benevolent Fund may wish to send you details of other events or services, which they feel may be of interest to you. Please tick the box if you do not wish to receive this information

You may use the corner flash & a photocopy of the form if you don't wish to damage your SWM.

SUBS

Take your seat to the world's only Theatre Of The Air, the horizon-wide spectacle staged by the Royal International Air Tattoo. The stars International Air Tattoo. The stars of the show are celebrity pilots from more than 30 nations, waiting to entertain you with their sensational aerobatic routines. You'll see aircraft through the ages from rare Great War bi-planes to the futuristic Eurofighter 2000, you'll thrill to daring wing-walkers, Concorde and the legendary Red Arrows, you'll meet the international aircrew as you stroll down two miles of parked aircraft - and you'll have your best ever day out!

The Royal Air Force celebrates its The Royal Air Force celebrates its 80th anniversary at the Tattoo with a stunning finale, opening with Tiger Moths flying a figure '80' formation. For the next 80 minutes the history of the RAF will unfold in the skies above Fairford vintage and modern aircraft performing stacked flypasts (a first for a British airshow), traditional Missing Man salutes flown to stirring music and, as a Tattoo exclusive, the Red Arrows will present a special 80th anniversary display. It's aviation action as you've never seen it before!

Spy In The Sky
Skywatch 98 brings together 'Spy
Planes' from across the globe, the
reconnaissance and surveillance
aircraft that are the eyes and ears
of the military and law
enforcement agencies. Many of
these aircraft remain shrouded in
secrecy, but RIAT 98 will give you a
fascinating insight into the cloak
and dagger wor'd of airborne
surveillance. surveillance.

Mission

Fifty years ago the Western
Powers defied Joseph Stalin's
blockade of Berlin to fly in 2.3
million tons of supplies to the
city's starving citizens. The RIAT 98
50th Anniversary tribute to the
Berlin Airlift will take you back to
the heyday of the DC3, DC4, C-47
and Lancaster, to the uniforms and
wehicles of the 1940s and to the
bravery of the Allied and civilian
pilots who flew 195 000 return
trips down the dangerous air
corridor to Berlin. The RIAT 98 will
also show you the famous '90
second' take off and landing,
which became the hallmark of the
world's biggest mercy mission.

As the Royal Air Force soars overhead and the Grand Finale draws to a close, RAF musicians draws to a close, RAF musicians will invite you to sing a rousing chorus of 'Happy Birthday' to the world's oldest air force. A free two hour 80th Anniversary airfield concert will follow. To get you in the mood, at the same time, 30 or more multi-coloured hot air balloons will be released into the evening sky.

Entertainment Plus

The flying programme starts at 10am, but, no matter how early you arrive, more than 500 exhibits and attractions will keep you entertained all day. All this plus roadshows, virtual reality rides, strolling players, jugglers, jazz bands, a retail village and plenty of food and drink outlets will guarantee free-wheeling Summer fun for everyone in the family. The gates to RAF Fairford open at 6.30am on both days.



# MULTICOMM 2000

# WORLD WIDE MAIL ORDER LARGE SHOWROOM FINANCING AVAILABLE

10% DEPOSIT NEW OR USED EQUIPMENT



LOMBARD CHARGE CARDS ACCEPTED



### JRC NRD-535

This receiver is the best value for money short wave set on the market. Previously sold for over £1700. We have 10 available.

OUR PRICE £899.00 or 36 mths @ £29.36 = £1,146.86

### JRC NRD-545

This receiver is set to take the market by storm. Rave reviews, DSP as standard, 1000 memories, all mode, high sensitivity and wide dynamic range.

OUR PRICE £1549.00 or 36 mths @ £50.59 = £1,976.14





### KENWOOD TS-570D

This set started life as a transceiver. We disabled the transmit so that it would be legal for use as a short wave receiver. Full DSP technology, all mode, GREAT VALUE!

OUR PRICE £975.00 or 36 mths @ £31.85 = £1,244.10

### **JRC NRD-345**

This smart little set is JRCs entry point into the receiver market. It features syncronous detection as well as all mode.

OUR PRICE £669.00 or 36 mths @ £21.85 = £853.50





### **KENWOOD R-5000**

This is Kenwood's flagship receiver and has been popular for many years. We have several USED examples in MINT CONDITION with 12 months warranty available. OUR PRICE FROM £499.00

or 36 mths @ £16.30 = £636.70

### **AOR AR7030**

The receiver you like or dislike. We don't consider this to be a beginner's receiver.

OUR PRICE £679.00 or 36 mths @ £22.18 = £866.38





### YAESU FRG-100

GREAT beginner's receiver. Easy to operate. GREAT VALUE for money. 50 memories. 50kHz-30MHz. 2 year

OUR PRICE £399.00 or 36 mths @ £13.03 = £508.98

### **DRAKE SW-2**

LOW COST American made short wave receiver. Syncronous detection. 100 memories. 100kHz-30MHz easy tuning.

OUR PRICE £459.00 or 36 mths @ £14.99 = £585.54





### **DRAKE R8-B**

Drake's latest flagship, all mode. 100kHz-30MHz. 1000 memories, notch filter. Great performer.

OUR PRICE £969.00

or 36 mths @ £31.65 = **£1,236.30** 

### **ROBERTS R-861**

All mode, short wave plus VHF portable receiver, RDS, AM narrow filter, stereo.

**OUR PRICE £195.00** 





FINANCE ARRANGED



FINANCE ARRANGED FINANCE ARRANGED



6th UK Scanning Directory	£16.00
Ferrells Confidential Frequency List	£17.00
Short Wave International Frequency Guide	£11.50
1998 Super Frequency CD	£24.00

1998 Short Wave Frequency Guide	£22.00
Guide to the Utility Stations	£33.00
Air Waves '98	£8.25

WE HAVE A LARGE SELECTION OF BOOKS AND MAPS . . . TOO MANY TO LIST!



# SALES HOTLINE

01480 406770





### \* \* SCANNERS \* \*





### ICOM IC-R8500

100kHz-2GHz continuous. All mode No gaps. 1000 memories. 4 IF band widths. Alpha numeric display. Probably the best all round set in its class. Direct PC interface. Keypad entry.

### **OUR SPECIAL PRICE** £1359.00

or 36 mths @ £44.39 = £1.733.94

### AOR AR5000

10kHz-2GHz. All mode. 100 memories DTMF decoder. Direct PC connection, 45 channel per sec scan speed. This receiver has it all in

### OUR SPECIALPRICE £1279.00

or 36 mths @ £41.77 = £1,631.62





### **BEARCAT 9000XLT**

An amazing receiver at an amazing price, 25-1300MHz, 500 memories. Alpha numeric display. 100 channels per sec scan speed. Auto store AM/FM selectable.

### **OUR SPECIAL PRICE** £225.00

or 36 mths @ £7.35 = £287.10

### AOR AR3000A

A great value for money receiver covering 100kHz-2036MHz, 400 memory channels. Multimode. Direct PC connection. The full frequency spectrum coverage.

FOR ONLY £685.00

or 36 mths @ £22.37 = £873.82



**ALL UNITS** "CE" **APPROVED** 



### **ICOM PCR-1000**

For something a little bit different, this PC controlled multimode super-widehand receiver offers incredible value for money. Now available with DSP.

**OUR SPECIALPRICE £325.00** or 36 mths @ £10.61 = **£414.46** 

**ONE STOP SPECIALIST SHOP** 



**AOR** 



### **YUPITERU** MVT-9000EX

The best full range all mode hand-held scanner ever produced.

**OUR PRICE** £319.00

or 36 mths @ £10.42 = £407.02





### **ALINCO D.J-X10**

Our favourite. All mode full frequency coverage scanner, 100kHz-

2000MHz. **OUR PRICE** £250.00

or 36 mths @ £8.17 =£319.12



### **ICOM** IC-R<sub>10</sub>

Wide band multimode scanner with bandscope facility

**OUR PRICE** £259.00

or 36 mths @ £8.46 =£330.46



### **YUPITERU MVT-7100**

The greatest value for money scanner ever produced. **OUR PRICE** 

£199.00



### YUPITERU MVT-3300

200 channel. AM/FM scanner with decoder.

Great performance.
OUR PRICE £169.00

**USED EQUIPMENT ALWAYS** WANTED!



### YAESU VX-1R

This must be the greatest and smallest hand-held available today. It covers 76-999MHz. Originally a transceiver but disabled by us.

OUR PRICE £215.00

PRICES DO NOT INCLUDE P&P BUT THEY DO INCLUDE VAT





248/250 TOTTENHAM COURT ROAD, LONDON, WIP 9AD • Tel: 0171-637 0353/0590

## SONY RADIOS ARE ON

All products covered by a total manufacturers guarantee

### **NEW FROM SONY**

ICF-SW1000T RRP £449 . . . . ASK price £360.00 As reviewed in Short Wave Magazine April issue ICF-SW77150-29995kHz, usb/lsb cw, 160 memories & labelling facility, 5 event timer, world timer . ASK price £350.00 ICF-SW55 RRP £299.95. . . . . ASK price £250.00 ICF-SW100E RRP £219.95 . . . ASK price £149.95 ICF-SW100S KIT inc active antenna RRP £299.95..... ASK price £235.95 ICF-SW7600G RRP £199.95. . ASK price £120.00 ICF-SW30 RRP £79.95..... ASK price £69.95 ICF-SW10 RRP £49.95 . . . . . ASK price £39.95 ICF-SW12 RRP £65.00..... ASK price £55.00 ICF-SW40 RRP £119.95..... ASK price £84.95 AN1 Active SW antenna AN-71 Wire antenna.....£4.99 AN-100 Active antenna for ICF-SW100 or ICF-SW7600G.

AN-102 Compact active antenna . . . . . £59.95

### ROBERTS

RC-828 RRP £219.95.....£180.00 R-827 RRP £179.95.....£135.00 R-861 RRP £199.95.....£165.00 R-809 RRP £119.95 ......£89.95 R-617 RRP £129.95.....£115.00 R-876 RRP £129.95.....£120.00



# eceivers

**ASK** price

HF-150	£369.95
KEY PAD	£39.95
PR-150	£205.00
IF-150 interface	£39.95
HF-250	£700.00

GAR	IVIIN "	KP	ASK	price
GPSIII	New portable 12 CH GF	S rovr v	vith	
	road mapping			ial offer
GPS-12XL	12 ch h/held GPS rcvr, e	ext ant i	nput	
				£205.00
GPS-11 plus	As GPS-12XL/detachab			
	display			£205.00
GPS11	As GPS 45XL/vert/horiz			
			40.00	£115.00
GPS12	As GPS12 but with no			
	input	£18	30.00	£140.00
ASK clearar				
GPS120	Fixed large screen disp	,		£199.95
GPS65	Fixed large screen disp	lay with		
	keypad	£42	29.95 4	£199,95
Eagle GPS Ex	r			
	12 ch h/held rcvr	£24	19.951	£199.95
<b>GPS</b> Antenr	ia .			
GPS150	Watson active ant (mag	, mount	)	£39.95
GA27	Garmin active ant for .			£74.95
GA26	Garmin active ant for		. 3	£74.95

### MAIL ORDERS WELCOME ON THE **ABOVE PHONE NUMBERS. FAST-EFFICIENT-CONVENIENT TO** YOUR DOOR STEP!!

# Frequency Guides and Books

UK Scanning Directory 5th edition	£12.00
UK Scanning Directory 6th edition	£18.00
Scanners 3	£9.95
UHF/VHF Frequency Guide	£12.95
Passport to World Band Radio 1998	£14.95
World Radio TV Hand Book 1998	£18.95
Global Radio Guide	£3.95
The Worldwide Aeronautical HF Radio Handl	book£6.95

	_
International Airband Radio Hand Book	£9.95
How to Interpret Facsimile Weather Maps & C	harts <b>£8.95</b>
The Worldwide Aeronautical Communication	
Frequency Directory	£19.95
Weather Reports from Radio Sources	£6.95
Simple GPS Navigation (Land, sea & air)	£9.95
Air Band Radio Hand Book 6th Edition	
Klingenfuss the super freq list CD ROM	£29.95
Shortwave International Freq Handbook	£12.95
Ferrells Confidential Frequency List 10th ed	£19.95
Radio Listeners Guide	£4.95
Scanner Busters 2	£6.00

AR7030 Voted best table top HF rcvr available at the best price AR3030 Another high quality HF rcvr by

AOR 30kHz-30MHz £499-00 £440.00
AR-5000 High performance wide band base rcvr 10kHz-
2600MHz £1495.00 £1249.00
AR5000 +3 As above but with noise blanker, syncr AM & AFC
£1749.00 £1460.00
AR3000 all mode base rovr 100kHz-2056MHz no gaps RS232
port fitted_£799.00
AR3000 plus As above but with narrow AM & SAT filter,
tape relay SDU ready £899.00 £760.00
AR8000 Still the best h/h rcvr available. All mode
500kHz-1900MHz £349.00 £290.00
SA7000 Ultra wide passive ant 30kHz- 2600MHz
£130.00 £115.00
SA08000 Link between AR8000 & Opto Scout, No
mod req£24.95
CU8232 Computer control/clone interface for AR8000£99.00
PC Manager PC based DOS management software
for AR8000
PC Manager WIN As above Windows based for AR2700 &
AR8000£49.00
Opto Scout Freq counter 400 mem 10MHz- 2GHz
£399.95 £319.95
Xnlarer Freg etr recorder decoder deviation mtr GPS

AR8000 + Scout Package AR8000 + Scout + SAC8000

AR7030 3rd anniversary new limited edition £999 ...

### **SCANNERS**

### YUPITERU

£699 95

£615.00

£879.00

VT-12511 Civil air band £179.95... Civil and military air band £239.95 ... £209.95 VT-225 VT-150 Marine band £179.95.... New budget priced rcvr £229.95 ......£169.95 MVT-3300 MVT-7000 200kHz-1300MHz h/h rcvr WFM, NFM, AM 200ch £249.95. £215 95 MVT-7100EX 100kHz-1650MHz h/h rcvr all mode 1000ch £269.95 ... £225.00 MVT-7200EX As above with narrow AM £369.95..£299.95 MVT-9000 500kHz-2039MHz h/h rcvr, all mode, 1000ch £489.95 .... MVT-8000 Base/mobile rcvr, 200kHz-1300MHz, 200ch £329.95...

ALL OF THE AROVE ARE CF APPROVED AND DELECAL LIK STOCK UNIDEN UBC-65XLT 65-512MHz, 10ch mem with gaps £98:95£55.00 UBC-80XLT PMR/marine/VHF & UHF ham £129.95 ....£99.95 UBC-220XLT As above also with air band £229.95..£135.00 UBC-3000XLT 25-1300MHz + gaps 400ch £299:95 .... £199.95 UBC-9000XLT Base rcvr 25-550 & 760-1300MHz 500ch £299.95. £250.00

IC-R10 500KHZ-1300MHZ all mode receiver	
£379.95	290.00
£1C-R8500 pro base rcvr £1695.00£1	450.00
REALISTIC	
<b>DX-394</b> HF receiver £349.95£	149.95
PRO-26 Wide band receiver £299.95£	199.95
PRO-2042 Wide band receiver home base	
£4 <del>29.95</del> £	309.95
WELZ	
WS-1000 The smallest h/h rcvr 0.5-1300MH	Z,
400ch £249.95£	210.00
WS-2000 As above with 800ch mem	
£299.95 £	249.95
CNB-401 Nicad pack	£11.95
CSA-401 AC charger	£35.00
WSC-1000 Soft case	£15.00
YAESU	
FRG-100 As reviewed in SWM Nov 97. Still	the
finest SW rovr in its class £489.95	435.00

FRG-9600 Wide band base rcvr 60-905MHz

PLEASE MAKE ALL CHEQUES PAYABLE TO: ASK ELECTRONICS AT 248-250 TOTTENHAM COURT ROAD, LONDON W1P 9AD

For the best prices give us a call on: 0171-637 0353 All products are subject to a posting & packaging charge

interface £899.95

£459.95

# What Makes A Landmark?

This month, JW muses as to just what it is that makes a receiver stand out in a crowd.

part, that is, from the concrete trig. points on tops of hills or the mile post telling Dick Whittington how far it was to London (he walked there rather more quickly than you or I can traverse the M25). This all arose because someone wrote to me following my use of the term 'Landmark Receiver' in some of my scribblings, and asked me to define what I meant. I suppose that I mean two things; one being a receiver which represents a definite turning point in design which can be a good thing or bad, depending on what happened; but the other definition would be a receiver which people like to keep and use, and it's this question which is the most interesting. Why is it that some receivers just refuse to be discarded.

### What's It For?

Perhaps we should recall what a receiver is for - daft statement, but it is possible to be so dazzled by multiple 'features' that one forgets that the receiver is there to receive signals - real ones, not





BADADCAST

PROJECT

FEATURE

In demand! The Trio R-820.

hundreds of spurious responses, and having received a signal, to convey it to your ears with a minimum of distortion so that you can understand what is being said or played. Even with data signals, it pays to keep distortion down because it reduces the chance of stray errors in decoding. It's quite surprising how many designers have put together a receiver with terrific r.f. performance and then stuck a cheapo five legged audio amplifier on the end and ruined their work. I'll refrain from naming names...

My wife listens to an old Hacker 'Sovereign' for which she paid a lot of money (relatively) back in the good old days, and it's still the receiver we prefer above all others when just broadcast listening. The secret seems to be in the wooden case and an elliptical speaker which fills the front panel and sounds delightful when compared to my (still use it) ICF-2001D with its microscopic squawker of a speaker. The Hacker may not be 'Hi-Fi' but it's very easy on the ear. Did I hear an echo of Bob Ellis saying "Mellow"?

Not that it's all down to audio; a lot of distortion can be caused by the transient response of sections of the receiving chain, and these effects are particularly noticeable (and very annoying) when listening to s.s.b. signals, where the incoming r.f. rapidly fluctuates from zero to full signal. One common contributor to this type of distortion is the a.g.c. system, which needs to have a fast attack to get the receiver gain down quickly, but without overshoot which tends to compress the wave front and distort it. I've seen more than one instance where the entire a.g.c. loop is basically unstable which can cause funny little squeaks on the audio at the start of every syllable in an s.s.b. transmission - very nasty.

The transmission characteristics of i.f. filters can

receivers generate shrill howling noises when tuning slowly towards an unmodulated carrier, and it's difficult to locate the actual mechanism by which the filter generates the noise, but think about how a mechanical filter works - by converting electrical energy into mechanical and then converting the mechanical energy back to an electrical signal at the other end of the filter. If you have a receiver with a built in loudspeaker, it's perfectly possible to have mechanical acoustic feedback to the filter. The same scenario applies equally to crystal filters, because they are also mechanically coupled devices.

Now theoretically, the entrance on to the scene of digital signal processing (DSP), in which the filtering is effectively a mathematical process, should signal the end of i.f. filter problems, but there are a couple of little effects which cloud the otherwise clear sky, and I'm looking forward to analysing these in the near future. More to come on this one.

When considering mechanical feedback, it brings to mind the microphony caused in old receivers which use capacitor tuned conversion oscillators, where the vanes of the tuning capacitor could 'ping' very nicely and send the whole radio into acoustic orbit. The same effects still occur in fancy synthesised devices as well, although not quite so easily or dramatically, but it's amazing how microphonic a loose printed circuit board securing screw can be when it's not tightened down properly. Note that the receiver doesn't have to be actually howling to notice these effects; they can occur as little transients and make the audio sound awful without making a continuous whine.

### God Said Unto Moses

All well and good so far, but signal distortion doesn't make or break a receiver by itself; the receiver which is kept as a long time friend must have other attributes, such as simply being a pleasure to use. Now I admit here and now that I was brought up on lead weighted flywheels behind tuning knobs, analogue 'S' meters, controls which rotated through 270° when driven by a human hand and a control for every function. This is my way of admitting personal preferences for these things, and I must also emphasise that I'm talking in the main about receivers which tune from about 50kHz to 30MHz. When you get into v.h.f. and u.h.f. receivers, the requirements for the operation are somewhat different. Apropos of nothing, Dick Ganderton and I have had many discussions about why God said unto Moses; "Thou shalt stop at 30MHz and go no further, for in that high country my laws do not prevail", and it's quite true that techniques change at this strange barrier (and this is, after all, Short Wave Magazine).

You could have the lead weighted tuning knob of a vintage Eddystone, but not the r.f. performance, or you could have the r.f. performance of a Collins 390A but develop early arthritis by cranking the incredibly tedious tuning knob. I suppose the first real landmark receiver was the AR88, but it came with a free offer of a hernia truss, so even that wasn't perfect. My own personal favourite (which of course you all know) is probably the Collins 51-S1, which does combine top class r.f. performance with ease of tuning. Notice how I carefully avoided any mention of lead weights? Even the 51-S1 isn't perfect when tuning across a wide band of frequencies because the tuning feels quite dead, and accompanied by a strange mechanical 'clacking' noise, but it's the nearest I can get to a landmark.



NRD-545 - will this exciting new receiver from JRC fit John's requirements for a 'dream receiver'? Join us to find out in next month's definitive review of this Flagship radio.



The AR88 gave us a hernia on demand.

be a source of apparent transient distortion, and there can be very unpleasant effects even when tuning to an a.m. station. I'm sure that experienced operators will have noticed how some

### PADMO

### **Passport To Happiness**

A couple of months ago you may have read my dissertation on the Trio R-820, which definitely was a landmark and amusingly resulted in a 'Wanted' ad. in the next issue of SWM - an ad. which was answered by my old friend Gordon Bennet who was persuaded to sell his immaculate R-820 and make someone very happy. A previous article of mine dealt with the Barlow-Wadley XCR-30, and I was surprised to receive a FAX from Larry Magne, publisher of the Passport to World Band Radio to tell me that he once had a Barlow-Wadley and he regrets ever selling it. Now he should know about receivers, having reviewed everything that's ever come on to the market in the last 15 years or so. Actually I think that Passport is a landmark in itself, because it uniquely combines up to the minute information on short wave broadcasting with equally up to the minute meaningful equipment reviews. It's Larry's guidelines I follow when I do my own reviews, and I never miss getting a copy of Passport each year.

Having mentioned Wadley, I must also therefore choose the Racal RA-17 and its derivatives as representative landmarks, but before you say that I'm living in the past, let me also mention the range of receivers from JRC; a strange company which has a large part of the commercial and marine radio and radar market under its belt but which still has an enthusiastic development team somewhere in the organisation which produces top class general coverage receivers aimed at the hobby and short wave market. Oddly enough, my particular favourite from the JRC stable was the NRD-515 in which JRC abandoned their traditional approach of having a complex mother board into which all the sub assemblies were inserted, in favour of a completely new "one board" construction. Although the NRD-515 tuned in 100Hz steps, it was just so easy to use that it was a total pleasure, and for the radio amateur who could afford to buy the matching NSD-515 transmitter - well, there would be a happy man.

As I look over the receivers I have quoted as landmarks, it becomes obvious to me why I chose them, apart from their evident technical design features; it's because they are all outstandingly easy to use, and they are all capable of (a) digging signals out of the air, and (b) producing pleasant audible results from those signals. I should therefore be in a position to specify my own dream receiver, so here goes.

### **Dream Time**

I want r.f. coverage from 15kHz to 30MHz with 'proper' performance across the whole range and not, as some receivers do, degenerate into noise and jingle bells below 100kHz. The AR7030 performance would suit me there. I want a decent, weighted tuning knob of about 40 to 50mm diameter, placed with its centre line 80mm above the desk top. This has to be used to drive the receiver at selectable tuning

drive the receiver at selectable tuning rates, switch selected, and have no automatic 'speed-up' which I find a damned nuisance, and the minimum tuning increment should be 1Hz. Either the Eddystone or Hammarlund SP-600 tuning 'feel' would be perfect. The knob should sit on the vertical centre line of the front panel so as to give every user the same ease of use. I want

a bright, easy to read frequency display, the best of current offerings being the Icom or Yaesu black on yellow readouts - Iook at the FRG-100 to get the idea. You may have already guessed that I want a proper analogue meter for signal strength, and I want

it calibrated in both 'S' units and in dB relative to  $1\mu V$  - the R-820 is perfect.

The size...I think I have smallish hands, but even my delicate prodders feel clumsy with some recent control panels so I'll choose something the size of a Drake R-8 or anything from JRC. The lovely FRG-100 is probably as small as I'll accept because another of my wants would be separate controls for each function so that I can play the mighty organ rather like Captain Nemo - or Carlo Curley if that's your modern equivalent (What's this man gibbering



Wadley Loop, RA-17 style.



AR7030 small, simple looking - phew, what stunning r.f. performance.

about? Carlo Curley?). Thank you JRC for the NRD-535 which did indeed have separate controls with not even a dual concentric pot. to be seen.

I must have good front-end selectivity to get rid of second order out of band intermod. products, even though this may mean a 'preselector' twiddler on the panel - not a problem unless you want to store frequencies and control settings into memory; and of course I definitely need variable bandwidth, passband tuning and notch filtering somewhere in the i.f. The R-820 did all this, but DSP will probably achieve what I want so long as it doesn't affect the overall distortion of received signals. Now - I've mentioned memory facilities so what do I want in this department. The memory channels must be able to store and recover all receiver settings at any frequency and be capable of organisation into open ended banks of channels so that I can keep all similar types of signal together - for example a bank of h.f. s.s.b. air frequencies, or a bank of all the outlets of VOA, or whatever. Having storage brings the possibility of scanning the channels, so flexible scan controls are necessary, as is the facility to download and upload information from a computer. Dare I mention the AR7030 again as the perfect way to approach this, or the RD500 from Fairhaven.

# You Think?

What Do

thoughts, and no doubt many readers will have their own suggestions. Why not let Short Wave Magazine know what you think, and let's design a receiver together. I'm rather hoping that the new NRD-545 from JRC will be the answer to most enthusiasts' wants, and if the NRD-345 is anything to go by, we may yet see the latest 'landmark' receiver. If it's not, I'll have to return to my much cherished 51-S1 and enjoy all that it offers. It's never let me down vet.



### D 1300 Double Discone

tely new concept in deband omni-directional antennas he Double Discone has a superior you bond coverage for receive and low SWR match for transmit right cross the VHF and UHF spectrum. The Double Discone has approximately 2.8dB gain over a conventional single discone and provides excellent matching into 50 ohms for transmit. Manufactured here in England from quality components designed to last in all types of environments.

Гуре	16 element Double Discone
	ent length - 740mm PL259 type
Freq (RX)	25-1300MHz
	VHF 130-175MHz
•••••	UHF 410-475MHz
Connector type.	PL259 type
	£59.95 P&P £8

### DDA 1300 Active

### Double Discone

A high performance wideband antenna offering gain over a conventional discone. Gives superior performance on both Civil and Military Air bonds, Marine and

MR bands Stainless steel instruction, 20dB masthead olifier plus mounting kit and pole

Type	16 element D Discond
Freq (X)	25-1300M/z
Freq (TX)	VHF 130-175MHz
	UHF 410-457MHz
Connector type	PL259 type
.,,,	C70 05 080 C0

### BASE ANTENNAS

### D1300 Discone

A superior wideband omr directional antenna covering 25-1300 MHz, not only receives but can also transmit on 50, 144, 430, 900 & 1200 MHz bands with a maximum power rating of 200 watts. Stainless steel construction complete with mounting kit and short pole

Length	I./M
Type	8 element omni-direct
Impedance	50Ω
Freg range	25-1300MHz
Polarisation	Vertical
Connector type	Standard 'N' type
	£49.95 P&P £8

### DA 1300 Active Discone

Consisting of a good quality basic design wide band discone antenna which offers up to 20dB of gain across mid band VHF. Covering the full range of 25-1300MHz and constructed from stainless steel including a mounting kit and short pole.

Туре	8 element omni-direct
	50Ω
	25-1300MHz
	Vertical
Gain.	up to 20dB
	.@ 150MHz approx 20dB
	500MHz approx 14dB
	1GHz approx 10dB
Noise figure	
Power supply reg.12	-15VDC @ 16mA nominal
	Standard 'N' type
	£69.95 P&P £8

### A CCESSORIE S

### SP-55Scanner Pre-amplifier 24 - 1500MHz

Use this Japanese manufactured pre-amp to boost reception of your Scanner and hear signals inaudable without it. With BNC male/female connection it can be mounted either directly to a handheld scanner antenna socket - or in line with the base antenna cable for use at home.

SP-55 is the very latest in our pre-amp family. Fully adjustable gain control: -3dB to +20dB. Three switchable band pass filters help to reduce inter-ference from out-of-band stations, and a cut-off point at 24 MHz reduces problems from strong signals within the shortwave bands.

- Wide Band Coverage (24 1500MHz) Variable Gain (-3 to +20dB)
- Powered by 2 x AAA batteries (internal) or 12 VDC (external)

£59.95 P&P £3.75

### SNF-170 Adjustable RF Notch Filter

Many receivers & scanning receivers may suffer from overloading and blocking when connected to an external aerial such as the wide band discones & active vertical antennas. This type of interference is primorily due to overloading from Band (III) FM broadcast signals in the range of 85 - 175 MHz. Other sources of common interference are the VHF paging transmissions,

Airband, Marine & VHF Taxi radio systems.

The SNF-170 is designed to overcome these types of interference. With minimum insertion loss of  $<\!1.5 \rm dB.$  Notch Approx.30dB -70dB ATT.Below £27.95 P&P £3.75 1.7MHz and 50 ohms impedance

### QS200 Mobile Mount

A really neat little "add-an" accessory! This mounting bracket clips directly onto the plastic air vent grill on the dashboard of most cars. You are then able to hang your handheld via its awn belt-clip on the bracket directly in front of you

£9.95 P&P £2.75

### HI GAIN ANTENNAS

### TSC-2601

Wide Band High Gain Flexi Whip

A super wide band, high performance VHF/ UHF antenna offering gain on UHF and High 900 MHz UHF.Ideal for use with Scanning £15.95 P&P

### Scanmaster **SWA**

Flexible airband replacement high gain whip antenna for handheld scanners

£13.95 P&P £2.75

### REPLACEMENT ANTENNAS

### Telescopic BNC Antenna

9 section centre laaded antenna for handheld scanners. £9.99 P&P £2.75

### Rubber Duck


A compact helically wound rubber duck antenna designed as an alternative to the telescopic type scanning antennas. Wideband coverage up to 1000 MHz.

£11.95 P&P




tel: 01705 662145 fax: 01705 690626

- 189 London Road North End Portsmouth PO2 9AE
- E Mail: info@nevada.co.uk Website: http://www.nevada.co.uk

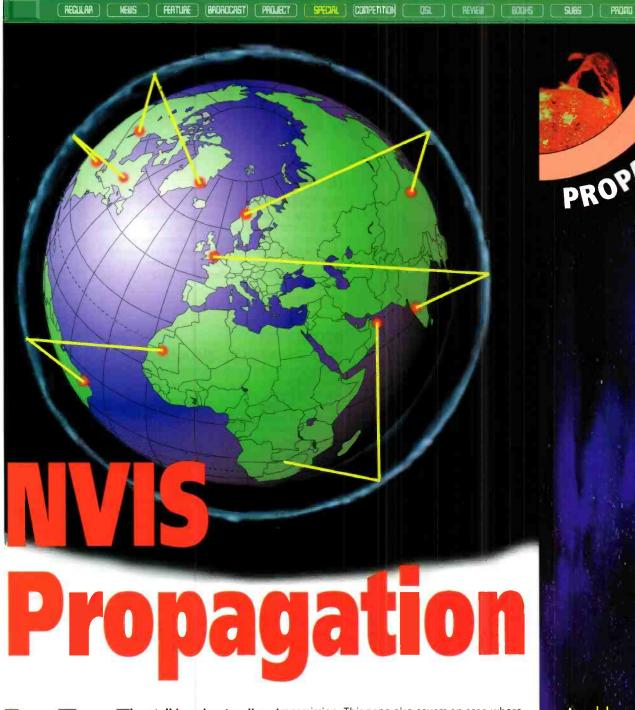






Whatever our radio monitoring interests, we rely on the quirk of nature that allows the transmission of electromagnetic energy though our flimsy but life sustaining atmosphere to be refracted by ionised layers hundreds of kilometres above our heads. At higher frequencies we rely on constellation of man-made transponders to return boosted signal earthward. These systems are easy to take for granted - they all rely on a stable set of circumstances driven by a relatively stable sun. Long may it continue.

In this issue we take a look at some of the mechanisms that we inhabitants of this small planet exploit, have come to rely upon and indeed take for granted.



hen talking about radio transmissions in the h.f. bands, it is always assumed that these transmissions are made for long range communications using the multi-hops skywave propagation mode.

Most textbooks always discuss the use of the h.f. for medium to long range circuits, and we regard that portion of the spectrum between 1.5 and 30MHz to be of use to reach stations that cannot be reached by v.h.f./u.h.f.

It is very seldom that a system suitable for communication in the geographical zone between the limit of coverage of v.h.f./u.h.f. systems and the h.f. skip zone that encircles every h.f. transmitter is discussed or even considered.

### The Problem

In our regular use of h.f. a skip zone always occurs between the termination of the ground wave radiation from the transmitter and the first return to earth of the skywave component of the transmission. This zone also covers an area where, under normal propagation conditions, the v.h.f./u.h.f. systems cannot access: the two terminals not being within line of sight of each other.

### The Solution

But there is an h.f. propagation mode that is used in commercial and military operations that can fill this wide gap in our communications capabilities. Unfortunately, this mode does not appear to be discussed and explained very often. It is not mentioned in many text books dealing with communications. This forgotten h.f. propagation mode is called NVIS, Near Vertical Incidence Skywave.

This mode also has other names that you may find in the literature the Australians refer to it as 'District Propagation Mode' in their propagation forecasting software, ASAPS. I have also seen it called the 'Jungle Broadcasting Mode'. This last name may have been derived from the tropical broadcasting stations using this technique to reach their scattered audiences or for military

A seldom discussed mode offering definite, but often overlooked advantages. The story is told by Jacques d'Avignon.

### 1686 Bristol Road South Rednal Birmingham B45 9TZ





### (COM213)

### **100 CHANNEL SCANNER**

A high-specification scanner offering 100 channels in 10 banks, with 1 Priority Channel in each bank. For speed and ease of use it offers Jetscan, which can scan 100 channels per second, and also Jetsearch, which can search at up to 100 steps per second. It also features progammable band search, lock-out for up to 10 frequencies, channel look-out, 2 second scan delay, data noise/birdies skip, a key lock and a green back-lit display. 66-88, 108-174, 406-512, 806-956.

£119.99 + £5 P&P.



### (COM205) 400 CHANNEL SCANNER

The B111 is the last word in programmable scanners. A free standing desk top unit covering nine radio bands in the 25-512MHz and 806-1300MHz ranges. Operates from AC mains or car cigar lighter via suitable



adaptor. It incorporates a microprocessor avoiding the need to change crystals and gives special functions such as scan delay, memory back-up, priority channels and many more.

£249.99 + £5 P&P.

### (COM102) 10 CHANNEL SCANNER

This state of the art 10 channel scanner is fully programmable and can receive a variety of PMR communications. It is robustly designed and offers a full frequency LCD display for ease of use. Also features an in-built circuit for recharging Nicad batteries. 66-88, 137-174, 380-512.

£49.99 + £5 P&P.



### (COM215) 200 CHANNEL SCANNER

A highly-featured desktop scanner offering 200 channels

arranged in 10 scanning banks, with one Priority Channel in each bank. For ease of use it offers Turbo Scan at 100 channels per second max with



Autosort for maximum scan speed and Turbo Search at up to 100 steps per second. Other features include direct search programmable band search, auto station program mode, lock-out for up to 10 frequencies, manual frequency sort, programmable auto-recording and optional CTCSS tone squelch. The unit is powered by AC mains or 13.8Vdc. 66-88, 108-174, 216-512, 806-956.

£219.99 + £5 P&P.

# SANGEAN ATS 909 FM-Stereo/MW/LW/SW PLL Synthesized receiver The ATS-909 is a continuously tunable receiver from 153kHz-29999kHz. This receiver is capable of receiving and tuning all the short wave bands and any stations in between

■ 307 memories (261 in SW, 18 each in MW/FM, 9 in LW plus priority station)

■ Five tuning methods – direct frequency tuning, auto scan, manual tuning, memory recall and rotary tuning

ATS (auto tuning system) – auto scan and preset in priority of signal strength in FM/MW/LW bands

- E2 PROM for memories back-up
- FM stereo via earphones
- 29 pages SW stations name memory, 9 memories in every page
- Automatic search strongest signal station within SW station pages
- SSB (USB/LSB) 40Hz/step on fine tuning
- AM RF gain control
- Built-in 42 world cities time plus D.S.T. device
- 3 individual timers
- Adjustable sleep timer
- Alarmed by radio or HWS (Humane Wake System) buzzer
- Battery and signal strength indicator
- Direct key to recall favourite station in one button
- Dual conversion device
- REC out and standby control output
- Pre-programmed station name and frequency according to customer's requirements before ex-factory
- AM wide/narrow filter and FM mono/stereo selector
- Optional features for European market
- RDS (Radio Data System) on PI, PS and CT for station name and clock time
- Size in mm: 215 x 133 x 37.5
- Weight: 850g without batteries



£169.95 + £5 P&P.

\* Free batteries

★ Free SW frequency book

★ Free SW antenna

★ Free headphones

# ADING

Telephone: 0121-457 7788

0121-460 1581

Fax: 0121-457 9009



**Super Syncro 1100** – 1100mAH Nickel Metal Hydride (NiMH) AA size rechargeable cells. No memory effect. Twice the capacity of NiCds. £3.00 inc P&P.



Skyscan DX-V1300 base disconne – Most disconnes only have horizontal elements and this is the reason that they are not ideal for use with a scanner. Most of the transmissions that you are likely to receive on your scanner are transmitted from vertically mounted antennas. The DX-V1300 has both vertical and horizontal elements for maximum reception. Constructed from best quality stainless steel and aluminium and comes complete with mounting pole. £49.95 + £3 P&P.



Skyscan Desktop Antenna Model
Desk 1300 disconne – Built and
designed for use with scanners. Coverage:
25 to 1300MHz. Total height 36" and 18"
wide at widest point. Comes complete with
4m of RG58 coax cable and BNC
connector. High performance antenna,
ideal indoor or as a car antenna when
vehicle is stationary. £49.00 + £3 P&P.



Airband mini-mag antenna – Civil (108-137MHz) and military (225-400MHz) dual band receive antenna featuring super strong miniature magnet and coax cable terminated in BNC connector, £24.95 + £3 P&P



AOR AR-8000 Best seller, 0.5 to 1900MHz. All mode.

Price match.



The UK Scanning Birectory

#88 Existings
The Mast Congratement's Programmy List for the UK Congraing Entrything From the Police to Concords



NEW 6th edition UK Scanning Directory

Wideband mini-mag antenna – Wideband (25-1300MHz) receive antenna featuring super strong

£18.50

+ £1.50 P&P



Uniden Bearcat 9000 XLT – AM/FM/WFM switchable base station HF/VHF/UHF scanning receiver. Covers 25-550

and 760-1300MHz. Features 500 memories, auto sorting, backlit orange LCD display. Scan rate of 100/300 channels/sec. £259.95 + £10 P&P.



Yupiteru MVT-7100 – All mode switchable handheld HF/VHF/UHF scanning receiver. Covers 0.5-1650MHz. Features 1000 memories, over 500 pass memories, 10 limit search banks, 12 step sizes. Comes complete with earpiece, belt clip, wrist strap, rechargeable batteries, PSU, in-car adaptor and telescopic antenna.

THIS MONTH'S
SPECIAL OFFER



Radio shack DX-394 communications receiver – 150kHz to 30MHz base station AM, CW, USB, LSB communications receiver. Features include clock and timer, signal meter, 100+ memories, RF gain control and direct frequency entry. A steal at £179.95 + £7 P&P.

Yupiteru MVT-3300 – Latest Yupiteru scanner AM/FM switchable. Limited stock at £149.95 + £5 P&P.



Commtel COM 206 – AM/FM handheld VHF/UHF scanning receiver. Covers 66-88MHz (FM), 108-137MHz (AM), 137-174MHz (FM), 380-512MHz (FM). Full civil airband coverage, comes complete with free case and rechargeable batteries. £129.95 + £5 P&P.



Realistic PRO-2042 – AM/FM/WFM switchable base station HF/VHF/UHF scanning receiver. Covers 25-520 and 760-1300MHz. Features 1000 memories, 100 monitor channels, backlit orange LCD display. Scan rate of 50 channels/sec. £249.95 + £10 P&P.

WE ALSO HOLD A LARGE RANGE OF SECOND USERS SHORTWAVE AND SCANNING RECEIVERS.
PLEASE CALL WITH YOUR REQUIREMENTS



TrackAir Communications
3 Eileen Avenue
Leicester
LE4 ODR

Tel: 0116-254 6963/299 3017

Fax: 0116-254 6963

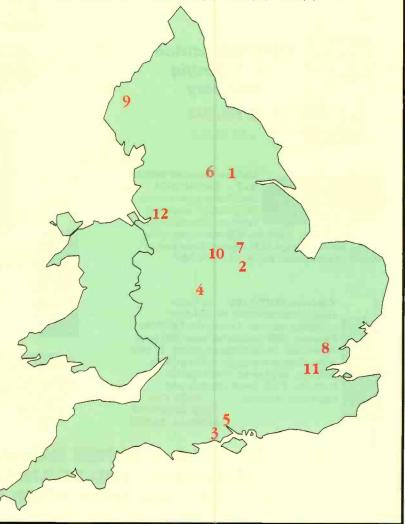


### DIGITAL AIRBAND POCKET RADIO

- ★ FM/airband
- ★ FM frequencies 88MHz 140MHz. 50kHz. Step size
- ★ AM frequencies 108MHz 140MHz. 12.5kHz. Step size
- ★ PLL digital tuning
- ★ 16 channels/sec. scanning speed
- ★ Auto/manual scanning
- ★ 20 memories (10 FM/10 airband)
- **★** Memory indicator **★** Last tuned-in station retained
- **★** Keylock function
- ★ Stereo/mono switch
- ★ Earphone socket (earphone supplied)
- **★** Telescopic antenna
- $\star$  2 x 1.5V AAA batteries  $\star$  Size 116(H) x 64(W) x 22(T)mm

### **DISTRIBUTORS**

- 1 AIR SUPPLY 97 High St. Yeadon, Leeds LS19 7TA. Tel: (0113) 2509581
- 2 AIRTRANS East Midlands Airport, DE74 2SA. Tel: (01332) 852915
- 3 THE SHORTWAVE SHOP 18 Fairmile Road, Christchurch, Dorset. Tel: (01202) 490099
- 4 THE AVIATION HOBBY CENTRE Birmingham Int. Airport. Tel: 0121-782 2112
- 5 SOUTH MIDLANDS COMMUNICATIONS Eastleigh, Hants. Tel: (01703) 255111
- 6 JAVIATION Carlton St. Bradford BD7 1DA. Tel: (01274) 732146
- 7 RAS Wollaton Park, Nottingham NG8 1DU. Tel: (0115) 9280267
- 8 WATERS & STANTON PLC 22 Main Road, Hockley, Essex. Tel: (01702) 206835
- 9 NORTHERN SHORTWAVE CENTRE Carlisle, Cumbria. Tel: (01228) 590011
- 10 LOWE ELECTRONICS LTD Chesterfield Rd. Matlock, Derbys. Tel: (01629) 580800
- 11 ASK ELECTRONICS 248-250 Tottenham Court Road, London. Tel: 0171-637 0590
- 12 ARC LTD 38 Bridge St. Merseyside WA12 9BA. Tel: (01925) 229881



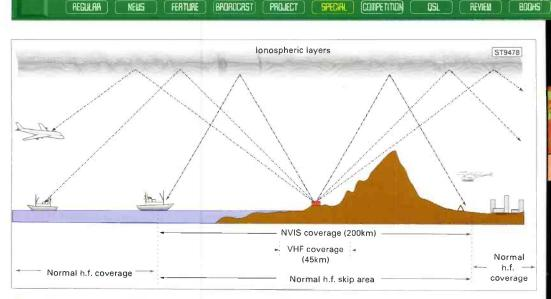


Fig. 1: Near Vertical Incidence Skywave propagation. NVIS bridges the gap between the nominal v.h.f./u.h.f. coverage area and the typical h.f. 'skip zone'.

communications in a jungle environment.

If you want to experiment and see for yourself how NVIS works you can try this very simple and very wet experiment. When you next water your garden, point your hose straight up inside an umbrella, and look at the water coming back down and how much it disperses in a large area compared to the size of the hose nozzle - please wear a bathing suit when attempting this experiment as I cannot be held responsible for wet clothes!

In the tropical areas of the world, the extreme attenuation of the normal broadcasting ground wave mode by the dense and in some cases jungle-like vegetation, makes the ground wave mode impossible to use.

### The Numbers

The lateral attenuation of the ground wave has been demonstrated by Hagn and Barker (Ref. 1) to be an increasing function of frequency:

### $a_L(dB/m) = 0.009xF(MHz)+0.1$ (1)

If we use equation (1) we find that at 3.0MHz the lateral attenuation due to vegetation would be 127dB/km and at 10MHz, along the same path, the attenuation is now up to 190dB/km! In the same reference, Hagn and Barker cite the losses using NVIS as being only 97dB for 600km or 0.16dB/km along the ionospheric virtual path, when using NVIS at 3.0MHz. This is a substantial difference! This extremely high loss for ground wave is obviously the reason that the ground wave mode cannot be used economically for broadcasting in a jungle or tropical environment.

### Hot Veg.

If the normal h.f. ionospheric mode was used for local broadcasting, the 'local' audience widely scattered in small pockets around the transmitter site, would be located inside the skip zone of the h.f. transmitter and, looking at equation (1) above, it is obvious that it would not be commercially viable to increase sufficiently the power to use the ground wave mode. Increasing the power would not insure that you would reach your audience but, because of the absorption, would definitely warmup the vegetation surrounding the transmitter site! So for tropical broadcasting, we are left with one option: the NVIS mode of h.f. propagation.

Some stations in the interior of Australia, Alice Spring is one example, have been broadcasting using this technique as their audiences are widely scattered and the 'District'

propagation was the only way to reach them. These Australian stations are broadcasting in the 'tropical domestic' band that extends from 2.300 to 2.495MHz in the tropical broadcast band in use in that area of the world. The transmissions designed to be local in nature are fulfilling their role very well, but can also be heard in Eastern North America in the early morning hours at certain time of the year.

This broadcasting technique is also prevalent in Africa and South America for daily domestic

broadcasting use, check your short wave receiver in the 'Tropical Bands' and you can listen to the stations from those regions in late afternoon if you live on the East Coast of North Americal. In Europe, the African stations can probably be heard very well.

### The Bands

The specific world-wide tropical bands are located between: 2.300 and 2.495MHz, between 3.200 and 3.400MHz and finally between 4.750 and 5.060MHz. In addition, there are the 'domestic bands' between 3.900 and 3.950MHz in Asia and 3.950 and 4.000MHz in Europe. This latter band 'infringes' in the top of the 75m band in use by the radio amateurs in North America! But in Europe it is a very popular broadcast band used by many international broadcasters. So NVIS does work, it is being used commercially for local broadcasting, but it is not assured that your signal will not be heard half way around the world, a NVIS circuit is not a secure circuit!

(Ref 1). Hagn, G. H. and G.E. Barker, 1970, Research-Engineering and Support for Tropical Communications, AD-889-169, Final Report, Contract DA-36-039 AMC-00040(E), SRI Project 4240, Stanford Research Institute, Menlo Park, CA.

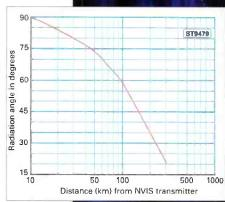



Fig. 2: Graphical representation of the range in km from the NVIS site. yersus elevation angle.

■ JACQUES D'AVIGNON VE3VIA



REGULAR NEWS

# **Propagation Forecasts**

### How to use the Propagation Charts.

FEATURE BROROCAST PROJECT SPECIAL COMPETITION

The charts contain three plots. The lower dashed line represents the lowest usable frequency (LUF), or ALF (Absorption Limiting Frequency). The chances of success below this frequency are very slim.

The middle line indicates the optimum working frequency (OWF) with a 90% probability of success for the particular path and time.

Lastly, the upper dashed line, represents the maximum usable frequency (MUF) a 50%

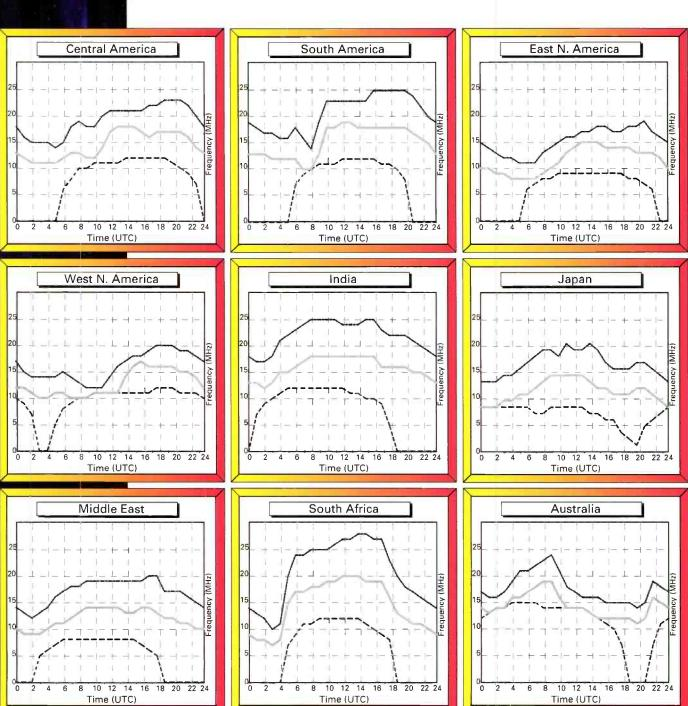
probability of success for the path and time.

To make use of the charts you must select the chart most closely located to the region containing the station that you wish to hear. By selecting the time chosen for listening on the horizontal axis, the best frequencies for listening can be determined by the values of the intersections of the plots against frequency.

Good luck and happy listening.

OSL REVIEW BOOKS

May 1998 Circuits to London



# Propagation Extra

■ KEVIN NICE G7TZC, SWM EDITORIAL OFFICES, BROADSTONE
■ E-MAIL: kevin@pwpublishing.ltd.uk

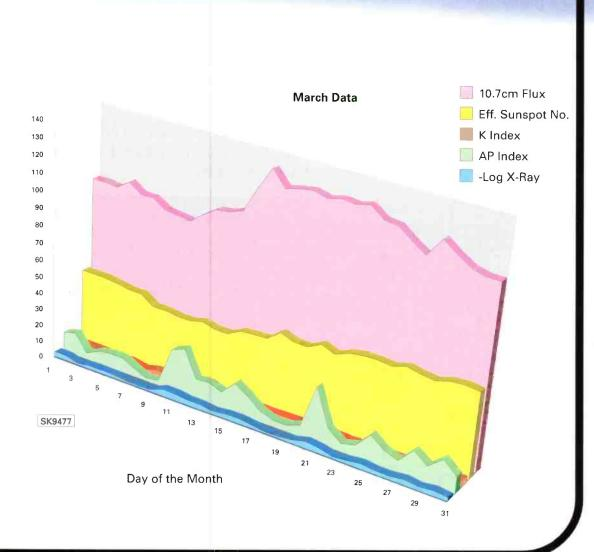
FEATURE

Ron Ham's barometric pressure chart, taken at Storrington, W. Sussex, March 1998.

SPECIAL

COMPETITION





# guide to the chart

The 10.7cm solar radio flux is used as an indicator of the general level of solar activity

The K and AP indices are measures of geomagnetic

The K index ranges from zero (very quiet) to nine (severely disturbed). K values of five or greater correspond to geomagnetic storm conditions that can relate to poor propagation conditions.

The AP index ranges from 0 to 400. An AP of 30 is the threshold for geomagnetic storm conditions

# The choice of professionals, for high

act now while dealers still have stock!

Award winning AR7030+3 receiver, Special 3rd Anniversary Edition £999

The AR7030 is now in its third year of production and has been very successful establishing itself as the receiver to own for serious DXing. To mark the anniversary, we are holding a special promotion for the months of March & April'98.... so

The "Anniversary" edition comprises of the AR7030 PLUS receiver, fitted with the UPNB7030 notch filter & noise blanker and is supplied with a telescopic whip aerial TW7030. The cartons are clearly marked ANNIVERSARY EDITION as

does the production certificate. Retail price is a very special £999 inc VAT... a saving of £125.95 on the usual retail price of £1124.95 This promotion will run STRICTLY for the months of March & April'98 after which time the promotion will end, so act now...

AR7030

PLUS with UPNR 7030 + TWA

1. AR7030 PLUS receiver

Tabletop receiver of the year 1996/97 WRTH

- 2. Fitted with UPNB7030 notch filter & noise blanker 公公公公公 Editor's choice five star award Passport to World Band Radio 1997, 1998
- 3. Supplied with TW7030 telescopic whip aerial

AR7030 High dynamic range, short wave receiver, 0 - 32 MHz all mode. Supplied with mains power unit, infrared hand control & comprehensive operating manual. £799

AR7030 PLUS Enhanced version, fitted with narrow AM filter, optical encoder, features CPU with 400 memory channels with alpha-tag, multi timers, optimised IP2 & IP3, high tolerance DDS ladder components for minimum reciprocal mixing, high performance RF input transformer. £949





# performance and computer control...

**AR5000** True high performance, voted best wide band receiver by readers of the German "funk" magazine in 1997. £1495

AR5000+3 includes AFC, Synchronous AM and noise blanker. £1749

Spectrum-Master Windows based PC software, virtual radio & text control panels, data base, logbook and HAWK SDU control. £129





ARD-2 ACARS &
NAVTEX decoder and
display unit. Very
simple to use, only
one audio connection
is required from a
suitable receiver.
Can be used portable
from internal
batteries or external
12V.

A computer port is provided for enhancement but is not required for

operation. £295

# New product announcement next ★ month, watch this space...! ★

AR8000 wide band all mode receiver with alpha-tag and computer control (via CU8232). £349

CU8232 optional interface to enable computer control of the AR8000. £99
PC-Manager for Windows software £49



### AR3000A

Evolution at its very best.
Wide band all mode receiver, high performance, respected



£799

best seller.

**SDU5000** Cost effective answer to spectrum monitoring. Provides a maximum of 10 MHz bandwidth, built-in colour LCD with external output.



Compatible with several AOR and ICOM receivers. Many facilities including dBm signal indication and frequency. £799

### Short Wave Column: Cost Effective?

If, for some unaccountable reason, you decide to read this months Short Wave Magazine from cover to cover in one sitting and it takes you a day to do it, the world will have spent \$3,400,000 on getting its message to you. That's only transmission costs for broadcasting stations.

Add to that production costs, salaries, all the other usual commercial overheads and you can safely double it. Add in the utilities, the marine, aero and tactical, the number stations and everything else we hear between the broadcast bands and I reckon, speaking very generally, that the world's HF operations don't get much change out of

If there is that level of investment in sending the stuff, we owe it to ourselves to listen to it. I tried a similar sum to work out the prime-time ERP. I ran out of digits. No prizes, but if you know how many watts are in the air at any one time, do mail me at the above

Over the holidays, the crystal-set bug got me again. An improvised short-wave coil found me about half a dozen stations at head-phone strength. Not so good for DX though

found me about half a dozen stations at head-phone strength. Not so good for DX, though. Our AR7030 has to handle the world's wattage, great, small and the very, very tiny. And there are parts of the spectrum where the great and tiny are side by side. The sub-band 7000-7500kHz, for example, contains a ham-band with tiny DX signals next to power-house broadcasters.

In Europe, we have to deal with this dynamic range and AOR make this a design point. And having designed it in, all you have to do is enjoy it. With this tremendous daily investment, I see my listening as a tax rebate...

bob@aor.co.uk © 1998 Bob Ellis

# GEFOOT, BELPER, DERBYS DE56 2UA Fax: 01773 880780 Tel: 01773 880788

rw.demon.co.uk/aor Prices correct at time of going to press and include VAT All trade marks acknowledged E&OE © AOR (UK) LTD, 1998



The relationship explained by SWIM's propagation expert, Jacques d'Avignon VE3VIA.

# Info

Here are two definitions that have been elaborated by IPS in Australia and might be of some help:

### Sunspots

Relatively cool regions in the solar photosphere that appear dark. They contain intense magnetic fields which provide the energy for solar flares. Sunspots occur in groups.

### Sunspot Number

An index of solar activity related to the number of sunspots and sunspot groups present on the sun

# Solar Flux and the SSN

SPECIAL COMPETITION

ou often hear and read about the solar flux and the sunspot number. What are they and what is the relation between these two values?

Short Wave Magazine, May 1998

PROPAC

### Sunspot Number

The Sunspot Number has been observed and listed since July of 1749. No - that is not a mistake, observations have been made for some 250 years! Daily observations are made of the face of the sun and these observations are recorded. This number is not the exact number of dark spots on the face of the sun, but a mathematical approximation as the spots appear in groups. The number of groups are also included in the calculation.

The daily sunspot number, also called the Wolf number, is calculated as follows:

### R = k(10g+f)

where

R is Wolf's relative sunspot number,

 ${f k}$  is a factor that is used so that all observations are comparable to each other,

g is the number of groups of sunspots and finally, f is the number of spots on the face of the sun.

Those of you about to rush out and see some sunspot for yourselves be warned never look directly at the sun to try and see the spots, believe me they do exist! Looking at the sun will damage your eyes. If you wish to see the spots you can refer to back issues of SWM or build a projection system.

### Disruptions

Examining the definition of Sunspots as per IPS elsewhere in this feature, you will see that these spots "contain intense magnetic fields which provide the energy for solar flares". These flares and their after effects cause the disruptions in short wave transmissions as the ionospheric layers are influenced by the solar flares.

Over the years we have become very sophisticated, simply looking at the sun every day to try and see how many pimples it had, became rather tedious. Sometime after WWII, it was realised that the sun is in effect an immense radio transmitter. It had a good and steady signal on 2.800GHz - that's a wavelength of 10.7cm. So instead of just looking at the sun why not listen to it on its best frequency?

This new technique was implemented in February of 1947 in Ottawa, Ontario. The observatory with this task was eventually moved to Penticton, British Columbia, and every day at 1700UTC the sun is tuned in and measurements are made to find out how active its transmitter is. The same energy that is heard on 10.7cm is the same energy that can be visually observed in the sunspots. The visual observations are still continuing so as not to break the nearly 250 year long sequence of observations containing data.

Even with no sunspots the sun is not completely quiet, the lowest measurement of the 10.7cm flux has been 62.6 units and the highest has been 457.0 units.

I am positive that someone out there is to asking what units are used to measure the sun's activity! The unit in question is the 'solar flux unit' (sfu) and one sfu is equivalent to 10000 jansky.

As I stated earlier the level of activity of the sun and number of flares that ensues from this activity, are the major component of the instability in the ionosphere. If the activity level is high we are liable to have short wave conditions that are unstable

and suffer from fading, polar flutter and other similar problems. Due to the response of the ionospheric layers to the sun's activity. The solar flux level can be used to predict the level of ionisation of the F-layer of the ionosphere and we can then derive the Maximum Usable Frequency. Once we know this frequency we can derive the value of the Optimum Working Frequency.

### Relationship between SSN and Solar Flux

A question that I am very often asked is, "what relation is there between the flux and the sunspot number?" Over the years some simple equations have been elaborated to relate these two values together. Following, are two simple equations that can be used for going back and forth between the two units.

To convert sunspot number to solar flux:

SF = 73.4 + 0.62R

**SF** is the solar flux and **R** is the daily sunspot number.

As a test: a SSN of 5 should give you a flux of 67

To convert from flux to sunspot number the equation is not so straightforward:

SSN =  $\sqrt{(85.12+Flux)} \times (33.52)$ ) - 408.99

The square root (SQRT) is of the final number. As a test for a flux of 67 you should be getting a SSN of 5.




Fig.1: The surface of the sun, seen in visable light - the photosphere. Most of the sun's radiation is emitted from the photosphere in visible and near infrared light. Above this layer of opaque gas is the sun's atmosphere, which is composed of extremely hot gas. It is transparant to visible light and it emits radiation primarily in the x-ray and ultraviolet spectra. This white light photograph of the sun shows several sunspots including a very unusual spiral sunspot. Courtesy National Optical Astronomy Observatories



### FIVE YEAR EXTENDED WARRANTY

first company to introduce Year cover plan for your on't let high servicing costs

### **£25 DEPOSIT**

Most of the products advertised by ML&S are available from a small £25 deposit and if you choose to pay more you can enjoy a reduced monthly payment.

### **DELIVERY TO YOUR DOOR**

Our next day couriers are waiting to safe y deliver your new purchase direct to your door, anywhere in the U.K. or most

### FLEXIBLE FINANCE

Let our professional sales team tailor a finance package to suit your individual requirements. Our super new Budget Plan makes paying for your new purchase so much easier

### PART EXCHANGE

We desperately need your part exchange right now top prices paid. Don't let it depreciate over another twelve months, we'll take your current transceiver now at an agreed CASH price and still have your new rig on finance if you wish!

### CASH-IN

If the value of your part exchange is greater than the value (or deposit) of the new purchase, we'll give you back the difference! Turn the value of your old gear into cash for the start of the year.

### DIAL-A-DEAL

Call any of our sales hot lines now - we're eagerly awaiting your call - everything sorted over the phone, model, trade-in, collection, delivery and finance! Even if you do not live locally you can still have the peace of mind feeling when dealing with MI &S!

### **OPENING TIMES**

Open 6 days a week - 9:30-6.00

# Call now

EASY TO REMEMBER MAIL ORDER NUMBER: DIAL 07000 73 73 73
There is a small increase in call rate when using the 07000 number.



MARTIN LYNCH & SONS 140-142 NORTHFIELD AVENUE, EALING, LONDON W13 9SB

# *Icom IC-PCR1000*

Turn your PC into a wide band receiver Weather Fax, Pager Decoding Softwarelli USB, LSB, CW, AM, FM, WFM 3 interface screens to choose from Real time bandscope function Wide frequency coverage with all mode receive

he explosive growth of the Internet over the last few years has brought a wealth of information to PC users around the world. However, as you know, long before the Internet existed the airways have been filled with communications of all kinds broadcast radio and television. ham stations, marine and aviation to name just a few. The IC-PCR1000 lets you listen to this exciting world from your computer. Don't miss out.

ZERO APRIII PUTER NOT INC)



£37 DEPOSIT & 12 x £26.00

1425000 -

NEW JRC NRD545 Receiver.

RRP: £1795

£47.94 DEPOSIT & 59 x £40



- outside the guaranteed spec.)
- One chip DSP processing for all modes LSB/USB/CW/RTTY/FM/AM/ECSS (USB/LSB)
- Continuous IF filtering from 40hz to 10kHz with 10 Hz step (no mechanical/crystal filters necessary)
- PRS
- Noise reduction Beat canceller
- Noise blanker
- Notch filter/Auto tracking
- AGC (off/1/2/34) adjustable

- Squelch
- Tone control S-Meter
- 1000 memory channels Built-in RTTY Demodulator
- Clock & Timer
- 1Hz step and displays down to 10Hz
- Memory/Band Scan & Sweep
- RS232C
- 20 channels of weekly timer
- AM and FM stereo
- Step tuning 9kHz, 12.5kHz, 25kHz and others

# **AOR AR-5000**

NEW AOR AR-5000+3



he widest frequency coverage offered by any Base scanner available · 10kHz to 2600MHz. All mode and ideal for either base or mobile use. Introduced during April, the new AR5000+3 is a standard version of the original with 3 enhancements (hence the +3):

AR-5000 £1349

£38 DEPOSIT & 56 x £35



Synchronous AM **AFC** 

Noise Blanker



£47 DEPOSIT & 59 x £40

### **ACCESSORIES**

Unlimited number of memory channels

CTCSS tone squelch decode function

9600 baud data receive capability

MVT-9000

ow established as THE

Soft case £19.95

handheld scanner to

own (along with the ICR-10E), the MVT-9000

coverage to 2039MHz (with

no gaps) and all mode. The price is down and you can

buy on our special LOW

COST Finance.

offers an excellent Bandscope facility, full

Automatic mode

IF shift function

S-meter squeich

RF attenuator (20db) External speaker level control

Super fine tuning to 1Hz

BNC antenna connector

Noise blanker Digital AFC function

**RRP £489** 

A full range of accessories for all main equipment is always in stock or on order with the manufacturer. You can include a selection of filters, a power supply or Tuner in the new finance deal.

### WIDEST CHOICE

As the official U.K's largest dealer of Yaesu, Icom, Standard & Kenwood products, you'll find everything you could ever dream of under one roof. Our friendly (and non pushy) sales team will be delighted to show you around and supply you with as much coffee as you can drink

### **SELLING YOUR EQUIPMENT**

We're always short of good quality used gear and currently have £150,000 to spend on increasing our used stock. So if you're wanting to sell your current receiver (or accessory) for cash we would be pleased tio hear from you.

### CALL TODAY FOR THE LARGEST SELECTION OF NEW & USED EQUIPMENT IN EUROPE.

■ TEL: 0181 - 566 1120 ■ FAX: 0181 - 566 1207 ■ CUSTOMER CARE: 0181 - 566 0 566

■ WEB SITE: MLandS.co.uk ■ E-MAIL: sales@MLandS.co.uk

ALL ITEMS ARE AVAILABLE ON THE ML&S BUDGET PLAN



# CORPORATE SPONSOR OF THE



### **ICOM ICR-8500**

### FREE MATCHING SPEAKER & DECODING SOFTWARE

The new IC-R8500 has proved itself to be the professional choice for all band monitoring. Covering 100kHz to 2GHz with no gaps and all mode fitted as standard.



### **Now from**



### **NEW HF-150** EUROPA.

Probably one of the worlds best selling communications receivers.





### ICOM ICR-10E



Calling all HAND HELD & BASE SCANNER USERS!!!
We know that any user of hand held scanners would like to improve the performance on medium wave and shortwave, especially when used at home. Martin Lynch & Son can offer two new products to assist in boosting the usability of your scanner today!



Now includes scanner/receiver lead.



### STANDARD AX400mkII





### AR-8000UK SALE...SALE...







**U DEL** 

ML-AT2. £59.95 Now includes scanner/receiver lead.

Q2 Passive Preselector. £22.95 p&p £3.50

MDEL Long Wire Balun The Mydel Balun is designed to reduce the impedance of a long wire to a low impedance more closely matching that of the receiver or scanner's input circuit. Will help reduce electrical

noise from internally generated sources within the home. Ideal when used with the MyDEL ML-

### YAESU FRG-100



Fantastic value **Short Wave RX** Now at an even LOWER price!



### STANDARD AX-700mkII



The only base scanner on the market with panoramic display at a realistic price, enabling the user to view a whole 1MHz on the built in brightly lit LCD TV type screen.



### UK SCANNING DIRECTORY



### U DEL

### **Shortwave Antenna**

Only 40ft (16 metres) in length, this simple to install end fed wire antenna is ideal for the newcomer to ShortWave Listening. Supplied with 15ft of coax cable and terminated with a PL-259 plug, this is ideal to use with any receiver £39.95 0&0 £3.50



Martin Lynch can also offer finance terms up to 60 months. Deposits from a minimum of £25. We welcome your part exchange against any new (or used!) product, provided its clean and in good working order, Call the Sales Desk today, APR: 19.9%. Payment protection is also available up to 36 months

All units are brand new and boxed and offered with full manufacturers RTB warranty. All prices quoted for cash/cheque or Switch/Delta card. No additional charges for credit cards. Martin Lynch is a licensed credit broker. Full written details are available on request. Finance is subject to status, E&OE, £10 p&p on all major items

# HE WARIN

The Martin Lynch & Son SWR "Budget Plan" A simple solution to spreading the cost of buying equipment without huge deposits and massive monthly payments. We can even buy your part exchange for CASH and you can still walk out with a new NRD545 for under £50! (Actually £47.94)! Take a closer look at the ML&S A.R. Budget Plan many of you already have. Call the sales desk today for any product listed in this magazine. If its available and approved by my buyers the Sales team will quote you a monthly repayment package suited to you.

DON'T FORGET!! You can pay off the loan much quicker if you like and even send a lump sum one month if you wish. Trade-in your old gear or add to the minimum deposit, reducing the amount of monthly repayments. You tell us what you can afford per month and we'll tell you the deposit you require.


Just call for an instant quotation!\*

\* Budget Plan requirements: Full time employement (or disabled/retired), over 18 and below 71, Current bank account (or building society). For instant finance please ensure you have UK driving licence and cheque arantee/credit card orElectricity/Gas/BT bill h your current name and address. Finance



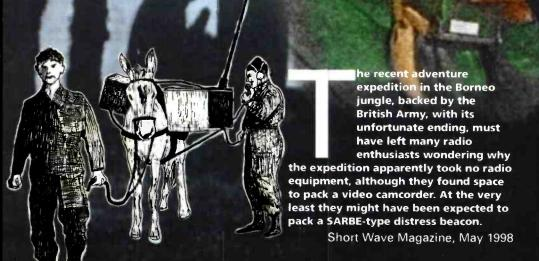
MARTIN LYNCH & 40-142 NORTHFIELD AVENUE, EALING, LONDON W13 9SB





# Field Radios & Jungle Operation

Mr A.J. Martin takes a step back in radio history to remember the first attempts at operating from within jungle areas during the Second World War.



Notwithstanding the difficulties of contacting outside ground stations from terrain such as the infamous Low's Gully, a distress beacon would surely have simplified the subsequent air search. As a contrast, in 1993, as part of an event staged in Eastern Malaysia, called the Camel Challenge for four wheel drive vehicles, a walking expedition was made to Mount Kinabalu, where contacts were reported to have been made via h.f. manpack radio from jungle surround by 1500m ridges.

It is interesting to look back into radio history at the first attempts at operating from within jungle areas, the problems of radio communication faced by the Chindits in World War Two being critical to the success of their whole campaign.

### Radio Development

The first examples of field radio operation from jungle areas were way back in the 1920s on the continent of South America. It was still early days in radio development, at the time of the opening up of short wave radio for intercontinental working.

In 1925, the Hamilton-Rice expedition to the Amazon used field radio to maintain contact with its base station at Boa Vista in Brazil, and the legendary Gerald Marcuse amateur station G2NM made contact with the base station from England.

Also in 1925, Colonel Fawcett had led a three man expedition to the Amazon, and by 1927, they were presumed to have disappeared without trace. A relief expedition was organised and led by G.M. Dyott in 1928 and this expedition carried amateur radio equipment.

The transport was taken care of by 64 bullocks and ten mules, the baggage included two radio sets, h.t. batteries (for valve h.t. supply - each weighing 9kg), generators, oil and petrol. The expedition eventually transferred to canoe, for river travel was much easier than penetrating the iungle overland.

Radio contact was made back to Rio for onward relay of messages back to the USA. The radio equipment had suffered badly as a consequence of the bullock transport, the climate and rough handling continually caused it to need re-adjustment and repair, with motor generators being particularly unreliable.

### Increasingly Wary

This expedition spent many months in the interior and its members became increasingly wary of the local Indians. They went for several weeks without making radio contact for fear of upsetting Indians who were spying on them.

They eventually made radio contact with another expedition, also on the Amazon, after evading their Indian followers. The expedition brought out both its field radio intact, although they had dumped much of the ancillary supplies. They had found that working the 20m band was best, but were much troubled by static, although they had managed to work to the UK.

Before World War Two, the idea that infantry

would have to fight and survive in jungle conditions had not been considered a likely tactical possibility, and in any case, portable radio equipment of the early war years could only have been truly described as transportable.


The British Army, in common with other armies of Short Wave Magazine, May 1998 the day, had to rely on mules for transport of equipment and supplies to accompany infantry or cavalry. In the 1920s and 1930s the **British Army Wireless** Set No. 1 and the 'C Set' were used as mule-borne sets. The WS No. 1 could be carried on one mule and used in motion, operating in the low h.f. range, with a short vertical antenna and low power, it was essentially a short range equipment.

The 'C Set' was more cumbersome and of greater power, requiring other mules for transport of generator, fuel, etc., be erected and dismantled for operation. As the British Army mechanised in the 1930s, the mule-born sets became relegated to use in terrain where vehicles could not operate.

### Great Shock

The loss of Malaya to the Japanese in 1942 came as a great shock to the Allies, the loss of Burma and other far eastern territory shortly after also added to the chaos. During the Malayan campaign, some last minute arrangements were put in hand for leaving, stay behind, parties in the jungle and one of these was equipped with radio and intended only for communication purposes.

The 'Cross Party'



the station having to US infantry operating portable from Guadalcanal in the




US infantry using an SCR 536 handy-talkie in the New Guinea jungle.

"In the 1920s and 1930s the British Army Wireless Set No. 1 and the 'C Set' were used as mule-borne sets".

# This month,

among our **Book Profiles**, we've added four titles all by the much respected author, Joe

Carr K4IPV.



RECEIVING ANTENNA HANDBOO **Old Time Radios!** 

find the history, theory and practical operation behind old time radio sets and the detailed instructions and schematics needed to repair or build them. Also included in this book is valuable information on power supply circuits, capacitors and other components, amplitude modulation detectors and repair of water damaged radios.

Whether you are thinking of setting up your own shop or just wanting to fix up a family heirloom, in this book you'll find a storehouse of information from the pioneer days of electronics that is increasingly hard to come by. £19.95.

Secrets of RF Circuit Design - Second Edition

Following on from the best selling First Edition, this revised and updated guide gives you the best ways to design, build and test today's radio frequency (r.f.) circuits. It's filled with projects and experiments that make it easy to apply r.f. principles to real-life applications. Joe Carr takes you step by step through functional projects in this intermediate-level handbook.

Included are chapters on how to design and build radio receiver circuits, r.f. bridges, amplifiers, receiver preselectors and time domain reflectometers, select, use, maintain and repair variable capacitors, design and wind inductor coils for radio circuit and more. Order your copy now for £23.95.

# Practical Antenna Handbook - 2nd Edition

Classed as 'The Antenna Builder's Bible' this book is ideal if you're interested in learning how to design, build and install your own radio antennas. This second edition may be the most extensive volume available anywhere on communications antennas, and it's the only book you'll find that offers so many useful projects.

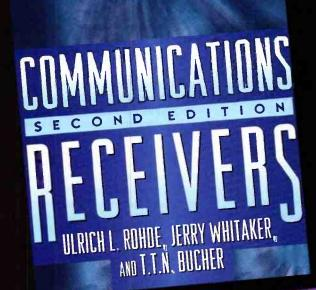
Joe Carr gives you all the practical, nuts and bolts information you need to make antennas work and he also tells you how to extend that work into new projects. A definite must for the bookshelf! £29.95.

# **Receiving Antenna**

This handbook is a complete guide to high performance receiving antennas from long wave, all the way to the upper end of the short wave spectrum. Indeed, this handbook is a comprehensive examination of antennas intended specifically for receiving purposes.

Among the many topics discussed are: the basic theory behind all receiving antennas, how signals propagate over long distances, loop antennas for the a.m. broadcast band, safety considerations, special designs for indoor and limited space applications and so much more. You'll have to just buy your own copy to find out! £17.50.

# BUILD YOUR OWN INTELLIGENT AMATEUR RADIO TRANSCEIVER



# Build Your Owl

With the help of this instructive volume, you can learn how to build a sophisticated, yet lowcost microprocessor-controlled radio transceiver as well as smaller devices such as a simple frequency synthesiser and a spectrum analyser. Filled with tested, hands-on projects that really work, this great reference features single-sided circuit boards that are easy to build and includes detailed circuit-board layouts and extensive parts lists.

It's all here in one unique resource everything you need to create a state-of-the-art radio transceiver with top-notch performance. Available for £22.95.

# Communications Receivers - Second


Revised and updated to cover state-of-theart digital and cellular technology, this new edition remains the ideal guide to the theory and design of all types of communications receivers - including short wave, military, broadcast and direction finding. The Second Edition now features material on the latest advances in cellular and digital systems, coverage of special modes such as pulse and data, details on the use of microprocessors and logic devices and lots more.

Supporting mathematics is provided where appropriate and extensive technical illustrations and schematic drawings are used throughout to give you a solid grasp of fundamental principles. Order your copy now for £59.95.

CUNFIDENTIA CONFIDENTIAL CONFIDENTIAL FREQUENCY LIST 10TH EDITION Spiral bound for easy use

To order any of the titles mentioned on this page please use the Order Form in this issue or telephone Michael or Shelagh on (01202) 659930.

PLEASE ADD £1 P&P (UK) £2 P&P (OVERSEAS)



An operator on the 1928 Fawcett Relief Expedition.

after CQMS John Cross of the Royal Corps of Signals, remained in the jungle for three years, maintaining their radio equipment in what became

an epic of survival, their failure to communicate being caused by the loss of their scheduled base stations to the Japanese, and their transmitter's limited range. new one, which in turn broke, but they persevered in their repairs. In spite of their efforts, they were never able to get acknowledgements from allied radio stations which they could hear.

What makes their story even more interesting is that they eventually came in contact with an Allied Special Operations Group who had landed in Malaya to set up a radio link to the outside. The Cross Party never contacted this group by radio, for here too was a fascinating story - this latter group was not able to get in radio contact with the outside world for 18 months

### **Attempting Contact**

Whilst the Cross Party were listening and attempting to make contact with allied stations, the Special Operations Group based in Ceylon (SOE Far East) had initiated attempts to get a radio equipped party into Malaya. In a series of operations code named *Gustavus*, starting in May 1943, the first attempts at delivering radios were unsuccessful, although the equipment was landed, the all up weight of 220kg prevented its transport through the jungle to the camp site.

It was not until October 1943 that two of the B MkII suitcase radios were successfully delivered. These were used in Europe by SOE agents very

### "It was not until October 1943 that two of the B MkII suitcase radios were successfully delivered".

### **Move Hideout**

The Cross Party had to move their hideout several times to avoid capture, and transporting their equipment, consisting mainly of separate h.f. receiver and transmitter, batteries and generator, took in total some twenty or more men. At one time, their petrol supplies began to run out and in a masterpiece of improvisation, they dammed a stream and constructed a water wheel to run the generator.

Towards the end of their jungle stay, a con rod broke on the generator and they had to make a

Showing the difficulties of operating in the Malayan jungle.

effectively, but their use in Malaya must had been a desperate gamble, probably because there was nothing else available.

The B MkII radios delivered about 20W of power and weighed about 15kg. The sets were not tropicalised, and the fact that they remained in working order was due to their storage in sealed tins which can be coated with pitch, fortunately, the *Gustavus* party had avoided opening the boxes until they were required, which was to be much delayed.

### Linked Up

The Gustavus party linked up with Major Spencer Chapman, who was a survivor of one of the original stay behind parties, but their attempts at getting a radio set in operation were to prove frustrating and difficult in the extreme. The Gustavus party were constantly harried by the Japanese and had difficulty recovering equipment from dumps near the coast. At one time, they had batteries and a generator, then lost these to a Japanese raid, subsequently recovering the two B2 sets from the coast they then had no batteries or generator.

These circumstances forced them to improvise, and they were able to adapt a bicycle to drive a car dynamo and charge batteries which they had managed to obtain. Eventually, after 18 months, but only five days on the air, their signals were picked up, long after routine listening watch had been abandoned. Long range aircraft were able to drop supplies and reinforcements, and they continued to maintain a radio link to Ceylon, with the benefit of a steam-driven generator and wood burning boiler.

The resilience and ingenuity needed to keep

REVIEW BOOKS SUBS PROMO

those stations operating is amazing, but an even more difficult task was faced by the Chindit forces in Burma. The original concept of Chindit operations has been the re-supply of infantry columns operating in jungle behind enemy lines by air-drop. These tactics demanded good radio communication, and once again the British Army found itself dependent on mules for transporting radio equipment.

### **Limited Operation**

The first Chindit campaign in 1943 was a limited operation and the columns just managed to extricate themselves from Japanese held territory, the loss of vital radio equipment underlining its importance for future operations.

The second Chindit campaign was to be a penetration in force and a complex radio communications system was set up to service it. Command and control over the whole operation was maintained via a base station in India. Each column carried a heavy radio, batteries, generator and petrol on a string of mules, but communication with base necessitated stopping the column and erecting an antenna.

Separate radios were also carried by airforce personnel attached to the column who were responsible for calling up air support. One weakness of this system was that contact was often attempted when the column stopped overnight, just when the static was at its height. Also, charging batteries was not an operation popular with anyone other than signals personnel on account of the noise giving their position away.

### **Poor Contact**

Another weakness of the radio system was found to be poor contact between columns. For this purpose, the columns carried the British Army No. 22 set on mules, but its limited power often meant only a 5000m range in jungle.

Eventually, columns had to communicate with each other by transmitting back to relay stations in India, but this again meant that columns could only send messages once they had stopped. At the lowest level of communications, American SCR536 handytalkie sets were used for communication within a column.

These sets were quite small, compared to the more orthodox pack radios that had been developed, but even their limited weight of 2.5kg meant that the 'award' of one of these sets was not always popular with a recipient who would already be burdened down with a load ranging between 20 and 40kg.

### **Practical Experience**

The equipment itself was gradually receiving the benefit of practical experience, for exposure to 90°F average daytime temperature dropping only to 70° at night, with relative humidity in jungle undergrowth never falling below 85% was a very effective stress test and unfortunately the ubiquitous carbon composition resistor was often found Short Wave Magazine, May 1998

to be unreliable under such conditions.

The main effects of the jungle environment were rusting and corrosion of metal parts and the lowering of the insulation resistance of insulating materials. It is interesting to note that the Allies were able to counter this by better design, although most sets were tropicalised after development, the Americans did produce their AN/TRC2 medium range portable set for jungle use.

However, the Japanese Army had not depended greatly on radio communications and their equipment remained primitive and as economic conditions decline in war time Japan, restricting research and the use of newer materials, it actually got worse (the author remembers reading a report on Japanese equipment which stated that baked mud-like material has eventually been used as coil formers, but I cannot verify this).

### Efficient Antenna

During World War Two the problem of getting an efficient antenna to operate in the jungle was always paramount and remained so until jungle warfare in Vietnam stimulated development of the compact loop h.f. antenna. The problems of poor antennas were multiplied by the high static levels.

The problem of static interference in the tropics, sometimes so bad as to allow only a couple of hours working a day, had been recognised before World War Two, but it was not until military activity increased in the Indian and Pacific areas that a group of scientists at last produced world maps of atmospheric noise levels with daily and seasonal variations.

It was found that at night, a tropical storm centre could cause noise levels to be 20dB or more over temperate zone levels in the low h.f. bands used by the military and that the enhanced propagation of the nightime also brought in the longer distance static.

### Back Again

In the early 1950s, the British Army was once again back in the Malayan jungle, this time fighting communist guerrillas an ally of a few years before. The radio equipment was not vastly different, it was the heyday of portable valved equipment, though the mules had gone, for most of the fighting was done by small patrols and ambush parties. Once again, thick undergrowth blotted out ground wave propagation over any but extremely short distances.







### ALL "MFJ" PRODUCTS ARE NEW, CE APPROVED AND HAVE OUR 12 MONTH WARRANTY



### **MFJ 784-B**

Great multi-purpose DSP filter. Works with any receiver to 16 pre-set positions. Plugs directly into the recorder out socket.

**OUR SPECIAL PRICE £189.00** 



### MFJ 959-B

Provides proper impedance matching between your receiver and antenna. 20dB pre-amp. 20dB attenuator. 2 antenna and 2 receiver input.

**OUR SPECIAL PRICE £79.00** 



### MFJ 781

Basic DSP filter. Multimode. Suitable for all receivers or scanners. 10 presets.

OUR SPECIAL PRICE £119.00



### MFJ 1020-B

Tuned indoor active antenna. Plus pre-selector. Can be used with an external antenna. Compatible with short wave receivers and scanners alike.

**OUR SPECIAL PRICE £69.00** 



### TIMEWAVE DSP-599 ZX

The "Rolls Royce" of all DSP filters. Hyper speed DSP processor. Alpha numeric display. Enhances voice data and CW.

**OUR SPECIAL PRICE £299.00** 



### **MFJ 1022**

All band active antenna for short wave receivers and scanners. Covering 300kHz-100MHz.

Fabulous performance at an affordable price.

OUR SPECIAL PRICE £36.00



### MFJ 1040-B

All band pre-selector. Rejects out of band signals 1.8-54MHz. Up to 20dB gain. Connect 2 antennas plus 2 receivers.

**OUR SPECIAL PRICE £89.00** 



### **MFJ 956**

Short wave, medium wave and long wave preselector tuner. Boost stations that are weak while rejecting images, intermod, etc. 15-30MHz.

**OUR SPECIAL PRICE £32.00** 



### **MFJ 1026**

Eliminate interference. Exposes hidden stations. All mode operation. More effective than a noise blanker. 60dB null wipes out interference and

noise. Unbelievable performance.

OUR SPECIAL PRICE £125.00



Balun Magnetic £19.00



MFJ 112 clock £22.00



**MFJ**2-way switch £25.00
4-way switch £45.00



QEP 400 £10.00



Deskstand £17.95



Kenwood HS-5 £59.00



GPS-III System £345.00



Vectronics AT-100
Active antenna
£65.00



Palstar AM-30
Active antenna
£65.00



Techtoyz counter £78.00



Scanmaster SP-55 £59.00



SGC power clear
DSP + speaker
£259.00





MFJ 462-B

Multimode short wave decoder. So simple to use at a push of a button. 2 line, 16 channel display.

OUR SPECIAL PRICE £159.00 Scanmaster Base £38.00 Diamond D-707 £129.00

# SALES HOTI 01480 406770

### \* USED EQUIPMENT \* \* \*



Lowe HF-225 £285.00 or 36 months @ £9.31 = £363.66



JRC NRD-535 From **£800.00** or 36 months @ £26.13 = **£1,020.68** 



Icom IC-R7000 £610.00 or 36 months @ £19.92 = £778.12



Kenwood R-5000 From £499.00 or 36 months @ £16.30 = £636.70





Yaesu FRG-8800 £369.00 or 36 months @ £12.05 = £470.70



Lowe HF-150 Lowe's entry point received £269.00 or 36 months @ £8.79 = £343.34



Yaesu FRG-100 £375.00 or 36 months @ £12.25 = £478.50

### AOR AR7030 £599.00 or 36 months £19.56 = £764.06

£225.00

£199.00 £130.00

£259.00

£625.00

£159.00

£335.00 £369.00

£149.00

£225 00

£199.00

£199.00

£205.00

£185 00

£150.00

12 MONTH WARRANTY ON MOST OF OUR USED EQUIPMENT

\*\*WE NEED YOUR USED EQUIPMENT\*\*
TOP PRICES PAID...GUARANTEED!!!

LET US SELL YOUR EQUIPMENT FOR YOU

### SHORT WAVE RECEIVERS

	THE COME TO SERVE	
AOR AR3030	As new	£395,00
AOR AR7030	Latest hot receiver	£575.00
Drake SPR-4	As new	£229.00
JRC NRD-535	Four months old	£950.00
JRC NRD-535	One year old	£799.00
JRC NRD-535	As new	£869.00
Kenwood R-600	As new	£190,00
Kenwood R-1000	Good condition	£189,00
Kenwood R-1000	As new	£199.00
Kenwood R-1000	Mint condition	£205.00
Kenwood R-5000	Deluxe	£499.00
Kenwood R-5000	Deluxe	£525.00
Kenwood R-5000	Deluxe	£550.00
Kenwood R-5000	Deluxe	£575.00
Kenwood R-5000	Deluxe	£625.00
Lowe HF-150	As new	£249.00
Lowe HF-150	As new	£249,00
Lowe HF-225	+ key pad	£279.00
Lowe HF-225	+ key pad	£289.00
Racal RA-117L	New condition	£200,00
Racal SSB unit		£129.00
Racal RA-172		£525.00
Racal AR-1792	Top specification, Mint condition	£825.00
Realistic DX-200		
Yaesu FRG-100	As new	£369.00
Yaesu FRG-8800	+ VHF	£365.00

### **SCANNERS**

AOR AR8000	
AOR AR8000	
Bearcat AT-220XLT	
Icom ICR-1	New mint scanner
Icom ICR-7000	VHF/UHF
Realistic PRO-2035	
Signal R-535	Airband
Standard AX-700	As new
Yupiteru MVT-7000	
Yupiteru MVT-7200	Boxed
Yupiteru MVT-7200	Boxed
Yupiteru MVT-8000	As new
Yupiteru MVT-8000	
Yupiteru VT-225	Boxed
Yupiteru VT-225	Boxed

### CCESSORIES

ACCESSURIES		
Datong AD-370	Antenna	£45.00
Davis weather station		£110.00
ERA Microreader		£99,00
ERA RS-232	Display	£95.00
ERA Synoptic decoder		£35,00
Icom IC-SP3	Speaker	£60.00
Mizuho AX-I	6-way antenna switch	£45.00
Opto Scout	Ex demo	£215.00
SEM HF-converter		£25.00
SEM Wide band pre-amp		£25.00
Timewave DSP9+		£125.00
TV-1000	RTTY decoder	£40.00
Universal M-8000	Decoder	£899.00
Yaesu FRG-7700	Memory mods	£50.00

### **OPENING HOURS**

Monday - Friday 9.00-5.00pm. Saturday 9.00-2.00pm. Closed Sundays.

### WORLD-WIDE DELIVERY

Our efficient couriers ensure a guaranteed next day delivery in the UK and a 48-hour worldwide service if required.

### PART EXCHANGE

We urgently require your treasured set. We buy outright for cash. Alternatively, use your old equipment as a deposit on finance for a new or used set.

### FINANCE

We now can offer you a competitive finance package with only 10% deposit. Multicomm 2000 is a licensed credit broker. Written quotations are available upon request.

### ACCESSORIES

Here at Multicomm 2000 we also have a large selection of books, antennas, linears, etc. If we don't have it in stock we can order it!

### **USED EQUIPMENT**

We probably have the largest range of used equipment in the country. Most of our used equipment

carries a full 12-month warranty and can be purchased on finance (if required).

### LARGE SHOWROOM

We have a large, modern. showroom crammed full of new and used equipment. All are available for demonstration. Callers are welcome anytime!

### PRICING POLICY

We source many products direct and usually offer an unmatchable price on all of our products.



UNIT 3, 86 CAMBRIDGE STREET, ST. NEOTS, CAMBS PE19 1PJ

FAX: 01480 356192 **SALES HOTLINE 01480 406770** 

EMAIL: Sales@multicomm2000.com WEBSITE: www.multicomm2000.com

# GARMIN GPS

### GLOBAL POSITIONING SYSTEMS -

We are now stocking Garmin handheld GPS systems which have numerous uses for the Radio Enthusiast.

Nowadays, a handheld GPS doesn't just tell you where you are, it can also tell you what speed you are travelling, your average speed (within 0.1MPH), your maximum speed, the distance and time travelled on a specific journey, how much fuel you will need and even plot Maidenhead Beam headings.

Just for added measure these handheld units also include a built-in compass with the ability to plot beam headings to virtually anywhere in the world, they also show the height above sea level.

The latest offering is the GPSIII which features an excellent on screen map resolvable down to 500 feet and up to 500 user definable way points - an essential accessory for all you 4x4 off-roaders!



The GARMIN GPS 12 Personal Navigator: an affordable 12 parallel channel handheld for outdoor adventurers who want a basic, hardworking 12-channel GPS, but who don't want to spend a bundle. Based on the popular GPS 12XL, the GPS 12 offers outdoor enthusiasts an entry-level access to the power and performance of a 12-channel receiver with fast satellite acquisition in even the toughest conditions.

The GPS 12's rugged, waterproof case features military tough construction, and its rocker keypad design provides true one-handed operation that keeps you on the move day or night, rain or shine. It also features 500 available waypoints and 1024 track log points, nine proximity waypoints to mark and steer clear of dangerous areas, also

GARMIN's innovative TracBackTM function - a feature that turns your track log into an instant breadcrumb trail and allows you to reverse your route in order to quickly navigate back home.


As an added bonus, the GPS 12 also boasts a position averaging feature which diminishes the effects of Selective Availability (SA) upon position error and displays a value that reflects the estimated accuracy of the averaged position.

Include a host of advanced navigation

powerful GPS III will guide you safely and accurately from intersection to intersection or even city to city, anywhere in the world, any time of day, in any weather.

This affordable portable includes millions of miles of highways, interstates, railroads, rivers, and shorelines to show you just where you are standing.

Featuring GARMIN's hefty 12 parallel channel receiver for quick satellite aquisition and lock-on, the GPS III calculates your position and displays it



features like enhanced moving map graphics, average and maximum speed data, and trip timers, and you have all the things that make the GPS 12 a purebred GARMIN—innovation, performance, and value.

For today's traveler on the go, the answer to cumbersome paper maps has finally arrived. GARMIN's compact,

on a real-time moving map, as well as providing crucial travel information, including speed, time and distance to destination. There's also a trip odometer, compass bearing, and average/maximum speed readings.

GARMIN - putting electronic GPS mapping in the palm of your hand.

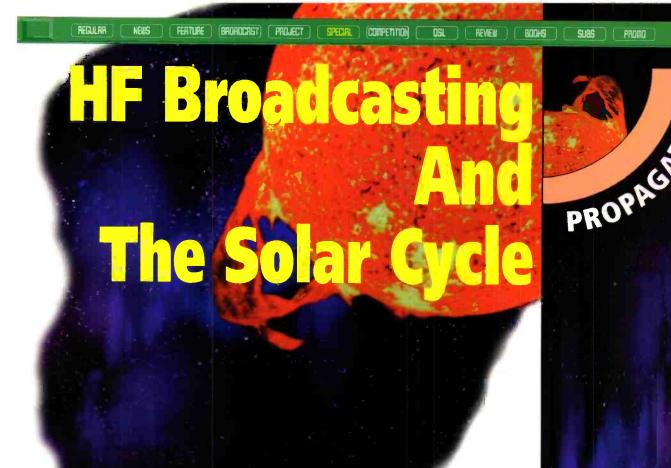


South Midlands Communications HQ, SM House, School Close, Chandlers Ford Industrial Estate, Eastleigh, Hampshire S053 4BY.
Tel: (01703) 251549. Open 9-5.15pm Monday-Friday, 9-1pm Saturday.

SOUNDTALM())))

E:mail: amateur@smc-comms.com Web: http://www.smc-comms.com

Reg Ward, 1 Westminster House, West Street, Axminster EX13 5NX. Tel: (01297) 34918 Fax: (01297) 34949. Open 10-5pm Monday, 9-5.30pm Tuesday-Saturday.



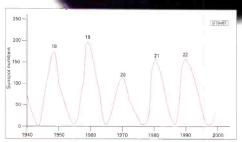


Fig. 1: Mean annual sunspot figures since 1940, covering cycles 18 to 22.

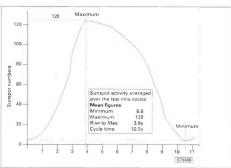


Fig. 2: Sunspot activity averaged over the last nine cycles

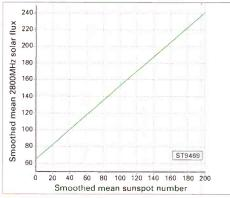


Fig. 3: Relationship between Solar flux and

Sunspot numbers Short Wave Magazine, May 1998

n broad terms, the sun's x-ray and ultraviolet radiation gives the atoms in the earth's rarefied upper atmosphere an electric charge. We know this as the ionosphere. Peaks in ionisation, sufficient to modify the path of radio waves passing through them, occur at various heights and are known as the D, E, F1 and F2 layers or regions. The D layer is the lowest, lying at about 100km or so above the earth's surface and the highest is the F2 layer (the most significant ionospheric layer regarding h.f. radio) at 300km or more. As we will see, the sun's approximate 11-year sunspot cycle varies the amount of solar radiation which in turn affects the earth's ionosphere.

### The lonosphere

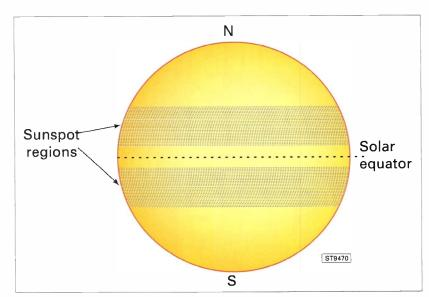
Radio signals passing through the ionosphere are bent (refracted) by the increasing velocity of the advancing radio waves as they meet a rising ionisation within a layer. With the right combination of frequency, ionisation and angle of incidence, the waves will bend round towards the earth.

The stronger the radiation from the sun, the more intense the ionisation of the ionosphere. This means that it will bend, or 'reflect', higher frequencies back to earth that would otherwise escape into space, thus allowing a wider range of higher frequencies to be used over a given path.

When more bands are 'open' to a given target area, broadcasters can spread their transmissions throughout a larger range of propagating frequencies. This reduces the mutual interference which otherwise results from the overcrowding when only the lower bands propagate.

The use of higher frequencies has another significant advantage - that of reduced noise. Atmospheric noise becomes less prevalent as you listen to the higher frequency bands. Higher frequencies are also absorbed less in the ionosphere

As many readers of Short Wave Magazine will already know, the sun has a significant influence on radio propagation, particularly in the frequency range from 3 to 30MHz, but why is this so? lan Liston-Smith G4JQT explains.



PADJECT

COMPETITION

Fig. 4: New spots tend to appear at the most northerly and southerly edges of the sunspot regions. As the cycle develops, spots form nearer to the equator. At the end of the cycle, the old spots are forming closer to the equator, while new spots start to form at higher latitudes again.

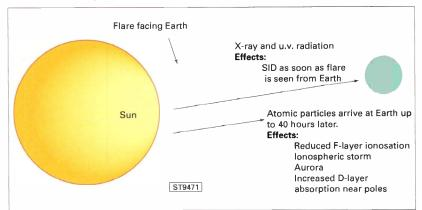


Fig. 5: Summary of main effects of a solar flare.

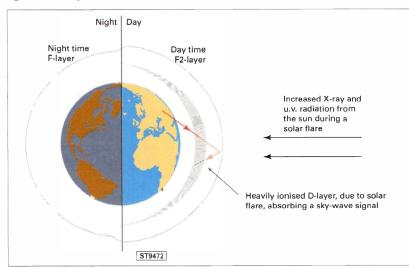


Fig. 6: The cause of a Sudden lonospheric Disturbances (SID).

(the D-layer is responsible for most of this absorption) so signals tend to be stronger, and therefore even less susceptible to noise.

It is essential that users of the h.f. spectrum know some months in advance which frequencies will provide the most reliable signals to their target areas. They can then plan ahead, and in the case of h.f. broadcasters, publish schedules for their listeners.

As yet there is no accurate method of predicting sunspot numbers - and the condition of the

ionosphere which they will generate. However, smoothed or averaged numbers from previous months and empirical observations generally provide satisfactory predictions six months or so in advance.

BOOKS

### **Practical Consequences**

The practical consequences of ionospheric changes for the broadcaster are as follows:

If, for example a European broadcaster wanted to transmit programmes to the Middle East in summer daylight hours during sunspot minimum, the 9 or 11MHz broadcast bands might well be the only ones which are suitable.

But during a summer sunspot maximum, the more intense ionosphere supports propagation of higher frequencies. In this example the 13, 15, 17 and 21MHz broadcast bands are all likely to be appropriate, bringing the advantages described earlier.

This stronger ionisation also persists during the winter and hours of darkness, so that proportionately higher frequencies are available here too.

Incidentally, there is little if any evidence to suggest that the occurrence of sporadic-E has anything to do with the solar cycle. To fully describe this form of propagation is an article in itself. Suffice it to say that it occurs at various times throughout the year (particularly between May and September in the northern hemisphere) regardless of solar activity.

### **Solar Activity**

Variations in solar activity greatly modify the properties of the ionosphere. Approximately every 11 years the activity on the sun's surface reaches a peak, although the level of this activity varies significantly between cycles as can be seen from **Fig. 1**.

The time between peaks may be as short as nine or as great as twelve and a half years. In fact, very few cycles actually have a period of eleven years, the most common length of most recent cycles being about ten and a half years. This activity is asymmetrical around the peak as it usually rises to a maximum three to five years after the minimum. Averaged solar activity from the previous nine cycles is represented in **Fig. 2**.

Solar activity takes the form of sunspots and flares. Sunspots are cooler stormy areas and flares are great ribbons of hydrogen gas thrown into space. One method of gauging the activity of the sun is simply to observe the number of spots on its surface. The more spots, the greater the x-ray and ultra-violet radiation emitted by the sun and the more intensely ionised the earth's ionosphere becomes.

In 1849, Rudolph Wolf developed a consistent method of measuring the number of sunspots. This is still used today by solar observatories. Measurement of the 10.7cm solar flux (solar noise on 2.800GHz) is a more convenient indication, since it does not rely on optical detection. It corresponds well with the sunspot number as shown in **Fig. 3**.

The number of spots varies from day to day with about half of them lasting less than two days. Large active groups however, may last several weeks, appearing for more than one 27-day solar rotation. These numbers must therefore be averaged or 'smoothed' for a true picture to emerge, the monthly and yearly averages being the most useful.

The monthly average can vary significantly with respect to the plotted yearly average, but the yearly average shows more clearly the upward or downward trend in solar activity. But where in the solar cycle are we now?

Most solar physicists generally agree that we are into the early stages of Cycle 23 (Cycle 1 being that

which started in the year 1755). But detecting where one cycle ends and the next starts is not an easy matter.

A minimum can only be defined from the 12 month smoothed sunspot number because of the previously mentioned daily and monthly variations. The minimum of Cycle 22 was therefore not apparent until subsequent months have also been averaged out, when the occurrence of the true minimum became clear.

An additional complication is the appearance of spots from the 'next' cycle occurring before the minimum of the current one. The first spots with indications that they probably belonged to a new cycle commonly emerge one to two years before the end of the previous cycle. They are identified by their different magnetic structure and usually appear at higher latitudes on the sun's surface. Unfortunately, the very first ones are sometimes too small to be clearly identified by their characteristics and don't always appear in the expected solar latitudes.

As the cycle progresses, the spots migrate towards the solar equator, thus the old and new spots appear in different places (**Fig. 4**). After the old cycle spots die out, the new ones become more numerous and the active zone rapidly expands.

The start of a new cycle is defined by various aspects of solar activity, not just the number of visible spots, or the appearance of new ones. It could also be said that the two cycles co-exist for some months. This is one reason why no definite date is ever given for the start or end of a cycle.

Now that all of these observations have been assimilated, it appears that Cycle 23 actually started about 18 months ago in May 1996. Since then there have been a steadily increasing number of clearly defined new-cycle spots and rising x-ray and 10.7cm flux levels.

### The New Cycle

So how might Cycle 23 develop? Unfortunately, we can only speculate. The processes are not well enough understood to derive accurate models to predict sunspot numbers. But as additional solar data arrives in the coming months, more accurate predictions will be made. However, there are a number of factors to consider that could give a clue to the level of future activity.

For example, in the declining phase of the previous cycle, there are indicators to the size of the imminent solar peak. The occurrence of coronal holes (the corona being the very hot outer 'atmosphere' of the sun) and the strength of the solar wind (the stream of particles escaping from the sun) are both useful indicators of what is to come. The strength of the sun's magnetic field is also a sign of future activity.

Additionally, it has been observed that oddnumbered cycles tend to have higher peaks than their preceding cycle. If this is the case then it is possible that Cycle 23 will have a higher peak than that of Cycle 22, which reached a maximum smoothed sunspot count of about 160 in July 1989. This was the fourth known largest. It also had the fastest rise time ever recorded of only 2.8 years and one of the shortest cycles at only 9.7 years - a clear example of the variability of the length of solar

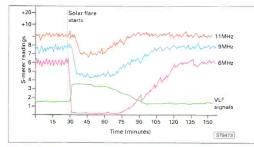


Fig. 7: Typical strengths of broadcast signals before, during and after a SID. VLF signal enhancement is also shown.

cycles.

On the strength of all this evidence, it appears that the next cycle may indeed exceed Cycle 22. It has been suggested that a peak close to that of Cycle 19 is possible (which, incidentally, was the highest ever recorded, reaching a smoothed maximum of 200 in late 1957). Unfortunately, much of this is contradicted by the relatively slow rise in solar activity to date. A slow rise is often indicative of an average or below average peak. Nevertheless, by the time you read this, we may well be within the rapidly rising phase of Cycle 23 - but we'll have to wait and see!

The best 'guesstimates' to when the smoothed maximum will occur are between January 1999 and June 2001 with March 2000 looking most likely at present.

### Two Edged

Many of us are looking forward to the greater solar activity and generally much better propagation conditions that it will bring, but increased solar activity is a two edged sword. On the one hand DX signals will be audible more often when the higher bands are open. Yet on the other hand the occurrence of ionospheric disturbances will increase.

We can expect the period of greatest risk from these poor conditions to be between 1999 and 2005 as we approach the peak and pass through much of the decline. These poor conditions will generally be of two types. Sudden ionospheric disturbances (also known as SIDs or Dellenger fade-outs), and ionospheric storms.

Fortunately the causes of these disturbances are reasonably well understood. (Fig. 5)

### Sudden Ionospheric Disturbances

Short wave communication generally relies upon reflections from the F-layers, and signals must therefore pass through the lower D-layer at least twice when the entire path is in daylight. As shown in **Fig. 6**, the absorbing effect of the D-layer becomes greatly increased very shortly after a solar flare due to the much stronger solar x-ray and ultra-violet radiation.

Within one or two minutes of a flare occurring, the range of completely attenuated frequencies is rapidly extended upwards. This prevents signals of up to 20MHz or more from passing through the D-layer over the sunlit side of the earth. During periods of high solar activity, more that one SID per day is relatively common.

At frequencies below about 100kHz, the D-layer and the earth's surface act as a wave guide. This provides a relatively low-loss propagation path. During SIDs, the increased D-layer density improves this effect, enhancing v.l.f. signals over daylight paths.

# Propagation Data For completely up-todate propagation bulletins, WWV on 10.000, 15.000 and 20.000MHz (when audible in the UK!) is a good source of data. **Bulletins** are also available (in Morse Code) over DK0WCY on 3.558 and 10.144MHz. Propagation news on Sunday mornings from the RSGB's GB2RS on 3.650-3.660 is also available For anyone with access to the Internet, a huge variety of detailed and frequently updated propagation information is available, too many sites to list here. Nevertheless here are a few of the most comprehensive ones:

Recovery of the D-layer to its previous state after an SID is a gradual process. Depending on the severity of the flare, normal D-layer conditions may take an hour or two to return. The first sign of recovery is the slow increase in strength of the higher frequency signals. As the SID absorption weakens, all attenuated signals return to their pre-SID strengths, the lowest frequencies returning last.

Typical signal strengths before, during and after an SID appear in Fig. 7.

### Ionospheric Storms

Ionospheric storms frequently occur some hours after a solar flare. The intense x-ray and ultra-violet radiation together with the charged particles ejected from the sun's surface from an active region during a flare penetrate all levels of the ionosphere. The effect of the sun's electromagnetic radiation, particularly on the D-layer (causing an SID), is immediate. But the arrival of the particles (usually within 40 hours, although occasionally within one hour), cause further significant disturbances in the ionosphere. If there are sufficient high energy particles, an ionospheric storm begins.

A short-lived improvement in propagation conditions is often an indication of the arrival of these charged particles. However, this only lasts for a few hours, after which propagation conditions deteriorate severely. The particles then have the effect of reducing F-layer ionisation which may remain depressed for some days.

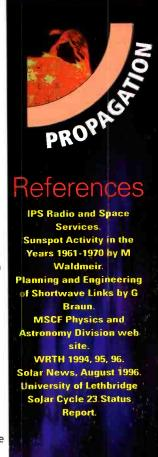
Other effects of the charged particles, once attracted to the earth's magnetic poles, are to bring fluctuations to the earth's magnetic field and to cause auroras. The aurora may or may not be visible, but in either case they are frequently reflectors of v.h.f. and occasionally Band IV u.h.f. signals. In the polar regions another effect is enhanced D-layer absorption. Unlike SIDs, this type of absorption may last for many hours or sometimes days.

After an ionospheric storm, the ionosphere usually returns to normal within a few days. However, due to the 27-day solar rotation, an active region may face the earth again, possibly bringing more disturbances a month or so later.

The k-index uses observations of fluctuations in the earth's magnetic field as an indication of propagation conditions. The index has a scale of zero to nine. Quiet magnetic conditions are represented at the low end and severe storm conditions at the high end. The ionosphere becomes disturbed enough to significantly affect propagation with a k-index of five or greater.

Solar activity is not just important to h.f. broadcasting. The temporary instability of the earth's magnetic field during a severe ionospheric storm induces voltages in long power lines, particularly to those at extreme northerly and southerly latitudes, causing trips to operate and bringing power failures.

Satellite electronics are also susceptible to damage by the bombardment of high energy particles. Additionally, low earth orbit satellites experience drag from the atmosphere as it expands slightly during these conditions. This drag can reduce the working lifetime of their orbits.



Now, the UK's favourite hobby radio magazine has got even better!

### **JUNE ISSUE** On Sale May 28

### **SSB** Utilities **Special**

Propagation is the key to successful DXing. Our Special Feature in the June issue tells all.

- Scanners Past and Present
- Still the most interesting authors
- Still the best informed columnists
- The Enigma Group and more 'Numbers'
- Bandscan Australia
- NRD-545 The Definitive Review
- Simply the best value

Short Wave Magazine is still the best hobby radio magazine in the UK - by a mile!

### Communications Centre (Photo Acoustics Ltd.)



Phone: (01908) 610625 (Photo Acoustics Ltd)

FAX: (01908) 216373

E-Mail:- photoacous@aol.com

58 High Street **Newport Pagnell** Bucks MK16 8AQ.



**Photo Acoustics Ltd** 

### ICOM IC-PCR1000

**New PC Software** 

Turn your PC into a wide band receiver

- \* USB, LSB, CW, AM, FM, WFM
- \* 3 interface screens to choose from
- \* Real time bandscope function
- \* Wide frequency coverage with all mode receive
- \* Unlimited number of memory channels
- \* Automatic mode
- \* IF shift function
- \* Noise blanker
- ★ Digital AFC function
- \* S-meter squelch
- ★ CTCSS tone squelch decode function
- \* RF attenuator (20dB)
- \* External speaker level control
- ★ Super fine tuning to 1Hz
- ★ 9600 baud data receive capability

only £349.00 incl VAT DEPOSIT: £35.00 24 payments of £16.97 APR 29.8%

**Short Wave** International

Frequency Handbook

£12.95

plus £2.50 postage



### TARGET HF-3



A new budget priced communications receiver

Covers 30kHz-30MHz. Supplied complete with power supply

£159.95





### **FAIRHAVEN RD-500**

799.95

**APR 29.8%** 

The new Fairhaven RD-500 offers you wide band coverage on all modes. SSB, CW, FM & AM. The enormous memory capacity and alphanumeric display enables you to build up a very comprehensive data base of stations.



AR-8000 UK

(SPECIAL OFFER)

£299.00

DEPOSIT: £30.00 24 payments of £14.53 APR 29.8%

### **NEW ICOM** ICR-8500



The new IC-R8500 has proved itself to be the professional choice for all band monitoring. Covering 100kHz to 2GHz with no gaps and all mode fitted as standard.

- ★ 100kHz to 2000MHz
- ★ Incredible 10Hz resolution
- \* All mode including USB/LSB, CW, AM, FM & WBFM
- ★ Built in TCXO for unrivalled frequency stability
- ★ IF shift & audio peak filter
- \* Noise blanker. RF attenuator & selectable **AGC**
- ★ Digital AFC
- ★ 1000 memories including alpha numeric tagging
- \* RS-232C serial port
- ★ Versatile scanning functions
- ★ 13 different tuning steps
- ★ Optional voice announcement

£1525.00

**DEPOSIT: £160** 36 payments of £55.28 APR: 29.8%

### **ALINCO DJ-X10E**



Offered with drop in charger, Nicad pack, belt clip, carry strap & low profile antenna

- Covers 100kHz-2000MHZ
- 200 memories
- Scan speed 25cm/sec
- Scan steps selectable (50Kz-500kHz) in 20 fixed steps

£299.00 P&P £8

DEPOSIT: £30.00 24 payments of £14.53 APR 29.8%

### **ICOM IC-R10E**



- \* All mode FM, WFM,
- SSB, CW, AM 500kHz-1300MHz
- Real time bandscope
- ★ 1000 memories
- \* Alphanumeric tag to each memory
- ★ Tuneable bandpsss filters employed for excellent RX performance
- ★ Multi-function dot matrix display
- \* Full computer access compatability.

Now available from

stock RRP £295

vours now.

PA price £265.00

DEPOSIT: £30.00 24 payments of £12.70 APR 29.8%

6th EDITION UK **SCANNING** DIRECTORY Available from stock. Order

ONLY £18.50 P&P £2



AUTHORISED AGENTS FOR KENWOOD, ICOM, YAESU & ALINCO. FULL SERVICE FACILITIES AVAILABLE

SPEND UP TO £1,200 INSTANTLY WITH A PHOTO ACOUSTICS LTD. CREDIT CHARGE CARD PART EXCHANGE WELCOME, ASK FOR KERRY G6IZF or JANE

RETAIL SHOWROOM OPEN MONDAY - FRIDAY 9.30 - 5.30, THURSDAY Closed, SATURDAY 9.30 - 4.30

Goods normally despatched within 24 hours. Please allow 7 banking days for cheque clearance. Prices correct at time of going to press - E&OE

### INNOVATION FOR THE NEXT MILLENNIUM

### ICOM

I C W 3 2 E




**NIGHT VISION** from £289.99

USR PALM PILOTS from £199.99

DIGITAL CAMERAS

from £299.99



229 Tottenham Court Road, London W1

All prices include VAT. Next day delivery available

### **TRANSCEIVERS**

Alinco DJ-190	£149.99
Alinco DJ-S41	£129.99
Icom ICT-7E	£284.99
Kenwood TH-22E	£209.99
Alinco DJ-G5	\$299.99
Yaesu FT-50	
Yaesu FT-11	£Call
Alinco DR-140	£249.99
Alinco DR-430	£259.99
Yaesu FT-8100R	£Call
Yaesu FT-3000M	&Call
Icom IC-207H	£439.99
Icom IC-2710H	£494.99
Icom IC-W32E	
Icom IC-T8	(Call

### LASER POINTERS from £29.99

### MAGELLAN

GP5

3

O

0 0

X L



GPS Pioneer	
GPS 2000XL	£139.99
GPS 3000XL	£159.99
GPS 4000XL	£219.99
Meridian XL	£ <b>23</b> 9.99
DLX10	£459.99
NAV 1200	\$234.99
NAV 6000	£569.99
NAV 6500	6720 00

### M

V T 7 1

0 O



### GARMIN GPS III



GPS 38	£119.99
GPS 12	\$139.99
GPS II+	£219.99
GPS 12XL	\$209.99
GPS 45XL	\$199.99
GPS MAP130	£499.99
GPS MAP135	£Call
GPS MAP175	£Call
GPS MAP230	£Call
GPS MAP220	&Call
GPS III new	&Call

### **SCANNERS**

	AND RESIDENCE OF THE RESIDENCE
Welz WS-1000	\$229.99
Icom IC-R10	£299.99
Uniden 220XLT	£169.99
Uniden 60XLT	£99.99
Yupiteru MVT-9000	
Yupiteru MVT-7100	£224.99
Uniden BC-80XLT	£129.99
AOR AR8000	\$294.99
Alinco DJX-10	£349.99
Yupiteru MVT-3300	£154.99
Netset PRO-44	£129.99
AOR AR3000	&Call
Icom ICR-8500	\$1499.00
Yaesu FRG-100	£489.99
Joom DCP 1000	SCall SCall


Short Wave Magazine, May 1998

# A Well Kept Secret

**Eric Westman** tells the story of the short existence of the AEF Programme.

are initiating





and Canada...to bring you up-to-date with the progress of the War, and to provide you with a diversion. The **BBC**, the American Forces' Network and the Canadian Broadcasting Corporation will bring you the best entertainment that can be summoned

Short Wave Magazine, May 1998

from our allied nations".



**Helen Haves** 



Helen Traubel.



Bert Gordon.

#### **Identification Signal**

Eisenhower's announcement was followed by the introductory playing of the new station's identification signal - the *Oranges and Lemons* tune from the popular nursery rhyme. Then Britain's Franklin Engelman - later popularly known as 'Jingles' - detailed the AEF Programme's schedule.

The station would broadcast every day from 0555 hours Double British Summer Time (= UTC + 2) continuously until 2300 hours. Its special feature would be a regular morning programme called *Rise and Shine* hosted by Dick Dudley of the United States Army and Aircraftsman Ronnie Waldman of Britain's Royal Air Force.

When Engelman had finished listing the day's programmes, there followed the new station's signature tune *Rise and Shine* played by Abe Ryman and his orchestra, and the AEF's introduction to its Allied listeners was complete.

#### **Closely Guarded Secret**

The forthcoming creation of the new station had been a closely guarded secret restricted to Service and Broadcasting personnel, in particular the BBC at London's Broadcasting House. It had been vitally important to prevent the news leaking to the Nazis that a new broadcasting station for the Forces was to open on a certain date, for by linking it to reports reaching them of massive troop concentrations in the South of England, the enemy would easily pinpoint the date of the awaited Allied invasion of Europe.

The idea of the AEF Programme originated in March 1944, only three months before the invasion was to take place. During a meeting with his senior staff to put the finishing touches to the invasion plans, the General raised the problem of nationalistic rivalries between the troops of the three main allies and the necessity of creating a real team spirit embracing them all.

#### **Exclusive Radio Station**

The answer, the General decided, was to set up their own exclusive radio station to provide them with information and entertainment in their spare moments from fighting. The number of programmes allotted to each of the allies was to be proportional to the size of their invading forces, 50% American, 35% British and 15% Canadian.

He ordered Senior Officer Major General R.W. Barker to approach the BBC about inaugurating such a service. However, the BBC's reaction was so obtrusive that Eisenhower angrily contacted Winston Churchill, the British leader, who immediately presented his Minister of Information, Brendan Bracken with an ultimatum to pass onto William Haly, the Director General of the BBC.

Either the BBC co-operated in the setting up of the AEF Programme or the project would be handed over in its entirety to SHAEF (Supreme Headquarters Allied Expeditionary Forces). Haley, forced to adopt a more co-operative attitude, thereupon delegated Maurice Gorham of the BBC's Overseas Service as the BBC's chief representative to the project to work with his American and Canadian counterparts.

Eisenhower appointed Gorham as the boss and he immediately began gathering key personnel for the project. There were only just over two months in which to compete the arrangements and in the most intense secrecy.

FEATURE

#### **Experienced Producer**

Gorham speedily signed up Cecil Madden, an experienced producer who, after the War, would be the main figure in setting up the BBC television service. From the BBC's General Forces' Programme he recruited Margaret Huddle and Jean Metcalfe as announcers, together with the Army officer Franklin Engelman. They were told that they would be operating a new radio audience for a specialised audience and were made to sign the Official Secrets

A top secret meeting of all concerned, including senior members of the Services and the BBC was held on 6th April 1944 in the Broadcasting Council Chamber of the BBC. Major General Barker presided to monitor progress for General Eisenhower, and arrangements were made to distribute many thousands of medium wave radio receivers to the troops.

The British were to get battery powered sets, but the Americans had opted for mains operated receivers and should have to be provided with suitable generators. Misgivings were voiced about the effectiveness of transmissions after dark over the minimum distance of 300 miles (480km) stipulated by Eisenhower.

Also to be taken into account was the jamming of lower medium wave transmissions by the Nazis. To counteract this, it was decided to set up two transmitters, at either end of the South coast, one in Kent and the other in Devon. They would broadcast on 285.7m (1050kHz) clear of the German jammers, using the former West Regional Programme's wavelength.

#### **Programme Policy**

During the discussion of programme policy, the BBC were mortified when the Americans and Canadians condemned the BBC's presentation of News and Current Affairs as "dull, boring and poorly produced". As a result, it was decided that each country would provide its own editor and presenter for news from home, though general news would be supplied by the BBC's World Service.

This arrangement complied with General Eisenhower's decree that the Service should be run jointly by the three main allies. Since Eisenhower had the final say of any dispute and could veto any programme he disliked, the disgruntled BBC had to grin and bear it.

To obviate any guibbles about any participating nation having a larger slice of the broadcasting cake than the others, it was agreed that the British and American chaplains would alternate in presenting the religious service at the start of each morning's transmission as they did with the Sunday half hour religious service from home.

The Canadians' slice of the cake was slightly smaller, but they did get one service a week in the French language from Quebec for the benefit of French Canadian soldiers. A similar compromise applied to the national anthem played at the close of each day's transmission, the British and American anthems would alternate.

#### **Continuity Studio**

The British and Canadian programmes were to employ a continuity studio in Broadcasting House, while the Americans would use their existing AFN studios in London. A two-way landline would be laid to connect them together. Emergency Short Wave Magazine, May 1998



Virginia Clark



Franklyn MacCormarck



Col. Major Jack.



Miss Patti Chapin, songstress.



Hollage Shaw.

arrangements were made, so that if Broadcasting House were destroyed by one of the new V1 flying bombs soon to fall on London, other facilities could be used. And should any conflict arise at the American Forces' Network studio between their two programmes, the AFN would be obliged to give the AEF Programme priority.

To conclude the first meeting of the AEF Programme planners, the next meeting was fixed for Sunday 29th May 1944. Unknown to them, it would take place only eight days before D-Day itself. This second - and, as it happened, final - meeting was presided over by the Director General of the BBC.

Other participants were the Controller (News) and Controller (Overseas Service) and, representing General Eisenhower's SHAEF Headquarters, General Barker, Colonel Dupuis and Colonel Kirby. It was agreed that the title of the new programme would be The AEF Programme of the BBC and no mention of it would be allowed until the evening of D-Day itself, when details would be given on both the Home Service and General Forces' Programmes of the BBC.

AEF News programmes would be broadcast on the hour, with News flashes breaking into other AEF programmed when required. Both sides, BBC Management and SHAEF senior officers, declared themselves satisfied with the plans and Maurice Gorham pronounced his broadcasters ready for a series of 'dummy runs'.

#### The Real Thing

Eight days later it was no dummy run, but the real thing. Early in the morning Eisenhower made his introductory speech and in the evening the BBC broadcast details of the new programme. Thereafter the AEF Programme operated for 147 days, during which time it transmitted many of the most popular programmes from America and Britain.

Typical of these programmes were the Harry James Show, Bob Hope Show, Kay Kaiser's College of Musical Knowledge, Canadian Army Show, Navy Mixture and Singing with Bing.

The finest bands and singers - mostly
American - performed, as did such famous BBC
variety and comedy shows as Variety Bandbox,
Itma, Vera Lynn's Starlight Show and Sunday
Serenade for Scotland. Major Glenn Miller and his
American Band of the AEF broadcast frequently
until his mysterious disappearance, and on
Wednesday nights, there were performances by
the British Band of the AEF conducted by Sergeant
Major George Melachrino.

Guest appearances were made by major stars, including Bing Crosby, Marlene Dietrich and Jessie Matthews. Every morning at 0700 hours, Margaret Huddle introduced the Best Of British, which brought on such famous artist's as Noel Coward, Gracie Fields, Tessie O'Shea, Jack Hylton, Joe Loss, Will Fyffe and John McCormack.

#### **Resounding Success**

Eisenhower's brainchild proved to be a resounding success, bringing entertainment and links with home to the British, Canadian and American invaders during the whole of their 11 month campaign and for three months after the German surrender. On July 28th 1945, its task completed and to the great regret of its listeners, the Allied Expeditionary Forces' Programme vanished as suddenly as it had appeared.

## New Publications from the RSGB

#### The RSGB Yearbook

1998 Edition Edited by Brett Rider, G4FLQ

This new edition of the ever-popular RSGB Call Book and Information Directory has been further enhanced with the inclusion of even more information on amateur radio than ever before!

This year you will find a trade listing, giving details of all the regular advertisers in RadCom, as well as the complete UK callsign listing. Over 100 pages of associated amateur radio information - an essential guide to keep close to hand in your shack.



Price: £13.95 plus £1.25 P&P

## The VHF/UHF Handbook

Edited by Dick Biddulph, G8DPS



This guide to the theory and practice of amateur radio reception and transmission on the VHF and UHF bands gives the reader the background to such essential topics as antennas, EMC, propagation, receivers and transmitters, together with constructional details for many items of equipment. As most amateurs today use commercial transceivers, the emphasis is on accessories and add-ons which are relatively simple to build. Specialized modes such as data and television are also covered, making this handbook one of the most complete guides around.

Don't be without it if you're a VHF/UHF radio operator.

Price: £18.80 plus £1.25 P&P

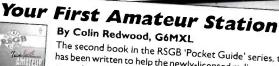
#### RSGB CallSeeker '98 CD-ROM Complete 1998 UK callsign listing

The first RSGB callsign listing on CD-ROM is available as a companion product to the 1998 Yearbook!

System requirements:

- 486 or higher processor and a CD-ROM drive VGA or high resolution screen supported by Microsoft
- 10 15MB spare hard disk space
- Windows 95 or later with 8MB of RAM (16MB recommended) or Windows NT Workstation version 3.51 or later with 16MB of RAM (24MB recom-

Price: £ 13.95 plus £1.25 P&P



The second book in the RSGB 'Pocket Guide' series, this book has been written to help the newly-licensed radio amateur move on to the next stage - setting up his or her very own radio shack. So many new licensees have asked the question "What do I do

now?" that we decided to publish this guide to help all new amateurs through those early uncertain days. Price: £5.85 plus £1.25 P&P

To order any of the above books, or for a complete list of RSGB publications, contact the RSGB Sales Office on tel: 01707 660888; fax: 01707 645105; or E-mail: sales@rsgb.org.uk



Radio Society of Great Britain

http://www.rsgb.org

Lambda House, Cranborne Road, Potters Bar, Herts EN6 3JE 🗟 01707 659015





## TARGET HF3E

#### **NEW EDITION TO THE TARGET HF3 RANGE OF RECEIVERS**

With parallel computer interface and receiver control software including Spectral Display plus serial interface for RTTY, Fax, etc.

- ★ Frequency range 30kHz-30MHz
- ★ USB, LSB, AM
- ★ 1kHz steps with clarify
- ★ Filter bandwidth SSB=2.6kHz wide AM=6kHz wide
- ★ Power required 12 volts



- ★ Quasi synchronous demodulator
- ★ S0239 antenna connection
- ★ Backlight
- ★ 10 user programmable memories
- ★ Tilt foot for ease of desktop view of display
- ★ UK PSU and wire aerial

#### **TARGET HF3 AND HF3M RECEIVERS**

#### HF3 - £159.95 + £6 P&P

- ★ Fully synthesised employing a phase lock loop VCO to ensure stable and accurate signal reception
- ★ Frequency range 30kHz-30MHz
- ★ CE approved ★ 1kHz steps with clarify
- ★ Audio output 2 watts ★ Headphone socket Web site:

http://www.kbnet.co.uk/akd E-mail: akd@kbnet.co.uk



HF3M - £209.95 + £6 P&P Specification as HF3

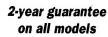
Also includes:-★ Built-in weatherfax interface

- ★ WEFAX disk and software
- ★ Interconnections cable to PC (9 pin serial)

Tel no: 01438 351710









UNIT 5 **PARSONS GREEN ESTATE BOULTON ROAD** STEVENAGE, HERTS SG1 4QG





£5.90

£49.90

£9.90

£54 90

Mail Order to: Eydon, Daventry, Northants. NN11 3PT **T** 01327 260178



SSB & CW Audio Filter for internal fitmen

#### Amateur Radio SSB/CW Receiver Kit - £41.80

CBA2

DFD4

PMB4

XM1

This great little receiver makes an excellent project for the novice constructor and experienced operator alike! The plug-in band system gives a wide frequency range. Choose from 160, 80, 40, 30, 20, 15 or 10M amateur bands. Also suitable for BM11 and BM54 HF air-band modules. One band kit included, extra band kits £7.90 each. Can be expanded into an amateur transceiver with add-on kits! Great for holiday and portable use, as well as the home station! DC2000 Electronic kit: £22.90 (inc. one band module). HA22R Hardware: £18.90.



#### SSB & CW Filter - £29.80!

#### Clean up your reception!

- · Reduce noise and interference! · Sharp SSB/ Speech filter with faster roll-off than IF crystal filters! • 300Hz bandwidth CW filter • Printed and punched front panel . All aluminium case . Simply connects between radio and external 'speaker or 'phones
- · Suits all general coverage receivers & transceivers · ASL5 Kit plus HA50R hardware: £29.80

#### Great projects for home, holiday and portable use!

Counter Buffer (fits in DXR20 or DC2000 to feed DFD5)

Digital Frequency Counter / Readout with 5 digits

Adds 5 extra frequency offsets to DFD4

Add-on Digital Readout for superhet receivers / transceivers

Frequency Measurement/ Display

Crystal Frequency Marker - provides accurate calibration signals £16.90



ASUS

DCS2

**RA30** 

#### Multiband SSB/CW Rx Kit - £79.70

£10.50

£10.90

£15.90

The DXR20 covers 20, 40 & 80M bands as standard. You can add any other SW band with optional plug-in band modules (same type as DC2000). Versatile and popular!

DXR20 Kit, £39.90 + DCS2 "S meter" Kit + HA20R hardware pack = £79.70

Receiver Accessory Kits

"S Meter" for signal indication on direct conversion receivers

HF RX Rotary Attenuator 0/15/30dB for internal fitment

Scanner Preamp, 4 to 1300MHz wideband for discones etc.

Antenna Selector & 25dB, 5dB step attenuator (inc. hardware) £27.90

#### The famous HOWES Active Antenna Kits

AA2. Covers 150kHz to 30MHz. The neat compact answer for those with limited space. Assembled PCB-module:-£14.90 Kit: £8.90

AA4. Covers 25 to 1300MHz. Broad-band performance in a neat, compact package Assembled PCB modules: £28.90 Kit:\_£19.90

AB118. Optimised for long distance reception on 118 to 137MHz air-band. Assembled PCB modules: £27.90

MB156. 156 to 162MHz marine band active antenna system (the brother of AB118!) Assembled PCB modules: £27.60





#### Antenna Tuning Units for use with HF receivers

CTU8, Covers 500kHz to 30MHz. Matches antenna impedance and helps reduce spurious signals and interference with extra front-end filtering for the receiver. SO239 sockets. Factory Built: £49.90. Kit (including case and all hardware): £29.90.

CTU9. As CTU8 plus balun, bypass switch and terminal posts. The fully featured Rx ATU! Factory Built: £69.90. CTU9 Kit (including case and all hardware): £39.90.

Please add £4.00 P&P, or £1.50 P&P for electronics kits without hardware.

HOWES KITS contain good quality printed circuit boards with screen printed parts locations, full, clear instructions and all board mounted components. Sales, constructional and technical advice are available by phone during office hours. Please send an SAE for our free catalogue and specific product data sheets. Delivery is normally within seven days.

73 from Dave G4KQH, Technical Manager.

## **ACTIVE ANTENNAS –** THE NEW ARA RANGE

# **OSS**

#### **ARA 2000** ARA 60 **ARA 40** Technical performance Technical performance **Technical performance** 40kHz-60MHz (full perfor-Frequency range 50-2000MHz 40kHz-40MHz at full perfor-Frequency range Frequency range 50-75 ohms coaxial mance) 60-120MHz Output impedance mance 40MHz-108MHz 2.3dB 19dB -1000MHz 2-3dB less gain Gain 18dB -1400MHz 16dB -2000MHz Output impedance 50-75 ohm coaxial 50-75 ohm coaxial Output impedance PL comes as the standard. PL type delivered as Connector to Rx Connector to Rx 1.5-2dB -1000MHz standard. Other standards can Noise figure Other standards can be fitted 1.8-2.5dB -1500MHz upon request be fitted on request 2.5-4dB -2000MHz 10dB +/-0.2dBs 5dB +/-0.2dBs Gain Gain +45dBm IP 3rd order Intercept Point +50dBm IP 3rd order 3rd order IP +35dB typical Intercent Point (10MHz/12V) Output impedance 50-75 ohms coaxial (10MHz/12V) DC power supply 11.5-13 volt DC at 70mA typ. 11.5-13 volt DC at 80mA typ. Connector standards N type connector at the DC power supply antenna. BNC male connec-(230V mains adaptor for 12V (230V/12V DC stabilised tor to the receiver mains adaptor is supplied with DC is supplied with the anten-12V DC at 160mA DC. Power Power supply the antenna) supply for 230V AC is deliv-30-50mm can be fitted 30-50mm can be fitted Mast diameter Mast diameter ered comes with the antenna ARA40 115cm total length Dimensions 115cm total length. Antenna Dimensions with glassfibre whip. Antenna tube 50mm x 160mm Dimensions Length 450mm. Diameter 90mm tube 40mm x 140mm Ideal for base stations ARA40 TEL 125cm total length Weight 2kg Mains wall plug adaptor Accessories with telescopic whip extended. (230V A/12V DC). Interface Scm minmum length. Antenna unit (remote supply unit) ube 40mm x 140mm 12m coaxial cable and mast ai for portable radio mounting clamps

CELEBRITY COMMUNICATIONS 191 FRANCIS ROAD, LEYTON E10 6NQ

Tel: 0181-558 0854/0181-556 1415. Fax: 0181-558 1298. 

short wave magerine



By subscribing to SWM each month, as well as saving money, you also get the extra benefits of:

- \* Checking out the Trading Post
- bargains first.
  \* Having SWM delivered direct to your
- door every month.

  \* Getting your copy before SWM goes on general sale.
- \* Avoiding cover price rises during the period of your subscription.
  \* And what's more, when you subscribe
- this month, you'll receive a free SWM binder.


Whether you are brand new to the hobby of radio monitoring or a seasoned DXer, there is something in Short Wave Magazine for **you** every month!

Crammed full of essential info for any radio enthusiast - can you really afford to be without it?

#### **Subscription Rates (1 Year)**

UK	£30
Europe Airmail	£35
Rest Of World Airsaver	£38
Rest Of World Airmail	£45

Taking out a subscription couldn't be easier. All you have to do is fill in the Order Form on page 99 (remembering to tick the box for a free binder) or call the Credit Card Hotline on (01202) 659930 and quite Subs 5, then sit back and wait for your issues to come through your letterbox each month, and your free binder of course!



Applies to UK only

## Amateur ARC Radio **Communications** TUE TO SAT 10AM-5PM

May we remind you that we are an approved service and repair centre for Icom, Kenwood, Yaesu and Alinco and our rates are possibly the cheapest in the country.

> Tel: 01925 229881 Fax: 01925 229882



#### ICOM PCR-1000

Icom's new computer RADIO SYSTEM will turn your PC into a wide band receiver.

Now in STOCK! £349.00 TEL FOR ARC PRICE



#### ICOM IC-R8500

Icom's "next generation" technology brings you super wide band, all mode coverage from HF to 2GHz, including shortwave and VHF/UHF, while maintaining a

constant receive sensitivity. The IC-R8500 is not simply a scanner - it's a professional quality communications receiver with versatile features from high speed control. £1695.00 RRP


TELEPHONE US NOW FOR OUR CASH PRICE!



## BEARCAT UBC-220XLT

- ★ 66-956MHz (with gaps)
- ★ 200 memories ★ Supplied with nicads &

charger. £189.95 RRP SPECIAL ARC PRICE £159.00



the complete short wave band and the medium wave band as well. Plus SSB feature. Now you get all modes and all bands. £299.00 RRP

#### BEARCAT UBC-9000XLT



YUPITERU MVT-7100

This handheld not onl



Excellent value for money base stations scanner. Coverage 25-1300MHz, 500 memories, auto store, selectable mode, turbo scan, alpha numerical facility. £325.00 RRP. ARC PRICE £249.00

#### TARGET HF3



- **★** Coverage 30kHz-30MHz ★ 1kHz steps
- with clarify \* Audio output
- 2 watts
- ★ Fully synthesised employing a phase lock loop VCO to ensure stable and accurate signal reception
- ★ Headphone socket

£159.00 RRP

#### **NEW FROM AKD** TARGET HF3E

the Target family

with parallel computer interface and



receiver control software including Spectral Display plus serial interface for RTTY. Fax, etc.

Price £299.00 -NOW IN STOCK!

#### S.R.B.R.

We also carry the complete range of short range business radios (SRBR) - Icom. Kenwood, Motorola. Ideal for small businesses who require communications up to 1 mile radius

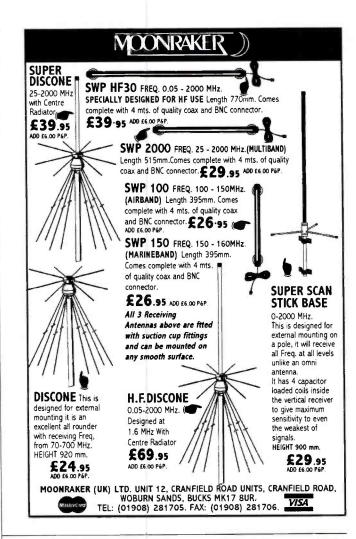
From £169.00 + VAT. Phone now for details!

UK Scanning Directory£18.50 +	£2.00 P&P
Howes CTU-8 Antenna tuning unit	£49.90
Watson QS-400 Adjustable holder	£9.95
Watson WSM-1900 Antenna & magmount	£29.95
Ferrells Confidential Frequency List	£19.99
Scanmaster Base antenna	£39.95
Scanmaster Discone	£49.95

INSTANT FINANCE AVAILABLE at low APR rates

ACCESS \* VISA \* SWITCH - ALWAYS WELCOME FREE PARKING

38 Bridge Street, Earlestown, Newton-le-Willows, Mersevside WA12 9BA





# A Hallande UHF Antenna For Hand-Held Scanners

REVIEW

COMPETITION

Andrew Howlett
G1HBE favours
an impedance
matched  $\lambda$ 2
antenna over a

Here he explains how you can try

more typical λ/4.

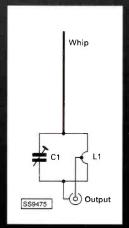


Fig. 1: Circuit of matching transforme

f you own a hand-held scanner, I'm sure you will have noticed that reception of weak signals suffers whenever you place the receiver in a convenient spot. It can be most irritating!

BADADCAST PROJECT

I live only a couple of miles from our local 70cm repeater GB3WP, but its signal is only moderate, even on my outdoor beam, due to the screening effect of the local hills. On my hand-held, which uses a quarter wave 'floppy', the signal is barely usable, and the above mentioned effect is very noticeable.

The problem is due to the poor matching of the quarter-wave antenna to the  $50\Omega$  input of the receiver and when one stops and thinks about it for a few minutes, it becomes obvious why the match is so poor.

#### **Earth Currents**

A quarter-wave antenna has its high impedance point at the 'free' end (of course), and its low impedance point where it joins the connector, and if this were all that was required the antenna would work fine, but in order to deliver the r.f. current into the receiver it needs something to 'work against', and this is where the ground plane comes in.

All current-fed monopoles need some form of ground plane, whether this is a car roof, earth mat (a favourite on top band), or a set of three or four 'radials' stuck out from the base of the antenna. Unfortunately, the body of your scanner does not provide much of a ground plane on its own, but it does improve a little when you add your hand to the equation!

We could simply solder a few lengths of stiff wire to the connector, but this makes rather a mess and you may even poke yourself in the eye, so this is not recommended!

What we need is an antenna that will work without a ground plane. Enter the half wave, being (believe it or not) twice the length of the quarter wave. Again, the high impedance point is at the 'far' end, but this is repeated at the connector end, the low point (high current) being in the middle.

But surely this would lead to a serious mismatch if it were plugged straight into the scanner? Yes, but a small matching transformer at the antenna's base does the trick.

Take a look at **Fig. 1**. It can be thought of as two circuits, one consisting of all of L1 and its tuning capacitor C1, (high impedance to match the half wave whip), the second being simply the bottom 'tapped' bit of L1. This part is low impedance to feed current to the receiver.

This modest complication is a small price to pay for what can be an impressive boost in reception.

#### Easy To Build

Construction couldn't be easier. Find a piece of singlesided, copper-clad board, preferably fairly thick, and cut it into a rectangle approximately 50 by 15mm.

About half way along its length, make a shallow saw cut just deep enough to break the copper. Now saw out a pair of matching 'shoulders' at one end, as in **Fig. 2**.

The neck part of this should be about 10mm in length, and 8mm wide, but this last dimension will depend upon the type of BNC plug you intend to use. More about this later.

Now use a craft knife to isolate a strip of copper which should run up the middle of the neck to within 5mm or so of the previous saw cut. From now on I'll call this bit of copper the 'feed'. A picture is worth a thousand words, so another glance at **Fig. 2** should make this clear.

At this point it is well worthwhile applying your ohmeter or continuity tester to the board to make sure the three sections of copper are properly isolated. Now to make the coil L1.

As we are dealing with u.h.f., this is no more than about 25mm of fairly thick tinned copper wire formed into a shallow staple shape. Ignore the tapping for now, just take the wire in your pliers, and bend 5mm at each end through 90°, then solder it in position as shown in the diagram, so it stands up like a set of goalposts.

Note that I have shown L1 at an angle. I did this to bring the tap as close to its 'feed' as possible, in order to preserve the match and reduce spurious resonances. Take another piece of thick wire, and solder it from the end of the feed to a point one third of the way up L1.

The trimmer C1 goes on next. The small yellow 10pF trimmers made by Mullard/Philips are my favourite for jobs like this, as they have two earth legs for a sturdy job. Remember to solder the two common legs to the lower part of the board, and the single leg to the upper part.

Nearly done now, just find an old resistor or capacitor lead and solder it to the plug end of the feed so that about 10mm of wire protrudes from the end of the board. For the whip itself, I suggest a length of 18s.w.g. tinned copper or enamelled copper wire.

The length for a half wave on the 70cm band is 340mm, and the wire is soldered to the top section of copper. Use a big, hot iron for this, as the wire will conduct the heat away from the joint.

Now back to the BNC plug. By far the easiest solution is to buy a 'quick fit' screw-on type, as they have a long, sturdy body with a screw thread running down the inside. Get the type intended for thick coaxial cable, as the type made for RG-58 has only a

AEGULAR NEWS FEATURE BROADCAST PROJECT SPECIAL COMPETITION OSL REVIEW BOOKS SUBS PROMO

small hole.

Once you've got a suitable plug, carefully file the neck of the board so that it is a tight screw fit. The wire protruding from the feed should neatly push home into the pin of the plug. Check with your meter that the earth copper is in good contact with the body of the plug.

#### **Setting Up**

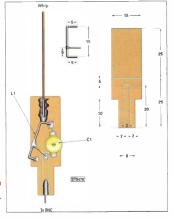
Now to tune the antenna. First fit the antenna to your scanner and find a strong local signal. Using a proper trimming tool, adjust C1 for maximum quieting, then find a more distant, weaker signal and give a final tweak.

I found that the half wave gave a massive boost.

My local repeater is now of comfortable strength all over the house, and signals that were previously almost inaudible are quite readable. Once you are satisfied that your antenna is working properly, you might like to pour some epoxy glue or potting compound into the body of the plug to give the assembly some extra strength, and maybe slide some rubber or plastics sleeving over the whip.

Remember that this antenna is designed for the u.h.f. band around 400 to 460MHz, so its performance falls off quite quickly outside this range

Fig. 2: The physical layout.



ALA 1530.

### **ACTIVE LOOP ANTENNAS**

See 1998 WRTH review

- Broadband 150kHz-30MHz, excellent sensitivity, no tuning or ATU necessary
- New concept in Active Antenna design, to provide lower noise reception
- Rejects locally radiated and mains borne noise, with 30dB nulls to reduce interference
- Suitable for small gardens and directional reception using antenna rotator
- Rugged 1m dia. aluminium Loop supplied with Antenna Interface and power supply ......£99.95 incl. P&P Indoor version, ALA 2000. Supplied complete with a 12 volt regulated power supply ......£69.95 incl. P&P

#### WELLBROOK COMMUNICATIONS

Wellbrook House, Brookside Road, Bransgore, Christchurch BH23 8NA To 01425 674174 Write or To for details



# WIN\_Logger Software Compatible with: AR-3000A



Windows '95 software. Logs bank data to disc files with a comment field for each memory channel to log call signs and station names etc. Bank data can be sorted and printed, ideal for spotting duplicates.

An additional separate database is also included to store all your favourite frequencies and provides unlimited memory storage capacity. The AR-3000A can be tuned to any of these frequencies at the click of a button.

A bandscope is also included to visualise band activity and the frequencies observed can be transferred to the database at the end of the scan period.

Special Introductory Offer - ONLY £29.95 + £2.95 P&P including *FREE* data cable. Send cheque or postal order for £32.90, including P&P, payable to 'Computer Specialities' or SAE for details, to:

Computer Specialities, PO Box 3554,

Buckingham, MK18 7ZD.

Alternatively tel. 0370 51 1001 (24hrs) to request details to be sent by fax. Web site address to be released soon

FEATURE

# Amateur Bands

CORPETITION

SPECIAL

ours Truly has still not sorted his h.f. antenna arrangements - but it is quite surprising what can be done with an AOG (Act of God) wire antenna. So far I've managed to persuade it to accept signals on all bands from 145MHz down to 136kHz - the latter after local GW3JSV pointed out that the TS-440S transceiver is quite good on that band. The trick is to have for each band some means to transform the antenna's reactance into pure resistance, so that power (i.e. signals) can be transferred from antenna to receiver. That trick is to add an antenna tuner - whether commercial or home-brew to the station for all the bands of interest. In general terms,

PROJECT

can be transferred from antenna to receiver. That trick is to add an antenna tuner - whether commercial or home-brew - to the station for all the bands of interest. In general terms, one can usually get by adequately with a single box to cover 1.8-30MHz. For v.h.f., one usually uses a beam, as they are so small and easy to install. On the new 136kHz band, though, even a half-wave dipole would be around a half-mile long, and in wavelength terms almost lying on the ground. So, a normal QTH requires a different approach.

One thing to try is a screened loop, having sides of, say, 1.5m long, and resonated on to the band with a variable capacitor. The frame is simple woodwork - make it strong though! - the loop itself made in the classical manner with coaxial cable having the braid cut and separated at precisely the mid-point. Even a loop made of ordinary unscreened wire will show some results if it is properly tuned, though, of course, the screened version will be far more useful at rejecting noise. Either way, you will benefit from a preamplifier giving, say 20dB. This pre-amp will have its input tuned by the loop, and its output can be fed almost all-same audio to the receiver at low impedance. The pre-amp needs screening - fit it, with battery inside a Colman's Mustard tin. So far, apart from Derek GW3JSV, the log for this band shows entries for EIOCF and in the opposite direction some Europeans.

Obviously, on a band as low as this, much will depend on your location. Chez GW3KFE, the first thing was that the normal earthing arrangement was bringing unwanted noise to the receiver! Signals that are perfectly readable on the loop disappear into the noise on the end-fed.

But - and I think this is the real point - I've had more fun getting on to the band than I've had for years! And, there's more entertainment to come while I make something that will generate a signal on 136kHz. Once that's done, yet more entertainment will come when I try to make an antenna that will radiate a useful signal within the confines of a garden some eight metres square.

# Coming Events

Letters

We open the batting with a letter

from Jimmy Conroy up in Tyne

& Wear. He picks up on a point,

saying that although he is left-

handed it is not a handicap in any

way. Thirty years ago, Jimmy built

his own receiver from a design in

Practical Wireless, but nowadays

prefers something he can just

switch on. I think Jimmy was

mis-reading me. A right-handed

person will normally write in the

log with the right hand, tune and

operate the receiver with his left

That being so, a right handed

person wants to have the

controls fall naturally to his left

hand. If they don't, the loss of

operator efficiency is noticeable.

I've only ever once got

'everything right' and the

improvement in the 'operability'

of the station was very pleasing

indeed. Being left-handed is not a

handicap, as Jimmy says, but

there can be no doubt that a

receiver designed by a left-hander

is more pleasing in use to the left-

handed owner and vice versa.

Between May 6 and 17, look out for Agalega and St Brandon activity; the USKA group will be on Cargados Island in the St Brandon Archipelago.

#### **QSLs**

Many readers will have sent QSL cards to DX stations via W3HNK. At the time of writing Joe is recovering in hospital from major surgery - a matter of eight weeks. So - please don't send him any 'chasers' until he has had a chance to recover and to attack the backlog which will have piled up. I'm sure we all wish W3HNK a full and complete recovery.

Up in Barnsley **Colin Dean** listens to the telephony bands, and on 3.5MHz he offers A61AO, DU1KT, HB0HTA, J39JS, J6,W2LU, K6, K7, OD5OA, TA3D, UK9AA, VK1, VK3, VU2SD, WP4A, YC1, YC2, YC0, YS1RRD, ZL2JR, 4L8A, 9J2AM, 9K2MU, and 9Y4NW and a '4JA9RI' which turns up again in Paul Goodhall's log below. Up a band to 7MHz Colin mentions A45ZN, BV2RS, HL3ERJ, HL3QVZ, HS1NGR, JA2, JA3, OD5NJ, R1ANZ, SU3AM, TA7HA, TK5EP, UN7PGG, VK1MJ, VK8AV, WP3R, YC1LGP, 4L1DX, and 9K2SQ. Twenty is clearly not Colin's favourite since he merely records 9M0C before cranking up to 18MHz and AP2JZB, HZ1AB, K4TZ/AM around 48°N - 27°W, KP4UA, UA0AMM, and ZL2BJ. Ever daring, Colin went on further, to 21MHz where he booked in PZ1DR, P40K, P4/I2UIY, TG9IGI, ZF2NE, 9J2BO, 9K2/N6LUI, and 9K2/SP5UAM.

Nice to hear again from Karl Drage in Kettering who starts by mentioning a Internet mailing list set up by VE7TCP, designed solely for listeners to the amateur bands; to subscribe send an E-mail to majordomo@VE7TCP.AMPR.ORG with 'subscribe SWL' in the main body of the text; the message line can be left blank. On the actual listening, Karl has started a degree course at Nene College in Northampton, which has cut into the listening somewhat. Nevertheless he notes on 3.5MHz 8Q7AA A61AO, ER2GR, On 7MHz RTTY JH4IFC, K3MM, K5ZD, NO2T, ZA1MH were augmented by sideband from 4X6RA, 8P6FN, 9H1EU, A61AQ, CE0ZIS, DS5USH, TA2LZ, V47XK, VU3FAB and ZL1BMW. Sideband on 10MHz made it to G3HDJ, G3NXS, and HB9XA, and 14MHz RTTY found AA7A, ISOYTA, K6CT, K7WM, P40X, WB5B before changing to upper sideband for 3D2AO, 4X50FB/SK, 5B4ES, 9K2ZZ, A61AM, BA1CO, CE2VWW, CE3CDV, CT98DTO, D2BB, HS1AFN, JH7XPQ, JU2DX(via JT1KAA), PT7WA, RA0WR, RN9HM, RW0AY/9, UA0SJ, V73EQ, VK4JT, ZL2HU, ZL2NM, ZL2REX and ZL3RG. 18MHz next, for 5B4JE. 9K2MU, A92GE, DU7/KB2FB, K4TZ/AM at 45°29N 23°45W flight level 350, from Madrid to JFK New York - obviously not the same flight as the one Colin Dean noted, but probably on the same route -KH2/WH6ASW, S79MX, SV8EP(IOTA EU-052), T77M, TT8JWM, VK1TX, and VK3EQ. The 'ritty' on 21MHz stumped up 6W6JX, CT3BX, HH2PK, and PT2BW, but sideband gave 3B8CF, 4X50BO, 6D2X, 8P9DO, 9K2MU, 9K2QQ, 9K2SQ, 0K2ZZ, 9X0A, 9Y4GR, AP2GH, C6AGR, E21CJN(?), ET3BT, FR5ZQ/T(Tromelin), HK3SGP. HS2CRU, TG9IGI, TT8AM, VK2LES, VK2VUB, VK3JBH, VO2IL in Zone 2, VP5/WQ7X, VR2MM, WP3A, YI1AK, YS1RRD, Z22JE, ZD8T, ZS6AL. ZS6ESU, ZS6WRL/Lions.

#### **ATUs Again**

Having got that off our chests, let's look at Paul Goodhall's loggings. Starting at the top end of Eighty, around 3.790-3.8MHz Paul logged G0NVD working RX1CQ/1, SM5ASQ, VE3MSK, DL4ABD PI4KGL, before moving down to 3.790 TR8IG worked ED8BYR and DL2TX. Then he moved out of the 'DX' portion of the band for LA3SFA and PA3GZK both working into G. On 7MHz, UX0LZ, was noted working YC6MIY, then 4X50KJ/SK peeled off UA6LPN and a string of Europeans, ending up by moving a little up the band to take in ZL/G0JPX/M. Up at 18MHz SU1SK was doing the business for EA7HAF and a crop of Euro-stations. On 21MHz we find W1, W2, W3s, W4, W5, W9, out to K0MQ, W6AA and W7YW, VE3BSA, all taking advantage of the early-afternoon conditions to work into Europe while WA1HMN was working V26NR, and ZF2JL knocked off KE8BW and N5UHT. That leaves us 14MHz, where Paul spent most time. N4AR, W4BA, K4MZW, WA3PRC, W2ONV, W2NHA, W2BGI calling TF3FW1NT, VE3QF, 4X50ZB, KD3BKW, ON50GTM, KA3UNQ, SU0ERA, W7ZQ, AW6ZR, W7HK, TA3BN, 5B4AGC, N2SS, 4X50AS. WZ1Y, S51AG/MM at 40N, 13W, KE2SO, AK1L, KD1XD, A71BY, 9M0C, VK7CAZF1UK, WA2OQM, OH0KMG VE1XT, VO1BV, WY5I, ZS4JD,W1CK, CT98ETL, VA2ZZ, W6CVK, K1AMG, KE8J, 9M6CT, 4X50FR, ZB2JO, AA2KD, VU2DK tackling a pile-up of Ws, HL1CG, UA8LA, VK5AL, VK3AAD, VK2DD, and 4JA9RI - has anyone any more detail on this last one?

#### **QSL** Addresses

Some from Ted Trowell, such as HF0POL, via SP3BGV; 5N3CPR via SP5CPR, CO8ZZ via HI3JH; D68YN via HB9CYN; and CN2IB via OM1PD.

#### **Finale**

That's it for another month. I need your input as always, by the first of the month please. The address is PO Box 4, Newtown, SY16 1ZZ.

PROJECT

#### Keep On Writina!

Please send TV and f.m. reception reports, news, offscreen photographs and information to arrive by the first of the month to:- Garry Smith, 17 Collingham Gardens, Derby DE22 4FS, England.

#### Service Information

Hungary: MTV-2 is no longer available via terrestrial transmitters. MTV-1, TV-2 and RTL-KLUB are the current national networks. Lowpower u.h.f. stations currently operating in Budapest include:- TV-3/X-TV Channel R26, FÖNIX-TV R31, BP-TV R39, ALFA-TV R47 and TV11 R3.

Egypt: DXers hoping to receive the 900W Band I relays at Dumyat on Channels E2 (ETV-2) and E4 (ETV-1) will have a long wait. The outlets have now closed, presumably due to interference from the new Syrian 2nd network high-power outlet on F2

The above information was kindly supplied by Gösta van der Linden (Netherlands) and Laszlo Kozari (Hungary)

#### **Obituary**

Sadly, we recently learned of the death of Bob Brooks (South Wirral) who passed away not long after his 87th birthday. During retirement, Bob became involved with TV DXing and SWM readers will have read of his successes over the years

Short wave listening was also one of Bob's pastimes. His son, Roger, has advised that there are several items of equipment which need a good home, including a three month-old Sangean ATS-818 digital all-band receiver. For details of equipment available please contact Roger on 0151-334 8647 (FAX: 0151-343 0575).

Fig 1: The Dutch PM5544 test card photographed by **David Small (Cannock).** 

# **DX** Television

SPECIAL COMPETITION

ebruary was another quiet month for Band I reception with only a short-lived Sporadic-E opening from Spain on Channel E3 on the 22nd during the morning. Meteor-Shower 'pings' were noted throughout the month on E2 and RI by Simon Hockenhull (Bristol) and on Italian Channel A by Peter Barber (Coventry).

Peter Barclay (Sunderland) noticed the build-up of highpressure by studying the weather maps but despite the weather patterns, tropospheric activity was scarcely noticeable. In the south, some tropospheric activity did occur and Peter Barber noted the usual crop of French and Belgian Band III signals. At u.h.f., distant UK stations to the north were visible.

#### **February Log**

The following signals were all received via enhanced tropospheric propagation except for the 22nd.

8: Belgium:- RTBF-1 E8 (Wavre); VRT TV1 E10 (Wavre).

14: Belgium:- RTBF-1 E8.

15: Belgium:- RTBF-1 E8; VRT TV1 E10.

18: France:- Canal Plus L6 (Cherbourg), L7 (Rouen) and L9 (Caen). Belgium:- RTBF-1 E8; VRT TV1 E10.

22: Spain:- TVE-1 E3 via Sporadic-E between 1245 and 1248UTC.

#### **Great Balls Of Fire**

Peter Barber has sent information which may be of interest to Meteor-Shower (MS) DXers. On September 23rd between 0755 and 0757UTC, a large fireball was seen moving east to west across Scotland and on December 1st at around 2025 a fireball was seen over the North Sea moving north to south off Northumberland. On December 9th, a large meteorite hit southern Greenland and a search is in progress for 50 tonnes of material.

#### Video Muting Problem

Automatic sound-muting when weak signals are encountered has been around for many years and can be inconvenient for the DXer. The muting can also come into effect when co-channel signals are present, according to Nick Brown (Rugby).

Many recent TV receiver and video recorder designs incorporate another horror feature - video muting. This also comes into effect when the signal strength falls below a certain level.

Some makes, Hitachi for example, have a delay so even if the signal improves briefly it is not guaranteed to be seen. Needless to say, this type of receiver would be unsuitable for Meteor-Shower work. Peter Barber comments that his domestic receiver has a video-mute facility and when muted the receiver displays a bright blue raster.

Unless the muting can be disabled, this type of receiver is



Fia 2: **Breakfast TV** from the Finnish TV-4 network photographed by Pertti Salonen

totally unsuitable for DXing, so beware when choosing your next TV or video recorder. There is something to be said for using the older traditional types of TV and video recorders without all the problems modern-day technology has to offer!

#### **North Sea Path**

REVIEW BOOKS

Peter Barclay (Sunderland) uses a Ferguson TX Series receiver for colour DXing. Most of these are now dated somewhat although they are capable of giving good results. Other 'traditional' receivers include the Philips range, especially the KT3/KT30 models, and sets produced by Panasonic.

Incidentally, Peter uses a Maxview amplified set-top antenna and although indoor antennas are usually frowned upon, many interesting catches have been possible with u.h.f. reception distances in excess of 750km across the North Sea.

Transmissions from the NDR region of Germany and stations in Denmark dominate the u.h.f. band when tropospheric reception is possible; these tend to obliterate Swedish signals. At least three quarters of the Danish transmitters have been identified over the past three years including the first network DR-TV on Channel E57 which is the low-power Mosbjerg (Vendsyssel) relay.

#### **Quad Band III Antenna**

Peter Barber has successfully constructed an array for Band III based on a design featured in the November 1997 issue of SWM. A centre frequency of 200MHz has been chosen and it appears to work well so far. Peter comments that it is more sensitive than his previous modified commercial six-element array and its forward lobe is sharper with reduced side lobes.

#### Cable TV Leakage

Leakage from cable TV distribution systems can be a nightmare for the DXer, even though the interference sometimes offers watchable freebies! Dave Lauder (Hertfordshire) has been examining r.f. leakage of various cable distribution systems around the country.

Some of these are notoriously badly planned to say the least and cause unacceptable interference on various amateur frequencies. Some of the converter boxes used by Telewest in Chelmsford apparently create noise on the 50MHz amateur band.

A system in Plymouth is reported to be leaking carriers modulated with data just above 50MHz. Bell Cablevision in Peterborough uses a vision carrier of 144MHz for the QVC shopping channel, which means interference over the picture is guaranteed when an amateur transmits on the 2m amateur band, even when transmitting at only a few watts.

To make things worse, BT are hoping to use frequencies up to 10MHz for high-speed data transmission (VDSL) using existing telephone lines and Norweb plan to send data via the mains supply!

Simon Hockenhull was receiving stray satellite pictures in Band I



and sound channels on the f.m. band due to leakage from an installation in Bristol. Following a number of telephone calls, the cable company has investigated the problem and has reduced the leakage level, producing clear DX channels and no interference on the f.m. band.

Since January 1st, COMTEL (a cable operator in Coventry) has rearranged their transmission carriers according to Peter Barber which means having to learn which Cable TV signals to expect in Band III, and where, and to subsequently ignore them. Local leakage varies with the weather, especially in Band III.

Not all systems are badly planned, though. Janet Bridgman (Derby) once subscribed to the transmitter, Guernsey, former local Nynex cable system and despite using indoor antennas for DXing, no trace of any cable carriers could be found. Band III is used for some satellite channels while BBC-1, BBC-2, ITV

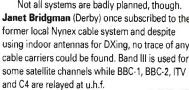




Fig 3: Les Touillets TV photographed by Roger Bunney (Romsey).

on the lower Group A channels.

#### **FM Reports**

#### Laszlo Kozari

(Hungary) advises that DAB (Digital Audio Broadcasting) has been broadcast in the Budapest area since 1995 between 57 and 58MHz. Frequencies around 225MHz (TV Channel R12) will be used Marriotti (Italy).



Fig 4: Croatian second-network FuBK test card received at u.h.f. by Riccardo

in the future. The 1st Network transmissions (Kossuth) on the old OIRT f.m. band will end in 1999

Tim Bucknall (Congleton, Cheshire) suggests that Mike Gaskin's possible transatlantic f.m. reception on 87.80MHz last July 10th (see November 1997 column) might be more interesting than we first thought.



Fig 5: Unidentified 'REF' colour-bar pattern radiated from a UK transmitter. This is probably an internal test pattern which was radiated accidentally.

Apparently the lowest f.m. frequency used in the USA is 88.1MHz because of the closeness of the sound carrier of TV Channel A6 at 87.75MHz. Presumably, the f.m. band in Canada also commences at 88.1MHz. Could Mike's reception have come from an AFRTS base somewhere?




Fig 6: This month's visit to Memory Lane. The BBC-2 Colour Test Card "G" with the countdown clock in the lower righthand comer to indicate the minutes remaining of the Trade Test Transmission. The off-screen photograph was taken in December

# Techniques

**Multisystem Converter** with Pattern Generator



CDM-820 broadcast-class coverter

#### **Features**

- Two sets of S-VHS inputs and outputs
- Input auto detection
- Digital conversion from input TV signals of NTSC, PAL to output signals of NTSC or PAL
- $\blacksquare$  Digital line (525  $\leftrightarrow$  625 lines) and field (60 ↔ 50 fields) conversion
- 8M bit field memory
- Built-in time base correction (T.B.C.) function for signal synchronization

#### £649.00 SPECIFICATIONS

Input TV systems	NTSC 3.58, PAL (B, D, G, I)
Output TV systems	NTSC 3.58, PAL (B, D, G, I)
Connection terminals	Video Input : 1 S-Video Input : 2
	Video Output : 1 S-Video Output : 2
Picture resolution	500 lines for both dynamic and
	static picture
	Y:8 Bits
Digital Cord Bit	R-Y: 8 Bits
	B-Y: 8 Bits
Memory size	8M Bit
Line conversion	525 625 lines
Field conversion	60 ↔ 50 fields
Power supply	AC 110/220V

#### Roadstar TLV-1061 AUTO AS



10 inch colour Television/Monitor with built-in "ON-LINE" Videorecorder, 30 preset memories, Hyperband and full function remote control. Autorepeat function.
Double Audio-Video sockets (SCART+RCA), 12V DC and mains operation.

£549.00



Worldwide covers 10 Standards

AKAI VS X480 EGN MULTI-SYSTEM VCR Covers PAL 1; PAL B/G; PAL D; SECAM B/G; SECAM D/K; SECAM L (for FRANCE); NTSC 3.58MHz and NTSC 4.43MHz. VHF/UHF Tuner. DX4 head with Long play. NTSC playback on a PAL TV, 8 Event, 1 year timer. Auto voltage selector for use worldwide. Complete with infra-red remote control. **£499.00** inclusive of VAT

FULL CATALOGUE Features Satellite, Multi-AVAILABLE BY RETURN OF POST FOR ONLY £1, or ring with your credit card.

11 Kent Road, Parkstone, Poole, Dorset BH12 2EH Tel: 01202-738232 Fax: 01202-716951 E-mail: atech6



(All prices are inclusive of VAT, delivery by courier £10.00)

#### THE VINTAGE WIRELESS LIST

Published regularly containing 100s of out of print and collectable wireless books and magazines. Vintage and valve communications receivers, valves and components for the short wave enthusiast and amateur. Send six first class stamps for next listing or £4 for next four listings or £8 for next four catalogues and eight issues of "The Vintage Wireless Trader" containing our latest aquisitions and subscribers wants and sales. Published at approx six week intervals.

#### NEW BOOKS

Naval Command and Control by W. T. Packenham. Published by Brasseys Weapons and Technology series. Gives details of naval command electronic warfare systems - sonar and underwater surveillance, radar and naval communications including HF, broadcasts, ship to shore and submarine communica-tions, Many photos, 147pp, \$8,50 P&P \$2.50.

The Ultra-Magic Deals by B. F. Smith. A well researched book on ultra code breaking operations providing a fascinating study of the technologies, personalities and politics of Britain and America's most mysterious secret – the pooling of their cryptological intellegence against Germany and Japan. Includes recently released details of Bletchley Park operations and is one of the few books published on cryptanalytic operations. 276 pages. Published at £17.95. Our price £11.50 P&P £2.50.

Radar by P. S. Hall. (et al). An absorbing and informative study by authors from The Royal Military College of Science. Covers the origin, development and operation of military radar from Chain Home to Patriot, etc. Numerous photos and illustrations of equipment and its principles of operation. 170pp. Published by Brasseys Weapon Technology series at £25. Our price £7.50 P&P £2.50.

Jane's Military Communications 12th Edition 1991-1992. A vast volume of 814 pages. Large format, wraps. Contains descriptions, photographs and basic details of the world's military communica-tions equipment. Brand new. Published at over £100. **Special price £20.** Postage £6, overseas postage

R.1155 Receiver Data. Contains circuits and technical notes. 47 large format pages, facsimile reprint. £11.75 incl P&P.

Wireless Set (Canadian) No.19 MkIII Technical Manual. Facsimile copy contains detailed description, layouts, circuits, operating instructions. 62 pages. Large format. \$12.50 incl P&P

Racal RA17 Communications Receiver Technical Service Manual Facsimile copy. Contains general description, including circuit diagrams, layout and alignment and brief fault finding notes. 46 pages \$9.50 incl P&P

Communications Receiver Type CR100 A complete hand book. 56 pages. Full circuits and alignment notes. \$9.50 incl P&F

WANTED FOR CASH Pre 1975 Amateur Radio and Wireless and T.V. books and magazines. Also valve communication receivers and domestic sets, working or not. Government surplus items and obsolete

#### (Dept SW) CHEVET SUPPLIES LTD.



157 Dickson Road, BLACKPOOL FY1 2EU Tel: (01253) 751858, Fax: (01253) 302979. Telephone orders accepted.



■ MIKE RICHARDS G4WNC, PO BOX 1863, RINGWOOD, HANTS BH24 3XD ■ Web: http://www.btinternet.com/~mikespage **■ E-mail:** decode@pwpub.demon.co.uk

t seems the more I talk about how to get started the more questions I get. For this month I've had E-mails and letters from a number of readers who want a more detailed explanation of how to get some of the common decoding packages to work on their computers. As my old FactPacks on this subject are now well out-of-date (and out-of-print), I'll provide some guidance here. Now there's one very common theme that runs through most of the decoding packages and that's the use of a demodulator that connects to the computer's serial port. This simple device is required to convert the audio signal from your receiver into a nicely 'squared-up' signal of the right voltage levels for the computer to process. This action is carried-out by a device known as an operational amplifier.

This is probably one of the most common types of integrated circuit around and can be bought very cheaply. To perform this conversion the op-amp is wired-up with just a few resistors and capacitors. In fact you will find the diagram for this interface in the disk manual that's supplied with most programs. If you would like to try your hand at some home construction this interface makes a good starter project. A look through the adverts in Short Wave Magazine should reveal one or two suppliers selling kits to help you build your own interface which makes construction even easier. For those that would rather not take the risk my personal favourite source is Pervisell. Not only are their products extremely well built, but they can supply genuine registered versions of popular shareware and they offer a money back guarantee! You can find their full contact details from their ad - it's page 82 in this

One of the important points about the use of this comparator interface is the way in which it uses the computer's serial port or COM port. This port was originally designed to handle standard serial communications such as signals from a modem or maybe data to a serial printer.

in a rather different way.

In these systems there is one wire to send the data, another to receive and a selection of what are known as control lines. These are used to carry signals like DSR which converts to Data Set Ready or CTS which is Clear To Send. As their names imply, these are signals which allow the computer and the serial device to talk to each other to ensure that data is only sent when the receiving equipment is ready. Now the authors of the programs we want to use such as Hamcomm, JVFAX and RadioRaft use the serial port




Fig. 1: Hamcomm tuning screen.

For a start, they don't use the normal data send and receive wires. Instead they use the DSR line to handle the converted audio signal from the receiver. The main reason for doing this is the need to bypass the chip in the computer that deals with the normal data signal. This is because all the computer is required to do is to count the time interval between what are known as zero crossings of the signal. To do this you need a line on the serial port that can be configured to operate one of the internal timers. Hence the use of the DSR line. One other neat trick is to take advantage of the very low power consumption of the operational amplifier and use some of the other serial port lines to supply the power. The two lines used for this are RTS and DTR. It's this non-standard use of the serial port that often gets new users confused when trying to get their program running.

Basically you can forget all the normal rules for using the serial port. This special use of the serial port is also the reason why these programs do not run successfully under Windows. In order to get reliable results, the decoding software needs exclusive control of the internal timer I mentioned earlier. Unfortunately, Windows is unable to take this demand into account and so causes the timing to go astray with usually catastrophic program crashes. Don't worry too much if you haven't understood all of this. The main points you need to appreciate are that these decoding programs use your serial port in a non-standard way and you should avoid trying to run the programs under Windows. Now if you've just splashed-out on a smart new computer with Windows95 you're probably beginning to get a little worried.

However, all is not lost as Windows95 includes a facility where it can be configured to run with MSDOS applications, which is what most decoding packages are. The way to do this is quite straightforward and I'll run through the details here. First of all you need to install the desired program onto your hard disk. Depending on the program you have this may well be done with a simple Install program on the supplied floppy disk. However, in some cases you may have to manually copy the programs over to the hard disk. If you are doing this manually, the first job is to create a new directory which you can call whatever you like. Once this is done you can then copy the files over using the Windows Explorer. One precaution that I would advise you to take at this stage is to create a Windows95 emergency start-up disk.

This is dead easy to do and can get you out of a fix. Go to the Start menu select settings then control panel. From here hit Add/Remove programs and select Start-up Disk. You then just follow the instructions to make your emergency disk. Getting back to the point, with your selected decoding program copied to the hard disk you need to highlight the '.exe' file using Windows Explorer. Now press the right-hand mouse button and choose 'create short-cut'. Once created you can then drag this to the desktop. Once you've completed this you need to right click on the desktop icon select Properties and go to the Program tag. Now check 'Close on exit'. It's also worth, in the Run box, selecting 'maximised'. Doing this will ensure the program takes-up the full screen area. At this point you can also choose a different icon for the short-cut if you want to livenup your desktop! Next, select 'Advanced' and click on MSDOS mode box and check the 'Warn before entering MSDOS mode'. For most programs and set-ups that should really do the trick. However, if you do have problems you may need to refer to the manual for your decoding package to see if they make any recommendation for parameters that need to be added to the 'config.sys' and 'autoexec.bat' boxes. If they do then enter them in the appropriate boxes on this screen. Next you need to click on 'Configuration' and then select any other features that are required. If you're just running Hamcomm, JVFAX or RadioRaft you should be able to ignore this. Once you have exited from this process you should find that you can run your program simply by double left clicking on the short-cut icon.

A look through the adverts in SWM should reveal one or

two suppliers selling kits to

help you build your own

interface

#### **RadioRaft**

This is a truly excellent decoding package from Francois Guillet and represents exceptional value for money. As with the other programs I'm dealing with here it uses the simple comparator interface. You will first need to follow the instructions in the 'Readme' file to basically install the software. Once complete you then need to configure the program to work with your system. The first thing you need to know is which serial or COM port you will be connecting the interface to. In most cases it will be COM 2 as you will usually find that mouse is already occupying COM 1.

Next you need to set the demodulator type. I know from readers letters that this has often been a source of confusion. However, for use with a comparator interface the correct setting is 'AF Interface' from the 'Settings' menu. That really is just about all there is to setting-up this program. In order to see the fruits of your work try setting your receiver to 4.583 or 7.646MHz using s.s.b. and see if *RadioRaft* can detect the 50baud RTTY weather broadcast from Hamburg. This station operates pretty well 24 hours-a-day and if you've got everything right you should see five-digit number groups appearing on the screen.

#### Hamcomm

There is a little more work to do in setting-up Hamcomm but you needn't be daunted because it's very straightforward. With the software copied to a suitable directory on your hard disk you again need to make sure you know which COM port you're intending to use for the interface. If you are running all three programs then you can use the same COM port each time. Telling Hamcomm which port you're using is a little more complex and involves editing Hamcomm's configuration file. The way to do this is first of all make a back-up of the file (HC.CFG) - just save it and call it HC.OLD. Now open-up HC.CFG using a basic text editing program such as Notepad in Windows95 or Notebook in Windows 3.x. Once it's open, you need to scroll down until you get to the line that says 'select port com1'. You now need to change this to read 'select port comx' where x is your COM port number. Whilst you're editing this file you might like to make a couple of other changes to optimise the program for use by listeners as opposed to radio amateurs. Scroll down till you see the line 'set timediff -3600' if you live in the UK change this to 0. Now find this line: '# Example: set mode baudot' and change it to read: 'set mode baudot', i.e. delete the first part of the line. Next move on to 'set baud 45' and change the 45 to 50. Now go to 'set afshift 170' and change the 170 to 400.

Finally locate 'set txwindow on' and switch this to off. What you've done here is to not only select the correct COM port but also set-up Hamcomm so that when you start-up it will use the maximum screen size for received data and will begin trying to receive RTTY using the most common format of 50baud with a shift of 400Hz. That's really all there is to setting-up Hamcomm for simple reception. However, you will have noted that the configuration file contained lots of settings and you should feel free to experiment with these to set-up the program just how you want it. The only guidance I would offer is to make sure you regularly save a back-up copy of the configuration file or you can get in a right mess. You will also note that you can open new configurations from the File menu. So you could have a number of different set-ups to suit different types of listening. If you feel you have put together a particularly attractive configuration file why not send me a copy so I can pass it on for everyone to use.

#### **JVFAX**

This is perhaps the most daunting program to set-up, but if you follow this simple guidance you will soon be on the air. As with the other programs the first step is to get the program installed on your hard drive. Once this is complete you can run the program to start the configuration. Don't forget this is still a MSDOS program



Fig. 2; JVFAX main configuration screen.

as are the others I've described here so you need to run it directly from 'DOS or an MSDOS box under Windows95. If this is the first time you have run the program you will find that it automatically starts in the Configuration screen.


If you've run the program before then you just need to press 'C' from the main menu. Once you're in the configuration screen you can use the TAB key to move between the various fields and the Space Bar or '+' and '-' keys to change values. The first item to tackle is the demodulator as the default setting of '8 bits on serial port' won't work with the simple interfaces. This needs to change to '8 bits on Comparator'. Next comes the scary bit where you have to specify the address and interrupt number - don't fret, it's quite straightforward. The combinations to use link directly to the COM port you're using as follows: COM1 Address = 03F8 Interrupt = 4 COM2 Address = 02F8 Interrupt = 3 Next you need to move on to the Graphics section.

If you'd rather, you can leave the settings as they are, but if your system supports 800 x 600 resolution I would recommend you change the Graphics setting to match. Now move onto the printer and select the model closest to the one you have. If you're not sure just leave it set to IBM/Epson for now.

That just about completes the basic set-up but there are a few other changes you can make to tailor the program to better suit the short wave listener. To do this you first need to go back to the configuration screen and tab down to the 'Misc settings' right near the bottom. Press ESC to enter this next screen and tab down to the 'Initial RX Mode' box and press the space bar until the indicated mode shows '1 Wefax 576'. When you've done this press both CTRL and Enter to close that screen and save the changes. Next you need to press M from the main menu to enter the Mode Editor. Use the Tab key to move to the 'Deviation' box and press the space bar to change the setting to 400Hz rather than the default 150Hz. Next move on to the 'Intensity Levels' and change the value from 4 to 256. This will give you the finest grey scale but will demand more processing power, so don't change this if you're running a slow PC. In its default state JVFAX will display the received FAX image running from left to right starting at the top of the screen. If you would like to change this you can do so from this screen. That just about finishes the JVFAX set-up so why not get started straight away.

Set your receiver to s.s.b. and tune to approximately 7.880MHz and press A - if you're in luck you should see some weather pictures from Hamburg Met. That about concludes this tutorial but if you have any questions for the column or maybe some useful hints just drop me a line.





# JAVIATION

CARLTON WORKS, CARLTON STREET, BRADFORD, W. YORKS BD7 1DA

# TELEPHONE: 01274 732146

## 9AV-232 Computer Interface

Whilst the AR8000 was the main reason for us producing the JAV-232, it is compatible with the AR2700, Icom equipment, Alinco DJ-X10 and the Optoelectronics Scout together with any other receiver requiring a TTL interface.

#### Main features:

- ★ Fully compatible with many receivers
- ★ Original Sumitomo Flat Flexible Cable (FFC) supplied for use with AR8000 & AR2700
- ★ Robust, compact metal die cast case
- ★ 1.0m high quality multicore cable
- ★ Well produced instruction manual
- ★ 6-pin DIN output provides audio and squelch activated remote tape recording for AR8000

£69.99 including VAT and delivery

# VHF/UHF Frequency Guide with Callsigns

Following the UHF changes that took place throughout June we have a fully revised and updated Guide available. Expanded to nearly 300 pages, ring bound as before and available for £12.50 inc. postage.

For those with our April 1997 edition we have a supplement available with all the changes. This is FREE OF CHARGE - just send a large SAE.

#### AR8000 owners

Want to improve performance on the AM broadcast bands both MW & SW? We now have available a small PCB that fits internally within the AR8000 and allows the narrower SSB filters to be selected when in AM mode. This can greatly assist with AM listening on crowded Short wave bands. Once the PCB is fitted the narrower filters can be selected by pressing the LOCAL button and deselected in the same way. For further details please give us a call. PCB included FREE with all AR8000 orders

## The new concept AR8000 & Opto Scout

We have several packages available on the AR8000 and/or Scout.

AR8000 - £349.00

Including FREE leather carry case. Scout modification & our narrow AM PCB as above.

AR8000 & Scout - £675.00

Including AR8000 leather carry case & narrow AM PCB.

Scout - £349.00

If you send in your AR2700/8000 we will add the neccessary socket and return with your Scout at no extra charge.

If you would like further information please feel free to telephone, write or E-mail, it would be nice to speak with you. If you would like a catalogue would you please send a large SAE – thanks.

Your can E-mail via info @javiation.co.uk or visit our web pages http://www.javiation.co.uk/ for further information

SPECIAL

COMPETITION

#### ■ GRAHAM TANNER, 64 ATTLEE ROAD, HAYES, MIDDLESEX UB4 9JE ■ E-mail: ssb.utils@pwpub.demon.co.uk

BACACCAST PAGLECT

FERTURE

# AIR CADETS

A Viking T.1 glider of the Air Training Corps, which appears on thier QSL cards

G3ATC

# SSB Utilities

ollowing the recent items about Concorde, I
have received a large number of letters, either
containing lists of v.h.f. frequencies, or
requesting copies of them. Many thanks to
those who sent in lists, I have sent copies of
these to Bill Hillier who originally asked about
them, and I have also spoken with Godfrey
Manning about them. Godfrey says that he will use them in
his 'Airband' column sometime in the next few issues, so
keep your eyes peeled.

In the last but one issue I mentioned an Internet address which contained some data about *Concorde* flights across the Atlantic to New York. It seems that between me finding the address and it appearing in *SWM*, the address has either changed, or been removed. When I found the pages originally, I had simply done an Internet search for 'Concorde' and followed some of the links. I have since tried again, in an attempt to find the pages again, but to no avail. Sorry 'bout that! However, all is not lost, as there are still hundreds of pages on the Internet devoted to the world's one-and-only supersonic airliner, so there is still plenty to search for.

Godfrey Manning managed to help me out with a little bit of *Concorde* trivia - the lat/long of the 'acceleration point' in the English Channel used by the Air France *Concorde* flights. Godfrey says that it is known as 'SL4' and is at 49°32'N 000°04'E - this is just offshore from the town of *Le Havre* on the northern coast of France. From there, the flights travel north west to a point in the middle of the Channel, then they turn west until they reach Cornwall where they briefly contact London Control before transferring to Shannon. At about this time the flights can be heard on the h.f. frequencies given two months ago, as they organise their routes across the Atlantic.

#### LARS

By now, another successful London Amateur Radio Show (LARS) has come and gone, and once again I was 'working' on the *SWM* stand. It was interesting to meet some of you and chat, some for the first time, and some for the umpteenth time. It was a busy weekend, and I hope that everybody managed to find just what they were looking for. For myself, I bought some items for my computer, and also some more antennas to play with.

For me, the highlight of the weekend was the chance to sit-in on, and participate in, the Air Training Corps Sunday morning h.f. net. I arranged this with the ATC Officers on the stand, and spent more than an hour listening to ATC cadets from all over the UK chatting to each other and passing messages. Unfortunately, we had problems receiving some signals due to QRM from other nearby h.f. transmitters, but we did manage to join in the net with a few calls and messages. At one point, I was allowed to place a call to other stations (under guidance from the Cadet radio operator), so if you were listening during the morning of Sunday 8th March and heard the special-event callsign 'MRV92', you may well have heard my dulcet tones on h.f.

I have agreed not to mention the exact frequency that we were using, but I can say that it was 'the usual one', which is very busy each Sunday morning. I was surprised to see that our callsign was 'MRV92', as I had always thought that this was only used by the ATC at the Royal Tournament each Summer. It seems that this special-event callsign can be activated for many different events all year round, so it could crop up virtually any time. I understand that the ATC will be using this callsign during this years Royal Tournament (held at Earls Court in London between 21 July and 2 August), so keep listening around this time. Last year they had a lot of success in getting various commercial airliners to pass messages to the cadets, and I understand that they will be attempting to do the same this year.

My thanks go to Malcolm Woods and the other Officers and

Cadets on the LARS ATC stand for the chance to sit-in on their net, ask lots of questions, and meet the 'faces' behind the 'voices' from the Sunday morning ATC Net.

#### Questions

Whilst at LARS, I had the chance to speak with many readers of both *SWM* and *PW*, and a few people asked some very interesting questions. One question which set me thinking was the subject of 'log-keeping', and what kind of information should you record in your own logs.

Well, the simple answer is that you should 'record as much as you feel is useful', however this may vary between a full log of everything that was said, to a simple note about the date, time, frequency and callsigns used. I think that most people would probably choose somewhere between these two extremes, and the logs that I receive would seem to prove this.

As a minimum, you need to record the date and time of the transmissions, and remember that the time is always recorded as UTC (which, for our purposes, is the same as GMT), which may also be reported as 'zulu' by some stations. In late March the clocks change, and the UK moves forward one hour to British Summer Time (BST) - but UTC stays exactly the same. It is quite surprising the number of people who fail to realise this when they send in reports and logs. For this reason alone, it is worth keeping a second clock beside your receiver (or even the in-built clock), with the time set constantly at UTC.

The next most important item to record is the transmission frequency (or even both frequencies if you are listening to a 'split-frequency' operation such as some Marine channels). Some receivers are able to display frequencies to tens of or even single hertz, but in most cases you will only need to record a frequency to the nearest kilohertz. It does not matter whether you note the frequency in megahertz (MHz), e.g. 5.680MHz or in kilohertz (kHz), e.g. 5680kHz, so long as you pick one method and stick with that method for all your loggings.

Next comes the callsigns used by the stations transmitting. Sometimes this will be the name of a ship or shore station, or maybe an airline flight callsign for instance a British Airways flight using the callsign 'Speedbird', or a military flight with some form of pseudo-cryptic callsign. Some ships may use their vessel-name, and some use their callsign - some even use both, which is a useful set of information you to collect and collate.

The rest of the information that you record in you log is purely down to whatever you are interested in, or what you have time to note down during the transmissions. If you listen to an entire conversation, you can usually pick out a lot of information about the callsigns, the operator of the vessel, aircraft, or ground station), and locations can be narrowed down by recording position reports. These position reports are also useful for working out just where a station is located. I have seen logs which detail what 'X' said to 'Y'-which in most cases is much too detailed. There is no 'correct' amount of information to record in your log, but if other frequencies are mentioned, these are always useful for future use, especially if they mention another frequency and a designator for it

One of the most useful things that you can do with your loggings is to look back through them when you hear stations again, and then you can compare the information, and maybe even work out patterns or schedules, or piece together a frequency list. This is true whether you listen to aircraft, ships or ground stations. If you are into QSLing, then the details that you put into your report will determine how much information you put into your log when you listen to a contact. If anyone has any thoughts about what to include in a typical log, and what to exclude, I would be glad to hear from you so that I can share it with others.

That's all for this month, see you all again next time around.



The horizon-to-horizon (hto-h) motor on the back of my dish, exposed to the weather.



A Southampton company is now making protective covers for satellite motors, mine is in smart green with plastics ties.

arly March and the 'phone rang, it was Dave Gilroy, St. Albans. "Had I seen PAS-5 down at 58°W'?" I had thought 58°W was below our fence level but I dialled in 11.558GHz vertical and motored the dish to the west - up poped PAS-5 - a strong signal and noise free on my mono receivers, a little sparkly in NTSC colour.

Satellite TV News

FERTURE | BROROCAST | PROJECT | SPECIAL | COMPETITION

That was a new bird in my log and showed that I could get down that low, in fact half my 1.2m dish at 58°W is looking into a wooden fence. I'd noticed that the vertical/horizontal polariser skew wasn't working as well as it did. An examination of the LNB head assembly established it was loose, a closer look found that the plastics clamping ring holding the LNB at the focal point had melted together with the Chaparral feed tube cap - it now has an open hole with dribbles of hardened plastics hanging down like an antique candle! I'm amazed that the dark green dish was able to reflect enough of the sun's energy to produce that level of heat at the focal point. As soon as spare time permits, an aluminium clamp is to be fitted.

Domestic calamities aside the past few weeks have been very active in the satellite analogue reception arena. The weekend of February 28th and the march of the UK Countryside Alliance, preceeded by a nationwide beacon firing on the evening of the 26th. I came across the SNG ident "UKI 120 DGSP" originating from an Irish based satellite truck and that evening they were sat on a cold and dark hilltop in Northern Ireland. At about 1815 the beacon was lit, as were more distant beacons. This event occurred over the whole UK to mark the start of the Countryside Alliance protest. 'DGSP' used *Telecom 2C* @ 3°E for this news magazine live insert - 12.599GHz vertical. A few days earlier DGSP motored 'south of the border' to Dublin Castle and offered live news inserts relating to the Multi Party Alliance/Sinn Fein discussions, again via *Telecom 2C*, for the evening news.

A remarkable computer demonstration - a corporate feed - was noticed at 0800 onwards ex USA linking into Munich at 0800 hours via Intelsat K (21.5°W) on March 4th. What was unusual were the rehearsals, at one point the floor manager staggered across the stage and on a nearby computer a generated figure exactly mimicked the floor manager's actions. At least it was more exciting than the World Satellite Congress on Hypertension, another Intelsat K medical entertainment - 11.623GHz horizontal on March 5th @ 1830UTC - accepting live 'phone calls from around the world

The Winter Olympics, Nagano, Japan are over. The sports enthusiasts who are satellite activists had a field day. Most of the outbound Japanese feeds were digitally carried via Intelsat, here in Europe, Eutelsat II F4 @ 7°E was very active distributing the various incoming events - or VTR playout of earlier events - on EBU leases. You'd see captions inlaid over snow scenes or the Olympic flames as 'EBU Multi 1 (2, 3 or 4) feed from IBC Nagano'. These were all PAL clear offerings, though were distributed with SIS (sound in syncs). EBU rumoured ending SIS and going digital end July.

Welcome back an old friend 'EBU NEW YORK', always seen in years past on Intelsat 27.5°W with news items inbound to Europe. It's now popped up on PAS-3R (43.5°W) at 12.606GHz horizontal.

Eutelsat's *Hot Bird 4* successfully flew late February and was parked into a 29°E parking slot early March for tests and also to maintain their 'squatters' rights' to that disputed slot - SES Astra have already claimed a 28.2°E operational orbit by leasing bandwidth from DFS *Kopernikus*. At least two transponders were downlinking with test transmissions, one on a PM5544 test card and another with Eurosport and scrolling caption.

Dean Rogers (London SE2) spends msot of his time tracking

sports action and found that the past few weeks have carried football and more football. His high spot was the Five Nations Championship Rugby ex Paris into the UK's ITV Sport. His main hunting ground seems to be *Telecom 2C* @ 3°E and *Eutelsat II F4* @ 7°E.

It's nearly 18 months since we last heard from **Alex Smith** (Thailand) - his letter went to my old house. Alex has been globe trotting and writes from South Africa. He visited Bulawayo, Zimbabwe recently and his friends there watch AstraSat, a South African programme package from PAS-4 @ 68.5°E using a 1.2 metre dish - it's actually spill over from the main South African beam. Several of the Astra channels have been discontinued (March 1st) in favour of the SABC 1-3 services and Bop TV, these unscrambled and free to view. The service is intended for the more rural areas where terrestrial is difficult, there's a rural TV package that includes a dish, receiver, TV, rechargeable and solar panel.

On the Isle of Wight there are at least four sat-zappers grouped together and main spokesman Roy Carman in Sandown comments on a very busy past four weeks, with many analogue signals viewed. A couple of queries arose over a horse pageant via Intelsat K on February 22nd with local folk dressed in period costumes, etc., Roy identified this as originating from Sardinia at 11.590GHz vertical. Within the hour another feed via Orion-1 @ 37.5°W via WTN News New York, ABC news were advising US citizens not to travel into Iraq! Thirty minutes later via Eutelsat II F2 @ 10°E a Baghdad news report into the RAI, Italy featured the local Iraqi population being mobilised and trained in active defence and fighting units, weapon training, etc. (11.159GHz horizontal). Moving to the 23rd and the sudden increase in news feeds ex Kuwait, Iraq and the Gulf in general showing both the defensive and offensive preparations for war in Iraq - almost if it was a war of propaganda between the two sides.

Medical conferences and corporates are usually transmitted in the clear, February 25 featured a medical a 'teleconference' on high and low blood pressure (*Eutelsat II F3* @ 16°E, 11.161GHz hor), probably more interesting than my 'Hypertension' sighting early in the month! And we finally welcome a new sat-zapper - **Peter Pollard** from Rugby who uses a 600mm tracking dish with Grundig 0.7dB noise LNB into a Pace MSS 508IP receiver. He's hopeful of upgrading the system to a 900mm dish shortly.

#### **Orbital News**

Space Wars has flared up dramatically early March with the arrival of Eutelsat's *Hot Bird 4* at the 29°E slot which immediately went into test transmissions - the craft launched Feb 27th. SES Astra need this slot for their delayed launching *Astra 2A* and as a temporary measure have moved *Astra 1D* into the 29°E slot to start the announced digital TV service. With *Hot Bird 4* and announced Eutelsat intentions for future permanent capacity at 29°E and



Good to see the EBU New York feeds back on the North Atlantic circuit.

#### Table 1.

Frequency	Band
(MHz)	
30 - 40	Q
40 - 50	V
50 - 60	U
60 - 70	W

transmitting in the same bandwidths as SES Astra, an interesting political situation is unfolding. Eutelsat originally wanted their Europesat-1 project to slot at 29°E and they state the orbital slot is still theirs! Clearly more talks are ahead to resolve the problem, at stake are the future UK satellite broadcasts. The present tests (early March) identify as 'Europesat-1 network' and their press release of March 12 indicates that they're here to stay and coexistance with SES Astra at 28.2°E is "under study". SES Astra, meanwhile, are predicting the Spanish satellite market growing at 10% annually until 2010, currently over 1 million dishes are installed, rising to two million by 2002.

The three French digital platforms, ABSat; CanalSatellit and TPS, are also successful, with 1.5 million subscribers in 21 months. All three maintain they are operating to predicted budgets, despite operating at a loss.

The Swedish TV6 satellite channel, which up to the present has been free to air, will be changing to subscription PAY-TV imminently. To attract - or maintain - viewers the programme schedule is being revamped for both family and male (!) viewers, the latter group will enjoy both sport and action movies after 9pm. Free-to-air satellite programming is on offer across Africa from a new 24-hour Portuguese language channel offering sports, news and general entertainment.

Recent contracts between ACTEL and Telesat Canada will result in the construction of two major teleports, one in South Africa and the other on Gibraltar. These stations will control ACTEL's network of satellites due up over the next five years. Modifications to stations at Chilworth UK and Ontario are also included.

Fuji TV Network open a 3-channel TV service late April '98 on the JSkyB digital platform. The merger between JSkyB and PerfecTV, also due in April, will create Japan's largest digital satellite operation. Down the coast and AsiaSat plan to launch their replacement AsiaSat-3R within 18 months to 105.5°E -AsiaSat-3 failed to reach correct orbit on Christmas Day and was written off.

Intelsat's 806 satellite launched successfully February 27th and will slot at 40.5°W, offering high level C-Band signals (40dBW) for DTH into Central/South America on 1.8m dishes. North America and Europe are also accessed through the on-board transponder loading. An additional no-charge facility is the double illumination downlink where an uplinked European signal can be simultaneously beamed into both North and South America.

The future planning of V-Band is still under discussion, with the American FCC receiving applications for exploiting the 30-70GHz band. Though some overlap is apparent, the basic nomenclature, as detailed in the FCC Bulletin No. 70 July '97 is shown in Table 1.



A digital ident from a programme package carried on the Spanish Hispasat-1 bird @ 30°W. John Locker.



Dean Rogers (SE2) snapped the opening transmissions on Thor-2 @



3) An Intelsat K NTSC feed into Furone.







John Locker caught this live transmission from MIR via

COMPETITION

SPECIAL

## Frequency &

Now to those AIP amendments that Martin sent, as I've already mentioned. Starting with aerodromes. Northolt route Whiskey is withdrawn. Odiham's control is linked to Farnborough's radar frequency but Odiham itself has a Flight Information Service (on the old Odiham Approach

**Operational News** 

Controlled airspace. London Gatwick has a frequency change to 134.125 (was 129.075MHz) for KENET, Seaford and Southampton

frequency).

SIDs. In the North Sea, east abeam of Edinburgh, the TUBOT reporting point (on UL7) has been removed. New point CUTEL is close by. Route UR23 now goes via CUTEL and GIRDO (at the Upper Information Region international boundary) instead of

TUBOT and the now-withdrawn

GORDO

Of the Danger Areas, D149
Chattenden has been replaced by a small arms range. It would still be safer to give it a wide berth and I'll illustrate my point. During the Gulf War, jet-engined Tomahawk cruise missiles penetrated enemy territory and followed known roads

in order to navigate to their targets. When the enemy realised this, they lay in the road and, with rifles, shot the missiles down as they flew overhead. Remember the new issue of the danger area chart is now out (ENR 6-5-1-1 and ENR 6-5-2-1, see Airband

Factsheet for supplier).

# Airband

BADADCAST PAGLECT

'm writing this during Winter in March (well, that's the scene outside the window!). You'll be reading this with spring well underway (I hope) and the promise of aeronautical activities ahead. I hope to try two new aircraft types this summer, visit two new airports and (briefly) a country to which I've never previously been.

#### **Balloons & Airships**

Thanks to John Griffiths, our 'Scanning' columnist, for bringing to my attention a request for airship frequencies (March *SWM* page 58) from **Gordon Howe** (Prenton). Apart from the company frequency that John gave in his column, balloons and airships are controlled on the same channels as all other traffic. This makes sense, after all, they share the same airspace!

Balloons, hang gliders and possibly some small airships also have a frequency intended for co-ordinating with ground retrieval crews. Balloons in particular can't double back to their starting point, they go where the wind takes them! The art of ballooning is to find a height at which the wind is blowing in a favourable direction. Altitude wind is invariably different in direction to surface wind.

So, 129.9 was available but 122.475 should replace it in the UK; European balloonists are given 122.25MHz. Some small airships are hot-air balloons with engines. I don't know how often these unusual craft need to transmit on the balloon-to-ground frequency.

#### **ACARS**

This stands for Aircraft Communications Addressing and Reporting System. Like amateur packet radio, it sends quick bursts of data (in this case, between aircraft and ground). Data can be received on a printer in the cockpit (see the accident report in February's 'Airband').

Now, a reader with a KT postcode has written in with some inside information. I've decided not to reveal the reader's name as I suspect that the person involved is closely associated with an airline and I don't want to cause any trouble with the employer!

Summarising some of this information, the ACARS ground network is operated by an organisation on behalf of all airlines. A failure can thus affect all subscribing users.

I've noticed that all technology can be used to advantage or, alternatively, inappropriately. This is nothing new, I'm sure that Nobel (as in prize) would agree with me following the purposes to which his development of explosives were put to.

Well, with ACARS, airlines needn't calculate final load figures at the gate. They can be sent on by data link whilst the aircraft is still taxiing to the runway.

My parents went on a short flight last autumn and the take-off queue was chaotic. Our reader asks us to think about what happens when it's our turn to take off at last, only for us to discover that the final figures still haven't been received. We

couldn't calculate at what speed to rotate, etc., unless we knew the actual aircraft weight.

I'm not sure why airborne printers are noisy, as reported by our reader. Are inkjet and thermal printers unsuitable in rarified air?

Anyway, one solution is noise-cancelling headsets. They pick up ambient noise, turn it 180° out of phase, then mix some of it in with the radio or intercom signal. This reduces the background noise as heard by the pilot, providing both earphones are worn. I'm one of those with the bad habit of slipping one earpiece back so as to hear the other crew speak directly!

Some of these headsets, though, need batteries. An airline the size of British Airways could consume 10 000 batteries a week. Also, you rely on your battery remaining in good condition throughout the flight!

I should point out that ACARS only works on v.h.f. at present. Our reader is among the many who hope that satellite communications will replace h.f. on distant routes (e.g. over the North Atlantic) making the pilot's life easier and enabling wider coverage by ACARS.

I'm also asked if commercial (hobbyist) ACARS receivers can select which messages they print out, either by airline or even by airline and airport to which the message is addressed. There is no technical difficulty about achieving this but I don't have sufficient details about commercial software to know if the facility is actually provided.

More generally on the subject of v.h.f., our reader notes the introduction of 8.33kHz channel spacing in part of the communications band. I'm asked if the necessary receiver bandwidth will be too restrictive to allow reception of co-channel offset relays.

Well, I don't know of a proposal for such relays on channels where so little bandwidth is available. It would be possible for receivers automatically to switch in wider filters when operated on part of the band not subject to narrow spacing. We'll have to wait and see.

#### **Local News**

We depart for Sheffield where **Andrew Green** tells me that Air UK (I think that's the same as KLM now) operated to Amsterdam for the first time (in February). This was Sheffield's first passenger flight.

Departure was runway 28, ahead to 1500ft, track to Upton. As this is outside controlled airspace (apart from the Aerodrome Traffic Zone) I don't imagine an SID will be promulgated. I'm not sure which Upton was intended (there is more than one) but there's a built-up area and high ground to the west so a sharp about-turn towards Worksop must have been made.

Our next sector, into Luton, will pass overhead **B.F. Westwood** when 7nm from the 08 threshold. In fact, this is Dagnall, a village in the Luton zone just right of the centreline. The Compton 1B SID also comes close to Dagnall and it's hard to see how any new departure could get any nearer. Daventry SiDs off 26 make a sharp 270° left turn and close to just less than 5nm of Dagnall.

Also from 26, the Compton and Dover SIDs turns towards Henton when approximately over Markyate and pass almost 2nm south of Dagnall above 1500ft altitude (Dagnall is itself at about 300ft). I'm not aware of any new SID for Luton.

BFW also asks about radar headings. The controller tells the pilot which compass heading to fly and then watches the actual track on radar. If wind causes drift away from the track that the controller requires then a new radar heading is issued and the process repeated by the ever-watchful radar controller.

#### Information Sources

Thanks again to **Martin Sutton** (CAA) who kindly keeps us informed with the ever-useful amendments to the *Aeronautical* 



Fly Baby 1A. Christine Mlynek

FERTURE

Information Publication (AIP). This is the official document by which the state promulgates all you need to know to fly in its airspace. For example, it describes the airways, routes and all frequencies for civil purposes. Every licensed aerodrome is listed. Also included are rules of the air, etc.

I don't recommend you buy one, though, as it will set you back something like the price of a scanning receiver! Then there's the amendment service, since changes occur all the time. Remember, each state has its own AIP and the one I'm referring to only covers the UK. Older readers will remember it by its original name of UK Air Pilot.

If you really want detailed, official information from this original source then you could try to refer to someone else's copy. Your local aerodrome or flying club/school is bound to possess one. Do ask courteously, if you show a genuine interest then you're likely to be allowed access.

When it comes to having reliable information on your own bookshelf, there are official vendors who supply summaries of AIP information under their own brand names. These are less detailed but far easier to find your way around, as well as being an order of magnitude cheaper!

I've listed the main ones that I know of on my Airband Factsheet. If any vendor provides a product that I haven't listed then please get in touch (or, better, send a review sample).

To obtain the Factsheet, send a reply-paid self-addressed envelope, capable of holding two A4 sheets, to the Broadstone Editorial Office. There is still some confusion about this despite my saying this nearly every month. For example, a reader in Alfreton sent a request to me for one. I repeat that I can't oblige, for the simple reason that I don't have a photocopier!

I don't usually recommend 'third party' frequency lists as



Swallow Christine Mir.

published with the hobbyist in mind. If the official vendors are second-hand information, and they sell to the public by mail order, then why go for something that might be third-hand? Having said that, there are sometimes advantages in buying certain specialised hobbvist publications especially if they give wider coverage of u.h.f. and military allocations.

If you're starting out, though, I'd buy the appropriate En Route Supplement (for your part of the world) from Aerad (civil) and the RAF (military) and some local radio-navigation charts (Aerad again).

The next three deadlines (for topical information) are May 11, regretted that no direct correspondence is possible.

#### **Abbreviations**

Civil Aviation Authority CAA

ft

high frequency h.f.

kH<sub>2</sub> kilohertz

MH<sub>2</sub> megahertz

nautical miles nm

SID Standard Instrument

Departure

ultra high frequency u.h.f.

very high frequency v.h.f.

June 8 and July 7. Replies always appear in this column and it is

# **VIATION**

**VISITOR CENTRE MAIN TERMINAL BIRMINGHAM** INTERNATIONAL AIRPORT B26 3QJ

TEL: 0121-782 2112 FAX: 0121-782 6423

E-mail: aviation.hobby.centre@zetnet.co.uk Website: www.users.zetnet.co.uk/hobbyctr



AVIATION VIDEOS - PLANE FOOTBALL CRAZY - see aircraft such as Martinair B747 + MD-11, Corsair B747, Czech IL-62 and TU154s plus lots lots more when visiting fans arrived at BHX in June for one of the biggest football events held at Villa Park. 90 Minutes Plus

Extra Time of aircraft action!

Price: £16.99 + £1 P&P.



FIVE DAYS IN MAY -BIRMINGHAM INTERNA-TIONAL AIRPORT - a video 'diary' including the aircraft that visited BHX for the Western European conference including German AF VFW614 and A310 Airbus, Polish AF YAK40, Slovak & Czech TU154s

as well as various Military and private exec jets. Also features BHX's regular 'traffic'. The best of the five days compressed into a 2 hour action video.

Price: £14.99 + £1 P&P.



ON THE FLIGHTDECK **VOLUME ONE -** Five varied flights including overhead join and landing at Welshpool in a Cessna 152. An approach and landing at Prague in a CSA B737-500. Larnaca-Beirut-Larnaca great aerial footage of Beirut and its airport from a Cherokee Archer II.

Price: £14.95 + £1 P&P.



HONG KONG '96 A 2 hour all action video. Includes footage of aircraft making the last minute 45 degree turn onto finals into Kai Tak. See aircraft such as B747, B757 and B777 plus Airbuses A300, A310 Cathay, ANA, Air China, Dragonair, JAL, Mandarin, Thai plus assorted freighters such as UPS, Polar, Atlas etc. With ATC.

Price: £16.99 + £1 P&P.

We accept Visa, Access, Switch, Visa Delta. Cheques, Postal Orders and Cash of course! And we are open 7 days a week 8am - 7pm LOOK FORWARD TO HEARING FROM YOU.

Why not send for our free Mail Order Catalogue full of Aviation Books, Videos, Scanners, Antennas, Maps & Charts. ★ Now in stock ★ Issue 6 of our UK Pocket VHF/UHF Frequency Guide at \$3.95 + 50p P&P. One of the originals and still the best. Lists all UK airfields in alphabetical order and has a full numerical order frequency listing. Now includes relevant HF frequency listings PLUS lots of other useful information

THE AIRBAND JARGON BOOK - Explains what exactly is being said and the instructions being given over your airband radio between ATC and the aircraft. Price: &6.95 post free.

#### West Freugh

Andy A. writes to me regarding the activities at the airfield at West Freugh just south of Stranraer in Scotland. This base is under the control of the Defence Evaluation and Research Agency and apart from one based Jetstream, has no other resident aircraft. A selection of different aircraft types, temporarily deploy here to use the Luce Bay range and the adjacent Danger areas. One of the main tasks of these trials aircraft is the testing of new air launched weapons. In the past there were rumours of stealth aircraft being based at both West Freugh and Machrihanish for test purposes, whilst I suppose this was possible I shall still remain a sceptic until more positive evidence of this

Andy comments that, local news reports have suggested for some time that this airfield may be targeted for closure in the future. With that in mind, he also notes that they appear to have two brand new crash trucks worth a considerable amount of money. This may therefore indicate that closure is not as imminent as the local papers would suggest! Are there any readers in the Stranraer area who can enlighten us? A few local frequencies to note: West Freugh Tower 122.55 and 337.925, Approach 130.05 and 260.025, Radar 130.725 and 259.0. Luce Bay Range, 358.825 and 376.525.

emerges

y thanks go to Carl who offers a solution to the question of the Hercules formations, posed in March's 'MilAir'. He suggests that these C-130s probably contain paratroopers who are often deployed as part of larger exercises. To simulate a real mission they take off and remain airborne for about three hours before making a pass over the drop zone and deploying their cargo.

One specific mission in mid January was Exercise Lanyard, which took place on Salisbury Plain. Five, C-130s took off from Lyneham and then split into two formations of three and two aircraft. The three ship then headed Northeast and flew across Fast Anglia to Blakeney Point in Norfolk where they where noted by Carl. The aircraft used the callsign LEOPARD FORMATION with Marham Radar on frequency 362.75, and the lead aircraft also used the callsign GATEPOST for other communications. It is interesting to note that Carl reports that the formation used the frequency 123.1 for air-to-air contact. This is a NATO Search and Rescue frequency and is normally used paired with the NATO u.h.f. SAR frequency 282.8.

By coincidence, a second Karl has also sent me an E-mail regarding these formations. He was fortunate to visit Lyneham in March of last year and flew on a Hercules mission. He asked about these formations and it was explained that they were missions designed for low level formation flying and navigation training. The aircraft climb to a normal transit altitude when leaving Lyneham and then descend to low level for training in the prescribed low fly areas.

Incidentally, if anyone wants to listen in to exercises on Salisbury Plain, the primary frequencies to try are 122.75 and 282.25. It is best to listen in when you are aware that the military Danger areas are active, as there can be long periods with no traffic on these frequencies.

#### Manston

A further newspaper cutting from JP in Kent tells us of changes to the airfield at Manston. The members of the RAF Manston History Club are to move their collection of military memorabilia to a new site in the near future. The forthcoming withdrawal of the RAF from Manston has meant that their current premises may no longer be available. This will not be the first time they have had to change premises and whilst the move will be awkward, in the long run it may be fortunate. The club is to move to the old transport building, which is close to the Spitfire and Hurricane Memorial museum. When I said it was fortunate, it now means that this larger building will be able to house their Gloster Meteor NF.11, which would not fit into their current premises. The club hopes that the new premises will be open by Easter and anyone with an interest in the historical side of aviation should find a visit most informative.

#### Mildenhall

As there had been no further news on the alleged closure of Mildenhall after the Air Fete, I decided to investigate myself and went direct to source. A call to the base has now given me some positive information. Although there is ongoing airfield maintenance planned for this year, as far as they are aware the airfield is not to close. So for those of you who were thinking of a trip to Mildenhall during the summer, it looks as though it's operations as normal. Incidentally, if you who intend to visit the airfield in the days before the Air Fete to watch the show arrivals, it may be worth keeping an eye on Lakenheath. I understand that Lakenheath may possibly have some interesting aircraft on delivery, passing through during that week.

#### Air Defence Radar

This month I shall start to review some of the information that you kindly sent in regarding ADR. An anonymous reader has sent in information, which relates to changes at Boulmer. RAF Boulmer turned off its radar for the last time in September and ended 45 years of Air Defence Radar operations at this site. The Type 91 radar has now been removed from the site and has been re-deployed for use somewhere else within NATO. All is not lost though, as a new Type 93 radar system, has been installed on a hill at Brizlee Wood, which is near the town of Alnwick. By my guess this would place it about 7km west of RAF Boulmer. According to my correspondent, the white radome is illuminated at night and is visible for some distance on a clear evening.

Also unveiled during 1997, was Boulmers new Mobile Air Defence Radar unit. This new system is an AR327 Commander system, (Type 101), which provides digital 3-D screening and automated tracking of aircraft. Whilst controlled from Boulmer this new system is normally located at Brunton airfield when not on mobile operations. Operated by the reformed Number 1 Air Control Centre, this new system cannot only be deployed within the UK, but can be mobilised anywhere in the world within 72 hours.

#### **Airband Antennas**

K.M. from Nottingham asks if any of our readers know of a source of ex military v.h.f./u.h.f. airband antennas. He has tried various sources but with no luck. He tells me that he currently uses an AIR-44N, but thinks that an ex-military antenna may improve his reception. I know of no such source of second-hand equipment, do any of our readers have any suggestions? Having used an AIR-44 in the past, I found it was quite effective on the airbands and he may do better to stick with this antenna. Perhaps re-locating the antenna to a higher position or using a better quality low loss cable might be an easier solution?



One of the regular visitors to Mildenhall. Seen climbing out on departure is a C-141B Starlifter.

# Info in Orbit

FEATURE | BRORDCAST | PROLECT | SPECIAL | COMPETITION | CISL | REVIEW | BOOKS | SLESS | PROMIC

y apologies to those who had expected to read the feature on the quadrifilar helix antenna which I had planned to include in last month's column. A rush of timely information persuaded me to move it to this month's edition instead.

Antennas are amongst the few items which the weather satellite experimenter can build with a reasonable expectation of early success. This edition includes a look at the main types of antenna, and provides access to construction details supplied by two antenna experimenters who kindly provided d.i.y. instructions for those who want to 'have a go'.




Fig. 2b: NOAA-14 visible-light section enhanced.

#### **Spring WXSATS**

METEOR 3-5 commenced transmitting again on 10 March (on 137.85MHz as scheduled) following a rest period while its orbit precessed across the twilight plane in late February. I heard its first signal at about 1259UTC on 10 March during the first easterly, low elevation pass over Britain after sunrise. The following pass at 1440UTC was high enough to receive a good signal strength, and my first image indicated that its sub-carrier was drifting. The main image - see Fig. 1 - was obtained after setting the software for 'unsynchronous' decoding. People are reporting hearing a tone superimposed on the audible signal, which is causing interference. I finally heard the tone on 12 March.

The ice covering the upper section of the Gulf of Bothnia shows clearly in this image, and close examination reveals that large ice sheets are also in the lower section.

How much the visible-light images from NOAA-14 have improved since December. A number of new readers who started decoding

images during early winter understandably wondered whether settings were not correct with their equipment. Questions about image enhancement were common. During February,




Fig. 3: Iceland NOAA-14 pass on 6 March from Alan Jarvis.




Fig. 1: METEOR 3-5 1443UTC on 10 March.

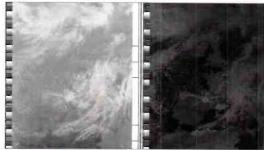


Fig. 2a: NOAA-14 22 February (raw image) from Harry Wagg.

images from NOAA-14's daytime passes were showing a little more land detail in the raw (un-enhanced) images, as seen in **Fig. 2** from **Harry Wagg** of Merseyside.

I did a little mild enhancement of the visible-light section of Harry's NOAA-14 to show just how much detail is present.

As the sun's elevation increased in the north, so Iceland became visible in NOAA visible-light images. **Alan Jarvis** sent an image of Iceland as it peeked through the clouds during the mid-day *NOAA-14* pass on 6 March. Alan describes his antenna as "the copper corkscrew" - which sounds suspiciously like a quadrifilar - see later!

#### SICH-1 & OKEAN-4

SICH-1 has been transmitting images during February and March, after what seems to have been a long absence. I observed a brief transmission on 17 February - too short for inclusion here - but others, particularly people living to the east of Britain, have reported more transmissions. Mark Broddin lives 10km south-east of Antwerp in Belgium, and uses a Timestep receiver and the Windows Prosat software. His antenna is a crossed-dipole mounted on a Yaesu 5400 rotor which he believes gives better results because of the reflector. His next project is to try a crossed Yagi to obtain even better results for low passes of both OKEAN-4 and SICH-1. Mark's image shows the countries around Greece, as seen in this visible-light image. Mark tells me he is also building an h.r.p.t. receiver (for receiving high resolution images), apparently designed by the Dutch group 'De Kunstmaan'.

All the images from SICH-1 and OKEAN-4 that I have seen reported, have been visible-light only. Both satellites carry radarimaging facilities, which is the main reason for their launching, so hopefully we will see further transmissions.

#### **METEOSAT 2nd Generation (MSG)**

The European Space Agency issued a press release on MSG as the deadline for 'Info in Orbit' arrived. The structural and thermal model for the first spacecraft of the MSG programme will be presented to the media at ESA/ESTEC, the European Space Research and Technology Centre in the Netherlands, on Tuesday 24 March 1998 before undergoing thermal testing in the Large Space Simulator test facility.

MSG-1 is scheduled for launch in autumn 2000 and will carry an advanced radiometer and a radiation budget instrument as main payload.

MSG-2 and MSG-3 will then provide continuity of observation and are scheduled for launch in 2002 and 2007.

#### **Satellite Antennas**

Many books have been written on the subject of antennas and the different types available for general monitoring. For those wishing to decode WXSAT telemetry for the purpose of picture production, the choice reduces to those which can receive the right-circularly polarised signals from the *METEOR* and *NOAA* WXSATS. Even so, there are several possibilities, although few are commercially available. For those willing to do some home construction, the choice is wide, and many of the more experimentally minded build and test different types of antenna. Some correspondents have written to me with details of their work, so I am pleased to be able to publish some results. First, particularly for beginners, here is short summary of the types of antenna available. Remember, it is even possible to receive a.p.t. signals on a length of wire while your main antenna is being repaired!

#### **Discone**

This is strictly a wide-band antenna (advertisements claim it can respond to signals on frequencies between about 25 to 1300MHz). In the field of WXSATS, it can only be used for monitoring - hearing - signals. It is quite unsuitable for producing a signal of adequate quality for image production.

#### **Dipole**

A simple dipole consists of two separate but identical wires, connected to a feed - see Fig. 6. If it is for reception of satellite transmissions in the 137MHz band, the dipole should have an overall (combined total) length of 1.145m. In this mode it is being used as a 'half-wave' dipole. When used in the vertical polarisation mode, the dipole should 'hear' the WXSATS, and several nearby non-WXSAT frequencies. Such a simple antenna - although tuned to 137MHz - will hear several satellites using the 150MHz band, hence its value for testing receivers.

The inner ends of each element are connected to the inner and outer conductors of the feeder cable, as shown in the picture. The elements - often made of copper wire - are normally supported by fixing to a long, non-conducting rod. The central section is usually fixed to a support plate. The simplicity of its design makes it ideal for test purposes.

#### **Crossed-dipole**

By combining two simple dipoles with a suitably cut and fitted phasing harness, right-circularly polarised signals from the WXSATS can be received - see **Fig. 7**.

It is normal practice to add a second set of dipoles at a specific distance below the top set - see **Fig. 8**. The lower set are reflectors, designed to improve the overall gain and directivity of the antenna. This is probably the most commonly used antenna for this purpose. The actual receiving dipoles are the top set in the picture.

#### Lindenblad

This unusual design has been successfully used by some WXSAT enthusiasts. It consists of four dipoles spaced around a circle of 0.3

wavelengths diameter, each dipole being tilted out of the plane of the circle, in a clockwise direction (for right-circularly polarised signals). According to the specifications for this type of antenna, its reception characteristics favour lower elevations, so as the satellite rises (and gets nearer - giving an increased signal), the signal level remains fairly constant.

#### A Quadrifilar Helical Antenna (QFH) Project

Bill Sykes G2HCG and Bob Cobey G0HPO sent a copy of their notes for the construction of a quadrifilar helical

antenna. Articles on such antennas have been published in the *Journal of the Remote Imaging Group* (edition 37) by Mark Pepper, and Chris Van Lint (edition 44). The original work on the QFH was apparently done by NASA and was featured in the ARRL (American Radio Relay League) *Antenna Handbook*. Bill and Bob have experimented to produce their own version, together with d.i.y. instructions for those wishing to complete the construction.

Based on the NASA design, the tubing to be used at 137MHz (the WXSAT a.p.t. band) works out to be 19mm. A far more convenient size for use in Britain, is 8mm (which is the size used for microbore central heating pipe) - but it is not just a matter of scaling the dimensions. The successful operation of the antenna depends on a precise relationship between the currents in the two loops of the QFH; this is achieved by making one loop slightly shorter, and the other slightly longer than the calculated resonant length. By connecting the two loops in parallel, a circular pattern can be achieved, and the correct resonance then occurs in each

loop. An incorrect resonance results in a 'double-dip' response, and a 'figure-of-eight' polar diagram, instead of the required circular polarisation. After construction, computer modelling and actual

measurements of the antenna prototype (which was constructed by Bill and Bob) have produced very good results.

The problem of weatherproofing the connections at the top and bottom of the helix was eventually solved after much computer analysis of various options. A piece of PC board was used and this gave good mechanical and electrical connections.

During construction, difficulties were experienced when bending the copper tubing; the use of copper elbows improved the appearance but prevented access by the RG-58 cable. A choke balun solved all the problems, and enabled the construction of the antenna to become straightforward, and its performance to match that of the NASA design.

Finally, if you want a copy of the construction article (three A4 pages) please send me a return-addressed, stamped envelope and secure 50p coin towards the time and cost of copying. The article lists the parts as costing within £15. My thanks to Bill and Bob for providing these detailed instructions, and to Peter Wade of Sevenoaks who wrote to me about his success in building one of these antennas.

My thanks to everyone who forwarded QFH images as a response to my request on the Internet. **Figs. 9** and **10** are just two of many received.

#### **WXSATS Site Update**

One of the most intriguing web sites which I have found during searches is that of 'OKEAN analog':

#### http://meteo.netgate.it/image/okean-analog/

The site carries both visible and radar images from OKEAN-4,




Fig. 4: SICH-1 transmission on 26 February from Mark Broddin.

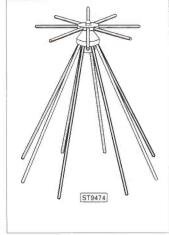


Fig. 5: The discone antenna.

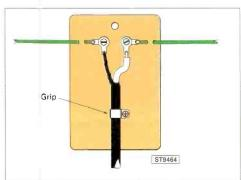


Fig. 6: Dipole connection.

# SATELLITE TIMES

Bringing you much more than just the Clarke Belt Satellite Times is a feature packed monthly journal worth its weight in gold!

Whether your interest is in remote imaging, personal navigation, military, space exploration, scientific, broadcast, or weather satellites, to name just a few of the topics covered within the pages of this authoritative magazine, then *Satellite Times* is a definite for your shack.

Published in the US by Grove Enterprises - of *Monitoring Times* fame - *Satellite Times* has a truly world-wide perspective.

Order yours today and stop missing out!



Subs	
Rates (1 ye	ear, 12 issues)
£38	UK
£43	Europe (Airmail)
£49	Rest of World (Airmail)

TELEPHONE (01202) 659930 TO SUBSCRIBE
TO SATECLITE TIMES

We can also arrange subscriptions to Monitoring Times - call for details.

# Timestep

PROsat II is used by most leading Weather Satellite enthusiasts. They have come to rely on the vastly superior features of PROsat II. Features such as 1,000 frame full screen full colour animate, 3D, direct temperature readout, latitude-longitude overlays and country outlines from NOAA, and Windows export make Timestep products preferred by most serious users. All satellites are catered for including the awkward Japanese GMS and the very infrequent Soviet Okean series. All current SVGA cards are supported. NOAA images contain full resolution visible and infrared data in a stunning 2.4Mb file!

If you really are serious about Weather Satellites, phone or write us now for a colour catalogue and find out why the world's experts including Arthur C. Clarke use and recommend our equipment.

**Timestep** 




PO Box 2001 Newmarket CB8 8QA Tel: 01440 820040 Fax: 01440 820281

Advanced Weather Satellite users will by now have read about our new TRACK II prediction software. Full screen colour graphics and 6 simultaneous satellites are just some of the amazing features. For the ultimate in detail we offer HRPT digital systems with five 1.1km ground sensors, towns and rivers are clearly visible. For everyday use we also have the PDUS digital Meteosat system that takes 2.5km data every 30 minutes. Timestep PDUS colour animate is used several times a day by Anglia Television because of its very high resolution combined with spectacular colour. Forecasters will appreciate temperature calibrated 30 minute interval images.

A full range of separate Antennas, Preamplifiers, Cables, Receivers and accessories are held in stock.

**England** 



# Noise? Forget it!

Clean up your reception with one of these.



CT400: The basic 'magnetic balun'. Fit it into any convenient enclosure if you want to install it outside or use it just as it is if you want it inside! The CT400 can also be used in conjunction with the LWC4 - or any other make of magnetic balun. Fitted at the receiver end of the coax feeder it converts the impedance back to the original 'high'

value. Now you CAN use an ATU and have the best of both worlds proper matching, preselection AND the benefit of a screened down-

A ridiculously low £6.75 + £1 postage. READY-TO-USE.



TU3: The ideal tuner for the SWL! Designed for use with any 'long-wire' antenna, the TU3 employs a special 'mode-switching circuit'. It is a very versatile ATU in a quality all-aluminium (no plastic boxes!) case combining excellent performance with professional appearance.

£54 (Kit price only £44) + £4 postage

NRF2: An effective, yet realistically priced, audio filter for use with any receiver. Just plug it in to your headphone or speaker socket to reduce the hash whistles and splatter that hide your DX! This is a 'passive' device, with no need for batteries! £16.50

+ £1 postage. READY-TO-USE.

#### ELECTRONICS DEPT SW

Middleton Close, Nuthall, Nottingham NG16 1BX Tel/Fax 0115-938 2509 (Callers by appointment only)

Web site: http://purworld.compuserve.com/homepages/radkit SAE WITH ENQUIRIES PLEASE.

#### **North Atlantic Flight Communications**



New version 1.5!

Plot trans Atlantic flights with your HF radio and computer. Enter the flight details and watch in real time as the program plots the flight's progress across the North Atlantic on high resolution charts. From the position reports you receive over the radio the flight path can be updated at each waypoint. The accompanying large book clearly explains all the procedures from filing the flight plan right through to landing at the destination, and describes the radio communications system in depth. It also lists hundreds of flight routings, Selcals and all the relevant frequencies. Comprehensive list of geographical waypoints and ICAO codes are also included. Software on two 3.5" disks requires IBM/PC running Windows 3.1 and 95 with minimum of 8MB RAM. Please state if you require to run it on Windows 95 or 3.1.

Price: £15 + £1.25 UK post. Postage for Europe add £2.25 or £5 airmail to other destinations.



Ask for free catalogue. Allow 14 days delivery

INTERPRODUCTS (S58)
8 Abbot Street, Perth PH2 0EB, Scotland Tel & Fax: 01738 441199

E-mail: interproducts@netmatters.co.uk

THE FIFTH EDITION OF THE UK'S MOST COMPREHENSIVE AND UP TO DATE HE/VHF/UHF AVIATION FREQUENCY DIRECTORY PUBLISHED APR 98 - TEXT & MAPS HAVE BEEN FULLY UPDATED AND EXPANDED HUNDREDS OF ADDITIONS AND AMENDMENTS - ALL THE LATEST AIRBAND INFO INCLUDES ALL THE PAST YEARS UHF CHANGES TO AIRFIELDS AND UKADGE/ADR TOWER - APPROACH - RADAR - GROUND - AIR TO AIR - RANGES - STUDS - ATIS - GCI SQUADRON OPS - AIR REFUELLING - VOLMET - AIRLINE OPS - AFIS - AWACS AIR DEFENCE RADAR (UK/EUROPE) - GROUND OPS - AEROBATIC TEAMS - SAR UK/EUROPEAN CIVIL & MILITARY AREA RADAR - AIRFIELD STUDS (MUCH EXPANDED) SSR SQUAWK CODES - FOUR LETTER AIRFIELD CODES - UK BASED MILITARY UNITS MAPS OF - UK TRANSMITTER SITES AND FREQUENCIES - MILITARY TACAN ROUTES LOW ALTITUDE & AIR REFUELLING AREAS - UK RADAR SECTORS AND FREQUENCIES UK PRIMARY AIRWAYS AND REPORTING POINTS - UK OCEANIC ROUTES AND FREQUENCIES - SUPERSONIC ROUTES - MAJOR WORLD AIR ROUTE HF AREAS - ETC
MILITARY AND CIVIL HF DIRECTORY - INCLUDES MANY DISCRETE FREQUENCIES AND CHANNEL DESIGNATORS - RAF/ROYAL NAVY - WORLDWIDE/NATO MILITARY AIR-ARMS
UN - US MILITARY GLOBAL HF NET - MYSTIC STAR - US NAVY - US COAST GUARD
HURRICANE HUNTERS - VOLMET - SEARCH & RESCUE - SPACE SHUTTLE - MAJOR WORLD
AIR ROUTES - AIRLINE OPS - LONG DISTANCE OPERATIONS CONTROL - DOMESTIC CIVIL HF

UK PRICE £8.95/EIRE & EEC £9.95 INCLUDING P&P

#### CALLSIGN 98

THE FOURTH EDITION OF OUR CIVIL AND MILITARY **AVIATION CALLSIGN DIRECTORY** 

!! NEW !!
PUBLISHED MAR 1998
FULLY UPDATED WITH OVER FULLY UPDATED WITH OVER 3050 ADDITIONS & CHANGES 162 PAGES - A5 SIZE WIRE SPIRAL BOUND OVER 8600 CIVIL & MILITARY AVIATIONS CALLSIGNS

MILITARY DIRECTORY - CALLSIGNS ARE LISTED ALPHABETICALLY AND ALSO BY AIRARM & SQUADRON - INFORMATION INCLUDES: CALLSIGN - AIRCRAFT
TYPE - CODE - OPERATOR/SQUADRON - HOME BASE - REMARKS
CIVIL DIRECTORY - CIVIL CALLSIGNS FROM OVER 180 COUNTRIES ARE
LISTED ALPHABETICALLY AND ALSO BY THREE LETTER AIR TRAFFIC PREFIX
INFORMATION INCLUDES: CALLSIGN - THREE LETTER AIR TRAFFIC PREFIX
AIRLINE OR OPERATOR - COUNTRY OF ORIGIN - REGISTRATION PREFIX

UK PRICE £8.95/EIRE & EEC £9.95 INCLUDING P&P

(SORRY - NO CREDIT CARDS) CHEQUES/EUROCHEQUES/POSTAL ORDERS/PAYABLE TO: PHOTAVIA PRESS/DEPT SW - SUNRISE BREAK CHISELDON FARM - SOUTHDOWN HILL - BRIXHAM **DEVON TQ5 0AE - UK Tel: 01803 855599** 

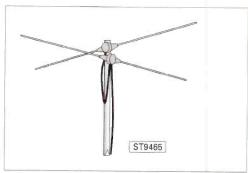


Fig. 7: Single-set crossed dipole.

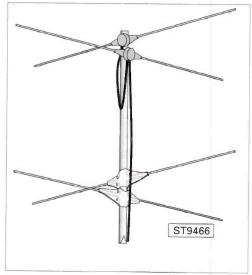


Fig. 8: Standard crossed-dipole.

presumably obtained at this Italian site, but I have been unable to contact the webmaster.

A more comprehensive WXSAT site is that of the R&D Center Scanex homepage at: http://scanex.ss.msu.ru/

The Research and Development Center ScanEx was established in 1989 and works in the field of the development and production of personal ground stations for meteorological and environmental satellites.

The home page provides full access to a space image gallery, a satellite image archive, the ScanEx news board, a user support page, feedback form, and information about personal ground stations. The image gallery contains selected images from NOAA-14, RESURS-(01-3 two instruments), METEOSAT and GOMS from 1997. Access to the archive allows the ordering on payment for Earth surface images of 35m and 150m spatial resolution, received from RESURS-01-3 satellite with ScanER stations. The user support page provides not only a selection of useful WXSAT links, but also the schedule for the transmission of OKEAN-4 images - our new source on the Internet!

The page about 'Personal ground stations' includes hardware and software systems for receiving and decoding data from NOAA (a.p.t. and h.r.p.t.), METEOSAT, GOMS and RESURS spacecraft and I hope to obtain more information on these systems for a future column.

#### **RIG Conference**

This is your final reminder that this year's residential conference of the Remote Imaging Group is held in Newport, south Wales on 1st, 2nd and 3rd May. Subjects to be covered include the GOES satellites, advances in h.r.p.t. systems, home-brew hardware, amongst other WXSAT topics. A number of well-known experts, such as Geoff Perry, will be giving presentations. For last minute information, contact the organiser Dave Cawley on (01440) 820040.

#### **Shuttle**

STS-90 *Columbia* was scheduled for launch on 16 April into a 39° inclination orbit for deployment of *NEUROLAB*, the Space Life Sciences Laboratory.

STS-91 *Discovery* is scheduled for launch on 28 May for the 9th *MIR* docking mission to supply the *Space-Hab* Single-Module.

#### **UHF Shuttle Frequencies**

Ron Parise, WA4SIR, reminds monitors that the following u.h.f. frequencies are available on the shuttle transceiver: 296.8MHz - Used during launch/landing, and EVA (extravehicular activities) 3-way duplex operations. 279.0MHz - Used during EVA for 3-way full duplex communications between suit-1, suit-2, and the orbiter. 259.7MHz - Launch/landing, EVA 3-way duplex operations. 243.0MHz - Standard u.h.f. emergency frequency.

A comprehensive listing of all *Shuttle* flights and payloads, together with associated information is available from me as the *Shuttle Pack*. Please include a £1 and stamped s.a.e. for the A4 booklet

#### **Kepler Elements**

- For a print-out of the latest WXSAT elements, MIR, and the Shuttle (if in orbit), send a stamped addressed envelope and secured 20p coin or separate, extra stamp. Transmission frequencies are given for operating satellites. This data originates from NASA.
- I also send monthly Kepler print-outs to many people. To join the list please send a 'subscription' of £1 (secured, plus four self-addressed, stamped envelopes) for four editions.
- 3) You can have the data as a computer disk file containing recent elements for the WXSATs, and a large file holding elements for thousands of satellites. A print-out is included, identifying NASA catalogue numbers (for the WXSATs, Amateur Radio satellites, and others of general interest), ideal for automatic updating of your tracking software.

WXSAIs, Amateur Radio satellites, and others interest), ideal for automatic updating of your tracking software. Please enclose 50p with your PC-formatted disk and stamped envelope.



Fig. 9: TE-QFH courtesy of Dave Cawley of Timestep.



Fig. 10: QFH.gif picture from Rich Griffiths.



Fig. 11: Columbia under refit before launch.

#### Frequencies

NOAA-14 transmits a.p.t. on 137.62MHz NOAA-12 transmits a.p.t. on 137.50MHz NOAAs transmit beacon data on 137.77 or 136.77MHz METEOR 3-5 uses 137.85MHz OKEAN-4 and SICH-1 use 137.40MHz METEOSAT-6 (geostationary) uses 1.691 and 1.6945GHz for WEFAX MIR uses 143.625MHz for voice.

REVIEW

BACACCAST

FEATURE

# Shackware

PROJECT

COMPETITION

#### The Unmentionable Mentioned

Yes, the Internet. A name bandied almost continuously in the past few years and one which you're probably all heartily sick of, but the continuing requests for help in my mail bag have galvanised me into action, and it's now time to present you with a potted guide to getting online web-wise.

This being SWM however, we can dispense immediately with all that boring 'history of the Internet' rubbish the computer press insists on publishing and press straight on to what the 'net can do for you; provide many, many hours of enjoyment browsing some of the most indepth listening intelligence this side of Short Wave Magazine. access to downloadable archives of the best radio software from around the world (and direct contact with the authors), and discussion forums where you can 'chat' with listeners from around the globe

The Internet is best thought of as simply a big network of computers, some connected via telephone lines, some via hardwired cables, which offers three distinct 'services' to anyone able to connect their machine to the network

elcome to the first of the new bimonthly 'ShackWare' columns, complete with illustrations. Being bimonthly means more space to devote to the occasional illustration where previously, I had to cram my one quarterly page with as much text as possible!

Several hugely interesting missives passed through my letter box recently, one of which was prompted by my discussion of pocket stations in the February column. David Cripps G7IDB (dcripps@dircon.co.uk) penned a comprehensive description of what he calls his "decoding station in a pencil case" and, though lengthy, being bi-monthly affords me the opportunity to publish it's interesting contents in full...

"I was interested in your comment on pocket stations because I'm also trying to get the 'ultimate' pocket station together, and mine is based on the HP200LX. I'm fortunate that I have a 20MB flash card that acts as the A: drive so I'm not so restricted on disk space."

For listeners unfamiliar with flash card technology, it can be thought of as simply another disk drive, though with no moving parts and created from silicon. Flash cards enable palm- and laptop users to gain access to valuable storage without the toll on space and battery power demanded by traditional drives.

"My first piece of software was Scancat Gold (version 6) which I use to upload and download memory channels to my AR8000 scanner, via a homemade RS-232-TTL converter (powered from the HP). Next I got a copy of Hamcomm (version 2.2) which worked well, and I've recently upgraded to Hamcomm 3.1 which also seems to be working fine. JVFax 5.1 is another recent addition (I tried version 7.0 but that kept crashing the system) though I don't seem to be having much luck with 5.1, so I'm looking for version 4.1 mentioned in 'ShackWare'. Both Hamcomm and JVFax are being fed via one of Pervisell's demodulators."

David's problem with JVFAX 7.0 is probably because it supports only VGA and better displays while his HP200LX (a truly excellent machine for this kind of application) offers CGA. However, both versions 5.1 and 4.1 work in CGA. David continues...

"The base radio I use is a Lowe HF-225, although I'm now playing with a Sony SW100 to try and get portable s.s.b. I tried POCSAG decoding with *PD2.03* but unfortunately, this hung my machine. However, I contacted author Peter Baston, who sent me an earlier version (1.02) which, after an initial problem – 1.02 expects a signal on CTS and not the normal DSR, requiring a quick solder blob between pins 5 & 6 within the demodulator – all now works and decodes fine.

"The last addition was to get on the air and TX myself (call sign G7IDB). I sent off to Tigertronics in the states for one of their BayPac Multimode, BP-2M, packet modems. This is a fantastic piece of engineering, built inside the headshell of a 25-pin plug and can be configured as a packet modem for Baycom's packet software or as a demodulator for Hamcomm and JVFax.

"The BP-2M modem interfaces between the HP and an Icom IC24SE for both 2m and 70cm packet operation, which regularly connects to my local DX cluster (GB7DXH) with 5W into a  $\lambda/4$  whip. The only downside to the BayPac is that it only outputs on DSR so I still require the Pervisell demodulator to get a signal on CTS for POCSAG . POCSAG aside, my total portable set-up consists of an Icom IC24SE, Sony SW100, HP200LX, BayPac BP-2M modem, Hamcomm 3.1, JVFax 4.1, PD1.02 and Baycom 1.04 – a whole decoding station in a pencil case!

"To try and get even smaller I'm looking at the Yaesu VX-1R, but can't get my hands on the tiny 3.5mm 4-pole interface it requires, so I'm sticking with the Icom for the time being. True



One of the better sites on the World Wide Web: Marius Rensen's HF-FAX devoted to all things

QRP decoding."

David closes with the challenge: "Has anybody got a smaller station?"

If they have David, I'd certainly like to hear about it! Many thanks for your interesting letter which I hope might act as a 'how-to' for others interested in miniature stations.

Sorry I didn't have space for more letters this time around. Keep your questions and tips coming, but do remember to include a s.s.a.e. for a personal reply.

#### Intel Outside

Perhaps surprisingly, many of you continue to use computers very much outside those created by the almost omnipotent beings who pass under the names of 'Bill Gates' and 'Intel', and while this presents the odd problem for their owners, there is actually some excellent radio-oriented software available for these 'other' machines.

One such is FaxCode from ST enthusiast **Dave Miller**. Dave sent me a copies of his programming efforts last year and I was very impressed. Recently, Dave contacted me again to tell me he'd updated the software, ironed out a bug or two and, in the process, created some very usable ST FAX and RTTY decode software.

"Here's the latest version of the FaxCode ST software [writes Dave]. I was hoping to have the final release ready but there is just one thing I haven't got working yet: the open log file in RTTY mode. If you try it the computer hangs! I have re-written most of the FAX routine which has removed a lot of bugs (some fatal), changed the tuning display to a spectrum type, added a fax status display to the status line, a help page to RTTY mode and made the tuning consistent for all FAX speeds. It's working well – I picked up Kyodo in Singapore for the first time yesterday during testing.

"I haven't quite decided what to do about distributing FaxCode, though I thought I might release it as shareware at about £6 with a free upgrade to Version 2 (to include c.w.) for registered users. I would like to upload it to some Atari FTP sites and I will try to get it in some Atari PD libraries."

FaxCode works with even the most basic ST, copes with IOCs of 288 and 576, drum speeds from 60r.p.m. to 240r.p.m., and offers simple on-line help. At a projected shareware fee of just £6, it's a bargain. Dave acknowledges that he's yet to determine a method of distribution but (the author's permission notwithstanding) I'll be happy to provide the released version to ST owners who send me a s.s.a.e.

For further details (and to show your appreciation of his fine effort), contact Dave Miller at 33 Springfield Park, Twyford, Reading, Berkshire RG10 9JG or E-mail him at davemiller@zetnet.co.uk

## NORTHERN SHORTWAVE

BLACKDYKE RD, KINGSTOWN IND EST., CARLISLE, CUMBRIA CA3 OPJ

Phone/Fax: 01228 590011

David Brown G4KFN

New and used short wave receivers, scanning radios, amateur radio equipment and accessories plus books and magazines.

#### MS-Windows Radio Related Software

Visual Radio £69.00 + £2.50 P&P (if in UK) or Supports. ICOM all models (including the R-8500): JRC NRD-525. NRD-535: KENWOOD all models, RACAL

RS-232 control for MS-Windows with AF spectrum display. dual operation and database

6790/GM: YAESU FT-736, FT-840, FT-900, FT-990, FT-1000, FT-1000MP, FRG-100, FRG-8800; selected AOR radios.

| The control of the

#### LAR COMMUNICATION CENTRE ESTABLISHED 21 YEARS

12 Station Road, Crossgates, Leeds LS15 7JX Tel: 0113-232 8400 Fax: 0113-232 8401

Approved dealers for Kenwood, AOR, Icom, Yaesu and many others. We sell amateur radio equipment, scanners, shortwave receivers, antennas and over 800 accessories. Books, PW and SWM. Our after sales service is second to none.

We are open Mon to Sat 9am to 5pm We have private customer parking.

#### Please mention

### Short Wave Magazine

when replying to advertisements.



#### JAYCEE ELECTRONICS LTD

20 Woodside Way, Glenrothes, Fife, Scotland KY7 5DF Tel: 01592 756962 • Fax No. (01592) 610451

Opening hours: Tues-Fri 9am to 5pm. Sat 9am to 4pm. Closed Sun & Mon.

KENWOOD, YAESU & ICOM APPROVED DEALERS

A good stock of new and secondhand equipment always in stock

VALVES WANTED KT88, PX4, PX25, KT66, KT77.

Must be W. European manufacture to achieve price. Any audio valve considered. Top prices paid, prompt decision and payment. Please ask for our new Wanted List. Visitors, please phone for an appointment,

Billington Export Ltd., Billingshurst, West Sussex RH14 9EZ.

Tel: (01403) 784961 Fax: (01403) 783519

E-mail: BillingtonExportLtd@btinternet.com



# Where You Want To Go Today...

www.chelcom.com

#### THE INTERNATIONAL GROUP FOR **WEATHER SATELLITE ENTHUSIASTS**

#### RIG - THE REMOTE IMAGING GROUP

RIG publishes a quarterly journal containing: Many images from space, some in colour. Orbital elements and satellite predictions. Articles about the interpretation of weather images, equipment construction and software. Helplines to advise beginners. All the news about weather satellites.

RIG supplies (to members only); receivers and hardware at a discount, shareware of relevant programs, images on disk and CD-ROM.

Send for free information pack (UK readers SAE please) to:-RIG-S3B, 34 Ellerton Road, SURBITON, Surrey KT6 7TX, UK

# The Airband Shop

#### MANCHESTER'S PREMIER AVIATION STORE We stock all the enthusiast needs

Scanners, Books, Models, Videos, Charts, Apparel, Software and more. Send £1.00 (no coins please) for our illustrated catalogue or visit our web site at: www.flightdeck.co.uk

Flightdeck, Dept SW, 192 Wilmslow Road Heald Green, Cheadle, Cheshire SK8 3BH Tel: 0161-499 9350. Fax: 0161-499 9349 E-mail: FlightDek@aol.com

The BIOS Companion Those weird settings explained, plus lots of data for PC troubleshooters. Covers the PC, Memory Management, Performance, Expansion Cards, Bus Types, Standard and Advanced CMOS set up, advanced chipset set up, power management, plug and play/PCI, Nasty Noises, error messages, POST codes (100+ pages!) and more. 420+ pages. **Special offer £15** + £2.50 P&P for readers of *SWM* (normal retail £25). Now used by Unicore, Award Software and MR! "Invaluable . . . " *Jerry Pournelle*, Byte, Oct '96.

The Hard Disk Database A quick reference for when the CMOS dies, or identifying drives at rallies! Over 6191 drives (from 260 manufacturers) are listed, with CMOS and jumper settings where obtainable. Also incorporates CD-ROMs, jumper settings of popular expansion cards, printer switches and pinouts. Over 340 pages. **Special offer £15** + £2.50 P&P for readers of *SWM* (normal retail £25). "Invaluable . . ." Jerry Pournelle, Byte, Oct '96.

Electrocution 7c Stonefield Park, Chilbolton SO20 6BL Phone: 0800-731 6894 Mobile: 0410 080666 Web site: www.electrocution.com



Advertisements are expected to conform to rules and standards laid down by the Advertising Standards Authority. Most do. The few that don't we'd like you to write in about.

And if you'd like a copy of these rules for press, poster and cinema advertisements, please send for our booklet. It's free.

The Advertising Standards Authority. We're here to put it right.

ASA Ltd., 2 Torrington Place, London WC1E 7HW

REGULRA NEWS FEATURE (BROROCAST) PROJECT SPECIAL COMPETITION OSL REVIEW BOOKS SUBS PROM

The books listed have been selected as being of special interest to our readers. They are supplied direct to your door. Many titles are overseas in origin.

# Book Store

l	titles are overseas in origin.	
	FREE POST & PACKING ON BOOKS MARKED ②	
	TREE FOST & FACRITO ON BOOKS MARKED	
	LISTENING GUIDES	SCANNERS 2 INTERNATIONAL. Peter Rouse GU1DKD
Я		4th Revision. Peter Rouse
	Airband	SCANNING SECRETS. Mark Francis
	AIR BAND RADIO HANDBOOK 6th Edition. David J. Smith	OK SCANNING DIRECTORY, NEW 6th Edition
ı	AIRBAND RADIO GUIDE 3rd Edition. Graham Duke	AMATEUR RADIO
B	AIRWAVES 98	
	CALLSIGN 98	Amateur Television
8	INTERNATIONAL AIR BAND RADIO HANDBOOK. David J. Smith	AN INTRODUCTION TO AMATEUR TELEVISION.
	3rd Edition. Aircraft Communications Addressing and Reporting System. Ed Flynn80 pages£9.95	Mike Wooding G6IQM & Trevor Brown G8CJS
	VHF/UHF AIRBAND FREQUENCY GUIDE & CALLSIGN GUIDE	THE AMATEUR TV COMPENDIUM. Mike Wooding G6IQM104 pages£3.50
	WORLDWIDE AERONAUTICAL COMMUNICATIONS FREQUENCY DIRECTORY 2nd Edition. Robert E. Eyans	
		Antennas & Transmission Lines
	Datamodes	25 SIMPLE AMATEUR BAND AERIALS BP125. E.M. Noll
	FAX & RTTY WEATHER REPORTS. Philip Mitchell	25 SIMPLE INDOOR AND WINDOW AERIALS BP136. E.M. Noll
	GUIDE TO UTILITY STATIONS. 16th Edition. Joerg Klingenfuss588 pages£35.00	25 SIMPLE SHORT WAVE BROADCAST BAND AERIALS BP132. E.M. Noll
	GUIDE TO WORLDWIDE WEATHERFAX SERVICES. 17th Edition  Joerg Klingenfuss	ALL ABOUT VERTICAL ANTENNAS, W.I. Orr W6SAI & S.D. Cowan W2LX.192 pages. £8.95
	INTERNET RADIO GUIDE. 2nd Edition. Joerg Klingenfuss	ANTENNA EXPERIMENTERS GUIDE (RSGB). Peter Dodd G3LDO
	WEATHER REPORTS FROM RADIO SOURCES. Philip Mitchell32 pages£7.50	ANTENNAS FOR VHF AND UHF BP301. I.D. Poole
	RADIO DATA CODE MANUAL. 15th Edition. Joerg Klingenfuss604 pages£28.00	ANTENNAS & TECHNIQUES FOR LOW BAND DXING (ARRL)394 pages£15.50
	DVT/	ARRL ANTENNA BOOK 18th Edition 1997
	DXTV	ARRL ANTENNA COMPENDIUM Volume One
	DXTV FOR BEGINNERS. Simon Hamer	ARRL ANTENNA COMPENDIUM Volume Two208 pages£10.50 ARRL ANTENNA COMPENDIUM Volume Three. Edited by Jerry Hall K1TD236 pages£10.50
	GUIDE TO DX-TV. Keith Hamer & Garry Smith36 pages£3.95	ARRL ANTENNA COMPENDIUM Volume Four
	GUIDE TO WORLDWIDE TV TEST CARDS	ARRL ANTENNA COMPENDIUM Volume Five
	THIS IS BBC TV - FIRST 30YRS OF TV GRAPHICS. Keith Hamer & Garry Smith.38 pages. £4.95	BEAM ANTENNA HANDBOOK, W.I. Orr W6SAI & S.D. Cowan W2LX268 pages£8.95
	THE FIRST 30 YEARS OF BBC-2. Keith Hamer & Garry Smith	BUILDING & USING BALUNS, Jerry Sevick
	THE STORY OF BBC COLOUR TELEVISION	CUBICAL QUAD ANTENNAS 3rd Edition.
	6.44	William Orr W6SAI and Stuart Cowan W2LX110 pages£8.95
	Frequency Guides	EXPERIMENTAL ANTENNA TOPICS BP278. H.C. Wright70 pages£3.50 G-QRP CLUB ANTENNA HANDBOOK.
	1998 SHORTWAVE FREQUENCY GUIDE. Joerg Klingenfuss584 pages£23.00	Compiled and edited by P. Linsley G3PDL & T. Nicholson KA9WRI/GW0LNQ.155 pages. £7.25
	1998 SUPER FREQUENCY LIST CD-ROM. Joerg Klingenfuss£25.00	HF ANTENNA COLLECTION (RSGB). Edited by Erwin David G4LQI233 pages£10.99
	FERRELL'S CONFIDENTIAL FREQUENCY LIST 10th Edition	HF ANTENNAS FOR ALL LOCATIONS (RSGB). Les Moxon G6XN322 pages£14.65
	PASSPORT TO WORLD BAND RADIO 1998	MORE OUT OF THIN AIR (PWP)
	RADIO LISTENERS GUIDE 1998	PRACTICAL ANTENNA HANDBOOK 2nd Edition. Joseph J. Carr
	SHORTWAVE INTERNATIONAL FREQUENCY GUIDE	PRACTICAL WIRE ANTENNAS RSGB. John Heys G3BDQ100 pages£8.95
	VHF-UHF SCANNING FREQUENCY GUIDE. Bill Laver	RADIO AMATEUR ANTENNA HANDBOOK, W.I. On W6SAI & S.D. Cowan W2LX, 188 pages£8.50
	WORLD NADIO TV MANDBOOK 19901000	RECEIVING ANTENNA HANDBOOK. Joe Carr189 pages£17.50 SIMPLE, LOW-COST WIRE ANTENNAS FOR RADIO AMATEURS.
	General	W.I. Orr W6SAI & S.D. Cowan W2LX
	EAVESDROPPING ON THE BRITISH MILITARY. Michael Cannon	W1FB'S ANTENNA NOTEBOOK (ARRL). Doug DeMaw W1FB123 pages£7.50
	FROM INTERNATIONAL WATERS (60 YRS OF OFFSHORE BROADCASTING).	D. J. W. DAEL
	Mike Leonard	Beginners (inc RAE)
	GETTING ON TRACK WITH APRS. Stan Horzepa WA1LOU	AMATEUR RADIO FOR BEGINNERS (RSGB). Victor Brand G3JNB65 pages£3.50
	POP WENT THE PIRATES. Keith Skues	AN INTRODUCTION TO AMATEUR RADIO - NEW EDITION, Ian Poole G3YWX 150 pages£4.99
	SHORT WAVE RADIO LISTENING FOR BEGINNERS	BASIC RADIO PRINCIPLES & TECHNOLOGY. Ian Poole G3YWX262 pages£14.99 BASIC RADIO & ELECTRONIC CALCULATIONS. Ray Petri G0OAT160 pages£13.95
	SHORTWAVE RECEIVERS PAST & PRESENT (NEW 3RD EDITION)	AN RAE STUDENTS NOTEBOOK. Bob Griffiths G7NHB
	SHORTWAVE LISTENER'S GUIDE. lan Poole	HOW TO PASS THE RADIO AMATEURS' EXAMINATION (RSGB)
	Hank Bennett, Harry Helms & David Hardy321 pages£21.95	Clive Smith G4FZH and George Benbow G3HB
		PRACTICAL RECEIVERS FOR BEGINNERS (RSGB). John Case GW4HWR.165 pages. £12.50
	Marine Marine	THE NOVICE RADIO AMATEURS EXAMINATION HANDBOOK (BP375)
	GMDSS EDITIONS MARINE SSB OPERATION. Michael Gale96 pages£11.95	lan Poole G3YWX
	GMDSS EDITIONS MARINE VHF OPERATION, Michael Gale	THE RADIO AMATEURS' QUESTION & ANSWER REFERENCE MANUAL.  Fifth Edition. Ray Petri GOOAT
	GMDSS FOR SMALL CRAFT. Alan Clemmetsen94 pages£11.95	RADIO AMATEURS EXAMINATION/END OF COURSE TEST PAPERS.
	SCANNING THE MARINE BANDS. F.F. O'Brian	Ray Petri GOOAT104 pages£13.95
	SHORTWAVE MARITIME COMMUNICATIONS, B. E. Richardson	TADIO CONTROLLO TALABOOT TO DO TALABOOT TO DO TO
	SIMPLE GPS NAVIGATION. Mik Chinery	
		THE NOVICE LICENCE STUDENT'S NOTEBOOK. John Case GW4HWR. 124 pages£5.00
	Satellite	SHORTWAVE RADIO LISTENING FOR BEGINNERS, Anita Louise McCormick KA8KGI 176 pages£13.95
	AN INTRODUCTION TO SATELLITE COMMUNICATIONS BP326.F. A. Wilson230 pages£5.95	TRAINING FOR THE NOVICE LICENCE A MANUAL FOR THE INSTRUCTOR (RSGB)  John Case GW4HWR101 pages£6.75
	ARRL SATELLITE ANTHOLOGY 4th Edition	W1FB'S HELP FOR NEW HAMS (ARRL). Doug DeMaw W1FB155 pages£8.95
	NEWNES GUIDE TO SATELLITE TV. Derek Stephenson	YOUR FIRST AMATEUR STATION. (RSGB) Colin Redwood G6MXL 120 pages£5.75
	NEWNES SATELLITE COMMUNICATIONS POCKET BOOK. James Wood.220 pages. £12.99 SATELLITE BOOK - A Complete Guide to Satellite TV Theory and Practice	
	John Breeds	Callbooks
	SATELLITE EXPERIMENTER'S HANDBOOK 2nd Edition.	BSGB CALL SEEKER 98 (CD-ROM for Windows '95)£13.50
	Martin Davidoff K2UBC313 pages£15.50	RSGB YEARBOOK 1998 EDITION, Edited by Brett Rider G4FLQ512 pages. £13.50
	SATELLITE PROJECTS HANDBOOK. Lawrence Harris	
	SATELLITE TELEVISION. A layman's guide. Peter Pearson	
	WEATHER SATELLITE HANDBOOK, 5th Edition. Dr Ralph E. Taggart WB8DQT 192 pages£15.50	
	WRTH SATELLITE BROADCASTING GUIDE, 1997 Edition, Bart Kuperus 366 pages £18.95	

115 pages, ...£5.99

.72 pages. ...£2.95

.102 pages. ...£3.99 .156 pages....£6.99

ACCESS 95 ONE STEP AT A TIME BP408.

AN INTRODUCTION TO COMPUTER COMMUNICATIONS BP177, R.A. Penfold.

ELECTRONIC PROJECTS FOR YOUR PC BP320. R.A.Penfold. E-MAIL ON THE INTERNET. BP420

WRTH SATELLITE BROADCASTING GUIDE. 1997 Edition. Bart Kuperus366 pages. ..£18.95

(01202) 659930

OR USE THE ORDER FORM ON PAGE 99 Please note: Cash not accepted with mail orders.









SUBS

.163 pages. ...£8.85

431 pages. ...£5.95

214 pages. ...£4.95

...326 pages. .£15.95

210 pages. £12.95

.89 pages. ...£3.99

.92 pages. ...£3.95

.439 pages. £13.95

136 pages. ...£4.99

.104 pages, ...£3.99

.84 pages....£3.99

.314 pages. .£15.50

.195 pages. ...£7.50

.260 pages. ...£8.95

.242 pages. ...£5.95

249 pages....£3.95

.327 pages. ...£5.99

405 pages. .£23.95

.256 pages. £11.50

.320 pages .£15.50

.140 pages. .£19.95

.476 pages. .£24.95

.178 pages....£5.95

.... 106 pages.....£3.95

.66 pages....£2.50

..92 pages....£2.95

..92 pages....£3.95

.312 pages. £19.95

.350 pages. .£21.95

475 pages. £10.50

.60 pages....£2.95

54 pages....£2.95

42 pages....£2,95

48 pages .....£2.95

44 pages....£2.95

.384 pages. .£10.50

150 pages. .£15.50

.89 pages.

. 182 pages. ..

AN INTRODUCTION TO RADIO WAVE PROPAGATION BP293. J.G. Lee. 116 pages. ..£3.95

G-QRP CLUB CIRCUIT HANDBOOK, Edited by Rev. G. Dobbs G3RJV......96 pages, ...£9.00

# **Trading Post**

Please write clearly in BLOCK CAPITALS - up to a maximum of 30 words plus 12 words for your address, and send it together with your payment of £6.00 (£4.00 subscribers), to Zoë Crabb, Trading Post, Short Wave Magazine, Arrowsmith Court, Station Approach, Broadstone, Dorset BH18 8PW. If an order form is not provided due to space constraints, a form from a previous issue can be used as long as the cornerflash or Subscriber Number is attached as proof of purchase of the magazine. Adverts appear on a first-come-first-served basis. If there is not enough space to feature a Trading Post ad in the issue you request it is automatically entered into the next one. All queries to Zoë Crabb on (01202) 659910. We cannot accept advertisements from traders, or for equipment which is illegal to posses, use or which cannot be licensed in the UK. Please note that SWM are in no way able for any loss incurred as a result of buying or selling via Trading Post.

#### For Sale

50 channel hand-held PRO-70 scanner,

excellent condition, £90 with NiCads and new, boxed, battery pack and charger, instruction manual, v.h.f., Air, amateur, u.h.f., 70cm r/duck antenna, free postage. George on (01443) 437345/436073.

Alinco DX70T TX/RX h.f. and 6m (50MHz) all modes, CTCSS, almost unused (reason) only £495, hence no offers, prefer buyer collects. Tel: Derby (01332) 762684 anytime.

AOR AR2000 scanner, £125. Sony ICF-2001D, s.w./AIR/f.m., £130. Sony ICF-SW30, PLL. £30. Panasonic RF-B40DL, PLL tuning, 27 pre-sets, £55. Tel: Watford 0181-950 3425 evenings and weekends, answer machine daytime.

AOR AR2515 wide band base station

scanner, 5-1500MHz, 2000 memories, full PC control with software and cable, boxed with original bill of sale, and manual, £300. David, York area. Tel: (01904) 652776.

**AOR SDU5000**, Spectrum Display Unit, fitted with EPROM for use with both AOR and Icom receivers, boxed with leads, etc., £495. Peter on (01803) 855544.

AOR7030, boxed, mint, £475. Kenwood R-2000 + v.h.f., boxed, £275. Trio R-1000, excellent, £170. Grundig Satellite 2100 world-wide reception, £150. Sony 77, boxed, £180. Sony 7600G, excellent, s.s.b., £80. Grundig Yacht Boy 230, 16 bands, lots of features, £60. Toshiba 11 bands, boxed, £60. Eddystone 1650, £600. Tel: 0181-813 9193

AR8000, fitted with reaction tune and patch lead, also Opto Scout model 40, v.h.f./u.h.f., both cost £648, selling both for £480, will separate Scout, £230, AR8000, £250, both boxed as new plus instructions. Graham on (01691) 622368 after 6pm.

Computer software RCON V1 and Searchlight for AOR AR3000, etc., both original disks with instructions, Searchlight, £40, RCON, £25. Richard, Oxon. Tel: (01865) 400695.

**Drake R8E receiver**, 100kHz to 30MHz, excellent condition, boxed, including manual, £650. Phil, Derbys. Tel: (01246) 455926 evenings.

**Grundig 6001**, Trio 9R59, Sony world zone, Hallicrafters 5X122A, Panasonic DR49, Eddystone 940, open to offers. Tel: (01268) 710633 or mobile on (0973) 737393.

Hoka Code3 decoder, software and interface, SITOR, Packet, Autospec, DUP-ARQ, Baudot, Twinplex, ASCII, AMTOR, ARQ-5, ARQ-SWE, ARQE, ARQN, ARQE3, ARQ M2 & 4, FEC, PACTOR, Morse, Synop, AAXX-BBXX, £200. Tel: N. Wales (01492) 515240. **Icom R71E general receiver**, u.s.b., l.s.b., RTTY, c.w. a.m. keypad, fac., memories, scan, Howes CTU9 a.t.u., Kenwood filtered e/speaker plus Yupiteru VT-125 airband scanner, headphones, boxed, £600. Buyer collects. Bill, Strathclyde. Tel: (01236) 762473.

**Icom R71E** with remote control, speech f.m. mode, £500. Realistic PRO-2006 scanner, boxed with manual, £100. Momentum MCL1100 decoder with monitor, £100. All items in perfect condition. Carl on (01926) 817141.

Kenwood R-5000 s.w. RX + v.h.f. converter, £555, mint condition. lcom ICR-7000 v.h.f.-u.h.f. receiver, 25MHz to 1999.999, mint, £555. Realistic PRO-2006 400 channel scanner, best ever from Intertan, mint condition, £145. Mike, Great Yarmouth (01493) 854502 evenings or weekends.

**Kenwood TS-940S**, good condition, 500Hz, c.w. filters fitted, £800 o.n.o. Tel: Lichfield (01543) 255992.

Log periodic beam antenna (creative CLP5130-1/2), used indoors only, £80. Also Hitachi V-203F 20MHz twin beam oscilloscope, g.w.o., £90. Tel: N. Yorks (01609) 883222 days.

Lowe HF-150 with manual and p.s.u., good condition, £230 o.n.o. or will swap for desk top scanner of same value, split postage costs for the swap. Colin on (01475) 786831.

Lowe HF-150, v.g.c., manual, IF-150 PC

interface, £170. Xaxero weather FAX for Windows, PC software and interface for h.f. FAX reception, £75. Tel: (01255) 861091.

NRD-515, g.c. receiver, 0.1-30MHz, three filters, excellent condition, c/w matching speaker, boxed with manual, £425 o.n.o. Tel: 0161-283 1689.

Plessey Electronics PR155E receiver with manual, £250 o.n.o., g.w.o., good condition for it's age. John, Lancs. Tel: (01695) 728945.

**PRO-2045 scanner**, 200 channel, hyperscan rotary tuner, as new, boxed, cost £199, sell for, £110 o.n.o. Tel: Malvem (01684) 576989.

Racal RA1772 receiver, complete with operator manual and maintenance manuals, buyer to collect, £550. Tel: Pontypridd (01443) 204180

Racal RA1792 0-30MHz all filters, v.g.c., £975 o.n.o. Watkins-Johnson 373A 0.5-30MHz, v.g.c., £250. Racal RA1772, 0-30MHz, v.g.c., £575. Tel: (01323) 487919.

Signal R535 airband v.h.f., u.h.f. base scanner, leather case, battery pack, mobile whip aerial in original, mint condition, boxed with manual, much sought after receiver, £250 P&P included. Tel: Oxford (01865) 749374.

Six handy hints for the Realistic PR0-25, one step base/mobile switching, direct entry storage into monitor memories, searching tips and more, £5 postal order - (by return) cheque (when cleared). Martin Roberts, 4 Rhiw Bank Terrace, Colwyn Bay LL29 7PW, Tel: (01492) 533817.

**Sony 2001D**, £140. Grundig 206, new, boxed, £25. Saisho 9 band, £6. Steepletone airband plus l.w., m.w., f.m., marine, £15. Tel: (01705) 864213.

Sony CRF-V21 executive world-band receiver, mint condition, boxed, hardly used, original cost £3000, asking, £650 plus carriage and insurance, see *SWM* Jan '91 and Oct '95 for reviews, job redundancy forces sale. Peter Gill, Eastbourne. Tel/FAX: (01323) 646853 anytime.

**Trio R-1000 communications receiver**, 150kHz to 30MHz, a.m., s.s.b., c.w. with AT-1000

a.t.u., v.g.c., £150 o.n.o. D. Buckley G3VLX, 1 Roundel Way, Marden, Kent TN12 9TW, Tel: (01622) 831582

Yupiteru MVT-7100 scanner, boxed, manual, in car charger, mains charger, case, NiCads, a.m., f.m., w.f.m., u.s.b., l.s.b., 1000 memories, £180. Tel: Glasgow 0141-580 0861 or (01505) 349354.

#### Exchange

Bearcat 9000XLT base scanner + £75, excellent performance for Yupiteru MVT-9000 hand-held with manual, etc., or sell, £200. Tel: Skegness 101754 762359.

#### Wanted

All early wireless gear, crystal sets, valves, horn speakers, top prices paid for items made by Marconi, Burndept, Pye, BTH, Gecophone, Ericsson, serious collector, will pay well and collect any area. Jim Taylor G4ERU, 5 Luther Road, Winton, Bournemouth BH9 1LH, Tel/FAX: (01202) 510400.

**Digital world receiver** (AE3905, Philips), should be in good condition, i.e. leather case and boxed, aerial, very good, top price paid. Mr Sunny on (01753) 730579.

Eddystone EC10, EC10 MkII, 870, 870A plus the elusive 960, 890, 930! Please look in your loft now, collection is possible, also scrap sets for spare parts! Peter, Surrey. Tel: (01372) 454381 or (0374) 128170 anytime.

Eddystone model 1002, g.w.o. and condition urgently required to finalise my small collection of Eddystone radios. Jim McGowan, 20 Keats Avenue, Romford, Essex RM3 7AR, Tel: (01708) 340304.

**Kenwood Trio R-820 receiver** in very good condition, prefer with manuals, etc., excellent price paid for right unit. Herman D. Broyles, 16 Clifton Road, Shefford, Beds SG17 5AE, Tel: (01462) 811353.

**To exchange radio stations jingles** and identifications on cassette for same. Peter Riley, 35 Wilfred Street, Derby DE23 8GG.

ORDER FORM PLEASE WRITE IN BLOCK CAPITALS I enclose Cheque/P.O. for £(£4	1.00/£6.00)	
Made payable to PW Publishing Ltd.  Please insert this advertisement IN THE NEXT  AVAILABLE ISSUE OF SHORT WAVE MAGAZINE	FOR SALE/WANTED/EXCHANGE maximum 30 words	
Name		
Address		
Post Code		
Credit Card Details		
Card Number	(30)	
	CONTACT DETAILS maximum 12 words	
S PASSA		
Signature		
Expiry date of card		(12
Subscription Number		

#### SUBSCRIPTION RATES enquire **SHORT WAVE MAGAZINE - 6 MONTHS** for ☐ **£16.50** (UK) airmail rates SHORT WAVE MAGAZINE - 1 YEAR ☐ £30.00 (UK) ☐ £35.00 (Europe) ☐ £38.00 (Rest of World Airsaver) ☐ £45.00 (Rest of World Airmail) ☐ Please Send me my Free SWM Binder (UK Only) SPECIAL JOINT SUBSCRIPTION WITH PRACTICAL **WIRELESS (1 YEAR)** ☐ £50.00 (UK) ☐ £59.00 (Europe Airmail) ☐ £63.00 (Rest of World Airsaver) ☐ £74.00 (Rest of World Airmail) Please start my subscription with the.....issue. **MONITORING TIMES - 1 Year (12 issues)** □ £38 (UK) □ £43 (Europe Airmail) ☐ £49 (Rest of World Airmail) **SATELLITE TIMES - 1 Year (12 issues)** ☐ £38 (UK) ☐ £43 (Europe Airmail) ☐ £49 (Rest of World Airmail) BINDERS ☐ Please send me .....SWM Binders at £6.50 ......£ Postal charges: £1 for one, £2 for two or more (overseas surface) FREE P&P if you order two or more (UK only) ......£ Please send me the following books .....£ .....£ .....£ £....£ Postal charges. UK: £1 for one, £2 for two or more.....£ Overseas: £2.00 per item.....£ **NEW FASTER NEXT DAY SERVICE (UK)** (For orders received before noon) £4.00 ......£

GRAND TOTAL .....£

# Order Form

# FOR ALL MAIL ORDER PURCHASES IN SHORT WAVE MAGAZINE

CREDIT CARD ORDERS TAKEN ON (01202) 659930 between the hours of 9.00am - 5.00pm. Outside these hours your order will be recorded on an answerphone **FAX ORDERS TAKEN ON (01202) 659950** Or please fill in the details ticking the relevant boxes, a photocopy will be acceptable to save you cutting your treasured copy! To: PW Publishing Ltd., FREEPOST, Arrowsmith Court, Station Approach, Broadstone, Dorset BH18 8PW. **PAYMENT DETAILS** Name ......Postcode Telephone No..... I enclose cheque/PO (Payable to PW Publishing Ltd.) Charge to my MasterCard/Visa/Switch/AMEX Card the amount of £ Card No. Valid from.....to....to Signature ......Tel: Issue No: .... Orders are normally despatched by return of post but please allow 28 days for delivery. Prices correct at time of going to press. **Please note**: all payments must be made in Sterling. Cash not accepted. CREDIT CARD ORDERS TAKEN ON (01202) 659930 **FAX ORDERS TAKEN ON (01202) 659950** 

## **STAR BUY**

This month we're giving you the chance to buy a copy of **The UK Scanning Directory - 6th Edition** for £18.50 including P&P.

The UK Scanning Directory covers everything from secret government frequencies down to your local traffic warden! This new edition, which covers 26MHz to 1.8GHz, has been revised throughout and many new frequencies have been added. Its larger format also gives easier reference and it is divided into three parts.

This book remains Britain's largest and best selling scanning directory, the undisputed leader in the field. No other book dares to list so many frequencies and in such great detail. You will not be disappointed!

So, hurry up and order your copy now - offer closes on May 28th.

The Most Comprehensive Frequency List for the UK Covering Everything from the Police to Concorde

Tens of Thousands of Frequencies Listed

The UK Scanning

To order this book, use the order form above or call the Credit Card Hotline on (01202) 659930 and quote SWM4.