



**R** AT THESE FEAT

- RECEIVES 100kHz - 2000MHz
- MULTI MODE RECEPTION AM WFM NFM SSB CW
- 1200 MEMORY CHANNELS
- CHANNEL SCOPE SPECTRUM ANALYSER that allows monitoring of 40 channels at a
- CHANNEL SCOPE PEAK SEARCH During searches you can tune in the strongest signal displayed on the channel scope
- ADVANCED SCANNING FEATURES that allow selection of these types of scanning:

Programmed Scan (up to 10 groups) Programmed Memory Scan Any Memory Scan Mode Scan (not found on many scanners!)

VFO search Dual VFO search Band encursion scan Priority scan Any channel ship scan

USER FRIENDLY FEATURES

Help messages - Personalised Channel names -Memory cloning - Auto memory write scan -Beginner/Expert Mode - Memory Tune Mode

- LARGE CLEAR ILLUMINATED DISPLAY with switchable backlight for easier use at night
- TIMER FUNCTIONS With auto ON/OFF facility
- **BATTERY SAVE FACILITY**
- For extended use SOUELCH CONTROL
- Fully adjustable and switchable squelch control
- STYLISH CABINET WITH LARGE SPEAKER or clear sound quality
- A SUPER SENSITIVE RECEIVER
- DUAL VFOs
- FACILITIES FOR CLONING ANOTHER SET
- **BUILT IN 24 HOUR CLOCK**
- **DISPLAY CONTRAST CONTROL**
- LOW BATTERY ALARM
- SWITCHABLE ATTENUATOR
- SELECTABLE CONTROL BEEP TONE
- KEYPAD LOCK CONTROL



- MAINS DROP IN CHARGER For easy and convenient use
- NICAD BATTERY PACK 4.8V DC 700mAH NiCad battery pack
- BELT CLIP
- CARRYING STRAP
- FLEXIBLE LOW PROFILE **ANTENNA**

#### **SPECIFICATIONS**

Frequency..... 100kHz - 2000MHz Memories ..... 1200

Scan Speed .... 25 ch/sec


Scan Steps ..... Selectable (50Hz - 500kHz) in 20 fixed steps

Triple Superheterodyne Dimensions...57(H) x 150(W) x 25.5(D) .320g Weight.

(with EBP-37N Battery pack)

#### **OPTIONAL EXTRAS**

EBP-33N....Small size 650mAH NiCad...£39.95 EBP-34N....Long life 1200mAH NiCad...£49.95 ESC-29.....Standard Soft Case £7.95 EBC-6 ......Mobile Mounting Bracket .....£12.95 EME-6 .....Earphone.. £10.95



#### STANDARD AX700 mkll

SCANNING RECEIVER WITH PANORAMIC DISPLAY A beautifully engineered radio perfect for home or mobile use. See up to IMHz of Bandwidth at a glance on the large panoramic display plus full information on the channel being monitored.

- 50 904,995MHz
- 100 memories
- 12V or 240V operation with power supply supplied
- Sensitive receiver
- 2W audio output
- 10/12.5/20/25kHz scanning steps
- Price includes power supply



#### YAESU FRG-100

This receiver provides solid coverage from 50kHz to 30MHz with all mode reception of AM, SSB and CW. 50 fully tunable memory channels store frequency, mode and filter selections. The FRG-100 has twin 12 hour and 24 hour programmable clocks with on timer and sleep timer. The set requires 12V DC. New low price £489 £449 FM option available - add £39



**DRAKE SW2** 

A new low cost receiver from this famous American manufacturer with

exceptional sensitivity, selectivity and

dynamic range. A ruggedly built radio that is easily transported with optional carrying handle or vehicle mounted for mobile use.





#### ● 100kHz - 30MHz

- AM/SSB
- 100 memories
- Easy tuning
- Selectable Sideband Synchronous detection
- Dual antenna inputs Long wire short wave
- 12V DC operation

#### JRC NRD 345G

A cracking new receiver aimed at the Broadcast and Shortwave listener. JRC build some of the World's finest receivers and this is no exception. Designed to give clarity and interference free reception.

- AM synchronous detector
- Low noise PLL chip Wide dynamic range
- Sensitive receiver
- Noise blanker RS232 computer I/F
- 100 memories
- Clock/Timer functions
- Supplied complete with AC mains adaptor



DEALERS! for further details contact Phil Jeffery

IN OUR TRADE DEPARTMENT

Phone: Intl (0044) 1705 698113 Fax: Intl (0044) 1705 690626



real time bandscope, twin VFO receiver, and a host of other features, this will be Yupiteru's flagship model in 1997! Note the EU version is especially designated by Yupiteru for the UK and Europe to meet full EMC specifications and is supplied with Yupiteru's own original English handbook.



FM, WFM, SSB, CW, AM Receiver

- Newly designed 'BUSY CATCH SCAN' Wide band coverage with all mode
- receive capability (0.5MHz 1300MHz) • 1000 memory channels with memory name function
- VSC (Voice Scan Control)
- Full computer access capability
- Auto mode and tuning step for
- simplified operation
- 4 AA NiCads or 4.5-16V external power supply

269.00

#### YUPITERU **MVT 7100 EU**

Yupiteru's own EMC version of this popular radio.

- \$30kHz-1650MHz
- AM/FM/WFM/SSB/CW
- 1000 Memories
- C/w NiCads & charger

## AOR AR8000 Still the No.1 seller

- FM, WFM, SSB, CW, AM
- 500kHz-1900MHz
- Computer control Data clone
- 1000 Memories
- C/w NiCads & charger



£299.00

HOW

shipping world wide - fast - for 27 years!

# 690626 **0**1705

- 189 London Road North End
- Portsmouth
   PO2 9AE
- E-MAIL info@nevada.co.uk
- http://www.nevada.co.uk

# Built for Speed The new R11

Test Receiver...

...If there's RF, you'll catch it!

The NEW R11 is a Nearfield FM Test Receiver capable of sweeping 30MHz - 2GHz in less than one second. The R11 can lock onto a 5 watt UHF signal as far away as 500 feet and demodulate the signal through its built-in speaker. A unique feature of the R11 is its ability to determine what band the frequency is transmitting in and display it on its LED indicator. When speed is an issue, reach for the R11 Test Receiver, You won't find a faster nearfield FM test receiver anywhere.

#### **FEATURES**

•Frequency Range: Analog FM, 30MHz - 2GHz (Cellular frequencies blocked)

•Locks onto 5 watt UHF signals as far away as 500 feet

- •Easy to use keypad functions: Frequency Hold, Frequency Skip, Frequency Lockout, and the Shift key feature for Audio Mute, Enable/Disable Lockouts, and Lockout Clear
- Squelch and Volume control knobs
- •LED frequency range indication display
- •Built-in speaker for instant frequency demodulation and headphone jack for earphone audio
- •Interface with the Scout for Reaction Tune
- •TA100S Telescoping whip antenna included
- Built-in NiCad batteries (4 hour discharge) and power supply included



Reaction Tune with Scout using optional CB-RT



OFFOELECTRONI

TEST RECEIVER

Check Out Our Web Site: www.optoelectronics.com

### **CHICELEGIRONIGS®**

INNOVATIVE PRODUCTS FOR A MODERN PLANET 5821 NE 14th Avenue • Ft. Lauderdale, FL • 33334

#### HAYDON COMMUNICATIONS

132 High Street • Edgeware • Middlesex •HA8 7EL Telephone: 0181•951•5781 Fax: 0181•951•5782

#### **WATERS & STANTON ELECTRONICS**

22 Main Road • Hockley •Essex • SS5 4QS Telephone: 01702 206835 Fax: 01702 205843

MADE IN U.S.A.

Vol. 55 ISSUE 10, OCTOBER 1997 ISSN 0037-4261 ON SALE SEPTEMBER 25 Next issue on sale OCTOBER 23 1997

EDITOR: Dick Ganderton, C. Eng., MIEE, G8VFH
ASSISTANT EDITOR: Kevin Nice, BRS95787, G7TZC
NEWS AND PRODUCTION: Zoë Crabb
ART EDITOR: Steve Hunt
PAGE LAYOUTS: Paul Morris, Paul Blachford

EDITORIAL

Arrowsmith Court, Station Approach, Broadstone,

Dorset BH18 8PW

Telephone: (01202) 659910 Facsimile: (01202) 659950

If you wish to send E-mail to anyone at SWM then our Internet domain name is. pwpub.demon.co.uk
Simply add the forename of the person you

Simply add the forename of the person you wish to contact. For example: dick@pwpub.demon.co.uk

**BOOKS & SUBSCRIPTIONS** 

CREDIT CARD ORDERS: Michael Hurst (01202)

(Out-of-hours service by answering machine)

ADVERTISEMENT DEPARTMENT

**ADVERTISEMENT MANAGER: Roger Hall G4TNT** 

Telephone: 0171-731 6222 Façsimile: 0171-384 1031 Mobile: (0585) 851385

ADVERTISEMENT DEPARTMENT (Broadstone ADVERTISING SALES: Chris Steadman MBIM ADVERTISEMENT PRODUCTION: Carol Trevarton ADVERTISEMENT TYPESETTING: Peter Eldrett

Telephone: (01202) 659920 Facsimile: (01202) 659950 © PW PUBLISHING LTD. 1997.

Copyright in all drawings, photographs and articles published in Short Wave Magazine is fully protected and reproduction or imitation in whole or in part is expressly forbidden. All reasonable precautions are taken by Short Wave Magazine to ensure that the advice and data given to our readers is reliable. We cannot, however, guarantee it and we cannot accept legal responsibility for it. Prices are those current as we go to press. Short Wave Magazine, USPS No. 006996, is published monthly for £25 (UK) per year by PW Publishing Ltd., Arrowsmith Court, Station Approach, Broadstone, Dorset BH18 BPW. Second Class Postage paid at South Hackensack. Postmaster: Sen 1 UA address changes to Royal Mail International, c/o Yellowstone International, 2375 Pratt Boulevard, Elk Grove Village, IL 60007-5937.

DISCLAIMER. Short Wave Magazine wishes in no way to either condone, or encourage, listeners to monitor frequencies and services which are prohibited by law. We respectfully refer you all to both the Wireless Telegraphy Act 1949, and the Interception of Communications Act 1985. Some of the products offered for sale in advertisements in this magazine may have been obtained from abroad or from unauthorised sources. Short Wave Magazine advises readers contemplating mail order to enquire whether the products are suitable for use in the UK and have full after-sales back-up available. The Publishers of Short Wave Magazine wish to point out that it is the responsibility of readers to ascertain the legality or otherwise of items offered for sale by advertisers in this magazine.

**Cover Subject** 

John Wilson reviews what promises to be the definitive computer controlled radio.

Photo courtesy of 1com UK Ltd.



# Contents short wave magazine

- 14 How To Beat The Weatherman!
  Philip C. Mitchell
- 20 Oldies But Goodies
  Joe Carr K4IVP
- 33 The Mystery Of The Black Box - Icom IC-PCR1000 Reviewed John Wilson G3PCY
- 42 Timestep's PROsat
  For Windows Reviewed
  Lawrence Harris
- 49 Build a CW Processor -Part 2Robert Penfold
- 69 PROsat For Windows
  Special Offer SAVE £100!



Page 14



Page 7



Page 67


Subscription Offer

Trading Post

## Regular Columns

67	Letters	8
52	LM&S	81
10	MilAir	71
54	Off The Record	85
88	Order Form	91
4	Propagation Extra	66
72	Propagation Forecast	65
58	Rallies	10
8	Satellite TV News	60
11	Scanning	53
78	SSB Utility Listening	56
	52 10 54 88 4 72 58 8	52 LM&S 10 MilAir 54 Off The Record 88 Order Form 4 Propagation Extra 72 Propagation Forecast 58 Rallies 8 Satellite TV News 11 Scanning

October 1997



# Communiqué

#### **Check Out The Check Book**

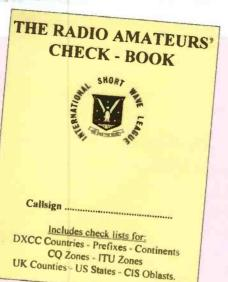
Recently landed on the SWM Newsdesk is the latest International Short Wave League publication, The Radio Amateurs' Check-Book, which is now available. The publication is a useful addition to any shack and allows the user to keep track of all major worked/heard records in one convenient book. Each check list has been designed, where necessary, to enable cross referencing between items worked or heard and related bands.

The Radio Amateurs' Check-Book is printed on good quality A4-sized paper with colour coded pages for quick

reference. It is spiral bound so that it can be folded back on itself to fit easily on the shack desk. The book has stiff card front and back covers and contains 42 pages of detailed, pre-printed check lists for DXCC countries, prefixes, continents, CQ zones, ITU zones, UK countries, US states and much more.

Available exclusively from the ISWL, it costs £4 Sterling, including P&P in the UK and Europe or £4.50 Sterling outside Europe, (postage stamps to the appropriate value of ten IRCs are also acceptable).

The Check-Book will be available from the ISWL Rally Stands, but if you can't wait that long to the next rally you'll be attending, order yours now from: ISWL HQ, 3 Bromyard Drive, Chellaston, Derby DE73 1PF.



first time at Leicester. The provisional price is £19.95 and a full range of optional accessories will be available.

Next, from another progressive American company, comes the new SG 2020 QRP h.f. transceiver based on the very successful Index Laboratories rig. With a provisional price in the region of £700, it is hoped that the first sample will be on display. Also from the USA, Cushcraft Antenna Corporation will supply W&S with first production models of two new super strong multi-band h.f beams, model X6 and X8, offering excellent performance and rugged design.

From Optoelectronics, three new products including the shirt pocket-sized miniature frequency counter priced at £99.95, which will cover frequencies between 10MHz and 1.2GHz. Second is the compact micro d.t.m.f. decoder priced at £89.95 and finally, the all new RTT test receiver, covering frequencies between 30MHz and 2GHz and able to interface with the Scout frequency recorder. Price will be in the region of £369.

In addition to all this, Waters & Stanton will also be displaying new products from ADI, AKD, Ameritron, AOR, Diamond, MFJ, Microset and Watson. So, readers, you can see why it is worth visiting what is claimed to be the largest stand in the main selling hall at Leicester.

#### **RAE Classes**

Gordon L. Adams G3LEQ, Senior Lecturer & Course Organiser, has written with details of Novice and Full Radio Amateurs' Examination Classes for Winter 1997/98. Here goes:

The North Cheshire Radio Club will be holding RAE and NRAE classes starting at the end of September and thereafter weekly at their HQ in the Morley Club, Morley Green, Wilmslow, Cheshire. Candidates may join any Sunday evening from then until the end of November. Details can be obtained from Gordon Adams G3LEQ on (01565) 652652 or FAX on (01562) 634560.

The Warrington Collegiate Institute will also be running an RAE course starting at the end of September and thereafter weekly at the North Campus, Winwick Road, Warrington, Cheshire. Details available from Gordon Adams G3LEQ (see above). The prospectus is also available by telephoning (01925) 494494. Candidates may join on any Thursday evening until the end of November.

#### Leicester's Last!

As most of you will probably be aware, the Leicester Rally held this year on 17-18 October is the last one to be held at Granby Halls. Waters & Stanton Electronics have news of various products which they will be showing.

First seen at Dayton in the Spring of 1997 was the Kachina 505 DSP computer controlled h.f. transceiver, which caused a lot of interest both there and later at Friedrichshafen and will be shown for the



#### Racal Avionics Ltd

In Godfrey's 'Airband' column back in August was a mention that Aerad had come to the end of an era as they had been taken over by Racal Avionics. However, Leith Whittington, General Manager of Racal Avionics Limited, would like to point out that Racal Avionics have undertaken a programme of investment in the Aerad product that will bring it to the development that British Airways would never have brought - they have a different agenda to Racal and differing financial objectives.

Racal's purchase of Aerad was part of a long term development strategy which is to provide integrated services and service packages to the various segments of the aviation community. A navigation data service has been provided for many years, supporting military and civil flight and navigation management systems. This operation has many synergies with the Aerad operation and has similar development and market needs. So, the acquisition of Aerad, therefore, was a natural development.

Racal will be adding more service business either through acquisition or through the development of strategic alliances and have created the Aeronautical Services Group to act as the focal point for these operations.

#### **New Look Kits & Modules**



Maplin's new packaging for its range of electronic project kits and modules.

Maplin has introduced new packaging for its range of electronic project kits and modules. The new packaging has been designed to reflect the quality and diversity of the projects and 'ready to integrate' modules in the Maplin range. It has been developed to make the products more eye-catching and easier to find in the 40 Maplin and three Mondo stores throughout the country.

Current best sellers in the Maplin projects range include those associated with home automation, computing and communications. 'Ready to integrate' modules, which provide innovative solutions for specialist applications, are enormously popular with trade users. Maplin stock modules exclusive to the company, special function modules not readily available elsewhere and industry standard parts such as radio telemetry and display modules.

#### **Simply Digital!**

Everyone has difficulty at some time or another in remembering a telephone number.

#### **Buyers Beware!**

We have been informed of the following by the Eddystone User Group. Around 1983, Eddystone Radio introduced their first microprocessor-controlled I.f.-h.f. communications receiver, the Model 1650. It was built to the highest professional standards and sold in many different versions, including the 1650/6, a special classified version for the British Government. The series went out of production a couple of years ago.

A considerable quantity of 1650/6s has recently found its way onto the surplus market and they are being offered for a fraction of their original cost. This would appear to be an attractive proposition until one discovers that this model is so specialised as to be useless to the amateur. Most of the facilities, i.e. mode selection, bandwidth selection, scanning facility, variable tuning, etc., are missing.

The Eddystone company has been receiving requests for information on converting the set into a standard model. For many reasons, they are unable to do so!

Purchasers of the Model 1650/6 must appreciate that they are buying a collectors' item rather than a general purpose receiver. Conversion is not a possibility for anyone other than a microprocessor expert, and even then it would not be an economic proposition, too many parts are missing!

The asking price for the set is around £300, which is a lot of money for someone to pay for what they think is a bargain and turns out not to be. The 1650 Series costs from around £3500 upwards, plus VAT, only two years ago, and this version is the only 'non-starter'. So, take note, this warning could save people a lot of disappointment.

The Eddystone User Group can be contacted at Eddystone User Group, c/o Graeme Wormald G3GGL, 15 Sabrina Drive, Bewdley, Worcs DY12 2RJ. Tel: (01299) 403372. They provide an excellent forum for owners of all Eddystone products.

Haydon Communications feel that way too, in that customers often have difficulty in remembering their number, so now they have introduced a new number that readers won't be able to forget!

Any reader with a telephone that has alpha numerics on it (letters under the numbers 2-9), can now make use of a new, easy-to-remember number. Simply dial 07000 then type in HAYDON (this number is 429366) on your telephone keypad and you will get straight through to Haydon themselves. It couldn't be easier!

#### New Scanner From Yupiteru

Yupiteru have just announced a new hand-held scanning receiver due for delivery in the UK during November of this year.

The scanner, designated MVT-3300 EU, covers 108 - 170, 300 - 470 and 806 -1000MHz with selectable a.m./f.m. modes, 200 memory channels and selectable scan steps of 6.25, 10, 12.5 and 25kHz.

Inside reports leaked from Yupiteru claim that the receiver has "breathtakingly" good performance. Tentative price for the CE approved EU version is around £189.

Nevada, 189 London Road, North End, Portsmouth, Hants PO2 9AE. Tel: (01705) 662145.



Send your news to Zoë Crabb at the Editorial Offices

# Communiqué

#### **WorldDAB Multiplex**

Anyone with a DAB digital radio receiver in London, Birmingham and Berlin can now tune to one of the foremost news and information radio network in the world. WRN1 has been broadcast as part of the UK's Independent Radio DAB Multiplex run by a consortium led by the UK's GWR Group and Classic FM since 1996. It has proved popular in focus groups run in the UK to discover the likely consumer take-up of DAB Digital Radio.

During the recent Internationale Funkausstellung (IFA '97) in Berlin, WRNI brought together 21 of he world's leading international radio stations in a 24-hour-a-day English language radio network carried on satellite across Europe. Broadcasters as diverse as America's National Public Radio, ABC Radio Australia, Channel Africa, Polish Radio Warsaw and BBC World Service were all to heard on the unique radio network.

"We are delighted to be part of the WorldDAB Multiplex here in Berlin," commented Simon Spanswick, Director of Corporate Affairs at WRN. "With the public launch of DAB Digital Radio here at this important and exciting exhibition, World Radio Network is making sure that international radio broadcasting has a strong foothold in the new digital marketplace. Here, for the first time, international radio stations from every corner of the world are available in CD quality on a range of first generation consumer digital receivers. As the first genuinely new service on UK independent digital radio, we are really giving consumers something out of the ordinary, both here and back in Berlin."

World Radio Network, PO Box 1212, London SW8 2TG. Tel: 0171-896 9007.

#### Variable Response Console

For those of you who have a communications receiver and want to improve the audio, Alpha Delta have introduced their VRC - Variable Response Console.

This is a heavy diecast metal unit measuring 209 x 207 x 155mm and weighing in at 3.6kg. The unit contains a low distortion push-pull amplifier, a ducted port bass reflex enclosure for the 10mm wide-range Pioneer speaker. Other built-in features include an adjustable 12dB bass boost/cut circuit, sampled data switched capacitor audio filter, peak/notch filters and an l.e.d. bargraph reading in dB.



The VRC has been designed to get the best out of communications receivers, whether on a.m., f.m., s.s.b., c.w. or data. The retail price is £229.95 and should be available through your local dealer.

Waters & Stanton Electronics, Spa House, 22 Main Road, Hockley, Essex SS5 4QS. Tel: (01702) 206835.

#### **Progression Award**

An agreement has been signed by The Electronics Examination Board (EEB) and The City & Guilds of London Institute to establish an Awarding Body partnership for the award of National Vocational Qualifications (NVQs) and Scottish Vocational Qualifications (SVQs) in Electrical and Electronics Servicing.

The formal signing of the agreement by the EEB Chairman, Michael Buck and the Director General of City & Guilds, Dr. Nicholas Carey, took place at a special ceremony held at the London office of City & Guilds back in July.

The two organisations have been

associated in the assessment and certification of engineers in the field of electrical and electronics servicing since the early 1950s and currently jointly operate the popular Course 2240, Electronics Servicing. Building on this successful relationship, EEB and City & Guilds are collaborating on the development and implementation of a Progression Award in electrical and electronics servicing.

This award will cover the underpinning knowledge and skill requirements of the new NVQs and SCQs and is designed to update and supersede Course 2240. It is planned to have the Progression Award ready for a September 1998 start date in colleges and training centres.

#### Silent Key - Frank Elliott G4PDZ

The sad news that 'Mr Leicester Show' Frank Elliott G4PDZ had died came to me during my holiday in Wales in the first week of September. It came as quite a shock because I'd been talking to him the day before I started my holiday about the final (final final!) Granby Halls event.

Frank G4PDZ was 68 when he suffered an immediately fatal heart attack on September 3rd. He had known much family tragedy in recent years with the loss of his wife, followed by the death of a daughter. Despite this, he kept a smile and a quiet warmth for everyone he came into contact with. He was also 'unflappable' and scrupulously fair. I often joked that he was so cool, calm and collected that he'd inherited some of 'ice' from the middle of LeICEster!

Many people in the East Midlands will remember Frank from his shop 'Elliott Electronics' and this is how I first met him many years ago. And of course he became famous amongst radio enthusiasts as one of the 'Gentleman In Maroon', wearing the trademark of the Leicester Show organiser's distinctive maroon jackets.

The radio hobby has lost a good friend, but at least Frank knew that the Leicester show will take place at Granby Halls in 1997 and continue at the new venue at Donnington in 1998. My condolences go to Frank's family and especially to his partner and friend Sylvia Grassby for the loss of 'Mr Leicester'.

Rob Mannion G3XFD

3

#### Weekend On The Air

The Bury St. Edmunds Amateur Radio Society are once again indebted to The National Trust at Ickworth House, just outside Bury St. Edmunds, for providing the Society with an excellent venue for their annual Special Event Station, held over the weekend of 9/10th August 1997.

Back in 1995, the Society helped celebrate the National Trust Centenary with GB100NT. In 1996, they operated as GX2TO (the club callsign). This year, **Derek Spender G4DHU**, applied for the callsign GB2NTI and acted as Station Manager.

Chris Brown G0JRM kindly agreed to exhibit some of his collection of vintage wireless receivers and other radio nostalgia in the display cabinets, which lined one side of the Lecture Theatre, which was put at the Society's disposal. Liaison with the National Trust was in the hands of David Riches G0XEG, who happens to be a Volunteer Room Warden at Ickworth House.

Peter Brindley G0HEV. Secretary of Bury St. Edmunds ARS, handled all the publicity, and the National Trust kindly agreed to provide the Society with picture postcards of Ickworth House, which were able to have overprinted with the callsign on the front and the usual details on the reverse.

Finally, the Chairman Kevin
Waterson GIVGI and GOXEG did an
interview for a magazine programme on
BBC Radio Suffolk, so with all that under
control, the society just needed fine
weather and some help in getting the
antennas up!

On the Friday evening, a working party of members assembled to start putting Chris Brown's exhibits in place,

unpack the club transceivers, put a rope from the top floor of the Rotunda and another over a large oak tree for the G5RV antenna, which they intended to use. All tasks completed by the time it was getting dark, having started

before 5.30pm!

Saturday dawned bright and sunny (fortunately!) with temperatures in the eighties, but the Lecture Theatre was cool, and members were soon calling CQ on the FT-100 through the club-built a.t.u.,



but did not reach anywhere near the 100W that the FT-100 can produce. First thought was that they had too much feeder and really needed to move the antenna nearer the transmitter, but they would have to wait until the end of the day when there were no visitors.

The Society also have an FT-102 with matching a.t.u. and other accessories, but the a.t.u. will only cope with unbalanced antennas, so they decided that it might be worth trying to use the G5RV as a centrefed dipole with one side tuned against the earth as they were using  $300\Omega$  twin right through. This in fact loaded well and members were able to work on 80, 40 and 20m, but, regrettably, only around Europe.

In the end, after investigating the home-brew a.t.u., the main cause of

trouble was found - a faulty contact strip on the moving vanes of the first variable capacitor! As it was not the sort of thing that could be replaced quickly, (they had to find one first!), it was not used again over the weekend. The antenna was

> moved on the Saturday evening, which gave more success on the Sunday. In spite of these setbacks, over 100 stations were worked in the end!

> Darren G7SDC and Martin 2EIFZH helped the number of contacts by running a packet station on v.h.f. from a couple of laptop computers and a most impressive home-brew TNC and p.s.u. They even managed to enlist the help of the GB7TDG Sysop - John G4VEL - in getting an 'ad' into the system telling people of

the special event! They worked quite a few stations direct, as well as through the BBS. This evoked quite a bit of interest from the visitors, in spite of l.c.d. screens being difficult to read.

With hindsight, the Bury Society felt that the visitors were more interested in the exhibition of old radios and packet than trying to understand the audio from s.s.b. signals, so when the Society put on another station, they may now consider putting on some SSTV or even FSTV for the public benefit, whilst maintaining the Amateur Radio interest on air with a special event callsign and QSL card.

All in all, it was a good weekend, in spite of a smaller number of contacts. Everyone went home happy, even if hot and tired! The Bury Society would like to say thanks to Property Manager Kate Carver, the House Manager Maria Moffatt, the House Steward Eilidh Taylor and Paul Dickson, the Regional Public Affairs Manager from the National Trust, without whose help and cooperation, the event could not have taken place again this year.

Lastly, thanks to the members who helped plan and set up, pack up and operate. Most members who attended have already asked about next year - but that's another story!

Further information from David Riches G0XEG, 92 Barons Road, Bury St. Edmunds, Suffolk IP33 2LY, Tel: (01284) 701034.



# **Editorial**



The one-day amateur radio rally is one of the highlights in a lot of clubs' annual calendar. It offers them a fixed point at which to aim and at the same time, hopefully, produce some much needed income for their coffers. Both Short Wave Magazine and Practical Wireless attend many rallies up and down the country in an attempt to meet as many of our readers as possible and help promote the hobby generally. Obviously, it is impossible to have a stand at all the rallies that take place each week. The ones that we do attend are carefully selected so as to give us a presence in as many geographical areas of the UK as possible, but still be

practical as far as the logistics are concerned. Over the fifteen or so years that we have been attending rallies, we have made many friends, not just among the 'punters', but the select few who organise the events. This tends to be the same small team, even just one person, in each club, year in, year out. Some of them are remembered by their little eccentricities - roller skating around the site, for instance. Others, perhaps, for the military precision of their operation. Sadly, none of them are getting any younger and many have passed on or had to give up because of severe illness. If you belong to a club that organises a one-day rally, why not offer your services to help with the organisation of the event rather

than waiting to be asked. Perhaps one day you will get to be the one who roller skates around the halls!

As I write this piece I am just about to leave to attend the funeral of the man whose name is synonymous with the Leicester Amateur Radio Show. Frank Elliott G4PDZ was in the final run-up to the last Leicester Show to be held at the Granby Halls when he died. Frank devoted a lot of time and effort to the organisation of what is probably the premier amateur radio show in the UK. He had negotiated for a new venue for the 1998 show - at Donnington Park and was very enthusiastic about it and its possibilities. Nobody is indispensable and, of course, the show must and will go on. But it will not be the same without Frank!

> Dick Ganderton G8VFH

#### Dear Sir

I am a fifteen year old student, currently studying at Corfe Hills School and enjoy reading your magazine very much.

I constructed my receiver which was built from a Maplin Electronics p.c.b. (now unavailable), in conjunction with a Howes AA2 active antenna, for the express purpose of listening to coastal shipping on s.s.b. between 1.8-2.24MHz. I found the article on this subject, published in June 1997, very interesting and helpful.

The big problem still remains that I am not receiving any shipping at all, not even at the busy period at three minutes past the hour. All I seem to be able to receive is a very annoying Morse beacon and German national radio! Even the occasional amateur I receive sounds so distorted I can't make out what is being said.

I would be extremely grateful if anyone could help me as I have spent lots of money on it. Even if this letter does not find way to the pages of your editorial, I would be indebted to you if you or one of your team could help me. Thank you very much for your time and I look forward to hearing from you soon.

A. J. Marshall Wimborne, Dorset

#### Dear Sir

Following the success of our 1997 airband newsletter, it has been decided, due to the tremendous interest in the military field, that a new quarterly, military only, airband magazine will be produced in 1998.

To add to our existing network of UK sources, input from enthusiasts and aviation professionals alike is sought to compile additional data on any aspect of h.f./v.h.f./u.h.f. military airband monitoring, in the air or on the ground.

We are especially keen to extend this coverage to include world-wide airarms, particularly in the form of h.f. news. aircraft/base callsigns, exercises and u.h.f. squadron air-to-air operations/AUX/channel pre-set tie-ups. Military aircraft units and serials relating to airband are also of interest to the publisher.

If you would like further information, please write enclosing a stamped addressed envelope to: Mark G. Thirkettle, Editor, Military Air Scan Network News, MGT Publishing, PO Box 564, Norwich, Norfolk NR7 8DD.



Is there something you want to get off your chest? Do you have a problem fellow readers can solve? If so then drop a line to the Editor.

IF YOUR LETTER IS PUBLISHED YOU WILL RECEIVE A 65 YOUCHER TO SPEND ON ANY SWM SERVICE.

#### Dear Sir

SWM August - Reflection on the AOR AR7030 As previously outlined I have recently reappeared on the wireless scene. My impression of the change in 40 years is the number of knobs now provided on the front of the radio chassis. It seems that the end price is directly proportional to their number.

Mr Wilson and many more of us can remember a much simpler looking wireless, not always with less performance than today. I wonder if the designer of the AR7030 had that in mind when he designed the 'thinkers' wireless.

To my mind, AOR tend to keep you on your mental toes with all their designs.

Ronald Howe Sittingbourne, Kent

#### Dear Sir

With reference to the request for letters on computers used in the shack, my machine is a 486DX2 66MHz. I see no reason for upgrading to an ultra fast Pentium accompanied by Windows 95.

Almost all the best radio related software is written to work from DOS. The best and fastest way to access such programmes is to use a DOS menu. Using such a menu, all your programmes appear on screen on boot up and can be run from a single keystroke.

Writing such a menu is fairly simple after some practice. Basically, the method is to create a subdirectory c:\menu and write a batch file for each programme into it. A file called menu.scrn must also be written to this subdirectory. This is to enable the DOS menu to appear on screen for editing and adding further programmes.

This work can be done from the DOS editor or more easily from a file handling

programme such as Xtree Gold. Windows 3.1 can be run from the DOS menu for use with Windows only programmes.

Regarding the fast Pentium computers, an experiment reported in a past edition of Passport To World Band Radio found that they created more interference on internal radio cards. Users of decoding software, etc., will know that the less interference, the better!

William Tait MMIBJU Loanhead, Midlothian

#### Dear Sir

First to thank you very much for a particularly interesting September issue of Short Wave Magazine, and especially the 'Romanian Summers' article. I am a member of R. Romania International's Listener's Club and I remember Michael Osborn when he was a Section Editor in the British DX Club's monthly journal Communication.

I have some comments to make regarding your letters section. Regarding the letter from John Joint, I was pleased to see that there were some appropriate Editor's comments on the somewhat sarcastic remarks made by this reader. Personally, I think LM&S has an extremely useful and helpful format, especially in relation in MW, Local Radio & Longwave.

In my experience, it is a useful guideline to what one might be able to hear to know the name and the location of these listeners listed in the various charts. This information used in conjunction with the quarterly list of equipment used is an ideal reference.

I agree with the remarks in the letter from Barry Henshall about the printing aspect of the charts. I like his tip about the use of a ruler, and would add to this by recommending the use of a stamp collector's magnifying glass.

Sheila Hughes Morden, Surrey

To help those of you who haven't got a ruler to hand, we've kindly added one on the page in the form of a thin line under each frequency entry. - KN.

#### Dear Sir

Receiver Reviews - Letters Page September 1997 and previous letters.

Why has no one mentioned the AOR AR3030? It beats the FRG-100 and HF-150 all the way to the post. I have just bought one, having traded

r.f. gain control (which should delight John Wilson and his pedestal!), provision for a whip antenna with internal amplifier, a superb a.m. filter - 8.2kHz at -60dB, a superb s.s.b. filter 2.5/3.5kHz, an EEPROM microprocessor, half octave front-end selectivity and a.m. distortion mostly excellent. I could go on, but read the Passport evaluation white paper. At the current price of £499 I vote it the best value on the current market.

Adverse points are that its 3rd order intercept point, at 5kHz, is only 'fair' as is its dynamic range at 5kHz spacing. It has no clock (does it matter?) and the cassette operation is via the squelch control. It has no 'stop' after the kilohertz, which is sometimes a little confusing. I can highly recommend it.

#### Ted Kimber Taunton Somerset

PS. It is far more straightforward to operate than the AR7030 and it has a forward facing speaker.

We reviewed the AOR AR3030 receiver when it first appeared back in January 1994 We will shortly be starting to take a look at some of the older receivers that are still in production. Ed.

#### Dear Sir

Although I spent many years as a telegraphist in the Royal Navy, I am not a 'technical' person and most d.i.y. projects are well over my head. However, by following the guidance given in two fairly recent articles in SWM and using a balun unit supplied by Wellbrook Communications, I succeeded, with no great problems, in erecting a T2FD antenna.

The improvement in reception over my previous 'longwire' is quite marked and I have to thank all of you who put me on the 'right road'

Because my home is in an exposed corner, I found that the whole assembly swayed quite a bit in strong winds and I feared chaffing, so added a support half way along the length. For a modest outlay, this project was well worthwhile and I have no hesitation in recommending the design.

Finally, my thanks to you for putting together an informative magazine and please do not allow John Wilson to stop writing reviews! He has the rare ability to make the complex simple so that even dim wits like me can understand!

#### R. Walker Renfrewshire

I am pleased that you took the plunge and made your T2FD antenna. There is no doubt in my mind that building something for your station, be it an antenna, a filter or even a complete receiver, provides hours of enjoyment, coupled with a great feeling of achievement when the project is finally completed and working. Ed.

#### Dear Dick

Another good read plonked through the door today! With regard to Roger Waldron's query about the supposed Russian transmissions in the Seventies.

Roger is presumably referring to the bane of every amateur's life, that wretched noise known as The Woodpecker. Much to my surprise, I learnt in recent years that it did not emanate from Russia at all - although they may have experimented with their own version but came from our own fair shores, from a site at Orfordness in Suffolk.

The site is now occupied by the BBC World Service and used for more peaceful purposes. I have visited the site and seen photographs of this colossal installation, which was an experimental over-the-horizon (OTH) radar system using spread spectrum techniques between 6-40MHz. It was operated by the Americans and was a failure, hence its withdrawal from this country.

#### 73 de Bob G8JNZ

#### Hi,

I have been an avid reader of SWM and a listener now for a number of years, and I enjoy very much receiving the various data modes.

bought a Hamcomm type interface from Pervisell a couple of years ago and I have great satisfaction from it, which has further developed my interest in packet.

I have recently started to build a 'Baycom' type packet modem as my old 286 Laptop running DOS has finally given up the ghost, and PktMon won't run under Windows 95 on my new Pentium but I have a major problem trying to locate a chip for the modem. I am looking for a TCM3105 IC, which Texas Instruments discontinued in 1996, I was wondering if any readers may have one lying about in their spares box that I may be able to purchase or maybe point me in the direction of a supplier who might still have this part in stock.

Hoping that somone can help and thanks for a great magazine.

#### Matty Cunningham

If any reader can help, please contct the Editorial Offices and your message will be forwarded on to Matty. Ed.

#### Dear Sir

Could I please ask you to make a determined effort to get rid of the awful background on most pages of your otherwise excellent journal. In company with many recent correspondents, I find that the needless-muddy backgrounds and the hideous colour combinations which you use completely spoil my interest in most articles. They also make many features well nigh impossible to read!

After 60 years spent striving for perfection in the Audio, Radio and Video equipment which I use, I find it most unpleasant to put up with a publication whose signal-to-noise ratio approaches unity on the worse pages! Would you put up with that on your radio, I wonder? W. R. Potter

#### Lancs

We do our level-best to make articles appealing, both technically and visually, given the pretty boring subject material of black-boxed radios. We are in a market place which competes with glossy, often wierd, computer and associated technical magazines so we 'throw colour' at some articles to make them look interesting. Sometimes we go a little too far, which I appologise for, but we always listen to complaints and try to keep most people happy. Thank you for taking the trouble to write, us 'Art Bods' need keeping in check you know! If the Editor had told me about your letter sooner, or marked up the page proofs for this issue, I would have slightly changed a couple of the articles this month. Unfortunately the films (quite a long process) have now been made, but I assure you I will be a little less ambitious in the future.

Art Ed

#### **SWM Services**

#### Subscriptions

Subscriptions are available at £30 per annum to UK addresses, £35 in Europe and £38 (Airsaver), £45 (Airmail) overseas. Subscription copies are despatched by accelerated Surface Post outside Europe. Airmail rates for overseas subscriptions can be quoted on request. Joint subscriptions to both Short Wave Magazine and Practical Wireless are available at £50 (UK) £59 (Europe) and £63 (rest of world), £74 (airmail).

#### **Components for SWM Projects**

In general all components used in constructing SWM projects are available from a variety of component suppliers Where special, or difficult to obtain, components are specified, a supplier will be quoted in the article.

The printed circuit boards for SWM projects are available from the SWM PCB Service, Badger Boards, 87 Blackberry Lane, Four Oaks, Sutton Coldfield B74 4IF. Tel: (0956) 374918 (Mon.-Fri.9am-5.30pm).

#### PHOTOCOPIES AND BACK ISSUES

We have a selection of back issues covering the past three years of SWM. If you are looking for an article or review, or whatever that you missed first time around, we can help. If we don't have the whole issue we can always supply a photocopy of the article. Back issues are £2.85 each, photocopies are also £2.85 per article, plus £1.00 for subsequent parts of serial articles.

Binders, each taking one volume are available for £6.50 plus £1 P&P for one binder £2 P&P for two or more, UK or overseas. Please state the year and volume number for which the binder is required. Prices include VAT where appropriate

Orders for back numbers, binders and items from our Book Service should be sent to: PW Publishing Ltd., FREEPOST, Post Sales Department, Arrowsmith Court Station Approach, Broadstone Dorset BH18 8PW, with details of your credit card or a cheque or postal order payable to PW Publishing Ltd. Cheques with overseas orders must be drawn on a London Clearing Bank and in Sterling.

Credit card orders (Access, Mastercard, Eurocard or Visa) are also welcome by telephone to Broadstone (01202) 659930. An answering machine will accept your order out of office hours and during busy periods in the office. You can also FAX an order, giving full details to Broadstone (01202) 659950.

#### **Technical Help**

We regret that due to Editorial time scales, replies to technical queries cannot be given over the telephone. If you require help with problems relating to topics covered by SWM, please write to the Editorial Offices, we will do our best to help and reply by mail.

# Europe

c/o SWM Editorial Offices

# Peter Shore VM Editorial Offices Broadstone Dorset BH18 8PW Better Shore Broadstone Dorset BH18 8PW Bandscan

ew international radio broadcasters rely solely on transmitters in their own country to ensure that listeners have a good signal wherever they are world-wide. Relay agreements allow stations to provide stronger signals than their own transmitters can without making a huge investment in transmitting equipment overseas.

For example, listeners to Swiss Radio International (SRI) outside Europe have for some years benefited from short wave relay agreements with China Radio International and Radio France Internationale. Until now, the Bern-based broadcaster has used its own transmitters in Switzerland to send programmes on short wave to its European audience.

However, SRI is currently reassessing its distribution strategy on a world-wide basis, and has been discussing transmission terms with Deutsche Telekom this summer for short wave facilities at the Julich transmitting station near Cologne.

The Swiss station will use Julich for European transmissions to improve reception, which is currently less than satisfactory from its sites at Schwarzenburg and Lenk in the Swiss countryside. SRI has wanted to construct a new, high-power short wave station in Switzerland for many years, but has fallen foul of environmentalists who will not permit such a broadcasting facility to be built. Look out for the new arrangements in the schedule which comes into effect at the end of this month

Swiss Radio International's strategy work means that it has been unable to take a decision on whether or not to join the major broadcasters in Europe which are taking part in WRN3, the new German-language service from World Radio Network. This new radio service brings together programmes from 11 international stations, including BBC World

Service, Radio Sweden, Radio Budapest and others, in a 24 hour-a-day service using the same concept as the English-language service, WRNI, which has been running successfully since 1993.

WRN3 which came on the air at 1100 on 31 August, is available on Astra in conventional analogue form on the Sky Movies transponder, and via Astra Digital Radio on the ZDF transponder. Listeners outside the Astra satellite footprint can listen live via the Internet, and I understand that there has already been a good response from Germanspeaking surfers of the world wide web from Japan to the United States. Check out the World Radio Network web site at: www.wrn.org

#### Station News

Radio Vlaanderen Internationaal from Brussels faces severe reductions in its output at the end of the month. Arabic- and Spanish-language programmes will cease and both French-and German-language services will be drastically reduced from daily broadcasts to weekends only. English is also affected.

The current six daily broadcasts of Brussels Calling will be cut to five, to be heard at 0830, 1300, 1730, 1830 and 2100UTC. At the same time, the North American Englishlanguage transmissions which have been relayed via Radio Netherlands' relay station on

At the end of August, Radio Netherlands dropped one of the two satellite subcarriers it has used on the Astra satellite for European direct-to-home listeners. The service, on the audio subcarrier at 7.38MHz on transponder 58 of the Astra system (which carries Granada television and the Computer Channel), ended,

although English-language programmes continue to be heard on the subcarrier at 7.56MHz at 1830 to 2025UTC and again at 2330 to 0125UTC daily. In addition, Radio Netherlands is heard via WRN1 on transponder 22 at 0930, 1830 and 2330UTC.

The Voice of Greece is now relayed from Voice of America transmitting stations in the United States. The Greek authorities decided earlier this year to take advantage of a reciprocal arrangement in the agreement governing the provision of two Voice of America relay stations in Greece.

The agreement allows the Greek state radio service to transmit its external service from the United States for as long as the VoA relay stations operate in Greece. The schedule for the US relays is: 0600-0800UTC to the Pacific from Delano on 9.775MHz; 0900-0950UTC to Australia from Delano on 9.775MHz; 1200-1350UTC to Canada via Greenville on 9.59MHz; 1830-2200UTC to Canada via Delano on 11.73MHz and to Latin America via Greenville on 17.745MHz.

The Voice of the Mediterranean broadcasts from Malta via transmitters in at Deutsche Telekom's Julich station in Germany every day at 1900 for an hour on 9.765 and 12.06MHz. The station also broadcasts to the Far East and Australia in English on Sunday at 0200 for 90 minutes on 15.55 and 17.57MHz, followed by a 90 minute programme in Maltese on the same frequencies.

A Japanese-language programme, aimed at potential tourists to Malta, is beamed towards Japan on Sunday at 0500 on 17.57MHz only.

Relays of China Radio International from the African state of Mali ended early in the summer. China has used the Mali transmitting station - which it equipped as part of an aid agreement - for many years. References to the Mali frequencies have been dropped from China Radio International's announcements.

# Rallies

September 27: The Crawley Computer Fair, this time in Crawley Leisure Centre, Haslett Avenue, Crawley, West Sussex. There will be a large range of new and used computer equipment on offer at bargain prices. Doors open 1000 to 1600. Admission is £2 for adults, £1 for OAPs and under 16s. Steve Bealch on (01342) 842966.

September 28: The Eastbourne Computer Fair is to be held at the Cavendish School Sports Centre, Eldon Road. Doors open 1000 to 1400. Admission is £2 for adults, £1 for OAPs and under 16s. Steve Bealch on (01342) 842966.

September 28: The Harlow and District Amateur Radio Club Rally is to be held at the Sports Centre, Harlow, in Essex. Doors open at 1030 (1000 for disabled visitors). Talk-in by G6UT on S22 and SU22.

The large ground floor main hall will feature a selection of traders, both old and new with products ranging from complete radio/computer systems through software, electronic components and second-hand equipment. There will also be a special interest area and a large club room, Bring & Buy stall. Morse tests on demand will be available (two passport photos required). Refreshments will also be available. All carparking is free, plus there is disabled parking near the entrance. Len G7UFF on (01279) 832700 or the Rally Manager Mike G7BNF on (01279) 865092.

October 5: The Blackwood & District Amateur Radio, Computer & Electronics Rally is to be held at the Community College, Oakdale, near Blackwood, Gwent, South Wales. Doors open at 1000. There will be traders, a Bring & Buy sale and a talk-in on S22.

Norman GW0MAW on (01495) 227550.

\*October 5: The 21st Annual Lumley Rally will be held Doors open at 1100, (1030 for disabled visitors). There will be a good mix of traders inc. PW & SWM, Bring & Buy and refreshments available. Talk in on S22, SU22. Paul Moss on 0191-5121360 or E-mail: paul.mossl@virgin.net or check the website at http://freespace.virgin.net/paul.mossl/

October 12: Computercations 97 Computer/Radio Rally is to be held at Hillhear Camping, Kingswear Road, Hillhead, Brixham, Devon. There is overnight camping, trade stands, car boot sale, Bring & Buy, refreshments, unlimited free parking, talk-in on \$22 by G7FDC, Special Events Station GB2CPU. Bill G6ZRM on (01803) 522216, E-mail: 106445.2574@compuserve.com

\*October 17/18: The Leicester ARS is being held at Granby Halls, Leicester, Doors open at 10am each day (9.30am for disabled visitors). All major companies will be in attendance plus a large Bring & Buy stand run by the Leicester Radio Society. Morse tests will be available on demand, but two photographs plus proof of identity will be required. There are ample car parking facilities. Talk-in on S22 and SU22 callsign GB2GH. **G4AFJ on** (01455) 823344.

October 25: The G-QRP Club Mini Convention is being held at St Aidans Hall, Sudden, Rochdale, Lancashire. Admission is £1 and doors open at 1000. Talk-in on \$22. There is a large social area, lectures on QRP subjects, Bring & Buy, surplus, junk, components, kit traders, food and drink all day. Rev. George Dobbs G3RJV on Tel/FAX: (01706) 31812.

#### **BBC's Anniversary**

This year the BBC celebrates its 75th anniversary and to mark the occasion it will open a splendid visitors centre at Broadcasting House in central London at the end of the month. The new centre, open daily from 0930 to 1730, allows visitors a look at the history of the Corporation from the earliest days of wireless services, through the vital role it played during the Second World War, and right up to date with the digitisation of broadcasting.

Visitors will be able to take part in the recording of a short radio drama, or be a news reader, or record a segment of Desert Island Discs. There will also be an extensive section on television, including behind-the-scenes looks at popular drama like Eastenders.

More than 300 000 people are expected to visit the new centre every year for guided tours which will last about an hour and a quarter. Admission charges are £5.75 for adults, and £4,00 for children, with under-5s

To book tickets for the BBC Experience, call (0870) 6030304 in the UK. If you want to book from outside Britain, call +44 1222 577771. The official opening by Her Majesty the Queen will be on 29 October, and the show opens to the public the following day.

**Relay Station Strike** 

A strike hit the BBC East Mediterranean Relay Station on Cyprus at the end of August. Twelve staff at the station (now run by Merlin Communications, the privatised former World Service Programme Delivery Services department on behalf of the BBC), were issued with redundancy notices in contravention, the staff claimed, of an agreement between the British Foreign Office who employed the staff up to the end of April.

It appears that the Foreign Office rather than Merlin Communications employs the local relay station staff. The BBC said that despite the strike, no transmissions from the Cyprus

station were lost.

IBC, the London-based Tamil-language radio station which is heard across Europe via the Astra satellite, has been noted testing short wave transmissions to South Asia. The 50-minute broadcasts are relayed from the former Soviet republic of Georgia, and have been heard at 1300 UTC on 12.120 and 15.075MHz.

#### **And Finally**

Finally this month it is worth remembering that if your favourite radio station disappears from the airwaves without warning, it may be as a result of something completely outside the broadcaster's control. In June, Aden Radio's external service went off the air for about 24 hours after the cables feeding the transmitting station were stolen by thieves who wanted the copper in the wires.

Luckily this sort of thing doesn't happen too often, but it is a regular problem in countries in Africa where telecommunications infrastructure is often stolen much to the chagrin of 'phone companies and broadcasters. Good listening until the next Bandscan for Europe and Africa in the January 1998 edition of Short Wave Magazine.

> Next Month Bandscan America

# Grassroots

Bristol International RC: Tuesdays, 2000. The Little Thatch Country Club, 684 Wells Road, Whitchurch, Bristol, All visitors are welcome. The club has been formed so that all radio enthusiasts, whether they be Licensed Amateurs, s.w.l.s or CBers can get together and have a good natter and do things that you do in radio clubs. PO Box 28, Bristol BS99 IGL.

RSGB City of Bristol Group: last Tuesdays, 7pm. New Friends Hall, Purdown, Bell Hill, Stapleton, Bristol BS16 IBG. September 30: Bristol past and present by Brian Haines, a fascinating look back through the archives by a well known local expert. Robin Thompson G3TKF on (01225) 420442.

South Bristol ARC: Wednesdays, 1930. Whitchurch South Bristol ARC: Wednesdays, 1930, Whitchurch Folkhouse Assoc., Bridge Farm House, East Dundry Rd, Whitchurch. October 1 - CW practice with teachers, 8th - Bristol video night, 15th - VHF workshop for newcomers, 22nd - History of WD and HO Wills. For more information ring (01275) 834282 on a Wednesday evening.

#### **BUCKINGHAMSHIRE**

Aylesbury Vale RS: Wednesday evenings, 2000.
Hardwick Village Hall, (Hardwick is situated off the A413 between Aylesbury and Buckingham). October 15 - Grand sale. Gerry Somers G7VFV on (01296) 432234.

Mid-Cheshire ARS: Meetings held every Wednesday, 2000, at Cotebrook Village Hall, North of Tarporley, Cheshire. October 1 - HF on air club station G3ZTT plus construction class, 6th - Committee meeting, 8th - Surplus equipment sale, bring something to sell, 15th - HF on air G3ZTT club station plus construction class, 22nd - Informal night. Ted Bannister G0RBA on (01606) 592207

Appledore & DARC: 3rd Mondays, 1930. Appledore Football Clubroom. October 20 - Bring & Buy. Den Williams GOUMT on (01237) 471802 for more

Exmouth ARC: Alternate Wednesdays at the Scout Hut, Marlpool Hill, Exmouth, October 8 - Whose shack is this?, 22nd - Construction competition, D. Fox GONRR on (01395) 271880.

**EAST SUSSEX** 

Hastings Electronics & RC: 3rd Wednesdays, 1930.
West Hill Community Centre, Croft Road, Hastings.
The club runs courses for the RAE and Novices and is approved as an examination centre for City & Guilds exams. Doug Mepham G4ERA, 8 The Close, Fairligh Sussex TN35 4AQ or 'phone on (01424) 812350.

Lothians RS: 2nd & 4th Wednesdays, 1 30. Orwell Lodge Hotel, Polworth Terrace, Edinburgh, October 8 -President's address - Station Efficiency, 22nd - Junk sale at 5t. Fillans Church Hall. Tommy Main GM4DCL, QTHR on 0131-663 8501 day and evening.

**GREATER LONDON** 

Southgate RC: 2nd & 4th Thursdays. Winchmore Hill Cricket Club, The Paulin Ground, Firs Lane, Winchmore Hill, London N21 3ER. September 25 - Radio on the air, October 9 - 2nd Junk Sale, 23rd - Radio on the air. Dave Michael GOASA on 0181-482 6795, FAX: 0181-807 5366.

Horndean & DARC: 1st & 4th Tuesdays, 1930. Lovedean Village Hall, Lovedean Lane, Lovedean, Hants. October 7 - Natter night. S. Swain (01705) 472846.

Southampton ARC: Mondays, 1900. This club is now up-and-running after some years of inactivity. New members welcome. Harold McIntyre on (01703) 737715.

HEREFORD & WORCESTER
Malvern Hills RAC: 2nd Tuesdays. RedlLion, St.
Annes Rd. October 14 - The shining light of radio, The
Eddystone Story by Graeme G3GGL. Dave Hobro
G4IDF on (01905) 351568 evenings and weekends.

Hoddesdon RC: Alternate Thursdays, 2000. Conservative Club, Rye Road, Hoddesdon. September 25 - Slide show - IOTA by Neville Cheadle G3NUG,

October 16 - Visit to Stanstead Airport (ATC). Don G3JNJ on 0181-292 3678.

Bromley & DARS: 3rd Tuesdays, 1930. The Victory Social Club, Kechill Gardens, Hayes. October 21 - Surplus equipment sale. A. Messenger GOTLK. 0181-777 0420

Medway AR & TS: Fridays, 1930. Tunbury Hall, Catkin Close, Tunbury Avenue, Walderslade, Chatham, Kent. September 26 - Robin G4DVJ, Maplin Electronics, October 10 - Junk sale. G3VUN, 40 Linwood Avenue, Strood, Rochester, Kent ME2 3TR. (01634) 710023.

NORFOLK

NORFOLK
Norfolk ARC: Wednesdays, 1930. Formal and informal meetings at The Norman Centre, Bignold Road, Off Drayton Road between 'Asda' and Three Mile Cross Roundabout, Norwich. October 1 - Night on the air, construction QRP and Morse practice, 8th - Vibroplex -The Keys and the Company, an evening of practical demonstrations, hands-on trials and the fascinating Night on the air, construction QRP and Morse practice, 17th - Leicester Radio Rally, 22nd - Surplus equipment sale. Mike G4EOL. (01603) 789792.

West Norfolk Airband Monitoring Group: Regular informal meetings on Thursdays, 1930. Dave on (01485) 578183 for details.

NORTH YORKSHIRE

Hambleton ARS: All meetings held at Allertonshire School, Northallerton, 1930 to 2130. October 2 - 2m aerial construction, 16th - Aerial analysis. More details from John GOVXH-on (01845) 537547.

Mid-Warwickshire ARS: 2nd & 4th Tuesdays, 2000. St Johns HQ, Warwick Div., 61 Emscote Road, Warwick. October 14 - Baluns and lines by David Yates G3PGQ. G8XDL on (01926) 498115.

Stratford-upon-Avon & DRS: 2nd & 4th Mondays, 7.30pm. Home Guard Club, Main Street, Tiddington, Stratford-upon-Avon. October 13 - Visit from Castle Electronics. The Society are again organising a course of instruction for the Radio Amateur Examination of the City & Guilds of London Institute and further details City & Guilds of London institute and nurther details can be obtained by writing to the Chairman of the Society, Mr J. Harris G8HJS, enclosing a stamped addressed envelope. The address to write to is: 57 Evesham Road, Stratford upon Avon, Warks CV31 2PB.

WEST MIDLANDS


South Birmingham RS: West Heath Community Association, Hamstead House, Fairfax Road, West Heath, Birmingham. October 1 - Lecture by David Inman on Amateur Television Repeaters, 8pm. Don Keeling on 0121-458 1603.

Worthing & DARC: Wednesdays, 1930 for 2000. The Parish Hall, South Street, Lancing. Roy G4GPX. (01903) 753893.

WILTSHIRE
Salisbury ARC: 2nd and 4th Tuesdays, 2000 The
Scout Hut, St Marks Avenue, Salisbury, Wiltshire.
Prospective members and visitors are welcome. A club
Net held daily at 1830 local time and additionally 2030
Fridays S.16 (V32) 145.000. RAE tuition available.
September 28 - G3KFKF/P and M1BNF/P at
Winterbourne/P Club Stations, October 14 - QSL
evening - bring a pen or two! Jamie G7WAA on (01772)
334935 (business hours).

Trowbridge & DARC: 1st & 3rd Wednesdays, 2000. The Southwick Village Hall, Southwick, Trowbridge.October 1 - Natter night, 15th - Development of the Morse key by G3LLZ. Ian G0GRI on (01225) 864698.

Club Secretaries: Send all details of your Club's up-and-coming events to: Lorna
Mower, Short Wave Magazine, Arrowsmith
Court, Station Approach, Broadstone,
Dorset BH18 8PW. Please tell us your County and keep the details os brief as possible.



# Lowe Elec



#### JRC NRD345G

JRC's latest receiver is setting of the mid-price receiver war again! It offers a very high specification and ease of operation. We know lots of people who have really wanted to benefit from the engineering and ergonomics that are the trade mark of JRC but simply couldn't afford it before. Well, wait no longer. Now you can afford it, especially at the new low price. The NRD345G is now just £749.00 is superb value for money.

#### Lowe Price Now £749.00



#### **JRC NRD535**

The NRD535G has been the true DXers dream receiver for a number of years now, and is yet to be surpassed at this price level. It offers a very professional specification with high sensitivity and wide dynamic range. Tuning is in 1Hz steps and incorporates a magnetic rotary encoder and heavy tuning knob for silk-smooth tuning. Operational enhancements include pass band tuning, noise blankers, notch filter and RF gain control to give you maximum control over the incoming signal. The basic set on its own will provide more than enough performance for most people but more discerning listeners can add refinements like variable bandwidth control and ECSS to make a great receiver even better. Try one today and see just what we mean!

#### Lowe Price From £1399.00



#### Lowe SRX100

- A great entry level short wave receiver
- 30kHz to 30MHz
- Modes AM, USB, LSB
- Clarifier control for SSB reception
- Signal stregth meter
- Fully synthesised
- Easy to operate

Free Passport to World Band Radio this month with every SRX100 sold!

Lowe Price £ 159.00



#### Lowe HF250E

- The serious DXers mid-priced short wave receiver
- 30kHz to 30MHz
- All modes AM, AMS, USB, LSB, CW, NFM
- AMS has selectable sideband too
- 255 memories
- 7kHz, 4.5kHz & 3.5kHz IF filters plus 200Hz audio filter for CW
- · Infra red remote control as standard
- Full computer control with free software

Lowe Price £799.00

#### Yupiteru MVT7100

Wideband multimode scanner 500kHz to 1650MHz 1000 memory channels AF, FM, NFM, USB, LSB Programmable tuning steps Signal strength bargraph Delay & Skip function





#### Yupiteru MVT9000

Advanced multimode scanner 530kHz to 2039MHz 1000 memories 20 memory scan banks 30 channels per second scan Alpha tagging on memories Bandscope





#### **Yupiteru VT225**

High performance airband scanner Covers civil and military 100 memories Inc. nicads & charger Signal strength bargraph Scan and Search

Lowe Price £269.00



#### Kantronics

The world's premier data comms products. Everything you need from a VHF only packet controller to a multimode HF set up.


#### KAMPLUS

New model KAM with many enhanced features; includes VHF and HF Packet, PACTOR, GTOR, and many other modes as standard £399.00 KPC3P Micro power packet TNC £139.95 KPC9612P Dual port dual speed packet TNC £329.00

Plus a full range of accessories and upgrades

Lowe Price from £ I 49.00

# tronics Ltd



#### **Garmin GPS12**

The GPS12 is ideal for use by walkers and hikers. It has fast 12 channel satellite acquisition and stays locked on, even in tough conditions.

Features include a moving map plotter that displays waypoint names, symbols or comments, proximity waypoint alarms, average and maximum speed data and trip timers. There's enough memory for 500 waypoints - and you can store 20 reversible routes with up to 30 waypoints each.

Includes Lat./Long, UTM/UPS, Ordnance

Survey, Irish, Swiss, Swedish, German and Maidenhead Grids plus 107 man datums

ideal for you first GPS receiver but powerful enough for the serious user.

#### Lowe Price £179.00

#### **Garmin GPSIII**

Coming soon, the GPSIII is a revolutionary handheld mapping product. The built-in International base map for the continents Europe, Africa, Asia, Australia and Oceania will include international borders, oceans, country names, major cities, major motorways and arterial roads, lakes and rivers. Packaged in a rugged case, the GPSIII features parallel channel receiver for the fastest most reliable positioning available. This is the only of its kind with a built-in basemap and vertical/horizontal display. Similar in size and weight to the popular GPSII it will also have a high contrast black and white LCD display with electro-luminescent backlighting.

This one will be a winner. Price Approx. £450.00

#### **BIONIC EAR**

The Bionic Ear consists of a high quality microphone and headphone combination with a high gain (800 times!) amplifier, carefully matched to the main components. With the microphone fitted into the handheld parabolic reflector, the Bionic ear becomes a sophisticated, direction listening device, cable of picking up a whisper at amazing distances. Ideal for recording birdsong or animals and dozens of other uses too!

Lowe Price £99.00



Entry level DSP audio filter

- **Removes** multiple tones
- Connects into audio output

#### JPS NRF7

- General purpose noise and interference reducer
- Removes multiple tones from voice signals
- Special linear phase data filter
- CW filters have selectable centre frequency
- Connects into audio output
- Built-in speaker amplifier

Lowe Price £199.00

#### **Davis Weather Monitoring Stations**

Davis weather stations will keep you in the picture, rain or shine. Four models, plus a range of options will help you keep a weather eye on a combination of

- Wind speed and direction, with windchill factor
- Inside & Outside temperature with high /low alarms
- Pressure, with barometric trend
- Rain fall, Humidity & Dewpoint
- WeatherLink software and interface for longer-term observation and data collection

Full details available on request

Weather Monitor 2

Perception 2 weather station

Weather Wizard 11S weather static

Weather Wizard 3 weather station

WeatherLink software and interfac £169 95



#### Moonlight

Now that dark night are with us once more, you'll need a night vision scope! Various models in stock from as low as £179.00.



#### Lowe EP925

- 3 to 15V variable voltage
- 25A continuous operation 30A peak
- Separate voltage and current meters
- Thermostatic cooling fan
- Conforms with all new regulations

Lowe Price £99.95

## Lowe Electronics Ltd

Chesterfield Road, Matlock, Derbyshire, DE4 5LE Telephone (General Enquiries) 01629 580800, Fax 01629 580020

Orders FREEPHONE 0800 174749

Email: info@lowe.co.uk URRL: http://www.lowe.co.uk

Showroom opening hours are 9.30am to 5pm Mon-Fri and 10am to 4pm on Sat, but check with our local branches as times may vary

#### Branches

Bristol & Wales, 79 Gloucester Road, Patchway, Bristol BS12 5QJ, Tel 0117 931 5263 Fax 0117 931 5270, North East, Unit 18B, Airport Industrial Estate, Newcastle, NE3 2EF, Tel 0191 214 5424, Fax 0191 214 0761, South West, 117 Beaumont Road, St Judes, Plymouth PL4 9EF, Tel 01752 257224 Fax 01752

Need more info? We've got some great info packs available to help you choose the most suitable products for your needs. Packs of interest to amateur radio operators include HF transceivers, VHF transceivers, Antennas, Data Comms and Amateur accessories. We also have packs dedicated to GPS receivers, scanners and decoding. To order any of our packs, just send us four first class stamps for each pack requested plus your full name, address and telephone number to our Matiock address and we'll do the rest!



#### JPS NTR1

- Wide/ narrow filter settings
- Noise reduction on/off

Lowe Price Now £ 139.00



# Philip C. Mitchell takes time from his weather forecasting schedule to help you use your radio for forecasting.

ince the appearance of 'The Interpretation of Facsimile Weather Maps' in *Short Wave Magazine*, February 1993, Offenbach, operated by the German Weather Service, terminated its long wave transmissions in May 1996 in favour of a satellite link and most weather FAX transmission schedules from other sources have been revised.

For example, a revised schedule from Hamburg/Pinneburg became operational on 15th January 1997 replacing one that had been in place for several years, so we may expect much weather data to be available from this source for some time to come, most of which, incidentally, originates from Offenbach EDZW!

#### **Accurate Forecasts**

It is this data originating from this and other sources that provide similar information, which form the basis of highly accurate forecasts and current status of the weather. The equipment needed and operating technique for the reception of FAX weather maps either via dedicated hardware or computer software has been fully described in past numbers of *Short Wave Magazine*, particularly so in Mike Richards' 'Decode' column.

For those who have access to a PC, a variety of software and interfaces are available at reasonable cost for FAX decoding. It is assumed therefore, the reader has some form of basic rig for FAX reception and display of FAX maps and charts, or maybe after reading on, will be encouraged to splash out on some additional equipment for the already overcrowded shack!

Whatever station is selected for the reception of weather FAX maps, it is always desirable to aim for a clear, interference-free result by spending some time on fine tuning of your equipment and to take careful note of all settings that give optimum reception. A sharp, detailed map is essential to enable a meaningful interpretation to be made.

#### Hamburg/Pinneburg Meteo

The facsimile weather maps that can be received from Hamburg have been mentioned in the opening

paragraph, since they are easily received in the UK and Europe on the three operational frequencies, 3.855 (0.8kW), 7.880 (20.0kW) and 13.8825MHz (20.0kW). The weather maps transmitted from this station have always been received with minimum distortion - in the south of UK at least - contain enough information to form the basis of this article and enable the recipient to acquire a basic understanding of the weather.

It is hoped, therefore, that some FAX map enthusiasts and the new recruits to their ranks, will be transformed into more enlightened weathermen, at the same time being one jump ahead both in time and accuracy of the professional TV weather presentations. The secret in the interpretation of FAX maps is to initially devise a routine that will provide the recipient with meaningful facts about the weather both as it should be in some future time (surface pressure forecast) and as it is at present time (surface weather analysis).

Both these weather states are very clearly presented in the Hamburg transmissions, but first of all recommend that you concentrate on those maps that will give us all that is needed for a basic understanding of current and forecast weather. Of course, it is fascinating to scan through the many FAX schedules and discover, for example, how much ice exists in the Barents sea, but this does seem to act as a diversion to our main task, in this case, of weather watching and forecasting.

As you advance in your understanding of the weather, the more complex maps and charts can then be tackled. So, to simplify our routine, I recommend concentrating initially on the type of map in Fig. 1, the surface pressure forecast (ref: PPOK89), i.e. the one transmitted at 0821UTC for a forward period of 72 hours from 0000UTC (midnight), showing weather to come.

Figure 2 shows the surface weather analysis (ref: QPOA89) transmitted at 1050UTC that shows actual weather existing at 0600UTC on the day of reception. These maps are repeated at 1900UTC (forecast 72 hours from 1200UTC) and 1600UTC (weather at 1200UTC) respectively. From experience, I believe that

the 72 hour forecast is reasonably accurate, after that, accuracy does seem to diminish as the forward period is extended.

#### **Back To Basics**

But first let's attempt to understand our two types of maps, as illustrated in Fig. 1 and 2, received from Hamburg Meteo. For many of us, understandably, these might leave us completely baffled at first sight, so a few basic facts will help in interpretation.

These facts will hold good even though the maps will alter in appearance every day and if interpreted correctly should enable us to accurately assess the weather at a particular time, both now and in the future, not only where we live but over a wide geographical area. Note that the two maps illustrated refer to two different reception dates.

Initial inspection of either map shows a great many lines superimposed on an geographical area of western USA and Canada, Atlantic, UK, western Europe and North Africa. Closer inspection shows that these lines are unbroken and in many cases form closed areas.

They indicate barometric pressure (i.e. what is shown on your barometer), which remains the same along the length of any particular line. The lines are called 'isobars' (iso means equal) as shown in **Fig. 4**, the pressure is measured in millibars (mB) as indicated and the isobar lines on these maps are 5mB apart.

#### **Depressions**

Figure 3 shows a simplified representation of a low pressure area or better known as a depression (the UK has a fair share of these throughout the year). The centre is marked 'T' (German: Tief means Low).

The winds in the Northern hemisphere always blow in an anticlockwise direction slightly towards the centre of a depression. The isobars around a depression are close together, closest near the centre, farthest apart on the outside.

The closer the lines are, the stronger the wind, so the strongest winds are blowing near the depression centre, strangely enough though, right in the middle of a depression there is no wind at all! (This is due to there being no pressure difference and hence no air flow!). The lowest central pressure in millibars can be read off as indicated.

The track of the whole depression is, on average, from the south west to the north east. The speed of movement of the whole can be considerable but both speed and continuing direction can be quite unpredicable on occasions.

In general, the weather associated with depressions follows a set pattern as shown in Fig. 6, commencing with the passage of a 'warm front' with rain and freshening winds from south west. There follows a brief clearing and easing off of rain until the arrival of a 'cold front'. In spring and summer, thunderstorms along the latter front can bring heavy rain and hail showers but in winter the front brings heavy squally snow showers.

As this front passes, there is a quite noticeable drop in temperature and then a clearing of skies to more settled conditions. In its early stages, a depression will have a well defined warm and cold front but as it develops, the cold front tends to overtake and drive

upwards the warm air in the warm front sector.

This part of the depression towards the centre then becomes 'occluded' and the new front an 'occlusion'. Most depressions reaching the UK from the west are occluded and one can expect steady rain in this part of the system.

Depressions have a definite 'life cycle', most starting life way out in the western Atlantic. They deepen as they approach the UK, dump their rain then 'fizzle out' on their way to northern Europe.

This is a generalisation however and sometimes they appear to follow a more erratic course. Watch your maps and track them, this makes weather watching the more interesting!

#### **Anticyclones**

An area of high pressure or anticyclone is shown in Fig. 3, the centre of

which is marked H on the map (German: Hoch means High). This type of weather system generally brings weather that is the opposite to that associated with a depression.

Firstly, the isobar lines are closer together on the outside of an anticyclone than they are towards the middle and they are farther apart on average than in a depression. Hence lighter winds can be expected down to dead calm in the central areas.

Unlike a depression, an anticyclone is a far less active creature. It develops slowly (intensifying), moves slowly but sometimes not at all for days on end and gradually fades away (declining). Quiet, settled weather is its hallmark, in spring and summer mainly clear skies with warm days, but in winter months cold, sometimes cloudy days clearing at sundown to give a hard frost overnight and early fog, hanging on throughout the day.

Oddly enough, although weather across an anticyclone will be rain free, drizzle is not uncommon in the winter months through condensation of fog particles in cold air. If temperatures are low enough, the dreaded freezing fog is much in evidence in the latter conditions.

The propagation of radio waves, especially so on the v.h.f. and u.h.f. bands, can be much affected by the development of an anticyclone. ('...please do not adjust your sets!), particularly so on the decline, when the troposphere will undergo structural changes.

I have noted, in the case of FAX map reception, that some form of interference may be expected in these conditions. The arrival of a depression does seem to improve things.

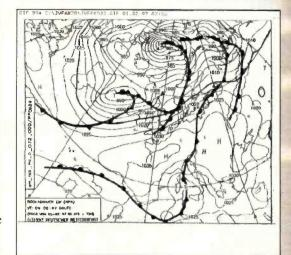
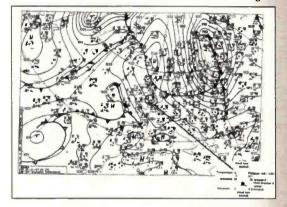


Fig. 2.



EUROPE'S NUMBER ONE SUPPLIER . WE'VE BEEN SHIPPING WOR



Just look at the specifications - then call us for a PX deal or simply use our cheque spread scheme to write 3 post dated cheques of £111.98 each All modes • 100Hz resolution

- 500kHz 1300MHz no gaps
- 1000 memory channels with Alpha Tag
   Real time band scope
- Tunable band pass filters for the very best image and intermode rejection
   Noise blanker
   & auto noise limiter
- Full computer interface compatability



#### **AEA FAX III**

A software package that allows reception of WEATHERFAX, NAVTEX, RTTY and MORSE CODE.

#### ALL YOU NEED is an SSB receiver & a PC.

- Fax database included
- Receives while you're away
- On screen tuning
- Manipulate images after they are received
- No Amateur Licence or TNC needed! £99 £4.75 P&P

#### AEA PK-12

1200 BPS VHF/UHF Packet Controller



Ideal for those looking to get started in digital communications.

- 18k MAILBOX for mail message receiving/sending
- GATEWAY firmware allows you to NODE-HOP and others to digi-peat through your TNC
- GPS use make stand alone tracking possible from Global Positioning Satellite

£99.95 £6.00 P&P

#### SYNOP WEATHER PLOTTING

Receive and decode RTTY signals on shortwave to produce live on screen weather

.. NEW LOW PRICE £99 £4.75 P&P SKYVIEW WX CHART

Same as SYNOP but uses your external decoder. SYNOP option for FAX III users.

£49.95 £4.75 P&P

#### TRIDENT 2400

Top of the range with ultra wide frequency coverage and all mode reception including SSB. Keyboard control.

- 100kHz 2060MHz 1000 Memory channels
- All mode reception (SSB) CW. AM. NFM. WFM)
- Programmable step sizes Fast Scan speed Priority Channel
- Monitoring

  C/W NiCads & Charger, DC cigar lead, Earpiece, Carry strap.



for just £139.95! Covers AIRBAND CELLULAR, POLICE, AMATEUR • 66-88,108-136.975, 137-174, 406-512,

100 memories HYPERSCAN

 Priority channel Lockout function 4 'AA' batteries req

806-956MHz 100 steps/second



Covers Police, Marine, Land Mobile etc

● 66 - 512MHz (with gaps)

10 memories



#### SCANNER ACCESSORIES

#### SCANMASTER SP55 PRE-AMP

SPECIAL

259.00

Improve the reception of your scanner with this Japanese made low noise pre-amp

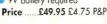
- 24 1500MHz
- Variable gain (+20 to -3dB)

#### 3 bandpass filters Battery or 12V operation Price ..... £69.95 £4.75 P&F

#### **SCANMASTER** GW2 PRE-AMP

A low cost pre-amp that will boost reception on most scanners.

- 0 1300MHz
- Variable gain (+20 to -3dB)
- 9V battery required





Scanner charger, Power supply & Desk stan

Use your scanner and accessories at home easily with this convenient desk stand and combined charger/power supply

- Power supply 12V DC @ 350mA
- Two sockets allow both scanner and accessories to be powered.

Price .....£34.95 £4.75 P&P

#### SCANMASTER **NOTCH FILTER SNF170**

If your scanner is suffering from overloading, blocking or breakthrough then the SNF-170 could help. Its a tunable notch filter from

85-175MHz that will eliminate broadcast or public service breakthrough. Notch approx 30dB plus 70dB rejection below 1.7MHz. £27.95 £2.75 P&P

#### JAPANESE Low Loss Coax

For the very best performance from your antenno we have specially selected this ultra low loss coax. Suitable up to 3,000MHz! £0.85/mtr 5D-FB - 8.1mm dia.

#### SCANNER ANTENNAS

#### New SW2 Indoor wire antenna

- Wideband coverage ● 100 kHz - 1 GHz
- Special VHF/UHF section
- For handheld & base scanners Vastly improves reception on short waves - fully adjustable to suit your

room, attic, garden and extends to 45ft if required. Supplied c/w fitted BNC plug, support line and insulator ready to go.

...£19.95 £4.75 P&P Price....

#### NOMAD Portable Receiving Antenna

Fully portable flexible wire sconning receiving antenna. Covering both VHF & UHF it's compatible with all scanning comparible with all scanning receivers. Compact & lightweight, suspend it with the cord supplied from any convenient point - higher up the better

- Length (approx) 1.5mtrs Optimised for airband
- 4mtr coaxial cable
   Fitted BNC ...£17.95 £4.75 P&P

#### **SCANMASTER Magnetic Mount**

On a high quality magnetic base with true coaxial feed to minimise losses. For maximum protection when mounted on a vehicle, the base has a protective rubber boot. C/W 12ft low oss coax with BNC

- Freq range: 25 1000MHz
- Length: 18" overall
- Antenna: Trapped vertical
- Weight complete: 650grms (approx)

  Price £29.95 £4.75 P&P

#### Remote Masthead Switch

Use two antennas from one coax cable with this remote Masthead switch good to 1,000MHz. Requires 12V DC £49.95 £4.75 P&P



#### **SONY RADIOS**

SONY SW1000T NEW Worldwide Receiver	£389.00
SONY SW77 Digital World Receiver	£349.95
SONY SW55 Compact World Receiver	£259.00
SONY SW100E Miniature World Receiver.	£199.00
SONY SW7600G World Receiver	£179.00
SONY AN 1 Active antenna 150kHz-30MH	z.£59.95
SONY AN 3 General purpose antenna	£59.95

#### SCANNER ANTENNAS

#### **SCANMASTER** B128 AIRBAND BASE ANTENNA

A dedicated CIVIL AIRBAND base antenna designed to give long distance reception on 117-140MHz. Supplied c/w mounting tube and mast clamps.

#### SCANMASTER BASE Receives 500kHz-1500MHz

- Marine Civil Aircraft
- Military Aircraft
- Amateur Radio
   PMR 900MHz band
- Plus many more public services

#### **SCANMASTER ACTIVE BASE**

Active version of the above antenna with 20dB pre-amp £59.95 £6.00 P&P

#### **SCANMASTER** DOUBLE DISCONE

A high performance wideband antenna, offering gain over a conventional discone. Stoinless steel construction with standard PL259 connector, mounting pole plus brackets. Superior performance on Air, Marine and PMR bands

25-1300MHz Ultra rideband TX capability £59.95 £6.00 P&P

#### SCANMASTER ACTIVE DOUBLE DISCONE

As above but with 20dB pre-amp. £79.95

#### SCANMASTER DISCONE

A quality wideband stainless steel discone with frequency range of 25-1300MHz. Fitted with low loss 'N' type connector. Able to transmit on 2M & 70cms

£49.95 £6.00 P&P

#### **SCANMASTER ACTIVE DISCONE**

As above but with 20dB pre-amp.. £69.95 £6.00 P&P

ORDER HOTLINES TEL: (01705) 332145

FAX: (01705) 690626

#### LDWIDE FAST FOR 27 YEARS • EUROPE'S NUMBER ONE SUPPLIER

THE ULTIMATE SCANNER ANTENNA SCANMASTER LP-1300 LOG PERIODIC BEAM ANTENNA



A wideband beam antenna covering 105-1300MHz with over 8.5dB gain. 16 elements on a 1.5mtr boom. For the serious listener or amateur radio operator transmit or receive on all frequencies.



A NEW BUDGET PRICED COMMUNICATIONS RECEIVER

Covers 30kHz-30MHz Supplied complete with power supply.







This receiver is everything we hoped it would be, covering 100kHz - 2GHz and lots of features including computer control.

PAY BY 3 POST DATED CHEQUES! £516 each **OUR Price** 

£1649 £1549 £8 P&P

#### ROBERTS R861

DIGITAL MULTI BAND RADIO

Shortwave & VHF FM radio with RDS & SSB reception

- MW/LW/SW /FM STEREO
- 150kHz -29,99MHz ■ 87.5 - 108MHz
- AM/SSB/FM (VHF)
- Plus many more features!

#### **SANGEAN ATS-818**



- 150kHz ·29.99MHz
   87.5MHz · 108MHz
- 54 memoriesAM/FM/SSB
- AM Wide/Narrow filter
   RF gain control A really good no nonsense portable that covers SSB - this set represents unbeatable value for money!

£139.95 £6 P&P

#### **DRAE** WIRE ANTENNAS

GSRVFull size	(80		10	mirs)	£45.00
GSRV Half size	[40	-	10	mtrs)	£35.00
GW40Windom	[40		10	mtrs)	£55.00

EFW - Shortwave Antenna 20 meter s/w receive end fed wire

antenna. Balun fed, uses high quality "Flex Weave" copper wire. 1-30MHZ. Price .....£59.95 £4.75 P&P

DLB - Shortwave Balun Matches end fed long wires to  $50\Omega$ coax, helps on rec. to reduce naise & interference. Transmits up to 100W. Fully moulded for full weather protection.

Price.....£29.95 £4.75 P&P





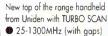
#### **UBC 9000XL1**

A new 500 channel base station model covering 25MHz to 1.3GHz in two continuous bands (25-550MHz and 760-1300MHz). Featuring Twin Turbo scan & search modes with 10 user definable priority channels - plus a host of other features! Accessories included:

AC mains power adapter, telescopic antenna and owners manual

Optional CTCSS board ......£49.95





- TURBO SCAN
- 400 Memories
- AM/FM/WFM
- Supplied c/w NiCads



#### UBC 220XLT Easy to use with a good

receiver

- 66-956MHz (with gaps)
- 200 Memories Supplied c/w NiCads
- & charger



Airband handheld that is easy to use with TURBO SCAN.

- 66-512MHz (with gaps)
- 100 memories
- Supplied c/w NiCads & charge

#### This months USED EQUIPMENT SELECTION

C185

\$125

.289

#### all safety tested & guaranteed for 3 months STANDARD AX-700.BASE WITH SCOPE EX/DEMO.£399 STARTEK ATH-30 ....MINI COUNTER 1-1.8GHZ ...£199

RECEIVERS AOR AR3000A......BASE DRAKE RB8 BOXED ICOM R71E RADIO CONTROL ICOM R72. ICOM R7000 WIDE COVERAGE HF ... KENWOOD R-2000 HF, RX & VHF. £425 KENWOOD R-5000 FULLY LOADED! HE PORTABLE RECEIVER. LOWE HF-150 ... \$275 SONY 7600D PORTABLE RECEIVER SONY SW-1 C/W CASE & ACCS. .£129 SONY SW-100 TRIO JR199.... MINIATURE SW RECEIVER ... £140 .HF RECEIVER .. \$125 YAFSII FRG-9400

£345 LATE ARRIVALS .....ALL BAND HANDIE....... ..25-550MHZ BASE SCANNER. ΔΓΔΩΕΜΥ \$19.95 AOR-AR2001. ....£185 AOR-AR7030..BOXED, AS NEW HF RX + REMOTE CON..£625 FREQUENCY COUNTER. ATH-50 ..... ...£225 DSP 9 DIGITAL FILTER - 80XEO 699 HF BASE - CLEAN .... .289 0-2GH7 BASE - FX DEMO . £1475 IC-R8500

NETSET PRO-2029 .. BASE 60 CHANNEL ... NEVADA MS1000 ... BASE. MINI COUNTER OPTO 3300.. REALISTIC PRO-62 .. 200 CH HANDIE SCANNER ... £149 REALISTIC 2022 .....200 CHANNEL BASE .. REALISTIC 2042 BASE

REALISTIC PRO-9200..... CHEAP BASE

,,4505	STARTER ATTI-SUMINI COUNTER IT I. UOTIE	
.£825	SP-55PRE-AMP	£45
£550	TRIDENT TR980, H/HELD SCANNER EX DEMO. 2	
.£699	BEARCAT UBC 142XLT16 CHANNEL BASE	250
.£595	YUPITERU MYT 7100HANDIE SCANNER	£225
£425	SCANNERS	
.2895	ALINCO DJ-X1G COV. G COND - BOXED.	C195
£275	AOR 800EH/HELD	
582	AOR AR900 BOXED	
£129	AR 1000HANDIE SCANNER	
.2140	AR 8000HANDIE SCANNER	
.£125	BEARCAT 65XLT 10 CH VHF/UHF	
£345	BEARCAT 200XLT200 CHANNEL HANDIE	
	40	

VE BEEN SHIPPING WORLDWIDE FAST

COMMTEL 101. COMMTEL COM102.HANDIE 10 CHANNEL. FAIRMATE HPIOO ...H/HELD - BOXED..... FAIRMATE HP200E.WIDEBAND HANDIE. £175 NETSET PRO-46 ......HANDIE SCANNER. ..£89 REALISTIC PRO-26..H/HELD UP TO 1.3GHZ......£185 REALISTIC PRO-2024 BASE, GOOD CONDITION ....£110 REALISTIC PRO-2036 NICE BASE SCANNER. C189 REALISTIC PRO-2039 BASE SCANNER .. .£130 REALISTIC PRO-2045 EX DEMO. \$245 .£129 £135 YUPITERU MVT 7000.H/HELD SCANNER £170

ITEMS ARRIVING DAILY - CALL

#### AT 100

Shortwave Active Antenna

Tuner/Matcher Improve the

performance of your shortwave



imput peak tune controls allow best possible weak signal performance and interference rejection. May be used with the telescopic whip provided as a stand alone active antenna.

- Frequency: 100kHz 30MHz
- 9V PP3 internal battery
- Telescopic Whip inc for active antenna use

£79.90 £4.75P&P

NEW! 32 page catalogue now available SEND A4 S.A.E. FOR

YOUR FREE COPY!



Now contains ove 42,000 VHF/UHF

£18.50 + £2.75 p&p

A complete listing of all UK flights including departure & arrival times .... £3.95 + £1.25 p&p

#### **SCANNER BUSTERS 2** Shows you how to get more out of your

scanner including explanation of PMR, digital £6 + £1.25 p&p telephones etc

SCANNING SECRETS A complete insight to

buying, owning and operating a scanner £16.95 + £2.75 p&p EUROPE'S NUMBER ONE SUPPLIER

#### Mail Order 189 LONDON ROAD, NORTH END, PORTSMOUTH PO2 9AE SHOWROOMS:- 1A MUNSTER ROAD, PORTSMOUTH PO2 9BS



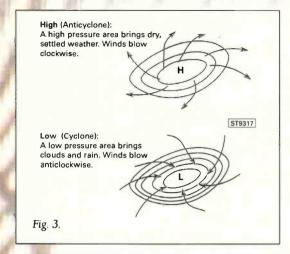
#### AND PAY BY 3 POST-DATED CHEQUES

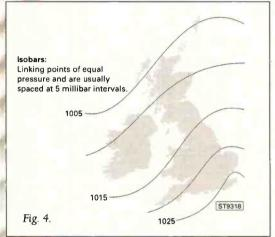
ON ANY NEW ITEM OVER £100 IN VALUE

Simply divide the price into 3 equal payments. Write 3 cheques dated in consecutive months starting with today's date. Write your telephone N°, cheque card N° & expiry date on the back of each cheque Post them to us, enclosing your name & address & we will (subject to status), send your goods immediately.

MEABOB MENROR WEVROR

On The Internet? E Mail Us at:- info@nevada.co.uk Visit our Website http://www.nevada.co.uk





#### The Maps

Both the surface forecast maps and surface analysis type maps will show all the features mentioned in the previous paragraphs. In addition, it will be noted that on the forecast map, Fig. 1, areas of significant cloud are indicated and it will be seen that these are usually generated in the regions of the low pressure areas along the lines of their 'fronts'.

The surface pressure forecast map as illustrated in Fig. 1 indicates weather status expected at a forward period of 72 hours from the time of compilation of map at 0600UTC. The actual Hamburg transmission time is 1050UTC daily.

Therefore if this map is received daily, a succession of forecast maps can be saved with your PC. On a day-to-day comparison, the

movements of weather systems will be apparent.

The JVFAX application has excellent facilities for the saving of maps and the playback of up to a sequence of 50 images within the movie option, at varying speeds. This can be most instructive regarding the actual development and movement of weather systems.

On the surface analysis map, Fig. 2, in addition to the isobars, depressions, fronts, etc., a great many small plots can be seen and the enlargement of a single plot will enable the precise weather conditions to be ascertained in a particular area. For those who perform decoding via JVFAX, a zoom option is available to enlarge and subsequently interpret such plots and also other parts of the map to clarify any required detail.

The enlarged plot shows the temperature, dewpoint, barometric pressure, wind strength and direction. The remaining symbols can be interpreted by referring to the appropriate tables published by the Metrological Office. The tables are too big be accommodated here.

Here then is a good way to verify the type of weather that can be associated with the 'highs' and the 'lows' and by comparing the surface pressure forecast map in Fig. 1 with the appropriate surface analysis map, Fig. 2, the accuracy of the forecast map can be checked. You should now at least be able to have a good idea of what to expect of the weather for the next day or so.

#### In General

A closer inspection of your map should reveal the direction of the wind as mentioned under the two main weather systems, depressions and anticylones. It can be assumed that air originating from the north is colder than that from the south. It is fairly safe to do so most of the time, but you should study your FAX map closer and try to ascertain where the winds originate from.

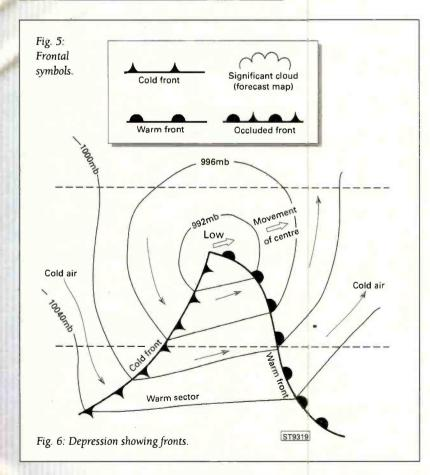
On the leading edge of a depression whistling in from the Atlantic, the south westerly winds will be mild and moist most of the year, since the sea keeps a fairly stable temperature i.e. because of its mass takes a long time to warm up and cool down. However, an anticyclone stuck over Iceland in January can bring bitterly cold easterly winds to the UK from Scandinavia, where land masses have cooled considerably in a shorter period than that of the surrounding sea areas.

A similar anticyclone over the low countries in summer can bring positively tropical weather to the UK, since its western side will be drawing in warm air from southern France and Spain. These general observations should enable a reasonable assessment of temperature to be expected which you can confirm by reference to the individual plots on the pressure analysis map.

Good weather watching and I hope that with perseverance, the information I've presented here will produce a few more weathermen amongst fellow s.w.l.s.

#### **Further Reading**

Fax and RTTY Weather Reports from SWM Book Store. In depth weather information can be found in Atmosphere, Weather & Climate, published by Methuan, Barry & Chorley. The Met. Observers's Handbook published by HMSO. The UK Met. Office web site can be accessed at <a href="http://www.meto.govt.uk/home.html">http://www.meto.govt.uk/home.html</a>



# Town for Test

**Optoelectronics Presents** 

Techtoyz Mich DTMFDext

Introducing the all new Techtoyz Micro DTMF Decoder. The Micro DTMF Decoder, housed in a pager-style case, is ideal for portable, hands free operation. With its built-in microphone, DTMF tones are automatically decoded from the signal source of tape recorders, receivers, two-way radios, etc... Tones are displayed on the Micro Decoder's 12 digit LCD display and automatically stored in the 2000 character non-volatile memory for review. The Micro Decoder has a built-in audio input allowing for easy connection to any receiver's speaker output. The all new Micro DTMF Decoder from Optoelectronics; The Best in Test.

#### **FEATURES**

- •Pager Style Case with belt clip
- •12 Character LCD display
- •Internal microphone for radio speaker or tape recorder
- •Line audio input jack for direct connection
- •2000 character Non-Volatile memory

- •200 hour operation from single AA alkaline battery
- •Auto blank insert function after 2 second delay
- •Left and Right Scroll in recall data mode
- ·Auto low battery shutdown and data save

## Micro Counter

Optoelectronics pioneered the market of high quality and performance in a small size with our revolutionary Handi-counter® line of portable, handheld frequency counters. We are again ready to pioneer the market by proudly introducing the latest in technology for frequency counters, the Techtoyz Micro-Counter. The new Techtoyz Micro-Counter. The smallest frequency counter in the world, housed in a pager style case, yet still featuring the quality and performance you would expect from an Optoelectronics product.

#### **FEATURES**

- •Pager Style Case with belt clip
- •12 Character LCD display
- •10MHz 1.2GHz range
- Auto hold
- •10 -12 Hr. operation from AA Alkaline battery

Check Out Our Web Site www.optoelectronics.com

•Sensitivity: <25mV @ 150MHz

•3 selectable gate times for increased resolution



INNOVATIVE PRODUCTS FOR A MODERN PLANET 5821 NE 14th Avenue • Ft Lauderdale, FL • 33334

#### HAYDON COMMUNICATIONS

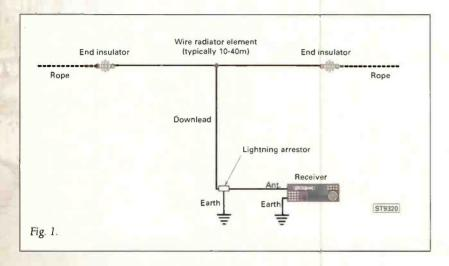
132 High Street • Edgeware • Middlesex • HA8 7EL Telephone: 0181•951•5781 Fax: 0181•951•5782

#### **WATERS & STANTON ELECTRONICS**

22 Main Road • Hockley • Essex •SS5 4QS Telephone: (01702) 206835 Fax: (01702) 205843 Coming Soon Micro RF Detector

# Oldies, But Goodies

This month Joe Carr K4IVP, brings us some antennas from yesteryear that still work for s.w.l.s today



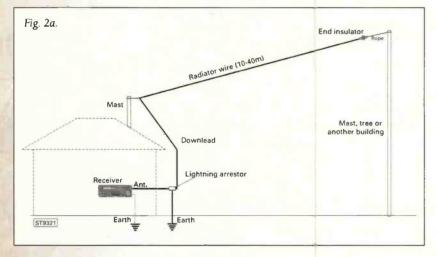
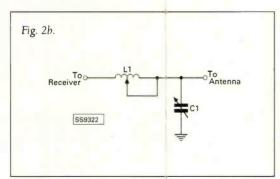


Fig. 1: 'T' antenna.

Fig. 2: a) Random length wire antenna;
b) L-section coupler.



ver the past thirty years I've researched most of the available professional and amateur literature on radio antennas, and am still a sucker for anything new that appears on the market. And although progress goes on, there are still some fundamentals that don't change. For the typical short

wave listener (s.w.l.), some antennas are better than others, but even some very simple antennas work quite well. Although much of my antenna writing involves some sophisticated designs, I am occasionally reminded that "...better is the enemy of good enough." Sometimes, in trying to find the optimum antenna, or the antenna with the highest performance numbers, we overlook perfectly decent antennas that will do the job. In this article, we will take a look at some of the tried and proven antennas that your grandmother might have used on her valve receiver, but will still perform wonders for your synthesised, synchronised, digitised, IC-ised Super Bandbuster Mark Future receiver.

#### **T Antennas**

The 'T' antenna - Fig. 1 - is especially suited to short wave listeners, although amateur operators have used them. The 'T' antenna is a length of wire 10 to 45m (or so) long that is fed at the centre with another wire. called the downlead. The antenna element can be bare (not insulated), but the downlead should be insulated 14, 16 or 18s.w.g. wire (where no stress is on the lead, smaller diameters may be used). The antenna element should be made of 16s.w.g. or heavier, hard-drawn, stranded copper wire, or Copperweld wire. The latter is made with a steel core and is coated with copper. Because of the skin effect, r.f. only flows on the surface so the steel core does not add losses to the circuit. If Copperweld is not available, then use hard drawn, stranded copper wire. If regular soft drawn hook-up wire is used, then it will soon fatigue and the antenna will fall

The downlead is brought to the receiver by way of a small hole cut into the wall of the house, or through the window. At the antenna end, it is wrapped five to seven times around the antenna element wire, and then soldered. The purpose of the solder is not strength, but rather to prevent corrosion of the joint in weather. Strength is provided by the wire wrap.

#### Random Length 'Longwire' Antennas

The term longwire is used for a wide variety of different antennas. The only rigorously correct usage of the term is for antennas that are more than two wavelengths long. However, it is common to use the description 'longwire' also for antennas that are actually random length wire antennas (Fig. 2a). If the antenna element is, say, 30m long, then it is a 'longwire' at frequencies of 20MHz and up, and a random length antenna for lower frequencies.

The random length wire antenna of Fig. 2a is a 10 to 50m long run of 16s.w.g. or thicker wire (again, Copperweld is preferred). In the case shown, the end closest to the house is supported by a mast installed on the roof while the far end has a special support

structure. However, both ends could be attached to buildings, trees, or special structures. The downlead of the random length antenna must be insulated, but need not be Copperweld wire. Ordinary 16s.w.g. stranded wire will suffice.

If the random length antenna is used for transmitting, then a good ground absolutely must be provided. In fact, a 'good ground' is also quite useful for receive only installations ...but for amateur stations it is a must. A 'good ground' means a very short (relative to quarter wavelength) run of heavy wire to one or more 2.5m ground rods. Alternatively, if only a few bands are used, then a system of resonant quarter wave radials can be provided. These can be left on the surface, but only if there is no chance of injury to people crossing the space (In the USA, even prowlers, burglars and other trespassers can sue a homeowner!). Otherwise, bury the radials 20-30mm under the surface using the edge of a spade to make the cut in the ground.

Also required for the random length antenna used for transmitting, and useful for s.w.l.s as well, is an antenna tuner. A standard L-section coupler (Fig. 2b), or some other low to high impedance transformation coupler is required.

A variation on the theme is shown in Fig. 3. In this case, the wire antenna and downlead are the same as in the previous antenna. However, at the feed end you have the selection of several options in addition to direct connection to the receiver (see inset to Fig. 3): i) an inductor for antennas that are too short, ii) a capacitor for antennas that are too long for the operating frequency, and a pair of L-section couplers depending on whether the antenna impedance is higher than (iii) or lower than (iv) the transmission line or receiver antenna input impedance. For both the inductor and the capacitor two maximum values are listed in Fig. 3. Use the lower for antennas that are predominantly in the high end of the h.f. spectrum, and the larger for lower frequencies.

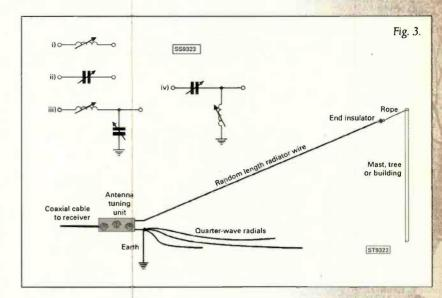
#### **Doublet Antennas**

A doublet antenna is one that is fed in the centre. Unlike the 'T' antenna, the doublet is broken in the middle and each half is fed by one side of a two conductor transmission line. The most familiar example of the doublet form of antenna is the half wavelength dipole, but there are also several other forms. If the doublet is half wavelength long, then each half is quarter wavelength. The overall length of such an antenna is found from:

$$L = 143/F$$

Where: L is the length in metres, and F is the frequency in MHz. Each quarter wavelength element is one-half this length.

Keep in mind that, although equations for antenna length look absolute, they are only approximations. An unfortunate trait amongst we antenna buffs is a fondness for using very precise mathematics for things with so much inherent variability that the maths is at best an educated guess...but a guess none the less. The actual length required is determined by the immediate locale, and what's in it to alter the antenna characteristics (houses, trees, etc.). For proper operation, the antenna will have to be tuned (of which, more later).



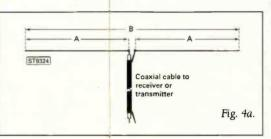


Fig. 3: Random length wire antenna with several different options for the tuning unit (see inset).

Fig. 4: Half wavelength dipole: a) direct feed; b) with 1:1 BALUN transformer feed.

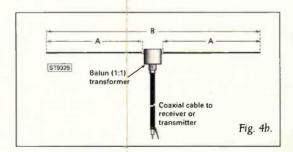
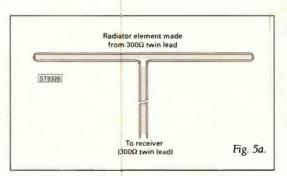
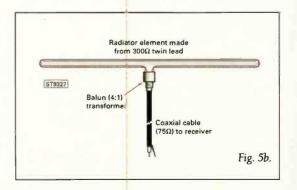


Fig. 5: a) Standard folded dipole made of  $300\Omega$  twin-lead, and using  $300\Omega$  twin-lead for the downlead; b) Using a 4:1 BALUN transformer to match the feed point impedance to  $75\Omega$  coaxial cable.







Prices correct at time of going to press and include VAT All trade marks acknowledged E&OE © AOR (UK) LTD, 1997

# AOR (UK) LTD AOR Manufacturing Ltd - World Radio Centre

AOR Manufacturing Ltd - World Radio Centre
4E EAST MILL, BRIDGEFOOT,
BELPER, DERBYS DE56 2UA

e-mail: info@aor.co.uk http://www.demon.co.uk/aor Fax: 01773 880780

Tel: 01773 880788



#### Why a base station receiver??

The expertise AOR has demonstrated over the years in producing high quality wide band receivers is undisputed. It all started in 1983 with the AR2001 which represented the world's first "no-gaps" high performance wide range receiver. In 1985 the AR2002 became the worthy successor extending the frequency coverage into the UHF band. In 1989 AOR released the revolutionary AR3000 providing all mode receive and unbroken coverage from 100 kHz - 2036 MHz... Building on this success AOR continued the EVOLUTION to bring the AR3000A to the market in 1992, smooth tuning, faster scan / search rates & more.

The AR5000 is the pedigree offspring bringing together high performance and unprecedented microprocessor control.

True base receivers are few and far between, some have simply evolved from the hand held equivalents with little tangible improvement in performance or facilities over their smaller counterparts. The AR5000 is not like this! Drawing from its earlier success, AOR has designed the AR5000 to be a true base station receiver - from the drawing board, this is very apparent when plugging in an external aerial, the result is unsurpassed performance instead of a clutter of music and pager breakthrough over many of the desired frequency bands.

The AR5000 strong signal handling is very good, over the range of 500 kHz to 999 MHz this is further assisted by an automatic preselector which peaks the receiver's front end circuits for the best "on channel" sensitivity and ultimate rejection of out of band interference. Even better, you can manually over-ride the automatic preselection to peak the receiver away from the source of interference, this setting can then be stored in memory for smooth interference free scanning.

Alan Gardner, Short Wave Magazine, June 1996 "I found the r.f. performance of the receiver to be very good, making it suitable for professional as well as top of the rage hobbyist use... unlike most other wide band receivers it uses separate Vericap tuned r.f. stages to provide important front end pre-selection for a large proportion of its range. This is particularly important in conjunction with a good dynamic range and a low noise synthesised local oscillator in order to minimise unwanted intermodulation products... Receive sensitivity was very good and tended to remain fairly constant throughout the range of the receiver..."

Chris Lorek, Ham Radio Today Vol.15 No.6 "...Not once did I find any problems on VHF or UHF due to strong signal overload from other bands - I was extremely impressed! ...Throughout the wide frequency range, the receiver was adequately sensitive, especially so at the upper end, with good overall strong signal handling characteristics... I must admit that I'm a fan of AOR's receivers, and having tested the AR5000, even more so."

Add to this the most comprehensive set of scanning facilities in this sector of the market, wide unbroken all mode coverage of 10 kHz - 2600 MHz in 1 Hz steps, high stability NCO (Numerically Controlled Oscillator) for drift free listening and **the AR5000 proves to be quite a receiver**.

These qualities have been recognised by government departments on both sides of the Atlantic who have carried out extensive trials against rival units and we are pleased to find they are placing orders for the AR5000, good sensitivity at frequency extremes, excellent range of facilities, compactness & light weight.

Capabilities have been further increased with the launch of the *AR5000+3* providing three enhanced facilities: **A.F.C.** switchable automatic frequency control for accurate tracking of unusual bandplans, **noise blanker**, switchable to help reduce the effects of ignition noise especially while mobile, **synchronous AM**, featuring double and selectable sideband with an easy to use wide lock range.

- Very wide frequency coverage 10kHz 2600MHz
- All mode reception: AM, FM, USB, LSB & CW
- Automatic electronic preselection of the front end
- Excellent strong signal handling
- NCO (Numeric Controlled Oscillator) with tuning steps down to 1Hz
- TCXO fitted as standard
- Two aerial inputs with programmable switching from the front panel
- Built-in squelch tone eliminator
- Audio and discriminator out plus tape recorder control

#### SDU5000 Spectrum Display Unit £799

The AR5000 may be directly connected to the optional SDU5000 without modification. The SDU5000 connects to the AR5000 i.f. output and RS232 port to provide a spectrum display of up to 10 MHz with the capability to zoom in to a single transmission. Additional facilities include peak hold and average reading. An

essential tool for the professional monitor. The SDU5000 may also be used with: AR3000, AR3000A, ICOM R7000, R7100, R9000 & R8500 with varying degrees of compatibility, call for details.



\* \* \* \* Table top receiver of the year 1996/7 - World Radio TV Handbook \* \* \* \* Awarded Five Stars - Passport to World Band Radio 1997 \*\*AR7030



#### AR7030 - High dynamic range short wave receiver £799

#### High dynamic range, what is it all about ??

The AR7030 has been designed to provide excellent strong signal handling, this provides the operator with the very best chance of hearing weak distant DX even when very much stronger more local transmissions occupy the same frequency band and are positioned close to the wanted signal. Good strong signal handling simply is the ability to hear weak signals in the presence of strong transmissions... in technical terminology, the greater the dynamic range (and higher the IP³ = third order intercept point), the better the results on crowded bands. For short wave listening, an IP³ figure around 0dBm is fair but many receivers struggle to better this even to +10dBm, while the AR7030 surges passed with IP³ greater than +30dBm. While it is nice to quote good figures in advertising, it is more beneficial if they are qualified:

Peter Hart, RadCom July 1996 "...The strong signal performance is extremely good. The intermodulation measurements are at the limit of my measurement capability and close-in result by far the best I have measured on any general coverage receiver. ...The excellent RF performance of the AR7030 is certainly most apparent in on-air tests." The measured performance in a RadCom table provided IP3 results better than +30dBm and dynamic range well over 100dB.

Lawrance Magne, Passport to World Band Radio "The '7030 was obviously designed with exceptional strong-signal handling in mind... Dynamic range is excellent at both 5 and 20 kHz separation points, and third order intercept measurements at 5 and 20 kHz separation points are superb. The '7030's dynamic range is at a level normally associated only with the finest professional receivers... Best dynamic range of any consumer-grade radio we've ever tested. What these measurements showed is that the '7030's dynamic range and third-order intercept points are at levels normally associated only with the finest in professional hardware. Yet the '7030 does this at a fraction of the price." An in-depth report in 1997 Passport quoted IP3 at +30dBm.

Strong signal handling is often more important than pure sensitivity, this being the case in most European locations. Of course the AR7030 also provides good sensitivity and excellent selectivity, this *balance* coupled to innovative features is what has earned the AR7030 so many awards and accolades over the last year or so.

Chris Lorek, Ham Radio Today May 1996 "...Regarding the RF performance of the set, my measured results say it all. If you're not technically minded just read these as superb..."

The designer's (JT) enthusiasm for top range Hi-Fi design has also shone through. The AR7030 provides truly excellent audio and low distortion, separate tone controls enable incremental 2dB change in treble and 1dB change in bass.

Lawrance Magne, Passport to World Band Radio "Superior audio quality, so it's well suited to listening to programs hour after hour... over-all distortion is good-to-excellent in the AM mode, and excellent-to-superb when the synchronous detector is in use."

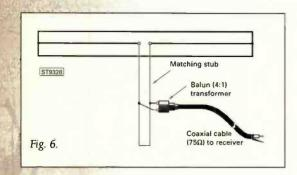
Chris Lorek, Ham Radio Today May 1996 "...Besides the RF measurements I've tabulated, for 'audio buffs' I also quickly measured the audio distortion, which came out at 1.3% on AM with 50% volume setting and 1kHz tone, measured 'flat'. Placing a 300Hz high-pass audio filter in line brought the distortion down to an almost unmeasurable level, thus with a typical 'communications speaker' any distortion you'd probably hear would be only that on the transmitted signal..."

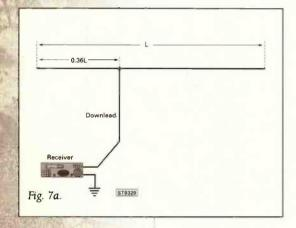
- ✓ Wide frequency coverage 0 32 MHz with DDS
- ✓ All mode reception: USB, LSB, CW, AM, Synchronous AM, NFM, DATA
- ✓ TCXO frequency standard fitted
- √ Passband tuning, wide range ± 4.2kHz
- ✓ Clock & timer facility
- ✓ Supplied with full function infrared hand control, PSU & manual

Just recently we have released the AR7030 PLUS receiver, a further performance PERFORMANCE enhanced version for the ultimate in performance £949. AOR is quite unique in offering a PLUS upgrade service to existing AR7030 owners, please contact us for details and prices.

The flexibility of the AR7030 is immense, many types of optional filter may be added to customise for data, CW use etc, the multi-option notch / noise blanker / features CPU adds another array of controls.

NB7030	Enhanced multi option, features CPU, noise
	blanker & audio notch filter£198.00 (£5)
UPNB7030	Upgrade noise blanker & notch filter when the
	features CPU is already fitted (such as the
	AR7030 PLUS)£163.00 (£5)
BP123	(BA7030) Internally mounted battery£99.99 (£6)
TW7030	Optional telescopic whip for the
	AR7030£12.95 (£2)
DATA MASTE	R PC control software & data base£129.00 (£3)
SM7030	Service kit. Circuit diagrams, PC controlled
	alignment / test disk£39.95 (£3)
COMP7030	10 page explanation of RS232 control£3.00
MF500	500 Hz Collins mechanical CW filter£69.95 (£2)
CFJ455K8	1.0 kHz Murata ceramic data filter£39.99 (£2)
XTAL2.4	2.4 kHz high quality 8 pole crystal filter (daughter
	board recommended for fitting)£99.95 (£2)
FL124	Daughter board for fitting crystal filters£24.99 (£2)
MF2.5	2.5 kHz Collins mechanical SSB filter£69.95 (£2)
CFK455J	3.0 kHz Murata ceramic very narrow
	AM / SSB filter£29.99 (£2)
MF4	4.0 kHz Collins mechanical AM filter£69.95 (£2)
CFK455I	4.0 kHz Murata ceramic AM filter£29.99 (£2)
MF6	6.0 kHz Collins mechanical AM filter£69.95 (£2)





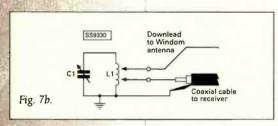


Fig. 6: Three-wire dipole.

Fig. 7: a) Windom antenna; b) tuning unit for Windoms.

The basic form of the halfwave doublet is shown in Fig. 4a: the half wavelength dipole. The overall length (B) is calculated from Formula 1, and each element (A) is B/2. This type of dipole is most often fed with  $75\Omega$ coaxial cable. But in older designs of this antenna coaxial cable was not always used. At least two forms of transmission line were often used that are not coaxial. One form of alternate transmission line is called twisted pair. Two insulated conductors are twisted over on each other. You can either buy twisted pair wire, or make it using a hand drill and two lengths of regular stranded wire. Use about 24 twists per metre. The other form of two-wire transmission line is ordinary lamp flex.

It is good practice to couple the feed point of the dipole to the transmission line

through a 1:1 BALUN transformer. This type of transformer provides no impedance transformation, but does convert the unbalanced transmission line for use with a balanced load/source such as the dipole antenna. Figure 5a shows the folded dipole form of doublet antenna. Again, the overall length of the antenna is half wavelength. The folded dipole consists of two half wavelength radiators that are closely coupled to each other. The two radiators are insulated from each other at all points except the very ends, where they are shorted together. The feed point is at the middle of one of the radiators. This form of antenna has a feed point impedance around  $280\Omega$ , so is a good match for  $300\Omega$  twin feeder.

The radiator element of the folded dipole can be made using  $300\Omega$  twinlead if only used for receiving, or low power transmitting, but if higher powers are contemplated then use 16s.w.g. stranded wire spaced 100 to 200mm apart. The spacers are ideally the ceramic types once found in abundance in radio stores, but Lucite, pvc or even treated (waterproofed) wooden dowels. The inset detail shows how to connect the spreaders to the antenna wires, and use safety wires to keep them in place.

Another means of feeding the folded dipole is to replace the centre insulator with a 4:1 ratio BALUN transformer (Fig. 5b). These low-cost devices will

transform the  $300\Omega$  balanced impedance of the folded dipole down to  $75\Omega$  unbalanced so that ordinary coaxial cable can be used for the run to the receiver. If you've every worked with twin-lead, you'll probably recall that it can sometimes be a mess.

Still another form of doublet antenna is the three-wire folded dipole of Fig. 6. This form of antenna is similar to the standard two-wire folded dipole, but uses three parallel conductors instead of two. The conductors are kept insulated from each other except at the far ends, where they are connected together. The impedance of the three-wire folded dipole is controllable by varying the ratio of the conductor diameters and their relative spacing. For our purposes, however, a simplified arrangement is used in which all three conductors have the same diameter, and they are all spaced from each other by 100 to 120mm. This arrangement will yield a feed point impedance of about  $600\Omega$ , so is a good match to  $600\Omega$  parallel line.

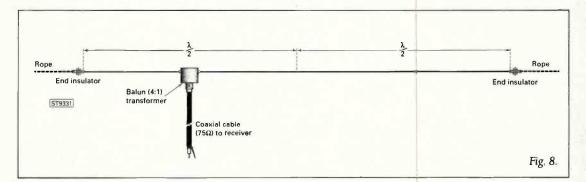
#### The Windom Antenna

The Windom antenna is a half wavelength wire antenna that is fed off-centre (Fig. 7a). Because the mid-point of the half wavelength antenna is the low point (about 70 $\Omega$ ), the off-centre feed point is at a higher impedance. Figure 7 shows the classic Windom antenna used in the 1930s. The single conductor downlead is fed at a point that is 0.36L, where L is the length of the antenna (143/F(MHz)). The Windom antenna is usually fed through an antenna coupler so that its impedance can be matched to the lower impedance of the transmitter or receiver.

The impedance of the feedline from the Windom is quite high, so connecting it directly to the receiver results in a high v.s.w.r. And although this mismatch is not the profound problem on receivers as it is for transmitters, it none the less represents a loss. Figure 7b shows the usual antenna tuning unit for the Windom antenna. A parallel resonant L-C circuit (C1/L1) is tuned to the desired operating frequency. Two taps are provided on the inductor (L1). The high impedance tap goes to the Windom downlead, while the low-impedance tap goes to a length of  $52\Omega$  coaxial cable to the receiver.

Figure 8 shows a modified Windom design in which the single wire downlead is replaced with either  $300\Omega$  twin-lead transmission line, or a 4:1 BALUN transformer that is in turn fed with  $75\Omega$  coaxial cable. This antenna does not provide an ideal impedance match, and one can expect (as with both Windoms) some 'r.f. in the shack' when more than moderate power levels are used. However, the v.s.w.r. is not terribly high and can be overcome using a standard coaxial-to-coaxial 'line flattener' form of antenna tuner.

Figure 9 shows two variants of the Swallow Tail Multi-band Vertical antenna. The radiator elements in both Fig. 9a and 9b are cut to specific frequency bands, and are quarter wavelength (L(m) = 75/F(MHz)). As many as needed to cover the bands of interest may be used, provided that they don't bear a 3:1 frequency ratio. The reason for the constraint is that for all antennas but the resonant one the impedances are so high that connecting them in parallel with each other does not affect the overall feed point impedance.



However, at the third harmonic, the impedance again drops low and will load down the impedance seen by the transmission line. This is another situation where the results are more profound for amateur radio transmitters than for s.w.l. receivers, but it's a good idea to avoid it, if possible. Besides, the antenna is actually resonant on its third harmonic, so you lose nothing.

The version in Fig. 9a uses a pair of insulated masts, or support structures (roof of a house, tree, etc.) with a rope stretched between them. The quarter wavelength resonant wires are spread out along the length of the rope, evenly spaced.

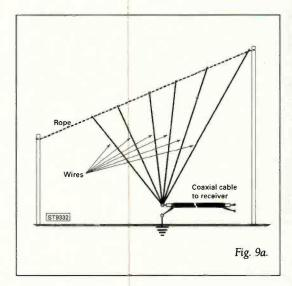
The version shown in Fig. 9b uses a large wooden cross-like structure. The antenna wires are connected to the cross-piece at the top end, and to the coaxial cable at the bottom end. This antenna apparently worked well for a fellow who wrote to me recently. He lives in a townhouse community that has a 'homeowners association' of nit-picking little dictators who like to tell people what they may do with their houses. One of the rules is "no outdoor antennas" of any sort. He erected a mast in his rear garden shaped like a ship's mast and yardarm, and then convinced the busy-bodies snooping for 'the committee' (dread!) that it was somehow nautical, not radio!

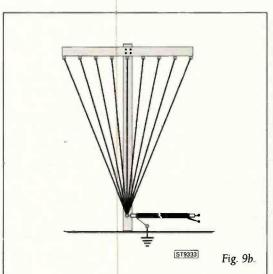
#### **Shortened Dipole**

Some short wave enthusiasts cannot easily erect a half wavelength antenna because of space limitations. Those people can use a shortened dipole such as Fig. 10. These antennas are very similar to the regular dipole, except that the overall length is less than a half wavelength. The difference is made up by inserting an inductor in each element. Although the placement and value of the inductor is determined through a complex process, some companies offer preset coils that will suffice for most readers. Follow the instructions that come packed with the coils for proper installation. For those who wish to make their own inductors, when the coils are in the middle of each leg (as shown), and the antenna is made from 16s.w.g., wind the coils to have an inductive reactance of about  $650\Omega$  in the middle of the desired band.

#### Conclusion

Before considering spending a huge sum of money, and loads of effort, erecting a high performance antenna, you should consider whether or not one of the simple antennas presented in this article are sufficient for your needs. After all, it's still true that "...better is the enemy of good enough."





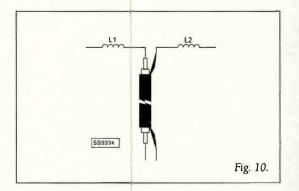


Fig. 8: Modified Windom with 4:1 BALUN to transform impedance and coaxial cable feedline.

Fig. 9: a) Swallow Tail antenna with rope support; b) Swallow Tail antenna with yard arm support.

Fig. 10: Shortened dipole.

# 30 Years Of BBC Colour Television

Keith Hamer and Garry Smith continue the story of the first colour television service in Europe.

#### **Transmitting The Colour Signals**

he programmes were radiated by the Crystal Palace transmitter to which the programme was fed from Alexandra Palace by land-line. The Crystal Palace outlet consisted of twin transmitters having a common carrier drive and separate modulators and modulated carrier amplifiers which were in parallel to provide the required power into a common antenna.

The BBC arranged for colour receivers to be installed in the homes of research staff. All the sets were fitted with the RCA 21 in tri-colour kinescope chassis, type 21/AXP/22A. The majority of the receivers were manufactured by Murphy Radio Limited and were in the nature of 'commercial' prototypes in that the components and circuit techniques employed were similar in quality and cost to those used in domestic monochrome television receivers, although of course, much more complex. At any one time there were about eighteen of these receivers in use in various homes. There were also a number of experimental receivers, mainly using the RCA tube, available to members of BREMA. By 1960, the General Electric Company had developed a commercial receiver which gave a much improved performance particularly from the point of view of brightness, sharpness and registration.

#### **What About The Programmes?**

There were altogether seven different programmes transmitted from October 1957 on a regular basis from Studio A at Alexandra Palace during 1957-1958. The programme was changed every month and was broadcast on six occasions in the first week of each month. Three were radiated in the evening following the close down of normal programmes from about 11.15pm until midnight. The remaining three transmissions took place during the Trade Test Transmission period in the afternoons at about 3.30pm.

The colour test transmissions were only radiated from Crystal Palace; all other transmitters continued radiating the BBC Test Card 'C' with lively accompanying music. A film was usually transmitted from Crystal Palace as a separate part of the same colour programme and additional film transmissions took place in the third week of each month on four occasions with two in the evening and two in the afternoon. Of the seven programmes, three were plays evenly divided between modern and historical settings, two revues, a programme in which the emphasis was on dancing including ballet,

and a variety programme of songs, turns and dances. The film transmissions were all from 35mm footage.

In order to make the assessment of picture quality, viewers were asked to complete a questionnaire which covered twelve aspects of the colour programme including noise, mis-registration, fidelity of colour reproduction, picture sharpness and overall assessment. The results from the non-technical viewers indicated that mis-registration was the worst aspect of the colour transmissions. This effect tended to be reduced when using the English Electric image orthicon tubes which, unlike the RCA types, featured a field mesh.

#### **Colour Test Charts**

A black 'grille' pattern on a white background was originally used to check registration. However, beampulling occurred in the RCA 6474 camera tubes which resulted in poor registration. To counteract this, a grille of white lines on a black background was used to adjust studio cameras (Fig. 1). Since registration in the centre of the picture is more important, a finer grille was incorporated into that area of the chart.

The only other test chart which was used regularly in the studio was a standard RETMA logarithmic grey scale (Fig. 2). This consisted of a 20 x 16in opaque chart having ten neutral steps graduated in equal levels of brightness. It had two horizontal rows of grey scales with the white of one scale vertically above the black of the other so that allowance could be made for the effect of shading across the picture. The greyscale test chart had to be evenly illuminated at the same lighting level as the studio set, and with light of the same colour temperature. The illumination was provided by using two 'scoops' which provided light from both sides of the chart at an angle of incidence of 45°. A similar grey scale test chart is still used today to align colour cameras although the method of lighting has been modified.

Once the cameras were lined up, they were panned on to a 'live' model, sitting inside the studio set, correctly illuminated and correctly made up to make possible an assessment of the accuracy of camera line-up that had been achieved. A 'live' model was used because the successful reproduction of facial tones is the most critical task of any colour system. It was, and still is, essential to check the system by a test no less critical than the one by which viewers would judge it. Of course this was a fairly expensive part of the lining up procedure because the models required payment.

Colour photographs were tried as an alternative, but





## MAIL ORDER 0181-951 5781/2

132 High St. Edgware, Middx HA8 7EL











#### **YUPITERU MVT-9000**

The ultimate handheld scanner on the market. Covers 530kHz-2039MHz (all mode). Out performs any other handheld on the market. RRP \$469.95.

**OUR PRICE** 

Soft case for MVT-9000......OUR PRICE £19.99



#### **YUPITERU** MVT-7100EX (UK)

100kHz-1650MHz. Wideband scanner with SSB. RRP

£349.95

**OUR PRICE** 

UK VERSION; BEWARE OF NON EU IMPORTS

(with FREE holder worth £10)

Soft case for MVT-7100EX

OUR PRICE £19.99



#### AOR AR-8000 (UK)

The ultimate h/held scanner covers everything from 500kHz-1900MHz without gaps. All mode AM, NFM, WFM, USB. LSB + CW. RRP \$4+0.

OUR PRICE £295.00

plus FREE QS-300 desk stand worth £20

Case for 8000...AOR soft case ......£17.95 ABF-125 Airband filter from AOR £29.50



#### **AOR AR-5000**

The AR-5000 advances the frontiers of performance providing excellent strong signal handling, high sensitivity and wide frequency coverage with microprocessor facilities to match including five independent VFOs, 1000 memory

channels, 20 search banks, "Cyber Scan" fast scan and search rates, alpha-tag memory and search banks, frequency offset, step adjust and auto-mode tuning to name just a few. AOR have been synonymous with pioneering receiver design for many years and this tradition continues with the all new AR-5000 "Cyber Scan" 10kHz-2600MHz. RRP \$1749.

SALE PRICE £1325.00



#### **AOR AR-3000A**

This highly acclaimed receiver has set its own place in today's demanding market. Your listening horizons are truly extended by its Rx range of 100kHz to over 2GHz, and high level performance is achieved by its electronically switched 15 band pass

filter system. RRP £950.

SALE PRICE AR-3000A+ plus ..... OUR PRICE **£795.00** 



#### AX-400 MkII

The smallest handheld scanner in the world. Covers 500kHz - 1300MHz, AM, FM and WFM.

OUR PRICE £229.95

**FREE DELIVERY** 

ALSO BRANDED AS WS-2000



#### ICOM-IC8500

Icom "Next generation" technology brings you super wide band, all mode coverage from HF to 2GHz, including

shortwave and VHF/UHF, while maintaining a constant receive sensitivity. The IC-R8500 is not simply a scanner — it's a professional quality communications receiver with versatile features from high speed scanning to computer control. RRP \$1695

**SALE PRICE** 

UK's LOWEST PR



#### **BEARCAT** BC-9000XLT

An amazing receiver with coverage from 25-1300MHz. 500 memories give ample storage

along with auto store, selectable mode, turbo scan (100 channels per sec) alpha numeric facility and much more. RRP \$329.

SALE PRICE £259.0

# TEL: 07000 H-A

#### SCANNING ANTENNAS

#### **ΔIR-44**

Prof quality base antenna for AIR. (Civil & military). Due to popular demand we have now introduced a SO-239 version of the highly popular AIR-44N (1.7m long gain 4.5/7.2dBi).

£69.95 P&P £8

AIR-33 (As above) 1m long 3/6dBi ... £44.95 P&P £5

#### Q-TEK D.C. 2000

A high performance wideband antenna offering superb performance from 25-2000MHz. Transmit range:- 6m, 2m, 70cm, 32cm & 23cm (power handling 200W). Fitted with low loss 'N' type connector. Supplied with mounting brackets.

OUR PRICE

#### **Q-TEK HYPER SCAN**

Receive 25-2000MHz. A high performance wideband antenna with PL-259 fitting. Complete with mounting brackets.

**OUR PRICE** 

BEWARE OF COPIE

#### **Q-TEK APOLLO 2000**

A brilliant new compact indoor antenna that covers 0-1650MHz and is just 20" tall (collapsed). Supplied with coax and BNC plug fitted

#### HANDHELD ANTENNAS

#### REGULAR-GAINER RH-770 BEWARE OF COPIES

21cm flexible whip that is ideal as replacement whip, RRP

OUR PRICE (E(9) 9) 9) P&P \$1

**SUPER-GAINER RH-9000** 

40cm flexible model for the ultimate in gain. RRP £19.95.

OUR PRICE ET 4,99 P&P ST

NEW DB-32 A miniature wideband antenna. Receives 30 - 1200MHz. BNC fitting only 1.5" long. It's superb (for its size).

95 P&P £1. (Beware of cheap copies)

TSA-6671 BNC magmount.

£22.95

#### SCANNING ACCESSORIES

#### SCANMASTER SP-55

Boost reception of your scanner with this pre-amp. 25-1500MHz, variable gain, band pass filters.

RRP £69.95 P&P £3.50

#### Q-TEK HF INDUCTIVE INTERFACE

Allows the connection of any HF antenna to any scanner that has a BNC connector. Simply connect the long wire antenna to the push terminal on the top of the interface and attach to your scanner in place of your existing antenna.

ONLY 52

P&P £1

Matches all handhelds can be worn on the belt or attached to the quick release body holster.

95 P&P £1

#### QS-200

Mounts on the air vent grille on a car dashboard to allow easy and safe operation of most handhelds.

95 P&P £2



#### QS-300

A fully adjustable desk top stand for use with all handhelds. Fitted coaxial fly (FAI) with BNC & SO239 connectors

OUR PRICE P&P £2



#### MA-339

Mobile holder for handhelds

QS-200 Air vent holder £9.99 QS-300 Desk stand. £19.95 P&P £2 on all mounts



#### **EP-300**

Deluxe over the ear earpiece.



#### **TECHTOYZ** MICRO COUNTER

Optoelectronics are ready to pioneer the market by proudly introducing the latest in technology for frequency counter, the

Techtoyz Micro counter. It is the smallest frequency counter in the world with a frequency coverage of 10MHz-1.2GHz. The AA alkeline battery which powers the counter acts as the antenna, so no external antenna is needed.

INTRO PRICE £89.95



#### **OPTO CUB**

Miniature frequency finder covers 10MHz-2.8GHz. Includes nicads, charger & antenna. Beware of cheap look-alikes. This is the only counter below £100 with digital capture.

RRP SIR SALE PRICE



#### OPTO SCOUT 3.1-Mk2

Latest mini frequency finder from Optoelectronics. It will capture and memorise up to 400 frequencies that can be recalled directly into the AR-8000. Supplied with ant,

nicads and fast charger.

RRP 5399

SALE PRICE **£349.95** 

This month we're giving away a free DB-32 with every Scout sold.



#### THE XPLORER

How much would you pay for a freg counter, R-10 Interc'r freg., recorder, decoder, deviation meter and GPS interface? The Xplorer does it all!

RRP 5899. SALE PRICE



BUY THE AR-8000 + **OPTO SCOUT** TOGETHER INCLUDING **MODIFICATION &** 

CONNECTING CABLE, RRP \$829

SPECIAL OFFER \$2(6559)

## MAIL ORDER TEL: 0181-951 5781/2

We now accept Lombard Tricity charge cards



Address:- 132 High St. Edgware, Middx HA8 7EL. FAX:- 0181-951 5782

Open Mon-Fri 9.30-5.30pm Sat 9.30-2.00pm. Close to Edgware underground station (Northern line) close to M1, M25, A406.

WEST MIDLANDS BRANCH:- Tel: 01384 481681

(UK MAINLAND) £10









Unit 1, Canal View Industrial Estate, Brettel Lane, Brierley Hill, W Mids DY5 3L0

### YOU'LL NEVER FORGET OUR NEW NUMBER: IF YOU HAVE AN ALPHA-NUMERIC PHONE - WHY NOT TRY IT? DIAL: 07000 - THEN H-A-Y-D-O-N (429366)

#### HF ACCESSORIES

#### Q-TEK HF-30

An amazing new design concept in compact HF antennas. Thanks to its six-stage multi resonant coil system stacked vertically utilising a magnetic balun at the base you can obtain better results than ever experienced from a compact-vertical HF antenna. (\$0-239 fitting:- 4' high - damps to any most up to 2" dia), 0-30MHz.

ONLY \$27/9) 9/5 (DEL 58.50) SUPERB HF SHORTWAVE ANTENNA

#### **NEW SP-1 SPYWIRE**

Ideal for any receiver. Receives all short wave bands. All mode, no ATU required. Built in balun. SO239 connection.



+ £3 P&P

#### QTEK LW-2

The ultimate in high quality long wire antenna kits. Complete ready to go wire antenna that should last forever - don't forget you get what you pay for! (0-

30MHz) length - adjustable up to 150ft.

£39.95 P&P £5.
(All parts - high quality and replaceable)



## **PORTABLE**

1.8-30MHz unwinds to 28ft. Supplied with dip adaptor. Winds back in seconds.

Great for portable use, indoors etc. Connects to any receiver.

OUR PRICE £9.95 P&P £1

#### **VECTRONICS** AT-100



This is a superb self contained antenna system for inside the house/flat. (built in preselector).

#### RECEIVERS



#### **AOR** AR-7030

Brilliant new all mode communications receiver with

synchronous AM and remote control. Not everyone can be wrong. It has been reviewed by almost every country in Europe with outstanding comments.

RRP \$799 OUR PRICE \$2695.00 OUR PRICE £879.00

AR-7030 plus ...



AOR AR-3030

Award winning short wave

New low price £499 £99 deposit & 10 x £40 APR 0%



#### YAESU FRG-100

UK's best selling short wave

receiver. It outperforms any other receiver on the market below £500. Why not upgrade your old receiver today. Give us a call for the best part-ex deal in the country.

£49 deposit & 10 x £40 APR 0%

RRP £599 SALE PRICE £449 INTEREST FREE CREDIT AVAILABLE



#### TARGET HF-3

As the review has said, "A superb desktop shortwave receiver for its price". Also, it's

British made. If you have not already ordered one, why not add your name to our list of over a hundred satisfied customers with one.

OUR PRICE

OUR PRICE £189.95



#### IC-PCR 1000

Now in stock

OUR PRICE ETTBA

#### PORTABLES

#### **SONY SW-100E**

Award winning miniature portable SW receiver. Its performance is brilliant for its size. The best shortwave receiver for under £250



RRP \$220. SALE PRICE £ 149.95



#### SONY SW-55E

Superb quality portable SW receiver with 125 presets. 100Hz step tuning for shortwave, Includes compact

antenna, stereo headphones and carry case. RRP £299.95.

SALE PRICE

#### SANGEAN ATS-818

Award winning portable SW receiver. (All mode 0-30MHz)



RRP £169.95.

OUR PRICE **£** 1 **3 9** .00



**ROBERTS** R-809

Portable SW receiver continuous

AM coverage 150kHz-30MHz.

OUR PRICE 289.95



ROBERTS R-861

Portable SW receiver with SSB

OUR PRICE £169.00



#### ROBERTS RC-828

Portable oll mode SW receiver

with built-in cassette recorder.

OUR PRICE £ 199.95

AUDIO FILTERS



DSP-599ZX

MFJ-784B

Award winning digital audio filter

OUR PRICE 2 .our price £325

R-5000	+ VHF converter	£699.95	AR-3000A plus	As new£699.
R-5000	VGC	£549.95	AR-3000	VGC£399.
IC-R70	As new	£349.95	IC-R7000	+ voice board + remote£649.
FRG-100	Ex demo	£399.95	PRO-2006	VGC£199.
FRG-7700	VGC	£249.95	IC-R100	VGC£299.
FRG-7	VGC	£149.95	MVT-8000	As new£269.
HF-150	VGC	£299.95	AR-2700	Handheld scanner£149.
ICF-20010	SW portable	£149.95	PRO-43	Handheld scanner£129.
ATS-808A	SW portable	£69.95	VT-225	Airband receiver£199.
YB-500	SW portable	£99.95	MVT-7100EX	Ex demo£199.




Fig. 2.1: This monochrome Test Chart was used by the BBC in the fifties to check colour camera registration.

were not very successful. Photographic techniques were not sufficiently developed for this purpose until the introduction of the BBC Colour Test Card 'F' on 1 July 1967 where it was possible to feature a large area of flesh-tone in the centre circle. BBC Test Card No. 61 (Flesh Tone Reference, produced by the BBC and Royle Ltd) did provide some form of

alternative photograph for aligning studio cameras.

A special Colour Tuning Signal was devised to advise viewers in the late fifties that an experimental transmission was about to take place (Fig. 3). The central photograph, featuring Sylvia Peters, was radiated to show as much flesh-tone as possible so that viewers could adjust their colour sets as required despite the inherent limitations of the photograph.

#### Mobile Colour Television

When the series of experimental colour transmissions ended in April 1958, a great deal of knowledge had been gained. However, most of the programmes had originated in the studio and experience with outside broadcasts was minimal. It was decided, therefore, that before the colour cameras were finally packed away it would be a good idea to try colour OBs. The two colour cameras and associated equipment were transferred to a huge pantechnicon which before the War had housed one of the mobile Band I OB transmitters.

The first use of the mobile control room was at the Festival Hall on June 25th, 1958 when a small interviewing studio was set up in the foyer on the occasion of the Soirée of the Institution of Electrical Engineers. Guests were invited to appear in front of the colour cameras and were interviewed by Sylvia Peters who at that time was a BBC television announcer. Although this interview style of




Fig. 2.2: A Test Chart featuring a set of twin grey scales was used in the fifties for colour camera alignment.

PRC 2

production was relatively easy to do, an attempt to get pictures of dancers on the floor was a complete disaster with the total lack of camera sensitivity being all too obvious!

Between 11 and 13 of August 1958, the Military Tattoo at the White City in London provided a subject which had many features which would probe the performance of the colour cameras. The Tattoo provided plenty of colour, movement and, at times, a mass of fine detail. One of the cameras was fitted with a zoom lens with a focal length of 50 to 200mm. The signal was relayed to Broadcasting House in Portland Place by cable where a large audience (mainly BBC engineers) viewed the Tattoo.

Over the three-day period the English climate threw everything it could at the OB which resulted in many problems regarding lighting. Because of these tests in 1958 it was thought that scenes shot outside in colour would not be acceptable to viewers for some considerable time due to the widely varying levels of natural light. However, a lot of invaluable experience was gained.

#### **Later Developments**

From October 1958 until the early Sixties, a regular series of experimental colour transmissions was radiated from the Crystal Palace transmitter. The main purpose of these transmissions was to provide a high-quality signal for the benefit of the television industry engaged in research and development of colour television. The nature of transmissions was agreed with BREMA who were consulted at the very beginning of test transmissions back in 1955.

On 27 March 1960, the first transmission of colour television took place between Paris and London and was demonstrated at the Institution of Electrical Engineers.

Up until the autumn of 1960, test transmissions in colour took place both in the morning and the afternoon. However, the morning transmissions had to be discontinued from September 19 due to the introduction of extended hours for Schools programmes. On the mornings of Mondays to Fridays inclusive, colour slides and Test Card 'C' were radiated during alternate 15-minute periods. The afternoon colour transmissions, which continued after 19 September 1960, took place on Tuesdays, Wednesdays and Thursdays and consisted of a 30-minute programme showing pictures from 35mm film. The transmissions began at approximately 4.00pm, subject to programme commitments.

At this stage, it seemed that the NTSC colour system would be adopted in the UK; the PAL system was still to be developed. By 1960, the NTSC system had been in use in the USA for some seven years, but it didn't appear to be making much progress. One of the main problems encountered in the USA was that colour television required highly skilled technicians to repair customers' sets and these appeared to be in short supply.

The research work carried out by the BBC from 1955 indicated that the NTSC system was a sound standard, although there were many problems to overcome. It could provide a sturdy signal with excellent picture quality, but the main problems were associated with the colour camera.

Between 22 August and 2 September 1961, colour television was demonstrated for the first time to the general public by the BBC at the Earls Court Radio Show using the 405-line system. At the same venue the following year, the BBC demonstrated, for the first time, colour television on 625 lines.

The first colour television transmission via the American *Telstar* satellite took place on 16 July 1962. In the same year, on September 3, the BBC began monochrome field trials on 625-lines in the u.h.f. bands from Crystal Palace as part of the long-term plans for the commencement of BBC-2.

Between 8 an 16 July 1963, the BBC demonstrated three alternative systems of colour television to members of the European Broadcasting Union and representatives of the Eastern-bloc OIRT Organisation. The three

systems were NTSC, SECAM and PAL.

On April 20th 1964, BBC-2 began broadcasting on 625 lines in the u.h.f. bands. Due to a power cut at Battersea Power Station just minutes before the official opening ceremony planned for 7.20pm, the celebrations had to be postponed until the following evening. The first programme on BBC-2 was screened on the morning of April 21st without any ceremony. It was *Play School*, for the under fives. Just over a year later, on 24 May 1965, the experimental NTSC colour test transmissions were replaced using the PAL system.

On March 3rd 1966, the Post Master General authorised the introduction of regular colour television transmissions on BBC-2. The transmissions were planned to commence towards the end of 1967, using the PAL system. In 1966, the BBC provided facilities for colour television coverage of the British General Election results programme for the North American networks. The transatlantic colour signals were transmitted via the Early Bird communications satellite. At the BBC's Television Centre in London, Studios 6 and 8 were quickly transformed from mere carcasses to being fully equipped for colour working. The BBC-2 Presentation Studio and the Network Control Room were also equipped for colour. At Alexandra Palace, arrangements were made for the News Operations departments (both studio and film) to be switched to colour.

Preparations were made in 1966 for all existing BBC-2 transmitters to carry programmes in colour. By the end of 1967, the BBC planned to have 18 main transmitters in service plus a number of relay stations so that approximately 70% of the UK population would be able to receive colour transmissions. A further ten high-power transmitters were planned for 1968. Two large colour Outside Broadcast units were ordered by the BBC for delivery in 1967 for 'live' colour coverage of various sports events, in particular, Wimbledon. The installation of colour telecines and colour video tape machines at Television Centre and Alexandra Palace enabled the BBC to produce two hours of colour programmes each night from the commencement of the BBC Colour Television Service on 1 July 1967. The first transatlantic colour programme using the BBC's field-store standards converter was shown on 31August 1967.

#### **BBC Colour Test Card 'F'**

The little girl in the red dress, sitting in front of a blackboard, used to be the 'star' hardly anyone knew. She used to appear for hours every day (except Sundays) on BBC-tv. In March 1969 it was announced that she was due to be seen on ITV every day, too, by the end of the year. The 'little girl' was Carole Hersee and she appeared without fail on the BBC Colour Test Card 'F' (Fig. 5). Nowadays you have to tune-in during the dead of night to catch a glimpse of Carole!

The story of her break into television began in 1966 when the BBC was designing a new Test Card to help the Television Trade tune in sets ready for the launching of the Colour Service on BBC-2. They decided to include a child, and chose Carole, daughter of a BBC engineer closely involved with the production of BBC Test Cards. She was photographed beside a blackboard with her favourite toy - a blue and white-striped clown. But for the picture he was given a green outfit with yellow buttons.

Since July 1967, Carole's picture and the highly



technical area around it were a daily feature of BBC-2
Trade Test Transmissions. In March 1969, Thames TV
decided to use the same girl. Carole was photographed
at the company's London studios on 18 March 1969 for
a new test card to be used when ITV transferred to
colour in November of that year. Nothing much seems to
have come of that photo session!

Carole has clocked-up more air-time on television than anyone else, and not only in the UK! Test Card 'F' has been used around the world including countries

such as Norway, New Zealand, Australia and Bahrain. In 1971, she was given an award at the Royal Television Society's Ball for services to the television industry. Although as a child she dreamed of becoming a model she abandoned the idea when she left school, going instead to work as a costume-maker for Shepperton Studios. Her work included making clothes for Alfred Hitchcock's version of the thriller The Lady Vanishes.

Carole has worked as a

costume-maker ever since making many of the clothes for *The Phantom of the Opera* when it toured the world. She also worked on period outfits for the film *Dangerous Ligisons* 

The BBC Colour Test Card 'F' has been radiated for 30 years without any major modifications being necessary, although a digitally-generated version was introduced in 1984.



Fig. 2.4: The original version of the BBC Colour Test Card 'F' transmitted from 1 July 1967.

Fig. 2.3: The BBC

Colour Television Tuning

Signal used in the fifties

featuring announcer,

Sylvia Peters.

#### **Calling All Collectors!**

Readers interested in archive television, graphics and test cards (including the accompanying music) may like to know that the authors have produced various books and video cassettes on the subject. Further details are available by sending a stamped-addressed envelope to:

Keith Hamer, 7 Epping Close, Mackworth Estate,

Derby DE22 4HR, Tel: (01332) 513399.





#### Communications Centre (Photo Acoustics Ltd.)

TWO-WAY RADIO ● AMATEUR RADIO ● AUDIO VISUAL ● SALES & SERVICE 58 High Street, Newport Pagnell, Bucks MK16 8AQ. Tel: (01908) 610625 FAX: (01908) 216373 E-Mail:- 100304.71@Compuserve.com

#### **ICOM IC-R10E**



- ★ All mode FM, WFM, SSB, CW, AM
- 500kHz-1300MHz
- ★ Real time bandscope
- ★ 1000 memories \* Alphanumeric tag to
- each memory ★ Tuneable bandpsss filters
- employed for excellent RX performance
- ★ Multi-function dot matrix
- ★ Full computer access compatability

Now available from

stock RRP £379

PA price £329.00

#### **AOR AR-7030**



Probably the best engineered receiver in the world. RRP £799

#### PA price £729.00

Deposit: £80.00, 24 months payments of £34.31. Total cost of loan: £174.44

#### AKD TARGET RECEIVER

The ideal way to starting off the wonderful hobby of short wave listening. Offered with



mains PSU, short wave aerial wire and operating manual

£159.95 P&P £7.50

AR-8000 UK



#### 5th EDITION UK **SCANNING DIRECTORY**

Available from stock. Order your now.

ONLY £18.50 P&P £2



#### **NEW MVT-9000**

"A thoroughred amongst scanners" Now established as THE handheld scanner to won (along with the IC-R10E). the MVT-9000 offers an excellent bandscope facility, full coverage to 2039MHz (with no gaps) and all mode.

PA price £399.00

**RRP 489** 



#### **KENWOOD** TS-570D



- ★ 16 bit AF-stage DSP delivers superb audio quality
- ★ Digital filtering gives you the edge when the going gets tough
- ★ Large, clear, easy to read display, showing all major operating parameters
- Set-up operator engineered features using the new menu system
- \* CW auto tune a world first, altering the VFO to your preset pitch
- ★ 100 memories. Extensive memory functions including browsing of contents
- Compact size 270 x 96 x 271. Weight

TS-570D c/w manual PSU for receiveing and 5 year warranty. (Transceiver modified for

#### £1432.95

Deposit: £150.95. 24 payments of £72.54 Total cost of loan: £344.72

#### **NEW ICOM** ICR-8500



The new IC-R8500 has proved itself to be the professional choice for all band monitoring. Covering 100kHz to 2GHz with no gaps and all mode fitted as standard.

- ★ 100kHz to 2000MHz
- ★ Incredible 10Hz resolution
- \* All mode including USB/LSB, CW, AM, FM & WBFM
- ★ Built in TCXO for unrivalled frequency stability
- ★ IF shift & audio peak filter
- ★ Noise blanker, RF anttnuator & selectable AGC
- ★ Digital AFC
- ★ 1000 memories including alpha numeric tagging ★ RS-232C serial port
- ★ Versatile scanning functions
- ★ 13 different tuning steps
- ★ Optional voice announcement

#### £1429.00

ICR-8500 package includes: 25-1300MHz discone, long wire antenna kit and Howes CTU-9 ATU. £1568.80 Deposit: £160.80 24 payments of £74 44

Total cost of loan: £378.56



#### AOR AR-5000 & NEW AR-5000 + 3

The widest frequency coverage offered by any base scanner available. 10kHz to 2800MHz. All mode and ideal for either base or mobile use. Introduced during April, the new AR-5000 + 3 is a standard version of the original with 3 enhancements (hence the

★ Synchronous AM & AFC ★ Noise blanker AR-5000 (basic) £1532.00 (5 year warranty). Deposit: £160.00, 24 payments of £81.84

Total cost of loan: £368.96 AR-5000+3 £1728.00 (5 year warranty). Deposit: 180.00, 24 payments of

Total cost of loan: £416.16.

#### AUTHORISED AGENTS FOR KENWOOD, ICOM, YAESU & ALINCO. FULL SERVICE FACILITIES AVAILABLE

SPEND UP TO £1,200 INSTANTLY WITH A PHOTO ACOUSTICS LTD, CREDIT CHARGE CARD PART EXCHANGE WELCOME, ASK FOR KERRY G6IZF

RETAIL SHOWROOM OPEN MONDAY - FRIDAY 9.30 - 5.30, THURSDAY 9.30 - 12.00, SATURDAY 9.30 - 4.30

Goods normally despatched within 24 hours. Please allow 7 banking days for cheque clearance. Prices correct at time of going to press - E&0E

# How I Came To Love The Computer

John Wilson connects the newly launched Icom IC-PCR1000 wide band receiver to his computer and is suprised at what he discovers. Read on - and discover more!

on/off switch.

hen Short Wave Magazine published my thoughts on the marriage of computer to receiver, it led to my taking a look at the WinRadio, an experience which confirmed my belief that the last place you want to put a receiver is inside a PC. However, as I have mentioned since, I do use computer-controlled receivers almost every day in my EMC work, and although the receivers cost around £30 000 each they do at least work without being affected by the PC from which they are controlled via a GPIB (IEEE) data bus - so it is possible to marry the computer and receiver satisfactorily if the manufacturer is Rohde & Schwarz. Then out of the blue I was asked to cast my beady eye over a computer-controlled receiver from Icom - who know a thing or two about receivers. How could I resist, bearing in mind I was still mightily unimpressed by my last encounter with a computer-controlled radio, so here is how I got on with the latest black box, the IC-PCR1000.

#### The Mystery of the Black Brick

Black box it certainly is, because what you get for your money is a matt black brick about the size and weight of a thick paperback. But inside this paperback is a receiver covering 10kHz to 1300MHz (specification guaranteed 500kHz to 1300MHz), which provides all mode reception of u.s.b., l.s.b., c.w., a.m., f.m. (narrow), and f.m. (wide). No front

Aspecification guaranteed 500kHz to 1300MHz), other. At the which provides all mode reception of u.s.b., l.s.b., c.w., a.m., f.m. (narrow), and f.m. (wide). No front other minor other mi

panel; no controls; no display; but you do get an RS-232 lead and a couple of floppy disks containing the software. The 'handbook' tells you little because, in common with most computer-controlled devices these days, the instructions are held within the software and accessed via the 'Help' menu from the computer screen. There is one control on the front of the receiver - an

whilst the rear panel has a single

BNC antenna socket, a 9-pin RS-232 connector, an external speaker socket, a data output socket for connection to a packet terminal, an earth bolt and a power input socket.

So connect the RS-232 lead to the computer and load the 'set-up' files from the first disk. Having loaded the second disk, up came a very pretty display comprising four units stacked one upon the other. At the top was a unit containing digital frequency read-out, a keypad, a tuning knob and other minor controls including up/down buttons for

the TS (tuning step) function. Would you believe that you can select tuning increments from a huge spectrum - galloping 10MHz per step down to a micro fine 1Hz step - and at any frequency?

Beneath this unit is a meter panel which shows a large traditionally calibrated 'S meter' and the various scan controls, and below again is the 'Mode/Vol' panel which carries the mode selection buttons, i.f. filter bandwidth, i.f. shift control, buttons for a.f.c. (automatic frequency control), a.g.c., NB (Noise Blanker) and ATT (r.f. attenuator), and the volume and squelch sliders.

Left: This is what you get (p.s.u. not shown).

## **MULTICOMM 2000**

WORLD WIDE MAIL ORDER LARGE SHOWROOM HUGE DISCOUNTS



## $\star\star\star$ RECEIVERS $\star\star\star$

#### **YUPITERU**

AOR AR8000 £289.00

AOR AR7030 £675.00

AOR AR5000 **£1299.00** 

AOR AR3000+ £769.00

AOR AR3000A £689.00





£1369.00











R-5000 **£879.00** 

TS-570 £1279.00



NRD-345 £689.00 MVT-9000 £345.00

MVT-7100EX £220.00

MVT-7200EX £299.00

MVT-7000EX £210.00

MVT-225EX **£225.00** 



SCANMASTER BASE

£38.00

## \* \* \* ACCESSORIES \* \* \*

#### SHORTWAVE ANTENNAS

#### VHF/UHF ANTENNAS

#### WHIP ANTENNAS









£995.00

















## **SALES HOTLINE 01480 406770**

## ME

#### \* \* \* MULTICOMM 2000 USED EQUIPMENT \* \* \*











Icom ICR-7000
Nice condition, getting rare £599

Icom ICR-71E Excellent s/w receiver, excellent value £489 Yaesu FRG-8800 (3 to choose from) £289 Kenwood R-5000 (6 to choose from) £550 Lowe HF-225 (3 to choose from) £285



Yaesu FRG-100 Ex-demo £375



AOR AR-3000A Amazing receiver, priced from £550



Icom ICR-72E top performing Rx starting at £495



Momentum MCL-1100 Decoder including SYNOP £249



Realistic PRO-2006 Great scanner £180

12 MONTHLY WARRANTY ON MOST OF OUR USED EQUIPMENT

## \*\*WE NEED YOUR USED EQUIPMENT\*\* TOP PRICES PRID...GUARANTEED !!!!

LET US SELL YOUR EQUIPMENT FOR YOU

AKD HF-3 (4 weeks old)	£129
AOR AR2700 hand held	
AOR AR3030 + VHF	£499
AOR AR3000A great condition	£550
AOR AR3000A great condition	
AOR AR3000A+ (mint)	£625
AOR AR3000A+ (mint)	£99
Datong AD-270 active ant	
Datong AD-370 active ant	
Datong FL-2 filter ERA Microreader v4.2	
Global AT-1000 ATU	
Grundig YB-500 (ex demo)	£95
Hoka code 3 V 5 all options	£499
Howes CTU8 ATU	£30
Icom ICR-1 + large nicad	£149
Icom ICR-71E fully loaded	
Icom ICR-71E	
Icom IC-R72	£429
Icom IC-R72	£499
Icom ICR-1 new	
Icom ICR-7000	£625
Icom ICR-7000 late model	£649
Icom RC-12 remote	
JPS NIR-10 DSP filter	£160
Kenwood R-2000+ VHF	£385
Kenwood R-5000	£550
Kenwood R-5000 late model	£650
Kenwood R-5000 mint	

Lowe HF-150 plus keypad	£315
Lowe HF-225 great rx	£299
Lowe HF-225 (nice condition)	£285
Lowe HF-225 plus keypad	
Lowe HF-235 commercial spec	
Lowe PR-150 Pre-selector	£179
Mizuho AX-1 6-way ant switch	£45
Mizuho KX-3 ATU	£60
Momentum MCL-1000 plus mon	
Momentum MCL-1100 plus mon	
Panasonic RFB-10	
Racal RA-6790/GM	£1295
Realistic PRO-2006	£185
Signal R-517	£110
Signal R-535 air band	£349
Sony PRO-80 s/w plus air	
Sony PRO-80 s/w plus air	£125
Trio R-1000	£215
Tokyo TV-1000 decoder	£85
Yaesu FRG-8800 (mint)	£299
Yaesu FRG-8800 mint	£339
Yaesu FRG-8800 mint	£349
Yaesu FRG-100	
Yaesu wall clock	
Yupiteru MVT-7000 from	£165
Yupiteru MVT-7200	
Yupiteru VT-125 civil air	£135
Yupiteru VT-225 as new	
عقاده والماد الماد الماد	

#### 100'S OF DISCONTED BOOKS

5th UK Scanning Directory £17.50

 $\star$   $\star$   $\star$   $\star$ 

COLLECTION ARRANGED

MOST MAJOR CREDIT CARDS ACCEPTED





UNIT 3, 86 CAMBRIDGE STREET, ST. NEOTS, CAMBS PE19 1PJ

FAX: 01480-356192

EMAIL: Sales@multicomm2000.com

WEBSITE: www.multicomm2000.com

Finally, below the mode panel is a 'Band Scope' panel which shows a panoramic display of signals around the frequency to which the receiver is tuned. The maximum span of the display is 400kHz, but this changes itself automatically in use to suit different tuning step and sweep settings. More detail on the various 'panels' is given later on.

So I thought "This is wonderful" - until I noticed that at the top of the display was a cryptic legend saying "COM Port Trouble?". There certainly was, because I couldn't get the damned computer to talk to the receiver and there is no information in 'The Handbook' because it's all contained in the 'Help' files, which I couldn't access via the program unless I could get the computer to talk to the receiver. Have you ever had one of those days? (Note that you can always access the help files directly via Windows Program and File Manager - KN). I rang Icom UK to ask what the COM Port settings were supposed to be, but in the end I had to try another computer to get the system to work. Having succeeded (but how many of you have several different computers to try out?), I found that the IC-PCR1000 was quite amazing.

Not knowing quite where to begin I connected the telescopic whip antenna supplied with the receiver and tried a few favourite frequencies. As I expected, the h.f. bands contained a fair few squawks and whistles generated by my own computer, but at least there were many genuine signals to be heard (unlike that other PC controlled 'receiver'), so it was clear that Icom had done a good job at h.f. Going on to v.h.f. and checking airband, amateur bands, the marine band and numerous radio and TV channels made it equally plain that the IC-PCR1000 was a real receiver. So what did I complain about with previous receivers? 'Chuffing' noises when using the tuning knob - not a sign of it on this radio; sudden leaps in background noise when tuning across certain v.h.f. frequencies - not a sign of that either; huge background levels of 'crud' when using a wire antenna - better than expected; I thought it was time to do some real performance checking.

Table 1.		
Frequency	Sensi	tivity
	a.m.	f.m.
(MHz)	(dBm)	(dBm)
0.150	-102	
1	-110	
10	-117	
30	-112	-115
50	-116	-119
100	-116	-119
250	-116	-119
500	-118	-120
1000	-115	-118
Eigenea and aire	- C- I DAD CINIAD	in a mountaine about lebbe

Figures are given for 12dB SINAD in a.m. using the 6kHz filter and 60% modulation at 1kHz. In f.m. I used the 15kHz filter with 3kHz deviation at 1kHz. I began checking the f.m. sensitivity at 30MHz

One problem with wide range, all mode receivers is internally generated signals (sproggies), so I did a sneaky thing with the IC-PCR1000 by putting it inside an r.f. anechoic test chamber and controlling it from outside the room via a long RS-232 cable. I fed the audio from the receiver back out so that I could listen to it and also fed in a signal generator so that I could tell whether or not the receiver was still working.

I then programmed a scan to tune from 100kHz to 1300MHz in 10kHz steps, set the squelch control to just close off the background noise, set the mode to a.m. and let it run, and run, and run. To my surprise and delight it ran right through the entire frequency

range with only a very few signals on which it stopped, and when I realised that these were all multiples of a basic 16MHz signal, I really didn't know whether they were coming from the IC-PCR1000 or my computer - so the receiver is clean as a whistle, and as I checked the receive performance during the scan by putting in test signals from my Rohde & Schwarz generator, it was also apparent that the receiver sensitivity and background noise were completely consistent across the whole of its tuning range. Remarkable, and having satisifed myself that the receiver was 'clean' I checked that apparent level sensitivity more carefully. The results are shown in Table 1.

Now that is a flat sensitivity response if ever I saw one, and just for the record I checked the sensitivity for 12dB SINAD in s.s.b. mode and it came out at -122dBm which is actually rather too sensitive for h.f. work but fine for v.h.f.

Just to see if the 'S meter' readings were as consistent as the overall receiver, I checked the calibration at three frequencies using the a.m. mode with the 6kHz filter with the results as per Table 2.

Take any of the frequencies and look at any of the 'S meter' readings and you can see the remarkable flatness of the results. To polish off these measurements I checked the S9 sensitivity on s.s.b. at 150kHz, 1.4, 10, 50, 150, 450, 750, 1000 and 1025MHz and it was consistently -64dBm at every frequency. Even down at 50kHz the S9 reading came out at -62dBm. This is a receiver which could almost be used for professional measurements, and I'm seriously considering buying one for the EMC Centre with which I am associated. Not having any circuit information through which to browse, I can only guess at the reasons for the regularity of performance, but one hint in the sales brochure mentions the use of r.f. tracking filters above 50MHz to improve image rejection, and let's face it, Icom have been designing receivers for some 30 years and their experience shows in everything they produce.

Now those of you who have read previous reviews of mine will realise that I usually describe the operating features of a receiver before going on to the technical aspects, but in the case of the IC-PCR1000 I was so relieved that someone had produced a 'proper' computer-controlled receiver that I couldn't contain my enthusiasm. However, perhaps I should tell you more about the operating features and how easy I found the IC-PCR1000 to use.

#### **Logical Layout**

I liked the arrangement of four stacked units which appeared when the software was fired up, and the layout was logical and easy to use. The main tuning knob operated by using the left and right mouse buttons for 'up' and 'down', and there was the customary speed up of tuning rate when you held down the button. You can enter a frequency directly from the PC keyboard, but have to remember that the entry is in megahertz only which means that for frequencies below 1MHz you must enter a zero followed by a decimal point before the kilohertz digits i.e. 198kHz is entered as 0.198, and 60kHz as 0.060. There is also a keypad on the virtual front panel

which can be accessed by the computer mouse, but I found it easier to use the PC keyboard. Around the main tuning knob are up/down buttons for selecting the tuning steps, and the memory 'Write' and memory 'Clear' buttons. Two smaller displays show the memory channel number and name (which is entered from the PC keyboard and very easy to use), and the memory bank and name. Finally, another display shows the tuning step in use, with another pair of typically 'Windows' up/down buttons for changing the step. This is in addition to the buttons by the main tuning knob. As I mentioned earlier, the choice of tuning steps is very comprehensive, ranging from 1Hz (what a synthesiser!) to 10MHz when you really need to get a move on. In between you have all the increments you could possibly wish for, including 6.25kHz for p.m.r. channels, 9 and 10kHz for European and non-European medium wave scanning. As far as I could see there wasn't a single receiving requirement which could not be covered by the tuning steps provided, and in use the synthesiser was free from plops and clicks during frequency changing.

#### Traditional 'S'-meter

Below the 'Tuning' module is the 'Meter/Scan' module which shows a large analogue representation of a traditional 'S-meter' alongside all the necessary controls for the scanning functions. One feature I liked was the programmed scan in which you can set up a tuning range, say from 118 to 137MHz for airband; select an appropriate tuning step, mode and bandwidth; give the scan set a name, and then call it up whenever you want to use it. By thinking about what you are likely to need, you can have a different program bank ready set up for each of your fields of interest. During programmed scan you can also set up an 'auto memory' function so that whenever the receiver stops on a signal the frequency is entered into a memory bank so that you can leave the receiver to look after itself and review the contents of the store later. A 'SET' button opens up a programming window so that you can set up the start and end scan frequencies and give the scan bank a name. All this is done from the computer keyboard and is just so easy to do it's a pleasure. You can vary the speed of scanning and the length of time the receiver pauses on a signal before resuming the scan by two slider controls, and the familiar Icom 'VSC' facility is provided so that the receiver will ignore signals which do not have any modulation on them

The memory banks are sensibly arranged to hold 50 channels, and make use of the fact that you have a PC connected by arranging the memory contents to be easily stored and displayed. However, the most powerful thing about having the PC is that you have virtually unlimited memory capacity because the banks are stored in your computer and the only limit is the amount of space you have available on your disk drives. Each memory channel contains frequency, receive mode, memory name, tuning step, attenuator setting, i.f. filter bandwidth, and so on. Is this the perfect marriage of the computer and the receiver? I have to say that I'm impressed.

The 'MODE/VOL' panel contains everything needed for controlling mode selection, filter bandwidth, a.f. gain and squelch setting. What comes as a surprise is the comprehensive nature of these provisions, for you have i.f. bandwidths of 230kHz, 50kHz, 15kHz, 6kHz and 2.8kHz (this shows on the display as 3kHz). The selection of bandwidths is related to the chosen mode, and obviously a choice of 15kHz, 6kHz and 3kHz for a.m. is sensible, as is the 230kHz, 50kHz and 15kHz for the f.m. modes. If you wonder why anyone would want 50kHz then you haven't tried to receive weather satellite data, for which a 50kHz bandwidth is ideal. Both s.s.b. and c.w. are catered for, but what a pleasure to have i.f. shift included, with a clear display of the effect of the shift and an instant 'centre' button for cancelling the shift. The bandwidth legend is accompanied by a little picture to give a visual display of the bandwidth, and all of this is large enough to be easily taken in at a glance. Controls for a.f. gain and squelch occupy the right hand side of the panel together with 'MUTE' and 'MONITOR' buttons, whilst the final four buttons control r.f. attenuator, a.g.c. on/off, Noise blanker and a.f.c. (for use in f.m. modes).

#### **Band Scope**

The final panel contains a 'Band Scope' which is a fancy name for what used to be known as a 'Panadaptor', and consists of a frequency spectrum display centered on the frequency to which the receiver is tuned, and covering (in this case) a span of 200kHz each side of centre. The span displayed is automatically adjusted according to the tuning step chosen, but two buttons provide span increase and decrease functions, and sweep 'start', 'stop' and 'pause' buttons are also displayed. The band scope is a nice addition to the overall facilities and does allow you to see what's going on in the band around the frequency, but there was one small problem I found

in that if you have the band scope running whilst in s.s.b. or c.w. mode, you don't get any audio output. The only way I could use the receiver in s.s.b./c.w. was to switch off the band scope function - which brings me to the 'tool bar' at the top of the computer screen. Four

Table 2.			
	Fre	equency (MH	z)
'S'-meter	10	100	750
	(dBm)	(dBm)	(dBm)
1	-100	-105	-93
3	-97	-100	-90
5	-89	-94	-85
7	-78	-81	-77
9	-68	-69	-67
9+20	-60	-55	-55

buttons on this allow you to select or de-select the four panels displayed on the screen, and using the normal Windows drag and drop function means that you can arrange the layout of the units selected to suit yourself. A truly 'virtual' receiver.

suit yourself. A truly 'virtual' receiver

But that's not all; Icom have provided two other virtual front panels for you, in the shape of a communications receiver which looks very much like the larger Icom receivers, and a desk top scanner which reminded me of the front panel of an AOR AR3000A. Something o suit everyone, and entirely flexible.







The three alternative 'virtual' receiver configurations.

#### The Broader Picture

With the introduction of the IC-PCR1000, Icom have produced the first satisfactory example of a computer-controlled wide range receiver, and since I already have AOR 'Virtual receiver' software to review, with Fairhaven about to produce a virtual screen for their RD500 receiver, it seems clear that the 'virtual receiver' will be an addition to the existing market which has tended to be dominated by the stand alone 'hands on' receiver. My own reviews in the past have concentrated on the high performance h.f. receiver sector, and have been concerned with the all out r.f. performance aspects of such receivers. However, as one recent letter to Short Wave Magazine reminded me, there are many listeners for whom the r.f. performance is secondary to the ease of use and operating facilities of the equipment, and in reviewing the IC-PCR1000 I can see that point demonstrated very clearly. After all, as I said when I began writing for the magazine, it is astonishing how good listening results can be achieved by the simplest of receivers having levels of r.f. performance almost certainly vastly inferior to the top-end £800 plus h.f. receivers. It all comes down to 'horses for courses', and whilst many enthusiasts will want the high performance thoroughbreds, there are possibly more fans needing the abilities of the wide ranging hunter or three-day event champion (if you see the analogies).

The IC-PCR1000 does not have the thoroughbred h.f. performance of a receiver like the AR7030, but it's considerably better than other contenders in the field, and I think that ICOM, by keeping the receiver as a separate unit from the computer have adopted the right approach. By putting a receiver inside the PC you are placing it in an essentially hostile environment, and connecting directly to the main computer data bus system which carries high levels of fast transients is just asking for trouble. Using a relatively slow speed data system such as GPIB or RS-232 between the computer and the receiver gets rid of a lot of these problems and also allows physical separation betwen the receiver and it's main source of interference. The other overwhelming advantage of the separate black brick receiver is the fact that you can use it with any computer, including a lap-top, which makes it a hugely more attractive proposition for the user.

#### Conclusions

My main conclusion is that I'm a very fortunate chap to be allowed to look at so many interesting pieces of receiving equipment, each of them in their own way making me think longer and harder about the way manufacturers see the market. In the IC-PCR1000, Icom have used their experience and judgement to produce a general purpose receiver which will satisfy large numbers of enthusiasts. The wide frequency range from 10kHz to 1300MHz is impressive, as is the provision of all mode reception, whilst a synthesiser which will tune down to 1Hz increments at any frequency in that tuning range is a dream come true. The r.f. performance at h.f. is better than many other wide coverage receivers in a similar price range although not up to dedicated h.f. receiver standards, but the gain and measurement flatness are outstandingly good, and the construction and general finish are outstanding. It does need a fast (ish) computer to drive it properly, and it's no good trying to run it with a little 386 machine - I did, and it was completely hopeless. I did my testing using a 75MHz Pentium with 16Mb of RAM, and many readers will be using better machines than this, so there should be no problems. Priced at the incredible figure of £349, the IC-PCR1000 should be a winner.

My sincere thanks to lcom (UK) Ltd. Sea Street, Herne Bay, Kent CT6 8LD, Tel: (01227) 741741 FAX: (01227) 741741 for letting me review the receiver despite their trepidation at my reputation for disliking the marriage of computers and receivers (I can't think where that came from). When a manufacturer does the job properly and their representatives don't make claims that can't be upheld, what can there be to worry about?

Happy listening



The Leicester Amateur Radio Show Committee invites you to the

# AMATEUR RADIO, ELECTRONICS & COMPUTER SHOW

at the

**GRANBY HALLS, LEICESTER** 

on

Friday & Saturday 17th & 18th October, 1997

Friday 10.00am - 6.00pm. Saturday 10.00am - 5.00pm

Admission: Adults £2.00

Concessions for Children and O.A.P.s

- ★ NOW EVEN BIGGER AND BETTER
  - **★ MORE THAN A HUNDRED EXHIBITORS** 
    - \* BRING & BUY

Enquiries to Geoff Dover on: 01455 823344



Mail Order to: Eydon, Daventry, Northants. NN11 3PT **T** 01327 260178





#### SSB & CW Filter - £29.80!

Clean up your reception!

Reduce noise and interference! • Sharp SSB/ Speech filter with faster roll-off than IF crystal filters! · 300Hz bandwidth CW filter · Printed and punched front panel . All aluminium case . Simply connects between radio and external 'speaker or 'phones Suits all general coverage receivers & transceivers . ASL5 Kit plus HA50R hardware: £29.80

DC2000 built in HA22R hardware option

#### HOWES DC2000 SSB/CW Receiver Kit - £22.90

This great little receiver makes an excellent project for the novice constructor! The plug-in band module system gives a wide frequency coverage combined with simple construction. Choose from 160, 80, 40, 30, 20, 15 & 10M amateur bands. Also suitable for BM11 and BM54 HF air-band modules. One band kit supplied with DC2000, extra band kits £7.90 each. Expands into an amateur transceiver with add-on kits! A great way to start building your station! DC2000 Electronic kit: £22.90 (inc. one band module). HA22R Hardware: £18.90.

	Accessory Kits	-	F	requency Measurement/ Disp	lay
ASU8	Antenna Selector & 5dB step attenuator (includes hardware)	£27.90	CBA2	Counter Buffer (fits in DXR20 or DC2000 to feed DFD5)	€5.90
CSL4	SSB & CW Audio Filter for internal fitment in a receiver	£10.50	DFD4	Add-on Digital Readout for superhet receivers / transceivers	£49.90
DCS2	"S Meter" for signal indication on direct conversion receivers	£10.90	PMB4	Adds 5 extra frequency offsets to DFD4	£9.90
RA30	HF RX Rotary Attenuator 0/15/30dB for internal fitment	£3.90	DF05	Digital Frequency Counter / Readout with 5 digits	£54.90
SPA4	Scanner Preamp. 4 to 1300MHz wideband for discones etc.	£15.90	XM1	Crystal Frequency Marker - provides accurate calibration signa	ds £16.90

#### Enjoy your radio more with great projects from HOWES!



#### Multiband SSB/CW Receiver

The DXR20 covers 20, 40 & 80M bands as standard. You can add any other SW band with optional plug-in band modules (same type as DC2000). Versatile and popular!

DXR20 Kit: £39.90. DCS2 "S meter" Kit: £10.90. HA20R hardware pack: £28.90

#### The famous HOWES Active Antenna Kits

AA2. Covers 150kHz to 30MHz. The neat compact answer for those with limited space. Assembled PCB module: £14.90

AA4. Covers 25 to 1300MHz. Broad-band performance in a neat, compact package. Kit: £19.90 Assembled PCB modules: £28.90

AB118. Optimised for long distance reception on 118 to 137MHz air-band.

Kit: £18.80 Assembled PCB modules: £27.90

MB156. 156 to 162MHz marine band active antenna system (the brother of AB118!) Kit: £18.50 Assembled PCB modules: £27.60





#### Antenna Tuning Units for use with HF receivers

CTU8. Covers 500kHz to 30MHz. Matches antenna impedance and helps reduce spurious signals and interference with extra front-end filtering for the receiver. SO239 sockets. Factory Built: £49.90. Kit (including case and all hardware): £29.90.

CTU9. As CTU8 plus balun, bypass switch and terminal posts. The fully featured Rx ATU! Factory Built: £69.90. CTU9 Kit (including case and all hardware): £39.90.

Please add £4.00 P&P, or £1.50 P&P for electronics kits without hardware.

HOWES KITS contain good quality printed circuit boards with screen printed parts locations, full, clear instructions and all board mounted components. Sales, constructional and technical advice are available by phone during office hours. Please send an SAE for our free catalogue and specific product data sheets. Delivery is normally within seven days.

73 from Dave G4KQH, Technical Manager.

## Picketts Lock '97




RadioSport Ltd, 126 Mount Pleasant Lane, Bricket Wood, Herts AL2 3XD Tel: 01923 893929 Fax: 01923 678770

#### 1997 INTERNET RADIO GUIDE

all sample pages were downloaded in 1997!

488 pages · £ 21 or DM 50 (worldwide postage included)

488 pages • £21 or DM 50 (worldwide postage included)
The first and only manual on this subject worldwide - includes hundreds
of brandnew sample pages! The result of hundreds of hours of work,
thousands of sheets of paper and an astronomical phone bill, this nee
edition shows you the most interesting radio-related homepages found
recently. Now you can see what the Internet really has in store for you.
This book will save you considerable time locating all those excellent
information sources out there in cyberspace ... and it will very soon pay
for itself in saved telephone and service provider charges!





#### 1997/1998 GUIDE TO WORLDWIDE WEATHER SERVICES

Internet · Navtex · Radiofax · Radiotelex!

432 pages - £ 25 or DM 60 (worldwide postage included)

While many radiofax and radiotelex services continue to transmit on shortwave, today's primary source for global weather information is the fantastic Internet. This comprehensive reference guide lists meteorological information sources from all over the world. The cheapest and most up-to-date manual on the very latest worldwide meteo data!

#### SHORTWAVE COMMUNICATION **RECEIVERS 1945-1996**

more than 500 SW receivers - past and present!

351 pages · £ 32 or DM 80 (worldwide postage included)


With this massive volume in large A4 size, expert author Fred Osterman, Manager of Universal Radio from America, covers no less than 566 communication receivers! Complete with pictures, it provides the radio hobbyist with precise information on the features, performance, prices, and specifications of current and former table-top receivers. Covers virtually everything - from Allied to Yaesu - that has ever been, or currently is, on the market in America or Europe, with many interesting exotic models being included as well!



Plus: 1997 Guide to Utility Radio Stations = £ 32. 1997 Shortwave Frequency Guide = £ 21. 1997 Super Frequency List on CD-ROM = £ 25. Radio Data Code Manual = £ 28. Double CD Recording of Modulation Types = £ 39 (cassette £ 25). Package deals available! Sample pages and colour screenshots can be viewed on our superb Internet World Wide Web site (see below). We have published our international radio books for 28 years. Payment can be made by cheque or credit card - we accept American Express, Eurocard, Mastercard and Visa. Dealer discount rates available on request. Please ask for our free catalogue with recommendations from all over the world! <sup>©</sup>

Klingenfuss Publications · Hagenloher Str. 14 · D-72070 Tuebingen · Germany Fax 0049 7071 600849 · Phone 0049 7071 62830 · E-Mail klingenfuss@compuserve.com Internet http://ourworld.compuserve.com/homepages/Klingenfuss/

#### Passport To World Band Radio 1998



Passport To World Band Radio is a global broadcasting superstore. It gives you all the information you need to explore and enjoy the world of broadcasting and listening. Contained within its pages are features on international radio stations, receiver reviews and advice, together with details of the times and languages of broadcast stations listed by frequency.

This book is all you need to begin your personal adventure. Short Wave Magazine readers can get their copy of Passport To World Band Radio 1998 for £15.50 + £1 P&P, (£2 P&P) Overseas).

So, hurry up and order your copy now by calling the Credit Card Hotline on (01202) 659930, or use the order form on page 91 of this issue.

## Subscri 14 For the

This month we are offering you the chance to subscribe to Short Wave Magazine and have 14 issues delivered direct to your door for the price of 12 giving you 2 issues absolutely free!



Price of 12

Europe Airmail £35 Rest of World Airsaver £38 Rest of World Airmail £45


Subscription Rates (I Year)

By subscribing to Short Wave Magazine you also get the extra benefits of:

- Checking out the Trading Post bargains first
- Having SWM delivered direct to your door every
- Getting your copy before SWM goes on general sale
- Avoiding cover price rises during the period of your
- And this month you've got the chance to get two issues free

Short Wave Magazine is packed every month with items of interest and regular features include airband, satellites, broadcast, DXTV and scanning as well as reviews of the latest equipment and all you need to know to keep you in touch with where to listen for what interests you. Taking out a subscription is easy, all you have to do is fill in the order form on page 91 of this issue or telephone the Credit Card Hotline on (01202) 659930 and quote Subs 10, then sit back and wait for your issues to come through your letterbox.

short wave magazine



## Lawrence Harris reviews the latest weather satellite decoding package from Timestep Weather Satellite Systems.

have used the DOS version, PROsatII for some years, and increasingly this has carried the penalty of preventing the computer being used simultaneously for other work. I want to be able to write and occasionally watch! Timestep Weather Satellite System's new PROsat for Windows is a classic example of the Windows version of what was a DOS original - and now significantly upgraded. Timestep's programmer Peter Arnold has done an excellent job re-writing PROsatII for Windows95, and has used the opportunity to improve many of the original facilities, and create new ones.

I had the pleasure of receiving one of the earliest versions of this new version and have had time to put it through its paces. Better than that, I sent my initial queries via E-mail to Peter who responded to each one, and in several instances modified the software to incorporate my suggestions!

Consequently, one or two early irritations were removed!

#### Basic System - What You Get

The package comprises an expansion card which fits into a spare 8 or 16-bit ISA Bus slot, a dongle (copy-protection hardware) which plugs into the printer port, software, and a manual. An external serial interface version is also available for laptops, etc. The software comprises the PROsat WXSAT a.p.t./WEFAX decoding program, and TrackII, the satellite tracking program - described further on.

The manual covers all the options available and it is well worth studying this carefully before jumping in at the deep end. There are some facilities which you didn't even know you wanted! It is very tempting to try using the software - selecting options without even opening the manual - and yes, I did some exploring!

#### **WXSAT** Reception Hardware

Do not misunderstand the nature of this system. As with other decoding systems, the hardware and software will decode WXSAT signals. They cannot receive the signals. To use this system, you must already have - or must get - the associated WXSAT receivers and antenna(s). For METEOSAT (or GOES or GMS - depending on where you live), you require a suitable 1691MHz antenna; common types in use are a 1.0m dish or a Yagi. I have both; I use the dish for METEOSAT, and need the Yagi for GOES reception (which is at about 3° elevation above my western horizon, somewhere amongst the bushes). The average METEOSAT antenna used by most amateurs will not have enough gain to feed the receiver, so a high quality, low-noise pre-amp must be connected directly to the microwave feed. The output is then fed through a short (matched) cable into the METEOSAT receiver. I use a direct 1691MHz receiver with switchable channels to allow the use of METEOSAT's 1694.5MHz channel. There is no equivalent second channel (that I know about anyway!) on any similar satellite.

Reception of polar orbiting a.p.t. signals requires a suitable (that is, right-circularly polarised) crossed-dipole, mounted high enough to provide line-of-sight to the satellite while above the local horizon. A balanced, low-loss, high quality cable running down to the receiver should

mitigate the need for a 137MHz band pre-amp (and therefore minimise interference from paging systems using nearby frequencies). Each of the above systems should provide a signal (WEFAX or a.p.t.) which can then be processed by this system.

#### **Computing Requirements**

PROsat is specifically designed to take advantage of the facilities offered by the Windows95 platform and includes much 32-bit programming code and multi-tasking capability. The computer must therefore have a minimum specification of 486DX2-66, at least 8Mb of RAM, a spare 8 or 16-bit ISA slot, 20Mb of available hard disk space, and an SVGA display (minimum 800x600 in at least 256 colours). Having more RAM allows the simultaneous opening of more image windows; a faster processor produces faster gridding, better multi-tasking and better performance. Video cards offering 16-bit high colour or 24-bit 'true colour' modes give better image production. For the whole of this review I used a Pentium 120MHz computer and substantially better specification (32Mb RAM) than those listed as the minimum. To challenge the system I also used the computer for other jobs - including writing this review and having other programs running.

#### Installation

Although this process is straightforward, it took me longer than I expected because I had to configure an unused port and interrupt combination, as described in the manual. There are easy-to-read instructions and the process is explained without unnecessary complexity. It is important to examine the card before installation. You need to identify the two switch banks used to set the COM port and the interrupt setting - identified by seeing which ports and interrupts Windows tells you are available. After physically installing the card, I installed the software which came on three disks. Later versions come on four disks and include sample images. Windows-95 has the capability to detect new hardware and this it did precisely. The software can process geostationary WXSAT WEFAX and polar orbiter a.p.t. (OK, and GPS signals - but I don't have a receiver for those!). The connector on the card is compatible with the previous PROsat DOS system; the first cable output from the card is connected to the METEOSAT receiver - the second cable is connected to the a.p.t. (polar orbiter) receiver. With the continuous transmissions available from METEOSAT-6 I set the system to receive

#### Input Levels Set-Up

Having fitted the card and configured the software, two more entries are required before routine operations can start. The COM port number has to be set on the tab entries under Receive, options, geostationary/polar. It is possible to fit two cards - one for polar and one for geostationary - and receive and process signals simultaneously. Note that this can already be done to a certain extent - as I will explain.

The last setting-up task is to receive live signals and adjust the individual input signal settings for both geostationary and polar satellites. As with the earlier DOS version there are two tiny potentiometers fitted inside the recessed panel, requiring careful adjustment with a suitably tiny screwdriver. With a signal coming from the METEOSAT receiver, adjustment is made to bring the red band to the recommended average setting - near 250 (on the scale 0 to 255). A visible-light image is preferred for this adjustment because they contain a wider dynamic range of grey scale. After this adjustment, perfect synchronisation should occur each time.

This process is repeated using live a.p.t. from either a NOAA or METEOR WXSAT. In practice, I have found METEOR a.p.t. to reach slightly higher levels than NOAA a.p.t. Following this adjustment live a.p.t. should synchronise properly - assuming that the correct satellite has been selected.

#### Routine Reception of WXSAT Signals

Having set the receiving system up (dish/dipole, pre-amp, receivers and software) the main program is started by double-clicking on the icon. In its basic form, the main menu offers File, Receive, Update, View and Help. There are several icons which start specific processes, or you can use the multiple choice selections from the main menu.

To receive either polar a.p.t. or WEFAX, ensure that the 'front-end' is providing the signal (connect a speaker to the socket on the panel). From Receive - the choices are geostationary, polar, schedule, auto-save, and options. The use of the first four menus require that the various options have already been set to allow for the immediate reception of either geostationary or polar WXSATs. The first action therefore needs to be the setting up of the various options. It is here that we enter future preferences; for geostationary reception we select satellite (METEOSAT), channel (three options of which auto is the most interesting), COM port (as referred during configuration), masks for colour reception and window size (for which I used dual reception). The manual explains the meaning of each option. As the hours pass, you can try the other options.

After setting up 'geostationary', you should set the defaults for 'polar'. Again the options are easy to identify; satellite (NOAA, METEOR, OKEAN), direction (ascending or descending), delay (to allow the WXSAT to rise higher before attempting to synchronise), sync mode, and of course COM port (which should have been set during configuration). So before any satellite is received you simply check the relevant options - taking just a few seconds.

#### 'Geostationary' Facilities

When 'geostationary' is selected the menu offers 'satellite', 'channel', 'colour reception', 'serial port', and those mentioned during setting up procedures. The software has several options for processing and displaying geostationary images. In Britain, 'geostationary' means METEOSAT (although in certain parts of western Britain GOES-E can be received), but the setting can be changed to GMS or GOES - so the program can be used anywhere that these other satellites can be received. At all times you can receive individual frames and also run animation sequences.

There is a choice of preferred display (the options at the bottom of Fig. 1) - see 'image display size'. Full resolution images can be seen in real-time, though this is slightly

tedious because the image is too large to fit in the window, unless you can use a 1280x1024 display, you may need to scroll. Better to use the single or dual window facility and get the 'whole' picture.

For METEOSAT operations there is a channel-changing option. The setting can be switched to 1 or 2, or to 'auto-scheduled'. Autoscheduling uses a pre-set schedule which is fully editable and comes already set to switch channels between 1 and 2 to select the most interesting WEFAX images from each channel. Left in 'auto' mode you can watch selected images come in from both channels. You do need the Timestep (or compatible) METEOSAT receiver for this process to

Another option is '3-D' display in which white areas are assumed to be clouds and are suitably profiled. There is a temperature readout available, though where accuracy is essential manual calibration using 'ground truth' data is required; you could probably get this from teletext - but then you could also get the temperature you wanted from teletext! The median filter option does as much as it can to remove METEOSAT's country outlines, but this is a challenging process!

#### 'Polar Satellite' Facilities

Before actual reception of a polar WXSAT is started, the required settings must be specified under 'Receive, options' - see Figure 2. The choices are NOAA, METEOR and OKEAN (SICH). Settings for direction, sync mode and type of sync (where required) should be set.



Fig. 1: Screen display - geostationary options.

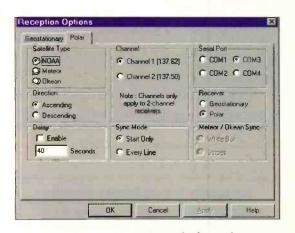


Fig. 2: Screen display - polar options.



Fig. 3: Raw NOAA-14 pass as it was being received on 1 August.



Fig. 4: Above NOAA-14 image with country outlines added.



Fig. 5: METEOR 3-5 image 4 August.




Fig. 6: Geostationary - two-window display.

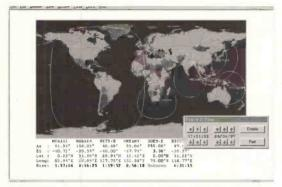


Fig. 7: TrackII screen display.




Fig. 8: Channel changing schedule for METEOSAT receiver.

Reception is then started by clicking either Receive, polar or the specific icon. During reception the image builds up and an a.o.s. (acquisition of signal) time is displayed. The entire pass is viewable in the window - see Fig. 3. showing a NOAA-14 pass. After the pass you can zoom using F9 and F10 (as with the DOS version). Switching between NOAA sections (visible and infrared) is performed using the 'View, section' option again, as with the DOS version. The whole pass is stored at full resolution and can be saved if required occupying up to 4.8Mb.

The 'gridding' (lines of longitude and latitude) option for both NOAA and METEOR WXSATs is useful, but I preferred the country outlines option. For accuracy in either process, Kepler elements (see later in this review) for the period in question are essential. If the outlines/grid does not exactly coincide with reality, adjustments can be made on a 'click-and-drag' basis. You can store the elements with the file. This 'outlines' option worked very well - see Fig. 4 when I applied it to the NOAA-14 image Fig. 3.

#### **Image Display Size**

The size of the image presented on the screen depends on selections made within the software. For METEOSAT WEFAX, there is a choice of reception window modes: 'dual reception', and 'big reception window'. Using the 'dual' mode, the program displays each new image in the 'new' window,

then switches it to the 'old' window before the start of the next image. If the 'dual window' option is unchecked then each new image overwrites the previous one. The size of the individual windows is either maximum (if 'big reception window' is selected) or nominal if not. Each window is sizeable but can be left to show the whole picture, which occupies about one third of the screen - see Fig. 6. The 'big'

window uses a much larger display so only part of the image can be seen without scrolling. There is no preliminary setting for window size for polar images - they display as shown in Fig. 5.

#### Colour

Images can be displayed in 'colour'. For beginners to WXSAT decoding, it is important to understand that none of the WXSATs transmit colour images. The on-board sensors record three wavebands: visible, infra-red and water vapour (which is a section of the large infra-red band). Secondly, images from geostationary WXSATs contain specific formats (that is, fixed areas of the whole globe), so using a mask technique it is possible for a programmer to attribute blue, white and green shades to sea, clouds and land areas respectively. By careful programming, every image format can be coloured effectively. Someone not knowing the technicalities of WXSAT reception could be forgiven for believing that weather pictures were received in colour!

Some palette (colour and contrast enhancement) files are included and can be used to instantly improve image clarity. Under 'colour', the 'load palette' option provides the choice. Alternatively you can create and save your own palette specifically for the image in question. The 'autoset' option does a fair job 'guesstimating' what colours are needed, and you can make modifications as required. Changing the boundary levels of colours is rather easier than the method used in the DOS version, and a number of overlays are provided which help minimise colour bleed (where the wrong colours are displayed on features). I need hardly say that by the time the user has experimented with colour palettes, he or she can appreciate the extra-ordinary number of facilities included within the package.

Figure 6 shows the 'two windows' option when receiving METEOSAT images.

#### **Autosave**

For both METEOSAT and polar satellites, the PROsat can be set to automatically save pre-selected satellite passes and/or individual METEOSAT images. Under the 'receive' option (Main menu), 'schedule' lets you set up a list of either formats/times for METEOSAT transmissions or satellites and times for the polar WXSATs. If you are not using a PROsat receiver then you cannot (automatically) switch channel frequencies (137.50, 137.62 or 137.85MHz) but you can still leave the system to receive and save passes from one polar WXSAT. The 'polar autosave' option enables this. During METEOSAT reception the program will switch to receive a scheduled polar WXSAT - so you can monitor both, in sequence.

#### Animation

Geostationary WXSATs transmit images containing scans of specific areas which are made at regular intervals. The 'D2' area from METEOSAT contains an infra-red image which includes the western part of Europe, and the whole of Britain. This is transmitted approximately every thirty minutes. By saving each D2 image and replaying them sequentially, an extremely effective 'movie' can be made, revealing cloud movements. There is an option to display this in colour or black-and-white, and you can leave this running while still collecting and displaying other formats.

Animations are opened as configuration files from the 'File' menu. Using this option you can prepare a number of

sequences, such as D2, C02, CTOT etc. You can 'open' an already prepared sequence, or you can define a 'New sequence'. The 'open' option also opens a number of other types of files: images, tracking windows, animations, and NOAA image sections. It is possible to run multiple animations

#### **Configuration Files & Tracking Windows**

These are files which you didn't know you needed! On most occasions you will want to receive images from NOAA-12 or 14's next pass, without being sure exactly when this occur. From the File menu you can open a pre-set configuration file which immediately displays a tracking window showing pre-selected satellites, the time of the next pass, and also sets up the reception data for you! You set your own preferences and save these as a new configuration file. This saves repeatedly checking that METEOR or NOAA selections and directions are set correctly. When you have mastered this facility, you will realise it is a real time-saver.

Also located in the File menu there is an option for 'new tracking window'; this is a version of the TrackII display which you can set up with your preferred satellite combinations and save. This is loaded up within the program and provides quick information on passes. There are more advanced facilities available for PROsat receiver owners.

#### TrackII - Satellite Tracking Program

As already mentioned, PROsat itself now has the facility to save sets of configuration files, each containing up to six satellites in Trackll format, and these can be loaded in seconds by pressing a function key. At first sight, Trackll itself appears to be a fairly basic satellite tracking program which can monitor up to six satellites simultaneously, showing the footprints of each - hardly an earth-shattering innovation. However, that is an 'iceberg' view. Trackll actually has much more inside.

The Main Menu options are File, Edit, Satellite, View, Update, Table, Clock, and Help.

With the TrackII display you can have on screen a selection of up to six satellites (or five with the Sun). Using Satellite, you can add, remove or swap satellites to get your preferred group of six. I chose NOAAs 12 and 14, METEOR 3-5, OKEAN-4, SICH-1 and GOES-E. Once six are selected, 'add' is removed from the options list. 'Swap' will always swap the last satellite for a new one.

After completing the collection, you can save this group as block-1. Four blocks are available so you can save combinations of NOAAs, METEORs, and any other satellite combination that you want to monitor regularly. MIR is worth tracking if, like me, you regularly listen out for the conversations transmitted on 143.625MHz. I set block 4 to store the geostationary WXSATs MET-6, GOES-E and -W, GOMS, GMS-5 and FENGYUN-2. This gives a good perspective on the world's weather coverage. Each block can be called by the press of a function key - F9 to F12 inclusive.

Having selected your preferred satellite block you can use 'View' to choose the display features. Options include ground track (which leaves a trail showing the satellite's previous path), name (the label, such as NOAA-14), footprint (the ground circle in which the satellite's signal can be received), rise-set sounds (the computer beeps when any displayed satellite is rising or setting), alternate map

(this switches to the US centred projection), and status bar (an area at the bottom of the display screen). I set all options on.

From time to time you may wish to enter a new satellite into the program's database, or to remove one no longer of interest. This

is done under Update, add/delete satellite. An entry box is opened enabling you to enter basic information such as name and catalogue number. This is sufficient when you are going to use the update by file method to enter the complete element set. The database can handle a total of 64 satellites, plus the Sun.

The remaining options under 'Update' are less likely to be used frequently. User position lets you set your longitude and latitude automatically if, by luck, you live in one of the cities included in the database. All major cities are there including Plymouth! Alternatively, you can enter the data yourself. The final option allows the export (as a file) of the current Kepler elements in the database (possibly for use in a competitor's program?).



A method of producing a printed schedule of one or more satellites is almost essential if you are wanting to fit in a live pass or two during an otherwise busy day. Options quick, full and multi-schedule provide a single-satellite listing, a full minute-by-minute listing, and a quick-form summary of each displayed satellite, respectively. In each case the list can be printed.

Future events can also be simulated using the Clock option from the Main Menu. This offers the options fast (to fast-forward the displayed satellites), slip (which freezes the time) and the selection of displayed time (UTC or local). The floating time display (the box shown in the screen picture) similarly allows the time to be changed by clicking the fast or enable options. The latter allows the time setting to be changed to any selected time in the future or past (accuracy subject to the validity of the Kepler elements).

A channel changing schedule - see Fig. 8 - is available for METEOSAT reception to facilitate swopping between channels 1 and 2.

The Help option contains a short summary of the commands available from the menu, and their operation. The manual seems to form a better guide.

#### Summary

The PROset package is comprehensive and should work efficiently with any WXSAT receiver, though naturally it is optimised for use with Timestep's own product. By the time I had finished testing the software, Peter Arnold, the programmer, had incorporated virtually every suggestion that I had made - so how can I criticise the result?

Although at £299 plus VAT, the price may seem high, the product includes software for every WXSAT monitoring requirement - real-time colour display, programmable pass scheduling and image enhancement and analysis. What more do you need? PROsatll is available from Timestep, PO Box 2001, Newmarket, CB8 8QA. Tel: (01440) 820040, FAX: (01440) 820281.

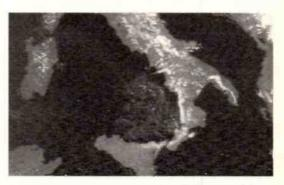


Fig. 9: Close-up of the METEOSAT CO3 format showing Sicily.

## NUMBER ONE FOR



Turn your PC into a wide band receiver

The explosive growth of the Internet over the last few years has brought a wealth of information to PC users around the world. However, as you know, long before the Internet existed the airways have been filled with

communications of all kinds broadcast radio and television, ham stations, marine and aviation to name just a few. The IC-PCR1000 lets you listen to this exciting world from your computer. Don't miss out.



- USB, LSB, CW, AM, FM, WFM
- 3 interface screens to choose from
- Real time bandscope function
- Wide frequency coverage with all mode receive-
- Unlimited number of memory channels
- Automatic mode
- IF shift function
- Noise blanker
- Digital AFC function
- S-meter squelch
- CTCSS tone squelch decode function
- RF attenuator (20db)
- External speaker level control
- Super fine tuning to 1Hz
- 9600 baud data receive capability

#### Only £369 incl Vat.

Or £39 deposit and £30.30 for 12 months.

APR 19.9% Computer not included

#### SALE...SUPER LOW PRICES

## MVT-7100 100kHz - 1650MHz NFM/WFM/SSB/AM

- 1000 memories
- Signal strength meter Illuminated keypad -
- display 500 channel pass memories
- 30 channel per second
- speed Unique mode
- NiCads and AC charger





**MVT-7200** 100kHz - 1650MHz

- NFM/WFM/
- SSB/AM
- 1000 memories
- Illuminated keypad display Signal strength meter
- Built in ferrite AM antenna
- Narrow band SSB filters
- Improved SW selection Improved selectivity ans
- battery drain 30 channel steps per second
- NiCads and AC charger

#### Price: £299.95

Deposit £30 & 12 x £24.79 (19.9% APR)

PER LOW PRICES

#### Calling all HAND HELD SCANNER USERS!!!

We know that any user of hand held scanners would like to improve the performance on medium wave and shortwave, especially when used at home. Martin Lynch & Son can offer two new products to assist in boosting the usability of your scanner today!

#### MvDEL ML-2Q Passive Preselector £49.95 incl. VAT.

Now includes scanner/receiver lead.

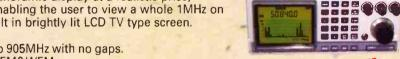
MvDEL ML-AT2 £59.95

Now includes scanner/receiver lead,



#### Standard AX700mkll

he only base scanner on the market with panoramic display at a realistic price, enabling the user to view a whole 1MHz on the built in brightly lit LCD TV type screen.

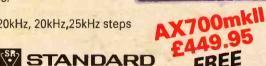


- 50 to 905MHz with no gaps.
- AM/FM&WFM
- 1kHz,5kHz,10kHz,12.5kHz,20kHz,20kHz,25kHz steps
- 100 memories
- 10 search banks
- Band Scope built in
- Memory scan

Price:

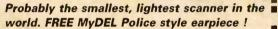
£229.95

Housed in strong steel case



MAINS PSU

#### Standard AX400mkll



If you don't want all the frills of the much larger handheld scanners offered by Yupiteru, AOR and others then take a very close, (its so small youill have too!) at the AX-400mkl1. Engineered by Standard the AX-400mkl1 offers receive performance that 'sets the standard' amongst its competitors. Its so small and lightweight that you really can conceal the tiny scanner about you without fear of being detected. If you want the very best on Air Band, Cellular, Public services and other 'discreet' frequencies then phone today for more details.

- 500kHz-1299.999MHz AM/FM/WFM
- 1kHz-100kHz step sizes Only 16mA in
- Battery save mode Dual watch
- function
- 800 memories 20 search bands
- Runs off two AA batteries

NOTE: Please check that your STANDARD scanner is purchased from an authorised dealer. The AX-400mkll & the AX-700mkll will not have any distributer back up if purchased elsewhere

#### **NEW Icom ICR-8500**

The new IC-R8500 has proved itself to be the professional choice for all band monitoring. Covering 100kHz to 2GHz with no gaps and all mode fitted as standard.

- 100kHz to 2000MHz
- Incredible 10Hz resolution
- All mode including USB/LSB, CW, AM, FM& WBFM
- **Built in TCXO for unrivalled frequency** stability
- IF Shift & Audio Peak Filter
- Noise blanker, RF Attenuator & selectable AGC
- **Digital AFC**
- 1000 memories including Alpha Numeric tagging

- RS-232C serial Port
- **Versatile Scanning functions**
- 13 different tuning steps
- Optional Voice Announcement

RRP £1695

#### ML Price: £1549

Available on Low Cost Finance, £159 deposit and 36 payments of £50.49, APR 19.9%.



SITE: http://www.martin-lynch.co.uk



- Martin Lynch can also offer finance terms upto 36 months. Deposits from a minimum of 10%. We welcome your part exchange against any new (or used!) product, provided its clean and in good working order. Call the Sales Desk today. APR, 19.9% Payment protection is also available
- All units are brand new and boxed and offered with full manufacturers RTB warranty. All prices quoted for cash/cheque or Switch/Delta card
- Finance on all products is also available. (Subject to status).

140-142 NORTHFIELD AVENUE, EALING, LONDON W13 9SB

#### 58 361

#### MyDEL Long Wire Balun

The Mydel Balun is designed to reduce the impedance of a long wire to a low impedance more closely matching that of the receiver or scanner's input circuit. Will help reduce electrical noise from internally generated sources within the home. Ideal when used with the MvDEL ML-Q2 Passive Preselector.

£22.95 p&p £3.50



#### MvDEL Shortwave Antenna

Only 40ft (16 metres) in length, this simple to install end fed wire antenna is ideal for the newcomer to ShortWave Listening. Supplied with 15ft of coax cable and terminated

with a PL-259 plug, this is ideal to use with any receiver.

£39.95 p&p £3.50

#### **Opto Electronics Scout**

The most innovative product for scanners of 1995? Connect this little frequency counter up to your AR-8000 and see it make the scanner jump onto a frequency that its literally just "sniffed" out of the air! Termed "Reaction Tune", it has many uses both for the hobbiest and commercial user.

RRP: £449. ML Price: £369

Super low cost finance available from only £27.50 p/ml

#### **ICOM ICR-10E**



- All mode FM, WFM, SSB, CW, AM 500KHz-1300MHz **Real Time Bandscope** 1000 memories Alphanumeric tag to
- each memory **Tunable bandpass** filters employed for excellent RX performance Multi function dot matrix display
- Full Computer access capability.

Now available from stock RRP £379.

ML Price £339

Also available on Low Cost Finance, Deposit £39 & 12 payments of £27.55, APR 19.9%.

#### BAYGEN "FREEPLAY" WIND-UP RADIO

**Exclusive** to Martin Lynch

£69.95.



#### **DIGITAL SIGNAL PROCESSORS**



**NEW LOW** 

DSP 9+ DSP 59 \* DSP 599zx \* MFJ-784B Digital Signal Processing will enhance any receiver performance by removing one main ingredient - NOISE! If you haven't heard a DSP unit work, then call into the London Showroom for a demo. MFJ-784B All mode Tunable DSP....£249 DSP 9+ All mode DSP at only ......£189 DSP 59+ As above but more features ......£249 DSP 599zx NEW! Hyper speed processor, alpha display and more .....£349

## NEW MVT-9000 PHICE

Now established as

THE handheld scanner to own (along with the ICR-10E), the MVT-9000 offers an excellent Bandscope facility. full coverage to 2039MHz (with no gaps) and all mode. The price is down and you can buy on our special LOW COST Finance.



Deposit £40 and 24 payments of £17.28, APR 19.9%.

#### JRC NRD-345

#### THE NEW JRC RECEIVER IS NOW IN STOCK!!!

"The NRD-345 is a little honey of a good receiver" says John Wilson **SWM May 1997.** 



RRP: £749. Deposit £79, 12 payments of £61.53, or 24 payments of £33.56, APR 19.9%.

#### & NEW AR-5000+3



The widest frequency coverage offered by any Base scanner available - 10kHz to 2600MHz. All mode and ideal for either base or mobile use. Introduced during April, the new AR5000+3 is a standard version of the original with 3 enhancements (hence the +3):

Synchronous AM AFC Noise Blanker

AB-5000 "Original" £1399, (RRP £1495), deposit £159, 24 payments of £62.12, APR 19.9%, or 36 payments of £45.04 APR 19.9%.

AR5000+3 £1595, (RRP £1749), deposit £189, 24 payments of £70.44, APR 19.9%, or 36 payments of £51.07, APR 19.9%.

"WEEKLY COST FROM ONLY £10.391"



#### AKD TARGET RECEIVER

The ideal way to starting off the wonderful hobby of Short Wave listening. Offered with mains PSU, Short wave aerial wire and operating manual.

£159.95 p&p £7.50

#### AR-8000UK <u>sale...sale...sale</u>

Despite its advancing age (3 years is a long time in scanner design!), the 'grandad' of scanners, the AR-8000, still sells well. Full frequency range, (no gaps), Alpha display, PC compatible and supplied with NiCads &



#### **NEW LOWER PRICE of £299**

Finance available from under £25 per month

#### 5th EDITION UK SCANNING DIRECTORY

Available from stock. Order yours now, before they ban it from sale! ONLY £18.50 P&P £2



#### es@martin-lynch.co.uk E-MAIL:

- CALL TODAY FOR THE LARGEST SELECTION OF NEW & USED EQUIPMENT IN EUROPE.
- TEL: 0181 566 1120
- FAX: 0181 566 1207
- CUSTOMER CARE: 0181 566 0 566

ed credit broker. Full written details nance is subject to status. E&OE. £10

**OPENING TIMES MON - SAT : 9.30 - 6.00** 

#### **COMPUTER FAIRS**

#### **Crawley Computer Fair** Saturday 27th September

Crawley Leisure Centre, Haslett Avenue

#### **Eastbourne Computer Fair** Sunday 28th September

Cavendish Sports Centre, Eldon Road

#### **Hastings Computer Fair** Saturday 18th October

White Rock Theatre, White Rock

#### **Crawley Computer Fair** Saturday 8th November

Crawley Leisure Centre, Haslett Avenue

LARGE AMOUNTS OF NEW AND USED HARDWARE/SOFTWARE ETC. AT HIGHLY COMPETITIVE PRICES!!!

#### Open 10am – 4pm Admission £2 adults, £1 OAPs and under 16s

**Enquiries/stand sales:** BEACOMP 01342 842966

Now published every three to four months containing 100s of out of print old and collectable wireless and IV books and magazines and now incorporating "The Vintage Hardware List" that contains for sale - vintage domestic radios, communications receivers, audio equipment, values, vintage components etc. Send six first class stamps for next list or £4 for next four catalogues.

#### **NEW BOOKS**

Valve Communication Receiver Handbook, Contains circuits and technical information for valve communication receivers both commercial and of military origin. 1940s - 1960s. Incorporates a surplus/commercial cross-referenced valve guide, Large format. Approx 100 pages. Facsimile copy \$16.50 P&P \$2.50.

1930s-1950s Valve Equivalent Data, Much useful information, 68 pages. \$97.50 Including P&P

Janes Military Communications 12th edition 1991-1992. A vast volume of 814pp. Large format, wraps. Contains descriptions, photographs and basic details of the world's military communications equipment. Brand new, Published at over \$100. Huge price reduction \$25 P&P \$5.50. Overseas postage extra. Two copies at \$50 post free.

Eddystone Communications Receiver Data 1950-1970. A facsimile reprint of the circuit diagrams, general

Eduystone Communications Receiver Data 1950-1970. A facismile report of the circuit diagrams, general description and some service notes for sets from 1950-1970. 50 pages. 89.75 incl P&P.

Radar. P. S. Hall (et al.). An absorbing and informative study by authors from The Royal Military College of Science. Covers the origin, development and operation of military tadar from Chain Home to Patriot, etc. Numerous photos and illustration of equipment and its principles of operation. 170pp. Published by Brasseys Weapon Technology series at \$25. Our Price \$7.50 P&P \$2.50.

R1155 Receiver Data. Contains circuits and technical notes facsimile copy. 47 large format pages. \$11.75 including P&P. Radio Valve Data Manuals. Based on Brimar manuals. Published in the 1950s. Contents include valve ratings, equiv lents, characteristics, base connections etc. Both volumes 90 pages each. £14.50 the two-volume set, incl P&P.

R210 Army Communication Receiver Data, Facsimile reprint of circuits and technical notes, 35 pages, \$9.25

Including PAF.

Racal RA17 Communications Receiver Technical Service Manual. Facsimile copy, contains general description includes circuit diagrams, layout and alignment and brief fault finding notes. Large format. 46 pages. 59,50 incl PRP.

AR88D Communications Receiver Manual. A facsimile reprint of circuits and data. Includes maintenance and alignment procedure. 25 pages. Large format. 59,25 incl. PRP.

Wireless Set (Canadian) No. 19 Mk.III Technical Manual. Faesimile copy, contains detailed description, layouts circuits, operating instructions, etc. 62 pages. Large format. \$12.50 P&P \$2.50.

Receiver Type R107. Facsimile reprint. Circuits, data, technical notes. 11 pages. Large format. £7.50 incl P&P. Principles and Practice of Multi-frequency Telegraphy by J. D. Ralphs. This book presents a study in detail of multi-frequency shift keying which since the early 1966s has formed the main means of HP communication between the UK Foreign Office and its embassies. Invaluable to anyone concerned with telegraphy and data communications. 206pp, brand new, illus. Published by the IEE at £55, our price £22.50 P&P £2.50.

All items advertised are available from our small shop at the address below as well as pre-war and post war broadcast receivers, valve communication receivers, govt. surplus items, vintage and amateur radio gear, lots of odds and ends. Callers welcome. Thur, Fri, Sat 10 - 6pm. Other times by appointment.

#### (Dept SW) CHEVET SUPPLIES LTD.



157 Dickson Road, BLACKPOOL FY1 2EU Tel: (01253) 751858. Fax: (01253) 302979 Telephone orders accepted.



# Toll the co

#### he Conet Project Recordings of Shortwave Numbers Stations.

Numbers Stations are found all over the shortwave spectrum. They emit unusual transmission of synthesized voices reading sets of phonetic letters and or numbers. The origin of these stations is in dispute. Their purpose is unclear. There are many dozens of different signal types on the air, each run by different organizations. Some of these organizations should have been closed down after the 'end of the cold war', yet they continue to transmit like clockwork. No one has ever compiled a set of Numbers Stations recordings for sale to the public, Until now.

The Conet Project: a quadruple CD covering 25 years of Numbers Station activity, with detailed logs, essays, and a difinitive lookup table of all known Numbers Stations, including Morse Numbers Stations. An invaluable and fascinating resource for all listeners, this is the difinitive reference work on the mysterious field of Numbers Stations, containing very rare recordings from as early as 1971 and up to date examples of currently operating stations. This is a limited edition release.

Catalogue Number: 59Ird tcp1 irdial@irdialsys.win-uk.net | Irdial-Discs fax: 44+171+351+5858 http://www.ibmpcug.co.uk/Tirdial/conet.htm Irdial-Discs Address: Po Box 424 London SW3 5DY

Mail Order: THESE Records,112 Brook Drive, London SE11 4TQ UK Telephone: 44+171+587+5349 Facsimile: 44+171+582+5278 The Quadruple CD costs: £27.50: VISA MASTERCARD and ACCESS accepted. EUROPEAN AIR MAIL + £2.00 postage & packing.UK & Surface mail ANYWHERE + £1.50 postage & packing.USA AIR MAIL + £3.00 postage & packing. ZONE 2 AIR MAIL (JAPAN AUSTRALIA etc.) + £3.75 postage & packing

Distributed by PHD: Unit 15, Bushell Business Estate, Hithercroft, Wallingford, Oxon OX10 9DD Telephone: 44+1491+825+029 Facsimile: 44+1491+826+320

#### Fax, Satellite and RTTY Weather Reports by P. C. Mitchell

Shows how easy it is to receive stunning weather satellite pictures and high grade charts and faxes from all over the world and explains how to interpret them. This new book has been completely updated, gives transmission times and frequencies and the equipment required. £11.50.

#### Weather Reports from Radio Sources by P. C. Mitchell

Step by step guide to monitoring weather reports from around the world. International frequency list includes VOLMET and its workings, and time, mode and location, £7.50.

#### **Shortwave Eavesdropper CD-ROM**

Gives instant access to well over 32,000 frequencies and 42,000 callsigns listing military, tactical, ships - naval and merchant, embassies, aeronautical, press agencies, weather stations and countless more. £19.50 incl. worldwide post.

#### **Scanner Busters 2**

Explains new technology and encryption used on VHF/UHF. £5.00.

#### Scanning the Maritime Bands

Lists all the VHF channels and frequencies in UK and Europe and shows how to monitor local shipping. £9.50.

#### **Shortwave Maritime Communications**

World's coastal stations and shipping frequencies are listed as well as detailed chapters on how best to monitor all the maritime bands. £15.50.

#### EAVESDROPPING ON THE BRITISH MILITARY

The only book that shows you how to monitor the military, their communication systems and has large frequency lists. £18.75.

#### The Satellite Hackers Handbook

UK book giving all you need to know about satellite reception. £18.75. Prices include UK post. Overseas postage extra.



Ask for free catalogue



(SW107) Abbot Street, Perth PH2 0EB, Scotland Tel & Fax: 01738 441199

E-mail: interproducts@netmatters.co.uk



Are you a c.w. nut? Then this inovative add-on filter unit designed by Robert Pendfold could be just what you're looking for. This month we bring you the final part, which covers the construction and details of how to use the filter.

#### **Circuit Operation**

he main circuit diagram for the c.w. processor appears in Fig. 1.5. The circuit diagram for the audio oscillator is shown separately in Fig. 1.6. Taking Fig. 1.5 first, IC1 operates as the input amplifier and provides the circuit with an input impedance of about

The elliptic highpass filter uses C3 to C7 plus L1 and L2 in the standard five stage arrangement. R3 and R4 ensure that the filter has suitable source and load impedances (470 $\Omega$  in both cases).

IC2 is used as a non-inverting amplifier which boosts the signal by a factor of 11. The output from IC2 is fed to a conventional fourth order highpass filter based on IC3. The combined response of the two filter blocks gives a cut-off frequency at just under 650Hz, and there is nearly 60dB of attenuation at 300Hz.

The elliptic lowpass filter used C14 to C18 plus L3 and L4 in what is again a conventional five stage arrangement. R14 and R15 provide the circuit with suitable source and load impedances and once again these are both  $470\Omega$ . IC4 operates as a non-inverting amplifier which has a closed loop voltage gain of 23

The signal is then fed to the two third order lowpass filters. These are based on IC5 and IC6 and together with the elliptic lowpass filter they provide a cut-off frequency at just over 900Hz and about 60dB of attenuation at 1.5kHz.

A -3dB bandwidth of just over 250Hz is therefore produced by the highpass and lowpass filters. R26 is the volume control for the direct signal and its output is coupled to the power amplifier.

This is based on IC7 (an LM386N) which has more than sufficient output to drive any normal headphones and with some types the drive level may be excessive. It would then be advantageous to add a resistor of about  $100\Omega$  in value in series with C29

The phase locked loop tone decoder is based on an LM567N (IC8) which is specifically designed for this task. A 12V supply is far too high for the LM567N and R29 is therefore used to provide a voltage drop that produces a supply potential of about 6V for IC8.

C33, R30 and R31 are the timing components for the v.c.o. and R31 enables the free-running v.c.o. frequency to be set at the centre of the filter's passband. C34 and C35 are the capacitors in the tone decoder's lowpass filters.

D1 is the l.e.d. indicator and it is driven from the open collector output of IC8 via current limiting resistor R32. The l.e.d. current is about 5mA, which should hive good brightness from any l.e.d. of reasonable quality.

Turning now to Fig. 1.6, the audio oscillator uses IC9 in the standard triangular/square wave oscillator configuration. IC9b operates as the trigger circuit and a square wave signal is produced at its output. IC9a is used as the integrator and a triangular waveform is generated at its output.

In this case it is only the triangular signal that is needed and it is fed to a conventional third order lowpass filter which has IC11 as the buffer amplifier. The oscillator's output frequency is about 800Hz and the filter's off frequency is a little higher than this. Consequently, the fundamental frequency is passed straight through to the output, but the harmonics are severely attenuated.

...

....

....

This rounds the triangular waveform to produce a reasonably pure sine wave signal that is coupled to the power amplifier via volume R42. R27, R28 and R41 form a simple passive mixer at the input of the power amplifier.

On the face of it, there is no difficulty in using the output of IC8 to switch the audio oscillator on and off. In reality, things are complicated by the need to avoid loud switching 'clicks' each time the oscillator is switched on or off. Various methods of gating the oscillator were tried, but only one gave a really 'clean' output signal.

This method was adopted in the final design, and it uses a CMOS analogue switch (IC10) in parallel with C37, which is the timing capacitor in the oscillator. When the switch is in the 'on' state, it blocks oscillation by virtually short circuiting C37

This stops the circuit from oscillating but it does not produce any large or sudden changes in the output voltage that would generate switching 'clicks'. R36 and C38 slightly slow down the switching of IC10, which further helps in the quest for noise-free gating.

Note that if the reconstructed audio facility is not required, the entire circuit of Fig. 1.6 can be omitted, but everything in the circuit of Fig. 1.5 will still be required. If the tuning indicator is not required either, also omit IC8, C30 to C35, R29 to R32, D1 and R31

#### **Power Supply**

The c.w. processor has a current consumption of xx mA under quiescent conditions, but the consumption increases significantly at high volume levels and when D1 is switched on. The circuit was originally designed for use with a 12V battery supply, but it operates quite well with a mains power supply provided it has a very low output noise level.

which uses a full wave bridge rectification and a small the output. Slight 'hum' is evident on the output of the Fig. 2.8: The component overlay for the printed circuit board.

Fig. 2.9: Details of the p.c.b. track pattern (actual size, copper side view).

prototype c.w. processor with R26 at maximum volume, but the 'hum' is not noticeable in normal use.

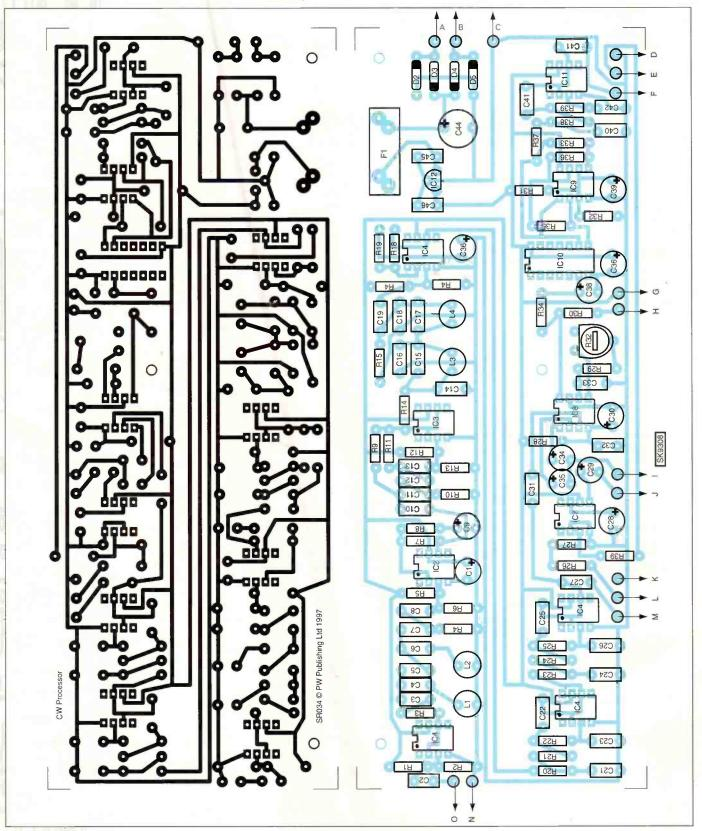
Perfectionists can reduce the 'hum' to a totally insignificant level by increasing the value of C44 to  $2200\mu F$ .

#### Construction

Details of the printed circuit board are provided in Figs. 2.8 and 2.9, which respectively show the component and the underside views of the board. Building the board is

reasonably straightforward, but as there are so many components to deal with, it is obviously necessary to proceed very carefully in order to avoid the odd error here and there.

It is important that the filter capacitors are all miniature types as there is not a great deal of space available on the board for most of them. They all have a lead spacing on 7.5mm, but cased capacitors having 5mm lead spacing will fit into the layout reasonably well.



It is not a good idea to use uncased capacitors having the wrong lead spacing, as one of the leads can easily become detached when manoeuvring them into place. The filter capacitors should have the tolerance of 10% better.

The four inductors must be types that are suitable for use at audio frequencies and not radio frequency chokes. The circuit has only been testing using the inductors specified in the components list and it cannot be guaranteed to operate properly with other types.

Also, other indicators might not fit into this component layout correctly. Therefore, the use of substitute inductors is not recommended. Only one of the integrated circuits is a MOS type and that is IC10.

The normal anti-static precautions are therefore required when dealing with this device, but it is a good idea to use holders for all the d.i.l. integrated circuits. The 4066BE is pin-for-pin compatible with the 4016BE, but is not recommended for use in audio circuits. Accordingly, it is probably best to only use a 4016BE for IC10 in this circuit.

The fuse is mounted in a pair of fuse-clips which are soldered direct to the printed circuit board. The fuse-clips must be the type which has two printed circuit tags, such as the Maplin 'type 1' clips. Be very careful to fit the four rectifiers with the correct polarity as mistakes here could cause costly damage.

Once all the components have been added, complete the board by fitting single sided solder pins at the points where connections to off-board components will eventually be made.

A metal instrument case at least 250mm wide is needed to accommodate this project. For safety reasons the case must be a type which has a screw fitting lid or outer cover and not one that has a clip-on lid that would provide easy access to the mains wiring. Also, the case must be of all metal construction, and reliably earthed to the mains earth lead.

The printed circuit board is mounted on the left hand section of the base panel, leaving sufficient space for the mains transformer to its right. Solder tags are fitted on both of the mains transformers mounting bolts to provide chassis connection points.

Mount \$1 well towards the right hand end of the front panel so that it is close to the mains transformer. The input and output sockets are mounted on the front panel of the prototype, but they can obviously be relegated to the rear panel if preferred. Standard jack sockets are probably the best choice, but it is obviously all right to substitute a different type if it is a better match for your other equipment.

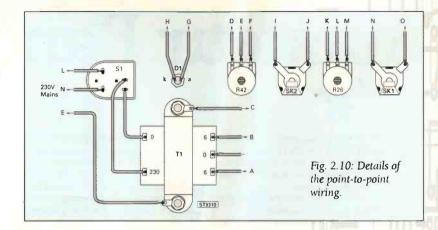
Details of the hard wiring are provided in Fig. 2.10, which should be used in conjunction with Fig. 2.8. The wiring is generally straightforward and should provide no major difficulties. However, as some of the wiring carries the main supply, it is important that it is free from errors and that the competed wiring is checked very thoroughly just in case a mistake has been made.

As this project involves connections to the mains supply, and is fairly complex anyway, it is not really suitable for those of limited experience. It is not essential to use screened cable for any of the signal wiring provided it is kept reasonably short and well clear of the mains transformer and the mains wiring.

A mains transformer having a secondary current rating of 100mA is satisfactory if the unit is only used with headphones. However, a secondary current rating of 200mA or more is needed if the unit will be used to drive a loudspeaker. It should not be used with a loudspeaker that has an impedance of less than  $8\Omega$ .

#### In Use

Start with R31 at a roughly central setting. The input of the processor is connected to either the headphone socket or the



tape output of the receiver using a screened lead.

Using the headphone output has the advantage that the input level to the processor can be adjusted via the receiver's volume control, but satisfactory results were obtained when using the tape output of a Yaesu FRG-8800 receiver.

If the signal level from a tape output seems to be slightly excessive, with the background noise tending to hold D1 switched on, reducing the value of R7 to about  $10k\Omega$  will reduce the gain of the processor to a more suitable level. If you connect the processor to the headphone socket, experiment a little to find the optimum volume control setting on the receiver.

This will be the highest setting which does not result in background noises almost continually activating D1. The receiver's volume control is then left at this setting and the volume is controlled using R26 and R43 in the processor.

Resistor R31 must be given the correct setting before the unit can be used in earnest. If suitable test equipment is available, use an audio sine wave generator and some form of audio level generator (such as an audio millivolt meter or an oscilloscope) to set the audio generator's frequency a the centre of the filter's passband. This should be at about 750Hz.

Diode D1 will then switch on with R31 adjusted within a small range of settings. Simply adjust R31 to the middle of this range of settings. In the absence of suitable test equipment, set the receiver to the c.w. model and tune to an a.m. transmission so that a heterodyne beat note is produced by the receiver.

The frequency of the note can be altered by adjusting the receiver's tuning control, effectively converting it to a crude audio generator. Adjust the tuning control 'by ear' to the centre of the filter's passband. Due to the sharpness of the filter's response, it should not be too difficult to do this quite accurately. D1 should then switch on with R31 at a small range of settings and, as before, R31 is set at the middle of this range.

Initial tests with the prototype were made using the unit on the 40m band and results were very encouraging. In many cases, there was a plethora of c.w. signals when listening to the direct audio output of the receiver. But only one audible on the output from the processor.

The audio reconstruction facility works well and can track quite fast c.w. rates. However, it might be defeated by really high speed Morse, or by the occasional operator who produces virtually non-existent 'dots'. When reception conditions are very poor, especially when there is severe fading, it is probably best to full back-off R42 and not use the reconstituted audio signal.

## **Amateur Bands**

PAUL ESSERY GW3KFE
PO BOX 4
NEWTOWN
POWYS SY16 1ZZ

#### Round-up

e are well past the sunspot minimum, but as yet there is little sign of a serious improvement. Either this is going to be a low-peak cycle, or we can expect an explosively-fast improvement. No bets on which!

At the time of writing we are in the middle of a hot spell, so the static crashes are worse than normal, especially on the lower bands, with thunder and lightning in the distance.

#### **Antenna Tuners**

We are sometimes asked "What's the profit in buying an a.t.u.?". Personally, I wouldn't consider buying one, having enough tools and knowledge to home-brew. However, let's rephrase the question: "What's the profit in using an a.t.u. at your station?"

If you have a dipole for the centre of each band, each fed with coaxial cable by way of a balun at the feedpoint, then you need only think of an a.t.u. for 1.8 and 3.5MHz - so your a.t.u. is a simple affair covering just these two bands, and then only if you insist on covering the entire band. Forget 80 and Top Band and you don't need a tuner at all. A bit more complex is the 1.8MHz end-fed Zepp used on all bands, where the a.t.u. must cope with large excursions of both resistance and reactance On the other hand, there are some favoured feeder lengths in the older textbooks which are useful, even though the usual explanation of this antenna's operation is balderdash! If, like so many of us, you must make do with an end-fed wire to fit your space, fed against the best earth arrangement you can manage, then an a.t.u. can make a mighty difference to your reception. The snag for the listener is this: I can put my transceiver on the  $50\Omega$  dummy load, then back on my a.t.u, poke some r.f. power up it, and tunertwiddle until I see unity s.w.r. between tuner and rig. Without the transceiver, I can fall back on my MFJ-959, or home-brew test gear. As a last resort I do what the listener usually does - twiddle the a.t.u. knobs until a peak is heard on each band. For a listen-only session I use the rig to tune-up as usual, but I do 'tweak' the a.t.u. for an audio peak - the two seldom go together.

I also find that in my own case, the a.t.u. settings have a tendency to vary with the seasons and between dry and wet weather. Always, though, my a.t.u. gives me some profit, even if it is only the odd decibel! While one decibel isn't very much, remember that it may be just enough to give you copy. In fact, decibels are a bit like peeling an onion every layer of improvement reveals a previously unsuspected layer of DX beneath.

#### Letters

Our tame night-owl, **John Collins** of Birmingham starts by noting that on 7MHz he heard ZA IMH call CQ, followed by a massive pile-up; one would have thought that by now ZAs would be fairly bread-and-butter, so why the pile-up? YZ IPC was asking for cards via YU IABH and A41JZ has been noted around the 0230 mark. John says it'll soon be the 350th anniversary of the city of Moscow, so look out for 'specials'. Still on 7MHz, Mongolia and Kadjikistan have been heard around 0300, but of course, under thus usual attendant horde of Europeans. On the QSL front, John mentions 3W6LI

via XU2A; T77WI to PO Box 3, San Marino City, 47031 San Marino - don't leave out the word 'City'! CQ4FMX to CT1FMX; HB0/DL9YB to the home call; TU/HB9CVB, again to the home call; V44NEF, QSL direct. Next a question, around 2200UTC on 7MHz John heard 3L2GD asking for QSLs via SP2FOV; John couldn't be sure whether the call was 3L2GD or 3L2CD - can anyone out there help please? Finally, John notes that there are still problems with Box 88 Moscow, and that most Russian and CIS stations now give their Box Number or address over the air for QSLs direct.

Ted Trowell, the c.w. addict from Minster, Sheppey tried 7MHz at 0500z for ZL4LO, KP4BY, CY9AA, CO8LY, FG/F2HE, TK/F5LGF, HJ6PPN, HJ1RRL, ZL2AGY, VK4EXA, CO2VQ, ZL4AU, VK3BG; by 0600 FM5HA was audible, and at 1800 CX01 and OY1G. At 0800 Ted shifted to 14MHz and found CT3FT, but by 1500 things were better with YB5QZ, JA7BO, VU2PAI, JR7VHI, JA7SSB, JA1IDY, OY6A, 3V8BB, and a try at 1900z turned up LU9FD, ZP6VT, and PY2NZR.

1500z on 18MHz was the right time for JA8BGO, SV8/DK2OC (Hydra Is), T77C, and TK/F5LGF. Finally, 21MHz where D2JKJ was worked.

Last month we had an input in a familiar hand. but no name - and it's happened again! Anon offers GOWSB and G4AAH on 3.5MHz, and on 7MHz BV5BG, CN8SN, EA8AK, IN3VVK, SM5VDW, UR6MF, YB2PBX. 14MHz shows a long list including APZEH, A61AQ, A71AD, A92GE, CX6FP, EA8EMU, EA8SH, IT9ICS, K4EE, LUIECX, LU4EOM, LU8VCC, OJ0/P/N4EN, OD5PN, PR7FB, PT7VB, PY2ETR, PY5FLA, PY6MZ, PW8TR, P43ARC, RN6BY, VA3NAA, VE2PTL, YVIEFG, ZD7WW. ZD7HI, 4XIMO, 4Z5FB, 5XIT, 5Z4RL, 9G1BJ, 9HIDL, and 9H3JB. 18MHz 'gave' with K2QBV, ZD7MY, 9H1HB, and on 21MHz CE3BPE, - plus of course the usual covey of Europeans. Will the owner of the list step forward, please! Sideband on 7MHz is a favourite with Colin Dean in Barnsley; Colin noted A61AS, BV5BG, CE9EIO, CX2CB, C37URA, DS5RNM, EX8MLE, HL3ERJ, HZIAB, HZICCA, ODSPH, TAIAR, TA211, T77W, UM7TX, VU2SWS, YB2PBX, YC6HDF, YC8TZR, YC0FEO, YKIAO, ZAIMA, ZLIPB, ZL2AXQ, 3V8BB, 4L4MM and 9K2AI. Up to 14MHz and here the sideband logged signals included such as AP50AMR, AP50CM, AP50WAP, A22EW, A47RS, A61AN, A61AQ, A71EF, BA1DU, BD4IE, BOOORT, BV7GA, CY9SS, ET3AA, HS2CRU, JA4HL, JX6RHA, SUOERA, VQ9IE, VR2JE, VU2NGS/50, DU7BDS/MM in the Indian Ocean, ZD7DP, ZD7HI, ZD7WRG, 5Z4RL, 7Z1AB, 9M2TO, 9M8ZZ, and 9N1UD.

#### Convention

This is as good a place as anywhere to mention the RSGB HF and IOTA Convention, at the Beaumont Conference Centre, Old Windsor, Berks., 26, 27, 28 September. Programme includes a full lecture programme, DX Dinner, Partner's Programme, RA Forum, RSGB HF Contest Committee, demonstration station, workshops, Morse Tests on demand - two passport photos and the money - RSGB book stand, etc. Weekend package deals available, details from Fay Huxley or Marcia Brimson at RSGB HQ, on (01707) 659015. If you want to rub shoulders with top DX-ers and listen to how they

achieve it all, this is the event for you.

All sorts of questions in the letter from Paul Hetherington in Cambridge who is ex-G7TLB. First, this learning Morse business. Cue-cards don't really help much at first. Learn the alphabet first, like an actor learns his lines. Once you've got the alphabet learned, get your cue-cards back, and use them to speed up you recognition. Then go and listen to the stuff! Always - repeat always - try to copy stuff that's a mite too fast, as when you get 100% copy you haven't gained any speed from that session! Also, don't forget procedural signals such as AR and VA. These are normally written with a bar over them to signify they are sent as a single symbol - VA then is di-di-dah-di-dah rather than two separate letters. Another thing; do try and listen to Morse on the air, in particular the 'Martian Morse' exponents simply because they are harder to copy! Too much of the perfect computer-generated stuff doesn't help, as no-one - not even old GW3KFE ever sends perfect Morse on a straight hand key.

Next he asks about noise. Try a receiver on batteries, and see if switching the mains off gets rid of the noise. If so, you can choke the mains input to the house, maybe at the house side of the meter. A choke on the telephone lead where it comes out of the wall will reduce pick-up there. Now another choke at the receiver mains lead - all of the 'clampon' variety for obvious reasons. On the earthy side, it might be worth cutting some quarter-wave radials of thin wire and 'losing' them under the carpet.

As to connectors, a genuine Belling-Lee was designed to match its cable, so is a BNC. Either are better than a PL-259-series, particularly of the 'el cheapo' breed. As for the loss in a BNC/PL-259 adaptor or in going from 50 to  $75\Omega$ , if after allowing for measurement tolerances, you can measure it accurately, you're a better man than I am, Gunga Din!

Still with Paul and the noise problem, it is always the ideal to suppress the noise at source. Clearly, you can't always do this, so then you fall back on what are, at best, palliatives. An electric drill, for example, radiates from its mains lead; the mains plug may be suppressed, but the noise is picked up on, say, the telephone wires, or radiated from the flex back into into the mains wiring and of course also to the receive antenna. The easiest check is to make up a short lead with a resistor across the end and a connector to match the receiver input. If the noise is antenna-borne, it'll be inaudible when you go to dummy load; and in my personal circumstances that's the case 95% of the time. I have a PL-259 with a small  $5\,\mathrm{I}\Omega$  resistor wired inside the connector as a vital piece of test gear.

Finally, to Paul's lists. Weeding out the European stuff, we see OJ0/DL1AN for Market Reef on Top Band, and on 3.5MHz a 7X, SV9CVJ; 7MHz offered EA8AK, ZA1MH, HJ8RPV, ZA1MH again, CM7RU, VP2MGG, T12OHL, CU5AM, CU8L, T14CF, CU7AA, ZP7FRA, LU2BD, VE1NCB, T12LL, CE8EIO, CU7BA, ZB2CF, XE1NVA, ZL2CD, 9H3YP, ZL3NL, CY9AA, and ZP9KIA. Up now to 14MHz to find W8ERN, ZF2WI, with FG5HR noted on 18MHz and Europeans on 21, 24 and 28MHz. It all suggests a serious look at that noise problem!

## Scanning

JOHN GRIFFITHS

132 HOWARD STREET
OXFORD
OX4 3BG
TEL: (01865) 241065

while ago I asked, on two separate occasions, for any comments on the possibility of radio equipment interfering with breathalysers. The questions were posed by **Graham Rankin** and received no response from 'Scanning' readers.

Undeterred, Graham wrote to the 'Ask Bob' column in the *Monitoring Times*. The answer was duly given in that the newest type of breathalyser is sensitive to RFI (Radio Frequency Interference) when on 'alert', and therefore it is possible to be misread. I'm glad to see that Graham got his answer.

'Scanning' is a forum for all manner of questions concerned with this aspect of the hobby and is not just a frequency exchange. I'd like to labour that point as, on occasion, I get mail from readers which has slight reference to scanning but is still radio oriented.

As an aside, Monitoring Times is an excellent publication to have with the scanner and you can order it from the publishers of this magazine, via E-mail, FAX or mail, see the ad on page 70 - you will not be disappointed!

#### Letters

A letter from James McGahan is a good case regarding what the column does apart from give scanning frequencies. James has written before, on the subject of Fire Brigade callsigns, and wants me to thank the following for their time in writing to him with advice. Tony Williams and Tom from Surrey, take a bow!

The column proved, in that instance, to be a good forum for linking up people with interests in a particular area. It only involved me as I featured James' address and request.

So, if you have any queries about scanning, be that for info, like-minded individual contact, exchange of info, then write in and I'll flash you up on the page. Who knows? It's not just about frequencies, you know!

CCTV transmissions on the air could be a likely cause of interference to the scanning activity of a reader in Chertsey. He has noted transmissions, sounding like packet radio, on the following frequencies: 441.487, 441.512, 441.537, 441.562 and 441.637. He also noted that 439.250 was affected. He wonders what could be causing the interference and is it the council installed CCTV system?

The frequency 441MHz plus is allocated to the p.m.r. sector, with MOD having an allocation further up at 443, but mostly, 441 is allocated to people like MediCall, Aircall, Rank Xerox and so forth. 439.250 is actually in the Amateur Fast Scan TV portion of the band. I'd be interested to discover, from those who are in the know out there, what the CCTV frequencies are and if this section is being used.

It would appear, therefore, that interference is being caused to the scanning activity by the CCTV cameras and I also wonder if that same RFI is being scattered about and annoying other users. I myself have a problem with breakthrough of Fox FM in a good portion of the civvy airband here in Oxford. Time for a notch filter, I think.

#### **Silverstone Frequencies**

SH in Warwick sends me in Silverstone frequencies as heard over the 11-13 July weekend. These may be worth hanging on to for other events. On the airband side, 118.325 was the ATIS, 121.075 was the tower, and is listed as such in most publications, 128.525 ground and 130.675 air-to-air safety.

Some other interesting frequencies heard were as follows: 467.7375 OB co-ordination, 453.9750 and 460.4750 were general circuit channels and marshals. These frequencies could well be in use at other events so it's always worth keeping them somewhere close to hand if motorsport is your bag.

I managed to catch Fairford arrivals and departures here on both my scanners over that weekend as they routed cross country and even fired up the archaic frequency converter on my Sony PRO-80 to make sure that I had three sets dedicated to the band for the weekend. It sounded a bit like a comms jam at times!

#### **Ultimate Station**

A letter from J. Cockburn of Wheatley asks what, in my opinion, would the ultimate scanning station look like? He asks me to bear in mind cost and the like and not to go too overboard with my equipment choice!

I did this as an exercise and decided to try to keep the cost down as well as target the station towards someone with a general, rather than specialist, interest in the hobby. Here's my line up then, Jim, and bearing in mind you allocated me

Firstly, I'll presume the budget of £1000 is the absolute limit. This then allows me to buy second user and, looking through the magazine last month, I see two choices of set which would be ideal to run with. Firstly, the 'main set' would be a Yupiteru MYT-7000 (S/H at £170.0) followed by a Yupiteru VT-225 for dual airband and some utility services (S/H at £175.00).

That's a total spent, so far, of £345. I'd then purchase an h.f. RX such as a Yaesu FRG-7700 at £199 - again S/H. That's £544.00 spent.

Next, two filters, one for the FRG-7700 for short wave work, and this has to be a Howes ASL5 and HA50R kit at £29.80 followed by a Scanmaster SNF 170 notch filter for both scanners, a pair of which, at £27.95 each, brings the total to £629.70.

ATUs next, and again, Howes to the fore. Howes make an excellent one at £29.90 as a kit, the CTU 8, which would suit the FRG very nicely. On the scanner front, I'd not use their short wave sections as fitted, preferring to leave that to the h.f. set.

A set of speakers for all of them would run to less than £40, leaving me with £300.50 left. Good! It's time for antennas now. Given the cost of antenna nowadays, I'd look for simplicity.

For the MVT-7100, I'd be looking at using its own whip but having maximum effective listening whilst at home. A Scanmaster Base at £40 would do nicely here, with a back-up being a Nomad

portable antenna for the VT-225 at £18.00.

For short wave, I'd go for an external antenna, and the Q-TEK HF-30 grabs my attention quite well. That's £79.95 and brings our total to £837.55. Plenty of change left to improve things, like getting good quality coaxial cable, good quality connectors and mounting hardware plus p.s.u.'s to drive the lot and power leads.

I'd also buy an antenna splitter so that I could run both scanners from a single antenna and that should round things off nicely to our £1000. It should also give us a good quality, basic station that is still ripe for development. For instance, a PC and some decoding softwarefor use with the FRG, an ACARS decode system for the VT-225, at a later date. So, Jim....how's that for a start?

By the way, I chose the FRG-7700 because I used to have one and also because it can be added to things like an active antenna, a.t.u. and v.h.f. converter. The set is also a solid and reliable performer and I found it to be very good indeed.

Given £2000, from a lottery win perhaps, I'd be able to go in for higher spec equipment second-hand and build up the sort of station you'd die for. Then again, dreams eh?

#### **CB** Activity

Lastly, some info required by a reader in Bushey, Herts, asks whether anyone has heard activity on the old 934MHz CB band? This reader, **DGH**, informs me he has heard two-way traffic on a fairly infrequent basis and in particular on channel 15 - 934.71MHz.

The band ran from 934.01 to 934.96, in 50kHz steps and was 20 channels. It did not prove to be too successful, due to the cost of the equipment, but it did operate. However, it seemed to have died a death as very little was heard about it.

Now it may be that someone has a set and has linked up with another user for some probably interference free chatting. Anyone any idea whether this band is still alive? (This band has been withdrawn by the RA - the spectrum is now allocated to digital cellphones. KN).

I've tried it in Oxford over a period of a few days but had zilch on it. Anyone else had any luck? It would be interesting to hear whether it actually exists any longer.


#### **And Finally**

That said, it's time to shut it down again for another month. Keep the news coming in for any item concerned with scanning, and also with any unusual transmissions you may hear.

Note the new address and telephone number but please, urgent calls only after 6pm and before 9pm only. If you want a reply, an s.a.e. guarantees you a personal one! So, that's the lot for now! Catch you next month - until then, 73s.

## SHORT WAVE

This month's Book **Profiles highlights** six books written for the short wave listener. Whether you're just a beginner or whether you're a more advanced listener. these books contain something for everyone. You can't afford to miss out. so read through and order the one that suits you best.



### Short Wave Communications


An introduction to radio communications, operating your radio, antennas, international band plans, marine bands, civil aviation, military operations, amateur and citizens band radio, international callsigns, receivers past and present, accessories, suppliers of equipment and lots more are all included in this little book.

A great buy and definitely one for your bookshelf, only £4.50.

#### Short Wave Listener's Guide


Written by Ian Poole one of the leading writers on radio, this book is the complete practical guide to short wave listening. It explains exactly what short wave listening is, how radio waves travel, what equipment is needed to receive a signal, how to set-up and run a short wave listening stations and how to obtain an amateur radio licence.

Each topic is clearly explained and illustrated and the practicalities of short wave listening are discussed, from buying a new or second-hand radio to making and erecting an aerial. A definite must for your bookshelf. £13,95.



#### 1997 Shortwave Frequency Guide


This book is a very comprehensive, reliable and up-to-date manual. Within its pages is everything you need to know about clandestine, domestic and international services, to user-friendly listings in convenient frequency order and 13800 entries covering all utility stations world-wide. It's a real solid introduction to real short wave radio monitoring. Order your copy now for £28.00



To order any of the titles mentioned on these two pages please use the Or

der Form in this issue or telephone Michael or Shelagh on (01202) 659930.

## LISTENING!



#### Shortwave Radio Listening for Beginners

This well-researched book can help open the door to the manual unusual and wonderful things available on the short wave band. Shortwave Radio Listening for Beginners provides all the hands-on information you need to get off to a quick start with this fascinating hobby and listen in on today's most unique radio broadcasts from across the country and around the world.

An excellent introductory guide, this book describes, in easy to understand terms,' everything from how short wave radio works to how to become a licensed amateur radio operator, and much more. £10.95.

#### The Complete Shortwave Listener's Handbook

This book, now updated and expanded to include the latest information on short wave radio equipment, stations, procedures and operating practices, tells you everything you need to know to listen in on broadcasts from around the world.

Whether you're a beginner who wants advice on choosing a receiver or a more advanced listener looking for guidance on antenna design and accessories, this handbook has all the information you need. Order your copy now for only £18.95.

# THE COMPLETE SHORTWAVE LIGHT SHENERS HANDBOOK FOURTH EDITION The number one handbook for almost two decades!

#### **Short Wave Maritime Communications**

This book gives you step-by-step instructions on how to monitor all the shipping frequencies around the world. The book is laid out with both the beginner and the well-seasoned maritime radio enthusiast in mind, providing the most accurate and detailed information in an easy-to-use format.

If you want to monitor ships receiving instructions from their agent where to go next, changes in course, how to get out of some difficulty, or what supplies are needed, then this book will show you how easy it all is. Regardless where in the world you live, Shortwave Maritime Communications will provide you with endless hours of enjoyment as you tune into the pick of the catch from the high seas. Order your copy now for the special price of only £14.50 (was £16.50).



Shortwave Maritime

der Form in this issue or telephone Michael or Shelagh on (01202) 659930.

## SSB Utilities

GRAHAM TANNER

64 ATTLEE ROAD

HAYES, MIDDLESEX

UB4 9JE

E-Mail:
graham.tanner1@virgin.net

#### SAR

There has been a great deal of interest in 'Search and Rescue' (SAR) frequencies in recent weeks, mainly due to the interference being suffered by SAR services. The interference on 5.680MHz first appeared at the start of August, and seems to be most active during the late afternoon and evenings UK time.

The interference is being caused by an a.m. broadcast station, which comes on air and quickly gets jumped on by a 'bubble jammer'. After a while the a.m. station stops broadcasting and the jammer also stops, but then seconds later the broadcast restarts again the jammer also returns. This leaves absolutely no doubt that the a.m. broadcaster and the 'bubble jammer' are connected in some way, or rather, are opposing each other. In either case, this is a real problem for SAR stations trying to conduct rescue missions!

Recently, there has even been a second bubble jammer, which just makes matters worse. Other readers have reported hearing scrambled transmissions also, but this may be on 5.680MHz l.s.b. On another occasion, an unidentified station was sending five letter and five number groups in Morse on the frequency. This was sent quite slowly, and with my limited c.w. skills, I even managed to decode a few groups. This appeared to be hand sent rather than automatic, since there were a number of requests for groups to be repeated, which tends to indicate that there were at least two stations communicating with each other.

A number of people have commented on the a.m. broadcast station, and the most likely suspect is thought to be from the 'Voice of the Mojahed' broadcasting from an unknown site in Iraq to listeners in Iran.

As this interference is causing a lot of problems for SAR stations all over Europe, I am sure that various diplomatic channels are being used to make complaints. If the source of the broadcast does turn out to be Iraq it may be difficult to do anything about it.

Other sources of QRM that have been heard during the past month include what sounds like Spanish fishermen, Russian speaking stations, even on a number of occasions around 0057UTC people report hearing the Spanish Navy with their "CQ CQ CQ de EBA EBA BBA Navarea Three Navarea Tres" broadcasts in c.w. As for the legitimate users - Kinloss and Plymouth Rescue usually do a "1-2-3-4-5-4-3-2-1 Test" message at

full power whenever unidentified stations appear, or "VVV de GFF" messages in c.w. if that mode QRM is present. Recently they have been instructing rescue aircraft to QSY to various other RAF frequencies when interference becomes too bad, so if you can't hear anything on 5.680MHz try checking any or all of the following frequencies: 4.718, 4.721, 4,724, 4,745, 5.178, 5.270, 5.705, 6.691 (all MHz u.s.b.). A few months ago the UK SAR services were asking stations to use 4.745MHz when propagation on 5.680MHz was bad; they referred to this frequency as 'The UK Daytime Back-up Frequency'.

Another interesting signal heard in recent weeks is the call-sign "ETLL" who has called up several times requesting a radio-check. On one occasion, he called up Kinloss Rescue and announced that he was over northern Spain and maintaining a listening watch. This voice is reported to have an Irish accent (not confirmed by me, though), so this might be TransAer Airbus A.300 El-TLL. However, I cannot understand why they would ask Kinloss for a radio-check, nor why they would maintain a 'listening watch'. By announcing that they were 'over northern Spain', they must have been an aircraft, but the callsign does not fall into the standard patterns for aircraft callsigns; if it was the above aircraft, it should use either its full registration or 'ELL'. If anyone has any other ideas on this matter, I would like to hear them.

#### Letters

David H. writes (via E-mail) from north of the border with concerns about listeners being identified in print, and possible reactions by the authorities. He says that he has been a keen s.w.l. for many years, and has recently gained his 'Class A' Amateur licence.

David says that he is concerned how often he sees people quite openly quoting their amateur radio callsign when they send their logs, news and reports to various radio magazines and on the Internet. He is worried that this would make listeners too easy to identify, and does not want to risk losing his licence, and wonders if he is being over cautious.

Well, I have always had a policy of not being to specific in identifying those who write to me. When I mention somebody in this column, I always avoid being too specific with a name or location. In David's case, his E-mail gave me his location and amateur callsign, but I choose not to use them to maintain his anonymity. Just to put

David at ease, I used to be G6SUQ, but I let that lapse about 10 years ago. Up until two years ago I was still listed in the RSGB Callbook, and it was just earlier this year that I was removed from the US published The Radio Amateur Callbook - International. In over fifteen years of listening to all sorts of h.f. frequencies, and over four years compiling this column, I have never had any problems with the authorities.

Going back to last month's letters and questions, Hans-Peter Tillman asks for an address of 'Kinloss Rescue'. It has taken me some time to find the proper address; I have it in my 'filing system', but in the wrong place! Kinloss Rescue took-over from Edinburgh Rescue at the end of January 1996, and since then the 'most quoted' address is as follows: Air Rescue Co-ordination Centre Kinloss, RAF Kinloss, Forres, Morayshire, IV36 0UH, Scotland.

Hans-Peter also asks how he can QSL the individual RAF and RN helicopters that he hears on h.f. Well, from letters and comments that I have seen, it is certainly possible to write to them direct rather than relying on some sort of central bureau. The big problem is finding the correct address for each airfield where the helicopters are based. I have the information about where they are all based, but I do not have accurate addresses for any of them. If anyone has successfully QSLed a SAR helicopter, please can they write-in with details so that I can forward the address.

#### Leicester

Once again, I will be attending the Leicester Amateur Radio Show during October. This year's show is being held on Friday 17th October and Saturday 18th October, and the venue is the same as last year, the Granby Halls in the centre of Leicester (For the lot time! Next year's show is at Donnington Park - Ed).

After last year's show, most of us were under the impression that the show would be held somewhere different this year as the site was due for re-development. It seems that the move has been postponed for another year.


I will be 'working' - if you can call it that - on the PWP stand, so I hope that readers will find time to come over and say 'hello'. I draw the line at signing autographs, but I will have some frequency listings to hand out.



3½ years old

Has your copy of "Ferrells" got a
GREEN front cover?

If so, the information inside is 3½
years old. YOU NEED a MAUVE covered
10th edition. Order your up-to-date 10th edition NOW!




## THE

#### Radio Receiver Trainer

An Invaluable Learning and Design Tool for all Experimenters





The manual contains complete schematics and theory of operation of all the building blocks. Use this trainer to receive frequencies from 500kHz to 110MHz!

A set of proven alternate building block designs are included in the manual to get you started with your own designs. There is no need to get your complete receiver design working all at once. Build and test each block one at a time.

The Radio Receiver Trainer contains nine receiver building blocks and a comprehensive training manual.

Simply connect the building blocks to build AM, SW, Superhet and Direct Conversion receivers. Decode SSB, CW and FM!. Use proven building blocks to develop and test your own designs.

Pricing: Complete

£129.00

£89.00

(Kit excludes case & headphones)

P&P is £5 (UK), £8 (EC), £12 (World) Add 17.5% Vat to Total Price

**Building Blocks:** 

RF Input Tuner

RF Oscillator Mixer

IF Filter

IF Amplifier

AM Detector

Beat Frequency Oscillator


Audio Filter Audio Amplifier

#### Mail Order To: Pyramid Electronics LTD.

204 Ferndale Road, Brixton, London SW9 8AG Phone (0171) 738 4044 Fax (0171) 274 7997



(Out of office hours ordering by answering machine)







Advertisements are expected to conform to rules and standards laid down by the Advertising Standards Authority. Most do. The few that don't we'd like you to write in about.

And if you'd like a copy of these rules for press, poster and cinema advertisements, please send for our booklet. It's free.

The Advertising Standards Authority.

We're here to put it right.

ASA Ltd., 2 Torrington Place, London WC1E 7HW

## DX Television

Keith Hamer &
Garry Smith
17 Collingham
Gardens
Derby DE22 4FS

here was no shortage of exotic Sporadic-E reception during July. There were also a few mysteries thrown in for good measure. Conditions were wide open to the Middle East on several dates, most notably the 17th and 24th.

#### **Arabic Reception**

Peter Chalkley (Luton) identified Iran on July 10th when at 0900UTC, clear pictures and sound were received. The 'IRIB' logo was clearly visible and his scanner read 48.240MHz. A second encounter occurred at 1015 on the 15th when an Arabic sound channel was heard on E2, with video at 48.240MHz. On the 13th on E2, at 1600 and again at 1700UTC, Keith Greenwell (Luton) noticed text pages with an eagle logo which was similar to Dubai's satellite transmission.

On the 17th, signals from the Syrian second network on E2 were discovered while checking Band I at 0715UTC. By 0910 a second Arabic signal was present at 48.240MHz and Peter is sure this was Iran again. At 0915 a completely different Arabic signal was present on E3, which could not be identified. No European signals were present during this opening.

Conditions on the 24th went one better when Syria E2 was present for over four hours! At times, the same programme was resolved on channels E3 and E4. This is a mystery because the only official Band I outlet for the second network is E2. Perhaps there are new outlets for the 2nd network?

#### **High MUFs**

On July 10th, **Stephen Michie** (Bristol) managed to resolve Belarus on Channel R5 while the f.m. band was active. During the same period, **Barry Bowman** (Manchester) noticed a strong Ukranian (YT-I) signal corresponding to Channel R6 in Band III. This is the first report of Band III Sporadic-E activity for several years.

#### **Mystery Signals**

This is the third consecutive season that a video signal has been resolved at 57.75MHz, a frequency used in China but not in Europe. The signal seems to originate in the south-west of Ukraine or northern Rumania and the sound channel is similar to Russian. The programmes are different to those being received at the same time on the channels R2 and R1, thus ruling out spurious mixing effects within the tuner or distribution amplifier.

Colour bars with a tone from the direction of the Middle East have been noticed twice this season in Derby. **Andrew Jackson** (Birkenhead) also logged the mystery signal on the 14th at 08401 ITC

Some of the on-screen logos are still causing confusion. One resembles '1+1' (the Is are fat, squared and white). This logo is thought to originate in Belarus, although they usually show a 'bT' logo.

#### Portuguese 2nd Network

An interesting catch has been the 35W Channel E2 RTP-2 relay at Valenca Do Duora in the north of the country. It's RTP-1 counterpart transmits on E4, also with 35W. The FuBK test card, with 'RTP LISB2' identification, is broadcast well into the afternoon, so it is an easy one to spot from the south-west.

#### **July Log**

We have been deluged with reception reports from readers, so the July log is presented as a collection of various logs. The service name appears in brackets where appropriate. To save space, only the most productive days are shown.

- I Italy (RAI, UNO, TVA and VIDEO), Serbia (RTS), Hungary (MTV), Croatia (HRT) and Spain (TVE-I).
- 3 Italy, Spain, Portugal (RTP-1), Sweden (SVT), Russia (ORT), Ukraine (YT-1), Croatia (HRT) and Moldova (TRM).
- 9 Itlay, Slovenia (SLO-1), Portugal (RTP-1 and RTP-2), Spain, Ukraine (YT-1 and YT-2), Serbia, Rumania (TVR-1) and Norway (NRK-1)
- 10 Syria E2, Iran (IRIB) E2, Slovenia, Belarus (BT), Moldova, Lithuania, Ukraine, Hungary, Russia (RTV), Denmark (DR-TV0, Sweden, Norway and Iceland (RUV).
- 12 Finland (YLE), Corsica (Canal Plus), Italy, Czech Republic (TV NOVA), Ukraine (YT-2), Lithuania (LTV), Sweden, Norway and Germany (ARD-1).
- 13 Dubai E2, Portugal, Spain, Slovenia, Croatia, Lithuania, Germany and Italy.
- 14 Croatia, Slovenia, Śerbia, Czech Republic, Ukraine, Lithuania, Belarus, Russia, Hungary, Switzerland (DRS), Italy, Spain, Portugal, Norway, Sweden and Albania (RTSH on channel IC).
- 15 Iran E2, Hungary, Rumania, Slovenia, Czech Republic, Serbia, Portugal (RTP-1 and RTP-2), Spain and Italy.
- 16 Italy, Corsica, Spain, Portugal, Rumania, Belarus, Ukraine, Estonia (ETV), Norway, Denmark, unidentified Russian video at 57.75MHz.
- 17 Syria E2, Dubai E2, unidentified Arabic signal E4, Rumania, Italy, Spain, Portugal, Hungary, Norway, Finland and Sweden.
- 24 Syria E2, E3 and E4, Ukraine, Rumania (TVR-2), Czech Republic, Italy, Sweden and Norway.
- 28 Serbia, Slovenia, Italy, Spain and Portugal.

#### **Reception Reports**

John Woodcock (Basingstoke) reports lots of activity from all over Europe using his h.f. longwire antenna on Band I approximately 3 $\lambda$  long. Simon Hockenhull (Bristol) is also using indoor antennas, either a telescopic rod or wire type. Despite this, Sporadic-E reception from many European countries has been noted including Lithuania on July 14th. The signal was identified by the weather map at 1900UTC.




Fig. 1: NRK-2 PM5534 test pattern with 'TO' 'nrk' identification at the top.



Fig. 2: Norwegian TV-2 weather forecast. We gather the forecaster doesn't always look as if she is asleep! Note that TV-2 and NRK-2 are two completely independent TV services operating in Norway.



Fig. 3: Swedish 'SVT' identification graphics. This stylised logo is also present on programme schedules. During programmes for schools a 'VR' logo is displayed.



Fig. 4: A modified PM5534 test card used by Saudi Arabia. This was photographed from satellite TV but terrestrial transmissions also use this modified test card with its extensive black areas.

Vincent Richardson (Clwyd) queries an 'LT7' logo followed by a programme schedule on July 10th. This is Lithuania and the correct logo is 'LTV' in stylised lettering which makes the 'V look like a '7'! Peter Barber (Coventry) has cleared up a mystery surrounding a logo shaped like a tie on July 12th and 14th. Apparently the ETA killing of a Spanish politician prompted TVE-I to replace its usual logo with a black tie until the day of the funeral. The symbol even appeared between the letters 'L' and 'R' to the left of the clock! Ukraine, Rumania, Italy (TVA and VIDEO private stations) and Serbia are examples of the more commonly received countries by Peter this season. On one occasion a heading 'PTC-2' logo was seen as a co-channel sign to Serbia (PTC-I) on Channel E3. The Ukraine and the Italian private station 'VIDEO' were logged many times by Tom Crane (Essex). So far this season, Lt. Col. Rana Roy (India) has logged many Arabic stations in Band I, including Dubai and Iran. On the 'R' channels, various Russian stations have been identified. On one occasion a Chinese test card was seen on channel RI.

#### **Tropospheric Reception**

Colour signals from the Norwegian TV-2 and the new NRK-2 networks have been identified by George Garden (Edinburgh) during recent openings. Two examples of reception are shown in Figs. I and 2. In addition to these networks, Ian Milton (Tyne & Wear) has also logged the TV Norge and NRK-1 networks, the latter being noted in Band III. Further south, Shuan Taylor (Howden) identified Belgian broadcasts from Wavre on channels E8 RTBF-1) and E10 (BRTN-1)

and also Canal Plus pictures from France. **R. Frost** (Felixstowe) is in a favourable reception spot. Using a set-up top antenna, he can regularly watch Belgian and Dutch TV. There are plans to install a wideband grid, similar to the one featured in this column recently, to improve reception.

#### **FM Band Reception**

Mike Gaskin (Cornwall) has queries an unlisted Arabic station on 87.6MHz, usually received without an RDS code, Recently, an RDS code has been present which reads '-INTER-'. It has now been identified as a new Tunisian outlet at Zarzis and it has also been logged by Tony Healless (Blackburn). On the 10th, Nicola Hutchings (Somerset) identified Croatia on 105.1MHz and 105.9MHz. On 106.2MHz, a station with the RDS code "NOVA" was heard. Could this be the Czech Republic? Other countries include Finland on 87.9, 91.2 and 94.0MHz, identified from the RDS codes with 'YLE' prefixes and Sweden on 89.5MHz with the code '-SR PI-'. Andrew Jackson (Birkenhead) has added dozens of f.m. stations to his log this season, including 'FUNRADIO' on 87.7MHz from the new 50kW Kosice transmitter in Slovakia. 'PRO TON' on 90.0MHz has now been identified as coming from the Plzen transmitter in the Czech Republic.

#### **Keep On Writing!**

Please send off-screen photographs, reception reports and general information by the 3rd of the month to: Garry Smith, 17 Collingham Gardens, Derby DE22 4FS.




Fig. 5: A colour test pattern radiated by KKT JOQI-TV in Japan.



Fig. 6: This month's dip into the archives. The BBC-2 Clock caption with superimposed sunset shown at Closedown in March 1975.

#### **New Thomson Multi-standard TVs with Teletext** AC/DC Stereo 14" 10" ■ 10" Screen ■ 14" Screen Multi-standard Multi-standard ■ PAL - SECAM Multi-standard PAL - SECAM VHF - UHF Hyperband tuner S - VHS (via Scart) 59 channel memory Fastext Teletext NTSC (via Scart) ■ NISC (via Scart) VHF - UHF Hyperband tuner 59 channel memory Fastext Teletext S - VHS (via Scart) 12 - 24V DC operation ■ Headphone socket Infra-red remote control ■ Infra-red remote control ■ 240V AC operatio ■ 240V AC operation £329.00 £369.00 Both above TVs cover the following systems: all VHF/UHF frequencies and cable channels, PAL system 1 (for UK); PAL systems B/G (for Europe); SECAM system B/G (for Middle East etc.); SECAM system L (for France) **NEW NICAM MULTISYSTEM VCR** CDM-800 MULTISYSTEM DIGITAL CONVERTER Thomson VPH6790 with VideoPlus + CONVERTER Professional quality, full digital processing Accommodates input systems of NTSC 3.58, PAL and SECAM (optional 4.43 available) Dutput systems NTSC 3.58, NTSC 4.43 and PAL Covers PAL 1 (for UK); PAL B/G (for Europe); SECAM B/G (for Middle East etc.) SECAM D/K (for Eastern Bloc): SECAM L (for France); NTSC 3.58 playback & record Hyperband Tuner 2 Scart sockets ■ 4M bit field memory, static resolution 500 ■ 99 programmes ■ NICAM Hi-Fi stereo lines, dynamic resolution 300 lines ■ Accommodates two inputs and two outputs ■ Built-in time Base correction (T.B.C.) ■ Line conversion: 525 to 625 lines, 625 to 525 ■ 4-head ■ Long play ■ VideoPlus + lines ■ Field conversion: 60 to 50 and 50 to 60 fields ■ AC mains powered £449.00 inclusive of VAT. 8 event 1 year timer Infra-red remote control £499.00 inclusive of VAT (All above prices are inclusive of VAT, delivery by courier £10.00) **COMPREHENSIVE CATALOGUE** Features all the usual popular specialist products, together with many new items. Satellite, Multi-system TV's & VCR's, Converters, Decoders, Amplifiers and Aerials, for domestic and TV-Dxing. AVAILABLE BY RETURN OF POST FOR ONLY £1,

11 Kent Road, Parkstone, Poole, Dorset BH12 2EH

Tel: 01202-738232 Fax: 01202-716951





## Satellite TV News

ROGER BUNNEY
35 GRAYLING MEAD
FISHLAKE
ROMSEY, HANTS
SO51 7RU

Unless otherwise credited, pictures are courtesy John Locker, Wirral.

ummer '97 and there's been lots of satellite activity to keep enthusiasts and DXers active - despite the ever present hype of digital TV, good old analogue is still providing reception across the whole Clarke Belt!

August 18th and a teatime check on Intelsat K 21.5°W (Reuters lease @ 11.540GHz vert.) showed interesting activity underneath New York's Brooklyn Bridge, shots of the harbour, camera pics from a helicopter idling over Manhattan. And then, zoom in to a mid-50s Caddy cruising the freeway with escorting motor bike cops - no - not President Clinton arriving but the Rolling Stones for a press meeting to launch their US/Canadian tour in launching their new CD Riches to Babylon. Mick Jagger and co were on form, though the press call lasted, perhaps, only 10 minutes. Another New York live event the previous week (12th) at the new Virgin MegaStore involved the 'Backstreet Boys' and a massive crowd for the free entertainment, carried in clear analogue via Orion-I Atlantic at 37.5°W.

The now traditional summertime hook-up for GMTV via the Reuters mobile uplink was fully active late July through August with the production crew travelling the hot spots of the Spanish seaside holiday resorts offering a song/dance and general entertainment happening inserting live into the UK's breakfast GMTV programme. The 'Reuter TV Uplink 2, UKI 76' unit travelled with the OB crew and the daily morning offerings appeared around 0745 UK time on Intelsat K. I noticed The Weekend Show was uplinking at 1800 on Intelsat K July 25th featuring Emma Forbes and Andy Peters from a Thames-side location.

Another favoured customer on Orion is the BBC's Plymouth SNG truck 'UKI 231' often seen at various holiday venues during the Summer. August 14th and Jersey's Battle of Flowers, up popped 'UKI 231' with a circuit back into the Plymouth newsroom at 12.586GHz via Orion-I 37.5°W for the evening magazine programme - general flower procession coverage, interviews, etc. (the afternoon procession is 'pay to view' - around St. Helier with a free to view evening smaller version).

Readers may recall my dish planning problems, the local enforcement officer's visit resulting in my recently sending in my planning applications + four copies, local maps, photographs and a £90 cheque requesting 'Retention of satellite dish on post in rear garden', (the post incidentally is 1.5m high). The borough council circulated the neighbourhood seeking comments and objections prior to a full planning committee meeting late August. Meanwhile the local ward (town planning) councillor hammered on the door one evening seeking a personal viewing of the disputed dish - he received in addition a Clarke Belt tuning check-up and having seen various

DEUTSCHE BANK OPEN-TPC OF EUROPE

FIRET ROUND

1 Paul BROADHURST E. .4 18
BETTY LAVE EN. .4 15
2 Alberto BIMACHI ITA .3 18
Retief 0205EM RIA .3 16
S SIMON HUMBSY EN. .2 18
ROSS MEFARLAME DIO .2 18
ROGET WESSELS RIA .2 18
ROGET CHAPMAN EN. .2 18
EMERIUSIS CANONICA ITA .2 18

Dean Rogers (Abbeywood) sent in this shot of golf via DFS-2 @ 28.5°E.

international news feeds and distant programme channels went away both impressed and indicating his recommended approval of the installation (to the borough council). The saga continues...

It was good to hear from Dave Phillpotts (West Looe) recently, he uses a Im offset tracking dish feeding into either an Echostar SR8700 or a Nokia 1700 - whereas the threshold extension on the '8700 pulls in weak signals Dave finds that the Nokia overall gives better picture quality on stronger signals. Next is the jump into deep water and digital reception - Dave's considering the current flavour of the month, the Nokia 9500-S. There are rumours that Mascom, a German company (that have produced a much modified and versatile Nokia 9500), are about to launch in Europe their 9600 which incorporates even better upgrades than before.


If you thought that jamming was restricted to the short wave bands, think again! July I and Eutelsat II F2 @ 10°E (10.970GHz vert.) as usual was down linking the MED-TV Kurdish language programme channel (MED-TV is produced in and uplinked from the UK). Two of our readers notice that the TV signal is



Brightstar has re-appeared on Intelsat K in both analogue and digital.

suffering heavy interference from around 1700 - though one viewer thought that MED-TV were having problems aligning their uplink feed onto the 10°E bird. A press report said that MED-TV claimed their transponder was being jammed from the Turkish mainland, if so then Eutelsat may take action to prevent Turkey from using Eutelsat facilities. The other MED TV downlink on Intelsat 705 @ 18°W (11.075GHz vert.) has to date been left unharmed. After the early July event the Eutelsat 10 °E MED-TV has been left with clear pictures.

Dean Rogers (Abbeywood SE2) uses an Amstrad SRD550 fed from an 800mm Lenson Heath dish and Cambridge LNB attached to an IRTE 'Multisat' motorised upgrade arm. Using this combination plus slight manual adjustment Dean can track across the skies from Kopernikus DFS-2 @



Eastbound programme feed ex US into the UK's GMTV via Intelsat K.


28.5°E to 1°W and has logged many programme feeds + conventional programme channels. Being keen on football, Dean watches Telecom 2C, which often carries the Canal Plus OB circuit of the matches back to the Canal Plus HQ. The Kopernikus 23.5°and 28.5°E birds have been extremely busy the past few weeks carrying live news feeds from the extensive flooding regions in Eastern Germany/Poland. Certain sporting feeds carry German commentary plus effects on the 6.60MHz sub carrier, a clean feed of effects only can be found on 7.20MHz. Clean effects are often provided for foreign broadcasters to add their own commentary.

And from Sandown, loW, Roy Carman has sent in a massive analogue reception log! Roy has been enjoying the extensive and very thorough coverage of the Tour de France cycle race that has been carried extensively for French TV as OB feeds on Telecom 2C. Camera work is impressive and the live links from the TV motorcycle camera up to the helicopter - which also carries an onboard camera - are impressive and beautiful particularly when the race is passing through the mountains. Back to reality and the evening of August 19th with a live OB feed for Central TV into their evening news programme, the Staffordshire Fire Brigade advising viewers to take care in the tinder dry countryside - ironically the interview was carried out in the pouring rain! An interesting one as SISLink 26 were providing the uplink onto the inclined orbital Eutelsat I F5 @ 25.5°E - 11.183GHz horizontal. This is an ageing craft and not always easy to catch unless your dish has an inclination arm - or you're lucky! Though a cheap satellite on which to lease transponder time, the inclined orbital track of the bird means that the up and downlink dishes will have to track the unstable satellite constantly during signal access time.

#### **Orbital News**

Adult XXX movies have hit Australia courtesy of a digital downlink from Intelsat's 702 bird. The programming from Taiwan's Space TV Systems arrives within an MPEG digital TV package - initially 'in the clear', but now all action is encrypted! The Taiwan programme company link their output into the North American Brewster, Washington state earth station via the 180°E Intelsat 511 (soon being replaced with the modern 701 bird), the adult action was sourced from a local video playout facility, added to the Space TV package and uplinked back to the 177°E 702 bird whence it dual illuminated SE Asia and South East Australia requiring dishes from Im

Problems continue across India with the government delaying any satellite programming start-



Another 21°W US satellite truck in analogue.



TARA-TV, the Irish cable TV service, digital via Intelsat  $603 \ @.34^{\circ}W.$ 

up to the continent until the new broadcasting bill is passed, expected Spring '98. The transmission ban applies to all signals above C-Band and attempts to prevent any broadcasting monopoly being established within the DTH (direct to home) broadcast market. ISkyB (Indian Sky Broadcasting) from Rupert Murdoch's News Corporation is included within this ban. ISkyB ex Star TV from Hong Kong intended to hit the digital air waves with 45 channels via PAS-4 at 68°East using their own unique encryption. The new bill when passed will limit foreign ownership for Indian continent broadcasters to 49%, the majority therefore will be held by Indian companies.

Meanwhile, Sony are serenading Rupert Murdoch as it seeks a joint venture with the News Corporation's Japanese Sky Broadcasting (JSkyB). Sony hope to include their own music channel based around their large music library within the JSkyB package and if revenue is forthcoming this may encourage Sony to opt for their own satellite music



More Intelsat K digital during the Mars-Pathfinder project.

channel across Japan. JSkyB intends launching Spring 1998. Two analogue satellite broadcasters in Japan are reckoning to switch into digital Autumn 1998 - Skyport with their nine channels and CS-Ban running five channels. To encourage digital take-up, subsidised and free equipment will be on offer.

The American FCC have issued licences to 13 companies allowing fixed services in the upcoming 28GHz Ka band. Usage will include data, telephony and TV transmission using over 70 satellites either currently operational or planned. With Norway's Telenor THOR-2 satellite now orbital and working at 1°W, Hughes have received a contract to construct and launch THOR-3, again at 1°W being delivered in orbit August 1998. Coverage will be primarily Scandinavia and Eastern Europe. THOR-3 will carry 14 x 47W Ku band transponders and have a planned life of at least 11.5years.

The Government of Gibraltar have finalised plans to allow GE Capital Satellites establish a satellite



British Airways corporate world-wide hook-up to present their new aircraft colours. At least six satellites were used across Europe alone.

teleport base on the 'Rock' giving access into Atlantic, European, African and Far Eastern satellite regions. In another Mediterranean move the Republic of Cyprus will establish pan-European and local island coverage via the soon to orbit Sirius-2 bird at 5°E.

News from the UK includes the NTL offering a 24 hour service for occasional TV users out of their Crawley Court, Winchester Teleport, having just commissioned an updated control room for their dish farm. And news operation AP-TV have recently networked multimedia and internet data around the world via satellite using UK hi-tech NDS technology. One test transmission via an international video feed sent an electronic copy of *The Sunday Times* to American, European and Australian subscribers. Currently testing at 6Mbit/s NDS reckon their system will run up to 30Mbit/s per sec.





## Waters & Stanton 050

22, Main Road, Hockley, Essex. SS5 4QS



We Promise to try and match or beat our competitors' prices.

On any product over £100, simply pay 10% now and the balance 3 months later INTEREST FREE. Subject to credit status

#### New Batteries



- \* Rechargeable Alkaline
- 1.5V cells
- \* No memory effects \* Charging mid cycle is OK
- \* 5 year charge shelf life
- \* 3 times capacity of ni-cads
- \* Very low cost

This is a brand new technology which has major advantages over ni-cads. Now you get a 1.5v cell that will hold its charge for up to 5 years and has 3 times the current capacity of normal ni-cads. We are offering these at a very special price direct from Canada. In stock now!

Starter Kit: Comprise 4 x AA cells and dedicated AC wall charger £17.99 + £2 p&p

4 x AA cell Packs: Ready charged.

£4.99 + £1 p&p

#### WAT-2 Short Wave Rx ATU

#### **WATSON**

- \* 500kHz 30MHz
- \* 6 Band Positions
- \* "Q" Control
- \* Long wire systems
- \* Coax feed systems
- \* SO-239 output
- \* Size 84x55x60mm





- \* 0 32MHz
- \* SSB CW AM FM Data
- \* AM Synchronous
- \* 100 Memories
- \* 4 filters fitted
- \* Switched Pre-amp
- Enhanced AGC
- Six level attenuator
- \* AC adaptor included
- Passband tuning
- Noise spike compression
- \* Bar S-meter

#### AOR-7030 PLUS - £849



- \* 100kHz 30MHz SSB CW AM FM
- \* 100 Memories
- \* 10Hz steps
- \* 3 IF Filters
- \* Analogue S-meter
- \* Dual AGC
- \* Dual Noise Blanker \* Wide dynamic range
- \* Notch filter \* IF shift control
- \* Built-in timer
- \* Built-in AC supply
- \* Ext. 12v DC operation

#### R-1000 Sold Out First Day!

There's more coming. 10kHz to 1300MHz SSB FM AM computer receiver. Order today. £300 Another ICOM Winner



#### **WPR-2 HF Scanner Preselector**

- \* 500kHz 30MHz
- \* 6 Bands
- \* SO-239 input/output
- \* Size 84 x 55 x 60mm

Just add a long wire and hear for yourself!



- \* 153kHz to 30MHz
- FM Broadcast
- \* SSB CW AM
- \* 306 Memories
- \* Alphanumeric storage
- 1kHz dial readout
- \* RDS Built-in
- Pre-set BC stations
- \* Built-in whip
- \* Ext. Antenna socket
- \* Inc. case, ant. & Freq. list
- \* Powered from AA cells

#### Icom ICR-8500



- 100kHz 2GHz SSB CW FM WFM AM
- 1000 Memories
- \* 4 IF Bandwidths
- \* Alphanumeric
- Analogue S-meter
- RS-232 interface
- \* IF shift & Audio filter
- Keypad entry option
- \* Min tuning step 10Hz
- Sleep timer & record
- \* 12v DC supply

#### **AOR AR-5000**

With 5 Year Warranty Contract £1482



#### and Synchronous AM - Our Price £1595

10kHz - 2.6GHz

DS-8000

- SSB CW FM AM 1000 Memories
- 2100 Pass channels 5 Independent VFOs
- AS-5000
- \* Alphanumeric \* 6 IF bandwidths \* 45 ch. per sec. scan
- \* Duplex monitor mode \* RS-232 Port Auto 4-way ant. switch
- CTCSS decoder for AR-5000 Speech inverter (also for AR-8000) £64.95

Orders: 0500 737388

01702 206835

01702 206835 **Enquiries** 

01702 204965 01702 205843

Open Mon-Sat 9.00AM - 5.30PM

#### Garmin GPS-12XL

**FAX** 

FREE batts and case

The very latest model from Garmin. You won't find better value. A complete navigation system for car, boat or walking!

Matching GPS-150 Magnetic Antenna



As supplied by us to the Police in UK! Active antenna gives superb positioning data whilst mobile.

#### **AKD HF-3**



- 30kHz to 30MHz
- SSB & AM
- 1kHz steps
- Clarifier 3.8kHz filter
- 1kHz readout Lovely display
- Memory channel Very nice tuning dial SO-239 ant. socket

  - Built-in speaker
  - \* Very easy to use

S-meter included

#### New HF-3M in stock £199

#### Icom IC-R10

#### Special

- 500kHz 1300MHz
- SSB CW AM FM WFM \* Real-time bandscope
- 1000 Memories
- \* Alphanumeric display
- Improved front-end design
- Voice scan function
- Large clear LCD
- Memory edit and copy 100Hz resolution
- \* Noise blanker

#### Yupiteru MVT-9000



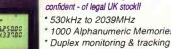
Ours are **CE Approved** 

Not all versions are - buy from us and be

- 1000 Alphanumeric Memories
- USB LSB CW AM FM
- \* Good performer on the SW bands

- \* Extremely sensitive front-end
- Good strong sugnal performance





\* Channel spectrum scope \* Blistering scanning speed

\* Totally programmable

\* Multiple tuning steps

\* Includes AC charger and Ni-cads

We can supply any ham radio item - phone for deal

#### Welz WS-2000 Scanner



- World's smallest scannel
- FM, WFM, & AM 500kHz 1300MHz
- Fast scanning speed Clear LCD readout
- 2000 Memories
- \*Even better sensitivity

- Good strong signal handling
- Runs from just 2 x AA cells Battery saving mode
- Ham Radio Today Review of WS-1000 says "Lovely

little set - very sensitive receiver."

#### Very Limited Stocks!

Accessorie	S:
CNB-401	
CSA-401	

Ni-cad pack ------£11.95 AC charger -----£36.95 Soft case -----£14.95 WSC-1000

#### AOR AR-8000 Scanner



#### Special

- 500kHz 1900MHz
- \* WFM, NFM, SSB, AM
- 1000 Memory Channels
- 20 Search Banks
- \* 30 ch. per second search
- Band Scope Display
- \* Password Protect
- Computer control outlet
- Signal Strength meter Illuminated Display
- \* Programmable Steps \* Ni-cads and AC charger.

#### Yupiteru MVT-7000 Scanner



#### Special

- 100kHz 1300MHz
- \* WFM, NFM, AM
- 200 Memories in 10 banks
- 20 channels per second speed
- Programmable Steps
- Illuminated Display
- Audio and Carrier Search
- Signal Strength meter
- RF atenuator switch \* Ni-cads and AC charger

#### Yupiteru MVT-7100 Scanner



#### Great Value

- 100kHz 1650MHz
- NFM, WFM, SSB, AM
- 1000 Memories
- Signal Strength Meter
- Illuminated keypad display
- 500 Ch. pass memories 30 Ch. per second speed
- Unique mode scan
- \* Ni-cads & AC Charger

#### Yupiteru MVT-7200



#### Special

- 100kHz 1650MHz
- WFM, NFM, SSB, AM
- 1000 Memories
- Illuminated kepad display
- Signal Strength Meter
- Built-in ferrite AM aerial Narrow band SSB filters
- Improved SW reception
- Improved selectivity & batt drain
- 30 ch. steps per second
- Ni-cads & AC Charger

#### NEW Ham Radio Electronic Magazine WATSON



Check our pages for the latest hot news Internet http://www.monitor.co.uk

#### AT-2000 Listener ATU



W&S

For the very best in ATUs the AT-200 has to be the choice. Hundreds in use around the UK - it's the best.

#### MFJ-784B DSP filter



- This filter is fully programmable with memories
- \* 16 factory pre-set positions for easy use \* Plugs directly into the headphone socket
- Drives speaker or headset to good volume
- \* Requires 12v DC at approx. 500mA.

#### OptoElectronics Scout



- \* 10MHz 1.4GHz 400 Memories
- \* 255 hits record
- Auto store/ recall
- Interfaces with AR-8000

Ni-cads and charger

The sure way to get frequencies OptoElectronics Xplorer



- 2798
- Complete FM Receiver Spectrum scan in 1 second!
- \* Reads out exact frequency
- \* Records "hits" and multiples \* Shows tones and deviation
- \* Computer interface option
- \* Ni-cads & AC charger

#### FC-128 Counter



IAI<ON

#### 1MHz - 2.8GHz This new model has a wide

frequency range and is powered by internal ni-cads External BNC socket with aerial makes it very sensitive. Supplied with AC charger, it is very well built. Don't be fooled by the price!



#### Micro Counter

New from Optoelectronics is the Techtovz counter that is "pager" size and can clip on to your belt. Claimed to be the smallest in the world, it covers 10MHz to 1.2GHz. Runs for 10 hours from 1 x AA cell £99.95

#### **Micro Counter**

A nearfield receiver that covers 30Mhz - 2GHz in less than a second and locks onto any FM signal providing good speaker output and instant deviation reading. Includes ni-cads and charger. £369.95



QS-400



- The safe way to go mobile
- Quick release feature. Doesn't use nasty adhesive!

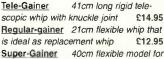
#### **BNC Scanning Whips**



#### Watson Super Scan

No other models offer the same features and performance. Beware of copies that only "look the same!" You can rely on Watson to give you the kind of performance and quality that is synonomous with the name. The most popular scanning antennas in the UK. - Fact!

- \* Fully flexible with BNC fittings



#### WAISON WSM-1900 Antenna

Mini -Magnetic Scanner Mobile Antennas



Airband Civil & Military model WSM-225

- \* 25MHz to 1.9GHz Car Antenna
- \* 29cm super magnet that really sticks!
- \* Low profile 400mm long black whip
- Out-performs all others
- \* Scanning whilst on the move

#### WATSON WMM-1 Modem

Money Back Warranty



- WATSON
- \* Packet, AMTOR, CW
- NAVTEX, SYNOP
- \* Needs PC 286 or better
- No external power required
- \* Transmit and receive \* Connects to RS-232

#### AISON GPS Active Antenna

\* Magnetic mount design 6dB gain design

- 1.6GHz GPS ant.
- Low profile for car
- Guarantees improved range
- BNC terminated coax.



- \* Improved Soft pad
- Left/right fit
- 8 Ohm driver

#### Watson








clip and belt loop. Self adjusting, fits all handys

# Whips



- \* 25MHz to 1900MHz
- \* Out-perform all others

the ultimate in gain £19.95

- 2.75m of coax fitted BNC plug
- **Lowest Price Ever!**



- \* SSTV. Fax. RTTY
  - Includes software

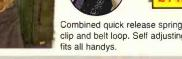


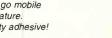
#### \* OK for Garmin etc. WAISON WEP-400 Earpiece



\* Extremely comfortable

\* Fitted with 3.5mm plug





A NEW

**Telephone** 0121-457 7788

Fax 0121-457 9009



1686 Bristol Road South
Rednal
Birmingham B45 9TZ





Super Syncro 1100 – 1100mAH Nickel Metal Hydride (NiMH) AA size rechargeable cells. No memory effect. Twice the capacity of NiCds. £3.00 inc P&P.



Skyscan Desktop Antenna Model
Desk 1300 disconne – Built and
designed for use with scanners. Coverage:
25 to 1300MHz. Total height 36" and 18"
wide at widest point. Comes complete with
4m of RG58 coax cable and BNC
connector. High performance antenna,
ideal indoor or as a car antenna when
vehicle is stationary. £49.00 + £3 P&P.



Skyscan DX-V1300 base disconne – Most disconnes only have horizontal elements and this is the reason that they are not ideal for use with a scanner. Most of the transmissions that you are likely to receive on your scanner are transmitted from vertically mounted antennas. The DX-V1300 has both vertical and horizontal elements for maximum reception. Constructed from best quality stainless steel and aluminium and comes complete with mounting pole. £49.95 + £3 P&P.

Airband mini-mag antenna – Civil (108-137MHz) and military (225-400MHz) dual band receive antenna featuring super strong miniature magnet and coax cable terminated in BNC connector. £24.95 + £3 P&P





Yaesu FRG-100 communications receiver – Award winning 50kHz to 30MHz base station AM, CW, USB, LSB, FM (optional) communications receiver. Features include two clocks and timer, 50 memories, FM option, remote control jack. Superb value at £349.95 + £7 P&P.



Roberts R861 – compact digital world band receiver – Fully featured 153kHz to 30MHz (AM, SSB) and 87.5MHz to 108MHz (FM) portable digital world band receiver. Features include RDS, world time clock, 306 memories, RF gain control, direct frequency entry. Comes complete with free PSU, antenna, frequency guide and case. £169.95 + £5 P&P.



Radio shack DX-394 communications receiver – 150kHz to 30MHz base station AM, CW, USB, LSB communications receiver. Features include clock and timer, signal meter, 100+ memories, RF gain control and

**AKD Target HF3 communications** 

receiver - 30kHz to 30MHz mobile or

communications receiver. Very simple to operate. Ideal for the novice, but with a performance more demanding listeners will appreciate. £159.95 + £5 P&P.

base station AM, USB, LSB



direct frequency entry. A steal at £149.95 + £7 P&P.

Uniden Bearcat 9000 XLT – AM/FM/WFM switchable base station HF/VHF/UHF scanning receiver. Covers 25-550 and 760-1300MHz. Features 500 memories, auto sorting, backlit

orange LCD display. Scan rate of 100/300

channels/sec. £249.95 + £10 P&P.



Commtel COM 202 – AM/FM handheld VHF/UHF scanning receiver. Covers 66-88MHz (FM), 108-137MHz (AM), 137-174MHz (FM), 380-512MHz (FM). Full civil airband coverage, comes complete with free case and rechargeable batteries. £129.95 + £5 P&P.



Yupiteru MVT-7100 – All mode switchable handheld HF/VHF/UHF scanning receiver. Covers 0.5-1650MHz. Features 1000 memories, over 500 pass memories, 10 limit search banks, 12 step sizes. Comes complete with earpiece, belt clip, wrist strap, rechargeable batteries, PSU, in-car adaptor and telescopic antenna.

Ring for latest pricing!



Realistic PRO-2042 – AM/FM/WFM switchable base station HF/VHF/UHF scanning receiver. Covers 25-520 and 760-1300MHz. Features 1000 memories, 100 monitor channels, backlit orange LCD display. Scan rate of 50 channels/sec. £249.95 + £10 P&P.

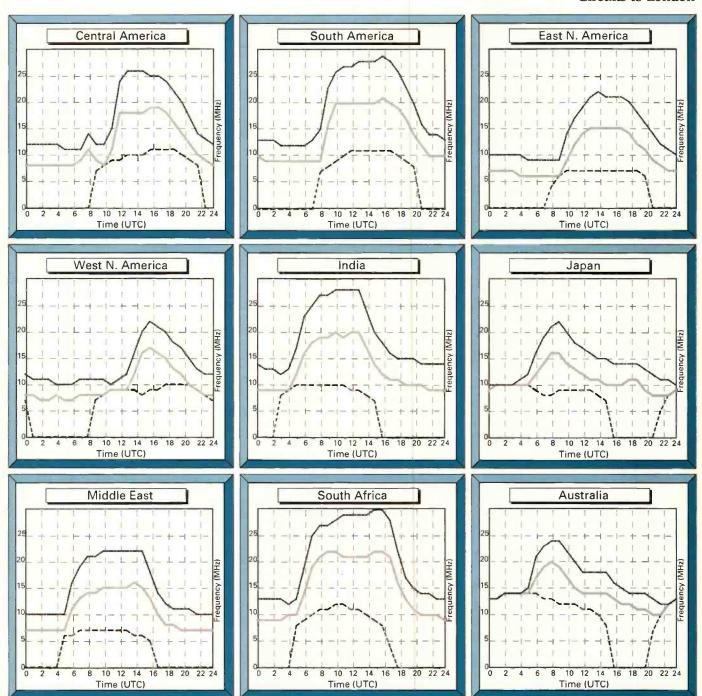
WE ALSO HOLD A LARGE RANGE OF SECOND USERS SHORTWAVE AND SCANNING RECEIVERS.
PLEASE CALL WITH YOUR REQUIREMENTS

#### World

## Propagation Forecasts

JACQUES D'AVIGNON
VE3VIA

October 1997. Circuits to London



How to use the Propagation Charts.

The charts contain three plots. The lower dashed line represents the lowest usable frequency (LUF), or ALF (Absorption Limiting Frequency). The chances of

success below this frequency are very slim.

The middle line indicates the optimum working frequency (OWF) with a 90% probability of success for the particular path and time.

Lastly, the upper dashed line, represents the maximum usable frequency (MUF) a 50% probability of success for the path and time.

To make use of the charts you must select the chart most closely located to the region containing the station that you wish to hear. By selecting the time chosen for listening on the horizontal axis, the best frequencies for listening can be

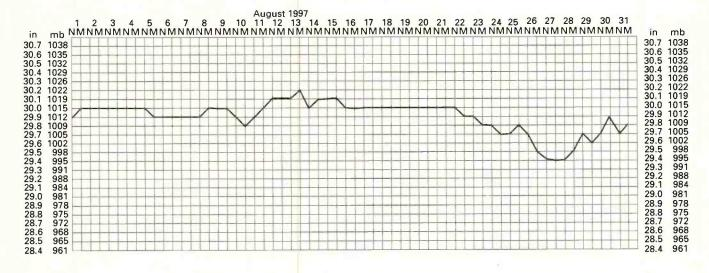
determined by the values of the intersections of the plots against frequency.

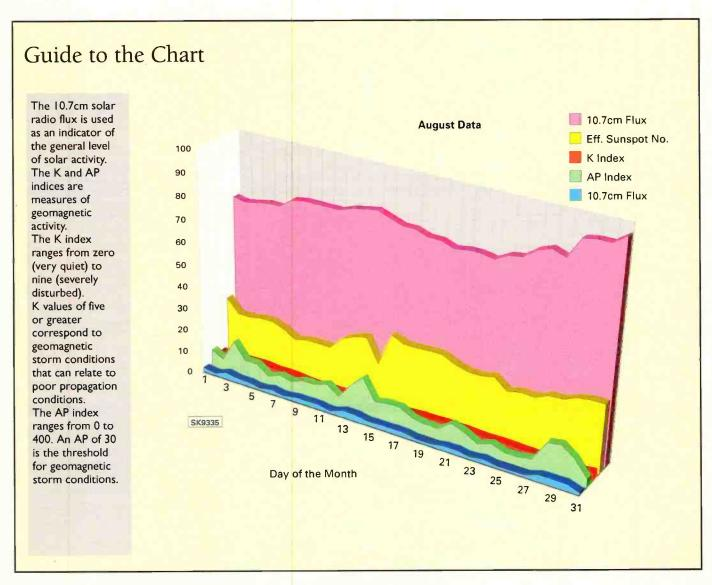
Good luck and happy listening

## Propagation Extra

KEVIN NICE
G7TZC
SWM
EDITORIAL OFFICES
BROADSTONE

Ron Ham's barometric pressure chart, taken at Stornington, W. Sussex, August 1997.







nidentified Flying Objects are always good for debate. Readers will by now know my opinion: they might be unidentifiable, but we don't need to invoke extra-terrestrial lifeforms in order to explain them. It's highly likely that intelligent life exists elsewhere in the Universe and almost impossible that we will meet up with it.

Knowing the way the United States authorities work, it came as no surprise to read the revelations in the national press that previous sightings were really U2 spy aircraft. The US Government didn't want their Cold War adversaries to know about these flights and so made up a frightening story about aliens!

Even though all has been revealed, some American enthusiasts are so disappointed at the non-existence of visiting aliens that they persist in believing what they want rather than what actually happened!

#### **Flying Activities**

So far, Andy Mattacks (Surrey, Tel: (01883) 652109) hasn't had any takers for his Trident simulator. This is probably the only chance most of us will get to fly an airliner and at a price less than a typical lesson in a light aircraft! See July 'Airband' for a more detailed description and photo.

If you can help provide time and effort or else spare parts for restoration of a Victor cockpit, then the Victor Association would like to hear from you. Contact Garry O'Keefe, 34 Francis Close, Compass Point, Saunders Ness Road, Cubitt Town, London E14 3DE, although I stress that you won't find part of an aeroplane in Garry's house!

Not a Victor part but an a.d.f. indicator has been acquired by **Andrew Stephenson RS174635** (London). The yellow/black dial marking colours are unusual and the single pointer is more suggestive of a light aircraft. It might have been specified for more than one aircraft type, of course.

ft's 'Índicator Electrical 9550' with what looks like an RAF AP1086 stores vocabulary reference 10Q/16356. This is the RAF catalogue of all spare parts they hold in stock.

The MOD Record' plate refers to MODifications and if none of the boxes 1 to 12 on this plate have been crossed through then no MODifications have been done.

It might have been fitted to WF382 on October 28, 1968. This serial is not listed in Military Aircraft Markings (available from the SWM Book Store) but would have been within a block allocated to Vickers Varsity aircraft.

Wire locking prevents the case being opened by unauthorised people and also stops the screws working loose by accident. You can open it, of course, as long as you promise never to put it back in a working aircraft.

If opened, the seal will be broken; it was put there by someone with an inspector's stamp coded 'MOS' (not the Ministry of Supply which ceased to exist before 1968, I believe).

Why not send me a photo, Andrew? Or, failing that, a good impression can be obtained by simply putting the unit on a photocopier, cover with a cloth or newspaper to make the surroundings dark, and literally copy it!

Also do a 'brass rubbing' of the electrical connection. Can anyone shed more light?

#### Radar

Secondary Surveillance Radar (SSR) relies on aircraft carrying a transponder. This equipment receives radar pulses that the ground stations send out. Then it transmits a high-powered reply back to the ground.

An advantage is that information can be encoded and included in the reply. There are various modes but Mode 3 is the civil one and all military traffic also operates Mode 3 as a minimum requirement.

There are features within Mode 3 and Mode A (should we say 3/A?) is one of them, sending a four-digit number back to the ground. The pilot selects the required number (squawk code) as instructed by the controller. The controller issues a unique number to each flight and so can tell them apart on the radar screen.

When in contact with London Flight Information Service (FIS), aircraft might be instructed to set the new squawk code 0027. Of course, FIS is not radar-equipped. But, the aircraft might also be in range of another controller's radar. This other controller can thus be reassured that the aircraft is indeed in contact with FIS. See AIC 97/1997 from the CAA.

A trial of squawk 7004 is applied to display/aerobatic aircraft by AIC 91/1997. I have a list of all squawks if you want to ask me about a specific one (I can't print the whole lot!).

Stephen Hill (Warwick) will find the complete list in UK AIP section RAC 7-4-1 which ought to be on display at any local flying club such as at Coventry or Wellesbourne.

Transmit Mode C as well as Mode A and the controller now sees the aircraft's flight level on the radar screen in addition to the squawk code.

Yet another mode is possible: Mode S (see

AIC 100/1997). There are only 4096 squawk codes in Mode A.

Although no one controller will be working this many aircraft at once, it does place restrictions when trying to allocate logical blocks of codes to flights in different but adjacent areas.

Mode S takes advantage of modern advances in electronics. In principle it works in the same way as Mode A but is expanded to provide 16 million codes. Practically one per aircraft!

Data can also be exchanged in both directions, the aircraft reporting its heading, airspeed, vertical speed and much more when the ground station requests. As this is far too much information for a human controller to take in, will computers be programmed to control aircraft from the ground?

I want a pilot up there if I'm a passenger!

#### **Flight Ops Dept**

Taking advantage of my offer in July to look up frequencies for local airways is **C.R. Holme** (Bournemouth) who should find (all MHz) UG1: 129.375, 133.6, 134.75 & 136.4; UR1: 127.425, 129.425, 132.45, 132.6, 135.05, 135.425 & 136.6; UR8: 126.075, 127.425, 129.425, 132.95, 135.05, 135.425 & 136.6. Note the overlap when different airways cross the same sector.

Now, C.R.H., could you confirm which part of UP6 and UR4 you want? They don't seem to run near to you.

ACARS enables aircraft to tell their owners' operations departments their positions and other technical data. Stephen Hill is correct that 131.525MHz is an extra ACARS frequency, the Secondary (Europe) allocation to be precise.

Thanks for the good wishes from **Brian Oddy G3FEX** (our 'LM&S' columnist); we've both completed 10 years of writing for SWM! He agrees that a successful format should remain unaltered.

Brian remembers a Decca Navigator station at Bolberry Down on the south-west coast. I think it's the master of Chain I (South-West British). See also the August issue under the 'Navigation' sub-heading.

#### Frequency & Operational News

I read in GASIL 4 of 1997 from the CAA that Beccles is closed but perhaps only temporarily. At Jersey, a new departure a.t.i.s. is on 129.725MHz

Continued on page 71

#### **GARMIN**



GPS 38	£135
GPS II	£159
GPS12XL	£219
GPS 45XL	£229
GPS 120XL	£299
GPS MAP 130	£499
GPS MAP 135	<b>£</b> Call
GPS MAP 175	<b>£Call</b>
GPS MAP 230	<b>£Call</b>
GPS MAP 220	<b>£Call</b>
GPS 12	£149
GPS 40 (recon)	£99
Aviation - Marine - L	and

#### MAGALLAN



GPS 2000	£129
GPS 2000XL	£149
GPS 3000XL	£159
GPS 4000XL	£219
GPS MeridianXL	£239
NAV DLX10	£459
Sky Blazer	£Call
Aviation - Marine	- Land

#### **GPS ACCESSORIES**



Car antennas	<b>£Call</b>
PC kits	£Call
Cigarette lighter adap	<b>£Call</b>
Mounting bracket	<b>£Call</b>
Power data cables	<b>£Call</b>
Unit to unit cable	<b>£Call</b>
Call for latest access	ories

#### **PSION**



Psion 5 series **£Call** Psion 3 series **£Call £Call** Psion Siena

PSI on full range



#### MAIL ORDER HOTLINE

Fax: 0171-637 3728 E-mail: sales@sun-rise.co.uk

#### 229 Tottenham Court Road, London W1

All prices include VAT. Next day delivery available

#### **SCANNERS**



Welz 2 WS-1000 £230 Icom IC-R10 £335 Uniden UBC-220XLT £149 Uniden UBC-60XLT £99 Many more in stock

#### **TRANSCEIVERS**



Alinco DJ-190	£149
Alinco DJ-S41	£129
Icom IC-T7E	£285
Kenwood TH-22E	£230
Alinco DJ-45	£265
(Too many to list, please	call)

#### **CENTRAL LONDON'S ONE-STOP COMMUNICATIONS CENTRE**



SWM October 1997

#### **DIGITAL CAMERAS**



£299
£329
£449
£549
£679
£529
£809
£789
£499
£779

#### LASER POINTERS



£39
200
£39
£54
£64
£79

#### RADAR DETECTORS



BEL 735	£149
BEL 845	£249
BEL 855	£299
BEL 94S	£349
Uniden G399	£249
Cobra RS213	£169
Call for latest prices	

Call for latest prices \*Cannot be licensed in the UK

#### **USR PILOTS**



**USR Pilot Personal** £199 **USR Pilot Professional** £309

We promise to beat any genuine quote

# imesi

## PROsat for Windows

The Weather Satellite System

ou've probably spotted Lawrence's **PROsat for Windows** review on Page 42. Well, we were so impressed with this package that we've negotiated a very special deal with Timestep so that our readers can benefit.

If you order your copy of PROsat for Windows using the form below, you can save a staggering £151.33 off the normal price (£156.25 for the external version).

**SWM Offer Price** 

£199.00 inc. (Internal)

£255.00 inc. (External)



#### Order Form

#### **CREDIT CARD ORDERS**

**TAKEN ON (01202) 659930** between the hours of 9.00am -5.00pm. Outside these hours your order will be recorded on an answerphone

**FAX ORDERS TAKEN ON** (01202) 659950

Please fill in your details, a photocopy will be acceptable to save you cutting your beloved copy!

To: PW Publishing Ltd., FREEPOST, Arrowsmith Court, Station Approach, Broadstone, Dorset **BH18 8PW.** 

#### PROsat for Windows SWM Reader Offer

3
Please send meInternal @ £199£
Please send meExternal @ £255£
Total£
Name
Address
Postcode
Telephone No
I enclose cheque/PO (Payable to PW Publishing Ltd.)£
Charge to my MasterCard/Visa/Switch/AMEX Card the amount of£
Card No.
VISA AMERICAN EXPRESS
Valid fromtoto
SignatureTel:

**VISITOR CENTRE MAIN TERMINAL BIRMINGHAM** INTERNATIONAL AIRPORT B26 301

TEL: 0121-782 2112 FAX: 0121-782 6423

E-mail: aviation.hobby.centre@zetnet.co.uk www.users.zetnet.co.uk/hobbyctr



AVIATION VIDEOS - PLANE FOOTBALL CRAZY - see

aircraft such as Martinair B747 + MD-11, Corsair B747, Czech IL-62 and TU154s plus lots lots more when visiting fans arrived at BHX in June for one of the biggest football events held at Villa Park. 90 Minutes Plus

Extra Time of aircraft action!

Price: \$16.99 + £1 P&P.



FIVE DAYS IN MAY -BIRMINGHAM INTERNATIONAL AIRPORT -

a video 'diary' including the aircraft that visited BHX for the Western European conference including German AF VFW614 and A310 Airbus, Polish AF YAK40, Slovak & Czech TU154s

as well as various Military and private exec jets. Also features BHX's regular 'traffic'. The best of the five days compressed into a 2 hour action video.

Price: \$14.99 + \$1 P&P.



ON THE FLIGHTDECK

**VOLUME ONE** - Five varied flights including overhead join and landing at Welshpool in a Cessna 152. An approach and landing at Prague in a CSA B737-500. Larnaca-Beirut-Larnaca great aerial footage of Beirut and its airport from a Cherokee Archer II.

Price: £14.95 + £1 P&P.



HONG KONG '96 A 2 hour all action video. Includes footage of aircraft making the last minute 45 degree turn onto finals into Kai Tak. See aircraft such as B747, B757 and B777 plus Airbuses A300, A310 Cathay, ANA, Air China, Dragonair, JAL, Mandarin, Thai

plus assorted freighters such as UPS, Polar, Atlas etc. With ATC.

Price: £16.99 + £1 P&P.

We accept Visa, Access, Switch, Visa Delta, Cheques, Postal Orders and Cash of course! And we are open 7 days a week 8am – 7pm LOOK FORWARD TO HEARING FROM YOU.

Why not send for our free Mail Order Catalogue full of Aviation Books, Videos, Scanners, Antennas, Maps & Charts. ★ New ★ New ★ New ★ Issue 6 of our UK Pocket VHF/UHF Frequency Guide will be available in September and still at the same price of £3.95 + 50p P&P. One of the originals and still the best. Lists all UK airfields in alphabetical order and has a full numerical order frequency listing. Now includes relevant HF frequency listings PLUS lots of other useful information.

THE AIRBAND JARGON BOOK - Explains what exactly is being said and the instructions being given over your airband radio between ATC and the aircraft. Price: &6.95 post free.



### MilAir

■ PETER BOND

c/o EDITORIAL OFFICES
BROADSTONE

s I have included quite a bit of frequency information during the past three months, I thought I would take a small departure from the norm this month to address the subject of US Military Aviation Black Projects. I have received quite a number of letters regarding this subject and as a consequence, I thought I would devote some space this month to collate the contents of these letters and to add my own thoughts on the subject.

The endless rumours regarding the return to the UK of the SR-71A Blackbird, fuelled by films and TV programmes such as *Independence Day*, the *X Files* and *Dark Skies* seems to have fired the imaginations of the UK's aircraft enthusiasts. The now much published existence of the Groom Lake Research Facility, (Area 5 i/Dreamland), has literally caused an explosion of interest in the so-called Black Projects over the past couple of years. The subject of the base they call Dreamland and what aircraft may operate from there has quite definitely aroused the public's curiosity. (And no, I am not going to discuss Back-Engineering, Roswell or Flying saucers).

There is irrefutable proof that Groom Lake has hosted, (allegedly), a wide variety of unusual aircraft types over the past four decades. During the cold war many Russian built types, (obtained by fair means or foul), were evaluated at this facility. If reports in the US press are to be believed, at one point in time there was at least 22 Eastern Block aircraft, which were under test here. The test programmes for the U-2, SR-71 and the F-1J7A Stealth were largely conducted from this facility. The presence of all three types was kept well under wraps until those in power deemed it

was time for the public to be made aware of their existence. This is what makes the B-2A Spirit unusual. Instead of the project being conducted under the usual veil of secrecy, the B-2A was launched into the public view in a plethora of marching bands, fanfares and all the Razzmatazz that the Americans could muster. The question that needs to be asked is why go public so early in its career?

There are a number of people, including myself, who hold the view that the B-2A project is possibly an elaborate front, both political and financial for the real stealth or black project that is as yet still hidden deep in the Nevada desert. (Refer to my comments regarding the B-2A in last month's column). For the past decade, people have speculated as to the existence of a further stealth project, some have even given them aircraft designators such as the F-19A and the TR-3. They may or may not be on the right track but given the Americans past history of disinformation I think it is very likely that one or more as yet undisclosed projects are under test and possibly even available operationally. This is further fuelled by reports of strange sonic booms triggering seismic equipment at regular intervals plus odd vapour trails have been spotted giving rise to speculation that a new form of propulsion system may be under development.

This then leads us to whether such a project may have visited the UK and to whether such an aircraft has been heard on the airwaves. I have had several letters from people who believe they have heard the Blackbird over the UK during 1997, but despite firm evidence that plans were made for its return to the UK by the US military, there is no

evidence to suggest that such a visit has been made. After the presence of the Blackbird at the Nellis USAF 50th airshow there was a slight chance that it would visit one of the UK 50th events, but this was not to be. Consequently, I personally think that such a visit is now highly unlikely. There have been reports in the past that covert aircraft have been based in the UK making night missions from such locations as Machrihanish, but once again there is no proof that this is the case.

Perhaps the one significant event that may give a clue to the existence of a further Black aircraft was during the Gulf War. At the time when the F-117A stealths had been precision bombing tactical targets, one news reporter asked a senior USAF officer what type of aircraft were used to provide the guidance to target in what was considered to be a high risk area. The officer stated that he was not at liberty to divulge the aircraft type used for that mission. Despite being pressed by the reporter, (who suggested it was an E-3 AWACS), the officer refused to answer and stopped the interview immediately. Whilst this proves nothing, as most of the Gulf War was seen almost minute by minute on live TV, including the presence of stealths, why did he refuse to answer the question when everything else was very public?

It is quite possible that the next couple of years may see the announcement of the existence of a new type of aircraft possibly with advanced technology, we shall have to wait and see. I must say if I had invented a new type of propulsion unit I would inclined to keep it well under wraps - as the saying goes. The truth is out there - it just depends on when someone decides to divulge it to us!

### Airband

Continued from page 67

and I will take a guess that this is because the higher-powered arrival a.t.i.s., relayed on the v.o.r. frequency, can't be received very well when on the ground at the airport (as I found out myself when I flew there).

Sheffield's runway is 10/28 asphalt, says Stephen Hill; also, a.t.i.s. 121.7, see September 'Airband,' is confirmed by **Andrew Green** (Barnsley) and air traffic 128.52MHz, see August, by **John Bar**. Stornoway now has Aerodrome Flight Information Service 130.35MHz.

The Lower Airspace Radar Service is enhanced by Honington 135.2MHz.

#### **Scottish Frequencies**

Back to the May issue where I listed all the Scottish sectors and frequencies. If you want a chart of these sectors, AIC 99/1997 will help and you can get a copy from the address on the Airband Factsheet. The two page A4 Factsheet is free from the Broadstone Editorial Office (but

**not** from me!), if you send an addressed, replypaid envelope. When your copy arrives, send another addressed envelope to the appropriate authority (contents will weigh about 22g) as instructed on the *Factsheet*.

I do hope all readers in the Scottish area will take advantage of this. In summary, Flight Information Service is available on I 19.875MHz in an area roughly overlapping the Forth Low and Antrim sectors. If this frequency is not operational, or when flying in other areas, the normal sector frequencies for Antrim, Forth Low, Hebrides, Moray and West Coast also provide this service.

Scottish radio relays are at Craigowl Hill, Fitful Head, High Buston, Lowther Hill, Mangersta, Prestwick, Rhustafnish, Snaefell, Stornoway, Tiree and Windy Head. Primary radar heads are at Aberdeen, Great Dunfell, Lowther Hill, Stornoway, Sumburgh and Tiree.

London Airways have 134.125MHz and Stephen Hill and Chris Jordon (Poole) will find that Biggin Hill, London (City) and Southend inbounds are controlled here.

Navigation now, with information from Martin Sutton (CAA). Thanks also for the frequency list, Martin. New d.m.e. beacons (response frequencies in MHz) are at Machrihanish (MAC, 11941); Stornoway (STN, 1185, old beacon but new frequency) and Wick (WIK 1170). Is the old WIC still there on channel 18?

And a new reporting point: DORKI is between the Ockham and Biggin v.o.r. beacons presumably on UR12 near Dorking.

#### **Next Deadlines**

The publication schedule has been altered, so the revised next three deadlines (for topical information) are October 6, November 10 and December 8. Replies always appear in this column and it is regretted that **no** direct correspondence is possible.

#### **Abbreviations**

ACARS	Aircraft Communications Addressing &
	reporting System
a.d.f.	automatic direction finder
AIC	Aeronautical Information Circular
AIP	Aeronautical Information Publication
a.t.i.s.	automatic terminal information service
CAA	Civil Aviation Authority
d.m.e.	distance measuring equipment
g	grams
GASIL	General Aviation Safety Information Leaflet
MHz	megahertz
V.O.f.	very high frequency omni-directional radio
	range

### Decode

MIKE RICHARDS G4WNC
PO BOX 1863, RINGWOOD, HANTS BH24 3XD
E-Mail: mike.richards@dial.pipex.com
Web http://dialspace.dial.pipex.com/mike.richards/

his month I have a whole suite of programs from regular contributor Jan Nieuwenhuis (The Netherlands). Jan has been providing information for 'Decode' readers for many years now and has been gradually building-up a selection of useful database programs. The suite of four programs described here covers a wide range of listening interests - much of which will, I'm sure, appeal to 'Decode'

Probably the best known of these programs is WXFAX. The latest version of this handy utility (v3.4) provides an up-to-date listing of all known h.f. FAX stations. Not only does the program provide a simple frequency listing, but there are full address and transmission details provided where available. To make the package accessible to as wide an audience as possible, Jan has written the program to run under DOS. As a result, it will run on just about any PC from a 286 upwards, providing it has 640Kb of memory, VGA display and running DOS 3.3 or later. Although this lowly requirement means the graphics are a bit thin, it does ensure quick operation. Installation of the software is simply a matter of copying the files on the supplied floppy disk to a directory of your choice on the hard drive. You can also run WXFAX from the floppy, but access becomes a little slower. Operation of the program is pretty much self explanatory as all the features can be accessed via the main and sub menu systems. With the main listing you have the option to sort the information by frequency, station, callsign or location.

Once the appropriate option has been selected you can scroll through the complete list viewing thirteen lines of information at a time. The information stored for each station is name, country, callsign, frequency, transmission time, transmitter power and the FAX mode e.g. 120 rpm/IOC 576. This is just about all you really need to know, but if you did need more there was on-line help available by pressing the FI key. This provided rapid access not only to basic information on how to navigate the program, but also a full ITU country list and an index of all the station abbreviations used in WXFAX. To supplement the viewing options, WXFAX included a comprehensive set of printing options. Within this menu you could print a full sorted listing, ITU country list, station address list, transmission information, weather map identification codes or you own selection. This was really very comprehensive. If you use a computer control program for your receiver you will be pleased to hear that WXFAX includes an option to export all the frequency information to a tab delimited file for import into your control software. You will need a little computing knowledge to make full use of this but it is a welcome extra.

An alternative method of viewing FAX station data is to use the Station Data menu. This uses a neat set of windows to display the full information on any selected station and is particularly useful when your tuning around looking for a station to monitor. All this is supplemented by some very handy general FAX information covering

operating and decoding systems. Overall this is a simple, but very well thought-out, program that's packed with useful information. If you've got a PC and are interested in FAX you really ought to have a copy of WXFAX.

Next in the list of goodies from Jan is a Windows (3.1) based ships' callsign database, SHIP-CS. This provides a very informative listing showing the ship's name, callsign and country of registration and is likely to be of particular interest to all listeners who enjoy maritime monitoring. In addition to the basic listing, there is a full listing of the world-wide callsign assignments plus some detailed information on the operation of Scheveningen and Oostend radio stations. At present the ships callsign list is restricted to ships that have been registered in Belgium, Netherlands and Luxembourg, but it nevertheless makes a very useful reference. The next two programs are both Windows based but of less interest to 'Decode' readers. The nondirectional beacon database program NDB provides full information on the international medium wave beacons that can be heard between 194kHz and 524kHz. The database listing includes the full Lat./Long position, Morse ID and the station name. To help with the identification the program can sound the station's Morse ID using the PC's speaker. This is another excellent and easy-to-use program.

Finally, we have the Euro-TX program that provides comprehensive information on broadcast stations that have programs directed towards Europe. The database features the same type of flexibility as WXFAX and will no doubt prove of great benefit to those with an interest in broadcast listening. Having tempted you all with these programs, here's how to get hold of a copy. The fully inclusive price for WXFAX 3.4 and EURO-TX 2.1 is just £8.00 (25 Guilders, 23 German Marks, \$13 US) or \$14 US outside Europe. NDB 1.0 and SHIP-CS 1.0 are available for £4.00 (10 Guilders, 10 German Marks, \$6 US Dollars) or \$7 US dollars outside Europe. With prices as low as this it is important that you use the correct payment method or most of it will be lost in bank charges. Could you therefore send either cash, Euro-Cheque or International money orders. The address to send to is: Jan Nieuwenhuis, Vloedlyn 12, NL-1791 HH Den Burg (Texel), The Netherlands. My thanks to Jan for supplying the review samples.

#### **DSP Blaster Update**

This program has caused quite a stir since I first mentioned it a couple of months ago and I know many readers without Internet access are struggling to get hold of a copy. Thanks to an E-mail from Mike Le Ves Conte this is now possible. Mike has been authorised by the author, Brian Beezley, to distribute copies of the demo version and has supplied details of how to get a fully registered version for the US. If this is your first encounter with the program, I suggest you take a look at the last couple of 'Decode'

columns to see just how good it is.

Basically, if you have a PC and a SoundBlaster card you really ought to give it a try. You will get a fully configurable DSP filter that can run in the background whilst you use the PC for other Decoding tasks. The program is really very good. To get a demo version just send a formatted 1.44Mb 3.5in disk with a pre-paid reply envelope to: Mike Le Ves Conts, 28 Woodlands, Paddock Wood, Kent TN12 6AR. Registering for a full version can be done through the author Brian Beezley and costs \$125 or equivalent. Brian supplies the program on disk and he accepts payment via MasterCard, Visa, Discover, International Money orders, cheques drawn on US banks or cash in a registered letter.

You should post your orders to Brian Beezley, 3532 Linda Vista Drive, San Marcos, CA 92069 USA. If you'd rather pay via phone Brian can be contacted during the hours of 1400-0100UTC on 001-760 599 4962. My thanks to Mike for supplying this information.

#### **FAX Synchronisation**

Colin Tunnah has written to me asking for help with a FAX reception problem. Colin currently uses JVFAX for his reception but this particular problem effects many FAX enthusiasts when they're just getting to grips with the hobby. I've shown a sample picture from Colin in Fig. I. As you can see the image detail is not at all bad, but the image is very badly skewed and can even be seen coming back on itself.

To understand the problem I need to refresh your knowledge of how the h.f. FAX system operates. At the transmitting end of the link the paper image is wrapped around a drum such that the ends of the rolled-up sheet nearly touch. This drum is then set spinning at a pre-set rate usually 60, 90 or 120r.p.m. An optical sensor then slowly scans along the length of the image converting the black and white chart image into electrical impulses that are used to modulate the transmitter. At the receive end the process has to be reversed to enable the image to be reproduced. In the original electromechanical systems the receiver would be the same as the transmitter except the optical sensor is replaced with a marking device that responds to the electrical impulses from the radio receiver.

I'm sure you can see that if we are to receive a good likeness (or facsimile) of the original, both the speed of the drum and the movement of the sensor along the chart need to be exactly matched. In addition, It's also important to ensure the starting edges of the paper are aligned or the chart may print over the edge. To help ensure that images can be received accurately between different systems there are a set of agreed international standards that are used by all the stations. The drum speed is the simplest and is measured in r.p.m. with the common standards being 60, 90, 120 and 240r.p.m. The movement of the sensor is a little more complicated as the exact rate will depend on the size of the paper at

### COLOMOR (ELECTRONICS) LIMITED 170 Goldhawk Road, London W12 8HJ

Day Tel: 0181-743 0899 Fax: 0181-749 3934

VALVES WANTED - NEW AND BOXED

KT66 KT88	GEC £40.00 ea GEC £60.00 ea	ECC83 EF86		£3.50 ea
EL34	Mullard£15.00 ea	GZ34	Mullard	£5.00 ea
EL84	Mullard£4.00 ea	GZ32	Mullard	
DA100	GEC£150.00 ea	L63		
4212E				£5.00 ea
PX25	Globe shaped£100.00 ea	GZ37		£2.00 ea
EL37 DA30 DO30 PT15 DA100	Mullard £12.00 ea GEC £80.00 ea £100.00 ea £10.00 ea GEC £150.00 ea	ECC33 ECC32 6SN7GT B65	Mullard Mullard	£5.00 ea £5.00 ea £3.00 ea £5.00 ea £5.00 ea

Valves must be W. European to achieve price

Please phone, post of fax lists, for prompt decision and payment. Large stock of valves available. Also AR88 spares and RA17 spares. Please send sae for lists.

#### SERVICE MANUALS & Technical Books

Available for most equipment, any make, age or model. Technical Book and Manual Compilations now on CD-ROM. Return the coupon for your free catalogue.

#### MAURITRON TECHNICAL SERVICES (SWM)

8 Cherry Tree Road, Chinnor, Oxon OX9 4QY. Tel: 01844 351694 Fax: 01844 352554

Please forward your latest catalogue for which I enclose 2 x 1st class stamps or £4.11 for the complete Service Manuals Index on PC disc plus catalogue.

NAME

ADDRESS.....

POSTCODE.....

Photocopy this coupon if you do not wish to cut the magazine

#### **GAREX ELECTRONICS**

SO239 connector £38.95 or N-type connector for improved UHF performance £39.95.

NOMAD" PORTABLE SCANNER AERIAL Lightweight design using ribbon cable elements: rolls into a small b for ease of transport, hang from any convenient point, ideal for travelling, with 4m co-ax and BNC plug £17.95.

ACTIVE "NOMAD" With built-in wideband preamp requires internal battery or external 9-15V supply £29.95.

SCANNER AERIAL FILTER is your scanner useless due to breakthrough? Then this product could solve your prob m: a specially designed tunable filter to be fitted in-line with the aerial feeder, reduces breakthrough from strong VHF signals, le.g. Band II, pagers, police) also includes HPF to reduce SW and MW interference, BNC connectors £28.95.

FLEXIBLE 1/4 WAVE AERIALS Discover a whole new world of signals: full-length ¼ waves are several dB better than "rubber duck". BNC plug. Available for VHF Airband, UHF Airband, 2m, 70cms also other VHF and UHF bands to order, VHF models: £11.95, UHF £9.95, Special 70/71MHz centre-loaded whip: £15.95.

> Write, phone or fax for lists, Callers by appointment only, please, ALL PRICES INCLUDE UK CARRIAGE AND VAT AT 17.5%



#### GAREX ELECTRONICS

Unit 8, Sandpiper Court, Harrington Lane, Exeter EX4 8NS Phone: (01392) 466899 Fax: (01392) 466887



### The Airband Shop

#### MANCHESTER'S PREMIER AVIATION STORE

We stock all the enthusiast needs

Scanners, Books, Models, Videos, Charts, Apparel, Software and more. Send £1.00 (no coins please) for our illustrated catalogue or visit our web site at: www.flightdeck.co.uk

Flightdeck, Dept SW, 192 Wilmslow Road Heald Green, Cheadle, Cheshire SK8 3BH Tel: 0161-499 9350. Fax: 0161-499 9349 E-mail: FlightDek@aol.com



#### HIGH QUALITY ACCESSORIES

FOR SCANNING, MONITOR RECEIVERS, CB, AMATEUR RADIO

PSU-101A Mk5

- 1. JIM PSU-101A Mk5. UK manufactured regulated 230V AC power supply with ADJUSTABLE radio base holder, combined. For use with most pocket scanners. (Please state radio type). 2 DC output sockets, one for radio the other for accessories. 12 volt DC output. A 9 volt output version for Tandy, Comtel, Netset etc available. (PSU 101ATA). PRICE £34.95. CE Approved
- 2. JIM PSU-101AC Mk5. As above but includes 12' fitted 50ohm coaxial cable assembly with BNC plug and socket for base antenna connection.
- 3. JIM BH-A3A, Universal base holder. With ADJUSTABLE radio base holder, combined. Convenient, safe support of radio. Adjustable front stop. Heavy duty chromed base. TWO models "If you don't need the cable why pay for it". PRICE ONLY £13.95.
- 4. JIM BH-A3AC. As above includes 12" fitted 50ohm coaxial cable assembly with professional BNC plugs and sockets for base antenna connection TNC type plug available on request, Ideal RX and TX up to 4GHz. PRICE ONLY £17.95.

Payment by postal order or cheque. Price includes postage (UK). Other high quality products available: Car Holder, S Meter, Notch Filter, Flexi Antenna & Wire Antenna. For further information on SSE products, send A4 SAE to:

#### Solid State Electronics (UK)

6 The Orchard, Bassett Green Village, Southampton SO16 3NA Tel: (01703) 769598



BH-A3A





Since 1989, The Recognized eader in Computer Control



Once you use SCANCAT with YOUR radio, you'll NEVER use your radio again WITHOUT SCANCATI

SCANCAT supports almost ALL computer controlled radios by: AOR, DRAKE, KENWOOD, ICOM, YAESU and JRC (NRD) Including AR-8000/2700/PRO-2005/6/35/42 (with OS456/535), Lowe HF-150, and Watkins-Johnson HF-1000

#### SCANCAT - GOLD FEATURES

- Link up to 100 frequency disk files.
- D-BASE IMPORT w/DUPLICATE filters. Scan HF & VHF Icom's simultaneously.
- PRINT to ANY printer, or disk file. Automatic BIRDIE LOCKOUT.
- - Link up to 100 search banks.
     IMPORT virtually any database.
     Search by CTCSS & DCS TONES with PRO2005.6/2035 (& ICOM/DC440).
  - . MULTIPLE search filters

#### EXCLUSIVE WINDOWS FEATURES All the features you EXPECT from a true Windows application such as:

- NO MORE CONVERSIONI DIRECT scanning of most DBASE, FOXPRO, ACCESS, BTRIEVE files WITHOUT "importing".
- UNIQUE database management system with moveable SPLIT columns for easy viewing.
- VERSATILE "Functional" spectrum analysis. Simply "mouse over" to read frequency of spectrum location. "CLICK" to immediately tune your receiver.
- Exclusive 'SLIDE RULE' tuner. Click or 'skate' your mouse over our Slide-Tuner to change frequencies effortlessly! OR use our graphical
- tuning knob.

  MAPS Load virtually ANY map or GRAPHIC image in "BMP" format (several included with Scancat). Program 'hot spots' with your favorite frequencies.

→SCANCAT is not copy protected - use on as many computers as you need\* Requires windows 3.1 or greater - 8 meg ram - 4 meg harddrive space - (dos version requires a 640K MS DOS computer), RS-232C serial port. Manufacturer's interface not included.

SCANCAT GOLD FOR WINDOWS \$99.95 + s&h SCANCAT GOLD

FOR DOS .....

UPGRADE TO GOLD .....\$29.95 from any version

Shipping & Handling \$5.00 USA \$7.50 FOREIGN

INTERNET WEB ADDRESS - http://www.scancat.com WEB E-MAIL - scancat@scancat.com

#### COMPUTER AIDED TECHNOLOGIES

P.O. Box 18285 Shreveport, LA 71138

\$94.95 + sah

(318) 636-1234 (24 hrs) FAX (318) 686-0449 (24 hrs) Also available in the UK from your favorite dealer inc. LOWE ELEC. & JAVIATION

# TUNINGIN

**ISSUE NO.1** 

#### "The one stop radio enthusiasts solution. . ."



South Midlands House, Chandlers Ford

Rather than bombard you, dear readers, with meaningless lists of products this month we thought it might be helpful to let you know what's 'Hot' and what's not.

We've recently refurbished our Southampton Showroom and fitted out two dedicated 'Radio Shacks' (one for Data, one for General Radio) where customers are very welcome to try products on-air rather than just having to having to rely on a glossy brochure and a bit of Sales patter.



Our New Look Showroom

#### **Just Starting Out?**

Maybe you picked up this copy of Short Wave Magazine off W. H. Smith's shelves and are wondering what all these buzz words like Scanners, DX and QSL mean? You'll be pleased to know that our retail staff are all active Short wave radio enthusiasts and are keen to help YOU get the most from this fascinating hobby. So, don't be bashful, we won't think you are silly when you ask what

seems to be a daft question! Why not call our dedicated customer support line on 01703 251549 and we'll do our best to put things into plain English.

Scanners - What's Hottest?



AOR AR8000 MCO Enhanced

The AR8000 is leading the way in the scanner field at present by offering the benefits of a short wave AND professional wide band VHF/UHF receiver in a neat hand held package! Perhaps one of the AR8000's strongest points is the EXTREMELY comprehensive user manual which offers lots of useful tips about starting out in the hobby.

#### The numerous features include:

500kHz - 1900MHz continuous coverage \* Built-in Medium Wave antenna \* AM/NFM/WFM and yes... USB/LSB & CW! \* Password protected memory (to stop those 'prying eyes'!!)! \* 1,000 alphanumeric nameable memories \* three way power operation - internal Nicads, 12V DC and 240AC mains (PSU included)\* Optional PC interface.

Available exclusively from SMC the AR8000 MCO Enhanced is supplied ready to use with the Optoelectronics Scout and the Siskin Multicat.

Plus lots more, phone or write for a glossy, or better still call in and try one out, it's fun!

AR8000MCO Enhanced - £324.95

#### Data Decoding - the easy way

We have recently launched the Siskin Multidata PC add-on for decoding High resolution fax, Slow Scan TV, RTTY, AmTOR and Morse code. This little unit simply plugs into your PC serial port and receiver's tape/extension speaker socket. Just £29.95 with FREE software!!!

Unlike other similar units on the market the Multidata IS CE approved to cut down on harmful radiation, beware of imitations!

#### Short wave Under £100?



Sangean ATS-818 Worldband Radio

Yes that's right, our buying power has enabled us to offer the fabulous Sangean ATS-818 receiver at just £99.00 rather than its usual list price of £119.00. The 818 is a high quality feature packed portable Short wave receiver tuning 1.7MHz to 29.999MHz plus MW, LW and FM S-T-E-R-E-O! All this plus 45 preset channels, built-in sleep function and AC supply, we must be crazy!

#### The Super Snooper Sniffer...

Have you ever wondered how books like the UK Scanning Directory are compiled? How do they find out who uses what frequency? possible explanation could be the Opto Scout, an ingenious little device that slips in your top pocket whilst sampling two-way radio users nearby logging their frequencies into its memory. Up to 400 frequencies may be stored for later retrieval from the Scout's built-in LCD screen or by dumping the information out to a PC (using an optional RS-232 interface such as the Siskin Multicat) for in depth analysis with programs such as Microsoft Access etc.



Optoelectronics Scout

Supplied by SMC complete with built-in Nicad, fast charger, wide band telescopic whip and companion PC software diskette at just £249.

#### Receiver C.A.T. control

What is all this C.A.T. stuff everybody is on about these days? Well, many modern receivers (most Icom, Yaesu FRG100, Kenwood R5000, AOR AR8000 etc.) have an extra computer control socket allowing a PC to control mode, frequency and memory functions. Whilst you could buy an RS-232



#### South Midlands Communications Ltd

S M House, School Close, Chandlers Ford Industrial Estate, Eastleigh, Hampshire SO53 4BY Amateur/Short Wave/Data (01703) 251549. E-mail amateur@smc-comms.com website: http://www.smc-comms.com

interface from the various manufacturers invariably they are specific to just that one radio.

A couple of years ago we launched Siskin Multicat which revolutionised C.A.T. control. At last, one interface that works with ALL Icom, Kenwood and Yaesu C.A.T. radios and Scanners such as the AR8000MCO Enhanced and the Optoelectronics Scout...



Siskin Multicat CAT Interface

Unlike other controllers the Multicat IS CE approved, DOES come with ready-made computer and radio cables. IS supplied with Windows and DOS software, DOESN'T need to be traded in when you change radios and... it's less expensive too! £69.95 incl. Cables and software.

#### ICOM's new Baby...

Like many hobbies the PC is becoming an integral part of the radio shack, perhaps one of the reasons why Icom have just launched the IC-R1000 PC controlled radio receiver! No receiver could ever offer such a wealth of information and reporting at the users fingertips. This simple 'black box' that makes extensive use of your PC's features including the sound card and Super VGA screen.



Icom IC-PCR1000 PC screen

Not a knob in sight! All mode RX, 100kHz ~ 1300Mhz Unlimited no. of memory channels limited only by available HD space.

#### **ANDY SMC LONDON**

6 Royal Parade, Hanger Lane London W5A IET 0181 997 4476

3 INTERFACE SCREENS TO CHOOSE FROM -

1 Display screen showing everything you would see on a conventional

2 Component screen for Tuning and Mode choice

3 Radio screen showing presets for stations and frequencies

Real Bandscope function for easy location of the busiest frequencies 9600 baud Packet receive capability (ideal of PocSag pager reception!)

Price £349 inc. free Siskin Multidata!

Short Range Business Radio...



Maxon Easiwave

Many businesses have an ongoing need for reliable professional quality two-way radio at affordable prices, i.e. farmers, businesses with several offices in a nearby town etc. where conventional telephone lines would inaccessible and cellular telephones would be too expensive.

The UK Government have recently introduced the Short Range Business Scheme which permits the use of certain UHF radio transceivers in such situations. We are pleased to offer the new SMC Type Approved Easiwave range of transceivers. The licensing couldn't be easier, just fill in a simple form and mail a cheque off to the DTI, that's all you need to do! Available now, please call for a free colour brochure.

#### Short term hire

Is your boss looking for an inexpensive solution to business

#### RODNEY OR BILL SMC AXMINSTER

1 Western Parade, West Street. Axminster, Devon EX13 5NY

01297 34918

communications using two-way Radio?....

Many small businesses discouraged from the thought of using two-way radio because of the tedious UK licensing regulations and equipment costs. We can help in many areas including:

Low cost short term hire - ideal for public events such as Shows, Expeditions and functions. Call our direct Hire Sales on 01703 900 194

#### WWW'ers read on....

If you have an Internet account and PC or Mac try logging on to:

http://www.policescanner.com.



Amongst other things you'll hear LIVE radio traffic from new York Police Department, and, as far as we know it's actually done with the full blessing of New York Police department. Their site also allows Real Audio links to Air Traffic and Fire Brigade Radio Systems. Whatever next?...

#### Airband Transceiver



IHP 200 Airband Transceiver

We are pleased to announce the new SMC JHP200 Airband Transceiver, the ideal companion for Light Aircraft and Microlight Pilots. This rugged handheld offers a host of features including:

Full 108 - 137MHz coverage \* VOR mode allows the angle of approach to be displayed in their LCD \* Easy to read LCD display \* Scans COM & NAV bands \* Wide range of optional accessories.

#### New for Amateur Customers...

By the time you read this we should have stocks of the new Yaesu VX1R, perhaps the world's smallest dual band transceiver? The VX1R is the ideal companion if you're also keen on scanning the Air & Marine bands. + FM Radio Broadcasts (it will even receive TV sound!). It measures only 81 x47 x 25mm.

Features include:

2M + 70CM TX. 500kHz-999 MHz (with gaps) RX \* 290 Memory channels **CTCSS** encode/decode \* backlit LCD & Keypad display \* Lithium Iron Battery.

Plus lots lots more.

RRP around £269!

#### Our Fun Day...

In case you didn't make it, our Fun Day on August 16th was a rip roaring success! We were well supported with representatives from Icom UK, AOR, Yaesu, Venus Electronics, the Camel Trophy Comms. Team and the Cable & Wireless Emergency Response Profits from the bar and Unit! refreshments raised over £200 for Leukaemia Research. Our twice hourly free draw proved popular with all visitors and our thanks go to Kenwood UK and ICOM UK who very kindly provided a wide selection of prizes.

Please call us for any further information on our product range, new equipment and our monthly special offers.

#### Six Months Deferred Payment ...

Pay an initial deposit of only 10% and have nothing else to pay for six months (on purchases over £400). Written quotations are available

Mail Order/Customer Service

AILSA OR PHIL 01703 251549

Antenna/Rotator Technical Enquiries NORMAN 01467 462774

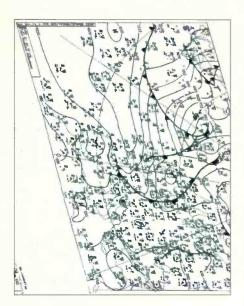


Fig. 1: Misaligned FAX Chart.

the receiving end. This is an important point about the FAX system as it can easily be used to enlarge or reduce on the original size.

Rather than specify the sensor speed in mm/second its the relationship between the drum speed and the size of the received image that's used. I won't go into the exact relationship here, but the term used to describe it is Index Of Cooperation or, more commonly, IOC. Providing the drum speed and IOC are correctly set you should receive an image which is a very good facsimile, but not necessarily the same size, as the original. This is particularly important with computer based decoding systems as they use a completely different method to electronically simulate a FAX machine to enable FAX images to be either displayed on the screen or printed-out via a standard printer.

So what happens if either the drum speed or IOC are not exactly aligned with the transmitter. Of the two the IOC is the less critical. If you try receiving a 576 weather FAX chart with the IOC set to 288 you will find that the chart is still readable but is very squashed. However, the drum speed is extremely critical. To illustrate the point, I'll run through an example. If you imagine we're

receiving a 60rpm 576 IOC image that is due to be 200mm wide on the printer. Some simple maths shows that this is equivalent to the paper passing under the sensor at a rate of 200mm per second (60r.p.m./60 x 200mm). So let's look at what would happen if the drum speed was running slow at just 59.9r.p.m. This would give a new paper speed of 199.666mm per second. Whilst this may seem pretty close, it would mean that on every turn of the drum the image would shift

0.334. Okay, this is still small beer but what would happen over a typical FAX transmission time of 10 minutes?

Again, some simple maths shows that the image would shift by an amazing 200mm! In practice this would cause the image to be skewed to an angle of around 45°. So you can see that even very small errors in the drum speed can cause dramatic distortion of the received image. Returning the original question from Colin, you can see that he needs to adjust the drum speed to get his images properly aligned. Fortunately, this problem is well recognised by the suppliers of FAX decoding systems and they all either feature very accurate internal reference sources or include controls to adjust the drum speed in fine increments. In the case of JVFAX you just have to press the '/' key whilst receiving until the image is properly aligned. If you want to get a little more scientific with the adjustment you could try setting your FAX decoder to align with the MSF Rugby frequency standard on 60kHz. All you have to do is start your decoder in the normal way but set the drum speed to 60r.p.m. Next start receiving and tune around 60kHz ±1.5kHz. If you listen to the receiver at the same time you should hear the regular tick of the time signal. Now you just have to fine tune you receiver so the FAX decoder starts to produce a black or white stripe that aligns with the time signal. Just monitor this for a while and if all is well, the stripe should stay parallel with the edge of the screen or paper if your using a print-out. If it drifts away from being exactly parallel then you need to adjust your decoder's drum speed to pull it back into line.

In order to get this absolutely spot-on you will need to monitor for at least ten to fifteen minutes. Although it's a bit tedious, you will probably only have to do this once or twice a year depending on the stability of your decoder/PC's reference oscillator. Another important aspect of FAX reception is the initial synchronisation at the start of the transmission. If you think back to the image wrapped around the drum if the edge of the image at the receiver does not exactly line-up with the start of the transmitted image you may end-up with a nice square image that prints right across the edge of the paper. In order to cater for this the starting edge of the receiving FAX has to somehow be aligned with the same point on the transmitter. The solution to this and the appropriate selection of drum speed and IOC is to be found in the automatic picture transmission systems used by all the major FAX stations. This system adds three extra elements to each transmission, a Start tone, synchronisation pulses and a stop tone.

GoldWave

File Edit Effects View Tools Options Window Help

The State St

Fig. 2: Goldwave display of MCVFT Signal.

See last
August
issue's
'Decode'
column for
details of
software
available.

READERS' SPECIAL OFFERS

The start tone not only tells the receiver that a transmission is about to begin, but the frequency of the start tone is used to indicate the IOC of the image with 300Hz for 576 and 675Hz for 288. The synchronisation sequence consists of 30 seconds of pulses that flick from black to white. The pulses align exactly with the start edge of the image and occur at the proposed drum speed. In this way the decoder knows where the image starts and can work out the appropriate drum speed to use. To complete the process a 450Hz tone is used to indicate the end of the image. This simple, but highly effective, system means that FAX links can be left to operate completely unattended which is not only a boon to FAX enthusiasts but essential for ships at sea.

#### GoldWave

For those of you that want a real-time tuning but don't currently have Windows '95 installed you will be interested to hear that I've found another program that may fit the bill. If you're in any way interested in electronic music you will probably have come across the program GoldWave. This is a top quality digital editor for WAV sound files and includes a host of wonderful features including lots of interesting special effects. But what appeals from a 'Decode' point of view is the inclusion of a neat signal monitor device that can be set to display an incoming signal as an oscilloscope display, bar chart, or more interestingly, a spectrogram.

The device is actually part of the recording system and the trick is to set it to monitor the incoming signal but not to actually start recording. The resultant display is very similar to that provided by the program Spectrogram except it lacks the calibration markers. Nevertheless it is extremely useful as a tuning aid and for basic analysis of data signals.

To give you an idea of its usefulness I've included a screen dump of the program - Fig. 2 - whilst tuned to a multi-channel telegraph transmission. Here you can clearly see the horizontal lines that represent the data for each of the channels. As well as using GoldWave for real-time analysis you can also make digital recordings of signals and then use GoldWave's zoom feature to take a more detailed look at the signal. You can also speed-up or slow-down the signal to help reveal more about how the signal was constructed. This latter function could be very useful for resolving high speed Morse.

The program is widely available on the Internet and through the many shareware vendors. By the time you read this there may well be a link on my Web site! If you find any other interesting analysis packages or have a novel use for any software please write and let me know.

### JAVIATION

CARLTON WORKS, CARLTON STREET, BRADFORD, W. YORKS BD7 1DA

TELEPHONE: 01274 732146

AR8000 owners

Want to improve performance on the AM broadcast band both MW and SW?

We now have available a small PCB that fits internally within the AR8000 and allows the narrower SSB filters to be selected when in AM mode. This can greatly assist with AM listening on crowded shortwave bands. Once the PCB is fitted the narrower filters can be selected by pressing the LOCAL button and deselected in the same way. For further details please give us a call.

PCB Included FREE with all AR8000 orders



## VHF/UHF Frequency Guide with Callsigns

Following the UHF changes that took place throughout June we have a fully revised and updated Guide available. Expanded to nearly 300 pages, ring bound as before and available for £12.50 inc. postage.

For those with our April 1997 edition we have a supplement available with all the changes. This is FREE OF CHARGE - just send a large SAE.

Coming soon for AR8000 owners . . .

We shall, in the very near future, have an affordable computer interface available. If you have wanted to hook your '8000 to a PC but found the cost high, then we will hopefully have something of interest. Further details soon!

### The new concept AR8000 & Opto Scout We have several packages available on the AR8000 and/or Scout.

AR8000 - £349.00

Including FREE leather carry case. Scout modification & our narrow AM PCB as above AR8000 & Scout - £695.00

Including AR8000 leather carry case & narrow AM PCB

Scout - £349.00

If you send in your AR2700/8000 we will add the neccessary socket and return with your Scout at no extra charge.

If you would like further information please feel free to telephone, write or E-mail, it would be nice to speak with you. If you would like a catalogue would you please send a large SAE - thanks.

Your can E-mail us via CompuServe at 10017.535@compuserve.com or info@javiaton.demon.co.uk (please note spelling of Javiation when sending E-mail!). If you have a WWW access visit our web site at http://www.demon.co.uk/javiation/ for an on-line catalogue.

## Timestep

PROsat II is used by most leading Weather Satellite enthusiasts. They have come to rely on the vastly superior features of PROsat II. Features such as 1,000 frame full screen full colour animate, 3D, direct temperature readout, latitude-longitude overlays and country outlines from NOAA, and Windows export make Timestep products preferred by most serious users. All satellites are catered for including the awkward Japanese GMS and the very infrequent Soviet Okean series. All current SVGA cards are supported. NOAA images contain full resolution visible and infrared data in a stunning 2.4Mb file!

If you really are serious about Weather Satellites, phone or write us now for a colour catalogue and find out why the world's experts including Arthur C. Clarke use and recommend our equipment.

Timestep

PO Box 2001 Newmarket CB8 8QA Tel: 01440 820040 Fax: 01440 820281

A full range of separate Antennas, Preamplifiers, Cables, Receivers and accessories are held in stock.

Advanced Weather Satellite users will by now have read about our

new TRACK II prediction soft-

ware. Full screen colour graphics

and 6 simultaneous satellites are

just some of the amazing features.

For the ultimate in detail we offer

HRPT digital systems with five

rivers are clearly visible. For

everyday use we also have the

PDUS digital Meteosat system

that takes 2.5km data every 30 minutes. Timestep PDUS colour

very high resolution combined

with spectacular colour.

images.

animate is used several times a day

by Anglia Television because of its

Forecasters will appreciate temper-

ature calibrated 30 minute interval

1.1km ground sensors, towns and

England

SWM October 1997

## Info in Orbit

LAWRENCE HARRIS

5 BURNHAM PARK ROAD
PEVERELL
PLYMOUTH
DEVON PL3 5QB
E-mail: lawrenceh@ndirect.co.uk

his month's 'Info' is a little different from usual. Once a year or so, I believe it is a good idea to take a step back and view our hobby in perspective so that those unfamiliar with satellites in general and weather satellites in particular, can see what we are doing - if not why we are doing it! It has been prompted by many letters, particularly one from Beryl Byrne of Redditch. She recently bought her husband a computer and a copy of SWM. The July issue of 'Info' prompted her to investigate WXSATs, and her letter asked for basic information. I have received several other letters wanting to know how to start.

#### **Correspondence and Images**

Many people have entered the 'soundcard' decoding (of WXSAT images) route following previous references in 'Info'. Briefly, this innovative method of decoding uses a soundcard fitted in a reasonably well specified computer. Software written independently by Christian Bock and Steven Bonnett does the signal processing.

Brian Powell of Hereford uses the soundcard program to produce a detailed image from NOAA-14 captured on 19 July - see Fig. 3. He uses the Timestep PROscan receiver with WXSAT (English version 2.3). Brian built his own computer, which is currently a Pentium 133 with plenty of RAM and an Audio-Excell 16-bit soundcard, as well as the Timestep DOS card (PROsat II). Brian also heard OKEAN-4 (on 137.40MHz) around 1816UTC during a rare transmission.

A number of readers have sent in images, together with information about their own set-ups. Lee **Keywood** of New Milton has spent some time assembling a system which currently uses a Maplin crossed-dipole to receive the a.p.t. signals, the Maplin v.h.f. WXSAT receiver (MkI), and decoder kit. I am interested to hear more about the performance of this

Fig. 1. Distr for METEOSAT WEFAX marphon.

system. Using a 486DX40 computer he has apparently written his own software (in C++). Lee tells me that he almost discarded the project in total frustration, but did persevere, finally getting his first visible-light image of Britain on 9 July at 1350UTC from NOAA-14 - see Fig. 4.

Kurt Feller of Lachan sent me a print - see Fig. 5 -

of "an exceptional METEOR pass from central Africa to Novaya Zemlya". My own experiences of METEOR passes during recent months has been variable. Several have been rather poor with much interference, but I have also had a few of very good quality.

#### **Internet Site Update**

Following many E-mail enquiries concerning the a.p.t./WEFAX sound-card decoding software issued by Christian Bock and Steve Bonnett, Internet users will now find both these programs available directly from my

own web site. Other programs referred to in 'Info' will be linked as well. The URL is

http://www.ndirect.co.uk/~lawrenceh/index.htm

#### **Forthcoming Launches**

Ms. Sally Wannop of EUMETSAT's User Service advises me that the launch date for METEOSAT-7 is 2 September 1997. This is the latest in the series of EUMETSAT satellites which provide data and images to Europe's weather forecasting centres.

Shuttle STS-86 *Atlantis* is scheduled for launch on 22 September for the next MIR mission.

Shuttle STS-87 *Columbia* is scheduled for launch on 19 November into a 28.45° inclination orbit.

Wayne Winston, NOAA/NESDIS Meteorologist advises that NOAA-K (15) is currently scheduled for a February 1998 launch into a morning (0730 - local time) orbit. The a.p.t. frequency will probably be 137.50MHz.

A comprehensive listing of all Shuttle flights and payloads, together with associated information is available from me as the Shuttle Pack. Please include a secure  $\pounds I$  and stamped s.a.e. for the A4 booklet.



Fig. 2: Yagi for METEOSAT WEFAX reception.

Fig. 3: N-14 on 19 July from Brian Powell.



Fig. 4: NOAA-14 from Lee Keywood.



#### **More Non-WXSAT Frequencies**

Argentina's MICROSAT-I transmits telemetry on 137.95 MHz n.b.f.m. There are short bursts of c.w. every 90 seconds. The signal is strong and easy to receive.

ORBCOMM-FM1 uses 137.71 MHz f.m. ORBCOMM-FM2 uses 137.68 MHz f.m.

The Orbital Communications Corporation is developing and operating the world's first satellite-based, two-way data communications system - ORBCOMM. The system makes use of small, low earth orbiting satellites. My thanks to John Corby (Canada) for this information.

#### Kepler elements - MIR and Shuttle

- I For a print-out of the latest WXSAT elements, MIR, and the Shuttle (when available), send a stamped addressed envelope and secured 20p coin or separate, extra stamp. Transmission frequencies are given for operating satellites. This data originates from NASA. During Shuttle operations I send Kepler elements by return-of-post.
- 2 I also send monthly Kepler print-outs to many people. To join the list please send a 'subscription' of £1 (secured, plus four self-addressed, stamped envelopes) for four editions.

Fig. 5: METEOR 3-5 17 July from Kurt Feller.



3 You can have the data as a computer disk file containing recent elements for the WXSATs, and a large file holding elements for thousands of satellites. A print-out is included, identifying NASA catalogue numbers (for the WXSATs, Amateur Radio satellites, and others of general interest), ideal for automatic updating of your tracking software. Please enclose 50p with your PC-formatted disk and s.a.s.e.

#### Satellites - The Background

Many people have a scanner (the general purpose type of receiver capable of tuning to different frequencies - often in the 30 to 1300MHz band - in an automatic manner), and at least one antenna. Some may even be thinking about investigating satellite monitoring and want to know how much it can cost to get started. Some background information on satellites and frequencies should help to clarify the situation.

should help to clarify the situation.

Several nations have put satellites into orbit, and these are generally classified into categories such as defence, navigation, amateur, national and personal communications, weather (referred to as WXSATs), earth observation, television direct broadcast, and scientific research. If any nation or organisation selected a transmission frequency without regard to other users, the result could be chaos, with services suffering severe interference whenever a local frequency conflict arose. Consequently, a world body - the International Telecommunications Union - was established to control and approve frequency usage for specific applications. Continued development of new electronic systems means that there is rarely a period of time when any frequency band can be considered 'safe' or 'permanent' for its current users.

Magazines such as SWM and PW in the UK provide specialist columns devoted to various types of satellites including amateur, weather, and television direct broadcast. This column concentrates on WXSATs, but takes an occasional peek at the general scene.

#### **WXSATs on HF?**

You do not have to buy any satellite receiving equipment at all in order to get WXSAT pictures. An h.f. receiver operating in the 30kHz to 30MHz band, fed by a good random length antenna or other suitable antenna and a.t.u. (antenna tuning unit) can receive terrestrial broadcasting stations, and there are several which transmit a variety of weather satellite pictures. I have a Lowe HF-225 receiver which can keep me occupied out of Marion's way (my SO, or XYL if you prefer!) - for hours at a time. 'Info' is about reception from the satellites themselves.

#### **Monitor or Decode?**

Before committing yourself to serious expenditure, you have to decide whether you want to 'use' (decode) the signal or simply 'listen' (monitor). If your interest is in monitoring satellites rather than taking the data and analysing it, then you are saved the not inconsiderable cost of signal analysis - decoding • as it is termed. With a scanner and one or more antenna(s) you can tune into a large number of satellites, and not worry about whether you are getting the last dB of signal from the ether!

If you read through this feature (and the second part next month) and choose to simply monitor the satellites (which many people do) then you may be interested to know the frequencies used. I occasionally include lists of those satellites operating near the I37MHz band, most of which I have personally monitored, and one or two which I have not heard but which others have reliably reported. More frequencies are given in this column see 'non-WXSAT frequencies'.

#### **WXSAT Bands**

There are two types of WXSAT - the polar orbiting spacecraft and the geostationary constellations. The former include the American NOAAs, the Russian (or Commonwealth of Independent States - CIS) METEORs, and the CIS oceanographic imaging satellites. The geostationary WXSATs include METEOSAT (European),

#### **Frequencies**

NOAA-14 transmits a.p.t. on 137.62MHz NOAA-12 transmits a.p.t. on 137.50MHz NOAAs transmit beacon data on 137.77 or 136.77MHz METEOR 3-5 uses 137.85MHz OKEAN-4 and SICH-1 use 137.40MHz for occasional

GOES (American), GOMS (CIS), FENGYUN (Chinese), and GMS (Japanese). The Indian government's communications satellite INSAT also provides some weather imagery.

There are essentially two bands used by WXSATs and both are under threat! The frequencies between 137.00 and 137.95MHz are used by polar orbiting WXSATs for the broadcasting of 'automatic picture telemetry' (known as a.p.t.). These are the images which are often printed and talked about in this column. An average of 5W power is transmitted by the satellites as they orbit, and this is normally sufficient to enable reception of a good quality signal, providing one has a suitably designed antenna. PDUS (Primary Data User System) and h.r.p.t. (high resolution picture transmission) images in the 1700MHz band, require the use of relatively expensive equipment so are less commonly monitored by hobbyists.

The currently active polar orbiters are NOAA-12, NOAA-14 and METEOR 3-5; all provide easily decodable a.p.t. on the v.h.f. frequencies listed at the end of this column. The oceanographic satellites SICH-1 and OKEAN-4 (also known as 1-7) transmit a.p.t. infrequently; you might occasionally be lucky enough to hear a transmission.

The NOAA WXSATs also transmit a higher resolution image (h.r.p.t.) on 1698.00 or 1707.00MHz, from which the lower resolution a.p.t. is derived. Systems to receive and decode these (h.r.p.t.) images are far more costly because the components - such as the receiver - are more expensive, and the receive antenna must be tracked to follow the satellite.

Geostationary WXSATs use 1691.00MHz for transmitting WEFAX images. METEOSAT-6 also transmits WEFAX on 1694.5MHz, as well as Primary Data. Because of their economical cost and the continuous stream of images which they provide, WEFAX decoding is popular and is sometimes combined with an a.p.t. system - see next month; for most people the cost is not too prohibitive.

#### **Entry Level Summary**

Suitable systems for decoding a.p.t. and/or WEFAX require a computer, an antenna for each band, receiver(s), decoding hardware and software.

PDUS and h.r.p.t. telemetry is relatively expensive to decode. A tracking antenna is required for h.r.p.t. together with a receiver and software; PDUS requires a large dish, special receiver and additional software.

For beginners, I believe that the most sensible approach is to set up either a WEFAX or a.p.t. system (or a combination if you have the funds) to gain experience. A move to h.r.p.t. or PDUS could follow later after invaluable experience has been gained with the basic system.

#### Antennas - Monitoring with a Discone

For monitoring purposes, the discone can suffice. This type of antenna can receive signals covering a wide band of frequencies - the entire v.h.f. and u.h.f. bands - between 25 and approximately 1300MHz. I have heard most of the amateur radio satellites, all of the polar orbiting WXSATs, the 150MHz band Russian navigation satellites, and a large number of other satellites transmitting in the 136 to 150MHz part of the radio spectrum - all while using a discone and wide-band preamplifier.

Prices and quality vary; a discone carrying more elements and made of solid rod rather than thin alloy is more likely to stand up to inclement weather. A glance at

METEOSAT-6 (geostationary) uses 1691 and 1694.5MHz for WEFAX

GOES-8 (western horizon) uses 1691MHz for WEFAX MIR uses 145.80 and 143.625MHz.

SWM advertisers Nevada Communications and Haydon Communications pages shows prices around £50-80.

Using such an antenna, you should hear the WXSATs in the 137MHz band. The resulting signal, however, will vary significantly and in a manner that may not be obvious unless you are already experienced in receiving WXSAT pictures direct from the satellites.

#### 137MHz Band Antennas

A whip antenna, often used with a portable scanner, is an example of a narrow band antenna - one which receives signals within a relatively narrow frequency range, or multiples/sub-multiples of that range. This type of antenna is usually 'cut' (designed) for the frequency band of interest, so for the WXSATs, one could cut the length for 137MHz. In practice, the antenna should still receive signals between about 80 to 200MHz. Being tuned, such an antenna has a higher gain than that of a discone.

A dipole (centre fed) antenna is usually cut such that each of the two rods has a length of about one-quarter of the required wavelength. For the 137MHz band, the total length across both rods should be about 1.15m, to account for the changed velocity of the signal within the material of the dipole. Dipole antennas are easy to make and cheap to buy.

#### **WXSAT 137MHz Antennas**

The type commonly used for 137MHz WXSAT reception is a variation called a 'crossed-dipole' and consists of a pair of dipoles stacked together at 90°, and carefully connected (phased) so that optimum reception is for right-hand-circular polarised signals - the type transmitted by polar orbiting WXSATs. Another increasingly popular antenna is the QFH - quadrifilar helix. I plan to feature this antenna in a future issue.

#### **METEOSAT Antennas**

WEFAX signals on 1691.0/1694.5MHz can be received from METEOSAT-6 containing the four-minute image slots. Two types of antenna - a dish or loop Yagi - are used for collecting these transmissions. The dish should be about Im diameter with a 'coffee tin' type of feed. Alternatively a Yagi fitted with around 47 elements should also provide a good signal. Yagis are very convenient to use. A suitable mount can be made and Yagis offer little wind resistance.

Dishes must be mounted and, as with the Yagi, must be aligned on METEOSAT-6, currently at 0° longitude. The signal available from either antenna is insufficient to provide noise-free data so a low-noise pre-amp must be attached directly to the antenna feed. These antennas are not good enough for PDUS reception - but that is another story.

#### **WXSAT Equipment Suppliers**

I shall be including system prices in the next edition, by which time the variations in system options will have been covered. A glance through the magazines shows that the main UK suppliers of WXSAT products are: Timestep: Tel: (01440) 820040, Martelec: Tel: (01420) 82752, TH2 Imaging; Tel: (0843) 223831, Remote Imaging Group: (members receive a quarterly magazine which regularly includes some special offers on equipment purchase); for membership enquiries write to RIG-SUB, PO Box 142, Rickmansworth, Hertfordshire WD3 4RQ.

The commercial suppliers may have a current price list; this can vary from time to time depending on the availability of special offers.

#### PHOTAVIA PRESS

#### **AIRWAVES 97**

THE NEW FOURTH EDITION OF THE UK'S MOST COMPREHENSIVE AND UP TO DATE HF/VHF/UHF AVIATION FREQUENCY DIRECTORY

TOWER - APPROACH - RADAR - GROUND - CLEARANCES AIR TO AIR - SQUADRON OPERATIONS - RANGES - STUDS - ATIS AIR REFUELLING - VOLMET - AIRLINE OPERATIONS - AFIS AIR DEFENCE RADAR - GROUND OPS - AEROBATIC TEAMS SAR - UK AND EUROPEAN CIVIL/MILITARY AREA RADAR PLUS - RUNWAY DESIGNATORS - SSR SQUAWK CODES

FULLY UPDATED TEXT ENLARGED BY 24 HUNDREDS OF ADDITIONS & CHANGES ALL THE LATEST AIRBAND INFORMATION



ICAO 4 LETTER CODES - MILITARY UNITS - PLUS MUCH MORE MAPS INCLUDE - UK TRANSMITTER SITES AND FREQUENCIES - MILITARY TACAN ROUTES AND AIR REFUELLING AREAS - UK AREA RADAR SECTORS AND FREQUENCIES - UK PRIMARY AIRWAYS AND REPORTING POINTS - UK OCEANIC ROUTES AND FREQUENCIES

WORLDWIDE MILITARY AND CIVIL HE DIRECTORY - (INCLUDING MANY DISCRETE FREQUENCIES AND CHANNEL IDENTIFIERS) - RAF (STCICS) - ROYAL NAVY - NATO - UNITED NATIONS - US MILITARY GLOBAL NETWORK - MYSTIC STAR - US NAVY - US COAST GUARD - HURRICANE HUNTERS - VOLMET - SEARCH AND RESCUE - SPACE SHUTTLE - MAJOR WORLD AIR ROUTES COMPANY OPERATIONS/LONG DISTANCE OPERATIONS CONTROL - DOMESTIC CIVIL HE - ETC

TO KEEP YOU RIGHT UP TO DATE - AIRWAVES 97 IS SUPPLIED WITH AN UPDATE SHEET CONTAINING THE LATEST AIRBAND FREQUENCY INFORMATION

UK PRICE £8.95/EIRE & EEC £9.95 INCLUDING P&P

#### CALLSIGN 97



THE NEW 1997 EDITION OF OUR CIVIL AND MILITARY AVIATION CALLSIGN DIRECTORY

FULLY UPDATED AND EXPANDED BY 14 PAGES - OVER 2700 ADDITIONS & AMENDMENTS
A5/WIRE SPIRAL BOUND - 156 PAGES - OVER 5400 MILITARY & 2200 CIVIL CALLSIGNS
MILITARY DIRECTORY - INFORMATION INCLUDES - CALLSIGN - AIRCRAFT TYPE - CODE
OPERATOR & SQUADRON - HOME BASE - GENERAL REMARKS - THE MILITARY CALLSIGNS
ARE LISTED IN BOTH ALPHABETICAL CALLSIGN ORDER AND ALSO AIRARM OR SQUADRON ORDER
CIVIL DIRECTORY - CIVIL CALLSIGNS FROM 189 COUNTRIES ARE LISTED IN BOTH ALPHABETICAL ORDER AND ALSO BY 3 LETTER AIR TRAFFIC PREFIX - INFORMATION INCLUDES: CALLSIGN 3 LETTER ATC PREFIX - AIRLINE/OPERATOR - COUNTRY OF ORIGIN - REGISTRATION PREFIX

UK PRICE £8.95/EIRE & EEC £9.95 INCLUDING P&P

SORRY - NO CREDIT CARDS) CHEQUES/EUROCHEQUES/POSTAL ORDERS/PAYABLE TO PHOTAVIA PRESS/DEPT SW - SUNRISE BREAK CHISELDON FARM - SOUTHDOWN HILL - BRIXHAM DEVON TQ5 OAE - UK Tel: 01803 855599

#### NORTHERN SHORTWAVE **CENTRE**

BLACKDYKE RD. KINGSTOWN IND EST., CARLISLE, CUMBRIA CA3 0PJ

#### Phone/Fax: 01228 590011

David Brown G4KFN

New and used short wave receivers, scanning radios, amateur radio equipment and accessories plus books and magazines.

#### **CITY & GUILDS RADIO AMATEURS EXAM**

Pass your exam the easy way with an RRC home study course. For details write or phone:

#### THE RAPID RESULTS COLLEGE.

Dept JV400, Tuition House, London SW19 4DS. Tel: 0181 947 2211.



#### HARD TO FIND SPECIALISED AND **UNUSUAL PC SOFTWARE**

We have the largest range of specialised technical, scientific and rare programs for DOS and Windows in Europe, on CD ROM or Floppy disk. 1000s of programs in 250+ categories including Electronics, Radio, Audio, Maths,
Chemistry, Music, Education, Engineering etc. SEND STAMPED SAE FOR FREE PRINTED CATALOGUE OF 4000+ ITEMS

PDSL Dept SW, Winscombe House, Beacon Rd, Crowborough, Sussex TN6 1UL Tel: 01892 663298 Fax: 01892 667473

#### JAYCEE ELECTRONICS LTD

20 Woodside Way, Glenrothes, Fife, Scotland KY7 5DF Tel: 01592 756962 • Fax No. (01592) 610451

Now open 7 days a week. Mon-Fri 9am to 5pm, Sat 9am to 4pm, Sun 12 noon to 4pm.

KENWOOD, YAESU & ICOM APPROVED DEALERS

A good stock of new and secondhand equipment always in stock

#### VALVES WANTED

KT88, £60, PX4, £60, PX25, £105, KT66, £38, KT77, £18

Must be W. European manufacture to achieve price. Any audio valve considered. Top prices paid, prompt decision and payment. Please ask for our new Wanted List. Visitors strictly by appointment only please.

Billington Export Ltd., Billingshurst, West Sussex RH14 9EZ. Tel: (01403) 784961 Fax: (01403) 783519

YAESU, ICOM, AOR etc.

SALES & SERVICE Holdings of Blackburn Ltd. Inc. 1952, Yaesu gents since 1972. G3ILL 40+years in electronics. Best prices for callers ftry us with cheque or 'real money' if you want to bargain) only xyl and self to pay so we can afford to give good prices - valves and CW filters for old Yaesu eg. Phone, normally open Thursday, Friday and Solutriday. Lunch 12.00-1.30 but phone first we enjoy a few holidays!

G3ILL HOLDINGS, AMATEUR ELECTRONICS

45 JOHNSTON STREET, BLACKBURN, BB2 1EF (01254) 59595

#### LAR COMMUNICATION CENTRE ESTABLISHED 21 YEARS

12 Station Road, Crossgates, Leeds LS15 7JX

Tel: 0113-232 8400 Fax: 0113-232 8401

Approved dealers for Kenwood, AOR, Icom, Yaesu and many others. We sell amateur radio equipment, scanners, shortwave receivers, antennas and over 800 accessories. Books, PW and SWM. Our after sales service is second to none.

We are open Mon to Sat 9am to 5pm We have private customer parking.

### short wave magazine

SEE US AT THE LEICESTER SHOW STAND E03



**5** 01384 896879

6 & 7 Clarkson Place Dudley Road, Lye West Midlands DY9 8EL

### LM&S

**BRIAN ODDY G3FEX** THREE CORNERS MERRYFIELD WAY STORRINGTON WEST SUSSEX RH20 4NS

hen referring to the data herein, which is based upon reports of actual reception, do bear in mind that some international broadcasters may alter their short wave transmission schedules on October 25 to allow for seasonal changes in propagation.

Such changes often result in listeners being temporarily unable to locate their favourite broadcasters. Details of any changes which you notice while searching the bands will be welcome here for 'LM&S'.

#### **Long Wave Reports**

Note: I.w. & m.w. frequencies in kHz; s.w. in MHz; Time in UTC (=GMT). Unless otherwise stated, all logs were compiled during July.

In past years Alan Roberts (Quebec, Canada) has noticed that long wave propagation is enhanced during the midsummer nights and this year was no exception! At 0310UTC on July 25 he picked up Saarlouis, Germany, on 183kHz with a French report on the latest sheep cloning experiment in Scotland. The 2MW transmission rated SIO 333. He then tuned up the band and at 0320 heard a song Don't look back in anger on 252kHz, It was followed by the station DI with the ident 'Long Wave Radio, Atlantic 252'. The signal from Clarkstown, Ireland, was SIO 333.

In contrast, there were no reports of the sky waves from the Radiotelevisione Italiana (RAI) 10kW outlet at Caltanisseta, Italy on 189kHz reaching the UK during the evenings of July.

#### **Medium Wave Reports**

As expected, there were few reports of m.w transatlantic reception at night during July. WTOP in Washington, DC on 1500kHz was logged on the 2nd by Tony Stickells (Thornton Heath) as SINPO 34112 at 0151UTC. CJYQ St.John's, NF on 930 and WNRB Boston, MA on 1510 were heard on the 18th at 0240 and again on the 22nd at 0355 by John Slater in Scalloway, Shetland. Typical ratings were SIO222.

The sky waves from the All India Radio (AIR) IMW outlet at Nagpur on 1566 were picked up at 2345 on July 3 by Tony Stickells. They were peaking 33233. Some of the m.w. stations in the Middle East and N.Africa were also heard after dark - see chart. Whilst touring parts of Scotland from Strathyre Brian Keyte (Bookham) noticed that the Faroe Is station at Akraberg on 531 could be received over most of North & West Scotland by day he was still hearing it with an unaided car radio South of Carlisle.

#### **Short Wave Reports**

The 25MHz (IIm) band is likely to remain unused for broadcasting until the propagation conditions improve.

The conditions in the 21MHz (13m) band varied daily but the broadcasts from several

countries often reached the UK. Those from RAI Rome 21.520 (It to Africa 0600-1300) were rated 44434 at 0815 by Bernard Curtis in Stalbridge; DW via Julich? 21.680 (Eng to SE.Asia 0900-0950) 44444 at 0930 by Thomas Williams in Truro: BSKSA Saudi Arabia 21.495 (Ar [Holy Quran] to S.E.Asia 0900-1200) 24332 at 0956 by Rhoderick IIIman in Oxted, R.Portugal Int via Sines? 21.720 (Port to Africa? 0900-1100) 34333 at 1015 by Ernie Wiles in Bedford; UAER, Dubai 21.605 (Eng to Eur 1030-1055) 44343 at 1030 by Norman Thompson in Oadby; RFI via Issoudun 21.620 (Fr to E.Africa 0800-1500) 45444 at 1132 by Eddie McKeown in Newry; R.Portugal Int via Sines 21.655 (Port to Brazil 0700-2000 Sat/Sun) 22222 at 1220 by Robert Connolly in Kilkeel; UAER, Dubai 21.605 (Eng to Eur 1330-1355) 45434 at 1331 by Tony Hall in Freshwater Bay, IoW; BBC via Ascension Is 21.660 (Eng to W/E/S.Africa 1100-1700) 35334 at 1440 by Simon Hockenhull in E.Bristol; RFI via Issoudun? 21.580 (Fr to Africa 0900-1600) 55544 at 1500 by Tim Allison in Middlesbrough; BBC via Cyprus 21.470 (Eng to E.Africa 1400-1700) 34433 at 1545 by John Eaton in Woking; WYFR via Okeechobee, USA 21.745 (Eng to Eur, Africa 1600-?) 23232 at 1635 by Darren Beasley in Bridgwater; WYFR via Okeechobee? 21.725 (Fr to Africa ?-2045) SIO433 at 2000 in Quebec; WYFR via Okeechobee 21.525 (Eng to Eur, Africa 1600?-2200?) 34433 at 2055 by Fred Pallant in Storrington.

Propagation in the 17MHz (16m) band has also varied daily but broadcasts from several continents could usually be received here. During the morning the BBC via Mayhe, Seychelles 17.885 (Eng to E.Africa 0500-1400) was rated 34333 at 0650 by Stan Evans in Herstmonceux; R.Australia via Shepparton? 17.750 (Eng to Asia 0600?-0800?) 24532 at 0700 by David Edwardson in Wallsend; R.Slovakia Int 17.570 (Eng to Australia 0830-0857) 44333 at 0845 in Scalloway; SRI via Schwarzenburg? 17.515 (It, Eng, Fr, Ger, Port to Australia 0830-1100) 45333 at 0907 in Newry; DW via Rwanda? 17.800 (Eng to Asia, Australia 0900-0950) 23432 at 0928 in Oxted; REE via Noblejas? 17.890 (Sp to ? 0900-?) 43333 at 0900 in Stalbridge; R.Pakistan, Islamabad 17.865 (Eng to Eur 1100-1120) SIO333 at 1100 by Tom Smyth in Co.Fermanagh; Israel R, Jerusalem 17.545 (Heb [Home Sce rly] to W.Eur, N.America 0700-1730?) 44444 at 1200 in Bedford; Voice of Russia 17.610 (Eng [WS]) 33233 at |200 by Clare Pinder in Appleby.

Later, R. Cairo via Abis 17.595 (Eng to S.Asia 1215-1330) was 24432 at 1245 in Kilkeel; BBC via Ascension Is 17.830 (Eng to W/C.Africa 0730-2100) 33223 at 1400 by Gerald Guest in Dudley; VOA via Tangier, Morocco 17.895 (Eng to Africa 1600-1900) 44444 at 1625 in Freshwater Bay; REE via Noblejas? 17.755 (Sp to Africa, S.America 0900-1900) 44534 at 1740 by Vic Prier in

#### LONG WAVE CHART Freq Station Country Power Listener

(kHz)			(kW)	
153	Bechar	Algeria	1000	F*
153	Donebach DLF	Germany	500	A,B,C*,D*,E,F*,G*,I,J,K*
153	Bod	Romania	1200	C*,J*
162	Allouis	France	2000	A.C*,D*,E,F,G,I,J,K*
171	Nador Medi-1	Morocco	2000	A,B*,F*,J*
171	B'shakovo etc	Russia	1200	C*,D*,E*,J
177	Oranienburg	Germany	750	A,B°,C°,D°,E,F,G,
180	Polati	Turkey	1200	J*
183	Saarlouis	Germany	2000	A,C,D*,E,F,G,I,J,K*
198	Droitwich BBC	UK	500	C*,D*,E,I,J,K*
207	Munich DLF	Germany	500	B,D*,E,F,J,K*
207	Azilal	Morocco	800	B*,F*
216	Roumoules RMC	S.France	1400	A,B,C*,D*,E,F,G,I,J,K*
225	Raszyn Resv	Poland	7	A,B*,C*,D*,E,F*,I,J
234	Beidweiler	Luxembou	rg2000	A,C,D°,E,F,G,J,K°
243	Kalundborg	Denmark	300	A,B,C,E,F,G,J
252	Tipaza	Algeria	1500	C,E°,F°,J°
252	Atlantic 252	S Ireland	500	A,C,D*,E,F,G,H,I,J,K*
261	Burg(R.Ropa)	Germany	200	E,F°,J
270	Topolna	Czech Rep	1500	C*,D*,E,F*,G*
279	Sasnovy	Belarus	500	C*,D*,J*,K*

Note: Entries marked \* were logged during darkness, All other entries were logged during daylight or at dawn/dusk.

- Listeners:

  (A) John Eaton, Woking.

  (B) Simon Hockenhull, E.Bristol.

  (C) Sheila Hughes, Morden.

  (D) Eddie McKeown, Newry.

  (E) George Millmore, Wootton, loW.

  (F) Fred Pallant, Storrington.

- Vic Prier, Colyton.
  Alan Roberts, Quebec, Canada.
  Tom Smyth, Co.Fermanagh.
  Tony Stickells, Thornton Heath.
- Norman Thompson, Oadby

Colyton; WYFR via Okeechobee, USA 17.555 (Eng to Eur 1600-2145) 44333 at 1915 by Sheila Hughes in Morden; R.Nederlands via Bonaire, Ned Antilles 17.605 (Eng to S/E/W.Africa 1830-2025) 44444 at 1943 in Woking; RFI via Fr. Guiana? 17.630 (Fr to S.America? 1600-2200) 45444 at 2034 in Storrington; RCI via Sackville, Canada 17.820 (Fr, Eng to Eur, Africa 1900-2200) 35333 at 2120 in E.Bristol; VOFC Taiwan via WYFR 17.750 (Eng to Eur 2200-2300) 25322 at 2204 in Bridgwater.

The conditions in the ISMHz (19m) band have been more reliable and good reception from some areas was noted. In the morning the BBC via Kranji, Singapore 15.360 (Eng to Asia 0500-1030) was 25532 at 0630 in Wallsend; R.Japan via Moyabi, Gabon 15.230 (Eng 0700-0800) 33233 at 0700 in Appleby; Voice of Russia 15.470 (Eng [WS]) SIO444 at 0808 by Francis Hearne in N.Bristol; Voice of Armenia, Yerevan 15.270 (Fr, Eng to Eur 0800-0900 Sun) 43443 at 0835 in Herstmonceux; Monitor R.Int via KHBI Agingan Pt, N.Mariana Is 15.665 (Eng to E.Eur? 0800-0900) 33333 at 0900 in Stalbridge; Voice of Russia, Moscow 15.510 (Eng [WS]) 34433 at 1126 in Freshwater Bay.

During the afternoon the BBC via Masirah ls, Oman 15.310 (Eng to S.Asia 0300-0915, 1000-1400) was 34343 at 1224 in Woking; R. Tashkent, Uzbekistan 15.295 (Eng to Asia 1330-1400) 44433 at 1330 in Morden; RCI via Sines, Portugal 15.325 (Eng, Fr to Eur, M.East, Africa 1330-1500) 44444 at 1330 in Truro; Voice of Vietnam, Hanoi 15.010 (Eng to Asia

1330-1400) 25333 at 1353 in Storrington; Israel R, Jerusalem 15.650 (Eng to Eur? 1400-1430) 44444 at 1419 by Vera Brindley in Woodhall Spa; VOA via Woofferton, UK 15.205 (Eng to Eur, M.East 1500-1700) 43334 at 1500 in Dudley; UAER, Dubai 15.395 (Eng to Eur 1600-1640) 44322 at 1600 in Middlesbrough; Africa No.1, Gabon 15.475 (Fr to W.Africa 1600-1900) 34443 at 1615 in Kilkeel.

Later, VOA via Morocco 15.410 (Eng to Africa 1600-2200) was SIO222 at 1700 in Co.Fermanagh; RNB Brazil 15.265 (Port, Eng, Ger to Eur 1630-2020) SIO322 at 1720 by Philip Rambaut in Macclesfield; WYFR via Okeechobee 15.695 (Eng to Eur, Africa 1600-1900) 25232 at 1721 in Bridgwater; AIR via? 15.075 (Eng to E.Africa 1745-1945) 22332 at 1910 in Colyton; R.Cairo via Abis, Egypt 15.225 (Eng to C/S.Africa 1630-1830) 34233 at 1815 in Bedford; R.Nederlands via Bonaire 15.315 (Eng to S/E/W.Africa 1830-2025) 43333 at 1947 by Tom Winzor in Plymouth; R.Algiers Int, via Bouchaoui 15.160 (Eng to Eur, M.East, Africa 2000-2100) 33433 at 2030 by Ross Lockley in Galashiels; RCI via Sackville 15.150 (Eng to Eur, Africa 2000-2130) 34333 at 2109 in Oxted; RCl via Sackville 15.325 (Eng to Eur, Africa 2000-2129) 45434 at 2115 in E.Bristol; VOFC Taiwan via WYFR? 15.600 (Eng to Eur 2200-2300) 35233 at 2200 in Newry

The conditions in the I3MHz (22m) band have also been fairly reliable. Before noon Vatican R, Italy I3.765 (Eng to Africa 0630-0700) was 34333 at 0655 in Freshwater Bay; R.Austria Int via Moosbrunn I3.730 (Ger, Eng, Fr, Sp to Eur 0400-1800) SIO333 at 0754 in N.Bristol; R.Korea via Kimjae I3.670 (Eng to Eur 0800-0900) 32222 at 0800 in Appleby; R.Finland via Pori I3.645 (Eng to Australia 0800-0827) 33333 at 0805 in Truro; Croatian R, Zargreb I3.830 (Cr, Eng to Pacific 0600-1000) 34332 at 0837 in Oxted; R.Kuwait via Kabd I3.620 (Ar to Eur, N.America 0930-1605) 54444 at 1109 in Plymouth.

During the afternoon WHRI South Bend, USA 13.760 (Eng to E.USA, Eur 1500-2057) was 32323 at 1555 in Woodhall Spa; DW via Julich? 13.690 (Eng to S.Asia? 1600?-1650?) 55555 at 1610 in Bedford; SRI via Sottens? 13.635 (Fr, Ger, Eng to S.Asia 1500-1630) 45454 at 1611 in Bridgwater; Croatian R, Zargreb 13.830 (Cr, Eng to N.America 1230-2100) 44444 at 1630 in Kilkeel.

Later, UAER, Dubai 13.675 (Ar to Eur 1640-2100) 45534 at 1745 in Colyton; Voice of Turkey 13.695 (Eng to Eur 1830-1925) 34443 at 1830 in Dudley; Vlaanderen Int, Belgium 13.645 (Eng, Fr to Africa? 1800-1900?) 23332 at 1845 in Middlesbrough; RCI via Sackville 13.650 (Fr, Eng to Eur, Africa 1900-2200) 54444 at 2025 in Scalloway; RCI via Sackville 13.670 (Fr, Eng to Eur, Africa 1900-2200) 45544 at 2045 in E.Bristol; R.Havana Cuba 13.715 (Eng to Eur 2030?-2130 [also on 13.725 u.sb. Fr 2200-?]) 24432 at 2100 in Galashiels; Monitor R.Int via WSHB Cyprus Creek, USA 13.770 (Eng to Eur 2000-2157) 34343 at 2104 in Woking; R.Damascus, Syria 13.610 (Eng to Eur 2005-2105; to N.America 2105-2205) 44444 at 2106 in Newry; R.Ukraine Int, Kiev 13.590 (Eng to Eur 2100-2158) SIO444 at 2130 in Co.Fermanagh.

Good reception from some areas has been

Freq (kHz)	Station BBC	ILR (kW)	e.m.r.p	Listener	Freq	Station BBC	ILR (kW)	e.m.r.p	Listener
558	Spectrum, London	(KAA)	0.80	B°,D,G,J	(kHz) 1260	Brunel CG, Bristol	(KAA)	1.60	G
585	R.Solway	В	2.00	A,E,F	1260	Marcher G, Wrexham	İ	0.64	F
603	Cheltenham R.	Ī	0.10	A.B.G.	1260	R. York	В	0.50	A,F
603	InvictaSG,Litt'brne	1	0.10	G,J	1278	1278 W.Yorks Cl.G	1	0.43	F*
630	R.Bedfordshire(3CR)	В	0.20	D.G.J	1296	Radio XL, Birmingham		5.00	A,F,G,H°.I,J
630	R.Cornwall	B	2.00	A.E.G	1305	Big Easy Magic AM	1	0.15	A,E,F
657	R.Clwyd	8	2.00	A,G	1305	Premier via ?	i	0.50	E,F°,G,J
666	Gemini AM, Exeter	Ĭ	0.34	B,C,G,J	1305	Touch AM, Newport	-	0.20	C ,d,J
666	R. York	В	0.80	A,C,E,F	1323	S.Coast R.Southwick	-	0.50	G F*,G,J
729	BBC Essex	В	0.20	G,J	1323	SomersetSnd,Bristol	В	0.63	A,F
738	Hereford/Worcester	В	0.037	A.B.J	1332	Premier, Battersea	D	1.00	A,E,G,J
756	R.Cumbria	В	1.00		1332	CG 1332, Peterbor'	-	0.60	E.F
756	R.Maldwyn, Powys	D	0.63	A,E,F		Wiltshire Sound	В	0.80	
765	BBC Essex	В		B,G,J	1332 1359		D		G
774	R.Kent	В	0.50	C,G,J	1359	BreezeAM,Chelmsford	В	0.28	J G
774	R.Leeds	В		G,J		R.Solent		0.85	C+C 1
774			0.50	A,F	1368	Southern Counties R	В	0.50	C°,G,J
774	3 Counties SG, Glos	1	0.14	A,G	1368	Wiltshire Sound	В	0.10	G
792	Classic Gold 792	-	0.27	D,G,J	1413	Premier via ?	-	0.50	E,F°,G,J
792	R.Foyle	В	1.00	A.E.I	1413	Yorkshire Dales R		/	A,F
801	R.Devon & Dorset	В	2.00	A,B,G,J	1431	Breeze AM, Southend		0.35	D.F°.G.J
828	Classic Gold 828	1	0.20 0.27	J	1431	CI.Gld via Reading		0.14	F,G,J
828	2CR CG, Bournemouth	L	0.27	G	1449	R.Peterboro/Cambs	В	0.15	A <sub>e</sub> G <sub>e</sub> J
828	Townland R, Ulster		0.80	A,H	1458	R.Cumbria	В	0.50	A,F
837	R.Cumbria/Furness	В	1.50	A,E,F	1458	R.Devon & Dorset	В	2.00	A,G
837	Asian Netwk Leics	В	0.45	G <sub>s</sub> J	1458	1458 Lite AM Manch'	1	5.00 2.00	E,F°,H,I
855	R.Devon & Dorset	В	1.00	G	1458	R.Newcastle	B.	2.00	E
855	R.Lancashire	В	1.50	A.E.F.I	1458	Sunrise, London	1	50.00	F,G,J
855	R. Norfolk, Postwick	В	1.50	C.J	1458	Asian Netwk Langley	В	5.00	В
855	Sunshine 855 Ludlow	1	0.15	B,C,J	1476	CountySnd,Guildford	1	0.50	A,B,F,G,H_I
873	R.Norfolk, W Lynn Brunel CG, W.Wilts Yorkshire Dales R	В	0.30	C,D,G,J	1485	Cl.Gld via Newbury	- 1	1.00	B
936	Brunel CG, W.Wilts	1	0.18	G,J	1485	R.Merseyside	В	1.20	A,C*,G,I
936	Yorkshire Dales R	1	?	A,E,F	1485	Southern Counties R	В	1.00	GJ
945	S.Coast R, Bexhill	1	0.75	GJ	1503	R.Stoke-on-Trent	В	1.00	G,J A,C*,E,F,G
945	Derby (Gem AM)	Ī	0.20	A,F	1521	R.1521 Craigavon,NI	1	0.50	A,E,F,H,I
954	Gemini AM, Torquay	1	0.32	G.J	1521	Fame 1521, Reigate	1	0.64	F <sub>s</sub> G <sub>s</sub> J
954	Wyvern AM, Hereford	i	0.16	B.G.J	1530	R.Essex	В	0.04	G,J
963	Arian Sd Manchaster		0.80		1530	1530 AM W.Yorks CG	D	0.74	
	Asian Sd, Manchester	-		A,E,F			1		A,E,F
963	963 Liberty (Viva)	D	1.00	F,G,J	1530	Wyvern, Worcester	D	0.52	G,J
990	R Aberdeen	B	1.00	ACI	1548	R.Bristol	В	5.00	G,H
990	R.Devon & Dorset	В	1.00	A,G,J	1548	Capital G, London	-	97.50	G,J
999	Gem AM, Nottingham	1	0.25	J Fail	1548	Magic 1548 Liverg1	-	4.40	A,H
999	Red Rose 9-99 P'stn	D	0.80	A.F. H	1548	Forth AM, Edinburgh	-	2.20	E,F
999	R.Solent	В	1.00	D,G,J	1557	R.Lancashire	8	0.25	A,C*,E,F
1017	WABC, Shrewsbury	1	0.70	F,H	1557	Mellow, Clacton		0.125	D.J
1026	Downtown, Belfast	1	1.70	A.E.H.I	1557	CG 1557, N'hampton		0.76	F.H C*,G,H
1026	R Jersey	8	1.00	G	1557	S.Coast R, So'ton		0.50	C*,G,H
1035	RTL Country 1035		1.00	G.J	1584	London Turkish R	1	0.20	G.J
1035	N.Sound, Aberdeen		0.78	A,E,H	1584	R.Nottingham	В	1.00	A,C°.F
1035	W.Sound, Ayr		0.32	E	1584	R.Shropshire	B	0.50	G*
1107	Moray Fth, Inverness	1	1.50	E.F.I	1584	Tay, Perth	1	0.21	E,F
1116	R.Derby	В	1.20	A <sub>r</sub> ,J	1602	R.Kent	В	0.25	E.F.G.J
1116	R.Guernsey	В	0.50	G,J					
1116	Valleys R.Ebbw Vale	1	0.50	B <sub>s</sub> F	Note: F	ntries marked * were logo	ed durin	darknes	s. All other ent
1152	Amber, Norwich		0.83	F*		gged during daylight or at			
1152	Clyde 2, Glasgow	1	3.06	E.E.H	.,,,,,,,,,,,,,,,,,,,,,,,,,,,,,,,,,,,,,,	20-2 down a dollidur of at	337717 (1		
1152	LBC 1152	Ī	23.50	G,1-,J	Listener	rs'-			
1152	Pic'ly 1152,Manch'r	I	1.50	Α		bert Connolly, Kilkeel,			
1161	R.Bedfordshire(3CR)	В	0.10	J		non Hockenhull, E.Bristol.			
1161	Brunel CG, Swindon	I	0.16	AGJ		eila Hughes, Morden,			
		В							
1161	Southern Counties R	D	1.00	G <sub>z</sub> J		oderick Illman, Oxted.			
1161	Tay AM, Dundee	-	1.40	E,F,H		ian Keyte, while in Strathy	re.		
1170	Amber SGR, Ipswich	1	0.28	-		ss Lockley, Galashiels.			
1170	GNR Stockton		0.32	A.F		orge Millmore, Wootton,	IoW.		
1170	SCR, Portsmouth		0.50	D,G,J		ris Ridley, Co.Sligo, Eire.			
1170	Swansea Snd.Swansea		0.58	AH	(I) To	m Smyth, Co.Fermanagh.			
1170	1170AM, High Wycombe	L	0.25	C,J		ny Stickells, Thornton Hea	th.		
			0.32	J	127				
	InvictaSG.Maidstone		U.32						
1242	InvictaSG, Maidstone IoW Radio, Wootton	-	0.50	B.G.J	_				

noted in the 11MHz (25m) band. Qatar BC via Al Khaisah 11.820 (Ar) was 44333 at 0732 in Oxted; Slovak R.Int, via Velke Kostolany 11.990 (Eng, Slov to Australia 0830-0927) 22222 at 0900 in Truro; RCI via Sackville 11.855 (Eng to USA, Caribbean 1200-1359) SlO222 at 1300 in Co.Fermanagh; Voice of Israel, Jerusalem 12.080 (Eng to Eur? 1400-1430) 33333 at 1400 in Appleby; BBC via Skelton & Woofferton 12.095 (Eng to Eur, N/W.Africa 0400-2230) 25322 at 1450 in E.Bristol; R.Jordan via Al Karanah 11.690 (Eng to W.Eur, E.USA 1000-1630) 44434 at 1552 in Woodhall Spa.

Later WWCR Nashville, USA 12.160 (Eng to N.America, Eur 1400-2300) was 34433 at 1800 in Bedford; AIR via Bangalore 11.620 (Eng, Hi to Eur 1745-2230) 45534 at 1805 in Colyton; DW via Rwanda 11.810 (Eng to Africa 1900-1950) 43344 at 1900 in Dudley; R.Romania Int, Bucharest 11.940 (Eng to Eur 1900-1955) 43343 at 1910 in Newry; R.Bulgaria, Sofia 11.720 (Eng to W.Eur 1900-2000) 54554 at 1920 in Herstmonceux;

R.Kuwait via Kabd 11.990 (Eng to Eur, N.America 1800-2100) 54444 at 1949 in Middlesbrough; R.Algiers Int via Bouchaoui 11.715 (Eng to M.East, Eur 2000-2100) 44333 at 2005 in Morden; R.Damascus via Adra 12.085 (Eng to Eur 2005-2105) 44444 at 2008 in Plymouth; R.Nac da Amazonia, Brazil 11.780 (Port 0900-0200) 35553 at 2048 in Wallsend; RCI via Sackville 11.690 (Eng to Europe, Africa 2000-2130) 44434 at 2125 in Freshwater Bay; R. Australia via Shepparton 11.695 (Eng to Pacific areas 2100?-0000?) 34333 at 2135 in Bridgwater; R.Globo, Rio de Janeiro, Brazil 11.805 (Port 0900-0330) 24322 at 2145 in Galashiels; R.Brasil Central, Goiania 11.815 (Port 0700-0300) 33333 at 2145 in Scalloway; BBC via Ascension Is 11.750 (Eng. to S.America 2000-0200) 32433 at 2155 in Woking; China R.Int via Mali 11.715 (Eng to N.America 0000-0057) 34433 at 0035 in

In the **9MHz (31m)** band WYFR via Okeechobee, USA **9.985** (Eng to Eur, Africa 0500-0750) was 54544 at 0645 in

2)	Station	Country	Power (kW)		Listener		Station	Country	Power		Listener		Station	Country P		Listener
	Hof/Wurzburg (BR)	Germany	(KVV)	.2	G*,L*	(kHz) 828	Hannover(NDR)	Germany	100/	5	Gol.	(kHz) 1251	Huisberg	Netherlands	( <b>kW</b> )	G°.L°
		Italy	5		•	828	Rotterdam	Holland	20		G.T	1260	SER via ?	Spain	?	G.'r. G.'r.
		Algeria	100		H°L°	_837	Nancy CODE via 2	France	200		H*L	1260	Guildford (V)	UK		H,J,K,L
		Faeroe Is. Germany	100		G*,H	837	COPE via ? Rome	Spain	540		G°.H°.L°	1269 1269	Neumunster(DLF) COPE via ?	Germany Spain	600	G*,H*,K,L*
		Spain	?		G*,H,L*	855	Berlin	Germany	100		G*,L*	1278	Dublin/Cork(RTE2)	Ireland (S)	10	F,G°,H°,J,K,
	Beromunster	Switzerland			H,L	855	RNE1 via ?	Spain	7		G. H. r.	1287	RFE via ?	Czech Rep.	400	G°,H°,L°
		Belgium	150		B,E,G°,H,L,M°	864	Santah	Egypt	500			1287	Lerida(SER)	Spain	10	G°,L°
		Morocco	600		D.'H.'r.	864	Paris Socuellamos(RNE1)	France	300		EHL G°.H°.L°	1296 1296	Torento Valencia(COPE)	Italy	5 10	G,'r.
		Algeria Germany	200		D*,G*,H,L	873	Frankfurt(AFN)	Spain Germañy	150		A.C.D.C.H.T.W.	1296	Orfordness(BBC)	Spain UK	500	K,L
		Finland	100		G°.M°	873	Zaragoza(SER)	Spain	20		G*,H*.L*	1305	Rzeszow	Poland	100	G*,H*
3	Tirgu Jiu	Romania	200		H*	873	Enniskillen(R.UI)	UK	1		F	1305	RNE5 via ?	Spain	?	G*
	RNE5 via ?	Spain	7		H°	882	COPE via ?	Spain	7		G*.H*.L*	1314	Kvitsoy	Norway	1200	E°.G°.H°.L
		Ireland (S) Germany	500 500		C.E.F.H.J.K.L.M° G°.H.L°	882	Washford(BBCWales)_ Algiers	UK Algeria	100 600/		D,EH,L,M* D°,G°,H°,L*	1314	RNE5 via ? Zyyi(BBC)	Spain Cyprus	200	1
		Latvia	500		H*	891	Huisberg	Netherland			G*,H*,L	1323	W'brunn (V.Russia)	Germany	1000/150	G.T.
5_	Barcelona(RNE5)	Spain	50		H.T.	900	Brno(CRo2)	Czech Rep	25		G*	1332	Rome	Italy	300	G°,H°
		France	8		E,H,L	900	Milan	Italy	600		G*,H*,L*	1341	Lakihegy	Hungary	300	G*
		Saudi Arab Spain	200 200		B• D•,G•,H• <u>L•</u>	900	COPE via ? B'mans Pk(BBC5)	Spain UK	140		FILLING.	1341	Lisnagarvey(BBC)	Ireland (N)	100	C. D. E. EH. "
		Tunisia	350		, o 'u **	918	Plesivec(Sloven'nR)	Slovenia	600/		H <u>.I.K.I.M°</u> G°,H°,L°	1350	Tarrasa(SER) Cesvaine/Kuldiga	Spain Latvia	50	H.T.
		UK	2		,G* K,L*	918	Madrid(R.Int)	Spain	20			1359	Arganda (RNE-FS)	Spain	600	E.T.
		Gerrmany_	1,000	/400	B* G*.H.L	927	Wolvertem	Belgium	300		E.G. H.L	1368	Foxdale(Manx R)	1.0.M.	20	D*,F,H*,I,J,K
		Morocco	100		H*,L*	927	Zakynthos	Greece	50	-	C.1.	1377	Lille	France	300	E.H.L
		Portugal Spain	100		G*,H*,L*	936	Bremen Venezia	Germany	100		G*,L*	1386 1386	Athens Bolshakovo	Greece Russia	50 2500	D*,E*,G*,H*
		UK	2		F.G°.K	936	RNE5 via ?	Spain	7		G°,H°,L°	1395	Fllake	Albania	1000	H*
2	Athlone(RTE2)	Ireland (S)	100		C,F,H,J,K,L	945	Toulouse	France	300		G*	1395	TWR via Fllake	Albania	500	G*
		Morocco	300		H*,L*	954	Brno (CRo2)	Czech Rep.	200		G*,H*	1395	Lopic	Netherlands	120/40	D*,E,G* H,L
		Spain	10		H°,L° E,G°,H,L	954	Madrid(CI)	Spain	20 600		G.T.	1404	Brest	France	20	H,L.
		Belgium Slovakia	14		c,u ,n,L	972	Pori Hamburg(NDR)	Finland Germany	300		G*_ G*,H*,L*	1413	RNE5 via ? Heusweiler(DLF)	Spain Germany	1200/600	E*,G*,H*,L
		Spain	10		G.T.	972	RNE1 via ?	Spain	7		L	1440	Marnach(RTL)	Luxembourg	1200	B. O.E. G. H.I.
)	Vigra	Norway	100		G*,H*	981	Alger	Algeria	600/	/300	D.H.T.					L,K,L°,N°
		Tunisia	600		G*,H*,L*	990	Berlin	Germany	300		G*,L*	1440	Damman	Saudi Arabia	1600	D*,G*
		Czech Spain	1500		G*,H*,M* G*,H,L*	990	R.Bilbao(SER) Redmoss(BBC)	Spain_ UK	10		G*,H*.L* G*	1449	Squinzano (RAI) Redmoss(BBC)	It <b>aly</b> UK	50	H*,L*
		Spain	10		G*	990	Tywyn(BBC)	ÜK	- 1		F	1467	Monte Carlo(TWR)	Monaco		G*,H*,L*
		UK	500		F,H,L	999	Schwerin (RIAS)	Germany	20		G*	1467	Volvograd	Russia	25	G*
	Neubrandenburg(NDR)		250		G*	999	Torino	Italy	20		L*	1476	Wien-Bisamberg	Austria	600	E.''.T.
		Italy	120		H.T.	999	Madrid(COPE)	Spain	50		G*,L*	1485	SER via ?	Spain	?	ř.
7		Spain UK	20		C,D,F,G°,K,L	1008	SER via ? Flevo(Hilv-5)	Canaries/S Holland	pain ? 400		G*,L* G*,H,L	1485 1494	Carlisle(BBC) Clermont-Ferrand	UK France	20	1*
		Germany	150		G°,L°	1017	Rheinsender(SWF)	Germany	600		G*,H*,K,L*	1494	St.Petersburg	Russia	1000	G*,H*,L*
		Portugal	135	,	G*,H*	1026	SER via ?	Spain	?		G.T.	1512	Wolvertem	Belgium	600	A*,D*,E*,G*,F
		Spain	_50	)	[*	1035	Lisbon(Frog3)	Portugal	120		G*					K°,L°,N°
		Holland	120 500		C.E.G.H.K.L.M.	1044	Oresden(MDR) SER via ?	Germany	250		H*,L*	1512 1521	Jeddah Duba	Saudi Arabia Saudi Arabia		H.
	Sevilla(RNE1) Avala(Beograd-1)	Spain Yugoslavia	2000		G*,H*,L*	1053	Zarogoza(COPE)	Spain Spain	10		G°.L°	1530	Vatican R	Italy		D.'G.'H.'T.
		Spain	. 2		G*.L*	1053	Talk R.UK via ?	UK	?		H,J,K,L*,M*	1539	Mainflingen(ERF)	Germany	350(700)	G",H",K",L"
	Droitwich(BBC5)	UK	150	)	H,J,L,M*	1062	Kalundborg	Denmark	250		G*,H*	1539	SER via ?	Spain	?	L.
		UK	1	_	K	1062	R.Uno via ?	Italy	7		H*,L*	1557	Nice	France	300	K*,L*
		Germany Monaco	40		G°.L°	1071	Brest Riga	France Latvia	20 50		H*	1566 1566	Nagpur Samen	India Switzerland	1000 300	C.T.
		Slovakia	7		•	1071	Bilbao(EI)	Spain	5		H.T.	1566	Sfax	Tunisia	1200	1.
		France	300	)	B,C,E,H,L	1071	Talk Radio UK via ?	UK	?		K.L	1575	Genova	Italy	50	Ĺ*
1	Heidelberg	Germany			·	1080	Katowice	Poland	1500		G.H.T.	1575	SER via ?	Spain	5	H*,L*
1		Morocco	600		H*,L*	1080	SER via ?	Spain	?	_	H.T.	1584	SER via ?	Spain	2	Cellete
0		Iran Ireland (N)	400		H*	1089 1098	Talk Radio UK via_? Nitra(Jarok)	UK Slovakia	1500		H,J,K,L	1593 1602	Holzkirchen(VOA) SER via ?	Germa <u>ny</u> Spain	150	G.'H.'T.
		Portugal	100		G*,L*	1098	RNE5 via ?	Spain	7 300		0 11	1602	Vitoria(Et)	Spain	10	H.T.
		UK			H.K.L	1107	AFN via ?	Germany	10		G.T.	1611	Vatican R	Italy	15	L
9	Cork(RTE1)	Ireland (S)	10	1	G*,H*,L*	1107	RNE5 via ?	Spain	?		L*					
		Spain			G*,H*,L*	1107	Talk R.UK via_?	UK	150		H,JK,L		Entries marked * were			I other entries
		France Poland	300		HT.	1116	Bari Pontevedra(SER)	Spain Spain	150 5			were	logged during daylight	or at GaWII/QUS	Α.	
		Spain	500	)	G*,H*,L*	1125	La Louviere	Belgium	20		G.H.T					
7	Flevo(Hilv2)	Holland	400	)	E,G*,H,L	1125	Deanovec	Croatia	100		ſ.	Lister				
6	Braunschweig(DLF)	Germany		)/200	G°,H°,L,M <u>°</u>	1125	RNE5 via ?	Spain	?		H.T.		Tim Allison, Middlesbr	ough.		
		Spain	5		G*,H*,L*	1134	COPE via ?	Spain	600		D. C. H. I.		John Eaton, Woking. Simon Hockenhull, E.B	rietoi		
6 5		UK Switzerlani	500		H G*,H*,K*,L*,M*	1134	Zadar(Croatian R) AFN via ?	Yugoslavia Germany			D*,G*,H*,L*		Simon Hockennull, E.B Sheila Hughes, Morde			
4		Croatia		/10	F.	1143	R.Due via ?	Italy	7		G*		Rhoderick Illman, Oxte			
4	Abis	Egypt	500	)	M.	1143	COPE via ?	Spain	2		H°,L°	(F)	Brian Keyte, while in S	trathyre.		
		Ireland (N)	1		F.G*	1152	RNE5 via ?	Spain	10		H.T.		Eddie McKeown, New			
		Spain UK	1		G*,H*,L*	1161	S.Sebastian(EI) SER via ?	Spain Spain	50				George Millmore, Woo Clare Pinder, while in A			
	Leipzig(MDR)	Germany	100		G*,H*,L*	1179	Solvesborg	Sweden	600		A"E",G",H",I",K,L"	(J)	Chris Ridley, Co.Sligo,	Eire.		
3	Miramar(R.Porto)	Portugal	100	)	H*,L*	1188	Kuurne	Belgium	5		G*H*L	(K)	Tom Smyth, Co.Ferma	nagh		
	Dammam	Saudi Arab		)	[.	1188	Reichenbach(MDR)	Germany	5			{L}	Tony Stickells, Thornto	n Heath.		
2		France	300		G.H.LM.	1188	Szolnok	Hungary	135		6.H.T.		Norman Thompson, Oa			
2		Germany Spain	20		G*,L* H*,L*	1197	Munich(VQA) Virgin via ?	Germany_ UK	300		G*,L* C,H,J,K,L	(N) (D)	Thomas Williams, Trur Tom Winzor, Plymouth.	U.		
		Germany	300		G°.H°,L°	1206	Wroclaw	Poland	200		G.T.	(0)	TOTAL THIRIZON, FINITIOUTIL			
		Jordan	2000	)	H*	1215	COPE via ?	Spain	?		L.					
1	RNE1 via ?	Spain	3	?	G*,L°	1215	Virgin via ?	UK	?		H,J,K,L					
0		Russia	150		H*	1224	Lelystad	Holland	50		G* L					
		Spain UK	100		G°.H°.L°. C.F.H°.K.L°.M°	1224 1233	COPE via ? Liege	Spain Belgium	5		G. K.T.					
	Batra	Egypt	450		H*	1233	Virgin via ?	UK	?		C.L					
		Italy	25	,		1242	Marseille	France	150		G.T.					
9	Trieste	ittory	300	,	G.T.	17.47	MIDISCHIC	Halle	1.10		G L					

Herstmonceux; HCJB Quito, Ecuador 9.765 (Eng to Eur 0730-0930) 33333 at 0800 in Truro; R.Nederlands via Bonaire, Ned.Antilles 9.720 (Eng to Pacific 0730-0925) 34232 at 0900 in Oxted; R.Mediterranee Int via Nador, Morocco 9.575 (Fr. Ar to N.Africa, S.Eur 0500-0100) 54444 at 0930 in Scalloway; SRI via Sarnen 9.535 (Eng, Ger, Fr, It to SW.Eur 1000-1300) 55555 at 1000 in Bedford; BBC via

Skelton, UK **9.410** (Eng to Eur, N/C.Africa 0200-2230) 45444 at 1015 in E.Bristol; BBC via Kranji, Singapore **9.740** (Eng to S.E.Asia 0500-2200) 35533 at 1510 in Wallsend; R.Pakistan, Islamabad **9.485** (Eng to M.East, E.Africa 1600-1630) 23442 at 1628 in Bridgwater.

During the evening VOA via Gloria Portugal **9.760** (Eng to M.East 1700-2200) was 42433 at 1800 in Woodhall Spa; Israel R, Jerusalem 9.435 (Eng to Eur, N.America 1900-1925) 43334 at 1900 in Dudley; RAI Rome 9.670 (Eng to Eur 1835-1955) 43333 at 1935 in Appleby; R.Romania Int, Bucharest 9.690 (Eng to Eur 1900-1955) 42232 at 1945 in Colyton; TWR via Meyerton, S.Africa 9.510 (Hau to W.Africa 2000-2030) 35444 at 2001 in Storrington; Voice of Greece, Athens 9.380 (Eng [News] to Eur 2000-2010) 44434 at 2002

in Freshwater Bay; R.Finland via Pori 9.855 (Eng to Eur 2000-2030) 54444 at 2021 in Middlesbrough; Voice of Vietnam, Hanoi 9.840 (Eng to Eur 2030-2100) 23432 at 2030 in Galashiels; R. Thailand via Udon Thani 9.680 (Eng to Eur 2030-2045) 44344 at 2040 in Newry; Voice of Indonesia, Jakarta 9.525 (Eng to Eur 2000-2100) 33333 at 2044 in Plymouth.

Later, AIR via Delhi? 9.910 (Eng to Australasia 2045-2230) was 43333 at 2115 in Stalbridge; R.Cairo via Abis 9.900 (Eng to Eur 2115-2245) 55454 at 2200 in Oadby; China R.Int via Russia 9.880 (Eng to Eur 2200-2300) 44444 at 2200 in Morden: SRI via Montsinery. Fr.Guiana 9.905 (Ger, Eng, Sp, Fr, It to C/N.America 0030-0315) 33333 at 0045 in Kilkeel; HCJB Quito, Ecuador 9.745 (Eng to N.America 0030-0500) 45544 at 0229 in Woking; R.Austria Int via Moosbrunn 9.655 (Eng to N.America 0230-0300) SIO444 at 0237 in N.Bristol.

Noted during the early morning in the 7MHz (41m) band were Vatican R, Italy 7.250 (Eng to Africa? 0500-0530), rated 54444 at 0517 in Plymouth; R.Japan via Woofferton, UK 7.230 (Jap, Eng to E.Eur 0400-0800) 33333 at 0630 in Stalbridge; Monitor R.Int via WSHB 7.535 (Eng [Various Sat/Sun] 0400-0958) 45444 at 0635 in Herstmonceux; RFPI Costa Rica 7.385 (Eng 24hrs) 24222 at 0738 in Newry; Croatian R, via Deanovec 7.165 (Cr, Eng 0600-2300) 43332 at 0837 in Oxted; R. Vlaanderen Int, Belgium 7.190 (Eng to Eur

0900-0925) 45444 at 0900 in Scalloway.

In the evening R.Slovakia Int 7.345 (Eng to Eur 1830-1900) was 32232 at 1830 in Colyton; R.Budapest, Hungary 7.155 (Eng to Eur 1900-1930) 43344 at 1900 in Dudley; R.Thailand via Udon Thani 7.210 (Eng to Eur 1900-1958) 54444 at 1900 in Appleby; Voice of Nigeria, Ikorodu 7.255 (Eng to W.Africa 1900-2100) 22432 at 1900 in Galashiels; Israel R, Jerusalem 7.465 (Eng to Eur, USA 1900-1925) 33333 at 1910 in Truro; Polish R, Warsaw 7.285 (Eng to Eur 1930-1955?) 43333 at 1934 in Middlesbrough; VOIRI Teha Int 6.055 (Eng 1830-1900) 45433 at 1831 in Middlesbrough: R.Estonia, Tallinn 5.925 (Eng 1900-1930, Mon/Thurs only) SIO322 at 1900 in Co.Fermanagh; REE via Noblejas 6.125 (Eng 2000-2100) 43333 at 2000 in Appleby; China R.Int 6.950 (Eng 2000-2157) 34334 at 2000 in Dudley; R.Prague via Litomysl 5.930 (Eng 2000-2027) 54444 at 2005 in Freshwater Bay; RCI via Skelton, UK 5.995 (Fr, Eng 1900-2200, also to M.East, N.Africa) 33333 at 2036 in Plymouth; R.Ukraine Int 6.010 (Eng 2100-2200) 45453 at 2105 in Bridgwater; R.Korea via Kimjae 6.480 (Eng 2100-2200) 21311 at 2105 in Galashiels; REE via Noblejas 6.125 (Eng 2200-2300), noted as 'good' at 2210 in Oadby.

Noted to other areas were the BBC via Kranji, Singapore 6.195 (Eng to Asia 2100-0200), rated 32223 at 2320 in Stalbridge; Caribbean Beacon, Anguilla 6.090 (Eng to

N.America?) 23232 at 2330 in Scalloway; R.Nederlands via Ned.Antilles 6.165 (Eng to N.America 2330-0125) 33333 at 2333 in Newry; R.Nederlands via Flevo 6.020 (Eng to N.America 2330-0125) SIO444 at 2336 in N.Bristol; BBC via Antigua, W.Indies 5.975 (Eng to S/C.America 2100-0700) 34433 at 2340 in E.Bristol; SRI via Schwarzenburg? 6.135 (Ger, Eng, Sp. Fr, It to N/C.America 0030-0315) 44444 at 0115 in Kilkeel; R.Satelite, Santa Cruz, Peru 6.725 (Sp 2300-0300) 34343 at 0250 in Woking; VOA via ? 5.970 (Eng to Africa 0500-0630) 33333 at 0545 in Bedford.

#### **QUARTERLY LIST OF EQUIPMENT USED**

- August, #September, \*October'97
- Tim Allison, Middlesborough: Lowe HF-225 + r.w.
- S#\* Darren Beasley, Bridgwater: Yaesu FRG-100 + a.t.u. + 15m wire.
- Vera Brindley, Woodhall Spa: Sangean ATS-803A + r.w. Robert Connolly, Kilkeel: JRC NRD-525 + Datong AD-370.
- 54 Martin Cowin, Kirkby Stephen: Hitachi TRK-5854E + built-in
- \$ Bernard Curtis, Stalbridge: Fairmate Scanner, Bush Trans-world portable
- Bernard Curtis, Stalbridge: Grundig Satellit-2100 or Tatung
- TMR7602 + r.w.
  Ron Damp, Worthing: JRC NRD-525 + Mag Balun + 14m wire.
  John Eaton, Woking: Lowe HF-225 + Datong AD270
- oratu +rw
- John Eaton, Woking: JRC NRD-345 + Datong AD270 oratu +rw
- David Edwardson, Wallsend: Trio R600 + Pi-Balun + invert V trap dipole or 2.5m x 2.5m loop
- Stan Evans, Herstmonceux: Kenwood R-2000 + Balun + 11m
- Bohert Frost Felixstowe: Aiwa Multihand WR-A70 Michael Griffin, Ross-on-Wye: Lowe HF-225 + a.t.u. + 45m
- Bill Griffith, W.London: JRC NRD-535 + 25m wire.
- Gerald Guest, Dudley: Roberts RC818 + r.w. (location 300m a.s.l.)
- Tony Hall, Freshwater Bay, IoW: Yaesu FRG-7 + r.w. Francis Hearne, N.Bristol: Sharp W0T370 + r.w.
- Simon Hockenhull, E.Brisfol: Roberts R817, ITT Colt or Bush TR130
- Sheila Hughes, Morden: Sony ICF-7600DS or Panasonic DR48 + 15m invt L. Nicola Hutchings, Wellington: Sony Walkman.
- Rhoderick Illman, Oxted: Kenwood R-5000 + r.w.
  Brian Keyte, Bookham: CA117 radio in car + loop above
- 2.5
- Brian Keyte, while in Strathyre: CA117 radio in car + loop above sunroof.
- Ross Lockley, Galashiels: Realistic DX-300 + a.t.u. + 40m wire or Sangean ATS803A.
- Ross Lockley, while in Dent: Car radio + whip antenna on car.
- Eddie McKeown, Newry: Tatung TMR 7602. George Millmore, Wootton, I.O.W: Sangean ATS-803A + loop
- or Racal RA17L + v.l.f. converter + loop.
  Fred Pallant, Storrington: Trio R-2000 + Howes CTU8

- a.t.u. + r.w.
  Clair Pinder, while in Appleby. JRC NRD-525 + a.t.u. + r.w.
  Peter Pollard, Rugby: Sony ICF-2001D + r.w.
  Vic Prier, Colyton: Racal RA17L or Redifon R551N + active vertical on roof.
- Philip Rambaut, Macclesfield: Int.Marine Radio R.700M + r.w. Harry Richards, Barton-on-Humber: Grundig Satellit 700 +
- AD270 or r.w. Chris Ridley, Co.Sligo, Eire; Morphy Richards R-124 + loop or
- Philips R242 car radio Alan Roberts, Quebec, Canada: Lowe HF-225 + 11m vertical
- Chris Shorten, Norwich: Matsui MR4099 + 10m wire. John Slater, Scalloway, Shetland: Lowe HF-150 + a.t.u. + 20m
- Tom Smyth, Co.Fermanagh: Sangean ATS-803A or Morphy Richards R191
- Tony Stickells, Thornton Heath: AOR AR7030 + 20m wire or \$#" 1000
- Andrew Tett, Hove: Lowe HF-150 + 12m wire. Norman Thompson, Oadby: Matsui MR4099 + 20m wire in loft. Phil Townsend, London: Lowe HF-225 + preselector + r.w. or loop.
- Ernest Wiles, Bedford: AKD Target HF3 or Lowe HF-125 + 5m long windom. Thomas Williams, Truro: Sharp 5454 or Gundig Yacht Boy 206.
- Tom Winzor, Plymouth: Kenwood R-1000 or Eddystone 840C -Miller ant.

Freq	Station	Country	UTC	DXer	Freq (MHz)	Station	Country	UTC	DXer
(MHz) 2.325	ABC Tennant Creek	Australia	2002	Н		L.V. del Cinaruco	Colombia	0045	В
	ABC Katherine	Australia	2036	Н		R.Cotonou	Benin	2140	F.G.H.K
3.240	TWR Shona	Swaziland	0315	G.K	4.875		Brazil	2300	K
	BBC via Meyerton	S.Africa	2041	G,H,K	4.885	R Clube do Para	Brazil	2225	C.K
	SWABC 1, Namibia	S.W.Africa	2040	B,G,H,K		R.Difusora Acreana	Brazil	0055	В
3.290	Namibian BC, Windhoek	S.W.Africa	2040	B,C,H K		KBC East Sce Nairobi	Kenya	1839	H.K
3 300	R Cultural	Guatemala	0333	G.K	4.890		via Gabon	0357	G.K
3.306	ZBC Prog 2	Zimbabwe	2035	G,H,K		Voz del Rio Arauca	Colombia	0050	B,K
	AIR Bhopal	India	0032	B,K	4.905		Chad	1948	G.H.K
	SLBS Goderich	Sierra Leone	2022	H,K	4.910		Zambia	1834	G,H,K
3.320	SA8C (RSG) Meyerton	S.Africa	2017	B,C,H,K		R.Cora del Peru.Lima	Peru	0415	K
	FRCN Lagos	Nigeria	2040	H		R.Anhanguera	Brazil	0045	B,G,K
3.330	Christian Voice	Zambia	1930	C,H,K	4 915	GBC-1, Accra	Ghana	2038	B,C,E,G,H
	AIR Jaipur	India	0030	B	4 915	KBC Cent Sce Nairobi	Kenya	2051	H
3.365	GBC R-2	Ghana	2142	C.F.G.H.K		R.Quito, Quito	Ecuador	0337	G,K
	R.Nacional S.Gabriel	Brazil	0150	K		AIR Madras	India	0030	K
3.380	NBC Blantyre	Malawi	2033	D.H.K	4.927	RRI Jambi	Indonesia	2202	D.K
3.395	ZBC Gweru	Zimbabwe	2033	H,K	4.935		Brazil	0335	K
	BBC via Kranji	Singapore	2135	C,E,G,J,N	4.935	KBC Gen Sce Nairobi	Kenya	2037	G,H,K
	BBC via Skelton	England	0400	G.M		AIR Guwahati	India	0050	В
3.955	Nexus, Milan	Italy	2110	G		R.Progresso	Brazil	0050	В
3 970	R Korea via Skelton	England	2100	I,N	4.950		Sao Tome	2030	D,G,H,I,K
3,975	R.Budapest	Hungary	1910	A,F,G,J	4.955	R.Nac. de Colombia	Colombia	0405	B,K
3.985	Nexus, Milan	Italy	2130	A,r,d,J	4.960	VOA via Sao Tome	Sao Tome	0316	G.K
3.985	China R via SRI		2100	F.G.I.L.N		Fujian 1, Fuzhou	China	0055	В
		Switzerland Switzerland	1945	F,G,1,L,IN	4.975		Uganda	2048	G.H.K
3.995	SRI Beromunster		2005	DOTOLN	4.980	Ecos del Torbes	Venezuela	0220	B.G.K
	DW via Julich	Germany	2305	B,C,F,G,J.N	4.985	R.Brazil Central	Brazil	0005	B,K
	Xizang PBS, Lhasa	Tibet		Κ	4.990		Peru	0340	K
4.500	Xinjiang BS, Urumqi	China	2302	K	5.005	R.Nacional, Bata	Eg.Guinea	2007	K
4.735	Xinjiang, Urumqi	China	2300	B.K	5.009		Madagascar	1835	G.K
	R.Educ CP Grande TWR Manzini	Brazil	0354			R.Garoua	Cameroon	0325	K
		Swaziland	0315	G,K	5.010		India	0025	B.K
	FRCN Kaduna	Nigeria	2024	F,G,H,J,K,N	_5.020		China	0050	В
	AIR Imphal	India	0035	В	5.020		China	2307	K
4.777	R.Gabon, Libreville	Gabon	1951	C,F,H,J,K	5.020	La V du Sahel, Niamey	Niger	1953	C,G,H,K
4.783	RTM Bamako	Mali	2010	C,H,K	5.025	R.Rebelde, Habana	Cuba	0441	B,G,K
	Azad Kashmir R.	Pakistan	0040	В		R.Uganda, Kampala	Uganda	2037	K
4.790	R.Atlantida	Peru	0412	K B	5.030		Costa Rica	0352	BK
	AIR Hyderabad	India	0035		5.035		Brazil	0350	K
4.800	LNBS Maseru	Lesotho	2024	C,G,H,K		R.Cultura do Para	Brazil	2233	Ç.K
	R Nac Amazonas	Brazil	0045	B,C,K	5.043		Togo	2045	C.F.G.H.K
	R.Difusora, Londrina	Brazil	0035	В	5.050		Tanzania	1955	
	R.diff TV Burkina	Duagadougou	2019	C,H,K		RFO Cavenne(Matoury)	French Guiana	0100	G,H,K B.K
	R.Botswana, Gaberone	Botswana	0411	G,K	5.055				
	La Voz Evangelica	Honduras	0335	_ K	5.060	PBS Xinjiang, Urumqi	China	0105	B,K
	Xizang, Lhasa	Tibet	2315	Κ	_ 5.075		Colombia	0225	B,K
	R.Cancao Nova	Brazil	0328	K	5.100	R.Liberia, Totota	Liberia	2315	C,K
	ZBC R-4	Zimbabwe	2210	K					
	R.Bangkok	Thailand	2210	K			40.5		
	R.Tachira	Venezuela	0215	B,G,K	DXers:-		(H) Fred Pall		
	R.Tezulutlan, Coban	Guatemala	0055	B,K		Allison, Middlesbrough.	(I) Clare Pir		
	RTM Bamako	Mali	1950	C.E.F.G.H.K		ert Connolly, Kilkeel.	<ul><li>(J) Vic Prier,</li></ul>		
	AIR Bombay	India	0035	B,K		Eaton, Woking.	(K) John Sla		
4.845	ORTM Nouakchott	Mauritania	2021	B,H,K		d Edwardson, Wallsend.	(L) Tom Smy		
4.850	R. Yaounde	Cameroon	2145	C,G,K		on Hockenhull, E.Bristol.	(M) Ernest V		
	AIR Delhi	India	0045	B,K		la Hughes, Morden.	(N) Thomas	William:	s, Truro.
4 865	PBS Lanzhou	China	2205	F.K	(G) Eddi	e McKeown, Newry.			

## Off the Record

ANDY CADIER
28 ROMNEY AVENUE
FOLKSTONE
KENT CT20 3QI

he East Anglia Productions recreation of Radio London started on schedule on 18 August from off the Essex coast near Frinton. Last minute difficulties over the use of the intended lightship, mentioned last quarter, led to another vessel, the Yeoman Rose, being used.

I do recall a similar station run by the Caroline Movement who attempted to recreate offshore radio five years ago with only very limited success. I listened very attentively to the new Big L, on I I 34kHz, wondering if it would live up to my expectations and that of its advance publicity.

Without any hesitation, I can report that it certainly worked for me, all the memories it brought back were quite startling, the disconcerting thing I suppose was that it all happened a wopping 30 years ago! The secret of this success is clearly the ability of the organisers to get so many of the original Radio London voices back on the air.

I suppose a contributing factor is that Radio London was closed down under the *Marine Offences Act* in August 1967, rather than simply being legalised. Now 30 years later, this Big L reincarnation still possesses its own charm, style, and atmosphere that seem to elude most of the newer sound-alike f.m. pop music stations.

#### 355 Tribute

The offshore station Radio 355 closed down on 5 August 1967, owing to the impending legislation that was to take effect on 15 August. The contract for the ships crew and supply tenders was about to expire and it was considered not worth renegotiating for just another ten days.

Paul Graham presented the Radio 355
Tribute programme aboard the Radio London vessel Yeoman Rose and demonstrated, amongst other things, his remarkable knowledge of offshore radio and the people involved in it. From 6pm to 9pm on the 30th anniversary of 355's closure, most of the original presenters were back, working together aboard a radio ship.

I somehow found myself typing the script for veteran newscaster John Ross-Barnard, while Mark Sloane took charge of the weather. We each in turn sat behind the microphone to recall our personal experiences of that radio station and in the curious ways we each managed to get into broadcasting.

Dave Gilbee (Dave McKaye) now works for Melody Radio in London, Tony Monson is in the



MV Yeoman Rose, the temporary home of Radio London.

music/record business and John Aston does special effects for the film industry. It was a programme of mixed emotions, the pleasure of meeting former colleagues after 30 years, and a considerable amount of nostalgia with all of us in the same boat again.

For me it seemed most strange introducing myself as Martin Kayne, a name I assumed for my pirate radio activities during the 60s, in order to hopefully conceal my true identity from the authorities. The slight tinge of sadness was the absence of our programme director Tony Windsor who passed away some years ago.

Tony's taped close down message was indeed very moving, even when played so many years after the event. The tribute ended with a recording of 355's Managing Director, Ted Allbeury, who's words were clearly as relevant today as they were back in 1967.

I must thank Ray Anderson and Paul Graham of East Anglia Productions for making the whole thing possible. Also special thanks to Chris Elliot, Peter MacFarlane and all DJs and crew aboard the MV Yeoman Rose and the supply boat Lady Gwen for their help and hospitality.

Souvenirs of this event, and the original Big L, are available from Radio London Merchandising, 21-23 Walton Road, Frinton, Essex CO13 0AA.

#### Radio Argus

London based m.w. station is just about to celebrate its 12th birthday, they claim to be the third oldest pirate in the capital. Bob Marsh of Bexleyheath in Kent has reported hearing this station at substantial signal strengths. It is likely that their 819kHz frequency will be dropped in favour of a rock service on 1494kHz and a heavy metal outlet on 783kHz, however, these are only proposals at this stage.

The relay facility offered to Radio Free London on 1134kHz was only used for one broadcast, RFL withdrew suggesting a lack of audience response, they are now back on short wave. Radio Argus regard short wave as a supplementary service only but are attempting to raise funds to establish h.f. facilities for use in the future.

#### pp.hogia.net/jonny/index.html

Another source of pirate frequencies is the British DX Club magazine. Their free radio correspondent Alan Pennington edits Alternative Airwaves, which is updated each month and is packed with frequencies and information.

The mailing address of BDX is 10 Hemdean Hill, Caversham, Reading RG4 7SB. Membership is £10 per year for UK residents and £14 elsewhere in Europe. I have to confess to being a member myself!

#### Mike Raven

Both Offshore Echo's and Horizon Magazines have sadly reported the death of disc jockey Mike Raven, back in April. He was originally with Radio Atlanta, but was best known for his activities on Red Sands towers in the Thames estuary.

He was one of the key people behind Radio Invicta, King Radio and eventually Radio 390, all of which had their offices here in Folkestone. After the pirates, Mike joined the BBC, but left for a career in, believe it or not, horror films! Lust For A Vampire and Discipline Of Death were just some of the titles in which he was featured.

Later he took over a sheep farm in Cornwall. One of his radio catch-phrases was "Mike Raven the oldest living teenager in captivity" and that's how I am sure he will be remembered. He was 72.

#### **Getting Started**

Jimmy Conroy of Longbenton, Tyne & Wear, says he was a teenager when the pirates of the 60s came along, prior to which he recalls listening to Radio Luxembourg in the evenings. He says the pirates brought a breath of fresh air into radio broadcasting.

He started in hobby radio by constructing crystal sets and plugged them into his valved tape recorder to amplify the signal. Another of Jimmy's memories was the opening of BBC Radio 1, on 247m, in September 1967, he still remembers the opening music. Actually, Theme One by George Martin is still available on the CD Sound Gallery volume 2, among a whole collection of theme tunes.

#### **Pirate Frequencies**

I get many letters asking for station broadcast times and frequencies. I did at one time keep a database of them, however the job of constantly updating this information proved too time consuming. Les Borthwick of Harwick, Scotland, is seeking a QSL address for Reflections Europe and Mike Newell is after a comprehensive list of pirate broadcasts.

If you are equipped to use the Internet, there are a few web sites you can visit. SRS News provide a daily log of short wave pirates heard in Europe together with lots of background information, they are at http://www-



Big L's very compact studio.

#### NEW RATES. £4.00 SUBSCRIBERS, £6.00 NON-SUBSCRIBERS

### **Trading Post**

Please write clearly in BLOCK CAPITALS - up to a maximum of 30 words plus 12 words for your address, and send it together with your payment of £6.00 (£4.00 subscribers), to Zoë Crabb, Trading Post, Short Wave Magazine, Arrowsmith Court, Station Approach, Broadstone, Dorset BH18 8PW. If an order form is not provided due to space constraints, a form from a previous issue can be used as long as the cornerflash or Subscriber Number is attached as proof of purchase of the magazine. Adverts appear on a first-come-first-served basis. If there is not enough space to feature a Trading Post ad in the issue you request it is automatically entered into the next one. All queries to Zoë Crabb on (01202) 659910. We cannot accept advertisements from traders, or for equipment which is illegal to posses, use or which cannot be licensed in the UK.

#### For Sale

2m hand-held, Rexon RL-102, 138-175MHz, I.c.d. read-out, 20 memories, dual watch, 5W out, dual scan, power save, NiCad pack, plus speaker mic., absolutely mint, boxed, manual, genuine bargain, just £85 o.n.o. Paul GDDIH, OTHR. Tel: (01803) 732553 evenings or (01803) 386709 day.

Drake R8E, excellent radio, £650. Icom ICR-7000 h.f., v.h.f., remote control, boxed, £600. Sony 2001D with airband, boxed, £200. Sony 760IL 12-band, £70. Sony SW-800, £70. Sony 7600DA, boxed, £70. Grundig Traveller MkII, £70. Toshiba RPF11L, boxed, £70. Philips AE2405, £50. Tel: 0181-813 9193.

**Drake SW8**, h.f. with airband, £400. Yaesu FRG-8800 with v.h.f., £375. Realistic PR0-2036 base, £175. Realistic PR0-2006 base, £150. Sony SW55 h.f. with s.s.b., £150. No offers please. Tel: Swindon (01793) 882567 after 6pm, keep trying.

Fairmate HP-2000 scanner, excellent condition, also *UK Scanning Directory, Air Band Handbook* and *Confidential Frequency Handbook* (Short wave), the lot for, £140 o.n.o. lan, Huddersfield, Tel: (01484) 646242.

FRG-7700 h.f. receiver, v.g.c., memory unit, manual, a.m., l.s.b., u.s.b., c.w., £190. Ex-military receiver, 1-20MHz a.m., s.s.b. (b.f.o.), converted to 240V mains, £60. Tel: (01695) 722573 after 6.30pm or mobile on (0378) 418862 anytime.

Icom IC-R10 scanner, latest model, mint condition, boxed, all accessories plus case, cost £350, will sell for, £250. John, London. Tel: 0171-622 2820.

Icom IC-R7100 h.f. wideband receiver, Icom approved h.f. conversion, CT-17/RS-232 interface, 1000 memories, multi-scan functions, etc., £750. Peter on (01803) 855544.

Icom IC-R71E h.f. receiver, very good condition with manual, £450 o.n.o. Buyer to collect/view. Andy Page, Cheltenham. Tel: (01242) 579113 after 4pm.

Icom IC-R7100 u.h.f., v.h.f. receiver, a.m. (w), a.m., f.m., f.m. (n), u.s.b, l.s.b., 25-2000MHz, 920 memories, multi-scan functions, factory boxed, never used, cancelled company project, £850 o.n.o. James Sainsbury, Surrey. Tel: (01483) 861293.

Kenwood R-5000, mint, four years old, little used, v.h.f., 12V filter, manuals, boxed + more, £680. Yupiteru MVT-225, mint, year old, used very little, manuals, boxed, + more, £190 or swap SW55, SW77. Tel: Runcorn (01928) 561246 anytime.

Kenwood TS-850S transceiver, £750. Yaesu FP-800 p.s.u., £120. Timewave DSP 599ZX, £250. ERA Microreader, £100. Sandpiper V9 vertical, £35. Longwire antenna with Wellbrook balun and feeder isolator, £40. Garry, Maidstone. Tel: (01622) 851309.

Lowe HF-150 + keypad, p.slu., Lowe PR-150, both used as second set, very low running time, £420. AR7030| mint condition, £500. Yupiteru MVT-8000 multi-band receiver, £220. Tel: (01924) 267509 after 1800.

NRD-535 h.f. receiver, mint condition, original packaging and manual, control software and lead, £750. Tel: Malvern (01684) 576989.

Pocom AFR1000 automatic RTTY decoder, £50. Sony AN1 active antenna, £25. Bremi 13.5V d.c. 3A stabilised power supply, £15. 65 valves, £1 each or £50 the lot. Tel: Kent 0181-855 3652.

Realistic DX-200 5-band communications receiver with manual, in good working order, £100. Mick, Birmingham. Tel: 0121-326 7653.

Realistic PRO-60 hand receiver, new, 30 to 512MHz, 760-999MHz, complete with original NiCad battery pack and charger, bargain at £135. Tel: (01785) 212520

Short Wave Magazines, April 1987 up to current issue, plus various other 1960s, 1970s, etc. Offers or swap, w.h.y.? Buyer collects, 180+ mags in total. Tel: Chester (01244) 310271 evenings only.

Short wave receivers for sale: Sony ICF-SW100 with s.s.b., very slightly used, £125. Sony ICF-SW40, brand new, boxed, £90. Grundig YB217, brand new, boxed, £35. E. Razavi, E. Sussex. Tel: (01273) 588291

Signal R535, boxed, as new, all accessories, seldom used, excellent condition, £250 inc. P&P/ins. Racal RA17, cased, service manual, excellent condition, buyer collects, £125. Tel: (01733) 709811.

Timewave DSP 599ZX digital signal processor, three months old, genuine reason for sale, £290 inc. carriage.
Stuart, W. Yorkshire. Tel: (01535) 635898 after 6pm.

**Trio R-2000 receiver** with v.h.f. conversion and manual, excellent condition, £230. Tel: E. Sussex (01797) 252335.

Weather satellite decoding equipment, Sinclair ZX Spectrum +2 computer, 128K (v.g.c., can be used separately) with technical software, APT-1 module, leads, manuals, etc., needs receiver and printer, £65 o.n.o. inc. P&P. Rob, Exeter. Tel: (01392) 273714 after 6pm.

Yaesu FRG-9600 scanning type v.h.f./u.h.f. receiver + h.f. module, £250. May consider swap/p ex for 70cm base transceiver if you write with details. Other items for sale, send s.a.e. for lists. Keith Burrows, 10 Basil Street, Stockport SK4 10L, messages via OAP (with luck!) on 0161-477 5303.

Yupiteru MVT-7100 scanner, very good condition, manual, charger, NiCads, no box, 1000 memories, a.m., f.m., w.f.m., u.s.b., l.s.b., 30 channels per second, £160 o.n.o. Cash only, no time wasters. Tel: Essex (01245) 496309 after 6pm please

#### Exchange

Swap for coal fired loco, one Racal 1217 RX, Aries P100 media, lots of it, R/C planes complete, Melodeon three row three voice organ, 'phone for details, price, etc. Tel: Beds (01234) 743175.

#### Wanted

All early wireless gear, crystal sets, valves, horn speakers, top prices for items made by Marconi, Burndept, Pye, BTH, Gecophone, Ericsson, serious collector, will pay well and collect any area. Jim Taylor G4ERU, 5 Luther Road, Winton, Bournemouth BH9 1LH. Tel/FAX: (01202) 510400.

Collins 316-F2 240V power supply for KWM2 /2A plus its schematic, can collect. Keith on (01925) 225067.

**Drake R8E** and AR3030 v.h.f. converters required, please don't p/ex your receivers with the converters fitted and get next to nothing for them, I will pay fair price, must have fitting instructions. A. Bell, Kent. Tel: (01959) 575113.

Marconi Mimco 2235 by Dynatron, this is a marine set, PSU 889, Eddy 960, 890, 930, plus any scrap sets for spares, please look in your shack now! Cash waiting. Peter Lepino, Surrey. Tel: (01372) 454381 or (0374) 128170 anytime.

Wanted urgently for disabled pensioner's birthday, Eddystone EB35A, EB35 Mk 1, 2, 3, 2S, Grundig Satellite 650, Sony ICF-6700W, ICF-6700L preferred, ICF-6800W, ICF-6800W orange writing? Must have manual, mint, g.w.o., can collect , urgent. Peter on (01928) 561246 anytime.

Made payable to PW Publishing Ltd.	.00/£6.00) FOR SALE/WANTED/EXCHANGE maximum 30 wor	rds
Vame		
Address		
Post Code		
Credit Card Details		
Card Number		
	(30)	
C Turn mineral		
VISA EXPRESS	CONTACT DETAILS maximum 12 words	
Please insert this advertisement IN THE NEXT		
VAILABLE ISSUE OF SHORT WAVE MAGAZINE		
Signature		
Expiry date of card		

# Roberts



- RDS Multi-band digital preset stereo world radio
   PLL digital tuner with FM/MW/LW/SW wave band coverage • 307 memories - (261 on SW, 18 MW, 18 FM, 9 on LW plus priority station)
- RDS (Radio Data System) station name
   SSB (USB/LSB) 40Hz/step fine tuning AM RF gain control
  - Five tuning methods direct frequency tuning, auto scan, manual tuning, memory recall, rotary tuning
  - ATS (Auto Tuning System) auto scan and pre-set stations in signal strength priority (FM/MW/LW)
    - Continuous AM coverage 153kHz 29.999MHz. RRP £200.00

**RC828** 

- PLL multi-band digital preset stereo world radio
- 5 tuning methods: direct frequency keying, auto-scan, manual scan, memory



- recall and rotary 45 preset stations
- Dual time clock/alarm
- Receive single sideband and CW transmissions
- Continuous AM coverage 150kHz -29.999MHz

RRP £160.00

- PLL multi-band digital preset stereo world radio
- Automatic tuning system scans the band and puts the 9



R827

- strongest signals into memory automatically (not on SW)
- 5 tuning methods and 45 preset stations
- Dual time clock/alarm with precise setting
- Complete with auto

dual voltage AC adaptor, portable short wave aerial, stereo earphones and soft carrying pouch

Continuous AM coverage 153kHz - 29.999MHz

RRP £130.00

 PLL multi-band digital preset stereo world radio cassette recorder • 5 tuning methods: direct frequency keying, auto-scan, manual scan, memory

recall and rotary



- 45 preset stations Dual time
- clock/alarm
- Receive single sideband and CW transmissions
- Continuous AM coverage 150kHz 29.999MHz

RRP £220.00



- PLL multi-band digital preset stereo world radio
- 5 tuning methods and 45 preset stations
- Dual time display
- Clock/alarm
- Complete with soft carrying pouch
- Continuous AM coverage 150kHz - 29.999MHz

RRP £100.00

Contact Roberts Radio Ltd. for further details or local stockists Tel: 01709 571722 Fax: 01709 571255

# Book Store











#### TO ORDER YOUR BOOKS:

E-MAIL: bookstore@pwpub.demon.co.uk

TEL: (01202) 659930 (24 HOURS)

FAX: (01202) 659950 (24 HOURS)

OR USE THE ORDER FORM ON PAGE 91

(Please note, cash not accepted)

LICEDIUS CUIDEC		SATELLITI

The books listed have been selected as being of special interest to our readers.

They are supplied direct to your door. Many titles are overseas in origin.

LISTENING GUIDES	
AIRBAND	
AIR BAND RADIO HANDBOOK 6th Edition. David J. Smith.	192 pages. £9.99
ABC - AIRBAND RADIO GUIDE (New 3rd Edition). Graham Duke	96 pages. \$6.99
ABC · AIR TRAFFIC CONTROL (6th Edition). Graham Duke	112 pages \$6.99
AIRWAVES 97.	
CALLSIGN 97.	
FLIGHT ROUTINGS 1997. Compiled by T.T. & S.J. Williams.	
INTERNATIONAL AIR BAND RADIO HANDBOOK. David J. SmithUNDERSTANDING ACARS	
3rd Edition. Aircraft Communications Addressing and Reporting System. Ed Flynn.	
WHF/UHF AIRBAND FREQUENCY & CALLSIGN GUIDE WORLDWIDE AERONAUTICAL COMMUNICATIONS FREQUENCY DIRECTO 2nd Edition, Robert E. Evans, 260 pages, §19.95	
WORLDWIDE AERONAUTICAL HF RADIO HANDBOOK. Martyn R. Cooke	124 pages. £6.95.
In addition to these, we also stock other airhand titles, mainly from the Ian Allan ABC range Please ask for details	
BROADCAST	
GLOBAL RADIO GUIDE 1997 The Association of International Broadcasting	30 pages. \$3.35
DATAMODES	
FAX & RTTY WEATHER REPORTS. Philip Mitchell	88 pages. £11 50
GUIDE TO UTILITY STATIONS. 15th Edition. Joerg Klingenfuss.	588 pages £35.00
GUIDE TO WORLDWIDE WEATHERFAX SERVICES. 16th Edition	pages. 103 3.00
Joerg Klingenfuss.	436 mages (25 N
INTERNET RADIO GUIDE. 2nd Edition. Joerg Klingenfuss	
WEATHER REPORTS FROM RADIO SOURCES. Philip Mitchell	
RADIO DATA CODE MANUAL. 15th Edition. Joerg Klingenfuss	
RADIO DATA CODE MALVEAL. 13(II Etilloli. Joelg Killigeliloss	004 pages. #20.00
DXTV	
DXTV FOR BEGINNERS. Simon Hamer.	31 pages £3.95
GUIDE TO DX-TV. Keith Hamer & Garry Smith,	
GUIDE TO WORLDWIDE TV TEST CARDS	
THIS IS BBC TV - FIRST 30YRS OF TV GRAPHICS 1934-1964.	
Keith Hamer & Garry Smith.	38 pages. \$4.95
	- 10
FREQUENCY GUIDES	
1997 SUPER FREQUENCY LIST. ON CD-ROM. Joerg Klingenfuss.	£25.00
1997 SHORT WAVE FREQUENCY GUIDE. Joerg Klingenfuss	. 184 pages. £23.00
FERRELLS CONFIDENTIAL FREQUENCY LISTINGS 10th Edition	386 pages. £19.95
PASSPORT TO WORLD BAND RADIO 1998	
UK SCANNING DIRECTORY. 5th Edition.	
VHF-UHF SCANNING FREQUENCY GUIDE. Bill Laver	192 pages. \$12.95
WORLD RADIO TV HANDBOOK 1997	
designed to	
GENERAL	
INTERNET RADIO GUIDE: 2nd Edition. Joerg Klingenfuss	350 pages. \$22.00
EAVESDROPPING ON THE BRITISH MILITARY. Michael Cannon.	
THE COMPLETE SHORT WAVE LISTENER'S HANDBOOK 4th Edition	
Hank Bennett, Harry Helms & David Hardy.	
POP WENT THE PIRATES. Keith Skoes	568 pages. \$15.95
SHORT WAVE COMMUNICATIONS. Peter Rouse GU1DKD.	187 pages. £4.50
SHORT WAVE RECEIVERS PAST & PRESENT, COMMUNICATION RECEIVE	ERS 19 <b>45-1</b> 996
2nd Edition. Fred Ostermann	350 pages. \$23.95
MARINE	
MARINE SSB OPERATION. J. Michael Gale.	06 pages 611 05
MARINE VHF OPERATIONS. Michael J. Gale	
SCANNING THE MARINE BANDS. F.F. O'Brian	152 pages. & 9.50
SHORTWAVE MARITIME COMMUNICATIONS. B. E. Richardson.	
SHIP TO SHORE RADIO FREQUENCIES. Ken Davies.	
SIMPLE GPS NAVIGATION. Mik Chinery.	90 pages. & 10.95
SATELLITE	
AN INTRODUCTION TO AMATEUR COMMUNICATIONS SATELLITES	
BP290. A. Pickard.	102 mags 62 04
AN INTRODUCTION TO SATELLITE COMMUNICATIONS BP326.	102 pages. a).9
F. A. Wilson.	220 pages 15 0
r. A. Wilson.  ARRI. SATELLITE ANTHOLOGY 4th Edition	
NEWNES CHIDE TO SATELLITE TV Decey Stephenson	
TENEVES IN THE 111 SALETTIE IN THEFT MEDITED OF	

NEWNES GUIDE TO SATELLITE TV. Derek Stephenson

NEWNES, SATELLITE COMMUNICATIONS POCKET BOOK. James Wood...

John Breeds	280 pages. £32.00
SATELLITE EXPERIMENTER'S HANDBOOK 2nd Edition.	
Martin Davidoff K2UBC.	313 pages. £15.50
SATELLITE PROJECTS HANDBOOK. L. Harris. SATELLITE TELEVISION. A lawman's guide. Peter Pearson. SATELLITE TELEVISION INSTALLATION GUIDE. 5th Edition. John Breeds SATELLITE HACKERS HANDBOOK. Colin A. Grellis. WEATHER SATELLITE HANDBOOK. 5th Edition. Dr Ralph E. Taggart WB8DQT WRTH SATELLITE BROADCASTING GUIDE. 1997 Edition. Bart Kuperus	73 pages. £1.00 76 pages. £15.00 120 pages. £18.75 192 pages. £15.50
SCANNING AN INTRODUCTION TO SCANNERS AND SCANNING BP311. I. D. Poole SCANNER BUSTERS 2. D.C. Poole	
SCANNERS 2 INTERNATIONAL. Peter Rouse GUIDKD. SCANNERS 3 PUTTING SCANNERS INTO PRACTICE.	261 pages. \$9.99
4th Revision. Peter Rouse	271 pages. \$9.95
SCANNING SECRETS. Mark Francis.	

#### AMATEUR RADIO

ANTENNAS & TRANSMISSION LINES	
25 SIMPLE AMATEUR BAND AERIALS BP125. E. M. Noll.	63 nages \$1.05
25 SIMPLE INDOOR AND WINDOW AERIALS BP136. E. M. Noll.	
25 SIMPLE SHORT WAVE BROADCAST BAND AERIALS BP132. E. M. Noll.	
25 SIMPLE TROPICAL AND MW BAND AERIALS BP 145. E. M. Noll.	
ALL ABOUT VERTICAL ANTENNAS. W. I. Orr W6SAI & S. D. Cowan W2LX.	
ANTENNA EXPERIMENTER'S GUIDE (RSGB) New Edition. Peter Dodd G3Ll	
ANTENNAS & TECHNIQUES FOR LOW BAND DXING (ARRL)	
ANTENNA IMPEDANCE MATCHING (ARRL). Wilfred N. Caron	
ANTENNAS FOR LOW BAND DXING. John Devoldere ON-UN	
ANTENNAS FOR VHF AND UHF BP301. 1. D. Poole.	
ARRL ANTENNA BOOK 18th Edition 1997.	
ARRL ANTENNA COMPENDIUM Volume One.	
ARRL ANTENNA COMPENDIUM Volume Une.	
ARRL ANTENNA COMPENDIUM Volume Three, Edited by Jerry Hall K1TD	
ARRL ANTENNA COMPENDIUM Volume Four.	
ARRL ANTENNA COMPENDIUM, Vol Five.	
BEAM ANTENNA HANDBOOK. W. 1. Ort W6SAI & S. D. Cowan W2LX.	
BUILD YOUR OWN SHORTWAVE ANTENNAS 2nd Edition. Andrew Yoder	
BUILDING & USING BALUNS. Jerry Sevick	
CUBICAL QUAD ANTENNAS 3rd Edition. William Orr W6SAI and Stuart Cowan V	
EXPERIMENTAL ANTENNA TOPICS BP278. H. C. Wright	/U pages. \$5.50
Compiled and edited by P. Linsley G3PDL & T. Nicholson KA9WRI/GW0LNO.	155 pages. £7.25
HF ANTENNA COLLECTION (RSGB). Edited by Erwin David G41.QI.	
HF ANTENNAS FOR ALL LOCATIONS (RSGB). Les Moxon G6XN.	
MORE OUT OF THIN AIR (PWP).	
PRACTICAL ANTENNAS FOR NOVICES. John Hevs G3BDO.	
PRACTICAL ANTENNA HANDBOOK 2nd Edition. Joseph J. Carr.	
PRACTICAL WIRE ANTENNAS RSGB. John Heys G3BDO.	
RADIO AMATEUR ANTENNA HANDBOOK. W. I. Orr W6SAI & S. D. Cowan W2LX	
RECEIVING ANTENNA HANDBOOK. Joe Carr. 1	
SPREAD SPECTRUM SOURCE BOOK (ARRL).	
SIMPLE, LOW-COST WIRE ANTENNAS FOR RADIO AMATEURS.	Jo . pageon waster
W. I. Orr W6SAI & S. D. Cowan W2LX.	188 nages \$8.50
W1FB'S ANTENNA NOTEBOOK (ARRL). Doug DeMaw W1FB.	
	- 1-0
BEGINNERS (Inc. RAE) AMATEUR RADIO FOR BEGINNERS (RSGB). Victor Brand G3JNB.	65 Dagge C) =0
AN INTRODUCTION TO AMATEUR RADIO BP257. I. D. Poole	
AN INTRODUCTION TO AMATEUR RADIO BP257. 1. D. POOIE	1 50 pages. \$5.50
F. A. Wilson	172 mages 14 05
T. A. WISOII.	pages. 14.7)

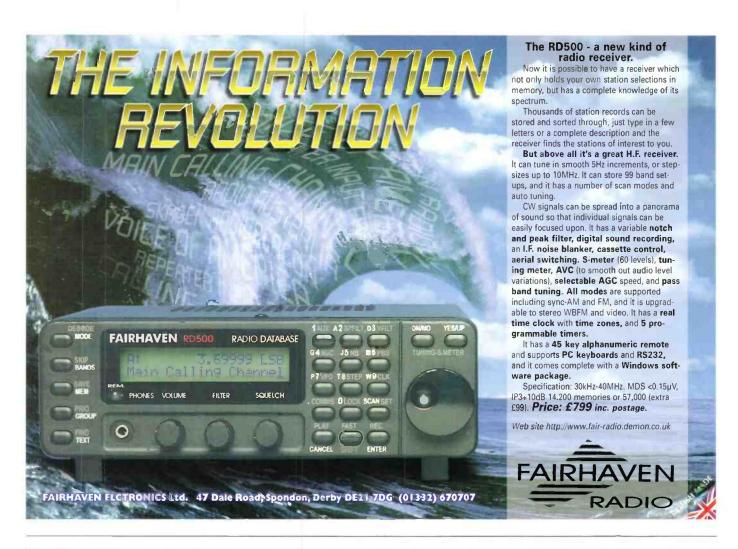
BEGINNERS (Inc. RAE)	
AMATEUR RADIO FOR BEGINNERS (RSGB). Victor Brand G3JNB	65 Pages. \$3.50
AN INTRODUCTION TO AMATEUR RADIO BP257. I. D. Poole	150 pages. £3.50
AN INTRODUCTION TO THE ELECTROMAGNETIC WAVE BP315.	
F. A. Wilson	122 pages. £4.95
AN RAE STUDENTS NOTEBOOK. Bob Griffiths G7NHB	76 pages. \$6.95
HOW TO PASS THE RADIO AMATEURS' EXAMINATION (RSGB)	
Clive Smith G4FZH and George Benbow G3HB.	
PRACTICAL RECEIVERS FOR BEGINNERS (RSGB) John Case GW4HWR.	
THE NOVICE RADIO AMATEURS EXAMINATION HANDBOOK (BP37	75)
lan Poole G3YWX.	150 pages. £4.95
THE RADIO AMATEURS' QUESTION & ANSWER REFERENCE MANUA	AL.
Fifth Edition.	.Ray Petri GOOAT. £13.95
RAE MANUAL (RSGB), G.L.Benbow G3HB.	127 pages. \$8.75

.92 pages. £5.25

RAE REVISION NOTES (RSGB). G.L.Benbow G3HB.

..220 pages. £12.99

THE NOVICE LICENCE STUDENT'S NOTEBOOK. John Case GW4HWR			148 pages £10.50
Initia Louise McCormick KA8KGI.  **RAINING FOR THE NOVICE LICENCE A MANUAL FOR THE INSTRUCTOR (RSGE	176 pages. £10.95	PRACTICAL GUIDE TO PACKET OPERATION IN THE UK.  Mike Mansfield GOAWD NEW EDITION.	220 nages \$11.50
ohn Case GW4HWR. <b>V1FB'S HELP FOR NEW HAMS (ARRL).</b> Doug DeMaw W1FB.	101 pages. £6.75	PACKET RADIO PRIMER (RSGB). Dave Comber G8UYZ & Martyn Corft G8NZU	266 pages. \$8.95
	155 pages. \$8.95	YOUR PACKET COMPANION. Steve Ford WB8IMY.	1/0 pages. \$5.95
CALLBOOKS MATEUR RADIO CALL BOOK AND INFORMATION DIRECTORY (RSGB 1997 Edition.		PROPAGATION AN INTRODUCTION TO RADIO WAVE PROPAGATION BP293. J.G. Lee	116 pages. £3.95
OINT CD/ROM (INT. & N.AMER.). 1997 Edition.	\$29 pages. \$15.90	QRP	
COMPUTING		G-QRP CLUB CIRCUIT HANDBOOK. Edited by Rev. G. Dobhs G3RJV	
ACCESS 95 ONE STEP AT A TIME BP408	115 pages. \$5.99	W1FB's QRP NOTEBOOK (ARRL). 2nd Edition. Doug De Maw W1FB.	175 pages. &7.95
IN INTRODUCTION TO COMPUTER COMMUNICATIONS BP177.  R.A. Penfold. 7	2 nages 12 95	TEST EQUIPMENT	
EXPERIMENTING WITH PCs. P. Brunning		GETTING THE MOST FROM YOUR MULTIMETER BP239. R. A. Penfold	
R. A. Penfold		HOW TO USE OSCILLOSCOPES & OTHER TEST EQUIPMENT BP267.  R. A. Penfold.	104 pages. \$3.50
MS-OFFICE ONE STEP AT A TIME (BP402)		MORE ADVANCED TEST EQUIPMENT CONSTRUCTION BP249. R. A. Penfold	
MS WORKS FOR WINDOWS 95 EXPLAINED BP405 NEWNES COMPUTER ENGINEER'S POCKET BOOK Third Edition.	175 pages. \$5.95	MORE ADVANCED USES OF THE MULTIMETER BP265. R. A. Penfold.  PRACTICAL TRANSMITTERS FOR NOVICES. John Case GW4HWR.	
fichael Tooley.		TEST EQUIPMENT FOR THE RADIO AMATEUR. Clive Smith G4FZH	
PASSPORT TO WEB RADIO 1997 PCs MADE EASY, Second Edition. James L.Turley.	£14.99	VHF	
PERSONAL COMPUTERS IN THE HAM SHACK (ARRL)		ALL ABOUT VHF AMATEUR RADIO. W. I. Orr W6SAI.	163 pages. \$9.50
THE INTERNET AND WORLD WIDE WEB EXPLAINED. J. Shelley WINDOWS 95 EXPLAINED (BP400).			
	Pageo W///	ELECTRONICS	
EMC INTERFERENCE HANDBOOK. William R. Nelson WA6FQG.	250 pages 60 50	A REFERENCE GUIDE TO PRACTICAL ELECTRONICS TERMS BP287.	
THE RADIO AMATEUR'S GUIDE TO EMC (RSGB). Robin Page-Jones G3JW1		F. A. Wilson,	431 pages. £5.95
HISTORICAL		BEGINNERS GUIDE TO MODERN ELECTRONIC COMPONENTS BP285. R. A. Penfold.	166 pages \$200
1934 OFFICIAL SHORT WAVE RADIO MANUAL. Edited by Hugo Gernsback	260 pages. £11.85	CIRCUIT SOURCE BOOK 1 - BP321. R.A. Penfold.	
CRYSTAL SET PROJECTS. Phil Anderson		CIRCUIT SOURCE BOOK 2 - BP322. R.A. Penfold.	
EXPERIMENTAL TELEVISION (1932) HENLEY'S 222 RADIO CIRCUIT DIAGRAMS (1924)	271 pages. £9.45	GETTING STARTED IN PRACTICAL ELECTRONICS BP345. Owen Bishop NEWNES AUDIO AND HI-FI ENGINEER'S POCKET BOOK Third Edition.	198 pages \$4.95
HOW TO BUILD YOUR RADIO RECEIVER 'Popular Radio' Handbook No. 1		Vivian Capel	
OLD TIME RADIOS RESTORATION & REPAIR. J. Carr.		NEWNES ELECTRONICS ENGINEER'S POCKET BOOK. Keith Brindley.  POWER SUPPLY PROJECTS BP76. R. A. Penfold.	89 pages. £3.99
SECRETS OF HOMEBUILT REGENERATIVE RECEIVERS (Rockey)		PRACTICAL ELECTRONIC FILTERS BP299. Owen Blshop.	80 pages £4 0s
		PRACTICAL ELECTRONICS HANDBOOK. lan Sinclair.	. 139 pages. £13.95
THE XTAL SET SOCIETY NEWSLETTER Volume 2. Phil Anderson WOXI THE CRYSTAL SET HANDBOOK & VOL. 3 XTAL NEWSLETTER. Phil Anders	\$6.50 \$6.50 son WOXI\$6.50	PRACTICAL ELECTRONICS HANDBOOK. lan Sinclair.  PRACTICAL OSCILLATOR CIRCUITS BP393. A. Flind.  PREAMPLIFIER & FILTER CIRCUITS BP309. R. A. Penfold.	. 439 pages. £13.95 136 pages. £4.99 
THE XTAL SET SOCIETY NEWSLETTER Volume 1. Phil Anderson WOXI THE XTAL SET SOCIETY NEWSLETTER Volume 2. Phil Anderson WOXI THE CRYSTAL SET HANDBOOK & VOL. 3 XTAL NEWSLETTER Phil Anders THE XTAL SET SOCIETY NEWSLETTER Volume 4. Phil Anderson WOXI THE CRYSTAL SET HANDBOOK & VOL. 5 XTAL NEWSLETTER Phil Anders	\$6.50 \$6.50 \$6.50 \$6.50	PRACTICAL ELECTRONICS HANDBOOK. tan Sinclair.  PRACTICAL OSCILLATOR CIRCUITS BP393. A. Flind.  PREAMPLIFIER & FILTER CIRCUITS BP309. R. A. Penfold.  TEST EQUIPMENT CONSTRUCTION BP248. R.A. Penfold.	. 439 pages. £13.95 136 pages. £4.99 
THE XTAL SET SOCIETY NEWSLETTER Volume 2. Phil Anderson WOXI THE CRYSTAL SET HANDBOOK & VOL. 3 XTAL NEWSLETTER. Phil Anders THE XTAL SET SOCIETY NEWSLETTER Volume 4. Phil Anderson WOXI THE CRYSTAL SET HANDBOOK & VOL. 5 XTAL NEWSLETTER. Phil Anders CRYSTAL RADIO HISTORY, FUNDAMENTALS AND DESIGN. P. A. Kinzie CRYSTAL RADIO HISTORY, FUNDAMENTALS AND DESIGN. P. A. Kinzie	\$6.50 \$6.50 \$6.50 \$6.50 \$6.50 \$00 W0X1 \$6.50 \$6.50	PRACTICAL ELECTRONICS HANDBOOK. lan Sinclair. PRACTICAL OSCILLATOR CIRCUITS BP393. A. Flind. PREAMPLIFIER & FILTER CIRCUITS BP309. R. A. Penfold. TEST EQUIPMENT CONSTRUCTION BP248. R.A.Penfold. THE ART OF SOLDERING. BP324. R. Brewster. UNDERSTANDING BASIC ELECTRONICS (ARRL)	
THE XTAL SET SOCIETY NEWSLETTER Volume 2. Phil Anderson WOXI	\$6.50 \$6.50 \$6.50 \$6.50 \$6.50 \$6.50 \$6.50 \$6.50 \$6.50	PRACTICAL ELECTRONICS HANDBOOK. lan Sinclair. PRACTICAL OSCILLATOR CIRCUITS BP393. A. Flind. PREAMPLIFIER & FILTER CIRCUITS BP309. R. A. Penfold. TEST EQUIPMENT CONSTRUCTION BP248. R.A. Penfold. THE ART OF SOLDERING. BP324. R. Brewster. UNDERSTANDING BASIC ELECTRONICS (ARRL). WIFB'S DESIGN NOTEBOOK (ARRL). Doug DeMAW WIFB.	
THE XTAL SET SOCIETY NEWSLETTER Volume 2. Phil Anderson WOXI THE CRYSTAL SET HANDBOOK & VOL. 3 XTAL NEWSLETTER. Phil Anders THE XTAL SET SOCIETY NEWSLETTER Volume 4. Phil Anderson WOXI THE CRYSTAL SET HANDBOOK & VOL. 5 XTAL NEWSLETTER. Phil Anders CRYSTAL RADIO HISTORY, FUNDAMENTALS AND DESIGN. P. A. Kinzie THOSE GREAT OLD HANDBOOK RECEIVERS (1929 + 1934) VISION BY RADIO (1925) (Jenkin)	\$6.50 \$6.50 \$6.50 \$6.50 \$6.50 \$6.50 \$6.50 \$94 pages \$6.95 \$140 pages \$7.85	PRACTICAL ELECTRONICS HANDBOOK. lan Sinclair. PRACTICAL OSCILLATOR CIRCUITS BP393. A. Flind. PREAMPLIFIER & FILTER CIRCUITS BP309. R. A Penfold. TEST EQUIPMENT CONSTRUCTION BP248. R. A. Penfold. THE ART OF SOLDERING. BP324. R. Brewster. UNDERSTANDING BASIC ELECTRONICS (ARRL). WIFB'S DESIGN NOTEBOOK (ARRL). Doug DeMAW WIFB.  DATA	.439 pages. £13.9 
THE XTAL SET SOCIETY NEWSLETTER Volume 2. Phil Anderson WOXI THE CRYSTAL SET HANDBOOK & VOL. 3 XTAL NEWSLETTER Phil Anders THE XTAL SET SOCIETY NEWSLETTER Volume 4. Phil Anders THE CRYSTAL SET HANDBOOK & VOL. 5 XTAL NEWSLETTER. Phil Anders CRYSTAL RADIO HISTORY, FUNDAMENTALS AND DESIGN. P. A. Kinzie THOSE GREAT OLD HANDBOOK RECEIVERS (1929 + 1934) VISION BY RADIO (1925) (Jenkin) WIRELESS FOR THE WARRIOR Vol 1 Wireless Sets No. 1-88. Louis Mculst	\$6.50 \$6.50 \$6.50 \$6.50 \$6.50 \$6.50 \$6.50 \$94 pages \$6.95 \$140 pages \$7.85	PRACTICAL ELECTRONICS HANDBOOK. lan Sinclair. PRACTICAL OSCILLATOR CIRCUITS BP393. A. Flind. PREAMPLIFIER & FILTER CIRCUITS BP309. R. A. Penfold. TEST EQUIPMENT CONSTRUCTION BP248. R.A.Penfold. THE ART OF SOLDERING. BP324. R. Brewster. UNDERSTANDING BASIC ELECTRONICS (ARRL). WIFB'S DESIGN NOTEBOOK (ARRL). Doug DeMAW WIFB.  DATA ARRL ELECTRONICS DATA BOOK. Doug DeMaw WIFB.	
THE XTAL SET SOCIETY NEWSLETTER Volume 2. Phil Anderson WOXI THE CRYSTAL SET HANDBOOK & VOL. 3 XTAL NEWSLETTER Phil Anders THE XTAL SET SOCIETY NEWSLETTER Volume 4. Phil Anderson WOXI THE CRYSTAL SET HANDBOOK & VOL. 5 XTAL NEWSLETTER. Phil Anders CRYSTAL RADIO HISTORY, FUNDAMENTALS AND DESIGN. P. A. Kinzie THOSE GREAT OLD HANDBOOK RECEIVERS (1929 + 1934) VISION BY RADIO (1925) (Jenkin) WIRELESS FOR THE WARRIOR VOL 1 Wireless Sets No. 1-88. Louis Mculst MAPS AND LOG BOOKS AMATEUR RADIO LOGBOOK (RSGB).	\$6.50 \$6.50 \$6.50 \$6.50 \$6.50 \$6.50 \$6.50 \$6.50 \$94 pages \$6.95 \$140 pages \$7.85 \$6.50 \$27.50	PRACTICAL ELECTRONICS HANDBOOK. lan Sinclair. PRACTICAL OSCILLATOR CIRCUITS BP393. A. Flind. PREAMPLIFIER & FILTER CIRCUITS BP399. R. A. Penfold. TEST EQUIPMENT CONSTRUCTION BP248. R.A.Penfold. THE ART OF SOLDERING. BP324. R. Brewster. UNDERSTANDING BASIC ELECTRONICS (ARRL). WIFB'S DESIGN NOTEBOOK (ARRL). Doug DeMAW WIFB.  DATA ARRL ELECTRONICS DATA BOOK. Doug DeMaw WIFB. ELECTRONIC HOBBYIST DATA BOOK. BP396. R. A. Penfold. PRACTICAL ELECTRONICS CALCULATIONS AND FORMULAE BP53.	.439 pages. £13.9: .136 pages. £4.95 .83.9: .84 pages. £3.99 .£16.56 .195 pages. £8.50 
THE XTAL SET SOCIETY NEWSLETTER Volume 2. Phil Anderson WOXI THE CRYSTAL SET HANDBOOK & VOL. 3 XTAL NEWSLETTER. Phil Anders THE XTAL SET SOCIETY NEWSLETTER Volume 4. Phil Anderson WOXI THE CRYSTAL SET HANDBOOK & VOL. 5 XTAL NEWSLETTER. Phil Anders CRYSTAL RADIO HISTORY, FUNDAMENTALS AND DESIGN. P. A. Kinzie THOSE GREAT OLD HANDBOOK RECEIVERS (1929 + 1934) WISION BY RADIO (1925) (Jenkin) WIRELESS FOR THE WARRIOR VOL 1 Wireless Sets No. 1-88. Louis Meulst MAPS AND LOG BOOKS AMATEUR RADIO LOGBOOK (RSGB). NORTH ATLANTIC ROUTE CHART.	\$6.50 \$6.50 \$6.50 \$6.50 \$6.50 \$6.50 \$6.50 \$6.50 \$140 pages \$6.95 \$140 pages \$7.85 \$127.50	PRACTICAL ELECTRONICS HANDBOOK. lan Sinclair. PRACTICAL OSCILLATOR CIRCUITS BP393. A. Flind. PREAMPLIFIER & FILTER CIRCUITS BP309. R. A Penfold. TEST EQUIPMENT CONSTRUCTION BP248. R. A.Penfold. THE ART OF SOLDERING. BP324. R. Brewster. UNDERSTANDING BASIC ELECTRONICS (ARRL). WIFB'S DESIGN NOTEBOOK (ARRL). Doug DeMAW WIFB.  DATA ARRL ELECTRONICS DATA BOOK. Doug DeMaw WIFB. ELECTRONIC HOBBYIST DATA BOOK. BP396. R. A. Penfold. PRACTICAL ELECTRONICS CALCULATIONS AND FORMULAE BP53. F. A. Wilson.	
THE XTAL SET SOCIETY NEWSLETTER Volume 2. Phil Anderson WOXI THE CRYSTAL SET HANDBOOK & VOL. 3 XTAL NEWSLETTER. Phil Anders THE XTAL SET SOCIETY NEWSLETTER Volume 4. Phil Anderson WOXI THE CRYSTAL SET HANDBOOK & VOL. 5 XTAL NEWSLETTER. Phil Anders CRYSTAL RADIO HISTORY, FUNDAMENTALS AND DESIGN. P. A. Kinzie THOSE GREAT OLD HANDBOOK RECEIVERS (1929 + 1934) WISION BY RADIO (1925) (Jenkin) WIRELESS FOR THE WARRIOR VOL 1 Wireless Sets No. 1-88. Louis Meulst MAPS AND LOG BOOKS AMATEUR RADIO LOGBOOK (RSGB). WORTH ATLANTIC ROUTE CHART. QTH LOCATOR MAP OF EUROPE. NEW EDITION.	\$6.50 \$6	PRACTICAL ELECTRONICS HANDBOOK. lan Sinclair. PRACTICAL OSCILLATOR CIRCUITS BP393. A. Flind. PREAMPLIFIER & FILTER CIRCUITS BP399. R. A. Penfold. TEST EQUIPMENT CONSTRUCTION BP248. R.A.Penfold. THE ART OF SOLDERING. BP324. R. Brewster. UNDERSTANDING BASIC ELECTRONICS (ARRL). WIFB'S DESIGN NOTEBOOK (ARRL). Doug DeMAW WIFB.  DATA ARRL ELECTRONICS DATA BOOK. Doug DeMaw WIFB. ELECTRONIC HOBBYIST DATA BOOK. BP396. R. A. Penfold. PRACTICAL ELECTRONICS CALCULATIONS AND FORMULAE BP53.	.439 pages. £13.95 .136 pages. £4.95 .83.95 .104 pages. £3.95 .84 pages. £3.95 .£16.56 .195 pages. £8.56 .260 pages. £8.95 .242 pages. £3.95 .242 pages. £3.95 .242 pages. £3.95
THE XTAL SET SOCIETY NEWSLETTER Volume 2. Phil Anderson WOXI THE CRYSTAL SET HANDBOOK & VOL. 3 XTAL NEWSLETTER Phil Anders THE XTAL SET SOCIETY NEWSLETTER Volume 4. Phil Anderson WOXI THE CRYSTAL SET HANDBOOK & VOL. 5 XTAL NEWSLETTER. Phil Anders CRYSTAL RADIO HISTORY, FUNDAMENTALS AND DESIGN. P. A. KINZIE THOSE GREAT OLD HANDBOOK RECEIVERS (1929 + 1934) VISION BY RADIO (1925) (Jenkin) WIRELESS FOR THE WARRIOR VOL 1 Wireless Sets No. 1-88. Louis Mculst MAPS AND LOG BOOKS AMATEUR RADIO LOGBOOK (RSGB). NORTH ATLANTIC ROUTE CHART. OUTH LOCATOR MAP OF FUROPE. NEW EDITION. RADIO AMATEURS MAP OF THE WORLD. NEW EDITION RADIO AMATEURS WORLD ATLAS	\$6.50 \$6.50 \$6.50 \$6.50 \$6.50 \$6.50 \$6.50 \$94 pages. \$6.95 \$140 pages. \$7.85 \$140 pages. \$7.85 \$140 pages. \$7.85 \$140 pages. \$7.50 \$100 x 680mm. \$7.00 \$180 pages. \$7.50	PRACTICAL ELECTRONICS HANDBOOK. lan Sinclair. PRACTICAL OSCILLATOR CIRCUITS BP393. A. Flind. PREAMPLIFIER & FILTER CIRCUITS BP309. R. A. Penfold. TEST EQUIPMENT CONSTRUCTION BP248. R.A.Penfold. THE ART OF SOLDERING. BP324. R. Brewster. UNDERSTANDING BASIC ELECTRONICS (ARRL). WIFB'S DESIGN NOTEBOOK (ARRL). Doug DeMaw WIFB.  DATA ARRL ELECTRONICS DATA BOOK. Doug DeMaw WIFB. ELECTRONIC HOBBYIST DATA BOOK. BP396. R. A. Penfold. PRACTICAL ELECTRONICS CALCULATIONS AND FORMULAE BP53. F. A. Wilson. PRACTICAL ELECTRONIC DESIGN DATA BP316. Owen Bishop. RADIO AMATEUR AND LISTENER'S DATA HANDBOOK. Steve Money. 2. RADIO DATA REFERENCE BOOK (RSGB) 6th Edition.	.439 pages. £13.9: .136 pages. £4.95 .136 pages. £4.95 .104 pages. £3.99 .84 pages. £3.99 .86 pages. £8.50 .195 pages. £8.50 .260 pages. £8.99 .242 pages. £3.99 .327 pages. £3.99 .327 pages. £3.99 .328 pages. £15.99 .329 pages. £15.99
THE XTAL SET SOCIETY NEWSLETTER Volume 2. Phil Anderson WOXI THE CRYSTAL SET HANDBOOK & VOL. 3 XTAL NEWSLETTER. Phil Anders THE XTAL SET SOCIETY NEWSLETTER Volume 4. Phil Anderson WOXI THE CRYSTAL SET HANDBOOK & VOL. 5 XTAL NEWSLETTER. Phil Anders CRYSTAL RADIO HISTORY, FUNDAMENTALS AND DESIGN. P. A. KINZIE THOSE GREAT OLD HANDBOOK RECEIVERS (1929 + 1934) WISION BY RADIO (1925) (Jenkin) WIRELESS FOR THE WARRIOR VOI 1 Wireless Sets No. 1-88. Louis Meulst WAPS AND LOG BOOKS AMATEUR RADIO LOGBOOK (RSGB). NORTH ATLANTIC ROUTE CHART. QTH LOCATOR MAP OF FUROPE. NEW EDITION. RADIO AMATEURS WORLD ATLAS RADIO AMATEURS WORLD ATLAS RECEIVING STATION LOG BOOK (RSGB). RSGB PREFIX GUIDE 1997	\$6.50 \$6	PRACTICAL ELECTRONICS HANDBOOK. lan Sinclair. PRACTICAL OSCILLATOR CIRCUITS BP393. A. Flind. PREAMPLIFIER & FILTER CIRCUITS BP399. R. A Penfold. TEST EQUIPMENT CONSTRUCTION BP248. R.A.Penfold. THE ART OF SOLDERING. BP324. R. Brewster. UNDERSTANDING BASIC ELECTRONICS (ARRL). WIFB'S DESIGN NOTEBOOK (ARRL). Doug DeMaw WIFB.  DATA  ARRL ELECTRONICS DATA BOOK. Doug DeMaw WIFB. ELECTRONIC HOBBYIST DATA BOOK BP396. R. A. Penfold. PRACTICAL ELECTRONICS CALCULATIONS AND FORMULAE BP53. F. A. Wilson. PRACTICAL ELECTRONIC DESIGN DATA BP316. Owen Bishop. RADIO AMATEUR AND LISTENER'S DATA HANDBOOK. Steve Money. 2. RADIO DATA REFERENCE BOOK (RSGB) 6th Edition. RADIO FREQUENCY TRANSISTORS PRINCIPLES AND PRACTICAL APPLI Norm Dye & Helge Granberg.	
THE XTAL SET SOCIETY NEWSLETTER Volume 2. Phil Anderson WOXI THE CRYSTAL SET HANDBOOK & VOL. 3 XTAL NEWSLETTER Phil Anders THE XTAL SET SOCIETY NEWSLETTER Volume 4. Phil Anderson WOXI THE CRYSTAL SET HANDBOOK & VOL. 5 XTAL NEWSLETTER. Phil Anders CRYSTAL RADIO HISTORY, FUNDAMENTALS AND DESIGN. P. A. KINZIE THOSE GREAT OLD HANDBOOK RECEIVERS (1929 + 1934)	\$6.50 \$6	PRACTICAL ELECTRONICS HANDBOOK. lan Sinclair. PRACTICAL OSCILLATOR CIRCUITS BP393. A. Flind. PREAMPLIFIER & FILTER CIRCUITS BP399. R. A. Penfold. TEST EQUIPMENT CONSTRUCTION BP248. R.A.Penfold. THE ART OF SOLDERING. BP324. R. Brewster. UNDERSTANDING BASIC ELECTRONICS (ARRL). WIFB'S DESIGN NOTEBOOK (ARRL). Doug DeMaw WIFB.  DATA  ARRL ELECTRONICS DATA BOOK. Doug DeMaw WIFB. ELECTRONIC HOBBYIST DATA BOOK. BP396. R. A. Penfold. PRACTICAL ELECTRONICS CALCULATIONS AND FORMULAE BP53. F. A. Wilson. PRACTICAL ELECTRONIC DESIGN DATA BP316. Owen Bishop. RADIO AMATEUR AND LISTENER'S DATA HANDBOOK. Steve Money. 2. RADIO DATA REFERENCE BOOK (RSGB) 6th Edition. RADIO FREQUENCY TRANSISTORS PRINCIPLES AND PRACTICAL APPLI Norm Dye & Helge Granberg. SECRETS OF RF CIRCUIT DESIGN. Joseph Carr.	
THE XTAL SET SOCIETY NEWSLETTER Volume 2. Phil Anderson WOXI THE CRYSTAL SET HANDBOOK & VOL. 3 XTAL NEWSLETTER Phil Anders THE XTAL SET SOCIETY NEWSLETTER Volume 4. Phil Anderson WOXI THE CRYSTAL SET HANDBOOK & VOL. 5 XTAL NEWSLETTER. Phil Anders CRYSTAL RADIO HISTORY, FUNDAMENTALS AND DESIGN. P. A. KINZIE THOSE GREAT OLD HANDBOOK RECEIVERS (1929 + 1934)	\$6.50 \$6.50 \$6.50 \$6.50 \$6.50 \$6.50 \$6.50 \$6.50 \$6.50 \$9.4 pages. \$6.95 \$1.40 pages. \$7.85 tee \$27.50 \$3.75 \$7.40 x \$20mm. \$8.50 \$1.080 x 680mm. \$7.00 \$80 x 680mm. \$7.00 \$1.80 x 680mm. \$7.50 \$1.80 x 680mm. \$7.50	PRACTICAL ELECTRONICS HANDBOOK. lan Sinclair. PRACTICAL OSCILLATOR CIRCUITS BP393. A. Flind. PREAMPLIFIER & FILTER CIRCUITS BP399. R. A. Penfold. TEST EQUIPMENT CONSTRUCTION BP248. R.A.Penfold. THE ART OF SOLDERING. BP324. R. Brewster. UNDERSTANDING BASIC ELECTRONICS (ARRL). WIFB'S DESIGN NOTEBOOK (ARRL). Doug DeMaw WIFB.  DATA  ARRL ELECTRONICS DATA BOOK. Doug DeMaw WIFB. ELECTRONIC HOBBYIST DATA BOOK. BP396. R. A. Penfold. PRACTICAL ELECTRONICS CALCULATIONS AND FORMULAE BP53. F. A. Wilson. PRACTICAL ELECTRONIC DESIGN DATA BP316. Owen Bishop. RADIO AMATEUR AND LISTENER'S DATA HANDBOOK. Steve Money. 2 RADIO DATA REFERENCE BOOK (RSGB) 6th Edition. RADIO FREQUENCY TRANSISTORS PRINCIPLES AND PRACTICAL APPLI Norm Diye & Helge Granberg. SECRETS OF RF CIRCUIT DESIGN. Joseph Carr. SOLID STATE DESIGN FOR THE RADIO AMATEUR (ARRL).	
THE XTAL SET SOCIETY NEWSLETTER Volume 2. Phil Anderson WOXI THE CRYSTAL SET HANDBOOK & VOL. 3 XTAL NEWSLETTER Phil Anders THE XTAL SET SOCIETY NEWSLETTER Volume 4. Phil Anderson WOXI THE CRYSTAL SET HANDBOOK & VOL. 5 XTAL NEWSLETTER. Phil Anders THE CRYSTAL SET HANDBOOK & VOL. 5 XTAL NEWSLETTER. Phil Anders CRYSTAL RADIO HISTORY, FUNDAMENTALS AND DESIGN. P. A. Kinzie THOSE GREAT OLD HANDBOOK RECEIVERS (1929 + 1934) WISTON BY RADIO (1925) (Jenkin) WIRELESS FOR THE WARRIOR VOL 1 Wireless Sets No. 1-88. Louis Mculst MAPS AND LOG BOOKS AMATEUR RADIO LOGBOOK (RSGB). WORTH ATLANTIC ROUTE CHART. OUTH LOCATOR MAP OF FUROPE. NEW EDITION. RADIO AMATEURS MOPLD ATLAS RECEIVING STATION LOG BOOK (RSGB). RSGB PREFIX GUIDE 1997.  MICROWAVES AN INTRODUCTION TO MICROWAVES (BP312). F. A. WI ARRL UHF/MICROWAVE EXPERIMENTER'S MANUAL Various-Authors.	\$6.50 \$6.50	PRACTICAL ELECTRONICS HANDBOOK. lan Sinclair. PRACTICAL OSCILLATOR CIRCUITS BP393. A. Flind. PREAMPLIFIER & FILTER CIRCUITS BP309. R. A. Penfold. TEST EQUIPMENT CONSTRUCTION BP248. R.A.Penfold. THE ART OF SOLDERING. BP324. R. Brewster. UNDERSTANDING BASIC ELECTRONICS (ARRL). WIFB'S DESIGN NOTEBOOK (ARRL). Doug DeMaw WIFB.  DATA  ARRL ELECTRONICS DATA BOOK. Doug DeMaw WIFB. ELECTRONIC HOBBYIST DATA BOOK. BP396. R. A. Penfold. PRACTICAL ELECTRONICS CALCULATIONS AND FORMULAE BP53. F. A. Wilson. PRACTICAL ELECTRONIC DESIGN DATA BP316. Owen Bishop. RADIO AMATEUR AND LISTENER'S DATA HANDBOOK. Steve Money. 2. RADIO DATA REFERENCE BOOK (RSGB) 6th Edition RADIO FREQUENCY TRANSISTORS PRINCIPLES AND PRACTICAL APPLI Norm Dive & Helge Granberg. SECRETS OF RF CIRCUIT DESIGN. Joseph Carr. SOLID STATE DESIGN FOR THE RADIO AMATEUR (ARRL). LES Haward WTZOL& Doug DeMaw WIFB. TOWERS INTERNATIONAL TRANSISTOR SELECTOR.	
THE XTAL SET SOCIETY NEWSLETTER Volume 2. Phil Anderson WOXI THE CRYSTAL SET HANDBOOK & VOL. 3 XTAL NEWSLETTER. Phil Anders THE XTAL SET SOCIETY NEWSLETTER Volume 4. Phil Anderson WOXI THE CRYSTAL SET HANDBOOK & VOL. 5 XTAL NEWSLETTER. Phil Anders THE CRYSTAL SET HANDBOOK & VOL. 5 XTAL NEWSLETTER. Phil Anders CRYSTAL RADIO HISTORY, FUNDAMENTALS AND DESIGN. P. A. Kinzie THOSE GREAT OLD HANDBOOK RECEIVERS (1929 + 1934) WISION BY RADIO (1925) (Jenkin) WIRELESS FOR THE WARRIOR VOI 1 Wireless Sets No. 1-88. Louis Meulst MAPS AND LOG BOOKS AMATEUR RADIO LOGBOOK (RSGB). NORTH ATLANTIC ROUTE CHART. OTH LOCATOR MAP OF FURDPE. NEW EDITION. RADIO AMATEURS MAP OF THE WORLD. NEW EDITION. RRADIO AMATEURS WORLD ATLAS RECEIVING STATION LOG BOOK (RSGB). RSGB PREFIX GUIDE 1997.  MICROWAVES AN INTRODUCTION TO MICROWAVES (BP312). F. A. WILARRI UHF/MICROWAVE S PROJECT MANUAL.  F. A. WILARRI UHF/MICROWAVES PROJECT MANUAL.	\$6.50 \$6.50	PRACTICAL ELECTRONICS HANDBOOK. lan Sinclair. PRACTICAL OSCILLATOR CIRCUITS BP393. A. Flind. PREAMPLIFIER & FILTER CIRCUITS BP399. R. A. Penfold. TEST EQUIPMENT CONSTRUCTION BP248. R.A.Penfold. THE ART OF SOLDERING. BP324. R. Brewster. UNDERSTANDING BASIC ELECTRONICS (ARRL). WIFB'S DESIGN NOTEBOOK (ARRL). Doug DeMaw WIFB.  DATA  ARRL ELECTRONICS DATA BOOK. Doug DeMaw WIFB. ELECTRONIC HOBBYIST DATA BOOK. BP396. R. A. Penfold. PRACTICAL ELECTRONICS CALCULATIONS AND FORMULAE BP53. F. A. Wilson. PRACTICAL ELECTRONIC DESIGN DATA BP316. Owen Bishop. RADIO AMATEUR AND LISTENER'S DATA HANDBOOK. Steve Money. 2	
THE XTAL SET SOCIETY NEWSLETTER Volume 2. Phil Anderson WOXI THE CRYSTAL SET HANDBOOK & VOL. 3 XTAL NEWSLETTER Phil Anders THE XTAL SET SOCIETY NEWSLETTER Volume 4. Phil Anderson WOXI THE CRYSTAL SET HANDBOOK & VOL. 5 XTAL NEWSLETTER. Phil Anders THE CRYSTAL SET HANDBOOK & VOL. 5 XTAL NEWSLETTER. Phil Anders CRYSTAL RADIO HISTORY, FUNDAMENTALS AND DESIGN. P. A. Kinzie THOSE GREAT OLD HANDBOOK RECEIVERS (1929 + 1934) WISTON BY RADIO (1925) (Jenkin) WIRELESS FOR THE WARRIOR VOI 1 Wireless Sets No. 1-88. Louis Mculst MAPS AND LOG BOOKS AMATEUR RADIO LOGBOOK (RSGB). WORTH ATLANTIC ROUTE CHART. OTH LOCATOR MAP OF FUROPE. NEW EDITION. RADIO AMATEURS MOP OF THE WORLD. NEW EDITION RADIO AMATEURS WORLD ATLAS. RECEIVING STATION LOG BOOK (RSGB). RSGB PREFIX GUIDE 1997.  MICROWAVES AN INTRODUCTION TO MICROWAVES (BP312). F. A. WIL ARRL UHF/MICROWAVE EXPERIMENTER'S MANUAL Various Authors. ARRL UHF/MICROWAVE PROJECT MANUAL RSGB MICROWAVE HANDBOOK VOLS 1, 2, 3.	\$6.50 \$6.50	PRACTICAL ELECTRONICS HANDBOOK. lan Sinclair. PRACTICAL OSCILLATOR CIRCUITS BP393. A. Find. PREAMPLIFIER & FILTER CIRCUITS BP309. R. A. Penfold. TEST EQUIPMENT CONSTRUCTION BP248. R.A.Penfold. THE ART OF SOLDERING. BP324. R. Brewster. UNDERSTANDING BASIC ELECTRONICS (ARRL). WIFB'S DESIGN NOTEBOOK (ARRL). Doug DeMaw WIFB.  DATA  ARRL ELECTRONICS DATA BOOK. Doug DeMaw WIFB. ELECTRONIC HOBBYIST DATA BOOK. BP396. R. A. Penfold. PRACTICAL ELECTRONICS CALCULATIONS AND FORMULAE BP53. F. A. Wilson. PRACTICAL ELECTRONIC DESIGN DATA BP316. Owen Bishop. RADIO AMATEUR AND LISTENER'S DATA HANDBOOK. Steve Money 2. RADIO DATA REFERENCE BOOK (RSGB) 6th Edition. RADIO FREQUENCY TRANSISTORS PRINCIPLES AND PRACTICAL APPLI Norm Dye & Helge Granberg. SECRETS OF RF CIRCUIT DESIGN. Joseph Carr. SOLID STATE DESIGN FOR THE RADIO AMATEUR (ARRL). Les Hayward WTZOL& Doug DeMaw WIFB. TOWERS INTERNATIONAL TRANSISTOR SELECTOR TOWERS INTERNATIONAL TRANSISTOR SELECTOR TRANSMITTER HUNTING - RADIO DIRECTION FINDING SIMPLIFIED. Joseph D. Moell & Thomas N. Curice.	
THE XTAL SET SOCIETY NEWSLETTER Volume 2. Phil Anderson WOXI THE CRYSTAL SET HANDBOOK & VOL. 3 XTAL NEWSLETTER Phil Anders THE XTAL SET SOCIETY NEWSLETTER Volume 4. Phil Anderson WOXI THE CRYSTAL SET HANDBOOK & VOL. 5 XTAL NEWSLETTER. Phil Anders THE CRYSTAL SET HANDBOOK & VOL. 5 XTAL NEWSLETTER. Phil Anders CRYSTAL RADIO HISTORY, FUNDAMENTALS AND DESIGN. P. A. Kinzie THOSE GREAT OLD HANDBOOK RECEIVERS (1929 + 1934) WISION BY RADIO (1925) (Jenkin) WIRELESS FOR THE WARRIOR VOI 1 Wireless Sets No. 1-88. Louis Mculst MAPS AND LOG BOOKS AMATEUR RADIO LOGBOOK (RSGB). NORTH ATLANTIC ROUTE CHART. QTH LOCATOR MAP OF FUROPE. NEW EDITION. RADIO AMATEURS MAP OF THE WORLD. NEW EDITION RADIO AMATEURS WORLD ATLAS. RECEIVING STATION LOG BOOK (RSGB). RSGB PREFIX GUIDE 1997  MICROWAVES AN INTRODUCTION TO MICROWAVES (BP312). F. A. WIL ARRL UHF/MICROWAVE EXPERIMENTER'S MANUAL Various Authors. ARRL UHF/MICROWAVE PROJECT MANUAL RSGB MICROWAVE HANDBOOK VOLS 1, 2, 3.  MORSE MORSE CODE FOR RADIO AMATEURS (RSGB)	\$6.50 \$6.50	PRACTICAL ELECTRONICS HANDBOOK. lan Sinclair. PRACTICAL OSCILLATOR CIRCUITS BP393. A Flind. PREAMPLIFIER & FILTER CIRCUITS BP399. R. A Penfold. TEST EQUIPMENT CONSTRUCTION BP248. R.A.Penfold. THE ART OF SOLDERING. BP324. R. Brewster. UNDERSTANDING BASIC ELECTRONICS (ARRL). WIFB'S DESIGN NOTEBOOK (ARRL). Doug DeMaw WIFB.  DATA  ARRL ELECTRONICS DATA BOOK. Doug DeMaw WIFB. ELECTRONIC HOBBYIST DATA BOOK. BP396. R. A. Penfold. PRACTICAL ELECTRONICS CALCULATIONS AND FORMULAE BP53. F. A. Wilson. PRACTICAL ELECTRONIC DESIGN DATA BP316. Owen Bishop. RADIO AMATEUR AND LISTENER'S DATA HANDBOOK. Steve Money. 2	
THE XTAL SET SOCIETY NEWSLETTER Volume 2. Phil Anderson WOXI THE CRYSTAL SET HANDBOOK & VOL. 3 XTAL NEWSLETTER Phil Anders THE XTAL SET SOCIETY NEWSLETTER Volume 4. Phil Anderson WOXI THE CRYSTAL SET HANDBOOK & VOL. 5 XTAL NEWSLETTER. Phil Anders THE CRYSTAL SET HANDBOOK & VOL. 5 XTAL NEWSLETTER. Phil Anders CRYSTAL RADIO HISTORY, FUNDAMENTALS AND DESIGN. P. A. Kinzie THOSE GREAT OLD HANDBOOK RECEIVERS (1929 + 1934) WISION BY RADIO (1925) (Jenkin) WIRELESS FOR THE WARRIOR VOI 1 Wireless Sets No. 1-88. Louis Mculst MAPS AND LOG BOOKS AMATEUR RADIO LOGBOOK (RSGB). NORTH ATLANTIC ROUTE CHART. QTH LOCATOR MAP OF FUROPE. NEW EDITION. RADIO AMATEURS MAP OF THE WORLD. NEW EDITION RADIO AMATEURS WORLD ATLAS. RECEIVING STATION LOG BOOK (RSGB). RSGB PREFIX GUIDE 1997  MICROWAVES AN INTRODUCTION TO MICROWAVES (BP312). F. A. WIL ARRL UHF/MICROWAVE EXPERIMENTER'S MANUAL Various Authors. ARRL UHF/MICROWAVE PROJECT MANUAL RSGB MICROWAVE HANDBOOK VOLS 1, 2, 3.  MORSE MORSE CODE FOR RADIO AMATEURS (RSGB)	\$6.50 \$6.50	PRACTICAL ELECTRONICS HANDBOOK. lan Sinclair. PRACTICAL OSCILLATOR CIRCUITS BP393. A. Flind. PREAMPLIFIER & FILTER CIRCUITS BP399. R. A. Penfold. TEST EQUIPMENT CONSTRUCTION BP248. R.A.Penfold. THE ART OF SOLDERING. BP324. R. Brewster. UNDERSTANDING BASIC ELECTRONICS (ARRL). WIFB'S DESIGN NOTEBOOK (ARRL). Doug DeMaw WIFB.  DATA  ARRL ELECTRONICS DATA BOOK. Doug DeMaw WIFB. ELECTRONIC HOBBYIST DATA BOOK. BP396. R. A. Penfold. PRACTICAL ELECTRONICS CALCULATIONS AND FORMULAE BP53. F. A. Wilson. PRACTICAL ELECTRONIC DESIGN DATA BP316. Owen Bishop. RADIO AMATEUR AND LISTENER'S DATA HANDBOOK. Steve Money. 2. RADIO DATA REFERENCE BOOK (RSGB) 6th Edition. RADIO FREQUENCY TRANSISTORS PRINCIPLES AND PRACTICAL APPLINORD DVe & Helge Granberg. SECRETS OF RF CIRCUIT DESIGN. Joseph Carr. SOLID STATE DESIGN FOR THE RADIO AMATEUR (ARRL). LES Hayward WTZOL& Doug DeMaw WIFB. TOWERS INTERNATIONAL TRANSISTOR SELECTOR TOWERS INTERNATIONAL TRANSISTOR SELECTOR TOWERS INTERNATIONAL TRANSISTOR SELECTOR TOWERS INTERNATIONAL MOSPOWER & OTHER FET SELECTOR TRANSMITTER HUNTING - RADIO DIRECTION FINDING SIMPLIFIED. Joseph D. Moell & Thomas N. Curice. TRANSISTOR DATA TABLES (BP401).  PROJECTS	
THE XTAL SET SOCIETY NEWSLETTER Volume 2. Phil Anderson WOXI THE CRYSTAL SET HANDBOOK & VOL. 3 XTAL NEWSLETTER Phil Anders THE XTAL SET SOCIETY NEWSLETTER Volume 4. Phil Anderson WOXI THE CRYSTAL SET HANDBOOK & VOL. 5 XTAL NEWSLETTER. Phil Anders CRYSTAL SET HANDBOOK & VOL. 5 XTAL NEWSLETTER. Phil Anders CRYSTAL RADIO HISTORY, FUNDAMENTALS AND DESIGN. P. A. KINZIE THOSE GREAT OLD HANDBOOK RECEIVERS (1929 + 1934) WISTON BY RADIO (1925) (Jenkin) WIRELESS FOR THE WARRIOR VOL 1 Wireless Sets No. 1-88. Louis Mculst MAPS AND LOG BOOKS AMATEUR RADIO LOGBOOK (RSGB). NORTH ATLANTIC ROUTE CHART. OUTH LOCATOR MAP OF FUROPE. NEW EDITION RADIO AMATEURS WAP OF THE WORLD. NEW EDITION RADIO AMATEURS WORLD ATLAS RECEIVING STATION LOG BOOK (RSGB). RSGB PREFIX GUIDE 1997  MICROWAVES AN INTRODUCTION TO MICROWAVES (BP312). F. A. WILL ARRL UHF/MICROWAVE EXPERIMENTER'S MANUAL Various Authors ARRL UHF/MICROWAVE PROJECT MANUAL RSGB MICROWAVE HANDBOOK VOLS 1, 2, 3.  MORSE MORSE CODE FOR RADIO AMATEURS (RSGB) SECRETS OF LEARNING MORSE CODE. Mark Francis	\$6.50 \$6.50	PRACTICAL ELECTRONICS HANDBOOK. lan Sinclair. PRACTICAL OSCILLATOR CIRCUITS BP393. A. Flind. PREAMPLIFIER & FILTER CIRCUITS BP393. A. Flind. PREAMPLIFIER & FILTER CIRCUITS BP309. R. A. Penfold. TEST EQUIPMENT CONSTRUCTION BP248. R.A Penfold. THE ART OF SOLDERING. BP324. R. Brewster. UNDERSTANDING BASIC ELECTRONICS (ARRL). WIFB'S DESIGN NOTEBOOK (ARRL). Doug DeMaw WIFB.  DATA  ARRL ELECTRONICS DATA BOOK. Doug DeMaw WIFB. ELECTRONIC HOBBYIST DATA BOOK BP396. R. A. Penfold PRACTICAL ELECTRONICS CALCULATIONS AND FORMULAE BP53. F. A. Wilson. PRACTICAL ELECTRONIC DESIGN DATA BP316. Owen Bishop. RADIO AMATEUR AND LISTENER'S DATA HANDBOOK. Steve Money. 2 RADIO DATA REFERENCE BOOK (RSGB) 6th Edition. RADIO FREQUENCY TRANSISTORS PRINCIPLES AND PRACTICAL APPLI Norm Dive & Helge Granberg. SECRETS OF RF CIRCUIT DESIGN. Joseph Carr. SOLID STATE DESIGN FOR THE RADIO AMATEUR (ARRL). Les Haward WTZOI & Doug DeMaw WIFB. TOWERS INTERNATIONAL TRANSISTOR SELECTOR TOWERS INTERNATIONAL TRANSISTOR SELECTOR TOWERS INTERNATIONAL MOSPOWER & OTHER FET SELECTOR TOWERS INTERNATIONAL MOSPOWER & OTHER FET SELECTOR TRANSMITTER HUNTING - RADIO DIRECTION FINDING SIMPLIFIED. Joseph D. Moell & Thomas N. Curice. TRANSISTOR DATA TABLES (BP401).  PROJECTS COIL DESIGN AND CONSTRUCTION MANUAL BP160. B.B. Babani.	
THE XTAL SET SOCIETY NEWSLETTER Volume 2. Phil Anderson WOXI THE CRYSTAL SET HANDBOOK & VOL. 3 XTAL NEWSLETTER Phil Anders THE XTAL SET SOCIETY NEWSLETTER Volume 4. Phil Anderson WOXI THE CRYSTAL SET HANDBOOK & VOL. 5 XTAL NEWSLETTER. Phil Anders THE CRYSTAL SET HANDBOOK & VOL. 5 XTAL NEWSLETTER. Phil Anders CRYSTAL RADIO HISTORY, FUNDAMENTALS AND DESIGN. P. A. KINZIE THOSE GREAT OLD HANDBOOK RECEIVERS (1929 + 1934) WISTON BY RADIO (1925) (Jenkin) WIRELESS FOR THE WARRIOR VOL 1 Wireless Sets No. 1-88. Louis Mculst MAPS AND LOG BOOKS AMATEUR RADIO LOGBOOK (RSGB). WORTH ATLANTIC ROUTE CHART. OUTH LOCATOR MAP OF FUROPE. NEW EDITION. RADIO AMATEURS MAP OF THE WORLD. NEW EDITION RADIO AMATEURS WORLD ATLAS RECEIVING STATION LOG BOOK (RSGB). RSGB PREFIX GUIDE 1997.  MICROWAVES AN INTRODUCTION TO MICROWAVES (BP312). F. A. WILL ARRL UHFMICROWAVE EXPERIMENTER'S MANUAL Various Authors. ARRL UHFMICROWAVE PROJECT MANUAL RSGB MICROWAVE HANDBOOK VOLS 1, 2, 3.  MORSE MORSE CODE FOR RADIO AMATEURS (RSGB) SECRETS OF LEARNING MORSE CODE. Mark Francis  OPERATING AND HANDBOOKS AMATEUR RADIO OPERATING MANUAL (RSGB). Ray Eckersley G4FTJ.	\$6.50 \$6.50	PRACTICAL ELECTRONICS HANDBOOK. lan Sinclair. PRACTICAL OSCILLATOR CIRCUITS BP393. A. Find. PREAMPLIFIER & FILTER CIRCUITS BP309. R. A. Penfold. TEST EQUIPMENT CONSTRUCTION BP248. R.A.Penfold. THE ART OF SOLDERING. BP324. R. Brewster. UNDERSTANDING BASIC ELECTRONICS (ARRL). WIFB'S DESIGN NOTEBOOK (ARRL). Doug DeMaw WIFB.  DATA  ARRL ELECTRONICS DATA BOOK. Doug DeMaw WIFB. ELECTRONIC HOBBYIST DATA BOOK. BP396. R. A. Penfold. PRACTICAL ELECTRONICS CALCULATIONS AND FORMULAE BP53. F. A. Wilson. PRACTICAL ELECTRONIC DESIGN DATA BP316. Owen Bishop. RADIO AMATEUR AND LISTENER'S DATA HANDBOOK. Steve Money. 2. RADIO DATA REFERENCE BOOK (RSGB) 6th Edition. RADIO FREQUENCY TRANSISTORS PRINCIPLES AND PRACTICAL APPLI Norm Dye & Helge Granberg. SECRETS OF RF CIRCUIT DESIGN. Joseph Carr. SOLID STATE DESIGN FOR THE RADIO AMATEUR (ARRL). Les Hayward WTZOL& Doug DeMaw WIFB. TOWERS INTERNATIONAL TRANSISTOR SELECTOR. TOWERS INTERNATIONAL TRANSISTOR SELECTOR. TRANSMITTER HUNTING - RADIO DIRECTION FINDING SIMPLIFIED. JOSEPH D. Moell & Thomas N. Curice. TRANSISTOR DATA TABLES (BP401).  PROJECTS COIL DESIGN AND CONSTRUCTION MANUAL BP160. B.B. Babani. HOW TO DESIGN AND MAKE YOUR OWN PCBs BP121. R. A. Penfold. MORE ADVANCED POWER SUPPLY PROJECTS BP192. R. A. Penfold.	
THE XTAL SET SOCIETY NEWSLETTER Volume 2. Phil Anderson WOXI THE CRYSTAL SET HANDBOOK & VOL. 3 XTAL NEWSLETTER Phil Anders THE XTAL SET SOCIETY NEWSLETTER Volume 4. Phil Anderson WOXI THE CRYSTAL SET HANDBOOK & VOL. 5 XTAL NEWSLETTER. Phil Anders THOSE GREAT OLD HANDBOOK & VOL. 5 XTAL NEWSLETTER. Phil Anders THOSE GREAT OLD HANDBOOK RECEIVERS (1929 + 1934) VISION BY RADIG (1925) (Jenkin) WIRELESS FOR THE WARRIOR Vol 1 Wireless Sets No. 1-88. Louis Meulst MAPS AND LOG BOOKS AMATEUR RADIO LOGBOOK (RSGB). WOORTH ATLANTIC ROUTE CHART. ORTH LOCATOR MAP OF FUROPE. NEW EDITION. RADIO AMATEURS WORLD ATLAS RECEIVING STATION LOG BOOK (RSGB). RSGB PREFIX GUIDE 1997  MICROWAVES AN INTRODUCTION TO MICROWAVES (BP312). P. A. WI ARRL UHF/MICROWAVE SPERIMENTER'S MANUAL. Various Authors. ARRL UHF/MICROWAVE PROJECT MANUAL RSGB MICROWAVE HANDBOOK VOLS 1, 2, 3.  MORSE MORSE CODE FOR RADIO AMATEURS (RSGB) SECRETS OF LEARNING MORSE CODE. Mark Francis  OPERATING AND HANDBOOKS AMATEUR RADIO OPERATING MANUAL (RSGB). Ray Eckersley G4FTJ.  ARRL HANDBOOK 1997 ON CD ROM	\$6.50 \$6.50	PRACTICAL ELECTRONICS HANDBOOK. lan Sinclair. PRACTICAL OSCILLATOR CIRCUITS BP393. A. Find. PREAMPLIFIER & FILTER CIRCUITS BP399. R. A. Penfold. TEST EQUIPMENT CONSTRUCTION BP248. R.A. Penfold. THE ART OF SOLDERING. BP324. R. Brewster. UNDERSTANDING BASIC ELECTRONICS (ARRL). WIFB'S DESIGN NOTEBOOK (ARRL). Doug DeMaw WIFB.  DATA  ARRL ELECTRONICS DATA BOOK. Doug DeMaw WIFB. ELECTRONIC HOBBYIST DATA BOOK. BP396. R. A. Penfold. PRACTICAL ELECTRONICS CALCULATIONS AND FORMULAE BP53. F. A. Wilson. PRACTICAL ELECTRONIC DESIGN DATA BP316. Owen Bishop. RADIO AMATEUR AND LISTENER'S DATA HANDBOOK. Steve Money. 2. RADIO DATA REFERENCE BOOK (RSGB) 6th Edition. RADIO FREQUENCY TRANSISTORS PRINCIPLES AND PRACTICAL APPLI Norm Dye & Helge Granberg. SECRETS OF FC CIRCUIT DESIGN. Joseph Carr. SOLID STATE DESIGN FOR THE RADIO AMATEUR (ARRL). Les Hayward WTZOI & Doug DeMaw WIFB. TOWERS INTERNATIONAL TRANSISTOR SELECTOR. TOWERS INTERNATIONAL TRANSISTOR SELECTOR. TOWERS INTERNATIONAL TRANSISTOR SELECTOR. TOWERS INTERNATIONAL TRANSISTOR FELECTOR. TRANSMITTER HUNTING - RADIO DIRECTION FINDING SIMPLIFIED. Joseph D. Moell & Thomas N. Curice. TRANSISTOR DATA TABLES (BP401).  PROJECTS COIL DESIGN AND CONSTRUCTION MANUAL BP160. B.B. Babani. HOW TO DESIGN AND MAKE YOUR OWN PCBs BP121. R. A. Penfold. MORE ADVANCED POWER SUPPLY PROJECTS BP192. R. A. Penfold. PROJECTS FOR RADIO AMATEURS AND SWLS BP304. R. A. Penfold.	
THE XTAL SET SOCIETY NEWSLETTER Volume 2. Phil Anderson WOXI THE CRYSTAL SET HANDBOOK & VOL. 3 XTAL NEWSLETTER Phil Anders THE XTAL SET SOCIETY NEWSLETTER Volume 4. Phil Anderson WOXI THE CRYSTAL SET HANDBOOK & VOL. 5 XTAL NEWSLETTER. Phil Anders TRYSTAL SET HANDBOOK & VOL. 5 XTAL NEWSLETTER. Phil Anders THOSE GREAT OLD HANDBOOK RECEIVERS (1929 + 1934) TISION BY RADIO (1925) (Jenkin) TISION BY RADIO LOGBOOK (TSGB) TISION BY RADIO LOGBOOK (TSGB) TISION BY RADIO AMATEURS WORLD ATLAS TISION BY RADIO AMATEURS WORLD ATLAS TISION BY RADIO TO MICROWAVES (BP312) TISION BY RADIO TO MICROWAVES (BP312) TISION BY RADIO TO MICROWAVES (BP312) TISION BY RADIO AMATEURS (TSGB) TISION BY THE WORLD TO TO MICROWAVES (BP312) TISION BY THE WORLD TO TO MICROWAVES (BP312) TISION BY THE WORLD TO TO TO MICROWAVES (BP312) TISION BY THE WORLD TO	\$6.50 \$6.50 \$6.50 \$6.50 \$6.50 \$6.50 \$6.50 \$6.50 \$6.50 \$6.50 \$94 pages. \$6.50 \$94 pages. \$6.50 \$94 pages. \$7.85 \$140 pages. \$7.85 \$140 pages. \$7.85 \$140 pages. \$7.85 \$150 \$180 x 680mm. \$7.00 \$18 pages. \$7.50 \$3.75 \$5.75 \$150 \$150 \$134 pages. \$1.50 \$150 \$150 \$150 \$150 \$150 \$150 \$150 \$1	PRACTICAL ELECTRONICS HANDBOOK. lan Sinclair. PRACTICAL OSCILLATOR CIRCUITS BP393. A. Find. PREAMPLIFIER & FILTER CIRCUITS BP309. R. A. Penfold. TEST EQUIPMENT CONSTRUCTION BP248. R.A.Penfold. THE ART OF SOLDERING. BP324. R. Brewster. UNDERSTANDING BASIC ELECTRONICS (ARRL). WIFB'S DESIGN NOTEBOOK (ARRL). Doug DeMaw WIFB.  DATA  ARRL ELECTRONICS DATA BOOK. Doug DeMaw WIFB. ELECTRONIC HOBBYIST DATA BOOK. BP396. R. A. Penfold. PRACTICAL ELECTRONICS CALCULATIONS AND FORMULAE BP53. F. A. Wilson. PRACTICAL ELECTRONIC DESIGN DATA BP316. Owen Bishop. RADIO AMATEUR AND LISTENER'S DATA HANDBOOK. Steve Money. 2. RADIO DATA REFERENCE BOOK (RSGB) 6th Edition. RADIO FREQUENCY TRANSISTORS PRINCIPLES AND PRACTICAL APPLI Norm Dye & Helge Granberg. SECRETS OF RF CIRCUIT DESIGN. Joseph Carr. SOLID STATE DESIGN FOR THE RADIO AMATEUR (ARRL). Les Hayward WTZOL& Doug DeMaw WIFB. TOWERS INTERNATIONAL TRANSISTOR SELECTOR. TOWERS INTERNATIONAL TRANSISTOR SELECTOR. TRANSMITTER HUNTING - RADIO DIRECTION FINDING SIMPLIFIED. JOSEPH D. Moell & Thomas N. Curice. TRANSISTOR DATA TABLES (BP401).  PROJECTS COIL DESIGN AND CONSTRUCTION MANUAL BP160. B.B. Babani. HOW TO DESIGN AND MAKE YOUR OWN PCBs BP121. R. A. Penfold. MORE ADVANCED POWER SUPPLY PROJECTS BP192. R. A. Penfold.	
THE XTAL SET SOCIETY NEWSLETTER Volume 2. Phil Anderson WOXI THE CRYSTAL SET HANDBOOK & VOL. 3 XTAL NEWSLETTER Phil Anders THE XTAL SET SOCIETY NEWSLETTER Volume 4. Phil Anderson WOXI THE CRYSTAL SET HANDBOOK & VOL. 5 XTAL NEWSLETTER. Phil Anders THE CRYSTAL SET HANDBOOK & VOL. 5 XTAL NEWSLETTER. Phil Anders CRYSTAL RADIO HISTORY, FUNDAMENTALS AND DESIGN. P. A. KINZIE THOSE GREAT OLD HANDBOOK RECEIVERS (1929 + 1934) WISTON BY RADIO (1925) (Jenkin) WIRFLESS FOR THE WARRIOR VOI 1 Wireless Sets No. 1-88. Louis Mculst WAPS AND LOG BOOKS AMATEUR RADIO LOGBOOK (RSGB). WORTH ATLANTIC ROUTE CHART. OUTH LOCATOR MAP OF EUROPE. NEW EDITION. RADIO AMATEURS WAP OFT HE WORLD. NEW EDITION. RADIO AMATEURS WORLD ATLAS RECEIVING STATION LOG BOOK (RSGB). RSGB PREFIX GUIDE 1997.  MICROWAVES AN INTRODUCTION TO MICROWAVES (BP312).  F. A. WI ARRL UHF/MICROWAVE EXPERIMENTER'S MANUAL Various Authors. ARRL UHF/MICROWAVE HANDBOOK VOIS 1, 2, 3.  MORSE  MORSE MORSE CODE FOR RADIO AMATEURS (RSGB) SECRETS OF LEARNING MORSE CODE. Mark Francis  OPERATING AND HANDBOOKS  AMATEUR RADIO OPERATING MANUAL (RSGB). Ray Eckersley G4FTJ.  ARRL OPERATING MANUAL 1997. BASIC RADIO & ELECTRONIC CALCULATIONS (using the Casio scientific calculator). Ray Petri GOOAT.	\$6.50 \$6.50 \$6.50 \$6.50 \$6.50 \$6.50 \$6.50 \$6.50 \$6.50 \$6.50 \$94 pages. \$6.50 \$6.50 \$94 pages. \$6.95 \$140 pages. \$7.85 \$180 pages. \$7.50 \$180 pages. \$7.50 \$180 pages. \$7.50 \$180 pages. \$1.50 \$1.50 \$1.50 \$1.50 \$1.50 \$1.50 \$1.50 \$1.50	PRACTICAL ELECTRONICS HANDBOOK. lan Sinclair. PRACTICAL OSCILLATOR CIRCUITS BP393. A. Find. PREAMPLIFIER & FILTER CIRCUITS BP309. R. A. Penfold. TEST EQUIPMENT CONSTRUCTION BP248. R.A.Penfold. THE ART OF SOLDERING. BP324. R. Brewster. UNDERSTANDING BASIC ELECTRONICS (ARRL). WIFB'S DESIGN NOTEBOOK (ARRL). Doug DeMaw WIFB.  DATA  ARRL ELECTRONICS DATA BOOK. Doug DeMaw WIFB. ELECTRONIC HOBBYIST DATA BOOK. BP396. R. A. Penfold. PRACTICAL ELECTRONICS CALCULATIONS AND FORMULAE BP53. F. A. Wilson. PRACTICAL ELECTRONIC DESIGN DATA BP316. Owen Bishop. RADIO AMATEUR AND LISTENER'S DATA HANDBOOK. Steve Money. 2. RADIO DATA REFERENCE BOOK (RSGB) 6th Edition. RADIO FREQUENCY TRANSISTORS PRINCIPLES AND PRACTICAL APPLI Norm Dye & Helge Granberg. SECRETS OF RF CIRCUIT DESIGN. Joseph Carr. SOLID STATE DESIGN FOR THE RADIO AMATEUR (ARRL). Les Hayward WTZOL& Doug DeMaw WIFB. TOWERS INTERNATIONAL TRANSISTOR SELECTOR. TRANSMITTER HUNTING - RADIO DIRECTION FINDING SIMPLIFIED. JOSEPH D. Moell & Thomas N. Curice. TRANSISTOR DATA TABLES (BP401).  PROJECTS  COIL DESIGN AND CONSTRUCTION MANUAL BP160. B.B. Babani. HOW TO DESIGN AND MAKE YOUR OWN PCBs BP121. R. A. Penfold. MORE ADVANCED POWER SUPPLY PROJECTS BP192. R. A. Penfold. SHORT WAVE SUPERHET RECEIVER CONSTRUCTION BP276 R.A. Penfold. SHORT WAVE SUPERHET RECEIVER CONSTRUCTION BP276 R.A. Penfold. SIMPLE SHORT WAVE RECEIVER CONSTRUCTION BP275 R. A. Penfold.	
THE XTAL SET SOCIETY NEWSLETTER Volume 2. Phil Anderson WOXI THE CRYSTAL SET HANDBOOK & VOL. 3 XTAL NEWSLETTER Phil Anders THE XTAL SET SOCIETY NEWSLETTER Volume 4. Phil Anderson WOXI THE CRYSTAL SET HANDBOOK & VOL. 5 XTAL NEWSLETTER. Phil Anders THOSE GREAT OLD HANDBOOK & VOL. 5 XTAL NEWSLETTER. Phil Anders CRYSTAL RADIO HISTORY, FUNDAMENTALS AND DESIGN. P. A. KINZIE THOSE GREAT OLD HANDBOOK RECEIVERS (1929 + 1934) VISION BY RADIG (1925) (Jenkin) WIRELESS FOR THE WARRIOR VOL 1 Wireless Sets No. 1-88. Louis Meulst MAPS AND LOG BOOKS AMATEUR RADIO LOGBOOK (RSGB). WORTH ATLANTIC ROUTE CHART. OTH LOCATOR MAP OF FUROPE. NEW EDITION. RRADIO AMATEURS WORLD ATLAS RECEIVING STATION LOG BOOK (RSGB). RSGB PREFIX GUIDE 1997  MICROWAVES AN INTRODUCTION TO MICROWAVES (BP312). RRSGB MICROWAVE HANDBOOK VOLS 1, 2, 3.  MORSE MORSE CODE FOR RADIO AMATEURS (RSGB) SECRETS OF LEARNING MORSE CODE. Mark Francis  OPERATING AND HANDBOOKS AMATEUR RADIO OPERATING MANUAL (RSGB). Ray Eckersley G4FTJ. ARRL HANDBOOK 1997 ON CD ROM ARRL OPERATING MANUAL 1997. BASIC RADIO & ELECTRONIC CALCULATIONS (USING the Casio scientific calculator). Ray Petri GOOAT. COMPLETE DX'ER. Bob Locher. HAM RADIO MADE EASY (ARRL). Steve Ford.	\$6.50 \$6.50	PRACTICAL ELECTRONICS HANDBOOK. lan Sinclair. PRACTICAL OSCILLATOR CIRCUITS BP393. A. Find. PREAMPLIFIER & FILTER CIRCUITS BP399. R. A. Penfold. TEST EQUIPMENT CONSTRUCTION BP248. R.A. Penfold. THE ART OF SOLDERING. BP324. R. Brewster. UNDERSTANDING BASIC ELECTRONICS (ARRL). WIFB'S DESIGN NOTEBOOK (ARRL). Doug DeMaw WIFB.  DATA  ARRL ELECTRONICS DATA BOOK. Doug DeMaw WIFB. ELECTRONIC HOBBYIST DATA BOOK. BP396. R. A. Penfold. PRACTICAL ELECTRONICS CALCULATIONS AND FORMULAE BP53. F. A. Wilson. PRACTICAL ELECTRONIC DESIGN DATA BP316. Owen Bishop. RADIO AMATEUR AND LISTENER'S DATA HANDBOOK. Steve Money. 2. RADIO DATA REFERENCE BOOK (RSGB) 6th Edition. RADIO FREQUENCY TRANSISTORS PRINCIPLES AND PRACTICAL APPLI Norm Dye & Helge Granberg. SECRETS OF R CIRCUIT DESIGN. Joseph Carr. SOLID STATE DESIGN FOR THE RADIO AMATEUR (ARRL). Les Hayward WTZOL& Doug DeMaw WIFB. TOWERS INTERNATIONAL TRANSISTOR SELECTOR. TRANSMITTER HUNTING - RADIO DIRECTION FINDING SIMPLIFIED. Joseph D. Moell & Thomas N. Curice. TRANSISTOR DATA TABLES (BP401).  PROJECTS COIL DESIGN AND CONSTRUCTION MANUAL BP160. B.B. Babani. HOW TO DESIGN AND MAKE YOUR OWN PCBs BP121. R. A. Penfold. MORE ADVANCED POWER SUPPLY PROJECTS BP192. R. A. Penfold. SHORT WAVE SUPERHET RECEIVER CONSTRUCTION BP276 R.A. Penfold. SHORT WAVE SUPERHET RECEIVER CONSTRUCTION BP275 R. A. Penfold. SIMPLE SHORT WAVE RECEIVER CONSTRUCTION BP275 R. A. Penfold.  VALVES/TUBES ELECTRON TUBE LOCATOR. George H. Fathauer.	.439 pages. £13.95 .136 pages. £4.95 .136 pages. £4.95 .104 pages. £3.99 .816.50 .195 pages. £8.50 .260 pages. £8.50 .242 pages. £3.95 .242 pages. £3.95 .242 pages. £19.95 .252 pages. £10.25 CATIONS .235 pages. £19.95 .405 pages. £19.95 .405 pages. £2.95 .110 pages. £2.95 .110 pages. £2.95 .1178 pages. £2.95 .1166 pages. £2.95 .1188 pages. £2.95 .1198 pages. £2.95
THE XTAL SET SOCIETY NEWSLETTER Volume 2. Phil Anderson WOXI THE CRYSTAL SET HANDBOOK & VOL. 3 XTAL NEWSLETTER Phil Anders THE XTAL SET SOCIETY NEWSLETTER Volume 4. Phil Anderson WOXI THE CRYSTAL SET HANDBOOK & VOL. 5 XTAL NEWSLETTER. Phil Anders CRYSTAL RADIO HISTORY, FUNDAMENTALS AND DESIGN. P. A. KINZIE THOSE GREAT OLD HANDBOOK RECEIVERS (1929 + 1934) VISION BY RADIO (1925) (Jenkin) WIRELESS FOR THE WARRIOR VOL 1 Wireless Sets No. 1-88. Louis Mculst MAPS AND LOG BOOKS AMATEUR RADIO LOGBOOK (RSGB). NORTH ATLANTIC ROUTE CHART. QUTH LOCATOR MAP OF FUROPE. NEW EDITION RADIO AMATEURS WORLD ATLAS RECEIVING STATION LOG BOOK (RSGB). RSGB PREFIX GUIDE 1997  MICROWAVES AN INTRODUCTION TO MICROWAVES (BP312). RSGB PREFIX GUIDE 1997  MICROWAVES AN INTRODUCTION TO MICROWAVES (BP312). F. A. WILLIAMS RARL UHF/MICROWAVE EXPERIMENTER'S MANUAL Various Authors ARRL UHF/MICROWAVE HANDBOOK VOLS 1, 2, 3.  MORSE MORSE CODE FOR RADIO AMATEURS (RSGB) SECRETS OF LEARNING MORSE CODE. Mark Francis  OPERATING AND HANDBOOKS AMATEUR RADIO OPERATING MANUAL (RSGB). Ray Eckersley G4FTJ. ARRL HANDBOOK 1997 ON CD ROM BASIC RADIO & ELECTRONIC CALCULATIONS (using the Casio scientific calculator). Ray Petri GOOAT. COMPILETE DX'ER. Bob Locher. HINTS AND KINKS FOR THE RADIO AMATEUR.	\$6.50 \$6.50 \$6.50 \$6.50 \$6.50 \$6.50 \$6.50 \$6.50 \$6.50 \$6.50 \$6.50 \$6.50 \$6.50 \$6.50 \$6.50 \$6.50 \$94 pages. \$6.50 \$94 pages. \$7.85 \$140 pages. \$7.85 \$140 pages. \$7.85 \$140 pages. \$7.85 \$150 \$180 x \$680mm. \$7.00 \$18 pages. \$7.50 \$3.75 \$5.75 \$150 \$134 pages. \$14.50 \$400 pages. \$14.50 \$400 pages. \$15.50 \$6.95 \$13.95 \$249 pages. \$6.95 \$16.50 \$13.95 \$204 pages. \$8.95 \$204 pages. \$8.95 \$204 pages. \$8.95 \$204 pages. \$12.50	PRACTICAL ELECTRONICS HANDBOOK. lan Sinclair. PRACTICAL OSCILLATOR CIRCUITS BP393. A. Flind. PREAMPLIFIER & FILTER CIRCUITS BP399. R. A. Penfold. TEST EQUIPMENT CONSTRUCTION BP248. R.A Penfold. THE ART OF SOLDERING. BP324. R. Brewster. UNDERSTANDING BASIC ELECTRONICS (ARRL). WIFB'S DESIGN NOTEBOOK (ARRL). Doug DeMaw WIFB.  DATA  ARRL ELECTRONICS DATA BOOK. Doug DeMaw WIFB.  ELECTRONIC HOBBYIST DATA BOOK BP396. R. A. Penfold. PRACTICAL ELECTRONICS CALCULATIONS AND FORMULAE BP53. F. A. Wilson. PRACTICAL ELECTRONIC DESIGN DATA BP316. Owen Bishop. RADIO AMATEUR AND LISTENER'S DATA HANDBOOK. Steve Money. 2. RADIO DATA REFERENCE BOOK (RSGB) 6th Edition. RADIO FREQUENCY TRANSISTORS PRINCIPLES AND PRACTICAL APPLINOMN DIP & Helge Granberg. SECRETS OF RF CIRCUIT DESIGN. Joseph Carr. SOLID STATE DESIGN FOR THE RADIO AMATEUR (ARRL). Les Hayward WTZOI & Doug DeMaw WIFB. TOWERS INTERNATIONAL TRANSISTOR SELECTOR TRANSMITTER HUNTING - RADIO DIRECTION FINDING SIMPLIFIED. Joseph D. Moell & Thomas N. Curice TRANSISTOR DATA TABLES (BP401).  PROJECTS COIL DESIGN AND CONSTRUCTION MANUAL BP160. B.B. Babani. HOW TO DESIGN AND MAKE YOUR OWN PCBs BP121. R. A. Penfold. MORE ADVANCED POWER SUPPLY PROJECTS BP192. R. A. Penfold. SHORT WAVE SUPERHET RECEIVER CONSTRUCTION BP276 R.A. Penfold. SHORT WAVE SUPERHET RECEIVER CONSTRUCTION BP275 R. A. Penfold. SHORT WAVE SUPERHET RECEIVER CONSTRUCTION BP275 R. A. Penfold.  VALVES/TUBES ELECTRON TUBE LOCATOR. George H. Fathauer. ESSENTIAL CHARACTERISTICS (TUBES & TRANSISTORS)	.439 pages. £13.95 .136 pages. £4.95 .136 pages. £4.95 .104 pages. £3.99 .£16.50 .195 pages. £8.95 .242 pages. £3.99 .242 pages. £3.99 .247 pages. £15.95 .248 pages. £19.95 .405 pages. £19.95 .406 pages. £19.95 .416 pages. £19.95 .426 pages. £24.95 .436 pages. £24.95 .446 pages. £24.95 .456 pages. £29.95 .456 pages. £29.95 .456 pages. £29.95 .456 pages. £3.95
THE XTAL SET SOCIETY NEWSLETTER Volume 2. Phil Anderson WOXI THE CRYSTAL SET HANDBOOK & VOL. 3 XTAL NEWSLETTER Phil Anderson THE XTAL SET SOCIETY NEWSLETTER Volume 4. Phil Anderson WOXI THE CRYSTAL SET HANDBOOK & VOL. 5 XTAL NEWSLETTER. Phil Anderso THE CRYSTAL SET HANDBOOK & VOL. 5 XTAL NEWSLETTER. Phil Anderso CRYSTAL RADIO HISTORY, FUNDAMENTALS AND DESIGN. P. A. KINZIE THOSE GREAT OLD HANDBOOK RECEIVERS (1929 + 1934) VISION BY RADIO (1925) (Jenkin) WIRELESS FOR THE WARRIOR VOL 1 Wireless Sets No. 1-88. Louis Mculst MAPS AND LOG BOOKS AMATEUR RADIO LOGBOOK (RSGB). NORTH ATLANTIC ROUTE CHART. QUTH LOCATOR MAP OF EUROPE. NEW EDITION RADIO AMATEURS WORLD ATLAS RECEIVING STATION LOG BOOK (RSGB). RSGB PREFIX GUIDE 1997  MICROWAVES AN INTRODUCTION TO MICROWAVES (BP312). RSGB MICROWAVE EXPERIMENTER'S MANUAL Various Authors. ARRL UHF/MICROWAVE EXPERIMENTER'S MANUAL Various Authors. ARRL UHF/MICROWAVE EXPERIMENTER'S MANUAL Various Authors. ARRL UHF/MICROWAVE HANDBOOK VOLS 1, 2, 3.  MORSE MORSE MORSE CODE FOR RADIO AMATEURS (RSGB) SECRETS OF LEARNING MORSE CODE. Mark Francis  OPERATING AND HANDBOOKS  AMATEUR RADIO OPERATING MANUAL (RSGB). Ray Eckersley G4FTJ. ARRL ANDBOOK 1997 ON CD ROM ARRL OPERATING MANUAL 1997. BASIC RADIO & ELECTRONIC CALCULATIONS (using the Casio scientific calculator). Ray Petri GOOAT. COMPLETE DX'ER. Bob Locher. HAM RADIO MADE EASY (ARRL). Steve Ford. HINTS AND KINKS FOR THE RADIO AMATEUR. Edited by Charles I. Hutchinson and David Newkirk.	\$6.50 \$6.50 \$6.50 \$6.50 \$6.50 \$6.50 \$6.50 \$6.50 \$6.50 \$6.50 \$6.50 \$6.50 \$6.50 \$94 pages. \$6.50 \$94 pages. \$7.85 \$140 pages. \$7.50 \$150 \$13.75 \$150 \$150 \$134 pages. \$1.50 \$150 \$150 \$150 \$150 \$150 \$150 \$150 \$1	PRACTICAL ELECTRONICS HANDBOOK. lan Sinclair. PRACTICAL OSCILLATOR CIRCUITS BP393. A. Find. PREAMPLIFIER & FILTER CIRCUITS BP399. R. A. Penfold. TEST EQUIPMENT CONSTRUCTION BP248. R.A. Penfold. THE ART OF SOLDERING. BP324. R. Brewster. UNDERSTANDING BASIC ELECTRONICS (ARRL). WIFB'S DESIGN NOTEBOOK (ARRL). Doug DeMaw WIFB.  DATA  ARRL ELECTRONICS DATA BOOK. Doug DeMaw WIFB. ELECTRONIC HOBBYIST DATA BOOK. BP396. R. A. Penfold. PRACTICAL ELECTRONICS CALCULATIONS AND FORMULAE BP53. F. A. Wilson. PRACTICAL ELECTRONIC DESIGN DATA BP316. Owen Bishop. RADIO AMATEUR AND LISTENER'S DATA HANDBOOK. Steve Money. 2. RADIO DATA REFERENCE BOOK (RSGB) 6th Edition. RADIO FREQUENCY TRANSISTORS PRINCIPLES AND PRACTICAL APPLI Norm Dye & Helge Granberg. SECRETS OF R CIRCUIT DESIGN. Joseph Carr. SOLID STATE DESIGN FOR THE RADIO AMATEUR (ARRL). Les Hayward WTZOL& Doug DeMaw WIFB. TOWERS INTERNATIONAL TRANSISTOR SELECTOR. TRANSMITTER HUNTING - RADIO DIRECTION FINDING SIMPLIFIED. Joseph D. Moell & Thomas N. Curice. TRANSISTOR DATA TABLES (BP401).  PROJECTS COIL DESIGN AND CONSTRUCTION MANUAL BP160. B.B. Babani. HOW TO DESIGN AND MAKE YOUR OWN PCBs BP121. R. A. Penfold. MORE ADVANCED POWER SUPPLY PROJECTS BP192. R. A. Penfold. SHORT WAVE SUPERHET RECEIVER CONSTRUCTION BP276 R.A. Penfold. SHORT WAVE SUPERHET RECEIVER CONSTRUCTION BP275 R. A. Penfold. SIMPLE SHORT WAVE RECEIVER CONSTRUCTION BP275 R. A. Penfold.  VALVES/TUBES ELECTRON TUBE LOCATOR. George H. Fathauer.	
THE XTAL SET SOCIETY NEWSLETTER Volume 2. Phil Anderson WOXI THE CRYSTAL SET HANDBOOK & VOL. 3 XTAL NEWSLETTER Phil Anders THE XTAL SET SOCIETY NEWSLETTER Volume 4. Phil Anderson WOXI THE CRYSTAL SET HANDBOOK & VOL. 5 XTAL NEWSLETTER. Phil Anders CRYSTAL SET HANDBOOK & VOL. 5 XTAL NEWSLETTER. Phil Anders CRYSTAL RADIO HISTORY, FUNDAMENTALS AND DESIGN. P. A. KINZIE THOSE GREAT OLD HANDBOOK RECEIVERS (1929 + 1934) VISION BY RADIO (1925) (Jenkin) WIRELESS FOR THE WARRIOR VOL 1 Wireless Sets No. 1-88. Louis Mculst MAPS AND LOG BOOKS AMATEUR RADIO LOGBOOK (RSGB). NORTH ATLANTIC ROUTE CHART. QUTH LOCATOR MAP OF EUROPE. NEW EDITION. RADIO AMATEURS WORLD ATLAS RECEIVING STATION LOG BOOK (RSGB). RSGB PREFIX GUIDE 1997.  MICROWAVES AN INTRODUCTION TO MICROWAVES (BP312). RSGB MICROWAVE EXPERIMENTER'S MANUAL Various Authors. ARRL UHF/MICROWAVE EXPERIMENTER'S MANUAL Various Authors. ARRL UHF/MICROWAVE HANDBOOK VOLS 1, 2, 3.  MORSE MORSE CODE FOR RADIO AMATEURS (RSGB) SECRETS OF LEARNING MORSE CODE. Mark Francis  OPERATING AND HANDBOOKS  AMATEUR RADIO OPERATING MANUAL (RSGB). Ray Eckersley G4FTJ. ARRL HANDBOOK 1997 ON CD ROM ARRL HANDBOOK 1997 ON CD ROM ARRL OPERATING MANUAL 1997. BASIC RADIO & ELECTRONIC CALCULATIONS (using the Casio scientific calculator). Ray Petri GOOAT. COMPLETE DX'ER. Bob Locher. HAM RADIO MADE EASY (ARRL). Steve Ford. HINTS AND KINKS FOR THE RADIO (ARRL). Jim Kearman KR1S.	\$6.50 \$6.50 \$6.50 \$6.50 \$6.50 \$6.50 \$6.50 \$6.50 \$6.50 \$6.50 \$6.50 \$6.50 \$6.50 \$6.50 \$6.50 \$94 pages. \$6.50 \$94 pages. \$7.85 \$140 pages. \$7.85 \$140 pages. \$7.85 \$140 pages. \$7.85 \$15.75 \$150 \$180 x 680mm. \$7.00 \$18 pages. \$7.50 \$3.75 \$5.75 \$150 \$13.75 \$150 \$13.95 \$15.00 \$13.95 \$15.00 \$13.95 \$16.50 \$13.95 \$16.50 \$129 pages. \$12.23 \$3.00 \$16.50 \$13.95 \$16.50 \$129 pages. \$12.50 \$129 pages. \$12.50 \$129 pages. \$9.50 \$124 pages. \$15.50	PRACTICAL ELECTRONICS HANDBOOK. lan Sinclair. PRACTICAL OSCILLATOR CIRCUITS BP393. A. Find. PREAMPLIFIER & FILTER CIRCUITS BP309. R. A. Penfold. TEST EQUIPMENT CONSTRUCTION BP248. R.A.Penfold. THE ART OF SOLDERING. BP324. R. Brewster. UNDERSTANDING BASIC ELECTRONICS (ARRL). WIFB'S DESIGN NOTEBOOK (ARRL). Doug DeMaw WIFB.  DATA  ARRL ELECTRONICS DATA BOOK. Doug DeMaw WIFB. ELECTRONIC HOBBYIST DATA BOOK. BP396. R. A. Penfold. PRACTICAL ELECTRONICS CALCULATIONS AND FORMULAE BP53. F. A. Wilson. PRACTICAL ELECTRONIC DESIGN DATA BP316. Owen Bishop. RADIO AMATEUR AND LISTENER'S DATA HANDBOOK. Steve Money. 2. RADIO DATA REFERENCE BOOK (RSGB) 6th Edition. RADIO FREQUENCY TRANSISTORS PRINCIPLES AND PRACTICAL APPLI Norm Dye & Helge Granberg. SECRETS OF RF CIRCUIT DESIGN. Joseph Carr. SOLID STATE DESIGN FOR THE RADIO AMATEUR (ARRL). Les Hayward WTZOL& Doug DeMaw WIFB. TOWERS INTERNATIONAL TRANSISTOR SELECTOR. TOWERS INTERNATIONAL TRANSISTOR SELECTOR. TRANSMITTER HUNTING - RADIO DIRECTION FINDING SIMPLIFIED. Joseph D. Moell & Thomas N. Curice. TRANSISTOR DATA TABLES (BP401).  PROJECTS COIL DESIGN AND CONSTRUCTION MANUAL BP160. B.B. Babani. HOW TO DESIGN AND MAKE YOUR OWN PCBs BP121. R. A. Penfold. MORE ADVANCED POWER SUPPLY PROJECTS BP192. R. A. Penfold. SHORT WAVE SUPERHET RECEIVER CONSTRUCTION BP276 R.A. Penfold.  NORE ADVANCED POWER SUPPLY PROJECTS BP192. R.A. Penfold. SHORT WAVE SUPERHET RECEIVER CONSTRUCTION BP276 R.A. Penfold. SHORT WAVE SUPERHET RECEIVER CONSTRUCTION BP276 R.A. Penfold. SHORT WAVE SUPERHET RECEIVER CONSTRUCTION BP	
THE XTAL SET SOCIETY NEWSLETTER Volume 2. Phil Anderson WOXI THE CRYSTAL SET HANDBOOK & VOL. 3 XTAL NEWSLETTER Phil Anders THE XTAL SET SOCIETY NEWSLETTER Volume 4. Phil Anderson WOXI THE CRYSTAL SET HANDBOOK & VOL. 5 XTAL NEWSLETTER. Phil Anders THE CRYSTAL SET HANDBOOK & VOL. 5 XTAL NEWSLETTER. Phil Anders CRYSTAL RADIO HISTORY, FUNDAMENTALS AND DESIGN. P. A. Kinzie THOSE GREAT OLD HANDBOOK RECEIVERS (1929 + 1934) VISION BY RADIO (1925) (Jenkin) WIRELESS FOR THE WARRIOR VOI 1 Wireless Sets No. 1-88. Louis Mculst MAPS AND LOG BOOKS AMATEUR RADIO LOGBOOK (RSGB). NORTH ATLANTIC ROUTE CHART. QTH LOCATOR MAP OF FUROPE. NEW EDITION. RADIO AMATEURS MORLD ATLAS. RECEIVING STATION LOG BOOK (RSGB). RSGB PREFIX GUIDE 1997.  MICROWAVES AN INTRODUCTION TO MICROWAVES (BP312). ARRL UHF/MICROWAVE EXPERIMENTER'S MANUAL Various Authors. ARRL UHF/MICROWAVE HANDBOOK VOLS 1, 2, 3.  MORSE MORSE CODE FOR RADIO AMATEURS (RSGB) SECRETS OF LEARNING MORSE CODE. Mark Francis  OPERATING AND HANDBOOKS  AMATEUR RADIO OPERATING MANUAL (RSGB). Ray Eckersley G4FTJ. ARRL HANDBOOK 1997 ON CD ROM ARRL ARRL HANDBOOK 1997 ON CD ROM ARRL OPERATING MANUAL 1997. BASIC RADIO & ELECTRONIC CALCULATIONS (using the Casio scientific calculator). Ray Petri GOOAT. COMPLETE DX'ER. Bob Locher. HAM RADIO MADE EASY (ARRL). Steve Ford HINTS AND KINKS FOR THE RADIO AMATEUR. Edited by Charles L. Hutchinson and David Newkirk. LOW PROFILE AMATEUR RADIO (ARRL). Jim Kearman KR1S. RADIO COMMUNICATION HANDBOOK (RSGB).  5th Edition. Dick Biddulph G8PDS.	\$6.50 \$6.70 \$6.70	PRACTICAL ELECTRONICS HANDBOOK. lan Sinclair. PRACTICAL OSCILLATOR CIRCUITS BP393. A. Flind. PREAMPLIFIER & FILTER CIRCUITS BP393. A. Flind. PREAMPLIFIER & FILTER CIRCUITS BP309. R. A. Penfold. TEST EQUIPMENT CONSTRUCTION BP248. R.A.Penfold. THE ART OF SOLDERING. BP324. R. Brewster. UNDERSTANDING BASIC ELECTRONICS (ARRL). WIFB'S DESIGN NOTEBOOK (ARRL). Doug DeMaw WIFB.  DATA  ARRL ELECTRONICS DATA BOOK. Doug DeMaw WIFB. ELECTRONIC HOBBYIST DATA BOOK. BP396. R. A. Penfold. PRACTICAL ELECTRONICS CALCULATIONS AND FORMULAE BP53. F. A. Wilson. PRACTICAL ELECTRONIC DESIGN DATA BP316. Owen Bishop. RADIO AMATEUR AND LISTENER'S DATA HANDBOOK. Steve Money. 2. RADIO DATA REFERENCE BOOK (RSGB) 6th Edition. RADIO FREQUENCY TRANSISTORS PRINCIPLES AND PRACTICAL APPLI Norm Dye & Helge Granberg. SECRETS OF RF CIRCUIT DESIGN. Joseph Carr. SOLID STATE DESIGN FOR THE RADIO AMATEUR (ARRL). Les Hayward WTZOI & Doug DeMaw WIFB. TOWERS INTERNATIONAL TRANSISTOR SELECTOR TOWERS INTERNATIONAL TRANSISTOR SELECTOR TOWERS INTERNATIONAL MOSPOWER & OTHER FET SELECTOR. TRANSMITTER HUNTING - RADIO DIRECTION FINDING SIMPLIFIED. Joseph D. Moell & Thomas N. Curice. TRANSISTOR DATA TABLES (BP401).  PROJECTS COIL DESIGN AND CONSTRUCTION MANUAL BP160. B.B. Babani. HOW TO DESIGN AND MAKE YOUR OWN PCBs BP121. R. A. Penfold. MORE ADVANCED POWER SUPPLY PROJECTS BP192. R. A. Penfold. SHORT WAVE SUPERHET RECEIVER CONSTRUCTION BP275 R. A. Penfold. SHORT WAVE SUPERHET RECEIVER CONSTRUCTION BP275 R. A. Penfold. SHORT WAVE SUPERHET RECEIVER CONSTRUCTION BP275 R. A. Penfold.  VALVES/TUBES ELECTRON TUBE LOCATOR. George H. Fathauer. ESSENTIAL CHARACTERISTICS (TUBES & TRANSISTORS) (Original Publishers General Electric) Re-published by Antique Electronic Supply (Arizona). HANDBOOK OF RADIO, TV, INDUSTRIAL & TRANSMITTING TUBE & VAL	.439 pages. £13.95 .136 pages. £4.99
THE XTAL SET SOCIETY NEWSLETTER Volume 2. Phil Anderson WOXI THE CRYSTAL SET HANDBOOK & VOL. 3 XTAL NEWSLETTER Phil Anderson THE XTAL SET SOCIETY NEWSLETTER Volume 4. Phil Anderson WOXI THE CRYSTAL SET HANDBOOK & VOL. 5 XTAL NEWSLETTER. Phil Anderso THE CRYSTAL SET HANDBOOK & VOL. 5 XTAL NEWSLETTER. Phil Anders CRYSTAL RADIO HISTORY, FUNDAMENTALS AND DESIGN. P. A. Kinzie THOSE GREAT OLD HANDBOOK RECEIVERS (1929 + 1934) VISION BY RADIO (1925) (Jenkin) WIRELESS FOR THE WARRIOR VOL 1 Wireless Sets No. 1-88. Louis Mculst MAPS AND LOG BOOKS AMATEUR RADIO LOGBOOK (RSGB). MORTH ATLANTIC ROUTE CHART. OUTH LOCATOR MAP OF FUROPE. NEW EDITION. RADIO AMATEURS MAP OF THE WORLD. NEW EDITION RADIO AMATEURS WORLD ATLAS RECEIVING STATION LOG BOOK (RSGB). RSGB PREFIX GUIDE 1997.  MICROWAVES AN INTRODUCTION TO MICROWAVES (BP312). F. A. WILLIAM OF THE WORLD. RSGB MICROWAVE HANDBOOK VOLS 1, 2, 3.  MORSE MORSE CODE FOR RADIO AMATEURS (RSGB) SECRETS OF LEARNING MORSE CODE. Mark Francis  OPERATING AND HANDBOOKS AMATEUR RADIO OPERATING MANUAL (RSGB). Ray Eckersley G4FTJ. ARRL HANDBOOK 1997 ON CD ROM ARRL OPERATING MANUAL 1997. BASIC RADIO & ELECTRONIC CALCULATIONS (using the Casio scientific calculator). Ray Petri GOOAT. COMPLETE DX'ER. Bob Locher. HAM RADIO MADE EASY (ARRL). Steve Ford. HINTS AND KINSFOR THE RADIO (ARRL). Jim Kearman KRIS RADIO COMMUNICATION HANDBOOK (RSGB). SETTING UP AN AMATEUR RADIO (STATION BP300. 1. D. Poole.  SETTING UP AN AMATEUR RADIO STATION BP300. 1. D. Poole.	\$6.50 \$6.50 \$6.50 \$6.50 \$6.50 \$6.50 \$6.50 \$6.50 \$6.50 \$6.50 \$6.50 \$6.50 \$6.50 \$6.50 \$6.50 \$94 pages. \$6.95 \$6.50 \$94 pages. \$6.95 \$6.50 \$94 pages. \$7.85 \$6.50 \$94 pages. \$7.85 \$6.50 \$140 pages. \$7.85 \$6.50 \$1080 x 680mm. \$7.00 \$80 x 680mm. \$7.00 \$83.75 \$5.75	PRACTICAL ELECTRONICS HANDBOOK. tan Sinclair. PRACTICAL OSCILLATOR CIRCUITS BP393. A. Flind. PREAMPLIFIER & FILTER CIRCUITS BP393. R. A. Penfold. TEST EQUIPMENT CONSTRUCTION BP248. R. A. Penfold. THE ART OF SOLDERING. BP324. R. Brewster. UNDERSTANDING BASIC ELECTRONICS (ARRL). WIFB'S DESIGN NOTEBOOK (ARRL). Doug DeMAW WIFB.  DATA  ARRL ELECTRONICS DATA BOOK. Doug DeMaw WIFB. ELECTRONIC HOBBYIST DATA BOOK. BP396. R. A. Penfold. PRACTICAL ELECTRONICS CALCULATIONS AND FORMULAE BP53. F. A. Wilson. PRACTICAL ELECTRONIC DESIGN DATA BP316. Owen Bishop. RADIO AMATEUR AND LISTENER'S DATA HANDBOOK. Steve Money. 2. RADIO DATA REFERENCE BOOK (RSGB) 6th Edition. RADIO FREQUENCY TRANSISTORS PRINCIPLES AND PRACTICAL APPLI Norm Dye & Helge Granberg. SECRETS OF RF CIRCUIT DESIGN. Joseph Carr. SOLID STATE DESIGN FOR THE RADIO AMATEUR (ARRL). LES HAYWARD WITZOL & Doug DEMAW WIFB. TOWERS INTERNATIONAL TRANSISTOR SELECTOR. TOWERS INTERNATIONAL TRANSISTOR SELECTOR. TOWERS INTERNATIONAL MOSPOWER & OTHER FET SELECTOR. TOWERS INTERNATIONAL MOSPOWER & OTHER FET SELECTOR. TRANSMITTER HUNTING - RADIO DIRECTION FINDING SIMPLIFIED. Joseph D. Moell & Thomas N. Curlee. TRANSISTOR DATA TABLES (BP401).  PROJECTS COIL DESIGN AND CONSTRUCTION MANUAL BP160. B.B. Babani. HOW TO DESIGN AND MAKE YOUR OWN PCBs BP121. R. A. Penfold. MORE ADVANCED POWER SUPPLY PROJECTS BP192. R. A. Penfold. MORE ADVANCED POWER SUPPLY PROJECTS BP197. R. A. Penfold. SHORT WAVE SUPERHET RECEIVER CONSTRUCTION BP276 R. A. Penfold. SHORT WAVE SUPERHET RECEIVER CONSTRUCTION BP276 R. A. Penfold. SHORT WAVE SUPERHET RECEIVER CONSTRUCTION BP276 R. A. Penfold.  VALVES/TUBES ELECTRON TUBE LOCATOR. George H. Fathauer. ESSENTIAL CHARACTERISTICS (TUBES & TRANSISTORS) (Original Publishers General Electric, Re-published by Antique Electronic Supply (Arizona). HANDBOOK OF RADIO, TV, INDUSTRIAL & TRANSMITTING TUBE & VALEQUIVALENTS. RADIO VALVE GUIDE BOOKS 1-5 RCA RECEIVING TUBE MANUAL (Original Publishers Radio Corporation of Americal Re-published by Antique Electronic Supply (Arizona).	.439 pages. £13.95 .136 pages. £4.99
THE XTAL SET SOCIETY NEWSLETTER Volume 2. Phil Anderson WOXI THE CRYSTAL SET HANDBOOK & VOL. 3 XTAL NEWSLETTER. Phil Anders THE XTAL SET SOCIETY NEWSLETTER Volume 4. Phil Anderson WOXI THE CRYSTAL SET HANDBOOK & VOL. 5 XTAL NEWSLETTER. Phil Anders CRYSTAL RADIO HISTORY, FUNDAMENTALS AND DESIGN. P. A. KINZIE THOSE GREAT OLD HANDBOOK RECEIVERS (1929 + 1934) WISION BY RADIO (1925) (Jenkin) WIRELESS FOR THE WARRIOR VOI 1 Wireless Sets No. 1-88. Louis Meulst WAPS AND LOG BOOKS AMATEUR RADIO LOGBOOK (RSGB). NORTH ATLANTIC ROUTE CHART. QTH LOCATOR MAP OF FUROPE. NEW EDITION. RADIO AMATEURS WORLD ATLAS RADIO AMATEURS WORLD ATLAS RECEIVING STATION LOG BOOK (RSGB). RSGB PREFIX GUIDE 1997	\$6.50 \$6.50	PRACTICAL ELECTRONICS HANDBOOK. tan Sinclair. PRACTICAL OSCILLATOR CIRCUITS BP393. A. Flind. PREAMPLIFIER & FILTER CIRCUITS BP393. R. A. Penfold. TEST EQUIPMENT CONSTRUCTION BP248. R.A. Penfold. THE ART OF SOLDERING. BP324. R. Brewster. UNDERSTANDING BASIC ELECTRONICS (ARRL). WIFB'S DESIGN NOTEBOOK (ARRL). Doug DeMAW WIFB.  DATA  ARRL ELECTRONICS DATA BOOK. Doug DeMaw WIFB. ELECTRONIC HOBBYIST DATA BOOK. BP396. R. A. Penfold. PRACTICAL ELECTRONICS CALCULATIONS AND FORMULAE BP53. F. A. Wilson. PRACTICAL ELECTRONIC DESIGN DATA BP316. Owen Bishop. RADIO AMATEUR AND LISTENER'S DATA HANDBOOK. Steve Money. 2. RADIO AMATEUR AND LISTENER'S DATA HANDBOOK. Steve Money. 2. RADIO FREQUENCY TRANSISTORS PRINCIPLES AND PRACTICAL APPLINOM BY & Helge Granberg. SECRETS OF RF CIRCUIT DESIGN. Joseph Carr. SOLID STATE DESIGN FOR THE RADIO AMATEUR (ARRL). Les Hayward WTZOI & Doug DeMaw WIFB. TOWERS INTERNATIONAL TRANSISTOR SELECTOR TOWERS INTERNATIONAL MOSPOWER & OTHER FET SELECTOR. TOWERS INTERNATIONAL MOSPOWER & OTHER FET SELECTOR. TRANSMITTER HUNTING - RADIO DIRECTION FINDING SIMPLIFIED. Joseph D. Moell & Thomas N. Curice. TRANSISTOR DATA TABLES (BP401).  PROJECTS COIL DESIGN AND CONSTRUCTION MANUAL BP160. B.B. Babani. HOW TO DESIGN AND MAKE YOUR OWN PCBs BP121 . R. A. Penfold. MORE ADVANCED POWER SUPPLY PROJECTS BP192. R. A. Penfold. SHORT WAVE SUPERHET RECEIVER CONSTRUCTION BP276 R.A. Penfold. SHORT WAVE SUPERHET RECEIVER CONSTRUCTION BP276 R.A. Penfold. SHORT WAVE SUPERHET RECEIVER CONSTRUCTION BP275 R. A. Penfold. SHORT WAVE SUPERHET RECEIVER CONSTRUCTION BP276 R.A. Penfold. HOW TO DESIGN AND CONSTRUCTION GENERAL ELECTRON TUBE OCCATOR. George H. Fathauer. ESSENTIAL CHARACTERISTICS (TUBES & TRANSISTORS) (Original Publishers General Electric) Re-published by Antique Electronic Supply (Arizona). HANDBOOK OF RADIO, TV, INDUSTRIAL & TRANSMITTING TUBE & VALEQUIVALENTS. RADIO VALVE GUIDE BOOKS 1-5 RCA TRANSMITTING TUBES	.439 pages. £13.95 .136 pages. £4.99
THE XTAL SET SOCIETY NEWSLETTER Volume 2. Phil Anderson WOXI THE CRYSTAL SET HANDBOOK & VOL. 3 XTAL NEWSLETTER Phil Anders THE XTAL SET SOCIETY NEWSLETTER Volume 4. Phil Anderson WOXI THE CRYSTAL SET HANDBOOK & VOL. 5 XTAL NEWSLETTER. Phil Anders THE CRYSTAL SET HANDBOOK & VOL. 5 XTAL NEWSLETTER. Phil Anders CRYSTAL RADIO HISTORY, FUNDAMENTALS AND DESIGN. P. A. Kinzie THOSE GREAT OLD HANDBOOK RECEIVERS (1929 + 1934) VISION BY RADIO (1925) (Jenkin) WIRELESS FOR THE WARRIOR VOL 1 Wireless Sets No. 1-88. Louis Mculst MAPS AND LOG BOOKS AMATEUR RADIO LOGBOOK (RSGB). WORTH ATLANTIC ROUTE CHART. QUTH LOCATOR MAP OF EUROPE. NEW EDITION. RADIO AMATEURS WORLD ATLAS. RECEIVING STATION LOG BOOK (RSGB). RSGB PREFIX GUIDE 1997.  MICROWAVES AN INTRODUCTION TO MICROWAVES (BP312). F. A. WI ARRL UHF/MICROWAVE EXPERIMENTER'S MANUAL Various Authors. ARRL UHF/MICROWAVE PROJECT MANUAL RSGB MICROWAVE HANDBOOK VOLS 1, 2, 3.  MORSE MORSE CODE FOR RADIO AMATEURS (RSGB). SECRETS OF LEARNING MORSE CODE. Mark Francis.  OPERATING AND HANDBOOKS  AMATEUR RADIO OPERATING MANUAL (RSGB). Ray Eckersley G4FTJ. ARRL HANDBOOK 1997 ON CD ROM ARRL OPERATING MANUAL 1997. BASSIC RADIO & ELECTRONIC CALCULATIONS (using the Casio scientific calculator). Ray Petri GOOAT. COMPLETE DX'ER. Bob Locher. HAM RADIO MADE EASY (ARRL). Steve Ford. HINTS AND KINKS FOR THE RADIO (ARRL). Jim Kearman KR1S. RADIO COMMUNICATION HANDBOOK (RSGB).  SETTING UP AN AMATEUR RADIO (ARRL). Jim Kearman KR1S. RADIO COMMUNICATION HANDBOOK (RSGB).  SETTING UP AN AMATEUR RADIO STATION BP300. 1. D. Poole.  OR DER NOW ON (O1202) 65993	\$6.50 \$6.50	PRACTICAL ELECTRONICS HANDBOOK. tan Sinclair. PRACTICAL OSCILLATOR CIRCUITS BP393. A. Flind. PREAMPLIFIER & FILTER CIRCUITS BP393. R. A. Penfold. TEST EQUIPMENT CONSTRUCTION BP248. R. A. Penfold. THE ART OF SOLDERING. BP324. R. Brewster. UNDERSTANDING BASIC ELECTRONICS (ARRL). WIFB'S DESIGN NOTEBOOK (ARRL). Doug DeMAW WIFB.  DATA  ARRL ELECTRONICS DATA BOOK. Doug DeMaw WIFB. ELECTRONIC HOBBYIST DATA BOOK. BP396. R. A. Penfold. PRACTICAL ELECTRONICS CALCULATIONS AND FORMULAE BP53. F. A. Wilson. PRACTICAL ELECTRONIC DESIGN DATA BP316. Owen Bishop. RADIO AMATEUR AND LISTENER'S DATA HANDBOOK. Steve Money. 2. RADIO DATA REFERENCE BOOK (RSGB) 6th Edition. RADIO FREQUENCY TRANSISTORS PRINCIPLES AND PRACTICAL APPLI Norm Dye & Helge Granberg. SECRETS OF RF CIRCUIT DESIGN. Joseph Carr. SOLID STATE DESIGN FOR THE RADIO AMATEUR (ARRL). LES HAYWARD WITZOL & Doug DEMAW WIFB. TOWERS INTERNATIONAL TRANSISTOR SELECTOR. TOWERS INTERNATIONAL TRANSISTOR SELECTOR. TOWERS INTERNATIONAL MOSPOWER & OTHER FET SELECTOR. TOWERS INTERNATIONAL MOSPOWER & OTHER FET SELECTOR. TRANSMITTER HUNTING - RADIO DIRECTION FINDING SIMPLIFIED. Joseph D. Moell & Thomas N. Curlee. TRANSISTOR DATA TABLES (BP401).  PROJECTS COIL DESIGN AND CONSTRUCTION MANUAL BP160. B.B. Babani. HOW TO DESIGN AND MAKE YOUR OWN PCBs BP121. R. A. Penfold. MORE ADVANCED POWER SUPPLY PROJECTS BP192. R. A. Penfold. MORE ADVANCED POWER SUPPLY PROJECTS BP197. R. A. Penfold. SHORT WAVE SUPERHET RECEIVER CONSTRUCTION BP276 R. A. Penfold. SHORT WAVE SUPERHET RECEIVER CONSTRUCTION BP276 R. A. Penfold. SHORT WAVE SUPERHET RECEIVER CONSTRUCTION BP276 R. A. Penfold.  VALVES/TUBES ELECTRON TUBE LOCATOR. George H. Fathauer. ESSENTIAL CHARACTERISTICS (TUBES & TRANSISTORS) (Original Publishers General Electric, Re-published by Antique Electronic Supply (Arizona). HANDBOOK OF RADIO, TV, INDUSTRIAL & TRANSMITTING TUBE & VALEQUIVALENTS. RADIO VALVE GUIDE BOOKS 1-5 RCA RECEIVING TUBE MANUAL (Original Publishers Radio Corporation of Americal Re-published by Antique Electronic Supply (Arizona).	439 pages. £13.95 .136 pages. £4.99 .83.95 .104 pages. £3.99 .816.50 .195 pages. £3.99 .816.50 .195 pages. £8.50 .242 pages. £3.95 .242 pages. £3.95 .40 pages. £15.95 .252 pages. £10.25 CATIONS .235 pages. £10.25 CATIONS .235 pages. £19.95 .405 pages. £19.95 .405 pages. £2.95 .110 pages. £2.95 .1178 pages. £2.95 .118 pages. £2.95 .129 pages. £3.95 .135 pages. £2.95 .157 pages. £3.95 .158 pages. £3.95 .159 pages. £3.95 .150 pages. £2.95





#### SUBSCRIPTION RATES SHORT WAVE MAGAZINE - 6 MONTHS ☐ £16.50 (UK) rates SHORT WAVE MAGAZINE - 1 YEAR ☐ £30.00 (UK) ☐ £35.00 (Europe) ■ £38.00 (Rest of World Airsaver) ■ £45.00 (Rest of World Airmail) SPECIAL JOINT SUBSCRIPTION WITH **PRACTICAL WIRELESS (1 YEAR)** ☐ £50.00 (UK) ☐ £59.00 (Europe Airmail) ☐ £63.00 (Rest of World Airsaver)

**MONITORING TIMES - 1 Year (12 issues)** 

☐ £38 (UK) ☐ £43 (Europe Airmail)

☐ £74.00 (Rest of World Airmail)

☐ £49 (Rest of World Airmail)

**SATELLITE TIMES** - 1 Year (6 issues)

Please start my subscription with the .....issue.

☐ £32 (UK) ☐ £32 (Europe Airmail)

☐ £32 (Rest of World Airmail)

BI	N	D	E	R	S
----	---	---	---	---	---

Postal charges: £1 for one, £2 for two or more (overseas surface)  FREE P&P if you order two or more (UK only)£
FREE Par II you order two or more (OK only)
Please send me the following books
£
£
ε
£
£
£
Postal charges.

☐ Please send me .....SWM Binders at £6.50 ......£

UK: £1 for one, £2 for two or more.....£ Overseas:

£2.00 per item.....£

**NEW FASTER NEXT DAY SERVICE (UK)** (For orders received before noon) £4.00 ......£

GRAND TOTAL

enquire

aîrmail

Order For

FOR ALL MAIL ORDER PURCHASES IN SHORT WAVE MAGAZINE

CREDIT CARD ORDERS TAKEN ON (01202) 659930 between the hours of 9.00am - 5.00pm. Outside these hours your order will be recorded on an answerphone **FAX ORDERS TAKEN ON (01202) 659950** 

Or please fill in the details ticking the relevant boxes, a photocopy will be acceptable to save you cutting your beloved copy!


To: PW Publishing Ltd., FREEPOST, Arrowsmith Court, Station Approach, Broadstone, Dorset BH18 8PW.

PAYMENT DETAILS
Name
Address
Postcode
Telephone No
I enclose cheque/PO (Payable to PW Publishing Ltd.)
Or
Charge to my MasterCard/Visa/Switch/AMEX Card the amount of £
Card No.
VISA SINIEN EXPRESS
Valid fromtoto
SignatureTel:
Issue No:
Orders are normally despatched by return of post but please allow 28 days for delivery. Prices correct at time of going to press. Please note: all payments must be made in Sterling. Cash not accepted.
CREDIT CARD ORDERS TAKEN ON (01202) 659930

### STAR BUY


#### Radio Valve Guides

How about this then, five Radio Valve Guide booklets at £2.95 each, or, as a special offer this month, all five booklets for £14.50 inc. P&P (UK) or £15.50 inc. P&P (overseas). What a great offer, too good to miss, so place your order now!



**FAX ORDERS TAKEN ON (01202) 659950** 

To order any of these titles, use the order form above or call the Credit Card Hotline on (01202) 659930 and quote SWM10.



### **ADVERTISERS INDEX**

Javiation	//
Jaycee Electronics	80
Klingenfuss Publications	40
Lake Electronics	61
LAR Communication Centre	80
Leicester AR Show	39
Lowe Electronics12/13	, OBC
Martin Lynch & Son	.46/47
Mauritron Technical Services	73
Momentum Communications	80
Monitoring Times	70
Moonraker	57
Multicomm 2000	.34,35
Nevada CommunicationsIFC/1,	16/17
Northern Shortwave Centre	80
Optoelectronics	2, 19
Passport to World Band Radio	41
PDSL	80

Pervisell	57
PhotAvia Press	80
Photo Acoustics	32
Picketts Lock Rally	40
Practical Wireless	92
Pyramid Electronics	57
Rapid Results College	80
Roberts Radio	87
Shortwave Shop	59
SMC	74/75
Solid State Electronics	73
SRP Trading	64
Sunrise Electronics	68
Telford Electronics	59
Timestep Weather Systems	77
Waters & Stanton	

PUBLISHED on the fourth Thursday of each month by PW Publishing Ltd., Arrowsmith Court, Station Approach, Broadstone, Dorset BH18 8PW. Printed in England by Southernprint (Web Offset), Factory Road, Upton Industrial Estate, Poole, Dorset BH16 5SN. Tel: (01202) 622226. Distributed by Seymour, Windsor House, 1270 London Road, Norbury, London SW16 4DH. Tel: 0181-679 1899, Fax: 0181-679 8907, Telex: 881245. Sole Agents for Australia and New Zealand – Gordon and Gotch (Asia) Ltd.; South Africa – Central News Agency Ltd. Subscriptions INLAND £25, EUROPE £28, OVERSEAS (by ASP) £30, payable to SHORT WAVE MAGAZINE, Subscription Department, PW Publishing Ltd., Acrowsmith Court, Station Approach, Broadstone, Dorset BH18 8PW. SHORT WAVE MAGAZINE is sold subject to the following conditions, namely that it shall not without the written consent of the publishers first having been given, be lent, re-sold, hired out or otherwise disposed of by way of trade at more than the recommended selling price shown on the cover and that it shall not be lent, re-sold, hired out or otherwise disposed of or any unauthorised cover by way of Trade, or affixed to or as part of any publication or advertising, literary or pictorial matter whatsoever.







If you want to hear everything that's going down on the streets, then the R8500 is for you. Covering 100kHz-2GHz in all modes the R8500 gives you the chance to be a REAL nosey-parker! The R8500 includes If shift, APF, direct RS-232C computer compatability and will appeal to professionals and serious BIG EARS listeners who demand top performance - but not top prices. IS HERE! LISTEN

ICOM... manufacturers of top performing base-stations, mobiles. handheld transceivers and receivers

Icom (UK) Ltd. Sea Street Herne Bay Kent CT6 8LD.

General Operator: 01227 743000 Sales & Service: 01227 741741 Fax: 01227 741742,

INTERNET: http://www.lcomuk.co.uk/

E-MAIL: icomsales@icomuk.co.uk.

TO EVERYTHING

THAT'S GOING ON

# The Lowe receiver range

- HF-150
  Your first 'real' receiver
- HF-150M
  Marine version of the HF150
- SP-150

  Matching speaker/filter
  for the HF150
- PR-150
  RF preselector for the HF150
- RK-150
  Stack and rack system
- HF-225
  Higher specification h.f.
  receiver
- HF-225E
  Super high performance model
- HF-250E

  New top line receiver



in most countries

Contact Lowe

Contact Lowe
Electronics to find out
your nearest dealer

Tel: (01629) 580800 Fax: (01629) 580020



Manufactured by:

Lowe Electronics, Chesterfield Road, Matlock, Derbyshire, DE4 5LE, UK