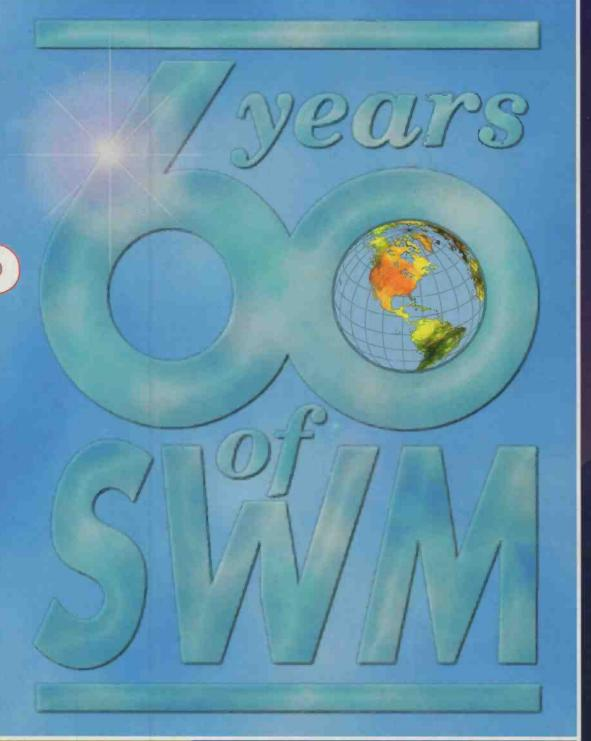
You're Just Not A Serious Listener Without SWM!



GAIL OF THE CHEAP

SKY STATION -

FOR THE NEXT



bwb





MORE WINRADIO

MARCH 1997 ISSN 0037 - 4261 £2.50

Britain's Best Radio Magazine!

#### SCANMASTER

#### LOW NOISE WIDEBAND PRE-AMPLIFIER

State of the art for the very best performance from both base and handheld scanners.

- 24-1500MHz
- Variable gain control (-3 to +30dB)
- Band Pass Filters, 3 position selectable for optimum performance in each band
- 12V DC external supply or 2AAA internal batteries

£69.95

#### **SCANMASTER** GW2 Pre-Amp

A compact lower end wideband pre-amplifier using G & As FET



● Variable gain

Powered by internal 9V battery

£49.95





#### **SCANMASTER Mobile Mount**


Mounts on the air vent grills on a car dashboard to allow easy and safe operation of most hand-helds.

£9.95

#### SCANMASTER **Base Stand**

A fully adjustable desk top stand for use with all handhelds. Fitted coaxial fly lead with BNC & SO239 connectors.

£19.95



## **UBC 9000XLT**



A new 500 channel base station model covering 25MHz to 1.3GHz in two continuous bands (25-550MHz and 760-1300MHz). Featuring TwimTurbo scan & search modes with 10 user definable priority channels. Easy to read large LCD display and manual tuner together with direct frequency keypad make up a very professional front panel. User selectable modes covering AM, FM and Wide FM modes. Selectable receiver-attenuator, delay and data options are available direct from the keyboard. Automatic tape recorder ON/OFF and tape output feature!

Accessories included:
AC mains power adapter, telescopic antenna-and owners manual.

Optional CTCSS board

stations

### SCANMASTER Double Discone

A high performance wideband antenna, offering gain over a conventional discone. Stainless steel construction with standard PL259 connector mounting pole plus brackets. Superior performance on Air, Marine and PMR bands.

- 25-1300MHz
- Ultra wideband TX Capability

£59.95

### **SCANMASTER** Base

Receives 500kHz-1500MHz

- Marine
- Civil aircraft
- Military aircraft
- Amateur radio
- PMR
- 900MHz band
- Plus many more public services

£39.95

#### **SCANMASTER ACTIVE Discone**

SCANMASTER

A quality wideband stainless

Discone

steel discone with

£49.95

frequency range of 25-

1300MHz. Fitted Low loss

'N' type connector. Able to

transmit on 2m and 70cms/

As above with 20dB pre-amp.

£69.95

#### **SCANMASTER ACTIVE Double Discone**

As above but with 20dB pre-amp. £79.95

#### **SCANMASTER ACTIVE Base**

Active version of the above antenna with 20dB pre-amp

£59.95

#### SCANMASTER Desktop

antenna covering 25 1300 MHz just 36" high with 4 mtrs of cable and BNC plug.

£49.95

#### SCANMASTER **Drill-Thru Mount** Mobile Antenna

A low profile discreet scanner antenna optimised for the UHF bands c/w 10' cable. eceives 25-1000 MHz

£19.95













## SCANMASTER

TSC 2601

Handheld scanner

high gain antenna,

A wire indoor extension antenna for both base and handheld scanners. Suspend it with the cord supplied in the attic or from a curtain rail.

29cm long, covers 100 - 1000 MHz Covers VHF/UHF with 3.4 dB gain @ ● 1.5 meters long ● Supplied 900 MHz. complete with 4mtrs coax & BNC plug £15.95

£19.95

A top quality Wideband Antenna 25 - 1000 MHz with rubber boot protected magnetic mount and cable/BNC connection.

£29.95



#### ICOM IC-R10

- FM, WFM, SSB, CW, AM Receiver
  Newly designed 'BUSY CATCH SCAN'
  Wide band coverage with all mode
- receive capability (0.5MHz 1300MHz)
  1000 memory channels with memory
- VSC (Voice Scan Control)
- Full computer access capability
- Auto mode and tuning step for simplified operation
- 4 AA NiCads or 4.5-16V



#### TRIDENT 2400

Top of the range with ultra wide frequency coverage and all mode reception including \$SB. Easy to use direct keyboard control.

100kHz - 2060MHz

- 1000 memory channels (inc 10 search banks)
- (SSB, CW, AM, NFM, WFM)
- Rotary or keypad frequency control User programmable step sizes (IkHz - 999kHz)
- Fast Scan Speed (20 Channel per second)
- Priority Channel Monitoring
- Supplied with NiCads & Charger, DC cigar lead, Earpiece, Carry Strap

SPECIAL PRICE



With a range exceeding 2000MHz, a real time bandscope, twin VFO receiver, and a host of other features, this will be Yupiteru's flagship

Note the EU version is especially designated by Yupiteru's own original English handbook.



lail Order 01705 662145 acsimile 01705 690626

Use the OptoLinx

for computer controlling

the ICOM IC-R10

# Can Reaction Tune Another Receiver



Until now the AOR AR8000/2700 were the only hand held scanners to take advantage of the Scout's Patented Reaction Tune function. The Scout can now tune the new ICOM IC-R10 hand held scanner (shown below). Connection is easy: No modifications required - No custom cables to buy - Just plug and

Scanner hobbyists and communication professionals benefit from the Scout's unique functions. Whether you're searching for new frequencies in your neighborhood, or testing for interference, the **Scout** is the ultimate communications tool.

Armed with a 400 frequency memory register, the Scout does not record duplicate frequencies, instead it coordinates repeated frequencies into a hit register storing up to 255 hits per frequency. Attach it to your belt and begin your day, the Scout will alert you when a signal is received by its beeper or vibrator function.

You won't miss a thing with Reaction Tune. The Scout's CI-V compatible output allows it to interface to the AOR AR2700/AR8000, ICOM R7000, R7100, R8500, R9000 and now the new IC-R10 (shown oposite). The Scout captures the frequency, then sends the serial data to the receiver and tunes the scanner to the frequency for instant monitoring in less than one second. Recorded frequencies can be downloaded to a PC using the optional OptoLinx universal interface •

#### SPECIFICATIONS

- ► 10MHz 1.4GHz frequency coverage
- Stores and records 400 frequencies in memory with 255 hits for each
- ► Interface to a PC for frequency download using optional OptoLinx PC interface
- Distinctive beeps indicate frequency hits, pager style vibrator for discreet recording
- ➤ Automatic EL backlight for night operation
- ► 16 segment RF signal strength bargraph
- Frequencies are automatically saved when unit is turned off
- Reaction Tune the ICOM R7000, R7100, R8500, R9000, IC-R10, and AOR AR2700, AR8000, and the Radio Shack Pro 2005/6 using the Optoelectronics OS456, Radio Shack Pro 2035/42 using the Optoelectronics OS535





Reaction Tune the

Scout with ICOM IC-R10 Mono Cable required (shown)

INNOVATIVE PRODUCTS FOR A MODERN PLANET 5821 NE 14th Avenue • Ft. Lauderdale, FL • 33334

#### HAYDON COMMUNICATIONS

132 High Street • Edgeware • Middlesex • HA8 7EL Check Telephone: 0181-951-5781 Fax: 0181-951- 5782

#### **NEVADA COMMUNICATIONS**

189 London Rd. • Portsmouth • Hampshire • PO2 9AE Telephone: (01705) 662154 Fax: (01705) 690626

#### **WATERS & STANTON ELECTRONICS**

22 Main Road • Hockley • Essex • SS5 4QS Telephone: (01702) 206835 Fax: (01702) 205843



# CONTENTS 15

## short wave magazine

Vol. 55 ISSUE 3 MARCH 1997

ON SALE FEBRUARY 27 Next issue on sale MARCH 27 1997

EDITOR: Dick Ganderton, C. Eng., MIEE, G8VFH
ASSISTANT EDITOR: Kevin Nice, BRS95787, G7TZC
NEWS AND PRODUCTION: Zoë Crabb
ART EDITOR: Steve Hunt
PAGE LAYOUTS: Jon Talbot, Paul Blachford

#### FOITORIAL

Arrowsmith Court, Station Approach, Broadstone, Dorset BH18 8PW

Telephone: (01202) 659910 Facsimile: (01202) 659950

If you wish to send E-mail to anyone at SWM then our Internet domain name is:
pwpub.demon.co.uk
Simply add the forename of the person you wish to contact. For example:
dick@pwpub.demon.co.uk

#### BOOKS & SUBSCRIPTIONS

CREDIT CARD ORDERS: Michael Hurst (01202) 659930 (Out-of-hours service by answering machine)

ADVERTISEMENT DEPARTMENT
ADVERTISEMENT MANAGER: Roger Hall G4TNT

Telephone: 0171-731 6222 Facsimile: 0171-384 1031 Mobile: (0585) 851385

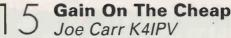
ADVERTISEMENT DEPARTMENT (Broadstone)
Chris Steadman MBIM (Advertising Sales)
Carol Trevarton (Advertisement Production)

Telephone: (01202) 659920 Facsimile: (01202) 659950

#### © PW PUBLISHING LTD. 1997.

Copyright in all drawings, photographs and articles published in Short Wave Magazine is fully protected and reproduction or imitation in whole or in part is expressly forbidden. All reasonable precautions are taken by Short Wave Magazine to ensure that the advice and data given to our readers is reliable. We cannot, however, guarantee it and we cannot accept legal responsibility for it. Prices are those current as we go to press. Short Wave Magazine, USPS No. 006996, is published monthly for £25 (UK) year by PW Publishing Ltd., Arrowsmith Court, Station Approach, Broadstone, Dorset BH18 BPW. Second Class Postage paid at South Hackensack. Postmaster: Send USA address changes to Royal Mail International, c/o Yellowstone International, 2375 Pratt Boulevard, Elk Grove Village, IL 60007-5937.

DISCLAIMER. Short Wave Magazine wishes in no way to either condone, or encourage, listeners to monitor frequencies and services which are prohibited by law. We respectfully refer you all to both the Wireless Telegraphy Act 1949, and the Interception of Communications Act 1985. Some of the products offered for sale in advertisements in this magazine may have been obtained from abroad or from unauthorised sources. Short Wave Magazine advises readers contemplating mail order to enquire whether the products are suitable for use in the UK and have full aftersales back-up available. The Publishers of Short Wave Magazine wish to point out that it is the responsibility of readers to ascertain the legality or otherwise of items offered for sale by advertisers in this magazine.



The CR100 Receiver
Ben Nock G4BXD

26 'One Valver' PSU
Dick Ganderton G8VFH

**3 | SWM 60th Anniversary** 

32 Memories of SWM
Paul Essey GW3KFE

32 Short Wave Listening 60 Years Ago
Ray Fautley G3ASG

**2 Eddystone - 60 Years of Advertising** 

40 Sky Station
John Locker G7MIZ

48 WiNRADiO Revisited
John Wilson G3PCY





## Regular Columns

Airband	70
Amateur Bands Round-up	64
Bandscan America	8
Book Store	88
Communiqué	4
Decode	76
DXTV	67
Edîtorial	10
Frequency Exchange	56
Grassroots	9
Info in Orbit	73
Letters	10
LM&S	81
Maritime Beacons	79
MilAir	72
Order Form	87

Propagation Extra 63
Propagation Forecast 62
Rallies 8
Satellite TV News 55
Scanning 66
SSB Utility Listening 60
Trading Post 86
What's in PW? 92

Good Listening

STILL HERE AFTER 60 GLORIOUS YEARS!

# Gommunique

SEND YOUR NEWS TO KEVIN NICE AT THE EDITORIAL OFFICES

## COACH TRIP TO HAM RADIO '97

Calling all radio amateurs, s.w.l.s and people who are interested in radio - the

Barnsley & District Amateur Radio Club are again running a coach trip in June 1997 to the largest amateur radio rally in Europe - the 1997 Friedrichshafen Ham Radio '97. It is understood that this is the only organised trip run from England to this event.

Staying just off the beautiful island of Lindau, just south of Friedrichshafen for six nights, the organised trip will be staying bed and breakfast in one of the local hotels. For anyone wishing to make their own accommodation either in Lindau or Friedrichshafen, the club are also doing transport only, and if you wish to book into a guest house, they will arrange this.

For further information or an information pack on this event, contact Ernie G4LUE, Secretary, at 8 Hild Avenue, Cudworth, Barnsley, South Yorkshire S72 8RN or telephone on (01226) 716339 or mobile on (0836) 748958.

#### SPECIAL INTEREST COURSE

Adrian Dening G4JBH has recently written in with news of a course that he is running on behalf of Somerset Education Department, at the beginning of April, called Radio Communication.

Radio Communication is a varied and wide ranging science. The course is aimed at using amateur radio to help demonstrate the theory behind, and uses of, the many radio transmissions from long wave broadcasts to microwave satellite uplinks.

This course, with a high practical and technological content, will be particularly suitable for those students who have previously attended a Space Science or similar course at Kilve. The course is also ideal for anyone who may be considering either a hobby or career in the field of radio communications.

Whilst the course is broadly aimed at those in the 13-16 year age group, a limited number of places is available for older students and adults. Existing radio amateurs and listeners are welcome to apply as the course provides an excellent opportunity to gain theoretical and practical experience and 'broaden horizons'.

Participants will be able to transmit during the weekend, as operation is under a special callsign **GB2KRC**. Normally, pass in a City & Guilds examination is required before an individual may be granted a transmitting licence. This is a recognised qualification and details of the necessary course will be supplied during the weekend, together with the information required to continue and develop an interest in radio.

Costs of the course are: under 18 - £73.50 and 18 and over - £85.50. Further information concerning the content of the course may be obtained from the Course Director, Adrian Dening G4JBH on (01935) 413163.

#### PORTABLE POWER

Merlin Equipment's new NOTEpower 75i inverter allows anyone on the move to run and re-charge notebook computers,

test equipment and other small appliances in their car. By simply and silently converting the car's 12V battery power to 230V a.c. mains electricity, users have enough power to run all day without the need for expensive spare battery packs.

Even today's high tech

Even today's high tech notebook computers will last for just a few hours when running from their internal battery. By using the new matchbox size NOTEpower 75i, they never need to worry about short battery life ever again.

Specifically designed for operating small appliances by a leading computer manufacturer, the NOTEpower is safe to use with all machines available on the market. Supplied with a cigar lighter socket plug, the NOTEpower 75i simply plugs into the car cigar lighter socket for easy connection. Output is then fed to the appliance's own power supply 'brick' using the standard cable provided.

As well as giving notebook computers and test equipment indefinite battery life, the NOTEpower 75i can also be used to power peripherals such as bubblejet printers for a complete mobile workstation. Fully overload and overheat protected, the NOTEpower 75i inverter employs state-of-the-art electronics to provide a power source which is more than 90% efficient, thus making best use of the vehicle's battery power.

The unit is smaller, lighter and

easier to use than any other on the market. Useful features such as a battery alarm will warn that the vehicle's battery is low and turns the inverter off to allow re-starting of the car. The NOTEpower 75i also has a

wide range of other useful applications, for example, running chargers for camcorders, small power tools and providing other equipment with mobile 230V a.c. power. It is CE approved, conforming to EU directives for electrical interference and safety, allowing the units to be confidently used in many applications involving sensitive electronics.

Retail price for the unit is around £86 excluding VAT and carriage. For further information, contact: Merlin Equipment, Unit 1, Hithercroft Court, Lupton Road, Hithercroft Industrial Estate, Wallingford, Oxfordshire OX10 9BT, Tel: (01491) 824333, FAX: (01491) 824466, E-mail: 101756.3500@compuserve.com

#### FEBA RADIO SUNDAY

FEBA Radio is an international radio mission, communicating the Gospel of Jesus Christ, principally through the use of radio and programme follow-up. FEBA broadcasts from the Seychelles and elsewhere in 52 languages to more than 30 countries ranging from Indian, Nepal and in Central Asia and the Middle East, to Kenya, Ethiopia, Mozambique and the Indian Ocean islands.

The 8th FEBA Radio Sunday held on 27 April is focusing on Feba's short wave broadcasts to the Arab world, now in their 25th anniversary year. What's is all about? Well, it's an annual opportunity for churches around the UK to have FEBA Radio prayer spotlight in one of their services on or around the date and the date is always the last Sunday in April.

A FEBA Radio Sunday
Information Pack can be
requested from Jennie Ring at
FEBA Radio's Worthing address,
which is Ivy Arch Road,
Worthing, West Sussex
BN14 8BX. The free pack



HEWS: MEWS HEWS: NEWS NEWS

contains prayer suggestions, short interview on cassette (this year's interview is with a FEBA leader in the Middle East), OHP acetates to show while the cassette is playing and 'take home' information leaflets.

## STEREO COVERAGE FOR UK TV

Digital stereo sound can now be received by all viewers of ITV, Channel 4 and S4C after a major investment project by transmission provider NTL. Even in the remotest areas served by terrestrial television, high quality stereo sound can be received with the benefit of an all-digital path from the studio to the receiver.

The engineering work has included modifications or complete replacement of transmitters at over 50 key sites throughout the UK. NTL promised in early 1994 to complete NICAM coverage by the end of 1996, and the final installation was achieved at Skriaig, Isle of Sky, on December 6th.

John Roberston, chief engineer at Grampian Television said, 'We have some of the most isolated viewers in the UK and its excellent that we can all have the same superb quality of stereo TV sound, be it central London, the Western Isles or the Orkneys. NTL has put a lot of effort into keeping the networks right up-to-date.

If you're wondering what NICAM actually stands for, it's Near Instantaneously Companded Audio Multiplex and, as applied to terrestrial TV, is a system which conveys two channels of near CD quality audio in addition to the normal analogue mono sound. Viewers require a stereo set or video recorder fitted with a NICAM decoder.

## T2FD UNIVERSAL MAGNETIC BALUN

Wellbrook Communications have launched the T2FD Universal Magnetic Balun specifically designed to



construction of the T2FD antenna. A specially wound 9:1 Balun, together with a thick film  $500\Omega$  5W termination resistor, is fitted into a small ABS box. The completed assembly is encapsulated in epoxy resin to ensure reliability in the most severe weather conditions.

Using this Balun removes some of the daunting problems faced by the home constructor of a T2FD antenna of winding the Balun, providing the separate termination resistor and then 'potting' the completed assembly.

The unit is fitted with a BNC connector for the downlead to the receiver and four screw terminals. Two of these terminals give access to the termination

resistor, the other two being for connecting to the antenna. Two 4mm diameter holes allow the unit to be screwed to the central spreader of the T2FD assembly.

An isolated feeder winding on the Balun is used to reduce noise from being coupled to the antenna from the feeder.

A data sheet provided with the unit includes comprehensive construction suggestions using readily obtainable materials.

The Balun can also be used without the termination resistor for longwire and dipole

for longwire and dipole
antennas. The T2FD
Universal Magnetic
Balun costs £27.95 plus
£2 P&P from Wellbrook
Communications,
Wellbrook House,
Brookside Road,
Bransgore,
Christchurch, Dorset
BH23 8NA.
Tel: (01425) 674174.

#### THE RECEIVER REVIEW

Twrog Press - based near Blaenau Festiniog - has just published the second edition of their useful little book, *The Receiver Review* by Dave Morgan GW4KYZ.

This is a companion to their *Rig Review* and gives basic specifications on a wide range of receivers, mainly in the frequency range up to 30MHz but with some v.h.f./u.h.f. receivers included.

The book is divided by manufacturer and even includes several old favourites from the past - Eddystone have a large section covering their receivers as have Collins, Hammarlund, Hallicrafters and Heathkit.

A final section, titled 'Various', covers army surplus, professional equipment and one-off models for the amateur bands.

If the receiver has been reviewed, to the author's knowledge, this is noted at the end of the relevent model entry. The Receiver Review costs £5.00 inc. P&P from Twrog Press, Penybont, Gellilydan, Blaenau Ffestiniog, Gwynedd LL41 4EP.

#### WORLDDAB

A new stage in the world-wide spread of digital audio broadcasting - DAB - has been marked by the inauguration of a World DAB Forum to succeed the European DAB Forum (EuroDAB) founded in 1995.

At least twenty countries, including Canada, China, Austrailia and India, as well as many European nations, will have operational or pilot



services running by the end of this year, when the first consumer radios will be available.

A fundamental advance in radio technology and a bigger step than the introduction of f.m., DAB will take radio into the multi-media age, offering text and data as well as near CD quality sound. DAB is the first radio system designed to work equally well with fixed, portable and car radios.

The Eureka 147 system now being introduced in Europe, Canada and planned for other countries, was devised by a consortium of European broadcasters, research institutes and electronic companies. It is claimed to be the only digital system to be fully specified and to meet the ITU's requirements for a world standard.

The President of the World DAB Forum, David Witherow, said "This is a landmark year for DAB as we prepare to make the benefits of this brilliant new radio technology available to consumers. While the initial thrust has been in Europe and Canada, we are seeing much activity in other parts of the world and through the World DAB Forum we can share experience and help resolve any outstanding implementation issues. I am confident that this co-operation will play a major part in ensuring DAB's success."

It is estimated that in Europe more than 100 million people will be within reach of DAB by the end of 1997. Most of the world's leading receiver manufacturers should be displaying consumer DAB products at the International Consumer Electronics Fair (IFA97) in Berlin this coming August.

## RETROFIT COMPUTER CONTROL

The Optoelectronics OS456 LITE is an after market board for installation into the Radio Shack PRO-2005/2006 base scanners. The addition of The OS456 LITE, hailed as providing entry level PC scanning, equips the PRO2005/2006 user with computer control via both RS-232 and CI-V interfaces. A tape remote control output is also

#### WELZ WINNER UPDATE

**Peter Herbert M1ANJ**, who won the Welz WS1000E scanner donated by Waters & Stanton Electronics, says it will make a welcome addition to his shack, and also for use when he is out and about. Peter passed both parts of the City & Guilds Amateur Radio Examination last May, after attending an evening class at Sawston College near Cambridge.

At present, he is trying to get to grips with Morse to gain his

amateur class A licence. Peter also belongs to the Huntingdonshire Radio Society and uses a Yaesu FT-530 dual-band hand-held, which, he says, has to double up as both a mobile and base set with a collinear mounted on the roof at about 13m.

Congratulations once again Peter!



Welz winner Peter Herbert M1ANJ.

# HEWS: NEWS HEWS: NEWS: NEWS

receiver becomes compatible with the Optoelectronics Scout and can be reaction tuned by the same in less than one second per captured frequency.

The OS456 LITE is supplied complete with leads and software to transform your ageing scanner to a computerised monitoring station.

Scan at the incredible speed of 80 channels per second - using Probe software.

OS456 LITE is supplied with leads and fixing hardware to allow a straight forward installation in to the host radio. No soldering is required. After following the comprehensive installation and set-up guide you are ready to go. ScannerWEAR and San\*Star demos are supplied with OS456 LITE. For more information contact: Waters & Stanton Electronics, 22 Main Road, Hockley, Essex SS5 4QS, Tel: (01702) 206835, FAX: (01702) 205843.

#### RSGB COUNCIL NEWS

lan Kyle GI8AYZ was installed as the 63rd President of the RSGB at a ceremony held on Saturday 8 February at the Forte Posthouse, Dunmurry, Belfast. Unlike recent installation ceremonies, lan's took the form of a Zonal Open Meeting of the Society, which was open to anyone with an interest in Amateur Radio or the Society from all parts of Ireland. This took place in the afternoon and was followed by the installation Ceremony and Dinner in the evening.

The Society also announced that the new Executive Vice-President is John Greenwell G3AEZ. Our own 'Amateur Bands' columnist, Paul Essery GW3KFE is the new Chairman of the Membership Liason Committee, filling the vacancy left by Ian Kyle when he became President. David Butler G4ASR, who compiles the 'VHF Report' column in our sister magazine *Practical Wireless*, resigned recently from the position of VHF Manager and has been replaced by Ian Cornes G4OUT, who is also continuing with his duties as VHF Awards Manager.

To bring it in line with the Society's other committees, the Repeater Management Group has been renamed the Repeater Management Committee and Chris Goadby G8HVV is its new Charman, replacing Geoff Dover G4AFJ, who was recently elected to RSGB Council.





#### RADIO AND TVDX NEWS

An interesting TVDX catch looks possible for northern UK enthusiasts with the opening of 'Channel 6' in Edinburgh on ch. E34 during mid March '97. The later than hoped for opening was delayed following delays of paperwork from the Radio Authority and DTI.

Initially some 300 text pages will be available

including news, information and local advertising. Local groups - university, council, etc. are being invited to access Channel 6's 800-page

## LORAL WINS CHINASAT CONTRACT

Palo Alto based Space Systems/Loral (SS/L), a Loral Space & Communications Ltd. company (NYSE:LOR), has received from China Telecommunications Broadcast Satellite Corporation (CHINASAT) the authority to proceed on construction of CHINASAT 8, a high-powered communications satellite that will provide video, data and digital voice service throughout China. The contract will be finalised over the next several weeks. Based in Beijing, China, CHINASAT is a division of the Ministry of Posts and Telecommunications (MPT) of the People's Republic of China.

Under the contract, Space Systems/Loral will provide the CHINASAT 1 satellite operating on both C and Ku-band frequencies. The satellite will be delivered on orbit in late 1998. Service is expected to begin in 1999 and will provide communications coverage to the

whole of China.

"This contract, coupled with CHINSAT's earlier agreement to be the exclusive Globalstar service provider in the People's Republic of China, reinforces and solidifies Loral's long-term relationship with the MPT, the major telecommunications provider in China, a large and important market for Loral," said Bernard L. Schwartz, chairman and Chief Executive Officer of Loral Space & Communications Ltd.

The CHINASAT 8 satellite, the most powerful satellite yet purchased by China, will have a total on-board satellite power of 11kW. The spacecraft will have the ability to operate 16 Kuband channels at 125W per channel, and 36 C-band channels at 37W per channel. The CHINASAT 8 satellite is

The CHINASAT 8 satellite is based on the high-powered version of Space Systems/Loral's FS-1300 standard three-axis spacecraft and will have a mission life of 15 years. This project brings the total number

of satellites in this family of spacecraft that have been built or ordered to 38, including 18 currently in production.

CHINASAT is responsible for managing, operating, and administrating domestic civil telecommunications broadcast satellite systems, developing and operating satellite telecommunications services, broadcast services, TV transmission services, and mobile telecommunications services. CHINASAT is the owner of several telecommunications satellites, China's worldclass TTC&M earth station, and other supporting facilities. CHINASAT is also China's sole distributor of Globalstar mobile satellite services, which is scheduled to begin service in 1998.

Space Systems/Loral is a full-service provider of commercial communications satellite systems and services, including launch services and insurance procurement and mission operations from its mission control centre in Palo Alto, California. SS/L currently has a total order book of more than 70 spacecraft. In addition to building CHINASAT 8, the company is the builder of INTELSAT, N-STAR, Mabuhay, APSTAR, TELSTAR, PanAmSat and M2A communications satellites; direct broadcast satellites for TCI/Tempo, PanAmSat, L-STAR and ASkyB; the latest series of weather-watch satellites, GOES (Geostationary Operational Environmental Satellite), the Japanese MTSAT, the next-generation Japanese air traffic control and weather-watch satellite; and is the prime contractor for Globalstar's 56 low-earth orbit (LEO) mobile satellites.

Loral Space & Communications Ltd., headquartered in New York City, is a high technology company that primarily concentrates in space and telecommunications.

Loral manages and is the largest equity owner of both Globalstar, which is building and preparing to launch a worldwide satellite-based digital telecommunications system, and Space Systems/Loral, the world's premier manufacturer of large, high-powered satellites for telecommunications and environmental applications.

capacity - set-up costs were around £200 000 and half that sum for annual running costs.

A possible interference source around Birmingham on ch.E2 could be the local hospital radio service, which uses 48.45MHz as a programme circuit link between the main studio at Dudley Road Hospital and other establishments in that area. Output power is claimed to be 1W wideband f.m. - a basic notch filter should reduce the problem and leave ch.E2 carrier at 48.25MHz at least useable.

The Spanish authorities have given permission for TVE to establish a commercial digital TV service called 'TVE Tematica' with financial backing of nearly £120 million in 1997.

In the Czech Republic, Nova TV has just started teletext but intends to remain with mono sound and single language transmission for the forseeable future. Next door in the Slovak Republic STV should have now hit the satellite airwaves with their terrestrial licence expiring December 31st. All TV transmitters operating on chs. R4 and R5 have closed and have re-appeared at u.h.f.

The ch.E12 TV service of TV2 Oslo carried a caption early January stating that the v.h.f. service would close January 22 and move to ch. E30 along with five other transmitters. At the time of the caption, the ch.E30 transmitter from the Tryvann Tower was operational. It's likely that the ch.E6 NRK-1 transmitter will also move to u.h.f. shortly as part of the long term plan to move all v.h.f. transmissions to u.h.f. Norkring (jointly owned by NRK and Telenor with NRK holding a 60% stake) has split with Norwegian Telecom and now Norkring owns all NRK and TV2 transmitters, the terrestrial microwave system, SNG and OB services. When NRK became a public company they became eligible for VAT/tax and received demands for £7 million - the result was to cut staff at NRK-2 and reduce programme hours to about four hours daily. The transmitters are still switched on during the day (as of early January) suggesting lots of test cards!

In Kazakstan the authorities have auctioned private broadcasting licences in two main cities (Akmola and Almaty) to overcome the problem of illegal TV

transmissions. Costing up to £100 000 and with an annual £15 000 levy the new stations will operate against the only private broacaster NTK and regional public network Kazak-TV.

## MAJOR PIPELINE CONTRACT SECURED BY TSI

Telecom Services International Ltd., the UK based system integrator, has just been awarded its first major turnkey contract.

The contract, worth almost \$650 thousand to TSI, is for the design and installation of a digital telecommunications network for a recently constructed gas pipeline in Bangladesh.

The network is configured using v.h.f. point-to-point radio links, v.h.f. repeaters and telephone interconnect. The network also includes a large PABX, complete network management system and partially redundant operation.

The network is designed to provide high quality voice and data to pumping and control stations along the pipeline's 250km length. Additionally, at each station, a repeater will be installed allowing mobiles and portables in the vicinity to make and receive telephone calls.

The project will be completed by August 1997 and will be performed in conjunction with TSI's incountry agent Transworld Ltd. in Dhaka.

TSI started business in 1996 and has concentrated it's

#### J. R. TWEEDY

SWM have recently learned of the sad news that Jack Tweedy G3ZY died on 2 January 1997

Well known in the field of amateur radio, Jack had been in business for 35 years trading as J & A Tweedy of Chesterfield. It was from Jack's emporium located in Woodhall Spa that a fourteen year old Assistant Editor, aquired his first commercial

Jack's interest in amateur radio was far and wide, operating mostly on the key. He was, for many years, a Morse examiner in conjunction with the RSGB.

Jack Tweedy G3ZY will be sadly missed.

#### NATIONAL TRANSMITTER NEWS

#### **New NICAM Stereo Service**

**Selkirk:** The Selkirk, and its low-powered relay stations, are now equipped for broadcasting BBC1 and BBC2 television programmes with stereo sound, using the BBC's NICAM 728 digital system. This uses an additional transmitted signal, quite separate from the normal nono TV sound signal. The Selkirk television transmitter is located on Lindean Moor and serves about 90 000 viewers in the Borders area.

#### **New Television Transmitters**

**Southway:** A new television relay station opened on 12 November '96 to serve the Southway and Tamerton Foliot areas about 6km north of Plymouth City centre.

The relay is a joint effort by the BBC and NTL on behalf of ITC and is located on a mast above Whitleigh Wood. It should bring good television, NICAM and teletext reception to about 430 people in the village of Southway and neigbouring Tamerton Foliot.

#### Station details

Channels: BBC 1 (South West) 55
BBC 2 63
ITV (Westcountry) 59
Channel 4 65

Antenna Group: C/D
Polarisation: Vertical
ERP: 10W
Grid reference: NS 921 796

efforts toward 'total system solutions' in developing nations. TSI can draw on extensive experience and a diverse range of products to design the most suitable solution matching the customer's requirements.

## NOISE REDUCTION FROM

Many simple receivers have one major problem, excessive high frequency noise (hiss). This noise on a signal makes it very tiring to listen to for long periods. What is needed is a noise filter - to take away the noise and just leave the wanted signal.

An ideal filter wouldn't need a power supply, and may be added to any receiver. The **Lake Electronics** NRF2 filter is such a filter.

The NRF2 is a simple looking 70x48x24mm box with an input lead, an output socket and a switch to bring the unit in and out of operation. It's supplied with two adapters (3.5/6.3mm and 6.3/3.5mm) to fit into the headphone socket of the radio, so the NRF2 can cope with any combination of socket an plug on the radio and headphones.

The NRF2 is very effective, and costs £16.50 plus £1 P&P. To order yours contact Alan Lake at 7 Middleton Close, Nuthall, Nottingham NG16 1BX. Tel: 0115-938 2509.



# SEND YOUR NEWS TO:

Short Wave Magazine
ARROWSMITH COURT,
STATION APPROACH,
BROADSTONE, DORSET
BH18 8PW.

## March 1: The 4th West Wales Amateur Radio & Computer Rally will take place at Penparcau School, Aberystwyth. Doors open at 10.30am to 4pm (disabled visitors 10am). Admission is £1. All on one level with ample free parking. There will be trade stands, computers and radio, Bring & Buy, special interest groups, Repeater Group, West Wales

Packet Group. Listen out for h.f. and v.h.f. GCOARA on the air. There's also lots more for the amateur radio and computer hobbyist, this is where the bargains are. Talk-in on \$22. Further details and trade bookings from **Katy** on **(01545) 580675**.

March 2: The West Manchester Radio Club's Red Rose Rally will be held at Horwich Leisure Centre, Victoria Road, Horwich, near Bolton of Jó Mó 1. There will be a cafe, bar, Bring & Buy, special interest groups, parking for 300 cars and children's activity room (up to 7yrs), supervised by parent. Doors open 10.30am and admission is £1, children free, Talk-in on S22. Albert on (01204) free, Tall 62980

\*March 8-9: The London Amateur Radio & Computer Show is to be held at the Lee Valley Leisure Centre, Picketts Lock Lane, Edmonton, London, N9. Doors open 10am to 5pm each day (disabled visitors from 9.30am). There will be a trade show, with over 100 exhibitors, Bring & Buy, RSGB Committee and book stands, on-demand ASOMHT. Morse tests, talk-in on 144 and 430MHz, special interest groups, disabled facilities, priority admission for disabled persons, bars, restaurants, ample free car parking and lectures. (01923) 893929.

March 9: The Wythall Radio Club are holding their 12th Annual Radio Club Rally on Sunday at Wythall Park, Silver Street, Wythall, near Birmingham on the A435, just two miles from junction 3 of the M42. Doors open from 10am to 4pm. Admission is just £1. The usual traders in three halls and a large marquee. Bar and refreshment facilities on site, big Bring & Buy stand and talk-in on \$22. More information from Rally Organiser, Chris GOEYO on 0121-430 7267 evenings, weekends

March 16: The Tiverton South West Amateur Radio Club are holding their annual mid Devon Rally at the Ponnier Market, Tiverton, Devon, only minutes from junction 27 MS. There is excellent free parking and refreshment facilities available throughout the day. Doors open at 10 mm. throughout the day. Doors open at 10am. Talk-in on S22. more details from Alan GOMAS on (0884) 252259.

\*March 16: The Norbreck Radio, Electronics & Computing Exhibition by the Electronics & Computing Exhibition by the Northern Amateur Radio Societies Association will be held at the Norbreck Castle Hotel Exhibition Centre, Queens Promenade, North Shore, Blackpool. Doors open 11am (10.45am for disobled visitors). Lots of trade stands, Bring & Buy stand, RSGB stand, amateur computer stands, free car parking, free shuttle bus from car park and wheelchoir access to all stands. Admission £2, OAPs £1, under 14s free. Peter Denton G6CGF on 0151-630 5790.

his time the big news is the Mansfield Review into the Australian Broadcasting Corporation (ABC) and its implications for Radio Australia and other ABC services. In addition I have some telecommunications news plus some more frequencies to chase and web sites to try.

#### REVIEW OF ABC

In Bandscan Australia in September 1996, I noted that as well as bearing large budget cuts, the Australian Broadcasting Corporation (ABC) would be subject to a review of its future role and direction. That review has now taken place conducted by businessman and former Optus chief Bob Mansfield.

From the point of view of SWM listeners, the big loser looks like being Radio Australia (RA). The ABC in a submission to the Mansfield Review signalled that it no longer regarded RA as being a vital part of its operations and that it needed to reassess its priorities in the area of short wave radio and international broadcasting.

The final report from the Mansfield Review has recommended that the ABC be no longer required to broadcast to audiences outside Australia. This will need a change in the ABC's charter which currently gives equal prominence to domestic and international audiences.

Managing Director Brian
Johns of ABC has been quoted as saying that a change to the charter would give the government an opportunity to influence the ABC's direction, he sees this as a risk. Given the ABC's fiercely independent stance over many years I would concur with this assessment.

Commentators here have interpreted this recommendation on international services to mean that the way will be cleared for the government to shut down Radio Australia altogether and to sell Australia Television. Reasons for the proposed closure of RA include RA's declining audience down from an estimated 100 million people in 1981 to around 20 million people today.

It is also argued that RA is an arm of Australian foreign policy and should rightfully come under the wing of the Department of Foreign Affairs and Trade (DFAT). DFAT apparently is considering running its own form of this overseas service and Minister for Communications and the Arts Senator Richard

Alston has said that RA plays a significant role in Australia's diplomatic and trade objectives.

Savings for the ABC's \$A500 million (about £235 million) budget will be in the order of \$A20 million (£10 million). Although this is relatively small taken across the entire ABC budget it is a large proportion of the \$A55 million (£26 million) that the ABC needs to save as part of the first round of budget cuts announced last year.

It is interesting to note that the day before the Mansfield Review was handed down a 1996 Cabinet submission from Minister Alston was disclosed in a major daily newspaper here. The Cabinet submission is reported to have Alston seeking this review of the ABC rather than an immediate budget cut because this approach would minimise political damage to the government.

Senator Alston denied that he was trying to influence or control the ABC and that the Mansfield Review was not a front for further cuts to the ABC. Other changes recommended by the Mansfield Review are that all television production except for news and current affairs be sourced from private production houses which would be expected to take up many of the perhaps 1000 redundancies caused by such a change.

The sale of production facilities would be expected to free up around \$A345 million (£162 million) investment in land and buildings which would then be used to hasten the process of digitisation within the organisation. The good news? The ABC will continue to remain free of advertising and commercial sponsorship and no domestic networks will be closed.

The Community and Public Sector Union is not particularly thrilled with any of this stating that the review has given the Government what it has wanted from day one - a smaller, compromised and weaker ABC. They see that the ABC's role as a truly independent broadcaster will come to an end with the implementation of the review's recommendations.

#### MORE FREQUENCIES

Again this month I have a few more h.f. frequencies for readers to check out. Last time I tabled frequencies for the Cairns School of Distance Education which broadcasts to isolated school children in that region.

This time I have spoken to two

of the other Queensland schools and bring their frequencies. The Charleville school operates at 1kW u.s.b. largely between the times 2200-0500UTC on 4.045, 5.227, 5.24**3**, 5.853, 6.945, 7.792 and 8.045MHz.

The Chartres Towers school operates the same basic times with what they call their Galah Sessions on 4.992MHz after 0500UTC. Frequencies are 4.583, 4.791 and 4.992MHz at 1kW and 4.463 and 5.221MHz at 400W. All frequencies are u.s.b.

The 4.463MHz signal is translated on the resort Hamilton Island to u.h.f. for students living there. I will bring frequencies from Brisbane, Longreach and Rockhampton next time.

The New South Wales (NSW) ambulance service uses 3.7415, 4.9515 and 7.5975MHz; the NSW State Emergency Services uses 2.5630, 2.5645, 2.5690, 2.5705, 2.5720, 2.5735, 2.5750, 2.5765, 3.7290, 3.7305, 3.7430, 3.7445, 4.5670, 4.5685, 7.3300 and 7.3315MHz; and the NSW
Department of Bush Fire Services uses 2.6615, 4.6465 and 6.9415MHz. These emergency services frequencies are from Australia's Radio and Communications magazine and have not been checked by me. Good luck!

#### WEB SITES

The Australian lonospheric Propagation Service is at http://www.ips.oz.au/ and offers a regularly updated solar terrestrial report, a range of h.f. prediction services and links to a good range of other relevant Australian and international sites. It also provides links to background information on the sun, the planets, the ionosphere and space weather.

The URL http://www.mpce.mq.edu. au/~guy/amateurs.html has a growing list of Australian amateur radio operators on the web. WICEN, now renamed from the Wireless Institute Civil Emergency Network, is at http://marconi.mpce.mq.e du.au/wicen/

I mentioned last time Bob Padula's Electronic DX Press. More details can be found at http://www.wp.com/edxp/ Paul Dwerryhouse from the University of Melbourne has a swag of short wave information

http://www.ee.mu.oz.au/s taff/pbd/SW/index.html

#### OTHER NEWS

The government has finally managed to get through the Australian Parliament a bill which will eventually lead to the sale of one third of the nationally owned telecommunications company Telstra. Proceeds are earmarked for the retirement of national debt and for an enhanced national environmental programme.

Supporters of the sale have been enthusiastic over the benefits saying that the 24 000 jobs to be lost from Telstra will be made up for with an anticipated 120 000 jobs within the general telecommunications sector. The analogue mobile telephone system in Australia will be phased out as currently used frequency spectrum is withdrawn in stages beginning on 1 January 1997.

The system will close altogether on 1 January 2000 except from a few areas where no other options are available to provide mobile telephone services to existing customers. These areas are largely sparsely populated and remote areas.

Siemens Plessey has been awarded a \$A56 million (£26 million) contract to provide 4600 v.h.f. combat net radios to the Australian Defence Force. These radios will replace transceivers that came into operation in the 1960s.

I welcome any news and comments. In particular I am interested in any s.w.l. information on Australian stations heard by SWM readers so I can chase up more details and interesting snippets from this end. My address is PO Box 208, Braidwood, NSW 2622, Australia. For personal replies please send two IRCs. Those with an Internet connection can E-mail me at greg@pcug.org.au

#### AVON

Bristol International RC:
Tuesdays, 8pm. The Little Thatch
Country Club, 684 Wells Road,
Whitchurch, Bristol. All visitors are
welcome. The club has been formed
so that all radio enthusiasts, whether
they be Licensed Amateurs, s.w.l.s or
CBers' can get together and have a
good natter and do things that you
do in radio clubs. PO Box 28, Bristol
RSO9 1GI

RSGB City of Bristol Group: last Tuesdays, 7 pm. New Friends Hall, Purdown, Bell Hill, Stapleton, Bristol BS16 1BG. March 25 - The Enigma-Eric Williams has first hand information on the fascinating facts of this incredible WW2 cipher machine. Robin Thompson G3TKF on (01225) 420442.

South Bristol ARC: Wednesdays, 7.30pm. Whitchurch Folkhouse Assoc., Bridge Farm House, East Dundry Rd, Whitchurch. March 5-15m activity evening, 12th - HF workshop for newcomers, 19th - Build a basic receiver - club project, 26th - 2nd evening to build a receiver. For more information ring (01275) 834282 on a Wednesday evening.

#### BEDFORDSHIRE

Dunstable Downs RC: Fridays 8pm. Chews House, High Street South, Dunstable, Bedfordshire. New members and visitors welcame, just drop in or call Paul G7TSJ on (01582) 861936.

#### BUCKINGHAMSHIRE

Aylesbury Vale RS: Wednesday evenings, 8pm. Hardwick Village Holl, (Hardwick is situated off the A413 between Aylesbury and Buckingham). March 19 - AGM. Gerry Somers G7VFV an (01296) 432234.

#### DERBYSHIRE

Derby & DARS. Wednesdays, 7,30pm. 119 Green Lane, Derby. Mortin Shardlow G3SZJ, 19 Portreath Drive, Allestree, Derby DE22 2BJ on (01332) 556875.

#### DEVON

Appledore & DARC: 3rd Mondays, 7.30pm. Appledore Football Clubroom. March 18-AGM. Dave Brierley G3YGJ. (01237) 476124.

#### EDINBURGH

Lothians RS: 2nd & 4th Wednesdays, 7.30pm. Orwell Lodge Hotel, Polworth Terrace, Edinburgh. March 12 - Junk sale, 26th - Flight Simulators. Tommy Main GM4DCL, QTHR on 0131-663 8501 day and evening.

#### GREATER LONDON

Southgate ARC: 2nd & 4th Thursdays. Winchmore Hill Cricket Club, The Paulin Ground, Firs Lane, Winchmore Hill, London N21 3ER. February 27 - Radio on the air, March 27 - Radio on the air. M. Viney GOANN on (01707) 850146.

Wimbledon & DARS: 2nd & last Fridays, 7.30pm. St Andrews Church Hall, Herbert Road SW19. March 14 - Junk sale. (01737) 356745.

#### HAMPSHIRE

Horndean & DARC: 1st & 4th Tuesdays, 7.30pm. Lovedean Village Hall, Lovedean Lane, Lovedean, Hants. March 4 - Natter night, 25th -Any questions? S. Swain (01705) 472846.

Southampton ARC: Mondays, 7pm. This club is now up-and-running after some years of inactivity. New members welcome. Harold McIntyre on (01703) 737715.

#### HERTFORDSHIRE

Harpenden ARC: 1st Thursday of the month from September to May, at Aldwickbury School, Harpenden. Morse classes each Monday during term time. March 6 - Annual junk sole. Further details from Peter 2E1BDB on {01727} 860631 or John G4JOV on {01582} 765821.

#### ISLE OF MAN

Isle of Man ARS: 1st Mondays, 8pm Transport House, Fort St, Douglas. Other Mondays, 8.30pm, Royal Naval Assoc, Regent St, Douglas. Every Thursday, The Manx Legion, Peel, 9pm for an informal get together. Chris Wood GD6TWF, 2 Lyndale Avenue, Peel, Isle of Man.

#### KENT

Dover RC: Wednesdays, 8pm to 10pm during term time. Duke of York's Rayal Military School, Dover. Morse classes are held from 7pm to 8pm and Novice training courses are also conducted as required at that time. The club is in the course of registering as a C&G Exam centre and hopes to be operational as such in time for the May exams next year (1997). The club also operates a CB station and encourages practical project work. Brian Hancock G4NPN on (01304) 821007.

Maidstone YMCA ARS: Fridays, 8pm. YMCA Sports Centre, Melrose Close, Maidstone, Kent, ME15 6BD. February 28 - Radio radar lecture by Nick Parnell/John Button, March 3 - EMC by Peter Pickering (RAE), 14th - Antennas by Peter Pickering (RAE), 21st - Propagation by Peter Pickering (RAE). (01622) 743317.

#### NORFOLK

Norfolk ARC: Wednesdays, 7.30pm. Formal and informal meetings at The Norman Centre, Bignold Road, Off Drayton Road between 'Asda' and Three Mile Cross Roundabout, Norwich. March 5 - Night on the air, construction QRP and Morse practice, 8/9th - Club trip to Londan Amateur Radio & Computer Show, 12th - HF NFD (c.w.) briefing, 19th - Night on the air, construction QRP and Morse practice, 26th - Science for all by Arnold G3PTB. Mike G4EOL. (01603) 789792.

#### NORTH YORKSHIRE

Hambleton ARS: All meetings held at Allertonshire School, Northallerton, 7.30 to 9.30pm. March 6 - Operating night, 20th - Construction event. More details from John GOVXH on (01845) 537547.

#### NOTTINGHAMSHIRE

Mansfield ARS: 2nd Mondays, 7.30pm. Novices particularly welcome. March 10 - Islands on the air, Ken G3OCA will be talking about this interesting aspect of amateur radio. David Peat GORDP on (01623) 631931.

South Notts ARC: Wednesdays, 7pm. Meetings held (in term time) at Fairham Community College, Farnborough Road, Clifton Estate, Nottingham. Julie Brown GOSOU. (01509) 672734. Lorna Mower, Short Wave

Send all d Magazine,

Club Secretaries:
ils of your club's up-and-coming events to:
Arrowsmith Court, Station Approach, Broadstone, Dorset BH18 8PW

#### SOMERSET

Yeovil ARC: Thursdays, 7.30pm. The Red Cross Centre, 72 Grove Avenue, Yeovil. February 27 - Club station on the air and committee meeting, March 6 - Site selection for v.h.f. by G3GC, 13th - Direct digital synthesis by G7SDD, 20th - Adjudication of club constructors contest, 27th - Club station on the air and committee meeting. Malcolm Sadler on (01460) 54657

#### WARWICKSHIRE

Mid-Warwickshire ARS: 2nd & 4th Tuesdoys, 8pm. St Johns HQ, Warwick Div., 61 Emscote Road, Warwick. March 11 - Surplus and magazine sale, 25th - Natter night. G8HRI on (01926) 424465.

Stratford-upon-Avon & DRS: 2nd & 4th Mondays, 7.30pm. Home Guard Club, Main Street, Tiddington, Stratford-upon-Avon. March 10 - Antennas by Terry Russell G3JFH, 24th - Surplus equipment sale. The Society are again arganising a course of instruction for the Radio Amateur Examination of the City & Guilds of London Institute and further details can be abtained by writing to the Chairman of the Society, Mr J. Harris G8HJS, enclosing a stamped addressed envelope. The address to write to is: 57 Evesham Road, Stratford upon Avon, Warks CV31 2PR

#### **WEST SUSSEX**


Worthing & DARC: Wednesdays, 7.30 for 8pm. The Parish Hall, South Street, Lancing. March 6 - Shart talk and discussion, 13th - Information super highway by G7PIW, 27th - The Internet by G7OIR. Roy G4GPX. (01903) 753893.

#### WEST YORKSHIRE

Wakefield & DRS: Tuesdays, 8pm. The Ossett Community Centre, Praspect Road, Ossett. March 4 -Visit to West Yorks Police Control Room, 11th - On the air, 18th - The Great Egg Race, 25th - Visit to Police Helicopter. Bob 0113-282 5519 or G3WWF@GB7WRG.

Trowbridge & DARC: 1st & 3rd Wednesdays, 8pm. The Southwick Village Hall, Southwick, Trowbridge. March 5 - Surplus equipment sale, 19th - Natter night. Ian GOGRI on (01225) 864698.





This issue is a milestone in the history of Short Wave Magazine. Sixty years ago a new magazine was launched with the following statement from the founding Editor, Basil Wardman: "Our policy will be directed to interesting and informing everyone who listens to short-wave radio. The family owning or intending to own an 'all-wave' set, will find exclusive programmes of short-wave broadcasts, useful and expert tips on getting best results, news of broadcast 'stars', tests of new sets, and many other features. The keen amateurs and experimenters will find first-class articles on new apparatus, construction, technique, and news of short-wave clubs and societies."

The first issue carried a page headed "LISTEN TO Liners, Cops and Aeroplanes, between 10 and 160 metres", a constructional article on a one-valve receiver and discussions on receivers and aerials. For your 6d (2.5p) you got 40 pages plus covers, with 12 of them being advertisements. Now you get more than twice the number of pages, each of which is 1.4 times the area - a total of three times as much for £2.50. In 1937 a pint of bitter would have cost you 3p, so today's pint of bitter is 60 times the 1937 price. This would make the equivalent price of the first SWM £4.50!

Under the editorship of Austin Forsyth G6FO, SWM was the magazine for the licensed radio amateur, leading the way in such technical matters as transistors - even going as far as showing readers how to make their own!

Next month is the tenth anniversary of the rebirth of SWM as a magazine aimed at "interesting and informing everyone who listens to radio as a hobby." It's amazing how things go full circle!

**Dick Ganderton G8VFH** 

# eters

The Editor reserves the right to shorten any letters for publication but will try not to alter their sense. Letters must be original and not have been submitted to any other magazines. The views expressed in letters published in this magazine are not necessarily those of Short Wave Magazine.

Dear Sir
We can all find many
things to complain

about, but on this occasion I want to praise. I am a disabled person, using a wheelchair, and have recently taken up short wave radio listening. But, because my disability includes a loss of agility in my hands and fingers, the whole project had to be carefully considered in order to ensure that I could successfully operate the equipment.

To this end, I contacted Mr Bob Burrows, proprietor of the Short Wave Shop in Christchurch, who has been more helpful than I could ever have hoped for. He has been to my home on no less than six occasions, setting-up and showing me how to operate equipment on a loan basis, including a long wire antenna, all in his own time after shop hours.

I know he hoped eventually to make a sale, after all, that's why he is in business, but for someone in my position, this kind of service is priceless, and I wish Bob every possible success.

Now, to finish with a small grouse, if only those who have an amateur licence to transmit would state their location after their callsign, when leaving the airwaves, it would greatly assist those of us who listen to log those on air. Hoping you will find space to publish this letter.

PS. The Short Wave Magazine is great! W. G. Boots Christchurch

Dorset

Dear Sir,

On page 39 of the February issue of Short Wave Magazine I feel Brian Berry adds to the confusion

Berry adds to the confusion regarding 'bits and baud' rather than resolving it. He is quite correct to say that Baud rate is a measure of the signalling rate of a system.

However, what he then says is very confused. If a signal represents a single bit, as it does in FSK or PSK, then the bit rate and baud rate are the same. However, if we use a signal to represent two bits, as in QPSK (four-phase signals), or

three bits, as in QAM (eightphase/amplitude signals), then the relationship is different.

For QPSK the bit rate is twice the baud rate and for QAM it is three times the baud rate. As the baud rate of a band limited channel is essentially fixed, we have to use these multi-bit signalling schemes to achieve higher bit rates. Maybe you could consider a longer piece along the lines of the above to really clear up the confusion.

Mike Ferriday

Mike, you are indeed quite correct. What we omitted to do was actually qualify the statement in the box to say that it related to FSK. Thanks for raising this important point. - KN

Dear Sir

Re: the article by Ray Loveland in December SWM on valved sets. No, Ray, it is not impossible to construct 465kHz i.f.s, We have done it, the ones they called Hams. I am past the sell-by-date with crippled hands, but I could still do it and do the job properly by adding variable selectivity.

The trouble with today's amateurs, note I did not say Hams, is that they spend too much time on the black box and not enough on finding out how radio works, or do they just want to 'chiter' like a lot of old Hams.

Jim Ex GI2 Belfast

Jim, I hope that you have got your fireproof jacket on. I have just spent the weekend in Lisburn with the new RSGB President and I know that he believes fervently in the self-training aspect of amateur radio. **Ed.** 

Dear Sir

In the January 1997 issue of your magazine,

letter asking for readers memories on the German wartime broadcaster, Wm Joyce ("Lord Haw Haw"). May I take this opportunity to thank you for publishing my letter and your readers who replied to my request for the invaluable

information that they have sent to me.

The response was terrific. The letters in some cases said, 'You are probably well aware of this book or that information', I wasn't! Wm Joyce was before my time, so all the information I received was very beneficial. I received replies from as far afield as Bordeaux, France.

My project is now under way, through your readers I now have many lines of research to follow. To receive help such as that given by you, by printing my letter, your readers for taking the time and expense to write to me, not only makes the project more interesting, it makes it more worthwhile knowing that a complete stranger is willing to go out of their way to help someone else.

Once again, many thanks.

Derek Denton

Oldham

Lancashire

This just shows how far afield SWM gets. It is also indicative of the nature of a SWM reader. **Ed**.

Dear Sir

After a space of 27 years I have gone back to being a s.w.l. and regularly buy the SWM each month. I have a Panasonic 11-band communications receiver, model no DR49 RF-4900 LBE and I would like to find out more about it.

I have the operating instructions, but seek more information and a circuit diagram. I have written to Panasonic UK and they have no knowledge of it at all and no information. Is there anybody out there who has one and can give any information or advice, it would be much appreciated.

I was greatly interested in your article on the old HAC kit radios. I have one which I bought for my son to build 30 years ago. It is a 2-valve version using Tungsram LD2 valves and three Denco Green Octal plug-in coils from 9-170 metres. I would like to transistorise it, or am I ruining a collectors item? Can I get a circuit diagram using the existing components possibly from C.M. Lindars himself?

I am in my 78th year and

have had a great interest in short wave radio all of my life. It started in my Army days, as I used to have to take my duty turn operating the 19 and 22 Sets that we used to have in the Second World War.

I will continue to buy SWM on a regular basis and I thank you in anticipation of your reply or publication of this letter.

#### Alfred Graham Kingsbury London

All right, SWM readers, can you help Alfred? As to transistorising a HAC valved receiver, I don't know about it being a collector's item, but it would certainly loose a lot of its appeal. Why not build a new transistorised version, but still using the original plug-in Denco coils? Ed.

Dear Sir

Your reader I.G. Bennett (February '97 issue) asks if there is a solid-state rectifier to replace the GZ34 valve in the RA17L and if it would appear practicable to do so by wiring two 1N4007 diodes across the GZ34 valve base. However, the GZ34 is an indirectly heated rectifier with a longer 'warm up' time than the remaining valves in the RA17, which then present a load to the h.t., reducing it to the required value.

À solid-state rectifier produces a peak voltage h.t. almost immediately on switch on, probably with detrimental results to the smoothing electrolytics and other components. (Note, the American version of the RA17L does use solid state rectification, but apart from their own range of valve equivalents, may also have an h.t. delay).

The GZ34/CV1377 valve is still available at a reasonable price and often seen at rallies, is normally long lasting and should not be replaced by a directly heated one ,or the same problem as that with solid-state rectifiers can occur. This also applies to the RA17 Mkl/II, which often have a GZ33/CV378 rectifier (where the GZ34 may be used as a replacement), or any other of the older valve RXs, which have an indirectly heated valve.

As previous letters indicate, there are a considerable number of RA17 add-ons, noticeably the v.l.f. converter, s.s.b. and PAN adapters, some appearing at rallies, but unfortunately, not so often nowadays. However, the RA17 has a useful facet in the 10kHz i.f. output being readily available to which, with care, may be attached experimental equipment. To this outlet I have added a reworked ex-MOD s.s.b. unit and a home-brew n.b.f.m. adapter. A v.l.f. upconverter to 10MHz, a 2m down-converter to 28/30MHz and a tuneable v.h.f. down-converter to 21.4MHz extends the coverage.

The Racal Diversity Gate, also found at rallies, is fed from the 100kHz i.f. outlet and apart from its primary mode is useful for its self contained b.f.o. and signal detectors allowing the RA17L to be used with a.g.c. on on/off keyed signals and good resolution of s.s.b. signals, FAX and other data signals on the Delivery Gate.

N. L. Smith Stoke-on-Trent Staffs

Dear Sir
As a new reader to
SWM I must thank you
for a well informative
publication at an affordable
price to those on a low income.
Please keep up the good work!

I was wondering if your 'Letters' page might be appropriate for helping me with a quest which I have been on for over two years. I am trying to obtain either a picture or actual unit of a dry 279/U or 289/U battery, which I believe was used by the MOD in the 1950s. I collect radio and telephone equipment from the military and I have a battery tester for these batteries and wish to display it with an original battery.

I hope there is a reader out there that can help me.

D. Stansfield Norwich

Is there something you want to get off your chest?
Do you have a problem fellow readers can solve?
If so then drop a line to the Editor.
IF YOUR LETTER IS PUBLISHED YOU
WILL RECEIVE A £5 YOUCHER TO
SPEND ON ANY SWM SERVICE

#### Dear Sir

I wonder how many of your current readers were around when the *Short Wave Magazine* was first published? Was it 1937 or thereabouts?

From its inception, I was an avid reader. The enclosed picture was published in the magazine, I believe in August or September of 1938, showing me in my little shack along with what was standard in those days, a home-made 3-valve receiver. I must confess I look a little older now, but maintain an interest in our fine hobby.

The magazine has changed quite a lot since the late 30s, but still provides a lot of fine features for young and old

alike! So, how far back do some other readers go? Might be fun to find out!

Mr J. Hunt G2FSR (since 1938) Brighton

Indeed, Mr. Hunt, the first issue of SWM was published exactly 60 years ago -March 1937. Any other readers out there who have been readers since issue one? Ed.



### SWM SERVICES

#### SUBSCRIPTIONS

Subscriptions are available at £25 per annum to UK addresses, £30 in Europe and £32 (Airsaver), £37 (Airmail) overseas. Subscription copies are despatched by accelerated Surface Post outside Europe. Airmail rates for overseas subscriptions can be quoted on request. Joint subscriptions to both Short Wave Magazine and Practical Wireless are available at £45 (UK) £54 (Europe) and £58 (rest of world).

#### Components for SWM Projects

In general all components used in constructing SWM projects are available from a variety of component suppliers. Where special, or difficult to obtain, components are specified, a supplier will be quoted in the article.

The printed circuit boards for SWM projects are available from the SWM PCB Service, Badger Boards, 87 Blackberry Lane, Four Oaks, Sutton Coldfield B74 4JF. Tel: (0956) 374918 (Mon. - Fri. 9am - 5.30pm).

## Photocopies and Back Issues

We have a selection of back issues, covering the past three years of SWM. If you are looking for an article or review, or whatever that you missed first time around, we can help. If we don't have the whole issue we can always supply a photocopy of the article. Back issues are £2.60 each, photocopies are also £2.60 per article, plus £1.00 for subsequent parts of serial articles.

Binders, each taking one volume are available for £6.50 plus £1 P&P for one binder, £2 P&P for two or more, UK or overseas. Please state the year and volume number for which the binder is required. Prices include VAT where appropriate.

Orders for back numbers, binders and items from our Book Service should be sent to: PW Publishing Ltd., FREEPOST, Post Sales Department, Arrowsmith Court, Station Approach, Broadstone Dorset BH18 8PW, with details of your credit card or a cheque or postal order payable to PW Publishing Ltd. Cheques with overseas orders must be drawn on a London Cleating Bank and in Sterling.

Credit card orders (Access, Mastercard, Eurocard or Visa) are also welcome by telephone to Broadstone (01202) 659930. An answering machine will accept your order out of office hours and during busy periods in the office. You can also FAX an order, giving full details to Poole (01202) 659950.

#### Technical Help

We regret that due to Editorial time scales, replies to technical queries cannot be given over the telephone. If you require help with problems relating to topics covered by *SWM*, please write to the Editorial Offices, we will do our best to help and reply by mail.



# Love Elec

## Your Window To The World



WINRADIO integrates advanced radio receiver technology and the power of your PC to create a stunning new concept in communication technology. Using the key board or a mouse, WINRADIO can be operated exactly like a professional radio receiver with controls and displays you would only find on high quality equipment.

WINRADIO is a 16-bit PC card which slots into your PC and uses powerful Windows software to control the receiver functions. Comprehensive on-line help is always only a keystroke away.

WINRADIO is unique - there is nothing quite like it and many of our hobby customers who have already invested in it tell us they are having great fun with it. Our professional customers which include police forces, and a number of government agencies and broadcasting organisations tell us it is a powerful monitoring tool with enough perfomance even for their demanding needs and integrates easily into their new computer based monitoring systems.

In WINRADIO there is a rich variety of powerful scanning options, some of which can only be found on the highest-end receivers. WINRADIO makes scanning easier than ever. It can be the most amazing and entertaining PC add-on you ever had!

Specifications:

Receiver type

PLL synthesised triple conversion

**Tuning steps** 

Modes

superheterodyne

Frequency range 50kHz to 1.3GHz 1kHz to 1MMHz

AM, FM-W, FM-N, USB, LSB

System Requirements

IBM PC compatible computer with 386

processor or higher

DOS 3.3 or higher, or Windows 3.1 or higher (including Windows 95)

640k RAM (4MB recommended for

Windows

Vacant slot for 16 bit interface card Speaker or headphones with standard

3.5mm stereo plug

NOW JUST £329.00

plus £10.00 for Courier Delivery

## RCON

#### **Receiver Control Program for Windows**

Control of receivers and scanners by computer is really catching on, and RCON has fast become the leading package! Running on the popular Windows operating system, RCON makes controlling your receiver so easy, from tuning to memory control and scanning - there's even an on-screen tuning knob! The complete WDXC Transmissions in English database is included for instant selection of any station plus RCON can also access the Klingenfuss Super Frequency List on CD ROM giving SWL's instant access to an enormous utility database - click on the frequency and the radio is tuned! You can even make up or import your own database records too. If you have a SoundBlaster card you can even record signals direct to disk and play them back later and with the most modern receivers you get advanced features like spectrum display - a great way to look for new signals. Ask for our datasheet or download the full 100 page manual from our Website and see the full potential

RCON is just £49.95 plus £3.00 P&P

# GARMIN



**GPS12XL** 

This model continues to lead our GPS sales. Ideal for use in car, or out hiking or even at sea, the **GPS12XL** is great for finding your way to places - and back again! If you want added versatility ...

Lowe Price

£249.00



# tronics Ltd



## YUPITERU **MVT9000**

Now available from Lowe

just £399.00

carriage £10.00



Yupiteru have an international reputation for quality scanners probably because they both design and manufacture their own products. You can tell this just by picking one up - quality case, quality components and inside quality construction. That of course, ensures quality perfomance and MVT9000 is no exception.

Advanced features like station naming and bandscope will attract the more discerning scanner enthusiast whilst those buying a sconner for the first time will find it easier to use than many others, despite the long list of features



These things are terrific<mark>l Imagine</mark> being able to do away with local noise on HF. Just connect the ANC4 into the antenna line, collect local interference signals using another antenna and tune it up. Great feedback from customers tell us the ANC4 is a winner!

Carriage £10.00

ANC4 £189.95



The NIR10 is our best selling DSP noise reduction filter. Great for removing heterodynes or multiple tones from interfering RTTY signals and can act as a superb bandpass filter with variable bandwidth and centre frequency

Carriage £10.00

NIR10 £299.95



For those with tough noise and interference problems the NIR12 is the answer, Dual DSP processing chips together with advanced software programming ensures you can reduce the most stubborn interference down to a manageable level

Carriage £10.00

NIR12 £399.00

JPS are renowned all over the world for quality and innovation, particularly in the professional DSP markets. If you want noise reduction, go for the very best - JPS!



## NIGHT

#### **NV100 Compact with** Illuminator

- Tremendous Night Vision performance at an economical price
- Clear optics with wide field of view, good for close range viewing
- Optimum blend of light amplification, magnification and compact size
- Includes slide-on infra red illuminator for bright viewing in complete darkness

ONLY £349.00



### Moonlight Mini

- Sleek miniature design only 5.5 inches long
- Lightweight for comfortable extended viewing
- Slips easily into your pocket, briefcase or purse
- **Built in infa red illuminator** for use in complete darkness

ONLY £299.00

Ideal for many sporting activities, including sailing, camping, fishing, and great for security down on the farm, schools, industrial sites and even at home - for things that go bump in the night!

#### STOP PRESS!



We've just found this amazing new active antenna for GPS receivers. Works with GPS45's and others and is complete with 5m cable. BNC plug and magnetic base - ideal for mobile applications and the

An even more amazing £39.95

#### Branches at...

**Bristol & Wales** 79 Gloucester Road, Patchway, Bristol BS12 5QJ Tel 0117 931 5263 Fax 0117 931 5270

East Anglia 152 High Street, Chesterton Cambridge, CB4 1NS Tel 01223 311230 Fax 01223 315099

**North East** Unit 18B Airport Industrial Estate Newcastle, NE3 2EF Tel 0191 214 5424 Fax 0191 214 0761 Yorkshire 12 Station Road, Crossgates

Leeds, LS15 7JX Tel 0113 232 8400 Fax 0113 232 8401

South West 117 Beaumont Road St Judes Plymouth PL4 9EF Tel 01752 257224 Fax 01752 257225 **Lowe Electronics Ltd Chesterfield Road** Matlock Derbyshire DE4 5LE

Tel 01629 580800 Fax 01629 580020 Email: info@lowe.co.uk URL: http://www.lowe.co.uk

Showroom opening hours are 9.30am to 5pm Mon-Fri and 10am to 4pm on Sat, but check with our local branches as times may vary Need more info? We've got some great info packs available to help you choose the most suitable products for your needs. Packs of interest to amateur radio operators include HF transceivers, VHF transceivers, Antennas, Data Comms and Amateur accessories. We also have packs dedicated to GPS receivers, scanners and decoding. To order any of our packs, just send us four first class stamps for each pack requested plus your full name, address and telephone number to our Matlock address and we'll do the rest!

# SOUTH MIDLANDS COMMUNICATIONS

AOR ★ KENWOOD ★ DAIWA ★ COMET ★ YAESU ★ STRUMECH VERSATOWER ★ LAFAYETTE ★ HY-MOUND ★ MANSON

**TERELEADER TNC-24 MkII** 



Multimode data terminal. Packet, CW, RTTY, PSK modem, etc.

## DATA PRODUCTS

We offer the widest range in the UK

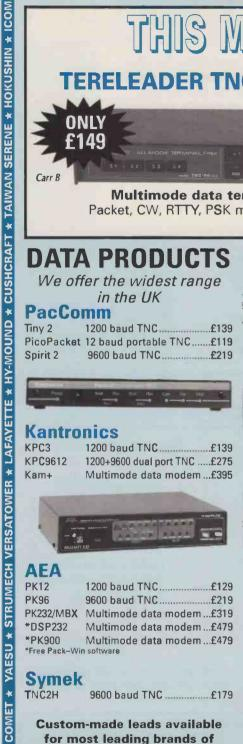
#### **PacComm**

Tiny 2	1200 baud TNC	£139
PicoPacket	12 baud portable TNC	£119
Spirit 2	9600 baud TNC	£219

### **SCANNING RECEIVERS**

500kHz - 1900MHz. AM, FM, FM wide, SSB, CW. 1000 memory channels. **OUR PRICE £315** 





**AEA** 

PK12

PK96

\*PK900

Symek TNC2H

\*Free Pack-Win software

KPC3	1200 baud TNC£139
KPC9612	1200+9600 dual port TNC£275
Kam+	Multimode data modem£395

1200 baud TNC.....£129

9600 baud TNC....£219

Multimode data modem ...£479

Multimode data modem ...£479



#### **AOR AR-5000**

10kHz-2600MHz. All mode, AM, FM, USB, LSB, CW. 100 memory channels.

**OUR PRICE £1559** 

#### MVT-7100E

530kHz-1650MHz, AM, FM, SSB, WFM 1000 memory channels.

#### **NEW LOW PRICE** only £269



AOR AR-3000*A* 

Carr D

100kHz - 2036MHz. SSB, CW, AM, FM, FM wide. 400 memory channels. **OUR PRICE** 

£799

# 9600 baud TNC .....£179

# ICOM

25MHz - 2GHz. AM, FM, WFM, SSB. 900 memory channels.

**OUR PRICE £1249** 

#### HF RECEIVERS

# FRG-100

50kHz-30MHz AM,

USB, LSB, CW, FM, 100 memory channels.

**OUR PRICE £499** 

#### **AOR AR-7030**

0-32MHz. AM(SYC), AM, USB, LSB, CW, DATA &

NBFM. 100 memory channels. Made in UK.

OUR PRICE £729



KENWOOD R-5000 AOR ★ KENWOOD ★ DAIWA ★ COMET ★ YAESU ★ STRUMECH VERSATOWER

\* LAFAYETTE \* HY-MOUND

CUSHCRAFT \* TAIWAN SERENE \* HOKUSHIN \* ICO

100kHz - 30MHz. SSB, CW, AM, FM.

100 memory channels.

OUR PRICE £939 Carr D ICOM R-72DC

AM, SSB, CW, FM, RTTY (optional). 99 memory channels.

**OUR PRICE £775** 

SEE US AT THE LONDON SHOW, STAND M, IN THE RED HALL

**Custom-made leads available** for most leading brands of transceivers. £14.95. Only £7.50

PK232/MBX Multimode data modem ...£319

if purchased with a TNC.

All discounts are based on recommended retail prices CARRIAGE: A = £2.75 B = £5.50 C = £9.50 D :

Showroom/Mail Order 9.30-5pm, 9-1pm Sat Tel: (01703) 251549 Service Dept Tel: (0113) 235 0606 9-5 Mon-Fri Email: amateur@smc.comms.com SMC Siskin (SMC HQ) Data Communications Hotline Tel: (01703) 254247 9.30am - 5pm for personal callers 9.00 - 9pm for telephone queries. SMC Ltd HQ Southampton: S M House, School Close Chandlers Ford Ind Estate, Eastleigh, Hants SO53 4BY. Tel: (01703) 255111 Fax: (01703) 263507 ARE Communications: 6 Royal Parade Hanger Lane, Ealing, London W5A 1ET. Tel. 0181-997 4476 9.30am - 5.30pm Mon.-Fri. 9.30am - 1.00pm Sat. Reg Ward & Co: 1 Western Parade, West Street, Axminster, Devon EX13 5NY. Tel. (01297) 34918 9.00am - 5.15pm Tues-Sat

SMC (Northern): Nowell Lane Ind. Estate, Nowell Lane Leeds. Tel. (0113) 235 0606 9.30am - 5.00pm Mon. Fri. 9.00am - 1.00pm Sat.

TELEX ★ AEA ★ TOKYO HY-POWER ★ MFJ ★ MIRAGE KLM ★ HENRY ★ MANSON ★ REXON ★ AOR ★ KENWOOD ★ YAESU

AOR \* KENWOOD \* DAIWA \*



# Gain on the Cheap VHF/UHF Scanner Band Antenna

Joseph J. Carr discovered by accident that an h.f. long wire antenna can work very well on v.h.f. and above. In this article he explains why.

ne night many years ago, a friend of mine and I were operating his amateur radio station. We were using a Gonset Communicator III on the 144MHz amateur band. That single channel, crystal controlled transceiver put out all of 6 or 7W, so we normally loaded it into an 11-element, 144MHz Yagi beam antenna. Lots of gain, and good signal reports, resulted. But this one night we were getting exciting signal reports, seemingly much better than usual, with no propagation anomalies to explain it.

After about two hours, I noticed that (being unfamiliar with another fellow's shack) I'd made a mistake connecting the antenna to the 144MHz

transmitter. Instead of the 144MHz beam, I'd connected the coaxial cable from an 3.5 - 28MHz (80-10m) trap dipole. For about an hour we compared received signal strengths (as read on the 'S'meter) by transfering back and forth between the Yagi and the trap dipole. As a couple of newcomers to amateur radio, neither of us knew why it worked so well, but my mentor, Mac Parker W4II, explained it: on 144MHz the 40.2m trap dipole was

acting like a 20 wavelength long-wire antenna, which produces a gain between 15 and 20dB.

It wasn't too many years later that I ran across another


long-wire application at v.h.f. David was a fellow electronics technician working in a shop with me. He came from West Virginia, and in the late 1950s you had to be either clever or rich to get good TV signals in his hometown. And it wasn't because the signal was blocked by West Virginia's well-known mountains, for he had a 'clear shot'. The problem was one of distance - he was a long way from the nearest TV station. It operated on a frequency around 174MHz, but produced only a very noisy, unwatchable signal at David's home. So, being a resourceful technical type,

he rigged up a cheap wire Vee-beam that was approxim-ately 21m long on each leg, which produced a gain between 13 and 15dB!

Those two events early in my electronics career gave me a healthy respect for wire antennas operated in the v.h.f. and u.h.f. bands. The same techniques that worked on those antennas will also work for scanner receiver operators. These methods are ways of getting gain on the cheap.

#### **Long-Wire Antennas**

One form of the basic longwire antenna is shown in **Fig. 1**. By definition, the






Fig. 1: The basic resonant (unterminated) long-wire antenna.

Fig. 2: The non-resonant, terminated long-wire.

radiator element must be greater than two wavelengths (≥2λ) (**Fig. 1**). At first glance, the long-wire looks a bit like the end-fed, ground referenced, random length Marconi antenna, but the resemblance is superficial. For long-wires greater than about three wavelengths, the antenna is actually of the Hertzian form

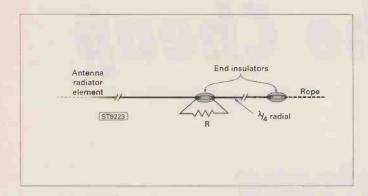


Fig. 3: Method of using a counterpoise ground with the terminating resistor.

because it is basically a number of half-wavelength dipole antennas connected in series.

This version of the long-wire antenna is called a 'standing wave' antenna because it is not terminated on the far end. Waves can traverse the wire in either direction. When they reach the unterminated end, they reflect back towards the feedpoint. When the forward and reflected waves interact, they form the usual standing wave pattern.

The traditional long-wire antenna is fed by openwire, parallel transmission line, 450Ω twin-lead or some other form of parallel line. In the version of Fig. 1, however, the antenna is fed from  $75\Omega$ coaxial transmission line through a 4:1 BALUN transformer. This is a more reasonable feed method for most receiver operators, even though it results in a bit of a mismatch. Unfortunately, if you utter the demon word 'v.s.w.r.' people shudder in dread. but the effects of v.s.w.r. on most receiver systems is not as great as one might think. Lonce made a series of v.s.w.r. loss calculations in my job, and was shocked at how low the worst case scenarios were, even up to about 2.5:1. The losses are real, but not too terrible. It is, therefore, reasonable to use a v.s.w.r.-antenna if it provides other benefits.

The BALUN transformer used with the v.h.f./u.h.f. long-wire should be designed for v.h.f. use. Although I've seen special v.h.f./u.h.f. 50Ω BALUNs offered in catalogues, it is a lot easier to obtain 300:75 $\Omega$ BALUNs from television parts distributors. These transformers are designed to be hooked onto the antenna terminals of a television not designed for coaxial cable. Again, the loss inherent in a 75/50Ω mismatch is not tremendous.

In order to make the antenna work with the BALUN transformer, it is necessary to use at least one radial per frequency band at the other end of the BALUN transformer secondary winding. These radials are quarter wavelength, so the physical

length can be found from L = 75/F, where the length (L) is in metres and the frequency (F) is in MHz. Radials from a number of bands can be connected to the same point, as shown in Fig. 1, forming a radial 'spider'. The resonant longwire is resonant on a number of frequencies, and each band should have its own radial.

The version of the longwire shown in **Fig. 1** is called a 'resonant longwire'. Even though it is resonant, the performance radiation and reception changes sharply with frequency.

Given that wavelengths at v.h.f./u.h.f. frequencies are short, obtaining space for multiple wavelengths is not too difficult. For example, at 150MHz,  $\lambda$  is 2m, so a 3 $\lambda$  antenna is only 6m long. At 500MHz, the situation is even better - 3 $\lambda$  is only 1.8m long. These relative sizes make it very easy to obtain lengths out to ten or twelve wavelengths at v.h.f./u.h.f. frequencies.




Fig. 4: The basic resonant Vee-beam antenna.

does not change very rapidly with changes in frequency, provided that the length is greater than three wavelengths. On antennas less than three wavelengths, the angle of

The resonant length of a long-wire antenna is found from:

L = 300 (N-0.025)/F

Where the length (L) is in metres, the frequency F is in megahertz, and N is the integer number of wavelengths desired for the length of the proposed antenna.

The resonant long-wire antenna will, according to the equation above, work well on a number of different frequencies (corresponding to different values of N for the same length, but different frequencies). At odd integer quarter wavelengths, the long-wire antenna becomes heavily capacitive, so is somewhat less useful.

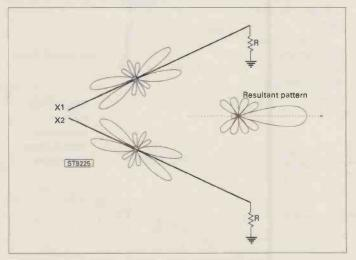


Fig. 5: The non-resonant Vee-beam antenna.

## **OMMUNICATIONS**

The accessory specialist

#### FROM Q-TEK

#### **Q-TEK** APOLLO 2000

covers 0-1650MHz and is just 20" tall (collapsed). Supplied with coax and BNC plug fitted. Are you looking for a compact indoor antenna that covers VHF/UHF and short wave. The Apollo 2000 offers the best possible performance available from an indoor antenna. It gives excellent performance on SW. Thanks to its built-in magnetic balun feeding a multi telescopic array and even greater HF performance can be obtained by utilising the

earth point supplied at the base of the antenna. VHF/UHF performance is maximised thanks to its adjustable telescopic

ONLY £49.95 P&P £5

#### **Q-TEK** HF INDUCTIVE INTERFACE

Do you own a scanner with short wave coverage? Have you ever heard SW signals on it? Do you find that all you hear is noise? We've now solved your problems. Presenting the Q-Tek HF inductive interface. Allows the connection of any external long wire of HF antenna to any scanner that has a BNC connector. No direct contact is made with the actual receiver so therefore the usual overloading and noisy breakthrough problems are eliminated. Simply connect the long wire antenna to the push terminal on the top of the interface and attach to your scanner in place of you existing antenna. We guarantee you'll notice a difference. (0-30MHz)

ONLY £12.95 P&P £1

#### Q-TEK HF-30

An amazing new design concept in compact HF antennas. Thanks to its six-stage multi resonant coil system stacked vertically utilising a magnetic balun at the base you can obtain better results than ever. Experienced from a compact-vertical HF antenna. (S0-239 fitting:- 4' high - clamps to any mast up to 2" dia). 0-30MHz.

ONLY

SUPERB HF SHORTWAVE ANTENNA

#### **SCANNING ANTENNAS**

### NEW

#### **AIR-44'N'**

NEW AIR-44'N' Prof. quality airband antenna (Base - Civil & Military Air). Thanks to the huge success of the Air-33 we have now produced a slighter higher gain version with a low-loss N-type fitting (1.7m long). (Gain 6.6/9.65dBi). £69.95 P&P £8

AIR-33...1m long (3/6dB) ......£44.95 P&P£5

NISSEI HS-8000

Miniature wideband scanning antenna covers 25MHz-2.8GHz.

RRP £24.95 P&P £1

DB-770H

Telescopic antenna with wideband RX 25 -

1300MHz RRP £24.95 P&P£1

TSC-2602

Flexible Wideband Antenna 25 - 1300MHz 14" Long.

Superb for scanners

£22.95 P&P£1

Includes 5m coax + BNC fitted. (4" long).

#### HANDHELD ACCESSORIES

## MULTI-BUY

**EP-300** 

Deluxe over the ear earpiece. Buy 1 £9.95 + £1 P&P. Buy 2 £15.00+ £1 P&P.



£9 99

QS-200 f9 99 OS-300 Desk stand £19.95

#### Air vent holder. P&P £2 on all mounts

Matches all handhelds can be worn on the belt or attached to the quick release

P&P £1

#### SCANMASTER SP-55

Boost reception of your scanner with this pre-amp. 25-1500MHz, variable gain, band pass filters.

RRP £69.95 P&P £3.50



### 5th EDITION UK SCAN **DIRECTORY**

£18.50 P&P FREE

# **2 SCANNER BUSTERS 2**

Overcome new technology and listen into what you want to hear. OUR PRICE **£6.00** P&P1

#### H.F. ACCESSORIES

# VECTRONICS



This is a superb self contained antenna system for inside the house/flat. (built in preselector). RRP £79.95 P&P £4

Sony AN-1 active antenna system ......£68.95 P&P £6 Sony AN-100 active antenna .... .£49.95 P&P £5 Sony AN-71 pull out S.W. antenna .......£9.99 P&P £1



500kHz-30MHz ATU with built in balun. Ready built £69.00 P&P £5

CTU-8 shortwave ATU .....£49.00 P&P £5 AT-2000 ATU with Q selector .....£99 P&P £5

#### **NEW SP-1 SPYWIRE**

Ideal for any receiver. Receives all short wave bands. All mode, no ATU required. Built in balun. SO239 connection. £24.95



#### SP-350V

Be protected this summer! Inline lightning surge protector.

INTRO PRICE £19.99 P&P £1

#### **OTEK LW-2**

The ultimate in high quality long wire antenna kits. Complete ready to go wire antenna that should last forever - don't forget

you get what you pay for! (0-30MHz) length adjustable up to 150ft. **£39.95** P&P £5.

(All parts - high quality and replaceable)

A brilliant new compact indoor antenna that

### **IEW DB-32**

A miniature wideband antenna. Receives 30 -1200MHz. BNC fitting only 1.5" long. It's superb (for its size).

RRP **£29.95** P&P£1

TSA-6671 New ultra small BNC magmount. Amazing. Allows you to use any existing BNC antenna from your scanner to transceiver on your car without having to purchase a car antenna. (Supplied with 3m miniature coax + BNC fitted).

Our price £22.95 P&P £1



DON SHOWROOM & MAIL ORDER:- 0181-951 5781/2 Address:- 132 High St. Edgware, Middx HA8 7EL

# HAMON

## COMMUNICATIONS

#### SCANNING RECEIVERS



The ultimate all mode base receiver. 100kHz-2GHz. Partex your old receiver and move into the 21st

century. RRP £1695. OUR PRICE F

Interest free credit available. Send us four post- dated cheques for £362.50 (incls. P&P UK mainland).



#### **AOR AR-5000**

Wideband all mode base receiver, Covers 10kHz-2600MHz (all mode)

RRP £1749. OUR PRICE £1495.95



#### **AOR AR-7000**

New communications receiver.

OUR PRICE ETBA



#### UNIDEN BC-9000XLT

500 channel base scanner covers 25-550/

760-1300MHz. **£299.95** FREE P&P

#### **POWER SUPPLIES**



#### **PORTABLE 12V** POWER STATION

Charges from AC mains or trickle charge from car cigar lighter using lead supplied. Has 12AH

sealed nicad cell and dramatically reduces HF car electronics noise. RRP £54.95.

**OUR PRICE £46.95** CARRIAGE £10

#### HANDHELD SCANNERS



#### **YUPITERU MVT-7100EX**

100kHz-1650MHz. Wideband scanner with SSB. RRP £349.95

OLIR PRICE £259.95



#### **YUPITERU MVT-9000**

New wideband scanning receiver covers 530kHz-2039MHz. (All mode) RRP £489.

OUR PRICE EPHONE

#### **AOR AR-8000**

The ultimate h/held scanner covers everything from 500kHz-1900MHz without gaps. All mode AM, NFM, WFM, USB, LSB + CW. RRP £410.

OUR PRICE **£299.00** 

Case for 8000AOR soft case	£17.95
AR-5000Comms receiver	£1495.95
ABF-125Airband filter from AOR	£29.50



#### **ICOM IC-R10**

Wideband scanning receiver covers 0.5MHz-1300MHz (all mode). Full computer access capability. RRP £379.

OUR PRICE £339.95



**YB-400** 

#### **NETSET PRO-44**

50 channel handheld scanner, Listen to aircraft, ham, marine, public services and much more. RRP £149.95 OUR PRICE **£99.95** 

### QUALITY USED EQUIPMENT



### **AOR** AR-3000

Immaculate condition.

	£54	19.95
AR-3030	+ VHF converter	£549.95
Lowe HF-150	Complete system with pr	re-selector,
	speaker + rack	£599.95
FRG-100	Ex-demo	£399.95
FRG-7700	As new	£299.95
FRG-8800	+ VHF converter	£399.95
R-1000	VGC	£299.95
R-5000	+ VHF converter	£799.95
IC-R70	VGC	£399.95
AR-7030	Ex-demo	£639. <b>9</b> 5
PR-150	Pre-selector for HF-150.	£1??.??
FRT-7700	SW ATH	£59 95



#### YUPITERU MVT-7100EX

£109.95

Ex-demo. Immaculate condition. £229.			
condition.			
AR-8000	Immaculate condition	£249.95	
AR-8000	CIV moded	£259.95	
Opto Scout	VGC	£299.95	
Opto Cub	As new	£99.95	
DJ-X1	As new	£199.95	
IC-R1	VGC	£199.95	
MVT-7000	As new	£199.95	
PRO-26	25-1300MHz	£199.95	
AR-2700	Immaculate	£149.95	
ICF-2001D	VGC	£229.95	
ATS-803	VGC	£89.95	
Panasonic R	FB-65 As new	£119.95	

As new.

Not all advertisers are authorised stockists for the products they sell. Manufacturers advise customers to purchase from authorised dealers to ensure full company quarantee back-up. Haydon Communications sell only brand new factory sealed stock direct from the manufacturers and are authorised for all its brands.

#### Why buy from Haydon Communications?

- ★ Our massive buying power gives you the best possible deal
- ★ We have friendly expert advisers on hand who can offer advice and full demonstration
- ★ We offer the fastest mail order department in the business
- ★ We have fully trained service personnel
- ★ Price promise: we always try to ensure our prices are competitive and are rarely
- ★ Unlike our competitors who are closing branches all over the country, we are expanding. Our West Midlands branch is located a few miles west of Birmingham in Brierley Hill. This now gives you the opportunity to take advantage of our low pricing and still shop locally.

NEW PRODUCTS NEW PRODUCTS NEW PRODUCTS NEW PRODUCTS NEW PRODUCTS NEW PRODUCTS NEW PRODUCTS

## TELESCOPIC MASTS

#### QUALITY PRODUCTS AT AFFORDABLE PRICES **TELESCOPIC MASTS**

5 section telescopic mats. Starting at 2%" in diameter and finishing with a top section of 11/4" diameter we offer a 8 metre and a 12 metre version. Each mast is supplied with guy rings and stainless steel pins for locking the sections when erected. The closed height of the 8 metre mast is just 5 feet and the 12 metre version at 10 feet. All sections are extruded aluminium tube with a 16 gauge wall thickness.

8 mtrs £69.00. 12 mtrs £98.00. Carriage £8.00.

#### **SECTIONAL MASTS**

Aluminium mast sets available in 4 x 5 foot sections. Each section is swaged on its end so that they slide into each other. The final section is left plain to allow for a mast cap or pulley assembly. Each mast totals 20 feet in height and is available in the following sizes:

11/" dia	£19.95.	
1/4 414	L 13.33.	
l½" dia	£29.95.	
l¾" dia	£36.00.	
2" dia	£45.00.	
Carriage	£8.00.	

# 

#### **OPTOELECTRONICS - AT THE FOREFRONT OF TECHNOLOGY** NEW OPTO CUB THE XPLORER



## **OPTO SCOUT** 3.1-Mk2

Latest mini frequency finder from Optoelectronics. It will capture

and memorise up to 400 frequencies that can be recalled directly into the AR-8000. Supplied with ant, nicads and fast charger. This month we are giving away a free case worth £16. RRP £399.

SALE PRICE **£349.95** 





The Cub is ideal for communication, surveillance and recreational monitoring applications. From 10MHz-2.8GHz. The Cub has maximised sensitivity

for detecting RF in the near field and displaying the frequency detected. The cub features a digital filter that reduces false counts and random noise, digital auto capture that acts like an intelligent hold button allowing any frequency captured to remain displayed as long as needed. RRP £139

CC30 Opto carry case... ..£14.95 P&P £1

A universal interface which allows multiple radio connection for PC control. Full and half duplex device compatability. Can connect to radios incl AR-8000/2700/3000A/ R-7000/R-7100.

INTRO PRICE £129.95



Think about it! How much would you pay for a freq counter, R-10 Interc'r freg., recorder, decoder, deviation meter and GPS interface? The

Xplorer does it all & more in one unit!

RRP £899. SALE PRICE £799

(Send A4 stamped addressed envelope for a full colour catalogue).



Receives 30 - 1200MHz. BNC fitting only 1.5" long. It's superb (for its size).

RRP £29.95 P&P£1 Beware of cheap copies!



SALE PRICE £679

## THE SHORTWAVE SPECIALISTS



#### **AOR AR-7030**

Brilliant new all mode short wave receiver with

synchronous AM + remote control. RRP £799

SALE PRICE **£695.00** 



## NEW SANGEAN

Portable SW receiver with SSB + RDS. RRP £199

OUR PRICE £179.95



#### SANGEAN ATS-818

Award winning portable SW receiver. (All mode 0-30MHz). RRP £169.95

OUR PRICE

#### DIGITAL AUDIO FILTERS



#### MFJ-784B

Award winning digital audio filter.

RRP £259

SALE PRICE £239.95

RRP £239 .....OUR PRICE £179.95 DSP-9+ DSP-59+ RRP £299 ......OUR PRICE £269.95 DSP-599 + NOW IN STOCK ... OUR PRICE £349.95



# **WORLD BAND**

Bargain shortwave portable broadcast receiver.

The ideal holiday accessory. RRP £39.95

SALE PRICE **£29.95** P&P £3.50

NEXT DAY DELIVERY (UK MAINLAND)

£10

#### TARGET HF-3

YAESU FRG-100

UK's best selling SW

receiver, RRP £599

Communication receiver covers 30kHz-30MHz. Complete with power

supply and long wire aerial.

RRP £159.95

OUR PRICE £449.00

ORDER YOURS TODAY AND CLAIM FREE POST.

#### THE SONY SPECIALIST

ICF-100E	our price £199.95
	our price £379.95
ICF-7600G	our price £169.95
ICF-SW55	our price £259.95
ICF-SW77	our price £359.95
All UK snec. Be	ware of arev imports

**LONDON SHOWROOM & MAIL ORDER:- 0181-951 5781/2** 

WEST MIDLANDS BRANCH:- Tel: 01384 481681





Address:- 132 High St. Edgware, Middx HA8 7EL FAX:- 0181-951 5782 Open Mon-Fri 9.30-5.30pm Sat 9.30-4pm. Close to Edgware underground station (Northern line) close to M1, M25, A406.

Unit 1, Canal View Industrial Estate, Brettel Lane, Brierley Hill, W Mids DY5 3L0

▶16

#### Non-resonant Long-Wire

The long-wire antenna can be made nonresonant, yet still offer substantial gain, by the simple addition of a terminating resistor at the far end (Fig. 2). The terminating resistor should match the characteristic impedance of the long-wire, which is typically 300 to  $800\Omega$  (for receiver use, a trial value of 560 or 6800 would probably provide sufficient). For receiver applications only, the terminating resistor can be a 1 or 2W carbon composition or metal film resistor. It's important that the resistor be noninductive, so don't use any wire-wound resistors for this job.

Did anyone notice anything wierd in Fig. 2? The cold end of the resistor is earthed. That means a wire must be dropped from the antenna, which is presumedly at some height above the ground, to an earth connection. That wire is bound to be many wavelengths at v.h.f./u.h.f. frequencies, so is likely to be about as effective as earthing it in a block of wood. It's even difficult to make the connection on h.f. long-wires, let alone v.h.f./u.h.f. antennas. But there is a solution shown in Fig. 3: connect the resistor between the far end of the long-wire and a quarter wavelength radial. The radial acts as a counterpoise ground, and can be connected directly to the

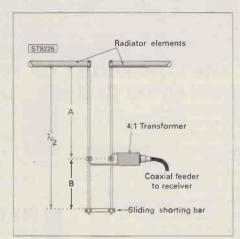


Fig. 6: Matching stub.

resistor. For multi-band use, connect a radial spider such used as the feed end of the long-wire (Figs. 1 & 2).

The gain of the long-wire rises nearly linearly with length relative to a wavelength, although the directivity angles changes in a non-linear manner. For the 2λ long-wire, there will be four main lobes positioned at angles of ±36°, with the gain dropping -5dB at 75°. At 5λ, the angle of the main lobes squeezes in to ±22°. The squeezing of the lobes towards the axis of the wire increases as the length gets longer, converging to a bidirectional antenna at 20% or so. The following rules apply:

1. On each side of the antenna there will be at least one lobe for every half wavelength of wire length. For the entire antenna, including both sides, there is one lobe, either major or minor, for each quarter

wavelength of wire length...

2. Symmetry is maintained if there is an even number of lobes on either side of the antenna; half the lobes are tilted forward, and half tilted backwards.

3. If the long-wire is asymmetrical, then one lobe on

either side will be perpendicular to the wire, and all other lobes will be distributed on either side of the perpendicular lobe.

#### Long-Wire Vee-beams

If two long-wire antennas are formed into a 'vee' configuration (Fig. 4), and fed 180° out of phase with each other (accomplished by feeding them from different conductors of the transmission line), then the patterns of the two antenna elements will interact to form a bi-directional or unidirectional resultant pattern (inset to Fig. 4). If the antenna elements are unterminated (Fig. 4), then the pattern is bi-directional, but if the non-resonant terminated version is built, then the pattern becomes uni-directional (Fig. 5).

The non-resonant form uses terminating resistors in the same manner as the non-resonant long-wire. Again, practical considerations at v.h.f./u.h.f. force the use of a

counterpoise ground consisting of a radial system (refer again to **Fig. 3**).

#### **Performance**

The performance of the antenna depends partially on the length of the elements, and partially on the included angle between the elements. In most practical situations an included angle of 35 to 90° is used, with 60 to 70° being very common.

The Vee-beam is usually fed with 600Ω parallel openwire line, which is connected to an antenna tuning unit. A 4:1 BALUN would result in a bit of a mismatch that could probably be ignored in receiver installations. It's also possible to use a 9:1 BALUN transformer for the task. Although I haven't seen any v.h.f./u.h.f. 9:1 BALUNs on sale, one could make their own following instructions found in most radio antenna books.

If you want to use the antenna over a single frequency band, then a matching section can be used with the antenna (or any of the antennas discussed in this article, for that matter). Fig. 6 shows the basic concept. A length of  $600\Omega$  parallel transmission line is cut to a bit more than half wavelength. A shorting bar at the bottom end is used to adjust the stub to a particular frequency. The coaxial cable is connected across the stub, through a 4:1 BALUN transformer, at a point that gives a good match. One can also sometimes use a 1:1 BALUN transformer (although the connection point is different), but those are harder to come by in v.h.f/u.h.f. models. One could, of course, build their own, but with 4:1 TV-style units so easily available I'm not sure it makes much

An additional 3dB of gain, and more control over directivity in the case of the non-resonant Vee-beam, is obtained by stacking two antennas quarter wavelength apart. Fig. 8 shows the arrangement from a perspective above the antennas. Recognise anything? About sixty

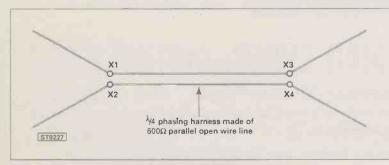


Fig. 7 Stacking Vee-beams gives 3dB more gain.

quintillion TV antennas were built this way! The feedpoints of the two Veebeams (X1, X2 and X3, X4) are connected together through a quarter wavelength phasing harness made of  $600\Omega$  parallel line.

The directivity of this antenna is controlled by where the feedline is attached: the maxima lobe is always in the direction opposite the feedpoint. For example, when the antenna is fed at X1, X2, the maxima is toward the X3, X4 end of the array. To reverse the directivity, connect the feedline to X3, X4.

#### **Ultimate**

Perhaps the ultimate in wire antennas for v.h.f./u.h.f. is the rhombic (Figs. 8 & 9). The rhombic antenna shown in Fig. 8 is the resonant or un-terminated form, while that in Fig. 9 is the non-resonated, terminated version. The gain of the non-terminated version is about the same as for a Vee-beam of similar dimensions, while the terminated version has a gain a bit higher. These antennas work nicely over about an octave of tuning range.

The rhombic gets its name from the shape, i.e. it is a rhombus (diamond) shape. There are two angles in each side of the rhombic: the tilt angle is the large angle in each half of the antenna, while the apex angle is the angle between the two halves (e.g. at the feedpoint). A common form of rhombic is to use legs of six wavelengths (6λ) each, or 12λ overall, with a tilt angle of 70° between the legs of each side. This is the form of antenna that my friend David showed me in West Virginia many years ago (today, by the way, West Virginians have universal access to television service, and don't

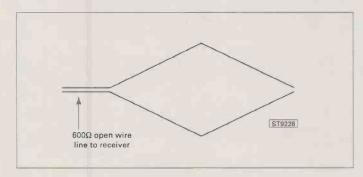


Fig. 8 Resonant rhombic antenna.

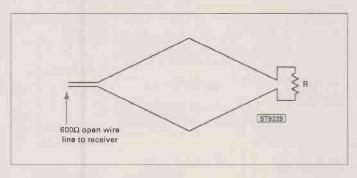


Fig. 9 Non-resonant rhombic antenna.

need to resort to such antennas, although many of them opt for TVRO satellite dishes rather than local service; There are so many TVRO units in West Virginia that we residents of the Virginia side of the border refer to the standard white satellite TV dish as the 'West Virginia state flower').

### Half-Rhombic Antenna

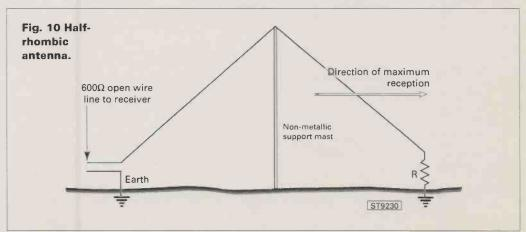
The half-rhombic antenna is shown in **Fig. 10**. It's a bit different than some of those discussed so far. Although it looks much like a Vee-beam turned on its side, it's really more rhombic-like. The missing other half of the diamond is a 'virtual' radiator mirrored in the ground (I know that sounds flakey, but that's what the engineering textbooks say).

The half-rhombic is made using a mast to support the

centre, with the two halves being symmetrical (i.e. the mast supports the centreof the wire). The angle formed between the legs should be greater than 90°, but 120° to 145° is more commonly seen. The terminating resistor should have a value between 600 and  $850\Omega$  (the optimum value can be found experimentally). The feedpoint is fed with  $600\Omega$ parallel line, but the use of a stub or 9:1 BALUN transformer should reduce that to a level that 52 or  $75\Omega$ coaxial cable can be accommodated.

Several of these antennas use 600Ω parallel transmission line either to feed the antenna, as a matching stub, or as a phasing harness. This line can be purchased from electronic distributors, or home made. Instructions are given in my book Practical Antenna Handbook - 2nd Edition, (Available from the SWM Book Store) and in many other books on antennas.

# Now you've got Gain on the Cheap!



# MULTICOWW 20

ANTENNAS, POWER SUPPLIES, ACCESSORIES







£1445.00









YUPITERU

\*\*\*\*\*







**★ ★ WE NEED YOUR USED EQUIPMENT ★ ★** 

DX-394

£225.00


Let us sell your equipment for you. 0% commission.

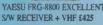
#### **MULTICOMM 2000 USED EQUIPMENT**



ICOM IC-R7100 25-2GHZ SSB/AM/FM LIKE NEW £875









SIGNAL R-535 ROLLS ROYCE CIVIL/MILITARY AIR £385





**GRADE SW RECEIVER** PRISTINE CONDITION \$550




CONDITION £1050



ICOM IC-R100 6 TO CHOOSE



FROM. PRICE FROM £325





**KENWOOD R-1000 2 TO** CHOOSE FROM MINT CONDITION £255



CONDITION REGINNERS RECEIVER £275



YAESU FRG-100 AS NEW. 3 TO YUPITERU MVT-8000 6 IN CHOOSE FROM £375



FROM £489



BASE SCANNER £150



VARIOUS CONDITION £250

..£95

£135

£245

.£800

£39

£145

£175

£135



ICOM ICR-72E BRILLANT

RECEIVER ONE ONLY AS



SONY SW-55 POPULAR PORTABLE £195

Signal R535	£29
Sony Air 7	£13
Sony SW55	£16
Sony ICF2001D	£16
Trio 9R59DS	£6
Yaesu FRG8800	£39
Yaesu FRG100	£39
Yaesu FRT7700	£5
Yaesu FRA7700	£5
Yupiteru MVT8000	£26
Yupiteru MVT7100	£19
Yupiteru MVT7000	
Yupiteru VT225	£13
COLLECTION ARRANG	SED



100s**OF** DISCOUNTED **BOOKS** 5th UK **SCANNING** DIRECTORY £17.50





Sanvo RP8880

Kenwood R2000

Kenwood VC20... Lowe PR150.....

Momentum MCL1100...

New 586 colour laptop. Nevada MS100.....

Panasonic RFB 20. Racal RA1772.....

Realistic PRO2006

Realistic PRO2036

Lowe PR150.

Realistic 9506







# SALES HOTLINE: 01480 406770

rowing

# **HOKA CODE3 GOLD**

Stock in

#### THE ULTIMATE MONITORING TOOL USED BY PROFESSIONALS

Anyone used to using our professional package, Code30, will be amazed at how we managed to achieve such high performance from so little hardware.

Over a year of hard development work at our Netherlands HQ has resulted in this latest decoder product. Code3 Gold uses the very best of software DSP filtering and detection technology (borrowed from our professional Code30) and the very latest surface mount miniaturised electronics for the hardware interface.

#### "The performance is stunning, the compactness remarkable and the price is simply unbelievable!"

We are unique in the decoder market because we put all the DSP software onto the PC. This makes it much easier to fully combine the DSP filters with the software signal detectors and the system decoders. This makes on-the-fly adjustments to the shift or baudspeed completely seamless to the decoding process. All decoding is optimised for every possible combination of keying speed and bandwidth. All of this DSP filtering means your receiver does not need to have expensive narrow filters for RTTY. Simply use your wideband SSB setting for SW monitoring and AM or FM for VHF.

#### **Short Wave and VHF**

Systems supplied as standard: ACARS, POCSAG, DTMF, PACKET, BAUDOT, ASCII, SITOR, NAVTEX, PACTOR, FAX, SSTV This allows you to receive nearly every decodable system there is on shortwave and VHF. Diplomatic stations, Customs, Police, Military & Weather Stations sending 5 figure groups, Decode "Annex 10" Aircraft selcals, Morse, Hellscreiber, ARQ-S, ARQ-E, ARQ-N, ARQ6-90/98, ARQ-E3, ARQ-SWE, ARTRAC, POL-ARQ, F7BBN Baudot, Twinplex, CCIR242 TDM, CCIR342-2 TDM, FEC-A, FEC-S, Autospec, Spread, HC-ARQ, TORG10/11, ROU-FEC, HNG-FEC. COQ8, COQ13, Piccolo Mk6, SYNOP (AAXX, BBXX with 10,000 stations) and GMDSS-DSC.

Upgrading from a previous version of Code3?

We have all the latest upgrades for Code3, or why not upgrade your old decoder for a competitive upgrade to the new Code3 Gold.

THE PRICE FOR THIS REMARKABLE FULL DECODER PACKAGE £399 inclusive.

SEND A LARGE SAE FOR FULL DETAILS. CODE3 AND CODE30 ALSO IN STOCK.

## ACCESSORIES

SHORTWAVE ANTE	NNAS
MILLER HFI COMPACT.	£65.00
SONY AN-1 ACTIVE	£59.00
SONY SWA-30	£POA
G5RV DIPOLE HALF	£25.00
WATSON BALUN	£19.95

VHF/UHF ANTENNAS	
BSS-1300 NEST OF DIPOLES	£65.00
DSS-1300 DESK NEST	£41.00
MSS-1300 MOBILE NEST	£41.00
SKYSCAN MOBILE	£25.00
SCANMASTER DISCONE	£45.00
SCANMASTER D/DISC	£56.00
SCANMASTER SBA-100AIR	£65.00
DIAMOND D-707 ACTIVE	£139.00

	WHIPS	IEL I
	WATSON REGULAR	£12.95
i	WATSON TELEGAINER	£14.95
į	WATSON SUPER	.£19.95
	DIAMOND MINI	£28.00
	DIAMOND MICRO	£29.95











AOR LA320 Remarkable short wave antenna £199

£35.00
£8.90
£19.90
£29.90
£8.90
£18.80
£17.00


SCANMASTER SP-55	£69.00
VECTRONICS AT-100	£76.00
AOR SDU-5000	£599.00
OPTO SCOUT	£395.00
OPTO CUB	£135.00
OPTO INTERCEPTOR	£179.00
AOR CU-8232 INTERFACE	£99.00

GARMIN GPS-38	£199.00
GARMIN GPS-45	£289.00
ICOM SP-3 SPEAKER	£69.00
ICOM SP-7 SPEAKER	£35.00
ICOM SP-12 SPEAKER	£POA
LOWE KEYPAD	
YUPITERU SOFT CASE	£17.00
TOTTERO SOFT CASE	417.00

UNIT 3, 86 CAMBRIDGE STREET, ST. NEOTS, CAMBS PE19 1PJ
Tel: 01480 406770 E-Mail: multicomm@intecc.co.uk



Front panel of the CR100/2 variant.



# The CR100 Receiver Revisited

Ben Nock continues his trawl through the historical classic receivers.

he CR100 Navy receiver, also known as the B28, is perhaps one of the best known receivers of the Second World War. Many amateurs and short wave listeners have used and loved these sets from early days. I myself had one of these sets as the first foray into the world of radio communication and am always pleased to see one nowadays, although a little less able to carry one for any distance. In the CR100 range there are CR100, CR100/2, CR100/4 and CR100/5 versions

The 11-valve, 6-band set weighs in at 82lbs, not the sort of thing to balance on the old MFI. Its dimensions of 16 by 16 by 12in also limit it in many of todays 'under the stairs' shacks. Many folk are put off these sets by the size and weight, which is rather a shame given the performance these sets can deliver. **Fig. 1** shows the various controls and locations.

The quoted sensitivity for 20dB S/N on c.w. of 1 to 2µV between 60kHz to 11MHz and 1.5 to 4µV between 11 to 30MHz, along with variable selectivity of down to 100Hz, makes the set very usable on c.w. in todays crowded bands. It must be said though that to achieve the best performance from these type of sets the operator really has to know how to 'drive' the receiver. Adjustment of selectivity, r.f. gain, b.f.o. pitch, Manual or Auto a.v.c. and even the antenna trimmer all have to be at optimum to fully obtain the best results. All this takes

time and patience, Operator attributes that have either been lost or never learned in todays world of 'switch on and go' radio.

#### Valve Line-up

Table 1 shows the valve compliment along with its use, service number and equivalents. The manual states that the equivalents should only be used in an emergency (shades of *The Radio Ham*, Hancock).

#### **Circuit Arrangement**


The two stages of r.f. amplification, employing variable-µ valves, are used ahead of the mixer stage, a triode hexode type valve with the triode section being unused. A separate valve is

used as the local oscillator operating on the high side of the signal on all bands. The mixer output of 465kHz (±2kHz) is applied to the i.f. strip employing a further three valves with variable coupling and a crystal filter used to provide the various bandwidths. Valve eight operates as

the a.f.

detector, the a.v.c. detector and the first a.f. amplifier, feeding the recovered audio to the output valve, V9.

The antenna feed arrangements are different for the various sets. In the case of the CR100 and CR100/4 receivers the input is suitable for a balanced feed if desired, there being two terminals marked 'D' on the rear apron. For the types CR100/2 and CR100/5 receivers one end of the internal coupling coil is earth and the other connected to a coaxial socket marked 'D' on the rear panel, the coupling is designed to present an impedance of approximately 100Ω on all bands. The antenna socket marked 'A' is a high impedance feed, suitable for a random length of wire.



They don't build 'em like this any more. The underside wiring of the CR100/2.

#### Pass Band Adjustments

Once the wanted signal has been found the operator can adjust the width of the i.f. amplifier stages by altering the 'Pass Band' switch. A very slight and careful adjustment of the tuning may be required as the pass band is narrowed. The possible settings are:

6kHz - Best for speech, makes tuning broader, poor for QRM.

3kHz - Less background noise, better for s.s.b. and crowded conditions.

1.2kHz - Use on bands four to six, not good for speech.

300Hz - Used on c.w., chiefly on bands one to four, just usable on band five.

100Hz - Great care in tuning and b.f.o. pitch needed.

The narrowest pass band is only suited for a signal of good stability and slow signalling speeds. When receiving c.w. on broad pass bands and tuning through zero beat it will be found that the signal is equally strong on both sides, but on the narrower pass band setting one side will always be stronger than the other.

On c.w. the a.v.c. is given a longer recovery time constant, this will tend to broaden the apparent selectivity when searching through strong signals, and thus make tuning slower. To switch the a.v.c. off select the 'MAN' position of the operation switch.

Type	Use	Service	Equip.
KTW62	1st r.f. amplifier	VR100	6K7G, 6J7G
KTW62	2nd r.f. amplifier		
X66	Mixer	VR99	6K8 <b>G</b>
KTW62	Local Oscillator		
KTW62	1st i.f. amplifier		
KTW62	2nd i.f. amplifier		
KTW62	3rd i.f. amplifier		
DH63	Detector/a.v.c./ a.f. amp.	NR68	6Q7 <b>G</b>
KT63	a.f. output	ARP17	<b>6F6G</b> , 6V6 <b>G</b>
KTW62	b.f.o.		
U50	Full wave rectifier	NU20	5Y3G, 5Z4G
	Type KTW62 KTW62 X66 KTW62 KTW62 KTW62 KTW62 DH63 KT63 KTW62	KTW62 1st r.f. amplifier KTW62 2nd r.f. amplifier X66 Mixer KTW62 Local Oscillator KTW62 1st i.f. amplifier KTW62 2nd i.f. amplifier KTW62 3rd i.f. amplifier DH63 Detector/a.v.c./ a.f. amp. KT63 a.f. output KTW62 b.f.o.	Type Use Service KTW62 1st r.f. amplifier VR100 KTW62 2nd r.f. amplifier X66 Mixer VR99 KTW62 Local Oscillator KTW62 1st i.f. amplifier KTW62 2nd i.f. amplifier KTW62 3rd i.f. amplifier DH63 Detector/a.v.c./ a.f. amp. NR68 KT63 a.f. output ARP17 KTW62 b.f.o.

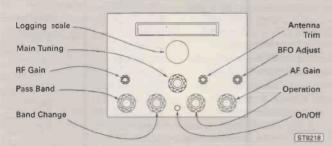


Fig. 1: Control Locations.

#### **Power Supply**

The set has a built-in power supply running on 200 to 240V a.c. The 5-pin socket on the rear panel is used to supply the a.c. mains and to take off an l.t. and h.t. feed to other equipment. The same socket can also be used to supply the set from a mobile power supply. A rotary d.c. to d.c. converter, an Elect. Dyn. Con. WS1571, 6V input, 190V 80mA output, is used to supply the h.t. An internal link, located inside the upper half of the chassis just in front of the mains transformer, has to be adjusted between a.c. heaters and d.c. heaters if used.

#### Side Tone

On the CR100/2 version there is provision for desensitising the receiver during use with a transmitter and using it for side tone monitoring. A 2-pin plug on the rear panel allows for the connection of a relay contact in the transmitter which opens on transmit. This introduces a variable resistor into the earth side of the r.f. gain potentiometer. The variable resistor is located on the top deck inside the receiver and the operator

### 

Fig. 2: Valve identities.

should adjust this potentiometer so as to hear his own transmissions at a suitable level. When not being used a shorting link should be inserted in the two pin socket.

#### Mechanical Matters

The receiver cabinet is of an all metal construction, 1/16in motor body steel, comprising four sections, chassis, cover with hinged lid, front panel and bottom plate.

The front panel is secured to the chassis by 'Parker

Kalon' selftapping screws, which are also used elsewhere on the set.

To remove the front panel from the chassis, first remove all the knobs and the locking ring around the mains on/off switch.
Removal of the screws will

then enable the front panel to be removed for re-painting and so on

ST9219

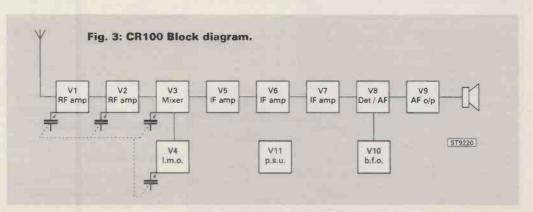
The main cover is also simply screwed to the chassis and can be removed for restoration or cleaning. The base plate has pressed domes on which the set sits if table mounted. There are

Lid up, showing the Operator and Servicing Notes.

ventilation holes in the base to allow a cooling air flow. This plate can be reversed for rack mounting the set.

#### **Tuning The Bands**

As a general communications set, a correctly aligned CR100 takes a lot of beating on performance. Tuning the crowded amateur bands is quite simple with the variable bandwidth and the good slow motion drive. On c.w., with a narrow bandwidth and a good pair of 'phones, many interesting stations and even new countries can be prised out of the noise. The set does have the drawback of size and weight but, if these can be put up with, this set is a worthy addition to any shack. Another interesting point, as the set is nice and square, and strong, it can be used to prop up the shack table should it get overloaded.





# Power Supply for a One-valve Receiver

Building the Simple One-valve Receiver? Dick Ganderton offers some ideas for a battery eliminator.

he simple one-valve receiver featured in the December '96 issue of SWM was originally designed to run from dry batteries. High voltage batteries are difficult to obtain nowadays and a simple mains power supply is a much better option. However, if you do want to run your set from batteries this can be achieved by

connecting ten PP3 9V batteries in series to give the nominal 90V h.t. required. To do this you will need ten PP3 battery clips and some means of connecting the leads together. One suggestion is a piece of Veroboard 12 tracks wide by 4 holes long. This will enable you to connect the 1.5V battery for the heaters as well.

The term given to a separate mains power supply to replace the costly btteries was 'battery eliminator' and in the days when valves reigned supreme it was a simple matter to build one, as suitable high voltage mains transformers were readily available. Nowadays, mains transformers with centre-tapped secondries for use with full wave rectification and supplying the 126V or so from each half of the secondary are difficult to find.

To overcome the problem I am suggesting the simple power supply in Fig. 1. This is two 45V unregulated supplies connected in series to provide 90V with a regulated 1.5V supply for the heaters. Each 45V supply comprises a mains transformer with centre-tapped 15-0-15V secondaries giving 30V a.c. A bridge rectifier is used with a large reservoir capacitor to smooth the output voltage. With this set-up the d.c. output voltage is 1.41 x the a.c. input voltage. So, for 30V a.c. we will get 1.41 x 30 = 42.3V - assuming no losses. Two of these in series will give a total h.t. voltage of 84.6V. To get above 90V we could use 40-0-40V transformers. This would give us about 112V.

We can build up almost any voltage by just adding further individual d.c. supplies in series -

LM317. This is arranged to give a fixed output voltage of 1.4V.

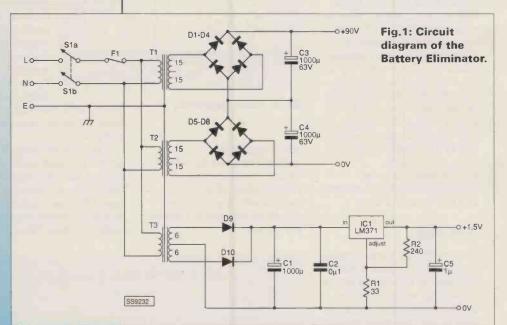
The output is selected by altering R1 according to the formula Vout = Vin (1+ (R1/R2)). With R2 set at  $240\Omega$ , R1 needs to be  $48\Omega$  to give an output of 1.5V and  $29\Omega$  to give 1.4V. A value of anywhere between  $27\Omega$  and say  $33\Omega$  will give a heater voltage of 1.39 to 1.42V. I would suggest using a  $33\Omega$  resistor to start with, measuring the voltage at the heater. If it is too high you can always change R1 for a lower value.

#### Construction

The unit can be built in any case that is capable of housing the three transformers and a small piece of Veroboard for the regulator circuit. The mains input should be fused and switched

#### You Will Need

You Will Need		
Resistors Carbon film, 5%, 1W $33\Omega$ Metal Film, 5%, 0.25W $240\Omega$	1	R1
Capacitors		
Ceramic disc 0.1µF Electrolytic PCB type	1	C2
1000µF 16V 1000µF 63V	1 2	C1 C3, 4
Tantalum 1µF 35V	1	<b>C</b> 5
Semiconductors		
Diodes 1N4004	8	D1 - 8
Integrated circuits LM317T (Maplin AV30H)	1	IC1
(Mapini / Mapin		



Transformers

Miniature 250mA

15-0-15V

2 T1, 2 (Maplin YN17T)

6-0-6V

1 T3 (Maplin YN14Q)

#### Miscellaneous

Case, Veroboard, Switch, 1A Fuse and holder, terminals (4), Mains lead and plug.

remembering that the circuit, from the transformer secondary onward, must be isolated.

#### **Heater Supply**

The regulated supply for the 1.4V heaters uses a simple variable regulator integrated circuit, the

with a double pole switch as shown in Fig. 1. The type of fuse and holder and also the switch will depend on your taste and the style of case you use to house the unit.

### Communications Centre (Photo Acoustics Ltd.)

TWO-WAY RADIO ● AMATEUR RADIO ● AUDIO VISUAL ● SALES & SERVICE

58 High Street, Newport Pagnell, Bucks MK16 8AQ.

Tel: (01908) 610625 FAX: (01908) 216373

E-Mail: 100304.71@Compuserve.com



## AKD HF-3



A quality British made communications receiver at an affordable price

The first of a whole new range. Target HF receiver for the shortwave listener.

- Frequency range 30kHz-30MHz
   1kHz steps with clarify control Audio output 2 watts Bandwidth SSB = 4kHz, AM
- 6kHz Modes USB/AM/LSB Signal strength meter
- Favourite frequency memory Large, silky smooth tuning control knob • Fully synthesised employing a phase lock loop VCO to ensure stable and accurate signal reception
- Headphone socket.

**59.95** inc VAT. Add £6 P&P.

THE ABOVE PRICE INCLUDES 12V POWER SUPPLY AND AERIAL

## R10 FROM ICOM



- \* All modes
- ★ 500kHz-1300MHz no
- ★ 1000 memory channels with Alpha Tag
- \* Real time band scope
- ★ 100Hz resolution
- ★ tunable band pass filters for the very best image and intermode rejection
- \* Noise blanker and auto noise limiter
- ★ Full computer interface compatability.

£379.0

(plus £6 P&P)

## **ICOM R8500**



Covers 100kHz-2GHz All modes Includes IF shift, APF direct RS-232C computer capability

£1449.00

#### \* SPECIAL OFFER \*

The AR8000 UK receiver is without doubt the most full featured wide band hand held receiver on the market today. Frequency coverage is from 500kHz-1900MHz without gaps. All mode reception. AM, NFM, WFM, USB, LSB and CW. Twin frequency display, alphanumeric text computer control etc. AR8000UK



**★ NEW ★ NEW ★ NEW** 



DSP IF for AR7000 The all mode, 100kHz to 2GHz, AR7000 is another pioneering receiver design from AOR. Confirming the arrival of the digital revolution, the new

radio employs true Digital Signal Processing. Demodulation and filtering are performed at high speed by a 16-bit DSP. Down conversion is performed digitally also. The AR7000 features a 16-colour 8.5mm LCD (similar to the SDU5000) for all display data, including frequency, squelch and volume levels, AGC speed, mode and filter selection. Also provided are visual scan, search and spectrum display. The receiver can also drive an external PAL or NTSC video display. RS-232 control is built-in and the AR7000 comes supplied with an infrared remote control. The AR7000 is expected to be available during the first quarter of 1997

**AOR AR-7030** 



An excellent British made SW receiver, boasting more than 100dB of dynamic range in AM mode!

- Razor sharp selectivity
- Better than 0.3µV sensitivity

The new AR-5000



frequency coverage 10kHz-2600MHz ● All mode reception: AM, FM, USB, LSB & CW Automatic

electronic preselection of the front end Excellent strong signal handling ● NCO (Numeric Controlled Oscillator) with tuning steps down to 1Hz ● TCXO fitted as standard ● Multiple IF bandwidths 3, 6, 15, 30 110 & 220kHz (500Hz optional) Auto mode bandplan selection • Multi-function LCD with 8 character alpha-text comments • Extensive search & scan facilities • "Cyber Scan" last search & scan speeds up to 45 channels/increments per second • Analogue Smeter ● 1000 memory channels and 20 search banks with EEPROM storage ● Auto memory store • Extensive RS232 command list • Sleep

£1569.00

timer/alarm • Standard DTMF decode/display Optional CTCSS search & decode

#### AUTHORISED AGENTS FOR KENWOOD, ICOM, YAESU & ALINCO. FULL SERVICE FACILITIES AVAILABLE

SPEND UP TO £1,200 INSTANTLY WITH A PHOTO ACOUSTICS LTD. CREDIT CHARGE CARD PART EXCHANGE WELCOME, ASK FOR KERRY G6IZF

RETAIL SHOWROOM OPEN MONDAY - FRIDAY 9.30 - 5.30, THURSDAY 9.30 - 12.00, SATURDAY 9.30 - 4.30

WEA

# SHORTWAVE & SCANNING

## THIS MONTHS used Equipment SELECTION

AOR 3030HF RECEIVER	£499
AR 3000WIDE BAND BASE SCANNER RX	.£565
DRAKE R8EGOOD COND . BOXED	.£750
ICOM R-72ENARROW FILTER, FM	.£725
JRC 525HF 200 MEMORIES, EXCELLENT	.£699
KENWOOD R-2000 HF, RX & VHF	.\$425
SOMMERCAMP SRG-8600DX (AS 9600)	£299
SONY PRO 80ALL MODE HANDHELD	.£215
SONY 7600DPORTABLE RECEIVER.	285
SONY SW-1C/W CASE & ACCS	£129
50NY 2001 DHF + AIRBAND	£175

#### LATE ARRIVALS

AOR-AR1500	.BOXED	.£169
AOR-AR7D30	.BOXED, AS NEW HF RX + REMOTE CON	£625
DRAKE SW8E	PORTABLE, BOXED, HF + AIRBAND	.£479
LOWE HF 150	HF PORTABLE RECEIVER	.£279
LOWE AP 150	AUDIO PROCESSOR UNIT	.2169
LOWE PR 150	.PRE-SELECTOR UNIT	.£165
OPTO 3300	INI COUNTER	.£105
YAESU FRG 8800	_WITH VHF FITTED	.\$450
YUPITERU MYT 7100.	.BOXED	£225

#### SCANNERS

ALINCO DJ-X1	G COV, GOOD COND - BOXED	£222
AOR 2000	.H/HELD SCANNER 1000 MEMS.	.2165
AOR 2001	.BASE SCANNER	.£175
AOR 800E	.H/HELD	£125
AOR 8000	.80XED	£279
BEARCAT 8C350A	.8ASE	299
BEARCAT SOXLT	.10 CH VHF/UHF - BOXED	£79
BEARCAT 65XLT	.10 CH VHF/UHF	282
	.MOBILE/BASE, G COND	
FAIRMATE HPIOO	.H/HELD - BOXED	.2165
NETSET PRO-2032	.BASE + G COVERAGE, BOXED	£175
NETSET PRO-46	HANDIE SCANNER	289
NEVADA MS1000	.BASE SCANNER	£199
REALISTIC PRO-26	.H/HELD UP TO 1.3GHZ	2185
REALISTIC PRO-26.	.WIDE COVERAGE SCANNER	.2189
REALISTIC PRO-35	NICE H/HELD, GOOD STARTER.	99
REALISTIC PRO-43	.H/HELD	.\$145
REALISTIC PRO-43	.HANDIE SCANNER	£129
REALISTIC PRO-50	.20 CH HANDIE, VHF/UHF	£79
REALISTIC PRO-2021.	BASE SCANNER	£165
REALISTIC PRO-2024	.BASE, GOOD CONDITION	112.
REALISTIC PRO-2036.	.NICE BASE SCANNER	.2189
YUPITERU MVT 3100.	H/HELD SCANNER	.2160
YUPITERU VT-225	AIRBAND HANDIE	.217

Other p/x bargains in stock from only £50 phone now for details 01705 662145



**Visit our Website** 

http://www.nevada.co.uk

#### OFFICELECTRONICS

pro have quickly established themselves as the world leaders in wideband monitoring quipment - we carry their full range and will be pleased to give you in-depth advice on ANY Opto product plus super fast delivery to
ANY PART OF THE WORLD!

#### **XPLORER** Its a WIDE BAND MONITOR Its a FREQUENCY COUNTER lis a DECODER

less than 1 second

a TUNEABLE RECEIVER High speed FM Nearfield Receiver sweeps range of 30MHz - 2GHz in

a CLOCK/CALENDER

 A host of feature: to list! - Send SAE for details



#### **OPTO** SCOUT v3.1

• 10 MHZ · 1.4 GHz • 400 memories . Software for PC inc. Supplied c/w antenna, Nicads & charger.

£399 £349



### CUB

1 MHz - 2.8 GHz 9 digit ICD. Supplied c/w Nicods & charger. Price .... £ 139

**OPTO LYNX** 



Universal radio to PC interface computer control AR 8000, AR 2700, Icom R7000, R7100, R10 plus GPS etc.

Price

£129.95



#### **OPTO** Scan 535

Computer controlled interface for Realistic Pro 2035...£249.95

#### R10 - FM

- 30MHz-2GHz continuous coverage
- Nearfield Test Receiver
- · Dual 10 segment bargraphs provide deviation and relative signal level indication
- Earphone supplied
- Excellent for bug detection
- Pocket sized Self tuning to strongest nearfield signal
- c/w antenna, NiCads & Charger

£369 95 £299.95

#### **ERA** Microreader



 Decodes RTTY/AMTOR/CW/SITOR/FEC • Includes CW tutor mode • Complete stand alone unit • 12V Supply required £199 £189 Price

#### SONY Radios

We are a SONY SHORTWAVE CENTRE and carry the full range of Receivers IN STC All our stock is guaranteed by SONY (UK).

SW1000T NEW Worldwide Receiver	E389.00
SW77 Digital World Receiver	2349.95
SW55 Compact World Receiver	259.00
SW100E Miniature World Receiver	£199.00
SW7600G World Receiver	179.00
AN 1 Active antenno 150kHz-30MHz	£59.95
AN 3 General purpose antenna	£59.95
	SW77 Digital World Receiver

### 

#### DSP-9+ DIGITAL FILTER



Connects to the speaker sacket of your radio to give improved reception and noise reduction on CW. SSB. RTTY, AMTOR, PACTOR, HF PACKET, G-TOR

Price.



Deluxe version of the DSP-9+ above with 555 control settings for the very best reception under all adverse conditions

£269

DSP-599ZX



#### RECEIVING RAVE REVIEWS FROM AROUND THE WORLD!

This is the most POWERFUL DSP unit on the market. Variable bandwidth down to 10Hzl Plus a host of features!

SEND IN FOR A FULL LEAFLET.

## SPECIALS BURGHASA ● 100kHz-2036MHz **AR 3000A**

 AM/WFM/FM USB/LSB/CW

Tuning steps programmable 50Hz-999.95kHz

SPECIAL £749 WHILE STOCKS LAST!

Top of the ronge desk scanner as used by the Government, Military etc

the licenced Radio Amateur. Not only a 2/70cms dual band transceiver, but receives with scan facilities. ONLY

• 108-173.9MHz • 400-511.9MHz

SPECTRUM CHANNEL DISPLAY FULL VHF/VHF DUPLEX UP TO 5W RFOUTPUT

AT A PRICE YOU CAN AFFORD!



### THESE FEATURES Covers Police, Marine,

- Land Mobile etc
- 66-512MHz (with gaps)
- 10 memories

#### **VECTRONICS** AT 100

A combined, tuneable pre-amp and active antenna. Boost reception of your existing antenna or use as a stand alone indoor active antenna. 300 kHz - 30 MHz £79.90

(plus £6 p&p)

**DRAE** Wire Antennas **G5RV** ....Full size ......{80 · 10 mtrs} **G5RV** ....Holf size .....(40 · 10 mtrs} £45.00 £35.00 ...Windom ......[40 - 10 mtrs] ...Windom ......[80 - 10 mtrs] ...End=Fed Wire...[s/waves] ... GW40 £55.00 £65.00

EFW .... £59.95 DLB tong Wire Balun Plastic coated flex weave wire ....74p per metre **GSRV FOR THE PERFECTIONIST** uses 450\O ladderline & balun for coax feed.

GSRV Plus Full size (80 - 10 mtrs) ...... £75 GSRV Plus Half size (40 - 10 mtrs) ...... £65 EFW - Shortwave Antenna 20 meter s/w receive end fed wire antenna. Balun fed, uses high quality

"Flex Weave" copper wire. 1-30MHZ Price £59.95

DLB - Shortwave Balun Matches end fed long wires to  $50\Omega$  coax, helps on rec. to reduce noise & interference. Transmits up to 100W. Fully moulded for full weather protection

£39.95

**Order Hotlines** 

TEL: (01705) 662145 FAX: (01705) 690626

Mail Order 189 LONDON ROAD, NORTH END, PORTSMOUTH PO2 9AE

SHOWROOMS:- 1A MUNSTER ROAD, PORTSMOUTH PO2 9BS



# - WE'VE BEEN SHIPPING WO

**LOWEST PRICES** 

**FAST DELIVERY** 

FRIENDLY ADVICE

SERVICE BACK UP

#### AOR AR7030



An excellent, British made SW receiver, boasting mare than 100 dB of dynamic range in AM mode!

Razor sharp selectivity

Better than 0.3µV sensitivity

£799 £749

### The NEW AR 5000



PROFESSIONAL GRADE ULTRA WIDEBAND SCANNER

Covers 10kHz - 2600MHz. All mode reception and a huge range of facilities DEMAND IS HIGH for this set and supplies are limited. CALL NOW AND PAY POST DATED CHEQUES! .. SH49 21569



YES, we've got them IN STOCK!

This receiver is everything we hoped it would be, covering 100kHz - 2GHz and lots of features including computer control

PAY BY 3 POST DATED CHEQUES! £516 each Our Price £1649.00 £1548.00

#### YAESU FRG 100



• FRG 100 STANDARD Save £150 and buy the standard model at £449 (£8 p&p)

• FRG 100 'SPECIAL' Fitted with FM board and extended receive coverage from 50kHz to 30MHz. Now you can listen to the New 74kHz amateur allocation!

(q&q 82) **9843** 

#### New SW2 Indoor wire antenna

- Wideband coverage
- 100 kHz 1 GHz
- Special VHF/UHF section For handheld & base scanners

Vastly improves reception an short waves - fully adjustable to suit your room, attic, garden and extends to 45ft if required. Supplied c/w fitted BNC plug, support line and insulator ready to go.

Price.

#### DIAMOND D707 **ACTIVE WIDEBAND ANTENNA**

For the serious listener, active antennas give the ultimate reception.

- Variable pre-amp gives 20dB gain
- Overs 500KHz 1500MHz
- Japanese high quality

Price.

£129.95

#### SCANMASTER DE-LUXE

DELUXE DESKTOP ANTENNA 500kHz - 1500MHz

A beautifully engineered top performance desktop antenna. Should substantially improve your scanners reception when used at home. Supplied c/w 4.4mtrs of good quality

cable & fitted BNC plug ready to go. May be mounted on the floo ceiling, wall or desktop.



Plus many more features. A sensitive

TE169.95

truly portable Shortwave radio

Auto tune facility

307 memories Alpha numeric display AM/FM/SSB AM
Wide/Narrow filter RDS Radio

SANGEAN ATSE

packed with features!

● 87.5MHz - 108MHz

Data System

150kHz - 29.99MHz

■ 150kHz -29,99MHz ■ 87.5MHz - 108MHz 54 memories
 AM/FM/SSB

 AM Wide/Narrow filter RF gain control If you are looking for a really good no nonsense portable SW receiver that covers SSB - this set represents unbeatable value for money!

# 



- Continuous coverage, 500kHz-1900MHz
- 1000 memory channels
- All made reception AM, NFM, WFM, USB, LSB, CW
- Rotary tuning dial
- Selectable steps, 50Hz 995kHz
- Band scope
   Twin frequency display
- Alpha-numeric display

#### This set is supplied complete with these accessories:

- NiCad batteries Antenna
- 12V cigar plug and lead
- Belt clip UK mains charger
- Carrying strap

ONLY LIMITED QUANTITIES AT THIS PRICE - SO HURRY!

## 11:10



BUDGET PRICED COMMUNICATIONS RECEIVER

Covers 30kHz-30MHz

Supplied c/w Power Supply £159.95

#### **ROBERTS R861** Portable Shortwave and VHF FM radia with

RDS & SSB reception.

- 150kHz 29.99MHz
- 87.5 108MHz
- AM/SSB/FM (MHF)

£199 + £4.75 p&p



#### ROBERTS R827

Multi-band Digital Pre-set Stereo World Radio

- Receives SSB & CW
- SW. MW. IW. FM
- 45 preset stations
- 5 tuning methods:





### RADIO SHACK DX394

Communications Receiver



• Covers 150 KHz - 30 MHz Receives AM/CW/SSB

Ideal for the newcomer to Short Wave Radio.

INTRODUCTORY OFFER

£249



ON ANY ITEM OVER £100 IN VALUE

Simply divide the price into 3 equal payments. Write 3 cheques dated in consecutive months starting with today's date. Write your telephone N°, cheque card N'& expiry date on the back of each cheque. Post them to us, enclosing your name & address & we will (subject to status), send your goods immediately.



Europe's Number 🐔







248/250 TOTTENHAM COURT ROAD, LONDON, WIP 9AD • Tel: 0171-637 0353/0590 • Fax: 0171-637 2690

# SONY RADIOS ARE ON SPECIAL OFFER

# YOUR SONY SPECIALIST

All products covered by a total manufacturers guarantee

#### **NEW FROM SONY**

ICF-SW1000T RRP £449 . . . . ASK price £360.00 ICF-SW77150-29995kHz, usb/lsb cw, 160 mem-RRP £399.95 . . .... ASK price £329.00 ICF-SW55 RRP £299.95..... ASK price £235.00 ICF-SW100E RRP £219.95 . . . ASK price £159.95 ICF-SW100S KIT inc active antenna ASK price £235.95 ICF-SW7600G RRP £189.95. . ASK price £129.95 ICF-SW33 RRP £149.95..... ASK price £135.00 ICF-SW10 RRP £49.95 . . ASK price **£39.95** ICF-SW40 RRP £119.95..... ASK price £84.95 AN1 Active SW antenna RRP £74.95. ... ASK price £59.95 AN-71 Wire antenna. AN-100 Active antenna for £49.95 ICF-SW100 or ICF-SW7600G AN-102 Compact active antenna . . . . . £59.95

#### ROBERTS

£184.95
£159.95
£120.95
£59.95
£49.95

#### AS ADVERTISED IN SWM

#### **GARMIN**

GPS 38	,						,	,	£170.00
GPS 40 now only		,							£165.00
GPS 45XL			,	,					£230.00

# LOWE

#### **SW** Receivers

HF-150	£385.00
KEY PAD	£39.95
PR-150	£205.00
IF-150 interface	£39.95
HF-225 Europa	£615.00
HF-250	£700.00

#### GRUNDIG AT ASK

Satelit-700	£320.00
Yachtboy-500	£159.95
Yachtboy-400	
Yachtboy-207	
Yachtboy-217	

#### **MAGELLAN**

GPS 2000	£175.00
GPS 3000	£199.00
Trailblazer	£249.00
Trailblazer XL	£299.00

MAIL ORDERS WELCOME ON THE ABOVE PHONE NUMBERS.

FAST-EFFICIENT-CONVENIENT TO YOUR DOOR STEP!!

HOW TO
INTERPRET
FACSIMILE
WEATHER MAPS
& CHARTS
£8.95

WEATHER
REPORTS FROM
RADIO
SOURCES
£6.00

## We also have in stock a range of Frequency Scanning Guides and Books

UK Scanning Directory 5th Edition	£18.50
Shortwave International Frequency H/Book	£14.95
Ham Tool Kit - CD ROM	
Shortwave Maritime Communications	£16.50
QRZ Call Sign Data Base (CD ROM)	£9.95
Global Radio Guide	
Passport To World Band Radio	£14.95

### HANDHELD & BASE

# **SCANNERS**

#### **YUPITERU**

MVT-125II air band	.£169.95
MVT-150 FM marine	.£169.95
VT-225 civil & military airband	.£240.00
MVT-7000 100kHz-1300MHz	
(no gaps)	£255.00
MVT-7100EX 500kHz-1650MHz.	£265.00
MVT-7200	.£345.00
MVT-8000 home base 8MHz-	
1300MHz	.£335.00

#### REALISTIC DX-394 ......£249.00

## AOR

#### SPECIAL OFFER AR-8000 Full UK spec .....£329.00

AR-7030	£715.00
AR-5000	£1499.00
AR-2700	500kHz-1300MHz£260.00

# AR-3000A 100kHz-2038MHz home base £840.00 AR-3030 30kHz-30MHz home base £615.00 AR-3000 £810.00 OPTO-SCOUT £369.95 SAC-8000 To link Scout to AR-8000 without modification £24.95 SDU-5000 £650.00 WA-7000 Active wide band

WELZ WS-1000 The smallest hand held receiver available.

RRP £349 ......ASK PRICE £299.00

antenna 30kHz-2000MHz.....£149.95

UNIDEN UBC-220XLT .....£150.00

TAX FREE FOR EXPORT. MAIL ORDER IMMEDIATE DESPATCH. GOVERNMENT & LOCAL AUTHORITY ORDERS WELCOME

## YAESU

FRG-100	
50Hz-30MHz	£509.95
FRG-9600	
60MHz-905MHz	£525.00

## ALINCO

DJ-X1D

200KHz-1300MHz .....£240.00

# ICOM

ICR-1

100KHz-1300MHz .....£380.00 (The smallest hand held scanner)

ICR-7100 homebase .....£1279.00

All products are subject to a posting & packaging charge

PLEASE MAKE ALL CHEQUES PAYABLE TO: ASK ELECTRONICS AT 248-250 TOTTENHAM COURT ROAD, LONDON W1P 9AD

For the best prices give us a call on: 0171-637 0353



OVER 2000 FREQUENCIES TO LISTEN TO IN

The Definitive Numbers Stations Supplement

The Story of The Bombe

**Active Antennas** 

Radio Rovers - 2

The 'Wilson Review

Previewed

**New AKD Receiver** 

Frequency Exchange


the truth is in here...



AIRBAND SATELLITES BROADCAST DXTV SCANNERS

Short Wave Magazine, March 1997







# Memories of Short Wave Magazine

suppose I am the oldest remaining relic of SWM's past! At least I can say I've actually seen a copy of that very first issue sixty years ago. The original begetter of Shorit Wave Magazine was Basil Wardman G5GQ, assisted by S. W. Clark.

By March 1938 we find Austin
Forsyth G6FO had taken over, and he continued to be the Editor until his death many years later. When Hitler's War broke out in September 1939, 'Angus' and his small staff shut up shop 'for the duration' and like so many radio amateurs went into the Forces. By the end of it he was a Wing Commander Royal Air Force and had an OBE for his work in radar.

By March 1946, G6FO got out his first post-war issue. During the war both S W Clark 2AMW and regular contributor F A Beane 2CUB had been killed.

The RSGB announced the result of



negotiations
with the
Post Office
in March
1945.
Within a
couple of
months
Hitler and
Mussolini
were dead.

For the sum of fourteen Guineas a reader of our first issue could have become the proud owner of a Pilot U.225 a.c./d.c. model. This six valve set covered 16 to 2140 metres in three wavebahds.

and by August 14 Japan had surrendered.

'For military reasons' we couldn't have our bands back, but after much RSGB pressing, the first post-War licences were issued in January 1946, giving 28-29 and 58.5-60MHz. A couple of months later the ten-metre chunk became

Our oldest remaining relic, Paul Essery reflects on the past sixty years of your favourite radio monthly,

28-30MHz, and Top Band was released. July 1946 saw the first 'DX' bands - 7.150-7.300MHz and 14.100-14.300 - released. Within six weeks of the first licences, the total had reached 1600!

It was about this time that I got my training - a start with the P.O. Engineers, then a Radar course courtesy of REME, where I first became a regular SWM reader. My first licence was as G3KFE/T, - no Morse, before the B licence was invented!

Back to the post war Short Wave Magazine.

G6FO was to have some very fine
collaborators. Perhaps the the least-known of
these was Geoff Watts - famous for DX News
Sheet, and the Prefix Lists. Geoff compiled the
'New QTHs' column and other things too.
Another was 'Tommy' Thomas MBE G6QB,
who wrote the DX column under his own
name, was 'Club Secretary' and later wrote the
'SWL column' which came along, if memory
serves me right, in 1960. 'Tommy' was wellknown as Howard Thomas, on the BBC
Theatre Organ, often with Angus turning the

pages. His MBE came for wartime radar work, too. Then there was the 'VHF Column', the province of E. J. 'Ted' Williams B,Sc G2XC for some years, until he gave up both column and callsign. A. J. Devon - G6FO in disguise - took it over again for many years. Later VHF

columnists were Mike Dormer G3DAH and then Norman Fitch G3FPK.

For some post-war years there was a companion publication called *The Short Wave Listener* and *Television Review* and a few issues of a 96-page offering called *Radio Quarterly*.

At first the magazine offices and bookshop were located at 53 Victoria Street, then 55 Victoria Street SW1.

G6FO decided to work from his home; the new address was simply Short Wave Magazine,
Buckingham. Eventually Victoria Street closed, and the office was run from two successive addresses in High Street, Welwyn.

So - where did I come into this? In the 'fifties I wrote a couple of offerings

The very first 'one valver' from SWM.

for the RSGB Bulletin, one of which was actually used, after reading a library book discussing how to write articles that would sell and a few years later in came a jumbo electric bill! So I sat down wrote several pieces and sent them to SWM. One, I recall, was on the updating of the National HRO, and all but one of the others were eventually used. Then I was holidaying in Hastings and had pre-arranged an evening with G6QB. A strange voice answered

my phone call and asked "...did I know anything about Short Wave Magazine because Tommy was in hospital, so could I tell what must be done." On the 'phone to G6FO, and Angus said "Thanks for the offer of help, but just ship it all back to me".

By the time my holiday was over, G6QB had, alas, become a Silent Key, and a letter asked me would I like to try and be a replacement for Tommy?

As I'd just parted from the infamous Emil Savundra G3SDN, of Fire Auto Marine Insurance Company fame - could a duck swim? I also crept back into the firm I'd left a few months earlier, and hoped to recover my dented bank-balance.

For the rest of that SWM volume I was anonymous, but at the start of the next, I got a by-line -

The de rigueure for any s.w.l. of 1937.

'Communications and DX News'. I was also 'Club Secretary' and the 'SWL column' continued to be anonymous though later, after many reader requests to know the author, we re-invented 'Justin Cooper.' All this on top of a normal daily job plus some evening technical college teaching was enough to make me solvent again.

Thus matters lay for a decade until Austin Forsyth G6QB became ill and shortly died. He was mildly diabetic, but it was his heart that finally gave out.

For another decade my name was on the masthead, until the Forsyth family sold out to PW Publishing Limited. Perhaps the highlight of my years was the article explaining just why the original Marconi Trañs-Atlantic tests at the turn of the century succeeded, despite claims to the contrary. The author was one of the amateurs at the Science Museum. After it appeared, to my great surprise a lady sent in a picture postcard originally mailed by one of the Marconi team in Newfoundland - Captain Round from memory. It showed, as an inked-in addition to the picture, the antenna arrangement used there. A family heirloom, and a privilege to see and return.



## Disconnected memories, looking at the adverts

Pre-war, a National HRO cost several months wages, so most receivers and transmitters were home-brew. Post-war, for some years the flood of war surplus receivers - HRO, AR88D and

LF, Hallicrafters SX28, Hammarlund were preferred, mainly with home-brew
c.w./a.m. transmitters. To work Phone
DX required strong ears - just imagine
every station in a pile-up boasting a
fat carrier, and each beating with
every other!! About the only Phone
DXer I remember was GM2DBX - the
rest of us took the easy way out with

c.w. Oddly enough the opening of the new 21MHz allocation in 1951 seemed to be the best place for the phone DXer. The first commercial transmitter I saw was a crystal-

controlled 'Q-Max B4-40' used as lab. test gear. In the 'forties it was advertised for a new price of £75 - about level with a TS-950SDX in today's prices. I could dream of a Panda PR120V at about £120 or a Panda Cub for a bit less. For 150W input - if you had a full-power ticket! - you were otherwise into a

six-foot rack. My first receiver was a surplus BC348 from G2AK. The first 'post-war' receiver I handled was an Eddystone S640, thanks to G3LXP. SWM ran a picture of young Roger Jennison G2AJV receiving one as a competition prize. He is now Prof. Jennison and still licensed.

In G6FO's time, an article on making point-

contact transistors by G3HMO was the first piece on 'Transistory' I remember. Practical, too - I actually made one that 'transisted.' By about 1961 Mullard transistors could be persuaded to work as a long-wave-only superhet. In the mid-1960s silicon planar epitaxial methods started the avalanche of 'solid-statery' we know today.

The first article I saw on single-sideband appeared in mid-1948,(I missed one in February of that year) discussing the techniques. For years afterward, anyone using sideband was told "There's something funny about your mod. old man!" The first sideband transceiver I ever saw was a home-brew copy of the Collins, belonging to G3MCQ, about 1961. In the 1960s SWM, advertisments for commercial equipment meant the British KW stable, or American gear by, say, Hallicrafters or Hammarlund, with kits by Heathkit.

Then came the Japanese, first Yaesu as Sommerkamp by way of Lowe - he announced himself as 'Bandit Bill' - then later Trio (now Kenwood) and Inoue who changed into Icom.

#### **Test Gear**

In the 1940s, along with the Avo 7 and Avominor, there was a Pullin giving  $10000\Omega/V$ , or you built your own from an SWM article. An advertised commercial oscilloseope had no probe facilities, the bandwidth depended on the 'Y-amp' gain setting but barely reached 100kHz and synchronising the timebase was a work of art then came Tektronix, thank Heaven! Antenna measurements were so simple - tune for maximum 'up the spout' probably using a link-coupled tuner, as described in February 1953 or a surplus r.f. ammeter.

In June 1948, G4LU wrote an article on a superhet "in readiness for the new 420MHz band" and other items. I met Stan only this morning - at a Canal Restoration Trust meeting nearly fifty years on!



A 20m amateur station of the era J8CD, located in Korea.



# Short Wave Listening Sixty Years Ago

radio book by F.J. Camm, found in my father's bookcase started my interest in short wave radio in 1936, when I was just 14. It contained a circuit for a one-valve receiver to operate on the s.w. broadcast bands using a four-pin valveholder as a sockef for the plug-in coils. Nothing was soldered, all connections being made by the use of screw-down terminals. Not knowing any better, I built the set-in a cardboard shoe-box!

This provided a far from rigid structure and made tuning something of an art! Being a reactive detector with a Mullard PM1DX valve, the sensitivity and selectivity were greatest when operated just below oscillation, or reaction, point. Not having a metal panel, the set was very vulnerable to 'hand capacitance' and in fact, I remember that the 'fine' reaction control to get only just below oscillation was provided by moving a hand backwards and forwards near the front panel controls!

The problem with reaction was that once the degree of feedback had been increased slightly too far, into oscillation, it had to be reduced considerably to stop it. This was a form of hysteresis - I'd not heard of the word at that time! - and meant that the most sensitive point, only just below oscillation, was very difficult to maintain. Sometimes the detector didn't seem to want to oscillate

at all, and how many times was the valve blamed for this! It's easy to say now "Just reverse the connections to one of the windings on the coil and it'll oscillate allright!"

#### Headphones

The headphones used were a pair of S G Brown's high impedance type,  $2k\Omega$  per earpiece, and the aerial - what's an antenna?

Ray F. Fautley G3ASG started listening to short wave radio just before the first issue of Short Wave Magazine hit the bookstalls sixty years ago.

- was about 30 feet of wire attached to an apple tree at the remote end to keep it as high as possible. The power supply comprised a 2V accumulator for the 2V filament valve and a 120V h.t. battery.

The accumulator always seemed to 'run out' just when it was most needed, and it took a couple of days at the local garage plus the expenditure of 4d to get back on the air. The h.t. battery was later replaced by a mains operated Battery Eliminator having 120, 90 and 60V outputs.

This set was used for some time on the 25m band and 2RO Rome with its nightingale interval signal was received

consistently. In fact 2RO was used as my only calibration signal! On 31m VK2ME, Sydney was heard on several occasions in the afternoon and also a station in Japanese occupied China, which I think used the call sign MTCY.

Whilst listening just ouside the 19m band I came across what turned out to be the 20m amateur band. From then on the broadcast stations took a back seat! I was living in

Cheam, Surrey at the time and I soon got to know the voices of a couple of amateurs who were quite local to me, G8GD and G5RF.

#### **Audio Stages**

The next set I made had a metal panel and this time it had three valves, a screen grid detector (can't remember the valve type) a PM+LF and a PM2. Still, of course, a t.r.f. receiver, but

this time with two audio frequency stages, both transformer coupled with each valve needing a different value of grid bias.

So a 9V grid bias battery was added to the set. The screen grid valve detector was a real luxury! It had two reaction controls, a normal variable capacitor ('low loss' of course!, and at that time known as a variable 'condenser') to vary the amount of energy fed back from the anode circuit to the grid circuit; and a potentiometer controlling the voltage to the screen grid. By juggling these two controls, a point of 'smooth' reaction could be found. This meant that the 'hysteresis' effect was very much reduced.



Part of Ray's log, originally written in his school excercise book.

	-					1	The Paris		school excercise book.
100	Date	GMT	CALL	R	QSA	FAD	QRM	Wkg/Cllg.	Remarks
	5-10-37	21.30	WIJZA		5	FF/S	XX	ca	Speech qu. ex.
		21.37	W2ZC		5	FF/S	XX	CQ G'	
9		21.39	WIJFG			FF/R		W9GGA	
3		21.40	W2GIZ		3	FF/R	XXX	G5C?	
1		22.39	W4BYY		3	FF/R	XXX	ca	Bad Mod.
4	7-10-37	21.36	SVICA			FF/SS	XX	G2A1	
9	8-10-37	22.16	W4DLH	8		FF/R		W2IWG	Callg. three stations
		22.23							
П		22.28						W2ZC	
3	9-10-37	16.50	VS2AK			FFF/RR	XX	G6ZI	1st LONDON QSO
		16.57	VS2AK	6				CQ-DX	
3		17.04	VS2AK					G6DL [wkg]	
		21.16	PYIFR			F/RR		ca	Fair high NL
	10-10-37	20.29	VE2AQ	6			X-CW	ca	Sigs. with a whistle
	14 10-37	18.34	ES5D			F/99	XX-CW	CQ-20	FB-TX. But spoiled by CW.
7	16-10-37	20.15	FT4AN			FF/S	XX-CW	CQ 18	
	18-10-37	21.29	WIBVS			FF/S	X-CW	G6AG	
		21.35	W3AIR		3-4	FF/R	XX-CW	ON4SS [clig]	
		21.44	YV5AA	6		FF/R		CQ-DX	My 1st YV-
		21.45	FT4AI	8		FF/S	XXX CW	YV5AA	
9		21.51	WIAXA		3	FF/R	X-CW	W9BPB	
		21.53	W8WA		3	NF	XX-CW	F300	
н		21.56	WIJFG	8	5	F/SS		G8MA	See 5-10-37 21.39
		22.00	WIJZA	8			XX	CQ-20	sigs. whistle
		22.16	ZB1L			FF/RR	XX	CQ-USA	
		22.17	EA9AH	8		F/S	XX-CW		English War News
		22.35	WIBLO	8	5	F/S	XX-CW		EI2L
	19 -10-37	07.40	W4IN	6		FF/RRXX	whistle	G5LK [cllg]	QRN-XX
	20 -10-37	07.52	SP1DC	9	3	N	XX	W8G0E	wobbly TX
		22.29	WIADM	8	5		X-CW	0N455	either M or N
		22.30	WICRW		5	F/R		CQ-DX	
		22.31	HK1EP	6	5	FF/R	XX-CW	W1— -	
. 1		22.36	VO1P	6	5	F/5		CQ	
ч	21-10-37	07.09	W8ELF			FF/R	XXX	CQ-DX	
		07.14	W5BGW		3	F/R		W50K	
Н		07.25	W8DIA	7	3	FF/R N \	/K2ABB		
		0.7.30	WILFB	8			-whistle	G85B	
		07.42	W2H5			F/R		F3HL	
		07.44	WIISD	8		FF/R	XXX	F300	QRM-CW
		15.03	0Z5BW	8		F/S	XXX	CQ-20	Hi. Noise Level
	22-10-37	07.32	YK2XU	6	3	FF/R	XX-CW	G50B [wkg]	Bad QRN
		18.32	IIMI	8	2	F/S	XXX-CW	G8LY["]	Bad QRM
-1	23-10-37	18.38	G5RF					PK4AU	Good FB-TX
	24-10-37	09.45	ES5D	8		FF/SS	XX	G5HJ	QRM whistle-CW
		09.57	G8MA	5	5	F/S		NY2AE	calling NY— -
1		12.13	ZB1E		3	FF/R	XX	20m. fone	QRN-X
	24-10-37	13.09	EA5SI			N	XXX	G8BX	vacuum cleaner
		13.27	ZB1L	5		FFF/S		test 20m Fone	
		13.37	EA5SI	5		N	XX	G8BX	TX with R4 hum
	25-10-37	07.31	ZB1L	5	5	F/S		G60K	
	26-10-37	18.26	I1MI					G6BC (cllg) Low	Noise Level



Many amateur stations were heard but unfortunately I hadn't thought of keeping a log at that time. When just into oscillation the c.w. stations appeared, all on top of one another as the receiver had very poor selectivity. What did it matter, I couldn't read them anyway! Broadcast stations were of course easier to receive because of their greater power and a few I remember included two Americans located in Schenectady, New York, W2XAD and W2XAF which were heard frequently.

## **Berlin Olympic Games**

The German stations in Zeesen were received whilst relaying the 1936 Olympic Games from Berlin. Another well heard station was CT1AA in Lisbon. Of course, I mustn't forget *Big Ben* on the BBC Empire Service! The following year, 1937, a real treasure arrived in the house, an ULTRA All-Wave superhet receiver with a short wave band covering 16m to 50m and, very unusual for those days, a tuned r.f. stage ahead of the frequency-changer (mixer).

ahead of the frequency-changer (mixer). Signal Strength 1 to 9 QSA Readability 1 to 5 FAD Fading none little FF moderate FFF very deep R rapid  $\mathbf{R}\mathbf{R}$ very rapid slow very slow QRM Interference none

slight

adjacent carrier

moderate

very strong

The reporting codes used by Ray.

 $\mathbf{X}\mathbf{X}$ 

CW Morse Whistle a

XXX

The 20m amateur band soon became my usual haunt, and in October I started to write a log to record the stations heard. This log, from 5 October 1937 to 30 June 1938, is shown below. Remember, all these stations heard on 20m phone were using the old fashioned 'amplitude modulation' or a.m. (sometimes now called 'ancient modulation'). Perhaps a little explanation of the reporting codes that I used at the time will help.

My original log, which I've tried to copy as closely as possible, was written in my school Geography Excercise Book dated 9.7.35!

Of particular interest was station VP3THE. It was a kilowatt station operated by members of the Terry-Holden Expedition into British Guiana, which was sponsored by the New York Natural History Museum.

Monkeys could be heard as well as many strange bird noises! Yes, I did get a QSL card, but where is it now?

Another station was EA9AH, operated - probably very clandestinely - in some part of

Spain, giving news in English of the Civil War against Franco. ZA1CC was logged on 8 April 1938 - how long did it take for ZA to appear again after the war! The couple of items below were also in the notebook, so I've included them because they were my first attempts to try and produce the sort of signal report that I hoped would result in QSL cards from the stations receiving them. Yes, the reports were successful, but oh, oh, where are the cards now? (See Table below).

Well, that's the lot! Wish I'd kept a log of the stations heard when using the one and three-valve receivers. If only.......

## 1ZE1JA-0 20-12-37.

Hrd. clig. G6LL at 18.26, R7 QSA5 FF/RR NX. At18.32 wkd. G6LL. Using new antenna directional to England [with Zepp feeder]. Stated using 35.7 watts -420v. on anode. 18.21 turned back to G6LL. When turned back stated RXing G6LL very well. Said that had had several thunderstorms lately - rain season started late. TX situated 200 yards behind beam TXing antennas for London. Antennas -2 Franklin Uniform. G6LL tested with diff. ant. but said other ant. was no gd. as could not RX him at all. Only stat. I could RX on 20m band of any volume.

19-12-37. Hrd. wkg. G8IG at 18.11. R6 QSA3 F/S XXX-CW. Completely QSB'd at 18.25.

31-1-38, Hrd. clig. KA1ME at 16.16, R7 QSA4 F/S NX.

8-2-38. Hrd. cllg. CQ-20 at 18.45, R7 QSA4 F/R NX. At 18.48 wkd. F3UL, R8 QSA4 when signed off with F3UL at 18.51. Clld. CQ-20 at 18.53, R8 QSA4 FF/S NX. At 18.54 wkd. F8GM. R8 QSA4. Said F8GM was QSA5 R8. Signed off at 18.58. At 19.00 clld. CQ-20m fone, R7 QSA4 FF/R NX.

Typical signal reports sent by ray to radio stations.



## Congratulations SWM -From The Office Next Door!

y late grandfather Fred Durnford - who held the callsign 2FD before the Second World Warintroduced me to the delights of general

radio through his regular copy of PW. I say unwittingly because he didn't know of the 'shared' magazine for many years. 'Grandpop' didn't encourage any visitors to his domain and certainly didn't want me in there: (And although I desperately needed a good pair of headphones such as he

had, by the time he realised I was seriously into the hobby I had my own good 'homebrew' pair).

Despite his lack of help, I could get into his (always locked) 'shack' in my grandparent's home in Sholing on the eastern side of Southampton. I used to undo the screws on his - 'office' - as he called it door to get access to the much coveted magazine.

In those days, the early 1950s, PW was a 'general' radio magazine covering many topics including Amateur Radio. However, as my interest grew and I started listening to those spots on the dial marked 'Amateurs' I discovered Amateur Radio and Short Wave

Magazine...thanks to a remarkable strawberry grower.

## Short Wave On 'Forty'

Practical Wireless Editor

Rob Mannion G3XFD

congratulates Short Wave

60th birthday and looks

back at some of his own

memories of PW's 'sister'

publication.

I was introduced to 'short wave' radio and the magazine one Sunday afternoon when I

was listening to someone called 'Tom' on the '40 metre' Amateur Band on my father's beautiful Magazine on reaching its Telefunken receiver. It was just after the famous and popular Eddie Staartz show on Radio Hilversum from Holland. I was tuning up

> the band from 49 metres when I first heard Tom talking to people who I couldn't hear, but it started a friendship whose memories I treasure to this day.

> Tom Martin G3CTM (now a 'Silent Key') was a busy strawberry grower living less than three miles away. His delightful rustic Hampshire tones came over so well I eventually cycled out and tracked him down by looking for his antennas.

> I was always welcomed with the same friendly smile and eyes with a humorous twinkle. And it was while sitting up with him - absolutely fascinated at what he achieved with his 'Panda Cub' transmitter, whether talking into the microphone or

working in c.w. and talking to me at the same time - that I started reading 'Short

Although PW was a good 'general' magazine, my new discovery was obviously aimed specifically at the Amateur Radio fraternity and the only publication available on general sale. I was immediately 'hooked' and from then my bike was invariably loaded with copies of SWM and the much rarer Short Wave Listener being taken backwards and forwards from my home in the Southampton suburbs a few miles away.

Today Tom Martin G3CTM has gone, and his strawberry fields have disappeared underneath a large housing development and the giant Tesco Burseldon 'superstore'...but Short Wave Magazine lives on.

Like its sister publication, SWM has




changed over the years, but it's still offering something very special. Long live the 'specialist' magazine. Many of us still enjoy a good read and don't want to sit in front of a v.d.u. all the time. So here's to your next 60 years SWM!

When the first issue of Short-Wave Magazine appeared, Eddystone were just 15 years old. Now, 60 years on, they are the

only first issue advertiser still trading under the same name and in the same business!



## Eddystone Radio Limited



congratulate Short Wave Magazine in their 60th year of publication and wish them many more years of continuing success as we approach the millenium.

This year also sees Eddystone Radio celebrating <u>75 years</u> in the Radio Industry.

Here's to the next century for both of us!

Eddystone Eddystone Eddystone

**Eddystone Radio** 

(A GEC Marconi Communications Company)

Eddystone Radio Ltd., Unit 8/9 Birkdale Avenue,

Heeley Road, Selly Oak, Birmingham B29 6UB, England.

Tel: +44 (0) 121 471 2600 Fax: +44 (0) 121 471 4200









ention the word airship and the mind conjures up images of those floating hotels of the sky, so popular in the 1920s and 1930s. The gondolas could carry accommodation for 30 passengers, with sleeping facilities similar to those of a Pullman coach. One such ship made by the Zeppelin company in Germany, and sold to the USA. The Los Angeles made over 250 flights, including trips to Puerto Rico and Panama before it was decommissioned in 1932.

Those days are long past, and although there are still a few modern airships around, mainly used for advertising, or camera platforms, the 'blimp' as it is affectionately known, is not a common sight. If an American company, Sky Station International has its way however, all this will change, taking the hi-tech version of the airship firmly into the 21st century, and putting it back into the history books!

## Not Just Hot Air!

They call it Stratospheric Telecommunications - ST - a system using platforms located in the stratosphere to provide broadband wireless service to over 90% of the world's population at a fraction of the cost of, and at efficiencies that are orders of magnitude beyond that provided by, existing terrestrial and satellite systems. ST systems are now possible because new technologies have been developed and proven that permit stationary lighter-thanair telecommunications platforms to be located in the stratosphere above commercial flight paths and over the world's largest

metropolitan regions.

Sky Stations will be of variable size depending on market demand, Normally, a Sky Station will be approximately thirty metres square and have a total mass of about seven tonnes. Each platform will generate 75kW of power from solar panel arrays. After accounting for power needed for station-keeping and other functions, there is 15kW of r.f. energy for telecommunications. This is adequate to support 150000 simultaneous 64Kbps transmissions.

This revolutionary technology is the first new way to communicate since the satellite, offering natural advantages that have not been previously possible. By transferring the telecommunications relay from the mountain top to a point directly over the areas of highest population density, angles of elevation of up to 90° are possible with short path lengths, providing the clearest wireless links that avoid building 'shadow' and other problems associated with wireless terrestrial - Cellular, PCS, microwave and satellite

Stratospheric platforms avoid the power, weight, and size limitations and orbital restrictions inherent to satellite systems and permit the placement of a telecommunications relay exactly where it can provide the most benefits with the least drawbacks. The 1000km diameter footprint coverage area of each stratospheric station encompasses vast suburban and rural populations as well as high density urban users.

## The Technology

The idea of the airship as a communications platform is nothing new, but SSI's propulsion system is. The 'Corona Ion Engine' was developed by Prof. Alfred Wong, Chairman of the Plasma Physics department of UCLA. This propulsion system is the breakthrough which, along with recent developments in lighter-than-air fabrics and related systems, permits the platforms to remain in the stratosphere for more than ten years without refurbishment or refuelling. The engine has no moving parts and uses no fuel other than solar power to generate a controlled plasma field using charged particles in the stratosphere to create the thrust necessary for platform station keeping.

The engines have been proven in stratospheric test chambers with thrust demonstrated at 300 times that of existing ion engines. The engines and prototype platforms are presently being optimised at NASA's Lewis Research Centre, the world's largest atmospheric testing chamber.

## Keep It Green

The Corona ion engine is a completely non-polluting source of propulsion. In addition, stratospheric

John Locker looks at an innovative idea that could change the world of telecommunications over the next few years.



## TON SINCE MOTATION SINCE HOT



platforms rely only on helium for lift, thereby eliminating the need for rocket launches which, when successful, burn fuel right where it does the most harm to the earth's ozone layer and, when unsuccessful, release toxic chemicals into the environment. Moreover, since each platform simply descends for maintenance, refurbishment or recycling, stratospheric stations do not burn up in the atmosphere like low-earth orbit satellites, avoiding the resulting pollution and space debris from orbit decay and repeated re-launch. There is now a better way.

## More...For Less

Stratospheric platforms located over metropolitan regions will enable a globallylinked system of domestic broadband wireless and portable telecommunications facilities to provide interactive Internet and video picturephone services at prices affordable to most of the consumers in each of its markets (under 10cents a minute in the US). A PCMCIA card and microantenna converts a laptop, for example, into a go-anywhere, broadband wireless Internet terminal and videophone. Individuals in countries with an excellent wired infrastructure or with an inadequate wired infrastructure will be able to access the Internet at speeds from 64Kbps. Stations are scheduled to be operational by late 1999, with service to major markets world-wide during the year 2000 and developing markets by 2001.

Sky Station systems are the ultimate embodiment of the Global Information Infrastructure, bringing

sophisticated universal wireless broadband service with its related educational, life safety and economic benefits to the world's population at a fraction of the cost of existing systems. In addition to levelling the gap between the telecommunications 'haves' and 'have nots', ST systems also provide 'intermodal' competition to terrestrial and satellite systems to benefit consumer service options and costs world-wide.

The efficiencies from the use of stations at such a low altitude is unprecedented: systems utilising 250 stations with each station generating 2100 spot beam cells and utilising a 600MHz bandwidth (300MHz in each direction) will be able to provide service to 150 million simultaneous 64Kbps channels. At conservative access rates, the overall capacity of such systems is adequate for 1.5 billion subscribers with 64Kbps channels, or 375 million users with 256Kbps channels. This capacity is far beyond that offered by existing systems.

Users of narrowband wireless services (paging, cellular, PCS) want more bandwidth to complement their portability. Users of

broadband systems (wire, fibre optic and cable modems) want more portability without always being tethered to a landline. It is expected that there will be 300 million people world-wide using the Internet as a ubiquitous communications medium by 2005 and 350 million cellular users by 2005-2010. Only ST systems among the existing and proposed services and technologies are

able to provide wireless broadband service on a world-wide basis as a mass access consumer service targeting consumers instead of business and institutional

users, avoiding direct competition with other services that focus on different markets

## The Frequency Bands


Sky Station has requested the bands 47.2-47.5GHz and 47.9-48.2GHz for stratospheric telecommunications operations. There are no current users of these bands because they have been considered undesirable, given their high atmospheric path losses. However, these bands are ideal for ST systems since the high angles of elevation permitted by stratospheric stations overcome these attenuation losses, an ideal marriage of spectrum and technology. These bands are also the least occupied bands available world-wide allocated to the fixed service and the fixed-satellite service - the two services with which stratospheric stations have the most characteristics in common. The FCC staff in the US, and many other administrations, consider ST systems to be a terrestrial service rather than a satellite service since the stratospheric stations are located in the atmosphere, require the atmosphere to provide lift, and are not in a Keplerian orbit.

Sky Station International, Inc., the company formed by Prof. Wong, Gen. Alexander M. Haig Jr., and their

> associates, filed a petition and application with the FCC in March to create ST systems. The FCC staff has been extremely supportive of the potential offered by this new service and has indicated

that a favourable rule making could be initiated by early

Since a station operating in the stratosphere is a new technology, the International Telecommunication Union (ITU), the treaty organisation that allocates spectrum to service classifications worldwide, will need to approve the use of stratospheric stations in the requested frequency bands so that countries can implement ST systems.



## Waters & Stanton

22, Main Road, Hockley, Essex. SS5 4QS

## Price Match - and 10-Day Approval!

We Promise to try and match or beat our competitors' prices. Most of our staff are licensed either class A or B Enquiries - so we understand your needs. G3OJV / G0PEP

Orders: 0500 737388 01702 206835 01702 206835 01702 204965

FAX 01702 205843 Open Mon-Sat 9.00AM - 5.30PM

## **AOR AR-7030**

- \* 0 32MHz SSB CW AM FM Data
- \* AM Synchronous
- 100 Memories
- \* 4 filters fitted
- \* Switched Pre-amp
- \* 2.655Hz steps
- \* Wide dynamic range
- Variable CW pitch
- Passband tuning
- Enhanced AGC
- Noise spike compression \* Six level attenuator
- \* Bar S-meter
- \* Smooth tuning control
- \* AC adaptor included



- \* 30kHz to 30MHz \* SSB CW AM FM
- \* AM Synchronous \* 225 Memories
- 100Hz readout
- \* 8 Hz tuning stens

44.990.00

variable speed tune

Icom ICR-8500

- Four IF filters
- \* 250Hz audio filter
- RF attenuator
- Good dynamic range
- Noise Blanker
- \* Analogue S-meter \* Beautiful design





The Most Complete Guide Available

500kHz to 105GHz

\* Ring bound in easy flat format style




- \* 50kHz 30MHz
- SSB CW AM
- \* 2.4kHz & 6kHz filters
- \* Reverse CW
- \* 50 Memories
- \* 16 B'cast bands
- \* 10Hz minimum stens
- \* 3 x AGC times \* Large clear display
- \* 12V DC operation
- \* AC adaptor option
- \* 250Hz CW filt. option
- \* 1000 Memories \* 4 IF Bandwidths

\* SSB CW FM WFM AM

- \* Alphanumeric
  - \* Analogue S-meter
- \* RS-232 interface
- IF shift & Audio filter
- Keypad entry option
- Min tuning step 10Hz
- \* Sleep timer & record
- \* 12v DC supply



- 30kHz to 30Mhz
- SSB & AM
- kHz steps
- \* Clarifier
- \* 3.8kHz filter
- \* 1kHz readout
- \* Lovely display
- S-meter included
- Memory channel Very nice tuning dial
- SO-239 ant. socket
- \* Built-in speaker
- \* Very easy to use
- \* 12v External DC





- \* 100kHz 30MHz
- \* SSB CW AM FM
- 100 Memories
- \* 10Hz steps \* 3 IF Filters
- \* Analogue S-meter

Lowe HF-150

Free Carriage

- \* Dual AGC
- Dual Noise Blanker
- Wide dynamic range Notch filter
- IF shift control
- Built-in timer
- Built-in AC supply
- \* Ext. 12v DC operation
- **AOR AR-5000**
- \* 10kHz 2.6GHz
- \* SSB CW FM AM
- \* 1000 Memories
- \* 2100 Pass channels
- \* Auto pre-selector
- \* 5 Independent VFOs
- \* Alphanumeric
- 1Hz min steps
- 6 IF bandwidths
- 45 ch. per sec. scan Duplex monitor mode
- BS-232 Port



- \* Real-time bandscope
- \* 1000 Memories
- \* Large clear LCD
- \* 100Hz resolution



- \* USB LSB AM
- \* AM Synchronous \* 30kHz to 30MHz
- \* 2.5 & 7kHz filters
- \* 8Hz tuning steps
- \* Variable speed tune \* Good dynamic range
- \* Well reviewed in press
- \* RF Attenuator
- 1kHz readout
- \* Flywheel dial
- \* Lovely little receiver
- \* Hi & Lo impedance Ant
- \* AC adpator included
- \* 153kHz to 30MHz
- \* FM Broadcast
- \* SSB CW AM
- \* 306 Memories \* Alphanumeric storage
- 1kHz dial readout \* 49Hz tuning steps
- Pre-set BC stations Built-in whip
- Ext. Antenna socket Very sensitive portable
- Inc. case, ant. & Freo. list \* Powered from AA cells

## Icom IC-R10



Special \* 500kHz - 1300MHz

- SSB CW AM FM WFM
- \* Alphanumeric display \* Improved front-end design
- \* Voice scan function
- \* Memory edit and copy
- \* Noise blanker

## Yupiteru MVT-9000



- 530kHz to 2039MHz
- 1000 Alphanumeric Memories
- Duplex monitoring & tracking
- USB LSB CW AM FM
- Channel spectrum scope
- Blistering scanning speed Good performer on the SW bands
- Totally programmable
- Multiple tuning steps
- Extremely sensitive front-end Good strong sugnal performance
- Includes AC charger and Ni-cads

## Welz WS-1000 Scanner



Super Value

- World's smallest scanner
- FM. WFM. & AM
- 500kHz 1300MHz
- Fast scanning speed Clear LCD readout
- 400 Memories
- Super sensitivity
- Good strong signal handling
- Runs from just 2 x AA cells
- Battery saving mode

## AOR AR-8000 Scanner



- 500kHz 1900MHz
- \* WFM, NFM, SSB, AM
- \* 1000 Memory Channels
- \* 20 Search Banks
- \* 30 ch. per second search
- Band Scope Display
- \* Password Protect
- \* Computer control outlet
- \* Signal Strength meter \* Illuminated Display
- \* Programmable Steps
- \* Ni-cads and AC charger.

## Yupiteru MVT-7000 Scanner



- 100kHz 1300MHz
- WFM, NFM, AM
- \* 200 Memories in 10 banks 20 channels per second speed
- \* Programmable Steps
- \* Illuminated Display
- Audio and Carrier Search
- Signal Strength meter
- \* RF atenuator switch
- Ni-cads and AC charger

## Yupiteru MVT-7100 Scanner



Great Value



- 100kHz 1650MHz
- NFM, WFM, SSB, AM
- 1000 Memories
- Signal Strength Meter
- \* Illuminated keypad display
- \* 500 Ch. pass memories
- \* 30 Ch. per second speed
- Unique mode scan
- \* Ni-cads & AC Charger

## Yupiteru MVT-7200



Special

- 100kHz 1650MHz
- WFM, NFM, SSB, AM
- 1000 Memories
- Illuminated kepad display
- Signal Strength Meter
- Narrow AM mode
- Built-in ferrite AM aerial
- Narrow band SSB filters
- Improved battery consumption
- Improved SW reception
- Improved selectivity
- 30 ch. steps per second
- Unique mode scan
- Ni-cads & AC Charger

## AT-2000 Listener ATU



- \* Handles Coax, balanced feed and, long wire
- Covers 500kHz to 30MHz
- Includes unique "Q" switch for best selectivity
- Gets maximum signal into your receiver
- Improves front-end selectivity
- Reduces intermodulation and cross modulation

## MFJ-784B DSP filter



- \* Works with any receiver or transceiver
- This filter is fully programmable with memories
- \* 16 factory pre-set positions for easy use
- \* Plugs directly into the headphone socket
- \* Drives speaker or headset to good volume
- Requires 12v DC at approx. 500mA

## OptoElectronics Cub



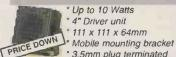
- 1MHz 2.8GHz 1Hz readout
- Hold feature
- BNC antenna supplied
- \* Ni-cads and charger

## Scout



- 400 Memories
- 255 hits record
- Auto store and recall
- Interfaces with AR-8000
- \* Ni-cads and charger

## Free Freq. Guide Mobile Speaker



- Up to 10 Watts 4" Driver unit
- 3.5mm plug terminated

## Was £14 95

W&S

## ON GPS Active Antenna



- 1.6GHz GPS ant.
- Low profile for car Magnetic mount design
- 6dB gain design
- Guarantees improved range
- BNC terminated coax.
- \* OK for Garmin etc

## WEP-400 Earpiece



- Improved Soft pad
- Left/right fit
- 8 Ohm driver
- Extremely comfortable \* Fitted with 3.5mm plug

## **QS-200**



- Mounts handy on dash grill
- \* The safe way to go mobile
- \* Attaches in seconds Doesn't use nasty adhesive

## WAISON QS-300 Desk Stand



- \* Handheld Desk Stand
- \* Firmly holds handheld
- Adjustable angle
- BNC plug to SO-239 socket
- Superbly made unit.

## 1997 Catalogue

144 pages full of rigs accessories and articles

Send £2.50 in stamps, or cheque or credit card.



## FC-128 Counter

## 1MHz - 2.8GHz

This new model has a wide frequency range and is powered by internal ni-cads. External BNC socket with aerial makes it very sensitive. Supplied with AC charger, it is very well built. Don't be fooled by the price!

## UAIsON WSM-1900 Antenna

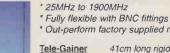
## Mini -Magnetic Scanning Ant.



- \* 25MHz to 1.9GHz Car Antenna
- \* 29cm super magnet that really sticks!
- \* Low profile 400mm long black whip
- \* 2.75m of coax fitted BNC plug
- \* Out-performs all helicals! \* Scanning whilst on the move

Airband Civil & Military model WSM-225

## **Portable Scanning Whips**



\* Out-perform factory supplied models.

41cm long rigid telescopic whip with knuckle joint Regular-gainer 21cm flexible whip that is Ideal as replacement whip £12.95 Super-Gainer 40cm flexible model for

## the ultimate in gain £19.95 **OptoElectronics Xplorer**



25-1300MHz Nearfield Monitor

- Complete FM Receiver Spectrum scan in 1 second!
- Reads out exact frequency \* Records "hits" and multiples
- Shows tones and deviation \* Computer interface option \* Ni-cads & AC charger

## **WEP-300** Earpiece

- \* Watson design
- \* 8 Ohm driver \* Easy and secure

Fitted 3.5mm plug

For Kenwood order WEP-300K Quantity discounts available Phone for quote.



## REMEMBER at W & S

- We PRICE MATCH
- Give you 10 days approval
- **Have 4 Service Engineers**
- Still offer help after the sale!





DA1 Strong international support exists for a low-cost broadband wireless infrastructure for Internet access and many administrations are expected to support the US proposal for use of stratospheric stations. Administrations want to be plugged in rather than left out of the Global Information Infrastructure and are eager to implement low-cost universal service. Developing countries recognise the benefits of instant wireless broadband infrastructure throughout their country at a fraction of the cost of conventional infrastructure alternatives. ST systems are capable of rapidly narrowing the unfair and wide gap between the 'haves' and 'have nots' of the telecommunications world. In addition, administrations are particularly supportive of systems utilising stratospheric stations since, as a terrestrial service, each administration may operate its own system, compared to a global satellite system that is authorised by only one nation.

> Most importantly, Sky Station is establishing joint ventures world-wide with leading companies in each national market to provide for the implementation of systems utilising stratospheric stations. Each local joint venture partner is responsible for marketing the stratospheric telecommunications service and obtaining national regulatory approvals.

## Who Buys Wins!

There is a fundamental advantage to financing stratospheric stations as compared to global satellite systems. Global satellite systems require that billions of dollars be raised and spent on constructing, launching and deploying complete satellite constellations and related ground infrastructure before

revenues can be realised. With stratospheric stations, however, a single station begins to generate revenues as soon as it is deployed over a single metropolitan region, permitting a roll-out of service that is not possible with satellite systems. Between traditional debt financing of revenues and the purchase of platforms by joint venture partners in each national market, Sky Station need only raise \$350 million to implement its system, compared to the \$3 billion to \$9 billion required for global satellite systems with less capacity and, in nearly all instances, fewer capabilities.

## And That's Not All

Because the stratospheric platform is an entirely new form of telecommunications relay, it will quickly be adapted to improve and augment every form of communication. In addition to providing telecommunications services, stratospheric platforms are also ideally suited for meteorological operations and scientific applications, such as earth imaging and sensing and radio and optical astronomy functions. The

platforms will also provide a superior means for global air traffic control systems, border patrol applications, among other benefits.

## Safety First

Its clear then that the Sky Station platforms can do anything a satellite can, and more, but would you want a steel platform 30000m above your head? Safety is something SSI have taken very seriously.

Flight safety is a major consideration of the Sky Station development effort. Multiple safety features are being integrated into the entire system. The most important features are the onboard monitoring systems installed in the Sky Station to report back a steady stream of system information to the Ground Control Station. The use of zero pressure inner ballonets also greatly reduces the probability of any catastrophic rupture of the main ballonets since their envelopes are hardly stressed. The double envelope design also ensures that any rupture of the helium ballonets will not cause the helium gas to stream out since it is still

confined by the outer envelope.

The thick-skinned structural balloons are more heavily stressed and are susceptible to rupture. But since they don't provide any lift, their rupture does not reduce buoyancy. This way, by design, a sudden and complete loss of buoyancy is highly unlikely. In the event of such an occurrence, the envelopes will reach a terminal velocity of, at most, a few metres per second, and, owing to their extremely low area densities, cause insignificant damages to properties or lives. Since the envelopes weigh a total of five tonnes, this is an important consideration. The rest of the Sky Station consists of multiple, nearly independent, light-weight modules with little or no mechanical connections. These modules all weigh under a tonne and are designed to come apart as soon as they are subjected to unsafe force levels, which they will be when they descend too rapidly. They are each equipped with emergency parachutes to slow their descent. Because of their long descent path, it would be possible to retrieve the impaired Sky Station with a suitably equipped helicopter. Tests of various failure modes and methods of recovery and/or retrieval can be conducted within the world's largest vacuum chamber at NASA's Plumbrook site. In the much more likely scenario of a slow helium gas leakage, which can be detected by a combination of steady internal pressure drop and a persistent drop in altitude, on-board compressed helium containers will be commanded to compensate for the leakage and arrangements will be made to bring the Sky Station down to a refurbishment site for repair after a replacement platform takes its place.

## **Below The Belt**

So there we are, with hundreds of geostationary satellites in orbit, and many more to follow, with each launch the Clarke Belt becomes more and more congested. For this reason, if no other the Sky Station seems a very attractive alternative...not to mention the price!

The next few years are going to be exciting times for SSI, and any development that promises quicker and cheaper access to the internet, and home entertainment deserves to succeed. Remember, multi-media is here to stay, and this mode will provide excellent two way interactivity.

Besides, just think how much coverage a 70cm repeater could provide if located on the platform! sounds good to me.

## THE RF SPECTRUM TERMINATOR HAS ARRIVED

Offered with 5 years parts and labour now including accidental damage, worth £126.

Order during December and January and receive an Icom SP-21 matching speaker and an AD-55 mains PSU - ALL FREE OF CHARGE.

RRP: £1695

Deposit £295, and 24 payments of £70.14. Total cost of loan £283.36. (APR 19.9%)









COMMUNICATIONS RECEIVER

IC-R8500

MARTIN LYNCH
& Son

THE AMATEUR RADIO EXCHANGE CENTRE

To place your order for a new IC-R8500, call the Martin Lynch & Son sales team on 0181 - 566 1120

## KENWOOD TS-570D/M NEW PRODUCT



One of Martin Lynch & Son's best selling HF rigs is the new TS-570D, from Kenwood. So why mention it in a Short Wave Magazine. Simple! Its got the best receiver for short wave we've come across for many years. We have disconnected the transmit section (easily re-enabled) to safe guard against accidental transmission and to ensure non licensed users can legally own and use the transceiver.

- 16 bit AF-stage DSP delivers superb audio quality
- Digital filtering gives you the edge when the going gets tough
- Large clear easy to read display, showing all major operating parameters
- Set up operator engineered features using the new menu system
- CW auto tune A world first, altering the VFO to vour preset pitch
- 100 memories. Extensive Memory functions including browsing of contents
- Compact size 270x96x271, Weight 6.8kg

Supplied with Mains PSU for receiver operation. ML Price: £1329. Available on finance, £229 deposit and 36 payments of only £39.96, cost of loan £338.66

## **ICOM ICR-10E**

When Icom introduce a new scanner, the competition take a deep breath. The amazing ICR-1E introduced over 5 years ago stopped all other scanner sales in their tracks. With the introduction of the new ICR-10E, looks like Icom are about to continue a tradition. Just look at these features:

All mode FM, WFM, SSB, CW, AM 500KHz-1300MHz

- Real Time Bandscope
- 1000 memories
- Alphanumeric tag to each memory
- Tunable bandpass filters employed for
- excellent RX performance
- Multi function dot matrix display
- Full Computer access capability.

Now available from stock RRP £379.

CALL FOR THE UK'S

Available only from Martin Lynch with 5 years warranty, including

## NEW... Icom ICR-8500

Covering 100kHz-2GHz, all mode, IF Shift, APF and direct RS-232C compatibility. Icom have once again set a "standard" to which all other base station scanners must be judged.



Offered with 5 years parts and labour including accidental damage, worth £126. Order during March and April and receive an Icom SP-21 matching speaker and an AD-55 mains PSU - ALL FREE OF CHARGE.

RRP: £1695. Deposit £295, and 24 payments of £70.14. Total cost of loan £283.36. (APR 19.9%) OR: 36 payments of £50.86.

Total cost of loan £431.03. (APR 19.9%)

## **Welz WS-1000**



## specification

- 500kHz-1300MHz
- AM/NBFM/WBFM
- 1/5/6.25/9/10/12.5/15/20/25/30/50/100kHz steps
- 400 memories Skip search
- Power voltage from only 2.2-3.5V DC
- Dimentions in mm: 58(w) x 97(h) x 24(d)
- 16mA power save 1 sec.
- Weight: 200 grams incl. batteries & antenna

NOW AVAILABLE FROM STOCK

FER JLY £299



## AR-8000 UK

The best scanner on the market. Don't argue. My scanner man Graeme said so. To find out why, give him a call. Even if he does spell his name rather strangely. RRP: £410.

ML PRICE SLASH: NOW ONLY £309.

## The New **AOR AR-7030**



Probably the best engineered receiver in the world. Including a FREE FIVE YEAR WARRANTY, only available from MARTIN LYNCH.

RRP: £799.

Deposit: £99. 12 payments of £64.28.

Cost of loan: £71.45

## AKD TARGET RECEIVER

The ideal way to starting off the wonderful hobby of Short Wave listening. Offered with mains PSU, Short wave aerial wire and operating manual.

£159.95 p&p £7.50

## **Opto Electronics** Scout

The most innovative product for scanners of 1995? Connect this little frequency counter up to your AR-8000 and see it make the scanner jump onto a frequency that its

literally just "sniffed" out of the air! Termed "Reaction Tune", it has many uses both for the hobbiest and commercial user.

RRP: £449. ML Price: £369 Super low cost finance available from only £27.50 p/m!

## New AOR AR-5000

For those who take the entire radio spectrum very seriously. The AR-5000 covers 10kHz through to a staggering 2600MHz! All mode base receiver, setting new standards in all band

performance

RRP: £1749. Lynch Price: £1569.

Deposit £269, 12 payments of £119.39. Cost of loan: £132.70 or Deposit £269, 24 payments of £65.13. Cost of loan: £263.12. (APR 19.9%)

## SITE: http://www.martin-lynch.co.uk



- 🌉 Martin Lynch can also offer finance terms upto 36 months. Deposits from a minimum of 10%. We welcome your part exchange against any new (or used!) product, provided its clean and in good working order. Call the Sales Desk today. APR: 19.9% Payment protection is also availab
- All units are brand new and boxed and offered with full manufacturers RTB warranty. All prices quoted for cash/cheque or
- Finance on all products is also available. (Subject to status)

140-142 NORTHFIELD AVENUE, EALING, LONDON W13 9SB

## BAYGEN "FREEPLAY' WIND-UP RADIO



No this is no wind-up! Invented by an Englishman, Trevor Baylis, this new AM/FM & SW receiver needs NO BATTERIES or External power!

Wind the cranking handle and sit back and enjoy up to 40 minutes of listening, without lining the pockets of your local battery provider! When its run out, simply wind the handle up again.

**Exclusive to Martin Lynch** £69.95. p&p £10

## NEW...Opto Xplorer... NOW AVAILABLE



The all new Xplorer. Hear it, see it, Decode it, Map it & record it. A high speed FM close proximity receiver that sweeps continuously from 30MHz to 2GHz in less than one second. All mode ONLY decoding includes: CTCSS, £799! DCS, DTMF, LTR, Latitude & Longditude, FM deviation.

## DIGITAL SIGNAL **PROC**ESSORS



**DSP 9+ DSP 59** \* DSP 599zx \* MFJ-784B

**Digital Signal Processing will enhance** any receiver performance by removing one main ingredient - NOISE! If you haven't heard a DSP unit work, then call into the London Showroom for a demo. MFJ-784B All mode Tunable DSP.,£249 DSP 9+ All mode DSP at only ..... DSP 59+ As above but more features ......£249 DSP 599zx NEW! Hyper speed processor, alpha display and more .....£349

## Lowe HF-150

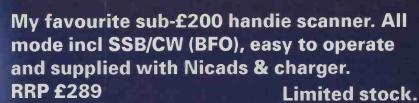


We sell as many to commercial users as we do to enthusiasts. The best built, best performing receiver under £500.

RRP: £419. Deposit £59, 12 payments of only £30, ZERO APR.

Why not add a keypad for fast frequency access? only £44.95.

## AR-1500EX



ML Price: £189 p&p £10

PURCHAS

## Look-alikes

V LU

## Police look-alike Lapel

Suitable for most scanners on the market. Only £11.50 incl. delivery.



## Police look alike Earpiece MyDEL P-300

As used by many government establishments throughout the world, the new MvDEL P-300 easy to wear "over the

ear" earpiece is available now, including FREE

(State which scanner the P-300 is for when ordering).
ONLY £9.95 p&p FREE!

## Lowe PR-150



Matching the HF-150, a preselector can greatly enhance reception of weaker signals,

that would otherwise be lost in the noise caused by stronger signals. They really do work. Suitable for most other receivers.

Ask for details.

**NEW LOW PRICE: £199.** 

## NEW MVT-9000

## "A thoroughbred amongst scanners"



The new MVT-9000 scanner offers performance that is usually reserved for commercial operators. Pocket size and a host of important features. **NOW AVAILABLE** FROM STOCK

PRICE: £439

## NOISE

Suffering from power line noise? Got a noisy street lamp or thermostat clicking away? Slip in line the ANC-4 and see it disappear.

If not send it back and get a refund! **RRP £195** incl. p&p.

## Garmin GPS-45XL **Includes Active Compass**

Due to an overwhelming demand, we've decided to stock this important device. Locate your latitude/longitude national grid to within an amazing 49ft accuracy! Lots more besides.

**ONLY £259.** 

## 5th EDITION UK SCANNING DIRECTORY



**Available from** stock. Order yours now, before they ban it from sale!

**ONLY £18.50** P&P £2



## Yaesu FRG-100

Retailing at £599, the new receiver from Yaesu takes some beating. At £469, its an even better buy! RRP: £599.

**NEW LOWER ML price** CASH/SWITCH £469. Super

low cost finance available from only £36.66 p/m!



## datong active aerials

AD-370/270 The pair of Active Aerials were originally designed for the Royal Navy several years ago and to date, no other manufacturer has been able to offer such performance from a compact

If you are stuck for space and need a good high performance SHORTWAVE ANTENNA then order yours today!

Datong AD-270 (internal) £69.95 AD-370 (external) £94.95 p&p £10.

## sales@martin-lynch.co.uk E-MAIL:

- CALL TODAY FOR THE LARGEST SELECTION OF NEW & USED EQUIPMENT IN EUROPE.
- TEL: 0181 566 1120
- FAX: 0181 566 1207
- **CUSTOMER CARE: 0181 566 0 566**









OPENING TIMES MON - SAT : 9.30 - 6.00 LATE NIGHT THURSDAY BY APPOINT-

# Computers And Receivers - A Second Look. The Computers And Receivers - A Second Look. The Computers And Receivers - A Second Look.

John Wilson, well known for his knowledgeable reviews of radio equipment, was granted his wish to get a good look at the innovative WiNRADiO.

hen I began writing reviews for Short Wave Magazine, I made a statement that no manufacturer ever deliberately set out to make a bad product. This is still my basic belief, but perhaps there is a caveat that a manufacturer may lose sight of the original target and produce something which is not quite what was intended. As a popular saying would have it: "When you are up to your backside in alligators, it's easy to forget that your original objective was to drain the swamp"

Following on from my article in the July 1996 issue of *Short Wave Magazine*, in which I rather forcibly questioned the wisdom of putting a sensitive receiver inside a computer, I received a note from

Richard McLachlan of Lowe Electronics offering the

loan of a WiNRADiO unit with an invitation to "comment from experience, rather than guesswork". I accepted the offer on the understanding that the results of my trials would be published in the magazine, and this article is a summary of my findings. Since the WiNRADiO had already been the subject of a review, (by Mike Richards, SWM May '96) I tried to confine myself to those aspects of its performance which related to my basic contention, but inevitably I shall go

into greater technical detail than that contained in the original review.

## Instinctive

One of the problems with the WiNRADiO unit is that it is too big to fit into many desktop computers (surely there is a standard specification for computer cards?) so Short Wave Magazine hunted around and eventually stole a suitable 486DX2/66 PC from one of their staff members. The computer and the WiNRADiO were delivered to me and I immediately installed the card in the PC - very easily and with no problems at all. Firing up the software was simple, and the screen duly lit up with a very attractive simulation of a receiver

...questioned the wisdom of putting a sensitive receiver inside a computer...

front par.e. sing the receiver with a conventional computer mouse was equally easy and quite instinctive, and I started out with a happy heart to find out what the WiNRADiO would do.

Richard McLachlan had said in his note that "If you pull out the antenna and let it scan, the number of sproggies found is minimal", so I did just that, starting with the medium wave band. I set the receiver to a.m. mode, the step size to 1kHz (the minimum available) and let it rip. Straight away I became aware that the noise from the receiver was cycling up and down as it scanned, and looking more closely I found cyclic noise peaks at 949, 990, 1062, 1128, 1169, 1198, 1262, 1327, 1396, 1461, 1525 and 1598kHz. Measuring the amplitude of the noise revealed that these peaks were between 6dB and 10dB above the background of the receiver and were being generated within the system, because, of course, I had no antenna connected.

Progressing onward and upward I came across breakfast being cooked between 1.954 and 1.960MHz with the sizzling of frying eggs, and discovered that the amplitude and frequency of these sproggies could be changed by changing the scanning increment of the receiver. Well, that's 13 (unlucky for some) nasties before leaving for higher frequencies, but I pressed on undaunted.

Throughout the h.f. spectrum there were numerous strange noises, including some real whacko signals accompanied by one second ticking noises on 3.150, 12.800 and 13.750MHz, with breakfast being cooked again on 5.870MHz. When tuning the 80 metre amateur band on s.s.b. using the minimum 1kHz steps I

noticed that there was a five-tone rising repetitive sequence across the entire band. I ceased to record the various squeals and squawks when I reached 8MHz; suffice to say they were plentiful. In addition to this, every press of the mouse button produced a squeal from the audio, and using the mouse to tune the receiver by the simulated tuning knob produced a sound reminiscent of a Duchess class locomotive tackling the climb up Shap Fell, so loud that signals were inaudible unless I stopped tuning. Moving the cursor arrow around the screen generated rasping noises like Geoff Duke coming down to Creg Ny Ba on a big Norton, but nostalgia for the good old days of TT racing was not what I was supposed to be looking for. Before leaving the green pastures of h.f. I decided to go back and take a closer look.

## **Something Amiss?**

Although switching the receiver sensitivity from 'DX' to 'Local' made no difference to either the 'chuffing' or the noise peaks, I discovered that terminating the antenna socket with a fully screened  $50\Omega$  resistive load actually increased the noise from the receiver, which would indicate

able 1.			-			
MHz	dB	MHz	dB	MHz	dB	
5	+4	10	+8	20	+10	
30	+7	50	+12	75	+13	
100	+11	140	+11	200	+12	

something amiss in the input section. Taking the output on a quiet frequency as 0dB, I measured the increase in noise resulting from resistive termination with the results shown in Table 1.

More on this later, but bear in mind that so far I had not connected an antenna to the receiver, so all these effects were internally generated. Since tuning around with a 50Ω terminator across the antenna socket was not the way real people would use the WiNRADiO, I then investigated how it performed as a normal receiver. First of all, and since I had all the test gear set up from previous review measurements, I did the standard series of r.f. checks, with the results shown in Table 2.

Now, although the sensitivity seems respectable, the dynamic range is poor, and there is no doubt that this receiver will just not survive in a crowded European h.f. band, a conclusion borne out by subsequent tests.

I then checked the cleanliness of the synthesiser by carrying out reciprocal mixing tests. This test consists of having a wanted s.s.b. signal on 14.1MHz at a level which gives 12dB SINAD and then introducing a clean unwanted signal via a hybrid combiner at various frequency spacings from the wanted signal at such a level which cause a 3dB degradation in the SINAD reading. The results are shown in Table 3.

It's clear that the synthesiser in the WiNRADiO is very noisy, and the noise is not confined close-in but fails to diminish, even at frequencies a long way from the wanted signal. In simple everyday language, if you were listening to

a wanted signal and only one other signal came up as far away as 1MHz with a level of S9+40dB, not uncommon on broadcast bands and equivalent to 5mV, the wanted signal would be seriously degraded. Imagine what happens when you connect an antenna to this receiver with hundreds of signals at high level being fed in the blocking would be dreadful. In order to test what happens under real conditions, I replaced the unwanted signal being fed into the hybrid combiner by the antenna supplied with the WiNRADiO, and checked how the

wanted signal was degraded.



Table 2. Sensitivity for 12dB SINAD:

s.s.b. a.m. 30% mod. a.m. 60% mod. -117dBm 108dBm

Noise floor:

128dBm

Checks carried out at 14MHz, in s.s.b. mode, DX/Local set to DX

The result? With a wanted signal on 14.1MHz, the signal level for 12dB SINAD was -117dBm. Connecting the WiNRADiO antenna to the combiner caused such degradation from other signals that the wanted signal had to be increased to -86dBm in order to restore 12dB Sinad. In other words the receiver was deafened by no less than 31dB and it would not be possible to hear any signals weaker than 86dBm (S6 on a normally calibrated 'S' meter). This was using the five metres of wire supplied with the WiNRADiO, and I won't bother to tell you how it performed when it was connected to a reasonably good short wave antenna. No wonder the instruction book tells you on page 48 that "The antenna should be no longer than five metres" and carries on "In fact, an antenna" which is too long may feed excessively strong signals into the receiver, when conditions are good, which may cause overloading and intermodulation". You're darned right it will!

nor h f norforma

this receiver is not untypical of							
1113 100011	or 15 flot diffypiot	al Ol					
Table 3.							
Unwanted signal	spacing	Level					
(kHz)	(dBm)	(μV)					
10	-90	7.1					
50	-68	90					
100	-68	90					
150	-55	400					
200	-55	400					
500	-48	900					
1000	-45	1250					
10000	-29	8000					

v.h.f./u.h.f. scanners which have had their frequency range extended at the l.f. end of the tuning range, so I'm not saying that the WiNRADiO is any worse than other scanners, but I do think that anyone expecting even reasonable results below 30MHz will be disappointed. To be fair to the importers, I don't think that

....although it is, of course, a wide band scanner rather than an h.f. receiver

> they make any great claims in this area, and indeed Richard McLachlan of Lowe Electronics says in his letter "....although it is, of course, a wide band scanner rather than an h.f. receiver"

> So, are there any noises in the range above 30MHz where the WiNRADiO should be at its best? I couldn't seriously check every frequency from 30MHz to 1GHz but I looked at those frequency bands where listener activity would be highest. Letting the radio scan through the air band caused it to stop on internal signals at 124.050, 128.000,

128.925,133.675, 133.750 and 136.0875MHz, whilst using manual tuning (accompanied by the Duchess of Atholl again) revealed that the internal background noise was rising and falling as the tuning progressed. I will mention this later.

General Hash

On the f.m. broadcast band using wide f.m. mode, there was a constant background noise registering about one third full scale on the 'S' meter and consisting of jingling noises and general hash. Switching off every other piece of equipment in the house, including the monitor on the computer containing the WiNRADiO, made no difference to the noise level, so I have to assume that it was all being generated within the radio/computer combination. The 2m amateur band had only one seriously large self-generated signal above the general noise, but as I tuned higher and higher I found that the changing noise level, which I mentioned in the air band section, had a most peculiar characteristic. At many frequencies the noise level was

jumping up and down, and since all these tests were conducted with the antenna socket terminated, the effect could only be generated within the receiver. For example, changing

frequency from 299 to 300MHz (in the military air band) produced a 28dB drop in noise level, whilst further up the range the same strange effects continued, as shown in Table 4. The effect carried on at many frequencies right up to the frequency limits of the receiver.

The effect when tuning was to have your ears constantly assaulted by huge bursts of noise, up to +25dB louder, every time the receiver passed one of the affected frequencies, and this, of course, was in addition to the 'chuffing' caused by using the tuning control.

I have no doubt that I could have found many more spurious signals had I continued, but felt

Table 4.	
Frequency	Receiver
	output level
(MHz)	(dB)
389	0
390	+14
391	0
396	-3 plus loud ticking
397	-6
398	+9
399	+16
400	+10
401	+16
402	+5
467	0
468	+25
469	0
639	0

MANUFACTURERS & DISTRIBUTORS OF COMMUNICATIONS EQUIPMENT SRP Radio Centre, 1686 Bristol Road South, Rednal, Birmingham B45 9TZ Tel: 0121-460 1581/0121-457 7788 Fax: 0121-457 9009

## SKY SCAN **DXVI300 Discone**

Most discones only have horizontal elements and this is the reason that they are not ideal for use with a scanner. Most of the transmissions that you are likely to receive on your scanner are transmitted from vertically mounted antennas. The Sky Scan V1300 discone has both vertical and horizontal elements for maximum reception. The VI300 is constructed from best quality stainless steel and aluminium and comes complete with mounting pole. Designed and built for use with scanners.

£49.95

+ £3.00 p&p

## **SKY SCAN** Magmount MKII

For improved performance, wide band reception, 25 to 1300MHz. Comes complete with protective rubber base, 4m RG.58 coax cable and BNC connector. Built and designed for use with

+ £3.00 p&p



## SKY SCAN **Desk Top Antenna Model Desk 1300**

Built and designed for use with scanners. Coverage: 25 to 1300°MHz. Total height -36ins - 9ins at widest point. Comes complete with 4 metres of RG58 coax cable and BNC connector fitted. Ideal indoor - high performance antenna and can also be used as a car antenna when your car is static. REMEMBER YOUR SCANNER IS ONLY AS GOOD AS YOUR ANTENNA



+ £3.00 p&p

## **MAJOR FEATURES**

Frequency Coverage 150 - 509.9kHz MW 510 - 1729,9kHz SW 1.73 - 29.9999MHz

**Fine Tune** 

Fine tunes the reception signal, especially when you tune to SSB and CW

Step ▲, Step ▼

Selects the 0.1, 1, 5, or 10 (9) kHz tuning frequency step sequentially

**Band** 

Selects LW (150-509.9kHz), MW (510-1729.9kHz), or SW (1.73-29.9999MHz) sequentially

Large LCD display with LCD signal strength meter

SALE PRICE ONLY



WAS £349.99

## **Short Wave Receiver**

## FM-STEREO/MW/LW/SW DIGITAL PLL RDS WORLD RADIO

- AM coverage 153kHz-29.999MHz continuous
   RDS-Auto clock set
   SSB (LSB/USB) 40Hz tuning steps
- Dual conversion if on SW FM stereo via earphone socket Direct frequency input Rotary tuning
- Auto scan Memory recall 307 memory presets 29 page SW station name memory Home/world

time display Adjustable sleep timer AM RF gain control

- Soft carrying pouch AC adaptor Shortwave aerial
- Earphones SIZE: 210 x 127 x 38mm (8.25 x 5.0 x 1.5in) WEIGHT: 850g (30oz) without batteries.



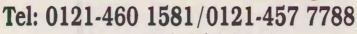
## **SRP Radio Centre**

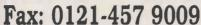
1686 Bristol Road South, Rednal, Birmingham B45 9TZ





0











A full adjustable desk top stand for use with all handhelds. Fitted coaxial fly lead with BNC and SO239 connectors.

£ 19.95 + £1 P&P

## **OS-200** Mobile Mount



Mounts on the air vent grills on a car dashboard to allow easy and safe operation of most handhelds.

## **TELESCOPIC SCANNER** ANTENNA

Extends portable scanner range. Nine sections, centre loaded. For I-1300MHz. BNC connector.

£9.99 + (1 PRP

## REALISTIC **PRO-44**



REALISTIC **PRO-26** 200 channels **e** continuous coverage

1299.99

wave

Portable short wave aerial A rectractable long wire aerial that



receivers. The aerial is provided with a 3.5mm plug for receivers with a suitable socket and an adaptor to clip the aerial to the telescopic rod aerial of sets-with no aerial socket.

£ 4.95 + £1 P&P

## UNIDEN JBC-220XLT



## UNIDEN **UBC-**3000XLT

400 channels

239.95

1249.95

## UPITERU MVT-7100



**LPHONE** 

QUANTEK

## AOR AR-8000



£339.00

## ICOM IC-R10

**LPHONE** 

SUPER

DEAL



SUPER DEAL **EPHONE** 

## UNIDEN UBC-9000XLT





(325.00

£299.95 + ES P&P

## REALISTIC PRO-2042

1000 channels



£299.95 + £5 P&P (359.00

## YOUR FREE

**B RADIO** TALOGUE

LEPHONE

## **OPTO**



£139.00 + £5 P&P

**OPTO** SCOUT

£369.99 + 45 P&P

## **OUANTEK** FC-2000

'Near Field" Frequency Counter

£79.95 + 65 P&P

## Nickel Metal Hydride (NiMH) **Batteries. Super Syncro 1100** Rechargeable AA Cell battery 1100 MAH voltage 1.2 £3.00 each incl. P&P.

The new generation of rechargeable 'NiMH' or Nickel Metal Hydride cells, free of toxic or hazardous elements such as cadmium, lead, mercury or lithium, can be used repeatedly and disposed of safely when finally thrown away. A service life of 500 to 1000 charge/discharge cycles can be expected, and the capacity related performance is normally 30 to 50% better than that of the best equivalent NiCad cells.

that my original contention that putting a radio receiver inside a computer was a recipe for disaster had been proved beyond doubt. It must be significant that the handbook for the WiNRADiO contains many references to generated noises, on page 31 (a full page), page 56, which points out that computers generate noise! and a complete section on, interference (pages 53 and 54) which contains this splendid comment: "One significant source of man made electromagnetic interference is the personal computer, and the video monitor in particular. Since WiNRADiO requires a personal computer to operate, this creates a potential paradox." - I definitely agree with that statement!

One final thing I noticed, with

some amusement, was that the opening screen display when switching on contains an emblem for Rosetta Labs, who manufacturer the WiNRADiO. This logo rotates prettily for a few seconds after switch on - and in the process generates noise in the receiver on almost any frequency to which it is tuned. I checked on 100, 200, 300, 500MHz and 1GHz, and the 'rotating Rosetta' effect was there.... QED?

## Conclusions

Perhaps in the fullness of time some manufacturer will succeed in integrating a receiver inside a computer. At the moment, many manufacturers have successfully integrated a computer inside a receiver, which is not quite the same thing. The WiNRADiO is a 'virtual' receiver, and the execution of the software to produce an easy to control, well presented receiver on a screen is very good indeed. If you are a computer enthusiast who appreciates pretty pictures and has no experience of radio the WiNRADiO will be an amusing diversion. However, a listening enthusiast who wants a wide range receiver will be disappointed by the selfgenerated noises, which make h.f. listening almost impossible, and the combination of spurious signals, tuning noise and the sudden noise bursts of up to 25dB also make the v.h.f./u.h.f. ranges unpleasant to use. I rest my case.

Except, it seems, I'm not alone. I have an article from *PC Format* 

magazine which reviews a broadcast f.m. radio on a PC card, and the very first line of the review reads:

"Maybe it's just us, but isn't this integration of common household kit into the PC getting out of hand? Having a radio in your PC is about as useful as having a microwave oven stuck in your hard drive", and concludes "Alternatives to the Radio FX.

Nb.1: Using epoxy resin, slap a Radio Shack tranny on the side of your PC. Connect aerial. Plug in. Et voila..."

My thanks to Richard
McLachlan of Lowe Electronics,
Chesterfield Road, Matlock,
Derbyshire DE4 5LE. Tel:
(01629) 580800 for being brave
enough to let me try out the
WiNRADiO.

Because of the unusual nature of John Wilson's article, I decided to let Richard McLachlan of Lowe Electronics have the right to reply. Richard decided to pass this on to Milan Hudecek, the General Manager of Rosetta Laboratories Pty.,Ltd. who manufacture the WiNRADiO card. His reply is set out below. The debate is sure to continue and SWM will be publishing in a future issue an article describing a practical application of WiNRADiO. Dick Ganderton, Editor.



le are sorry to hear that Mr. Wilson does not like the idea of having a receiver inside a PC. While it is refreshing that he admits being biased, it is disappointing that he allows this bias to get the better of him. As a result, I believe that many of the negative conclusions made in his article are based on flawed assumptions.

## **Card Size**

Mr. Wilson is, of course, correct in assuming that standard specifications exist for the dimensions of IBM compatible PC cards, and we are disappointed that he did not check them before deciding that our card was to blame. If he had, he would have found that the WiNRADiO card in fact conforms precisely to the current standard specifications for ISA cards (for example found in PC Sourcebook, Microsoft Press, page 8-25). If the card did not fit into his PC, the problem lies with a non-standard PC, not the card. Perhaps the manufacturer of that particular computer could shed some light on this.

Based on Mr. Wilson's own figures, the 'cyclic noise' he refers

to is characferistic of that generated by his video monitor and/or video card, which would have been evident from a more thorough reading of the WiNRADiO handbook. In the handbook, we went to considerable trouble to make the user aware of the problems which can be caused by noisy monitors, and offered a range of proven solutions to minimise this sort of interference.

The same interference would be observed if any professional receiver were to be placed next to the PC and connected to it, for example via an RS-232 control cable, which is a common situation. In all cases, the solution is to install a properly matched antenna located some distance from the PC, and isolate it from conducted interference using techniques such as suggested in our handbook. WiNRADiO itself is extremely well shielded, using a special composite material which we developed ourselves, to provide both magnetic and electric shielding. Furthermore, good design techniques are used to prevent conducted interference finding its way inside the shield.

The level of any residual PC-

generated noise is usually well below the external background noise. If there is an observable interference, the most likely path is via the antenna, which is not the fault of WiNRADiO. Even with very noisy computers, problems can be overcome using various methods suggested in the WiNRADiO handbook. The author's observation of noise peaks with the antenna disconnected must be therefore treated with some reservation: As soon as an antenna is connected, the background noise on the a.m.

noise on the a.m.
broadcast band (due to atmospheric and other normal environmental noise) rises substantially, to the

point/where any stray noises from the monitor and/or PC become insignificant. This is our experience, and according to feedback from our many customers, their experience as well.

Some curves of external noise for the critical 1 to 30MHz range are shown below, converted to the equivalent noise figures. This data was obtained from CCIR322 World Distribution and Characteristics of

Atmospheric Radio Noise, published by the ITU.
Superimposed on this graph is a curve of typical noise figures, obtained from measurements on several hundred WiNRADiO cards. This parameter is measured on a variety of frequencies from h.f. to u.h.f., and comprises one of our final quality checks on all WiNRADiO cards. Cards exceeding the curve shown here by more than 3dB are automatically rejected, and not released until satisfactorily

...most likely path is via the antenna, which is not the fault of WiNRADiO.

reworked and realigned.

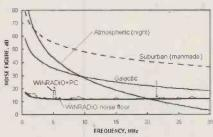
We have also performed many measurements of the noise contributed by a typical PC, and superimposed this on the WiNRADiO noise figure curve. The results were obtained by averaging the measurements on a number of WiNRADiO cards installed inside a wide range of PCs. The antenna inputs were terminated in  $50\Omega$ . As seen in the graph, in suburban areas WiNRADiO is externally noise

limited by a significant margin, on all but a negligible number of frequencies. This margin is naturally less for quiet (e.g. rural) locations, but is still more than adequate. These curves are ample proof that WiNRADiO is perfectly viable inside a personal computer.

It would appear that Mr. Wilson expected a decrease in noise upon connecting a matched resistor load to the receiver input. This should not be so on any receiver. Virtually all receiver textbooks present the classic equation P=kTB, which describes the thermal noise power delivered to a receiver by such a resistor. For a low-noise receiver, this noise power is easily heard when an open circuit at the input is replaced with a resistive load. This noise increase, in fact, leads to a useful method of measuring the equivalent noise temperature of the receiver, from which the noise figure is easily calculated (see ARRL Handbook 70th Edtion, page 12-2).

The problems mentioned by Mr. Wilson are unusual and do not echo the practical experience of our customers and ourselves. If Mr. Wilson indeed encountered difficulties which he was unable to resolve, we would have hoped that the first natural step would have been to contact us to discuss them. We always prefer to cooperate with our customers to overcome problems, rather than letting the problems defeat us.

NOISE VS FREQUENCY



## Other Instances of Noise

Isolated instances of noise on frequencies such as 12.8MHz are internal 'birdies' or products of internal oscillators, the likes of which are present on all except the most expensive receivers. WiNRADiO is certainly no worse, and in some cases is considerably better, than many popular midrange scanning receivers.

The 12.8MHz signal is that of the internal p.l.l. reference

oscillator. Every digitallycontrolled receiver has one or more of these.

It would have been reasonable to expect Mr.
Wilson to be at least as familiar with birdies as the average wideband scanner

band scanner
user, so that he could make an
objective comparison. We are
disappointed that this does not
appear to be the case.

For the benefit of those with limited experience, we have included a chapter on birdies in the WiNRADiO handbook.

## Sensitivity

The reported sensitivity of 0.3µV (s.s.b.) and 0.9µV (a.m.) is within the published specification of 1µV nominal. The typical sensitivity on fim. (another good point overlooked by Mr. Wilson) is 0.35µV, nearly 10dB better than specified.

## Dynamic Range and Antenna Size

The author does not mention how he arrived at his dynamic range figure, in particular what was the separation of the two test signals. In our tests, using a 1MHz separation (usually used for such measurements), the dynamic range figures have been consistently better than 65dB.

While not as good as a more expensive dedicated h.f. receiver, it is nevertheless a typical figure for a 1.3GHz wide-band scanner.

The Local/DX button is provided specifically to counter the deleterious effect of many strong signals, such as exist in Europe at night. The handbook

explains the use of this control in some detail.

It is a common fallacy that large receiving antennas always work better than small ones. In fact the opposite often applies, for two reasons: Firstly, it is easier to locate a small antenna away from potential noise sources than a large one. Secondly, the high efficiency required for a transmitting antenna is not needed for a receiving antenna. As Mr. Wilson himself implies, the levels of signals and noise in most

urban locations (and certainly in Europe) are so high that the higher coupling loss of a small antenna is easily tolerated,

...WiNRADiO consistently delivers equal or better performance.

without affecting the signal to noise ratio. The reduced levels are in fact desirable, to minimise the chance of r.f. overload. We therefore stand by our advice not to use an antenna of excessive size.

Unlike many receivers, WiNRADiO comes with a basic start-up antenna supplied. Its three-metre length at the end of an equal length of a coaxial cable represents a good compromise between the requirements for m.f./h.f. and v.h.f./u.h.f. listening. While this antenna was never intended to be much more than a start-up facility for an immediate gratification of a new WiNRADiO user, it sometimes produces surprising results: at a recent communications exhibition in Singapore, an incredulous visitor thought we were cheating when we showed him a CNN satellite on 1.2GHz received loud and clear by WiNRADiO on this simple piece of wire, instead of the usual-satellite dish.

## **Summary**

WinkADiO has been reviewed many times in a broad range of publications. The reviews have been generally very positive.

It is a pity that Mr. Wilson's statement regarding "performance not untypical of v.h.f./u.h.f. scanners" was not placed earlier in the article, and kept in mind when making bland assertions about the short wave performance and other negative comments in general. The specifications for WiNRADiO were in fact based on those of highly regarded mid-level scanners, and in side-by-side comparisons with such receivers, WiNRADiO consistently delivers equal or better performance.

Placing a receiver inside a computer is certainly not "a recipe for disaster". The whole viability of the product, established very early in the design cycle, depended on interference from the PC being negligible for all practical purposes. This aspect

was thoroughly investigated, and our subsequent experience, together with feedback from many satisfied users, confirms the correctness of this view.

Problems with e.m.c. are certainly possible, but in the great majority of cases are easily resolved by following the recommendations in our handbook. Since nearly all modern receivers now contain an internal microcomputer, there is nothing inherently wrong with reversing the situation and placing the receiver inside the computer. In fact this seems a very logical step, considering the enormous flexibility of control provided by such a combination. We are sure that in the future, we will see many more examples of this sort of integration, and are proud to be at the forefront.

PC Magazine selected
WiNRADiO as the Best New
Hardware Product of the Year; the
respectable US R&D Magazine
gave WiNRADiO its coveted
annual award for being one of the
year's technologically most
significant products; the Internet
magazine wrote that "WiNRADiO
is the coolest card you can stick
inside your PC".

Specialist radio magazines are equally supportive. The German Radio-Fernsehen Elektronik wrote "WiNRADiO impresses first of all by the shielding of the high noise levels of a personal computer, and its above average sensitivity." At the conclusion of an exhaustive two-part review, US-based Monitoring Times wrote "WiNRADiO is a unique and useful monitoring product. If you are in the market for a very wide coverage, computer controlled, utility receiver below US\$800, WiNRADiO is worth a serious look."

Apart from the many "computer enthusiasts who appreciate pretty pictures", WiNRADiO has found its way into many amateur and professional applications. It is also being used successfully by a number of well-known security and defence agencies, who are well aware of the advantages of having a radio receiver integrated with a PC, for various surveillance and monitoring applications.

I would like to express my sincere thanks to the Editor for being kind enough to publish this reply.

## Picketts Lock

London's leading amateur radio

nd computer event



Since its introduction

in 1990, the

LONDON

AMATEUR

RADIO &

**COMPUTER SHOW has** 

rapidly grown into one of the

biggest events of its kind.

With well over 100

exhibitors, all the major

importers, special interest groups, a

huge Bring & Buy stand, morse tests on

demand, disabled facilities, bars,

restaurants and even a lecture

programme, it's the event with something

of interest to every radio and computing

enthusiast.

However, there's more to it than that, and the

extra ingredient is something which many other

events lack: atmosphere.

Those of you who have seen The Show before will

already know what we mean, because from the moment you

walk in the door there's something about Picketts Lock that

just feels good.

If you're only going to visit one event this year, make sure

it's this one.

Lee Valley

Leisure Centre.

Picket's Lock Lane Edmonton

London Ng

iunction 25 of the M25. Free parking for all By Dublic transport.

Edmonton Green

8. A. Station

For the latest list of exhibitors,

directions on how to get there, lecture information, etc., visit our

Website WWW.radiosport.co.uk

By car on the AIDSS. Follow the signs from

RadioSport Ltd, 126 Mount Pleasant Lane, Bricket Wood, Herts AL2 3XD FOR FURTHER DETAILS, PHONE BRENDA ON 01923 893929 OR FAX 01923 678770.

## Satellite TV News Heavenly Sightings....

This month's column differs completely from the norm. Over late January/early February I'm experiencing the trauma of a house move which means sorting out over 25 years of accumulated 'useful' things and discovering other artifacts long lost, dismantling antennas and transporting them to the new location. A 'normal' column at this time is impossible but in answer to numerous questions on entering satellite TV reception as a hobby it seems an ideal moment to expand the subject.

The query usually starts - "How do you start satellite TV reception?" or "What do you need to start satellite DXing?" I'll try to answer.....

Starting at the dish, I would advise nothing smaller than 900mm, a 1m dish is luxury and with 1.2m you're up with Goonhilly! Assuming you're in the UK you need to see as much of the sky as possible along the Clarke Belt, that's the imaginary line across the sky some 36 000km high over the equator where all the geostationary satellites are slotted, so looking from, say, Oxford it's a line very approximately rising from the horizon to the south east and lifting to about 30° elevation south and falling to the horizon in the south west. If a tree or building obstructs this line you lose signal - we're dealing with a 'line of sight' signal path. Fortunately the dish can sit on a stand at ground level or on the wall and not upset the neighbours, council planners, etc! Provided you keep your tracking dish in the back garden or rear/side walls then there is usually no problem of 'visual impact'

Our dish can be either an offset (like the common Sky dish) where the LNB electronics are on a stand-off arm below the dish, or a circular prime focus where the dish seems to look higher in the sky with the electronics in the centre (focal point). To track across the Clarke Belt you require either a polar mount which moves the dish usually with an offset actuator arm, or an horizon to horizon (H-H) mount, an integrated motor/tracking mechanism. H-H mounts are commonly found on smaller dishes to say 1.2m. Clarke Belt tracking systems are adjusted with an indoor tracking controller with manual 'East-West' + 'West-East' buttons or pre-programmed memories. If you opt for wall mounting remember that the motor noise may be carried along the wall/building structure and produce unsocial noises in your neighbours rooms, terrace/semi owners please note. The larger the dish the sharper the beamwidth which will require care in dish tracking setting. I found the most difficult task in installing a tracking system was actually making the beast track across the Clarke Belt accurately. The books tell you how simply it can be done in 30 minutes

though it took me three frustrating evenings! My advice is to read the book recommended at the end of this article.

Ku-band extends from 10.7-12-75GHz which subdivides into FSS 10.7-11.7GHz; DBS 11.7-12.5GHz and Telecom 12.5-12.75GHz. FSS traditionally covered 10.9-11.7GHz but Astra 1D added an extra 200MHz downwards!

The head electronics comprise an LNB (low noise block downconverter) + polariser - usually a magnetic (ferrite) polariser which adjusts from the receiver to either vertical or horizontal polarisation. Facing the dish will be the feedhorn that optimises the LNB signal input levels by ensuring that dish illumination is the dish surface and not beyond the sides (thus reducing efficiency and increasing noise pickup). Offset dish usually feature horn shaped feeds and prime focus use scalar rings. Use the feed assembly as recommended by the dish manufacturer.

Up to recently, individual band LNBs were used, but now highly efficient wideband/triple band/universal LNBs are available which switch with an applied voltage (typically 13 and 18V) from lower band coverage to higher band coverage and provide access across the whole Ku-band. To optimise reception on the smaller dish, ensure that the LNB has a low noise performance typically 0.8dB. or lower. Tracking systems usually have a separate polariser where-as Astra (Sky) systems have an integrated LNB/polariser, it's adjusted for optimum signal reception in one polarity then tightened in that position, the applied 13/18V then switches between vertical or horizontal. The individual polariser for the tracking system will normally be current controlled via a 2-wire cable from the receiver to switch and fine tune (skew) polarity. Fine tuning polarity (skew) is necessary because as the dish tracks it tilts the LNB assembly and slight correction is necessary to retain correct vertical and horizontal angles. Racal wideband polarisers are popular. Check also that flanges mate correctly, the feedhorn will have an output circular (C120) flange, ensure that this mates correctly with a C120 input flange on the polariser. The LNB input will probably be rectangular (WR75), so ensure the output polariser flange is WR75.

The LNB converts the incoming 10.70-12.75GHz signals down to an i.f. band typically between 950-2100MHz. The receiver specification will normally indicate i.f. coverage which is usually 950-2100MHz. An early receiver may offer 950-1750MHz. Ensure that the coaxial cable is standard satellite feeder, double screened with both a foil and a thick braid. Do **not** use low loss

coaxial u.h.f. cable, it will still work, but you'll be unaware of the signals thus lost prior to the receiver! Even when the receiver is switched 'off', it's still partially 'on' providing power continuously to the LNB via the downfeeder. All r.f./i.f. sockets on the LNB, receiver, line amps, etc. use the horrible American F plug. For efficient plug termination you must use a proper F plug crimping tool, using large pliers just won't work.

## Receivers

Receivers are a difficult requirement to discuss and I will not recommend any specific make or model. Most receivers are now handset controlled. It is still possible to acquire very cheap manual receivers from surplus haunts, radio rallies and part exchange units from satellite retailers. Manual receivers usually have a highish threshold noise level at around 7-8dB. But they tune rapidly and can scan over a band in a few seconds. I have and use Echostars' SR-1000 and SR-50 plus a Ruston Rees RR-50. A modern remote control equivalent may take up to 2 minutes each way! (Tuning a band means tuning 10.95-11.70GHz up in vertical and then retuning down in horizontal). With many satellites operational, in parts of the sky with only 3° separation, you could be into a long time tuning! I use 'electronic' handset tuning receivers such as Echostar LT-730 and Chaparral M60e. All of my receivers are not top of the range, all-singing, alldancing models but much more basic and a lot cheaper - it's a hobby and an entertainment!

Manual receivers lack refinements such as decoder looping, they often have a low i.f. (70MHz) which can produce i.f. image problems with very strong input signals - from a large dish for example - and perhaps most important there's no accurate frequency readout. They can be improved by fitting threshold extension boards, adjustable i.f. bandwidth controls once simple i.f. looping has been inserted, other modifications such as wider i.f. tuning to make for a much hotter DXing tuner. A single i.f. input F socket is the norm, but will feature both baseband video/audio out + ú.h.f. out between say ch.30-40. Polariser connections (usually mechanical which will require an easily obtained interface box to match into a ferrite polariser). and 12/18V switching is also a norm.

Remote control receivers should provide frequency readout on the receiver (tuner) itself or via OSD (on screen display). The OSD function can be a nuisance since it will mix with weak signals preventing lockup. It's essential that on tuning (searching for) weak signals (i.e. shash) that the screen

remains a snowstorm rather than blanking (going blue), we're seeking both strong and very weak signals and need to check the screen for any hint of exotic reception. Often the OSD menus cannot be switched off the screen and feeding a TV may be necessary via SCART cabling (OSD is normally deleted from baseband SCART sockets). OSDs will include parameters such as decoder switching, LNB oscillator offsets, bandwidth settings, audio/video carrier frequencies, audio subcarriers frequencies, 22Hz switching, signal polarity, polar mount dish settings and many other functions. They need to be accessed quickly. Memories can be useful for known (favourite) channels but keep a few for basic search starting points. Remember that the hobby is that of tuning the Kuband looking for signals, not spending the time hammering buttons on an infra red remote control!

Connection to your TV is simple. All satellite tuners have an r.f. (u.h.f.) output usually variable on a channel between 28-40, though an increasing number of tuners have fully wideband modulators with an adjustable channel output across the whole u.h.f. band. This may have an increasing importance with the arrival of Channel 5 at Easter '97. All tuners have either SCART output or RCA phono baseband output sockets to connect to your TV (if baseband options are available) or for direct connection to your VCR and hence into your TV.

An ideal source for satellite equipment information, suppliers and advertisments is What Satellite TV, a monthly consumer magazine. Further recommended reading is Satellite Television Installation Guide 5th edition by John Breeds from the SWM Book Store! The advent of digital satellite television currently suggests that 'DXing'as we know it today is somewhat more difficult. Technology is advancing rapidly and within the next 12-18 months it's likely that digital receivers ex-Taiwan will become much more flexible and user friendly.

Equiping a receiving 'station' for satellite TV at first looks difficult, but once the basics are understood it all becomes much simpler. I was once told that "TVDXing is an art, whereas satellite reception is cheque book technology". Certainly if you can see the Clarke Belt then you can just throw money at equipment to eventually see any signal. It is possible with careful purchase to assemble a receiving installation inexpensively - it's a hobby for seeking out signals - entertainment and enjoying yourself, not a crusade in spending the domestic budget on the ultimate mega-bucks receiving machine! (An equally valid statement for all aspects of the listening hobby!

Kevin Nice G7TZC



MHz	Mode	Time	Call	Location	Monitor	Notes
8.473	C.W.	1320	A7D	Doha R.	lvt	Qatar.
8.485	C.W.	0725	HZG	Damman R.	lyt	Saudi Arabia:
8.505	C.W.	1325	TBO3	Izmir R.	lyt	Tuurkey.
8.515	C.W.	1330	SAT	Tripoli R.	lyt	Libyo.
8.577	C.W.	1340	HLO	Seoul R.	lyt	South Korea.
8.598	C.W.	1335	OXZ	Lyngby R.	lyt	Denmark.
8.600	C.W.	1345	XSA	Tionjin R.	lvt	Ching.
8.622	CW.	1345	PCB41	Schevenigen R.	lvt	Netherlands.
12.709		0720	A9M	Hamala R.	lyt	Bahrain.
	C.W.	1				
12.843	C.W.	1325	HLO	Seoul R.	lvt	South Koreo.
12.853	C.W.	0800	GKB	Portishead R.	lvt	UK.
12.856	C.W.	0700	XSG	Shanhai R.	lvt	China.
12.953	C.W.	0730	VIP	Perth R.	lvt	Australia.
12.969	C.W.	1010	XSW	Kaohsiung R.	lvt	Taiwan.
12.970	C.W.	1310	PXK	Jakarta R.	lvt	Indonesia.
16.868	C.W.	0735	9VG	Singapore R.	lvt	Singapore.
16.879	C.W.	0725	XSQ	Guanchou R.	lvt	Chino.
16.911	C.W.	0615	JNA	Tokyo R.	lyt	Japan.
16.950	C.W.	0745	9MB	Georgetown R.	lyt	Malaysia.
68.4875	n.f.m.	8-5	'S' Bose	Donacaster	ya	Delivery (a.
79.0	n.f.m.		'Eagle'	Leeming	yo	11 Sqn Net.
B4.3	n.f.m.		'Romeo'	Leeming	ya	RAF MRT Team.
120.825	a.m.	1028	GAF033	-	mp	Dutch a/c requesting v.h.f. radio as no u.h.f. on board.
142.375	a.m.	1510	SATURN	Lincoln	bm	56(R) San air/air.
142.875	o.m.	1620	SATURN	Lincoln	bm	56(R) Sqn air/air.
166.025		24hr	MIUNA			
	n.f.m.		0 0	Doncaster	ya	Mick's Taxis.
166.1375	n.f.m.	24hr	Brown Base	Doncaster	ya	SYCC Highways.
168.0125	n.f.m.	24hr	'A' Base	Doncaster	ya	Al Toxis.
168.875	n.f.m.	24hr	•	Doncaster	ya	DSS.
168.875	n.f.m.	24hr		Dancaster	ya	Royal Mail.
233.8	o.m.	1101	AF8512A	Clacton	mp	Heading to Lakenheath.
233.8	a.m.	1343	5742	Clocton	mp	Own navigation direct to Lossimouth. Sqk 6137 QSY to 251.625MHz.
236.075	a.m.	1102	STING55		mp	F16 QSY to 337.6 Mildenhall.
242.15	0.m.	1442	COT196	Netherlands	mp	German voice - TTE Torn.
242.275	o.m.	1004	CARBON 2	Neatishead	mp	In QSO with CARBON11, F3s in air to air comms.
251.625	a.m.	1017	GAFSW55	East UK	mp	Decent FL240 and radar advisory. Request for WX from Lakenheath.
254.825	o.m.	1228	RRR501A/8	East UK	mp	Torns - "we are on the way to Donna Nook following 501C".
263.075	a.m.	1102	AF8512A		mp	
263.075	a.m.	1241	RETR53		mp	F15? RETRO 52, 54 and 56 are Flight Leaders and are in eagle trail.
275.35	a.m.	0841	RANSACK2	Central UK	mp	Checked in to return to Conigsby.
275.35	a.m.	0912	SPIDER	Central UK	mp	Request to Buchan after corridor then to ARA.
275.35	o.m.	1426	GOLD51	Central UK	mp	KC135? wkg Landsend FL350 estimated 23 mins to landing.
275.475	a.m.	0907	SPIDER	Western UK	mp	British accent, not previously heard as British c/s.
277.125	a.m.	0833	RANSACK1	East UK	mp	29 Sqn F3, requesting to climb to cleor icing. "RACSACK has a problem can you take hime
277.123	V.III.	0000	INTI ACTI	Luoi On	p	over the tap, back to Coningsbury?".
293.475	a.m.	0820	MARCOTTE70	East UK	mp	KC135 requesting radar to Cottesmore.
293.475	u.iii.	0831	AFB209	East UK	mp	F16 - requesting WX for Leuchars, Conningsby and Lakenheath.
293.475		1316	BLUE72	East UK	mp	KC135? to Barkway on 127.42MHz.
293.475	a.m.	1444	COT196	East UK	mp	
	a.m.			ray or	mp	Requesting Marham WX.
328.475	0.m.	0950	CWL51	lisada	mp	Destination Bruggen.
337.6	a.m.	1300		Lincoln	bm	Laenheath Approach.
361.95	0.m.	1430		Lincoln	bm	Aux frequency.
373.1	a.m.	1005	RED1		mp	Air to air with RED2. duplex with 265,9MHz
410.05	n.f.m.	17	'Maple'	Sleaford	уа	5 Sqn Net.
410.725	n.f.m.		Triplex'	Sleaford	ya	29 Sqn Net.
422.875	n.f.m.		'Phoenix'	Sleaford	ya	56 Sqn Net.
456.375	n.f.m.	100		Doncaster	ya	DSS.
457.0	n.f.m.	1350		Doncaster	bm	Fire Brigade h/held.
457.0375	n.f.m.	1352		Doncaster	bm	Fire Brigade h/held.
459.475	n.f.m.	9-5	Papa Base	Sleaford	yo	Padleys Poultry Factory.
459.55	n.f.m.	8-8	'Degler'	Doncaster	ya	Pegler Foctory.
459.8	n.f.m.		-	Sleaford	ya	BAE ACMI Team.
	n.f.m.	24hr	'X' Ray	Doncaster	ya	Yorkshire Outlet.
461.4						
461.4 462.0		24hr		Donracter	VII	lesco.
462.0	n.f.m.	24hr 8-6	'Mike'	Doncaster Doncaster	ya	Tesco.
		24hr 8-6 9-5	'Mike'	Doncaster Doncaster Doncaster	ya ya	MeS. Clarks Shoes.

R S

Don't miss the LARGEST single day show in the U.K.

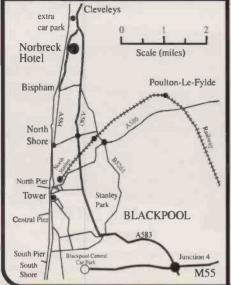


Radio, Electronics and Computing Exhibition

by the Northern Amateur Radio Societies Association at the

NORBRECK CASTLE HOTEL EXHIBITION CENTRE QUEENS PROMENADE, NORTH SHORE, BLACKPOOL

on Sunday, March 16th, 1997



## Doors open at 11am

★ Club stands

★ Free car parking

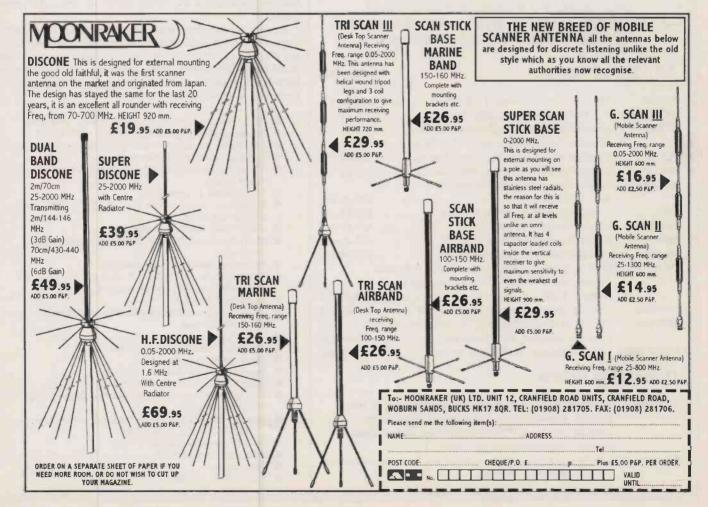
★ Amateur Computer stands

**★** Construction competition

- ★ Over 100 trade stands
- ★ Bring & Buy stand
- ★ RSGB stand and book stall
- ★ Organised by over 50 clubs
- ★ Facilities for the disabled (wheelchair access to all stands)
- ★ Overnight accommodation at reduced rates (contact hotel direct)

## RADIO TALK-IN ON S22

Admission £2 (OAP's £1, under 14's free) by exhibition plan. EXHIBITION MANAGER: PETER DENTON, G6CGF, 0151-630 5790





## OR (UK) LTD

Prices correct at time of going to press and include VAT E&OE CAORIUKI LTD. 1997

4E EAST MILL, BRIDGEFOOT, BELPER, DERBYS DE56 2UA

AOR (UK) LTD **AOR MANUFACTURING LTD** WORLD RADIO CENTRE e-mail: info@aor.co.uk http://www.demon.co.uk/aor Fax: 01773 880780 Tel: 01773 880788

Table top receiver of the year 1996/7 - World Radio TV Handbook \*\*\* Awarded Five Stars - Passport to World Band Radio 1997



High dynamic range short wave receiver £799 UK designed & built to high standards, 0 - 32 MHz, all mode, built-in RS232 port and more. Innovative features include auto-tune synchronous detector and automatic filter alignment. Supplied with infrared hand controller, mains power supply and illustrated operating manual. Too good to be true? not at all... see the reviews, ask your dealer or speak to existing AR7030 owners!!!

price (P&P)

MF500	500 Hz Collins mechanical CW filter£89.29 (£2)
CFJ455K8	1.0 kHz Murata ceramic data filter£39.99 (£2)
XTAL2.4	2.4 kHz high quality 8 pole crystal filter£129.99 (£2)
	(daughter board recommended for fitting)
FL124	Daughter board for fitting crystal filters£24.99 (£2)
MF2.5	2.5 kHz Collins mechanical SSB filter£89.29 (£2)
CFK455J	3.0 kHz Murata ceramic very narrow
	AM / SSB filter£29.99 (£2)
MF4	4.0 kHz Collins mechanical AM filter£89.29 (£2)
CFK455I	4.0 kHz Murata ceramic AM filter£29.99 (£2)
MF6	6.0 kHz Collins mechanical AM filter£89.29 (£2)
BP123	(BA7030) Internally mounted battery£99.99 (£6)
DATA MAST	FER PC control software for the AR7030 & AR3030
	running under Windows <sup>®</sup> 95. Built-in data base,
	logbook, MUF, maps and more£129.00 (£3)
TW7030	Optional telescopic whip for the AR7030£12.95 (£2)
SM7030	Service kit. Circuit diagrams, PC controlled alignment
	/ test disk supplied, RS232 lead etc£39.95 (£3)
COMP7030	10 page explanation of RS232 control£3.00 (free)

## **Options to follow:**

**NB7030** 

Enhanced multi function audio notch filter plus RF noise blanker. "Features CPU" also supplied as part of the package providing additional memories, alpha-tagged memory, enhanced timer etc... March'97

Features CPU Enhanced microprocessor, additional features as supplied with the NB7030 or FM7030

AR5000 high performance in a single wide band receiver...



The AR5000 advances the frontiers of performance providing excellent strong signal handling, high sensitivity and wide frequency coverage with microprocessor facilities to match. Features include automatic electronic preselection between 500kHz - 999.999999MHz. 'True receive' throughout it's range, not an up-converter above

Government departments on both sides of the Atlantic have carried out extensive trials against rival units and we are pleased to find they are placing orders for the AR5000, good sensitivity at frequency extremes, excellent range of facilities, compactness & light weight leading to great flexibility in operation.

- Very wide frequency coverage 10kHz 2600MHz
- All mode reception: AM, FM, USB, LSB & CW
- Automatic electronic preselection of the front end
- Excellent strong signal handling
- NCO (Numeric Controlled Oscillator) with tuning steps down to 1Hz
- TCXO fitted as standard
- Multiple I.F. bandwidths 3, 6, 15, 30, 110 & 220kHz (500Hz optional)
- Auto mode bandplan selection
- Multi-function LCD with 8 character alpha-text comments
- Extensive search & scan facilities
- "Cyber Scan" fast search & scan speeds up to 45 channels / increments per second
- Analogue S-meter
- 1000 memory channels and 20 search banks with **EEPROM** storage
- Auto memory store
- Extensive RS232 command list
- Sleep timer / alarm
- Standard DTMF decode / display
- Optional CTCSS search & decode
- Two aerial inputs with programmable switching from the front panel
- Flexible BANK LINK menu with enhanced features such as DELAY, PAUSE, VOICE etc.
- Built-in squelch tone eliminator
- Audio and discriminator out plus tape recorder control
- SDU ready
- More, more, more...!

## Over 14 years of unrivalled technical excellence



It all started in 1983 with the AR2001 which represented the world's first "no-gaps" high performance wide range receiver providing coverage from 25 MHz to 550 MHz in AM, NFM & WFM... memories, scan, search & priority. Later, in 1985 the AR2002 became the worthy successor extending the frequency coverage into the UHF band between

800 - 1300 MHz with tactile keypad, rotary tuning and signal meter. A remote port provided access for computer control. AOR did not stand still but added even more with the revolutionary all new AR3000 which appeared in 1989 providing all mode receive AM, NFM, WFM, USB, LSB & CW with smooth tuning in 50 Hz steps and unbroken coverage from 100 kHz - 2036 MHz... more memories, more features and true RS232 connector as standard. Building on this success AOR continued the EVOLUTION to bring the AR3000A to the market in 1992, smooth tuning, faster scan / search rates & more. The AR3000A became an overnight success and demand continued to steadily increase, to-date over 70,000 units have been sold worldwide. Simply there has never been a serious competitor to the range anywhere close to the price... truly excellent value for money. Even the world's armed forces including the largest Airforce and Navy has employed the AR3000A in its up-to-date high-tech hardware for backup purposes, performance, quality, reliability and performancecost-factor being excellent... the AR3000A has proved itself to

be an excellent tool during reconnaissance and on the battlefield.

If you have the chance to visit an airshow across the Atlantic, you may find the AR3000A installed in the latest electronic surveillance military hardware.

Now is YOUR chance to own an amazing AR3000A receiver at the extremely attractive price of £799.00 inc VAT.

This highly attractive price cannot be held for ever so do not delay, contact your dealer and start listening today.

## Specification:

Receiver coverage	100 kHz ~ 2036 MHz
Tuning selection	50 Hz - 999.95 kHz - programmable
Receiving modes	AM, WFM, NFM, USB, LSB & CW
Memory channels	400 total (4 x 100)
Search banks	Four
Aerial connection	50 OHM BNC
Audio output	0.7 WATTS 8 OHM load @ 10%
distortion	
Power requirement	External 12V DC @ 0.5A (nominal 13.8V
	negative ground approx
Size	138mm (W) x 80mm (H) x 200mm (D)
	Approx excluding projections
Weight	1.2kgs

## AOR AR3000A £799 Evolution at its very best

## AR8000 - wide band hand-held receiver, affordable RRP £349

The AR8000 UK receiver is an all mode full featured wide band hand held receiver offering computer control and more... Frequency coverage is from 500 kHz - 1900 MHz without gaps with all mode reception... twin frequency display, alphanumeric text comments.

AR8000 UK £349.00 CU8232 interface £99 PC-MANAGER software £49 SC8000 soft case £17.95 CR8000 tape control interface £44.90



## SSB Utility Listening

## Africa

For the last few months, another new h.f. frequency has been in use by aircraft operating around northern Africa and the Middle East. A few weeks before last Christmas, I noticed that a number of aircraft working Cairo and Addis Ababa on 5.658MHz were being asked to change to a new frequency. I tuned down to the new frequency, 5.517MHz, and found it extremely active with many flights working some of the ATC ground stations usually heard on 5.658.

Since then, I have had the time to analyse the traffic, and it seems that the almost all the ATC stations on 5.658 have made 'appearances' on 5.517 at one time or another. There are some stations which I have not heard, but I have heard other stations calling them, and eventually passing flight details. One of the more active stations on 5.517 seems to be Tripoli ATC, which was always one of the rarer stations on 5.658.

This is a new frequency for the AFI-3 network, and seems to been an additional frequency, not a replacement as 5.658MHz still carries a lot of traffic. As ever, with these African stations, the best time to listen is during the evening.

Staying with Africa, but moving down to the other end of the continent, I have been told that a very good time to listen for southern African stations is also during the evening. The time of 19.00 has been suggested as a good time to start listening, and the frequency to listen to is 8.903MHz. This is part of the AFI-4 network, so you can hear numerous ATC stations including Brazzaville, Entebbe and N'Djamena.

If you interested in hearing some 'out of the way' stations, or rare countries on h.f., or even rare airlines and aircraft, this is one of those frequencies which is certainly worth listening to.

## Antarctica

Over the Christmas and New Year period, much of the UK was covered in snow and ice, and the temperatures hovered around the 0°C mark. This set me thinking about signals from warmer climates. I then thought about other signals from the southern hemisphere; I did some research into frequencies and signals from

much colder climates, and came across a listing of frequencies for the various stations in and around Antarctica. A few years ago, I remember listening to some weak signals from one of the British stations late one night, but I never realised that there were so many nations involved in research in the inhospitable terrain 'down there'.

Elsewhere on this page, **Table 1** gives a listing of the Antarctic stations, which country operates them, and some of their known frequencies. I must admit that this list might be out-of-date, but the only way to find out for sure is to listen for signals on the listed frequencies. When I listened a few years ago, I heard signals from

suitable frequencies for Mr Yavuz to listen to. I am sure that there must be some coastal maritime stations, but I do not have any information that I can pass on.

Checking in the relevant RAF En-Route Supplement covering Turkey, it seems that most of the major ATC centres have the international Search & Rescue frequencies available (3.023 & 5.680MHz), while the Turkish Air Force at Izmir/Cigli are listed as using 6.6345MHz during daylight hours and 2.896MHz during the night.

Does anyone have any other suggestions which I can pass-on to Mr Yayuz?

to cover the launch.

One letter covering this item deserves a mention. George R. in Edinburgh wrote to say that he never had any success catching 'those faraway stations and was resigned to listening to VOLMET stations'. He goes on to say that he saw the balloon launch on TV, and then started to look for details of the most likely frequencies. He had no luck with that, and went to bed for the night. In the early hours he awoke, found the relevant article, and tuned to 5.610MHz, and immediately heard Richard Branson in the Challenger Balloon talking to Portishead radio. It is so good to hear from people who find this column useful, and are able to use it to listen to interesting signals.

The next attempt at the flight was just a few days later, the following weekend, in fact. The Breitling Orbiter team set-off from Switzerland, but ditched in the Mediterranean Sea just a few hours later. As yet, nobody has reported hearing any communications between the balloon and ground stations, but since it was only airborne for a few hours they may not have had time.

Finally, just three days later, Steve Fossett launched his balloon from Chicago and headed towards the Atlantic. This is the flight which ended in India over a week later. According to the information on the Internet, his balloon was equipped with h.f. radios for communicating with ATC stations", however I have not seen any confirmed reports of this. He must have been in contact with somebody as he crossed the Atlantic, but I have not read anything about this yet. His balloon crossed from the USA to the Straits of Gibraltar, so maybe he was in contact with the Portuguese ATC at Santa Maria; the closest that I have to an actual report is from somebody who said that they heard a normal transatlantic flight briefly mentioned the 'solo balloon' in one of his regular contacts with ATC.

I have heard nothing at all about the other two attempts listed last month, and since the launch season is nearly at an end, it seems unlikely that they will fly now. According to the BBC, there could be as many as eight flights planned for early next year, so keep those radios glowing and ready for action!

## Table 1: Antarctic frequencies

## **Station Operator**

Marambio, Argentina Casey Australia Davis Australia Mawson Australia Comandante Ferraz, Brazil Great Wall, China Aboa Finland Neumeyer, Germany Scott Base, New Zealand Molodezhnaya, Russia Mirny, Russia Vostok, Russia Novolazarevskaya, Russia Bellingshausen Russia Rothera, UK Faraday, UK Halley, UK Signy, UK McMurdo, USA Palmer, USA

**HF** frequencies (all in MHz u.s.b.) 4.490 and 8.864 5.400 5.400 5.400 500kHz, 2:128 13.158 4.119, 6.264 6.264 2.773, 5.400, 11.570 7.665, 13.385 7.665, 13.385 7.665, 13.385 7.665, 13.385 7.665, 13.385 5.080 (l.s.b.), 7.775 (u.s.b.) 4.067, 11.453 4.242, 8.998

Signy at Rothera on 9.106MHz, but that frequency does not appear in the list. Does anyone know if it is still an active frequency? It is important to remember that these are not 'military' set-ups, so they are 'stations' rather than 'bases'.

## Questions

Via the Internet, I have received a question from a **Mr Yavuz** (I hope that's right) in Turkey. He says that he is a keen short wave utility listener, and hears plenty of signals on all the usual USAF and RAF frequencies. He wants to know about any utility stations transmitting from Turkey. I have a limited amount of information concerning air traffic, but I wonder if any readers can suggest any

## Balloons

Last month I wrote about the various attempts to pilot a balloon around the world. By now, everyone will have realised that three attempts got off the ground (literally speaking). One of the most interesting (for UK readers, at least) was the flight by Richard Branson in the *Virgin Challenger* balloon.

4.067, 4.125, 11.553

It seems that many people stayed-up to hear communications between the balloon and Portishead in the early hours of the morning. In fact, several people report hearing a Virgin aircraft talking with Portishead and calling the balloon on 5.610MHz as the aircraft was returning from Morocco, having taken the Press

Mail Order to: Eydon, Daventry, **Northants. NN11 3PT 5** 01327 260178



## SSB & CW Filter - £29.801

## Clean up your reception!

· Reduce noise and interference! · Sharp SSB/ Speech filter with faster roll-off than IF crystal filters! • 300Hz bandwidth CW filter • Printed and punched front panel . All aluminium case . Simply connects between radio and external 'speaker or 'phones

Suits all general coverage receivers & transceivers
ASL5 Kit plus HA50R hardware: £29.80



DC2000 built in HA22R hardware option

## HOWES DC2000 SSB/CW Receiver Kit - £22.90

This great little receiver makes an excellent project for the novice constructor! The plug-in band module system gives a wide frequency coverage combined with simple construction. Choose from 160, 80, 40, 30, 20, 15 & 10M amateur bands. Also suitable for BM11 and BM54 HF air-band modules. One band kit supplied with DC2000, extra band kits £7.90 each. Expands into an amateur transceiver with add-on kits! A great way to start building your station! DC2000 Electronic kit: £22.90 (inc. one band module). HA22R Hardware: £18.90.

_	ACCESSORY KITS
CSL4	Internal SS8 & CW Filter for our RXs
DCS2	"S Meter" for direct conversion RXs
CBA2	Counter Buffer (fit to Rx to feed DFD5)
DFD4	Add-on Digital Readout for superhets
DFD5	Digital Frequency Counter/Readout
SPA4	Scanner Preamp 4 to 1300MHz

## MW1 Medium Wave & Topband TRF Receiver

A real bargain for the budding constructor.
Complete beginner's kit with all bardware Only with all hardware. Only

whilst stocks last: £19.90 (was £29.90)



## Enjoy your radio more with great projects from HOWES!

£10.50

£10.90

€49.90

£54.90 £15.90



## Multiband SSB/CW Receiver

The DXR20 covers 20, 40 & 80M bands as standard. You can add any other SW band with optional plug-in band modules (same type as DC2000). Versatile and popular!

DXR20 Kit: £39.90. DCS2 "S meter" Kit: £10.90. HA20R hardware pack: £28.90

## The famous HOWES Active Antenna Kits

AA2. Covers 150kHz to 30MHz. The neat compact answer for those with limited space. Kit: £8.90 Assembled PCB module: £14.90

AA4. Covers 25 to 1300MHz. Broad-band performance in a neat, compact package. Assembled PCB modules: £28.90

AB118. Optimised for long distance reception on 118 to 137MHz air-band. Kit: £18.80 Assembled PCB modules: £27.90

MB156. 156 to 162MHz marine band active antenna system (the brother of AB118!) Kit: £18.50 Assembled PCB modules: £27,60





TOP Value

## Antenna Tuning Units for use with HF receivers

CTU8. Covers 500kHz to 30MHz. Matches antenna impedance and helps reduce spurious signals and interference with extra front-end filtering for the receiver. SO239 sockets. Factory Built: £49.90. Kit (including case and all hardware): £29.90.

CTU9. As CTU8 plus balun, bypass switch and terminal posts. The fully featured Rx ATUI Factory Built: £69.90. CTU9 Kit (including case and all hardware): £39.90.


## Please add £4.00 P&P, or £1.50 P&P for electronics kits without hardware.

HOWES KITS contain good quality printed circuit boards with screen printed parts locations, full, clear instructions and all board mounted components. Sales, constructional and technical advice are available by phone during office hours. Please send an SAE for our **free catalogue** and specific product data sheets. Delivery is normally within seven days.

73 from Dave G4KQH, Technical Manager.

## Radio Receiver Trainer

An Invaluable Learning and Design Tool for all Experimenters



Mail Order To: Pyramid Electronics LTD.

204 Ferndale Road.

Brixton,

London SW9 8AG

Phone (0171) 738 4044 Fax (0171) 274 7997

(Out of office hours ordering by answering machine)

The Radio Receiver Trainer contains eight receiver building blocks and a comprehensive training manual.

Simply connect the building blocks to build AM, SW, Superhet and Direct Conversion receivers. Decode SSB and CW. Use proven building blocks to develop and test your own designs.

Pricing: Complete

£129.00

£89.00 (Excludes case & headphones)

P&P is £5 (UK), £8 (EC), £12 (World) Add Vat to Total Price

**Building Blocks:** 

**Bandspread Tuner** RF Oscillator Mixer IF Amplifier

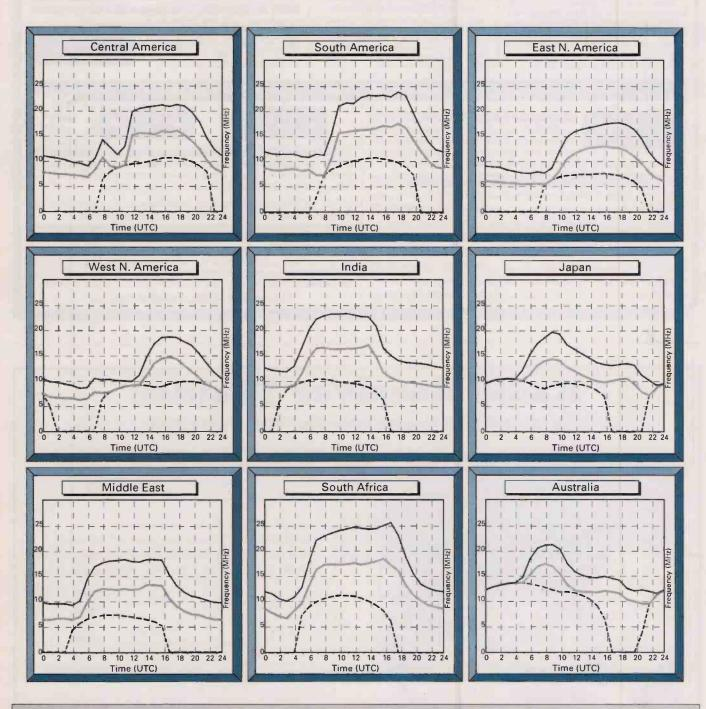
AM Detector

Beat Frequency Oscillator

Audio Filter **Audio Amplifier** 

## Propagation Forecasts March

Circuits to London



How to use the Propagation Charts.

The charts contain three plots. The lower dashed line represents the lowest usable frequency (LUF), or ALF (Absorption Limiting Frequency). The chances of

success below this frequency are very slim.

The middle line indicates the optimum working frequency (OWF) with a 90% probability of success for the particular path and time.

Lastly, the upper dashed line, represents the maximum usable frequency (MUF) a 50%

probability of success for the path and time.

To make use of the charts you must select the chart most closely located to the region containing the station that you wish to hear. By selecting the time chosen for listening on the horizontal axis, the best frequencies for listening can be

determined by the values of the intersections of the plots against frequency.

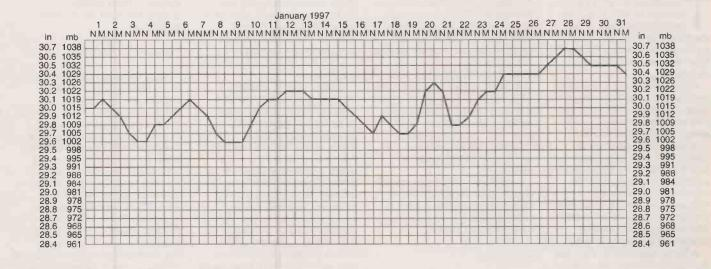
Good luck and happy listening.

## Dick Ganderton, c/o SWM Editorial Offices, Broadstone

## Propagation Extra

believe that it is still essential that those readers who have an ongoing interest in propagation still have access to the various pieces of information collated by Ron Ham. I have asked Ron to continue to provide his monthly barometric pressure charts in the same format as before. In the meantime I am trying to arrange for a regular supply of sunspot charts and other similar information. If there are any readers who would be prepared to provide such information **on a regular basis**, please get in touch with me at the Editorial Offices, Broadstone.

Ron's barometric pressure chart for the month of January 1997.





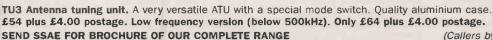



## Is noise a problem?



## THEN TRY ONE OF THESE!

NRF-2 Noise Reduction Filter Simply plug it in with your headphones or LS. No batteries required. Cuts down hum, hiss and sideband splatter. £16.50 plus £1.00 postage.







LAKE ELECTRONICS, DEPT SW, 7 Middleton Close, Nuthall, Nottingham NG16 1BX 0115 - 938 2509 - E-mail 100775.730@compuserve.com



## Amateur Bands Round-up

Listening to the Amateurs Let's have all your news and comments, sent as usual for the start of the month.

This is being written as the first exercise of 1997, so our first task is to thank you all out there for your many and various greetings for Christmas and the New Year - and, of course, to reciprocate.

It does seem that we are indeed past the bottom of the sunspot cycle, though we won't know for sure until the 'smoothed' numbers show it. I understand that the sunspot number got down to below 2 and there is an adage that says that historically it always goes below 5 before the bottom. In addition there has been a noticeable trend to improved flux numbers in the last few months. Who knows? Maybe the W6 sundancers are having an effect!

A friend mentioned to me a few days ago a new and unexpected advantage of having an antenna tuning unit in the system. Bob has the tuner settings logged for each amateur band from 1.8 up to 29.7MHz, and noted on the cover of his log. When he goes to a band he first sets the tuner to the logged settings; if the band is 'live' he checks to see if the tuner setting is right by finding a good signal and swinging the tuner. If the band seems dead he does a similar check on noise. Now, on this particular day the settings seemed 'all to pot' though signals were audible. A look outside revealed parts of his ground radial system covered in snow, and the antenna part of the system largely on the ground. A quick repair and snowclearance, and everything went back to normal. For a listener, in his position, the band would in fact have seemed to be OK as signals were being heard - but when things were put back to normal the same signals were many decibels better. For a transmitting amateur such a mishap could be costly.

The International Listeners Association, better known to us all as ILA, have their HQ at 1 Jersey Street, Hafod, Swansea SA21 2HF. In their December issue they mention the Heard All Britain Awards. Essentially the idea is to log a station in each of the small squares of the National Grid(NGR) for example, the Irish Grid for Northern Ireland and the Universal Transverse Macerator Grid for the Channel Islands. However, since many a square contains part of more than one county you need to log the county as well as the Square reference. For example NN25, on Rannoch Moor or TL52 in Bishops Stortford where there is a little chunk of Essex and a bigger of Hertfordshire. So, you log the WAB Squares, and perhaps it's worth noting that the WAB nets are often to be found around 1.94, 3,760, 7.060, 14.260, 21.320 and 28.655MHz always, of course, ± the QRM. For WAB purposes the report and reference must be confirmed by both ends. While you don't have to be a member to start collecting, one suspects you will soon decide that the ends are worthwhile.

Incidentally, such loggings are also good for the ILA's Counties Award which requires logging at least one station in each county of the British Isles and Eire.

## Letters

Our anonymous reader asks about the history of national prefixes for amateur stations. Originally, in the USA and Europe for example, there were no prefixes, just a number and the suffix letter for example 1AW, 1BCG and so on. Indeed, pre-WW1 UK licensees had three letters only, for example, Carter, IRX. Radio waves are no respecters of frontiers, so very soon something had to be done and the Transatlantic tests of 1923 of course forced the issue. So, a letter indicating nationality was tacked on to the front of the callsign and the number. As the number, in the USA and elsewhere had geographic significance it was considered also part of the prefix. In due course this system extended world-wide. It is amusing to note in this context that the 'vell for help' from Rene Klein published in the English Mechanic of June 6, 1913 resulted in the formation of the Wireless Society of London, later to become RSGB. The letter indicates that already there were clubs in Derby and Liverpool, and the records suggest Barrow and Birmingham also. However, we get ahead. Up to 1910, licensed amateurs in this country had no callsigns at all, the three-letter ones being brought in to play in May 1910. After the war, in 1919 the USA led off by permitting full activity again, but only after securing an exam pass and an operator's licence too. It was May 1920 before UK activity recommenced, with low power and for no more than two hours a day, with no more than three specified other stations. Even to achieve this was quite a stiff fight for the young

RSGB but it was at least a foot holding the door open. With all its faults, RSGB is still the only guardian of our bands, and the pressure to take them away and hand to the commercials is plainly horrifying.

At the outbreak of WW2 all licences were 'determined' and equipment impounded though some German signals using amateur callsigns remained on the bands. At first the post-war callsign structure comprised one or two letters, a number, and up to three letters, like for example my own GW3KFE. During the post-WW2 period we have seen callsign format varying somewhat, the first variation being for example of the form 9G1HE, and later we find such as D44BS or Z23JO. In the post-war period the ITU has issued blocks of callsigns to countries, who then issued amateur-form calls within their allocated block to their applicants.

Next we must turn to Ted Hearn in Newcastle, Staffs, who looked at Top Band for I1BQV, LA5FHA, OZ1DPR, SP2QCH, UR5ZRJ, UT0MY and UX0ZZ Looking in to 3.5MHz Ted found AP2AR, BV2FI, C53HP, C31SD, CT3DZ, CU2BQR, DS5RNM, ER5DX, HL5NBM, HK6BRK, IC8JCH, JA2KIW, JF7DZA, JA1EOY, LU2ANN, OH5LF/P4, Ol0RJ, OY9JD, PY2BW, PY3TD, T77WI, UR5EDU, VY2ROB, VZ9SW, XE1VIC, ZL1IU, ZL4BO, 9A4A and 9K2MU. Down again to 7MHz and here we find CO6RJ, CN8VB, HL5NDQ, IT9JCB, JA3AZD, PZ1EL, SU1GS, UR7HC, UT5UDC, VK2CP, ZB2IF, 9A1BST and 9H1GT.Finally, to 14MHz for CU2BS, D44BS, EL2DT, EL2EB, HI8CR, JI8AQC, JR3PEP, JT2AP, OD5MM, PY6JJ, RZ9MYL, V51BO, VK3AJJ, VU2XLZ, ZL3RG, Z22JE, 4K6CM, 5R8ET, 5B4AFZ, 9H1DL, 9Q5TR, and 9V1UD.

From Barnsley, Colin Dean reports on his doings on 3.5MHz with AP2N, C53HP, DU1KT, D25RNM(=HL 'special'), D44BC, EX8M, EY8MM, EZ6DN, HL1JV, JA1ELY, JA4KIW, JA6BEE, JA6BJT, JAOBYS, JT1BG, J68ER, NP2FL, OD5NJ, TA3BN, TG9IGI, TI4CF, UNOAA, VE2DS in CQ Zone 2, VK3DQW, VK3DZM, VK5PO, V29SW, V31DE, W6s, W7s, YB5QZ, YB6INU, YK1AO, ZL4BO, 4L4KK, and 9K2/YO9HP. Turning up to 7MHz we see A45ZN, A92FZ, C53HP, FT5WE, HC4L, HP1XVH, J68AS, NP4A, P43HM, R1ANZ, TA3BP, T14CF, T77Wl, UN5F,

VU3SIO, XT2DP, YB2PBX, 3E1DX(=HP),4L5O, 5A1A, 7O1A and 9G1YR.

## Here and There

Perhaps the most important news is that those of you who were awaiting the Heard Island expedition's visit to Crozet en route are, alas, going to be unlucky. A French seamen's strike caused the time-scale to be tightened and led to the decision that Crozet would have to wait for another time. On the other hand, Top Band addicts will know that, as planned they went QRT as TOOR from Reunion on January 5 after 411 contacts in 50 DXCC countries They intend to stop at Kerguelen on the return trip, but the time available will be minimal so they may not be active.

If you're looking for Malawi, from the beginning of February for four or five weeks, watch for 7Q7KH, with QSLs to the home address of WF5A.

Another one to watch out for is Jan Mayen. JX7DFA will be there until April. In Antarctica, KC4AAF Upstream Charlie Base, may be noted when the band is open.

## Modes

Don't hesitate to look into other possible modes of activity on the bands. For example, Slow Scan Television; my first SSTV listening was done using a little old Sinclair Spectrum computer and freebie software, looking at the output on an old TV used as the monitor. You might, for example, find 4X4FD or 4Z4UT who are both active on slow-scan particularly on 14MHz.

## Finale

Thanks to all of you for your letters and comments. Some information has been culled, as usual, from the weekly RSGB's DX News Sheet and DX Magazine. Other snippets thanks to the 59(9) DX Report of PO Box 73, Spring Brook NY 14140 who have taken over Chod Harris's The DX Bulletin and merged them.

Letters as usual, to arrive by the first of the month to me please at PO Box 4, Newtown Powys SY16 1ZZ and meanwhile Good Hunting for the rest of 1997.







## Come to the Frontier of Global Communications

Subscribe to *Monitoring Times* and *Satellite Times* Magazines

Do you own a radio, a shortwave receiver, a scanning receiver, or a ham radio? Then *Monitoring Times* is your magazine! Each monthly issue of *MT* offers 20 pages of

worldwide, English language, shortwave broadcast schedules; departments on aero, military, government, public safety communications; broadcast band, satellite television, long-wave coverage; reviews of new products and radio-related software; technical articles and projects for the hobbyist; feature articles, and much, much more.

If it's on the radio, it's in Monitoring Times!

Satellite Times is the world's first and only full-spectrum satellite monitoring magazine, exploring all aspects of satellite communications, including commercial, military, broadcasting, scientific, governmental and personal communications as well as private satellite systems. The satellite industry's most respected experts contribute to every bi-monthly issue of Satellite Times, addressing both amateurs and experts alike

If it's in orbit, Satellite Times covers it!



Subscription rates include speedy Air Mail
Service!

1 year Monitoring Times - £85 (12 issues)
1 year Satellite Times - £55 (6 issues)

Name
Address

Postcode
Telephone

I enclose cheque/PO (Payable to PW
Publishing Ltd.) £

Mail this subscription form to:

Arrowsmith Ct. Station Approach, Broadstone, Dorset BH188 PW.

PW Publishing Ltd., Freepost,

Or charge to my Access/Visa Card the amount of £

Card#

Valid From\_\_\_\_\_Thru

Signature

Tel

Credit Card Orders taken on (01202) 659930 FAX orders taken on (01202) 659950

PLEASE VISIT OUR SITE ON THE WORLD WIDE WEB: www.grove.net

## Scanning

This month, as promised, we'll take a brief look at handhelds. I say brief because I haven't the space to go into technical detail about the particular hand-held you may own. It's best for you to read the technical reviews previously written here in the mag and you can request a list of the reviews from the Editorial Offices - there you will find a more complex piece on a particular set written in far more depth than I can hope to cover here!

Before we look at radios, however, I'd like to address some criticism levelled at the column by various people both in the 'Letters' page and in personal mail. Maybe the column isn't to your liking, but it's all things to all people. I cannot write the first-place and definitive piece because I don't have the entire database of information you request!

I rely on the mail and try to answer the questions raised while also trying to make the hobby more understandable to all. It was said that I'd done some damage after my piece of Emmerdale. I'd disagree with that because I felt it presented scanner owners in a very negative light. That was my opinion - and one shared by other readers. I'm afraid to have to inform my critics that you are currently outnumbered on the popularity and content score by many more who welcome a) my non-technical approach and b) what I offer.

However, I do welcome criticism! I will state though that I cannot be everything to everybody. That's an impossibility. I reiterate that it is you, the readers, who write the piece. I do really only collate it! Lastly, I know that heavily technical pieces on conversions and radio-jargon do not please everybody as the majority of owners are not techbods! So, I say sorry to those who feel I'm not doing a good job and thanks to those who enjoy the simplistic and somewhat personal style of my writing! You can't win 'em all, I'm afraid!

## Mail First

K. J. Helmsley of Nottingham asks what antenna is suitable for both Civ. and Mil. airband. His problem is that he lives in a hollow! He's sought advice from two manufacturers who, obviously, push their products and asks what I think. Well, without being biased, I'd say that as you

are into the airband, and that is your area, I'd be inclined to go for the most suitable antenna available. To me - and this is personal - that has to be the Air 44N.

Why? Because it is built for airband and will have a higher gain - or less loses - than a more broadband antenna. Using your pre-amp will help as will getting the stick up as high as you can. I hope that gives you some ideas!

An interesting E-mail from T. Trentfield tells me about an unusual broadcast by Birmingham ATIS over Christmas and stating that ATIS wishes a 'Happy Christmas to all our listeners!'. Mr TT asks "is this what was meant for those who monitor the frequency as a hobby?". Who knows? Probably though! It would also be broadcast to all aircraft on that frequency as a sort of general messages wishing all well. However, it's well known that it isn't just the aircraft who listen in to the ATIS broadcasts! Nice touch, though!

What is MOULD, asks someone from the south of England. Briefly, MOULD is a military system, operating on v.h.f./u.h.f. It allows multi-access as well as divisional contact to be made to troops in the field. It is narrow band f.m. and uses over 100 static repeaters and talkthrough throughout the UK. Mobile repeaters can enhance coverage. Bands it operates in are: 73.925 - 74.100, 75.300 - 76.700, 149.000 - 149.900MHz on v.h.f. and 410.000 -

**425.000MHz** on u.h.f. Also asked is how do

Also asked is how do they provide links to studio from programmes like *Treasure Hunt*? To the best of my knowledge, a second helicopter would be used as a comm's ship. I don't really know. Anyone out there got a better idea than that?

P. Ford poses a question that I'm going to throw to the floor. Why is it that a converter can produce a cleaner and stronger signal than some scanners on the market? Now, tech-bods, answer me that one!

He also asks why an a.t.u. can tune a length of wire from 500kHz, etc., up to 30MHz and why can't an a.t.u. be manufactured to tune from 25 to 1300MHz! This is another I'll leave to the manufacturers! If you have any ideas, then please write in. Rather tricky, I think, that one!

A. Burnett-Provan writes asking if I have an address for Paul

Jones, who produces scanner lists on the Internet. I don't, I'm afraid. However, if Paul wants to get in touch then I'm sure I can pass on details for the written, or printed out, lists he may have available.

S. Brown writes and asks if anyone can help him with frequencies for the following callsigns heard on his set:
Starburst 1 - BBC North - Sky Sports. He is interested in studio talkback and traffic, OB frequencies and Match of the Day talkback from St James' Park (Newcastle Utd.) and anything using talkback from this ground. Any good ideas from scanner/football fans?

Paul Mudge writes in with frequencies heard whilst Greenpeace were in the Liverpool area trying to blockade the berthing in Liverpool Freeport. Channel 12 - 156.300MHz was used, with callsigns overhead being 'Delta', 'Blossom' and 'Rover', these being the inflatables launched from the vessel herself. It may be worthwhile remembering these if you monitor any Greenpeace activity in or around seaports or other areas where this worthy organisation gets involved.

I'd like to say thanks to Mike
P. for his logs. I do think, however,
that you should now send them
into the military airband column. I
appreciate seeing them, of course,
but don't want to stand on
anyone's toes on this! So I will
pass them on.

Lastly, I'll answer a question from Mr G. Dickinson, but within the next bit about hand-helds.

## Firstly, What's Out There?

Buying a hand-held can be expensive and, as I have so often seen, a bit of a disappointment! I've known people buy the latest all singin', all dancin' hand-held who want to use it only for marine v.h.f. and have ended up with a bit of kit that is terrific, but over-kill for such a specialist area of listening!

Before committing yourself to buying one, ask yourself what it is you want to listen to. Also, ask yourself whether you want to auto-step with the in-built (and usually) 5kHz steps contained in the machine or would the ability to work 1kHz at a time be better? I'd say have the 1kHz step and the ability so do so manually. Why? Because frequencies change and the ability to step one kilohertz at a time is better than having it done

for you!

So, what should you look for? Scanners work at v.h.f./u.h.f., so a starting point of 30 to 1300MHz is a good one. Above 1300MHz and you're looking at problems with reception as you'll need specialist antenna to go chasing what's up there! Again, scanners offering short wave coverage are a bit of a compromise and unless they have s.s.b. are not really worth it! I would prefer to have a cheaper. dedicated short wave receiver and a.t.u. rather than a scanner promising me the world, but, by virtue of what it has to do, less able than a separate set.

## My Personal Choices

If I had a choice, what would I go for? - Hard one! - There are many good sets on the market and I have yet to play with all of them. However, over the years, I have made a list of those I think are good value and built for the job. I'm not going to upset anyone here - I hope! - but here I go with my personal choices and why.

Airband: Two sets! First, the venerable Yupiteru VT-225. This is a really good piece of kit. Why? Mainly because it offers dedicated r.f., i.f. and a.g.c. circuits for the optimum performance required on airband, while also still offering excellent marine band performance - vital if using the set for SAR listening between rescue helios, lifeboats and so on. After that comes the Black Jaguar MkIV. This is now a bit long in the tooth, but offers such excellent coverage on some bands. Owners enthuse about this set and, having used one, I also found it to be quite good. It sets from 28-30-60-88-115-178-210-260-410-520MHz. so it is a bit 'gappy' on other aspects of scanning. However, for airband, it is good. It has a.m/f.m. modes as standard and 16 channels as standard.

General: The old lady of scanners, able to tune to the lower end of the short wave band and still provide limited cover on v.h.f./u.h.f. is the Sony PRO-80. I've had mine for years and it is excellent on short wave! It covers widely from 150-108MHz, with selectable modes (a.m., f.m., n.f.m. and s.s.b.) and then, via an untidy and ancient looking converter, which you have to screw on and re-set the steps within the set, from 115-223MHz. However, it does allow you to scan through the seldom used bands

Continued p.69▶

## DX Television

ecember proved to be a reasonable month for long-distance television signals with instances of reception via meteor-shower, Sporadic-E, tropospheric and even Auroral activity. Reception is less frequent during the winter months so lots of patience and regular checks are essential. As one enthusiast recently remarked: 'Seek and ye shall find!'.

## Reception Reports

Peter Barber (Coventry) witnessed a Sporadic-E opening to southern France on December 7th with ballet and general dancing from Canal Plus on Channel L3 (from the transmitter located at Carcassonne). Iceland (RUV) appeared on the 21st around 1400UTC with programme schedules and sample text pages on Channel E4. Unidentified signals via Sporadic-E occurred on the 4th and 8th on Channels R1 and E3 but these were short-lived.

Meteor-Shower activity was plentiful during the month with many unidentified 'pings' on various Band I channels.

Tropospheric reception in Band III was possible on the 8th, 9th and 10th with France (Canal Plus on Channels L5 and L7), Germany (SWF on Channel E8), Belgium (RTBF-1, Channel E8) and Luxembourg (RTL Plus, Channel E7).

Stephen Michie (Bristol) also encountered many Benelux and German transmissions in Band III and at u.h.f. between December 8th and 11th. The best signals were Denmark on Channel E7 (Soenderjylland) with its distinctive PM5534 test card with 'DR TV' at the bottom, and the German FuBK test card from the Hessen Drei network on Channel E52 (Biedenkopf) with 'Hessen-3 FFTM' identification and digital clock and date.

Shaun Taylor (Goole) reports several unidentified Band III tropospheric signals which were present on the 2nd, 3rd and 12th. Further south, Andrew Burfield (Braintree) had a beanfeast during the evening of the 8th with a host of strong u.h.f. signals from France, Belgium, the Netherlands, Germany and Denmark. Signals lasted well into the early hours of the 9th. Andrew queries a signal from the west on Channel E59 with a Gshaped logo inside a box in the top-right of the picture. The sound spacing was 5.5MHz. The broadcast was in a foreignsounding language, although some of the adverts were in

Channel 5 test transmissions from Belmont on Channel E56 are providing a source of 'firsts' for DXers. In early December, Stephen Michie saw colour bars with the slogan 'Give Me 5' emblazoned across the centre.

G.Tate (Luton) also discovered strong Channel 5 signals from Belmont during a tropospheric lift on the 8th and 9th. The e.r.p. of the Channel 5 outlet is 50kW, a tenth of the power of the other four channels. For u.h.f.

Fig. 4: Satellite and microwave installation for private TV transmitters in the mountains above Bergamo, Italy

reception, a ten-element set-top antenna is used together with a Grundig colour receiver. For v.h.f. DXing, a reduced vision i.f. bandwidth system is used which comprises of a D-100 converter feeding a Ferguson 1690 monochrome receiver. G. Tate comments that living on the Chiltern range of hills, reception from all directions is favourable. UK stations received on a daily basis include Tyne Tees (weak on Channel 29) from Bilsdale West Moor, Central West from Sutton Coldfield (fair on Channel 43), Central East from Waltham (fair on Channel 61), Carlton TV from Crystal Palace (good on Channel 23) and Anglia TV from Sandy Heath (his local on Channel 24).

David Glenday (Scotland) has moved to the banks of Loch Fyne where there are beautiful views but very few DX signals! David says it is a challenge to receive the local four signals in noise-free colour and there are times when he wishes he was back in Arbroath notching up goodies such as TVP-2 (Poland), SWF (Germany) and SSVC (British Forces in Germany).

Pertti Salonen (Finland) reports Auroral activity on the 4th between 2122 and 2126UTC on Channel E3. A Danish movie with Icelandic subtitles was being shown and the sound channel could be heard at times. An unidentified Russian station using colour bars and a stylised 'PC' logo has been received on Channel R40 during two recent tropospheric openings.

Riccardo Mariotti (Italy) informs us that permission has been granted for a 6m amateur band from 50-51MHz. There is also a growing interest in the DXTV hobby in Italy despite the overcrowding of the v.h.f. and u.h.f. bands. Private TV stations are everywhere!

Finally, **Todd Emslie** (Australia) reports a gradual start to the Sporadic-E season (November to March downunder). The main highlight so far has been 525-line reception from the Philippines on Channel A2 (55.25MHz).

## **Auroral Reception**

Auroral reception is possible in the UK but with a greater success rate in Scotland than in the south of England. Antennas should be directed to the north for best results. The vision can be




Fig. 1: A rare sight these days! TVP-1 Poland using the PM5544 with a darkbackground. High-power Band I transmitters are no



Fig. 2: A chocolate advert from the Estonian private TV station EVTV operating on Channel R30. This was received by Pertti Salonen in Vaajakoski, Finland.



Fig. 3: A Russian TV station received on u.h.f. Channel R23 by Pertti Salonen. This is 'RTR' (PTR in Cyrillic) transmitting from Vyborg. Test transmissions consist of colour bars with the 'RTR' logo in the top left-hand corner.

extremely distorted and is accompanied by severe hum bars and noise bands. Listening to the carriers will often reveal a characteristic sleigh-bell sound. Although Band I is mostly affected, Band III carriers can also be propagated. USA and Canadian carriers in both of these bands were monitored in the UK many years ago.

## Channel 5 Tests

In addition to the colour-bar test signal radiated by Belmont, some of the main transmitters using Channel 37 have occasionally radiated a greyscale test pattern for short periods only. This is to ensure that interference is not caused to video recorders which have so far not had their modulators retuned.

Channel 35 transmitters include Bilsdale, Darvel, Fenton, Kilvey Hill, Sudbury, Hannington, Ridge Hill, Waltham and The Wrekin. The last two transmitters are so close together geographically that there is



## CDM-800 MULTISYSTEM DIGITAL

- Professional quality, full digital processing
   Accommodates input systems of NTSC 3.58,
  PAL and SECAM (optional 4.43 available)
- Output systems NTSC 3.58, NTSC 4.43 and
- ■4M bit field memory, Static resolution 500 lines, dynamic resolution 300 lines
- Accommodates two inputs and two outputs

  Built-in time Base correction (T.B.C.)

  Line conversion: 525 to 625 lines, 625 to 525
- Field conversion: 60 to 50 and 50 to 60 fields

■ AC mains powered £449.00 inclusive of VAT



## ROADSTAR PORTABLE COLOUR TV CTV-1007 Multi-System

system (PAL B/G-I,SECAM B/G-0/K-L), 40 preset memories. On screen display, hyperband and full function remote control Double A/V socket (SCART + RCA) and AC/DC 230V/12-24V operation. PAL system 1 (for UK); PAL system B/G (for Europe); SECAM B/G (for Middle East etc.): SECAM D/K (for Eastern Bloc); SECAM L (for France). £349.99 inclusive of VAT.

■ Infra-red remote control £399.00 inclusive of VAT Worldwide covers 10 Standard **AKAI VS X480 EGN MULTI-SYSTEM VCR** 

HITACHI 21"
MULTI-SYSTEM
COLOUR TV.
PAL/SECAM/NTSC

Covers PAL 1; PAL B/G; PAL D; SECAM B/G; SECAM D/K; SECAM L (for FRANCE): NTSC 3.58MHz and NTSC 4.43MHz. VHF/UHF
Hyperband Tuner. OX4 head with Long play.
NTSC playback on a PAL TV. 8 Event, 1 year timer. Auto voltage selector for use worldwide. Complete with infra-red remote control.

Multi-System Reception System RF: B/G/D/K/H/I-PAL, B/G/D/K/K'
SECAM M-NTSC

> auto manual fine) 40-program preset
>  Rainbow colour on-screen display

AV terminals Channel skip

Blue back Auto off

VIDED: NTSC3.58, NTSC4.43,


NTSC50 PAL60 SECAM 60

Square flat picture tube
Preset tuning (Voltage Synthesizer-

Preset volume on each program

■ Dr/off alarm timer (0:00-24:00)
■ Game function (Slot Machine, Black Jack)

£499.00 inclusive of VAT





Features all the usual popular specialist products, together with many new items, Satellite, Multi-system TV's & VCR's, Converters, Decoders, Amplifiers and Aerials,

AVAILABLE BY RETURN OF POST FOR ONLY £1.

11 Kent Road, Parkstone, Poole, Dorset BH12 2EH Tel: 01202-738232 Fax: 01202-716951

## PHOTAVIA PRESS -- 'AIRWAVES 96' -- PHOTAVIA PRESS

THE THIRD EDITION OF THE UK'S MOST COMPREHENSIVE AND UP TO DATE HF / VHF / UHF AVIATION FREQUENCY DIRECTORY



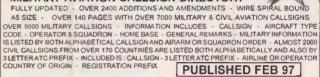
FULLY UPDATED - EXPANDED BY 12 PAGES - THE LATEST CIVIL AND MILITARY AIRBAND FREQUENCIES - A5 SIZE - WIRE SPIRAL BOUND - SUPPLIED WITH AN UPDATE SHEET OF THE LATEST INFO TOWER - APPROACH - RADAR - GROUND - VOLMET - ATIS - ART D'AIR SQUADRON OPS - RANGES - CLEARANCES - AIR REFUELLING - STUDS AIRLINE OPERATIONS - UKADGE / AIR DEFENCE RADAR - AEROBATIC TEAMS GROUND OPERATIONS - AFIS - SSR SQUAWK CODES - SEARCH & RESCUE RUNWAY DESIGNATORS - AIRFIELD 4 LETTER ICAO CODES

RUNWAY DESIGNATORS - AIRFIELD 4 LETTER ICAO CODES UK AND EUROPEAN CIVIL / MILITARY AREA RADAR MAPS OF - UK TRANSMITTER SITES & FREQUENCIES - MILITARY TACAN ROUTES AIR REFUELLING AREAS - UK AREA RADAR SECTORS AND FREQUENCIES UK PRIMARY AIRWAYS AND REPORTING POINTS - UK OCEANIC ROUTES

EXTENSIVE WORLDWIDE FF FREQUENCIES FOR CIVIL AND MILITARY "AVAIDING INCLUDING MANY DISCRETE FREQUENCIES)." MAJOR WORLD AIR ROUTES - COMPANY OPS / LDDC - DOMESTIC HF - RAP NATO - US MILITARY "GLOBAL - USN - USCG - VOLMET - SEARCH AND RESCUE - SPACE SHUTTLE-ETC

UK PRICE £8 - 95 / EIRE & EEC £9 - 95 / INCLUDING P & P

THE NEW 1997 EDITION OF OUR CIVIL AND MILITARY AVIATION CALLSIGN DIRECTORY



UK PRICE £8 - 95 / EIRE & EEC £9 - 95 / INCLUDING P & P

ALBANIA - AUSTRIA - BELGIUM - BELGRUSSIA - BOSNIA - BULGARIA - GROATIA - CYPRUS
CZECH REPUBLIC - DENMARK - ESTONIA - FINLAND - FRANCE - GERMANY - GREECE
HUNGARY - ICELAND - ITALY - LATVIA - LITHUANIA - LUXEMBOURG - MALTA - MOLDOVA
NETHERLANDS - NORWAY - POLAND - PORTUGAL - ROMANIA - RUSSIAN FEDERATION - SLOVA
SLOVENIA - SPAIN - SWEZDER - SWIZZER JAND - TURKEY - UKRAINE - YUGOSLAVIA
(PLUS THE CIVIL AND MILITARY AREA RADAR FREQUENCIES OF THE UK.)

UK PRICE £9 - 50 / EIRE & EEC £10 - 50 / INCLUDING P & P

- NO CREDIT CARDS) CHEQUES / EUROCHEQUES / POSTAL ORDERS / PAYA
PHOTAVIA PRESS / DEPT AI - SUNRISE BREAK CHISELDON FARM - SOUTHDOWN HILL - BRIXHAM DEVON - TQ5 0AE - UK Tel : 01803 - 855599

## **DEMODULATORS FOR JVFAX HAMCOMM** PKTMON12 DL4SAW SSTV & POCSAG

THE ORIGINAL RECEIVE ONLY with 25 way 'D' type £16.99 POCSAG RECEIVE version (as above, with variable hysteresis) £19.99 TRANSMIT version (Pocsag Rx + Fax/SSTV/HamComm Tx) £24.99 25 to 9 way Adaptor £3.00. Shareware on 3.5" HD Disks JVFAX7 + HAMCOMM3.1 + PKTMON12 + POCSAG (PD2.03) £2.50 DL4SAW SSTV £2.50 (Minimum 386 + VESA - REVIEWED PW JAN '97)

## REGISTERED VERSIONS OF SOFTWARE

DL4SAW SSTV £34.99 HamComm3.1 £19.99 POCSAG £19.99 All prices UK/Eire inc VAT + P&P. For non-EU deduct 17.5% VAT All products (except software) carry a full money back guarantee. Minimum Credit Card order £15.00 Outside British Isles add £2.00

Pervisell Ltd, 8 Temple End, High Wycombe, Bucks. HP13 5DR Tel: (01494) 443033 Fax: (01494) 448236 http://www.pervisell.com e-mail ham@pervisell.com















## THE INTERNATIONAL GROUP FOR **WEATHER SATELLITE ENTHUSIASTS**

## **RIG - THE REMOTE IMAGING GROUP**

RIG publishes a quarterly journal containing: Many images from space, some in colour. Orbital elements and satellite predictions. Articles about the interpretation of weather images, equipment construction and software. Helplines to advise beginners. All the news about weather satellites.

RIG supplies (to members only): receivers and hardware at a discount shareware of relevant programs, images on disk and CD-ROM.

Send for free information pack (UK readers SAE please) to:-RIG-S2A, 34 Ellerton Road, SURBITON, Surrey KT6 7TX, UK

## UNIVERSAL MAGNETIC BALUN

The T2FD is now easy to build using readily available materials and the new 9:1 Balun fitted with a 500 ohm 5W Terminator. Simply connect the Balun and create a superb antenna. Details supplied.

Create a Low noise antenna from a length of wire. The UMB130 is the first Balun designed to reduce noise by isolating the antenna from the feeder. Use with the FEEDER ISOLATOR and reduce mains noise (TVs etc) by up to 40dB compared to other Longwire Baluns.

S.A.E. (1st class stamp for Data)

EACH £18.95 £2 P&P

## WELLBROOK COMMUNICATIONS

Wellbrook House, Brookside Road, Bransgore Christchurch BH23 8NA. Tel: 01425 674174 evenings only

26 Clarendon Court • Winwick Quay Warrington • WA2 8QP Tel: (01925) 573118 For years the Microreader has

been one of the most successful and widely used decoders in Britain. With the Microreader you don't need computers, monitors or any special equipment simply plug into your speaker socket and turn on. Please call or write for more information as space limits a full description

PC, dumb terminal or printed using a serial printer.

Write or ring today for more information with

SYNOPTIC DECODER

example print-outs

## MKII (V4. 2) MICROREADER £199.50

The easy way to translate the five figure code groups from meteo weather stations around the world into plain English. Messages can be displayed on home



Computer Terminal Program £10.00 Upgrade old MkII Microreader £20.00 ALL PRODUCTS GUARANTEED FOR 2 YEARS & PRICE INC. VAT & DEL P&P UPGRADES £20.00 TERMINAL PROG £10.00

bound to be some interesting cochannel interference effects in certain areas.

## Eastern European Changes

## Gösta van der Linden

(Netherlands) advises that TV Nova (Czech Republic) have introduced a teletext service. Stereo and dual-language broadcasts will not be introduced until transmitter replacement is feasible. The Slovakian secondnetwork (SVT-2) is now broadcast only via satellite. A private company will use the terrestrial transmitter network vacated by STV-2. All TV transmitters, including low-power outlets, which used Channels R4 and R5 (located within the CCIR f.m. band) have now been transferred to u.h.f.

## **Digital Tests**

Using a spectrum analyser, Dave Lauder (Barnet) has discovered a local digital TV test signal on Channel 28. The signal is about 7MHz wide with a sharply defined upper and lower cut-off. Dave adds that it is difficult to detect whether a signal is present by



Fig. 5: The Thailand 'Channel 3' network received on Channel E2 by Lt. Col. Rana Roy in India. This was photographed during an F2 opening in 1990.

examining the TV screen because it is indistinguishable from the normal off-air noise. A signal on Channel 34 has also been detected.

## Iberian AFRTS TV

The reception of an AFRTS f.m.

(American Forces Radio & Television Service) radio station in Spain by Mike Gaskin (Cornwall) has refuelled a mystery surrounding two AFRTS TV transmitters which are both listed in Band I with an e.r.p. of 2kW. One is located at Rota near Cadiz in southern Spain and is listed as operating on Channel A2 while the




Fig. 6: This month's delve into the archives features the very first test card to be radiated on a regular basis - the BBC Test Card 'A'.

other is sited at Torrejon near Madrid and is listed as being on Channel A4. Neither station has been received outside of Spain which does seem strange considering their e.r.p. and also the number of intense openings from the Iberian Peninsula. We wonder if these stations have ever been operational?

## Keep On Writing!

Please send DXTV reception reports, equipment news, offscreen photographs and general information to arrive by the 3rd of the month to:- Garry Smith, 17 Collingham Gardens, Derby DE22 4FS, England.

## Scanning continued from p.66

between 30 and 88MHz and, with an a.t.u. and an external antenna, is a bloody good performer.

Yupiteru MVT-7100 - A remarkable and absolutely brilliant performer! It has a 1000 channel ability, uses a.m./f.m. wide f.m./s.s.b. and is a wide frequency coverage set. It has a drawback in that it has a telescopic whip, but keen enthusiasts will always change the whip for 'rubber duck' types on their own particular area of preference.

Lastly, I'd also endorse the AOR AR1500. Again, one of the better sets on the market, this little gem has a good following and an enthusiastic press. It tunes from 500kHz to 1300MHz in a.m./f.m. and s.s.b. with an in-built b.f.o. (beat frequency oscillator) and, again, is a good performer on the short wave bands.

These sets are not, I hasten to add, a definitive listing! There are new sets on the market which are equally as good but I'll only talk about what I know! Of all the recent sets I received, the Maruhama set was also a surprise to me as it performed well and I didn't want to give it back! I don't seem to get sets to review anymore, so I have to look at what I know! However, having said that, I'm also cost-conscious and know that you can pick these

sets up at a fraction of their new price in the magazine and they will both serve you well and perform excellently.

## Buyer Beware

Again, because of the space available to me I cannot be any more definitive than just at a basic level. Hand-helds are always a good idea if you like to get out and about with a radio and also have the ability to be stood on a charger stand and connected to an external antenna for monitoring in the shack. They are confusing, when one looks at the coverage available, but it's really down to what you want to pay for. There are a few 'dogs' on the market too, but I can't list those I feel are not quite right for fear of legal action! My advice? Consider buying second-hand before new and remember, the sets are all things to all people! You are advised to consider the areas you are interested in rather than buying something that, in a few months time, you will find is too much for you! Caveat Emptor, as they say. Let the buyer beware!

I guess that wraps it up for this month. I'll do the same next month with mobile sets, so keep your eyes peeled on the magazinel After that, I think we should move to frequency bands





## Which one would you choose?

and a general listing of what you can hear and where. Until then, please keep the letters coming in and thanks for the encouragement and the criticism!

## Airband

By the time this gets to you, I hope that the weather will have improved enough to encourage you to start planning which airshows to go to. Chris (with camera in her hand, as ever) and I are certainly looking forward to the new season! Arthur Budd recommends his local show in Southport which isn't yet finalised, so keep August 30/31 and September 13/14 reserved in your diaries if you intend to go. Control by Woodvale 119.75MHz.

## Procedures

Reg Dunkley (Havant) is understandably confused by bandboxing. Pilots working a controller can hear any other aircraft on the same frequency. If this didn't happen, two aircraft could unwittingly transmit at once causing confusion. The problem is worse when one controller works two separate frequencies, as happens during quiet periods such as late evening. In this case, a pilot transmitting on the first frequency is also relayed on the other frequency.

Anyone (any pilot) listening on that other frequency hears the first aircraft and doesn't realise that it's on a different channel. As all aircraft on both frequencies can hear each other, this avoids two pilots transmitting at once. That's what band-boxing is.

## Navigation

Global Positioning System (GPS) is a satellite-based navigation system that offers great precision from equipment advertised in this magazine at under £200. Peter Wade (Sevenoaks) has seen an article that questions its use for flight. It's too accurate! If there was a mistake, two opposite-direction aircraft could collide head-on as GPS would keep both in the centre of the airway with great accuracy. If the flight management computer could offset the track slightly to the right of the centreline, the aircraft would still remain in the airway but an error would result in a nearmiss.

When following straight-line features during visual flight, pilots keep to the right of the line (not directly overhead) so as to reduce the chance of hitting someone coming in the opposite direction. So it seems sensible to offset GPS navigation in the same way.

Conventional instrument

navigation still relies on ground-based aids, though. The accuracy of these can only be checked by a suitably-equipped aircraft flying under their guidance while a ground crew observes that the correct flight path is actually followed. For many years, the CAA (and the Board of Trade before them) have flown Hawker-Siddeley 748s G-AVXI/J in this role. **Chris Brenton** (Plymouth) has found that the aircraft communicate with the ground party on 122.275 (or 126.15 and 134.65MHz for the RAF equivalent).

Callsign is Calibrator (CAA) or Flight Checker (RAF), not to be confused with Checker vehicles that inspect runways for debris. The RAF gave their Andovers to Hunting in a privatisation deal but I believe the contract has moved on yet again! I want my Andover back - I paid for it out of my taxes, why did they have to give it away?

## Information Sources

Concorde has had plenty of coverage in my recent columns. Don't forget the supersonic routes chart on my Airband Factsheet! If you want a copy, see the instructions at the end of this article. Meanwhile, you might be interested in a video about a flight on the aircraft. Bob Burdick (Connecticut) certainly was! At five hours long, you can obtain it from **Intelligent Television and** Video Ltd., 77-78 Westborough, Scarborough, North Yorkshire YO11 1TF (presumably PAL-VHS) or in the United States from a distributor known as JP (hope it's in NTSC).

When exchanging QSL cards with a radio amateur in the Azores, lan Whiteford GM-20847 (Irvine) was pleased to receive information extracted from the Portuguese AIP. It shows Santa Maria's h.f. oceanic control to be on (all MHz): Nat-A 3.016, 5.598, 8.906, 13.306; and Nat-E 2.962, 6.628, 8.825, 11.309, 17.946.

## Follow-Ups

In the December 1996 'Airband' under 'Rescue' F.J. Hermann (Hull) asked for the dividing line between Kinloss and Plymouth Rescue Co-ordination Centres. Martin Sutton (CAA) and Keith Campbell (Carterton) tell me that this is the N52°30' latitude line over Great Britain. Plymouth gets a smaller area but more work due to



Bristol 170 Freighter 31M. Sadly it crashed a few weeks later. Christine Mlynek.

the nature of south coast shipping. The boundary is different over the north Atlantic and Shannon also has an area of responsibility. Keith: are you able to provide air-to-air refuelling frequencies for publication?

January's question from Lee Collins (Leeds) about the Sovereign callsign is answered by Martin. It's Imperial Air Charter Ltd., a company I know nothing about! Will someone tell me what they fly?

Also in January's column ('Frequency and Operational News') I asked about the Manchester MCH n.d.b. that Arthur Budd tells me is on 428kHz. As it's been in existence for a while, I'm not sure why the official information from the CAA makes it seem like a new one.

Was the photo caption correct in January? John Alton, Sqn.
Ldr. Retired (Salisbury) wonders if the Stampe is really a Tiger Moth. This is a well-known confusion. The fin's rounded trailing edge and the prominent oil cooler intake on the left cowling confirm that this is indeed a Stampe. I'm glad I got it right. I'd announced it as a Stampe for all to hear at the airshow last August!

## Frequency and Operational News

Information from the CAA via GASIL 6 of 1996, AIC 111/1996 and the good offices of Martin Sutton.

Aerodromes: Barrow (Walney) loses its ATZ. Beccles really does have Air/Ground ('Ellough Beccles Radio') on 134.6MHz (see January 'Airband'). Brough loses its ATZ. Coventry really has a.t.i.s. on 126.05MHz so the Aerodrome FIS service (also January) is wrong. A simple misprint in the source information makes such a difference!

Flotta loses its ATZ. Glasgow a.t.i.s. remains on 132.175 but is no longer heard over the GOW v.o.r. beacon 115.4MHz.
Remember that some other v.o.r.s still broadcast a.t.i.s. and so airband receivers that omit coverage of these (108-118MHz) can therefore be a disappointment. Stubton Park is a new aerodrome with ATZ near Newark-on-Trent, Lincolnshire, Air/Ground 119.425MHz (see last month's 'Frequency and Operational News').

Airways: London frequencies changed for: A1, A2, A20, UA20, A25, UA25, UB1, UB3, B4, UB4, B5, B10, B11, B317, UG27, UG39, UH52, UH53, UH54, UL3, UL74, UL607, UL613, UM14, UP2, UP4, UR25, UR37, UR123, UR126, UW70, UW501, UW502, UW532, UW534, UW536, UW538, UW550.

All change at Scottish Air Traffic Control Centre! Although the picture still leaves me confused, I believe the current frequencies (all MHz) to be: 119.875, 123.775, 125.675, 126.3 (was 123.375), 127.275, 129.225, 132.275, 133.675, Northern Radar Advisory Service Area 133.875 (was 124.5), 134.775. On the FIS, uncertain if 131.3 still allocated, possibly replaced by 124.825 and 126.25; 134.7 probably remains. Please let me know if you can clarify any of this.

Affected routes: A1, A1D, A2, A25, B2, B2D, UB2, B4, B5, B226, UG11, UH70, UH71, UL7, UL613, UN562, UN571, UN572, UN580, UN581, UN584, UN585, UN590, UN591, UN601, UN603, UN610, UN612, UN614, UN615, UR23, UR38, W3D, W4D, W5D, W6D, UW532, UW534, UW536, UW538, W911D.

Affected Danger Area Information Service (now 126.25, was 131.3MHz): D702, D801, D802, D803, D809(C), D809(N), D809(S).

Re-routings have taken place on UA25, UB2, UL607, UN572, UN581, UN583, UN584, UN593, UN603, UN610, UN614, UP2, UW501, UW502, UW701. Withdrawn airways: UH73, UN564, UN573, UN582, UN602, UN611. New airway: Y3.



Spitfire. Christine Mlynek.

Instrument procedures: New Standard Terminal Arrival Routes (STAR): Astra 1H for London (Gatwick), Lorel (or Askey) 1P for London (Stansted) & Luton, Ockham 1F for London (Heathrow), Willo 1H for London (Gatwick).

Military airspace: Ternhill Area of Intense Aerial Activity (near Stoke-on-Trent) withdrawn. Air-to-Air Refuelling Area 6A withdrawn; activity information Area 8 available from London

Oil/gas platforms: Amend your copy of the RAF En Route Supplement as follows. Withdrawn platforms: Ailsa Craig, Emerald Producer, Frigg CDP1. Frigg QP 118.05 (was 129.75MHz). Arpet A n.d.b. HWQ 426kHz (was GU). Arpet C n.d.b. GC withdrawn. Murdoch n.d.b. MUK now 335 (was 334.5kHz). North Sea Forth renamed Harding, n.d.b. now HRD (was FRH).

Reporting points: New ones: BILLY, BUNCE, RONVI, TINAC. Withdrawn: ASPIT, BATSU, BORMA, MORIS, PORLA, RONAK. New visual reference point Warburton Green just west of Manchester.

These changes are unusually extensive. Trying to print the details in a short magazine article is impossible! If you need clarification on a specific change, write in. If you are badly affected by these changes then I can only recommend buying the latest radio-navigation charts and supplements. Suppliers are listed in my Airband Factsheet, send a pre-paid, self-addressed envelope (to hold two A4 sheets) to the Broadstone Editorial Offices (not to me!) for your free copy.

R. Chapman (Durham) please note the above! Readers might like to purchase RAF chart EU(H)12 because it shows TACAN routes

#### **Abbreviations**

AIC
Aeronautical Information Circular
AIP
Aeronautical Information Publication
a.t.i.s.
automatic terminal information service
ATZ
Aerodrome Traffic Zone
CAA
Civil Aviation Authority

CAA Civil Aviation Authority
FIS Flight Information Service
GASIL General Aviation Safety Information Leaflet

h.f. high frequency kHz kilohertz MHz megahertz

n.d.b. non-directional beacon TACAN TACtical Air Navigation

and military reporting points (in faint grey print) as referred to on page 70 of the January issue under 'Mil Air.' Again, the Factsheet tells you how to get this.

#### Telephone Facility

I'm sorry that I've finally had to withdraw my telephone facility for urgent enquiries. This is because I have received no urgent 'phone calls!

Unfortunately, over the last few months, there has been a sudden tendency for readers to ring me up and ask for routine information.

Regrettably I am unable to provide this service as writing this column has to be squeezed in to my spare time. Columnists are **not** employees of the magazine. A

first-class letter should reach me overnight from most parts of the UK and you'll see your answer in the next issue. If your problem is **genuinely** urgent, then state your evening 'phone number on your letter.

Don't miss next month's 'Airband Special' issue. The next three deadlines (for topical information) are March 17, April 14 and May 19. Replies always appear in this column and it is regretted that no direct correspondence is possible.

# THE AVIATION HOBBY CENTRE

VISITOR CENTRE MAIN TERMINAL

BIRMINGHAM
INTERNATIONAL
AIRPORT
B26 3QJ

TEL: 0121-782 2112 FAX: 0121-782 6423 Why not send for our free Mail Order Catalogue full of Aviation Books, Videos, Scanners, Antennas, Maps & Charts. Always available are the UK POCKET VHF/UHF FREQUENCY GUIDE at \$3.95 + 50p P&P. THE AIRBAND JARGON BOOK — Explains what exactly is being said and the instructions being given over your airband radio between ATC and the aircraft — Price: \$6.95 post free.

AVIATION VIDEOS – PLANE FOOTBALL
CRAZY – see the aircraft such as Martinair B747 +
MD-11, Corsair B747, Czech IL-62 and TU154's plus
lots lots more when visiting fans arrived at BHX in
June for one of the biggest football events held at
Villa Park. 90 Minutes Plus Extra Time of aircraft
action! Price: £16.99 + £1 P&P. FIVE DAYS IN
MAY – BIRMINGHAM INTERNATIONAL AIR-

PORT — a video 'diary' including the aircraft that visited BHX for the Western European conference including German AF VFW614 and A310 Airbus, Polish AF YAK40, Slovak & Czech TU154's as well as various Military and private exec jets. Also features BHX's regular 'traffic'. The best of the five days compressed into a 2 hour action video. Price: \$14.99 + \$11.88.P

ON THE FLIGHTDECK VOLUME ONE - Five varied flights including overhead join and landing at Welshpool in a Cessna 152. An approach and landing at Prague in a CSA B737-500. Larnaca-Beirut-Larnaca great aerial footage of Beirut and its airport from a Cherokee Archer II. Price: £14.95 + £1 P&P. HONG KONG '96 A 2 hour all action video. Includes footage of aircraft making the last minute 45 degree turn onto finals into Kai Tak. See aircraft such as B747, B757 and B777 plus Airbuses A300, A310 Cathay, ANA, Air China, Dragonair, Jal., Mandarin, Thai plus assorted freighters such as UPS, Polar, Atlas etc. With ATC. Price: £16.99 + £1 P&P.

We accept Visa. Access. Switch, Visa Delta, Cheques, Postal Orders and Cash of course! And we are open 7 days a week 8am — 7pm

LOOK FORWARD TO HEARING FROM YOU.

# JAVIATION THE AIRBAND SPECIALISTS

CARLTON WORKS, CARLTON STREET, BRADFORD BD7 1DA
01274 732146

## Frequency & Callsign List — Together

The latest edition of our most successful publication ever is due to be published during December 1996 - in time for Christmas and the New Year. Fully updated with this years frequency changes together with a comprehensive update on the Military Callsign section. Same format as all previous editions and from customer feedback still the best airband guide there is.

£12.50 including postage

## AR8000 Owners

Want to improve performance on the AM Broadcast bands?

We now have available a small PCB that fits internally within the AR8000 and allows the narrower SSB filters to be selected when in AM mode. This can greatly assist with AM listening on crowded Shortwave bands. Once the PCB is fitted the narrower filters can be selected by pressing the LOCAL button and deselected in the same way.

For further details please give us a call.

Robust leather carry cases also available for the AR8000 - £15.00 inc P&P.

If you have internet WWW access then surf along to our Web Site at:- http://www.demon.co.uk/javiation

# Mil-Air

#### **GPS** Update

As a follow-up to my previous comments regarding the use of a GPS as an aid to the military enthusiast, Andy from Essex writes to me to say he is currently writing a book on the airfields of the former East Germany. Last October he travelled around for three weeks attempting to seek out the military fields originally operated by the East German and Russian air forces. Apparently, some of the airfield locations were well documented whilst others were extremely difficult to find - especially as some are now derelict. Consequently, armed with a borrowed GPS and a listing of Latitudes and Longitudes provided by a UK source he achieved a 100% success rate locating the elusive airfields. It's amazing what you can do with a bit of ingenuity.

#### **USAF 50th Anniversary**

The year 1997, is the 50th anniversary of the United States Air Force. It seems that quite a few British enthusiasts are making the pilgrimage to Nellis Air Force Base, near Las Vegas, Nevada, to attend a special

50th birthday airshow to be called the Golden Air Tattoo. The show takes place on the 25th/26th April and is expected to attract a large number of participants including several aerobatic teams the most notable of which is the 'Blue Impulse' from Japan. I have had a request from one of the 'MilAir' readers, who is taking his scanner to the USA and wondered if I knew any frequencies for Nellis. A couple of 'phone calls to those in the know produced the list of frequencies (top right)- The list is about a year old. but I am assured that most were heard in use last October.

I hope the list helps - Don't forget that you should use your radio with caution in any foreign country, their security and Police forces may not be as liberally minded as those in the UK! Scanners are readily available in the USA so you should not have any problems but your own radio will not have the cellular frequencies deleted as required by American law, so you should still operate it discretely. Incidentally, the UK 50th anniversary airshow is to be held at RAF Mildenhall over the weekend of the 24th/25th May, plus this will be one of the major themes of the International Air Tattoo at Fairford in July.

#### Blackbird

The on/off/on/off story of the reactivation of the SR-71A took another twist at the end of 1996 with funding at last being approved for 80 flying hours per annum. Two aircraft are to be maintained at operational status, both have been fitted with a new ventral dome housing a computer data link. This new dome caused some instability in flight because of disturbance to the airflow but this has apparently been corrected. There has been much speculation as to whether the aircraft may be deployed to the UK. Both Mildenhall and Fairford have been suggested as the possible operating location, but the apparent installation of new fuel tanks at Fairford, which can take the special JP-7 fuel used by the Blackbird, seem to make it the favourite choice. As the rumours of its return have been circulating for about two years, I won't hold my breath, but it would be nice to have some new operations frequencies to search for.

#### Callsigns

A request has come from lan who has

Nellis
Tower
Approach
Ground
Departures
Clearances
ATIS
Comm Post
SOF / Ops
Red Flag Ops

Area Radar

279.7/124.95 275.8/121.8 352.8/135.1 289.4/120.9 270.1 381.3/320.0 303.2 257.35/259.95 295.0/33.95

324.3/132.55

just moved to Kings Lynn, wanting to know if I can identify the callsigns used by 56(R) Squadron who fly Tornado F3s from RAF Coningsby. A check with the records produced the following list, can anyone update or add information? CHARGER, DELTA, DRUMSTICK, HORSEMAN, LION, LUCKY, MADDOG, PHOENIX, RAMBO, SATURN, SCORCHER, SCORPION, VOODOO, WARLORD.

#### Frequency Focus

Not a lot of new information this month. Lakenheath has a new approach frequency in operation, 337.6 has replaced 398.35. As the old frequency was also used by inbounds into Mildenhall I assume that the new frequency will also be used by Mildenhall movements. The small grass airfield at Ipswich has closed and the associated frequencies are withdrawn. After a couple of changes, Shawbury DATIS is now on 292.575.

That's it for this month - I know it's the quiet winter period with not much happening, but please keep sending in the letters.

# ★ SALE SALE SALE ★ NEW BOOKS

Deduct 25% discount on orders of £30 and over before post and packing

Eddystone Communications Receiver Data 1950-1970. A facsimile reprint of the circuit diagrams, general description and some service notes for sets from 1950-1970. 50 pages. \$9.75 incl p&p.

Radar. P. S. Hall (et al). An absorbing and informative study by authors from The Royal Military College of Science. Covers the origin, development and operation of military radar from Chain Home to Patriot, etc. Numerous photos and illustration of equipment and its principles of operation. 170pp. Published by Brasseys Weapon Technology series at £25. Our Price £7.50 p&p £2.50.

Racal RA17 Communications Receiver Technical Service Manual. Facsimile copy, contains general description includes circuit diagrams, layout and alignment and brief fault finding notes. Large format. 46 pages. \$9.50 incl

Wireless Set (Canadian) No 19 Mk.III Technical Manual. Facsimile copy, contains detailed description, layouts, circuits, operating instructions, etc. 62 pages. Large format. £12.50 p&p £2.50.

Winning the Radar War by Jack Nissan. A new book on WWII radar. The suspense-filled story of the experiments and electronic eavesdropping. Includes details of German radar. Author was one of the key technicians. 224 pages, illus. \$9.95 p&P &2.

Communications Receiver Type CR100. Complete handbook, 56 pages, full circuits, layout and alignment notes. Large format. &9.25 incl p&p.

Janes Military Communications 12th edition 1991-1992. A vast volume of 814pp. Large format, wraps. Contains descriptions, photographs and basic details of the world's military communications equipment. Brand new. Published at over \$100. SPECIAL PRICE \$35 postage \$5.50. Overseas postage extra.

WW2 German/Italian/Japanese Military Wireless Equipment Manuals. Facsimile reprint of the original manuals compiled by the War Department on captured enemy wireless equipment.—Volume 1 contains photos, technical data, weights, dimensions and tactical information on German and Italian military receivers and transmitters, etc. Approx. 150 pages, large format. Volume 2 covers additional German equipment and contains hard-to-obtain information and photos on Japanese military equipment. Approx. 88 pages, large format. The two volume set \$35 including carriage (carriage overseas extra).

#### VINTAGE WIRELESS COMPONENTS

2-gang 0.0005μF Tuning Caps. Standard size, made by Jacksons. \$3.95 each, p&p \$1.20.
1-watt Carbon Resistors. Useful values. Pack of 50 mixed \$2.95 incl. postage.

## (Dept SW) CHEVET SUPPLIES LTD.



157 Dickson Road, BLACKPOOL FY1 2EU
Tel: (01253) 751858. Fax: (01253) 302979.
Telephone orders accepted.



### **GAREX ELECTRONICS**

SCANNER AERIALS "REVCONE" premium quality British VHF/UHF Discone 16 element for all-round coverage, \$0239 connector £38.95 or N-type connector for improved UHF performance £39.95.

"NOMAO" PORTABLE SCANNER AERIAL Lightweight design using ribbon cable elements; rolls into a small bundle for ease of transport, hang from any convenient point, ideal for travelling, with 4m co-ax and BNC plug £17.95.

ACTIVE "NOMAD" With built-in wideband preamp requires internal battery or external 9-15V supply £29.95.

SCANNER AERIAL FILTER is your scanner useless due to breakthrough? Then this product could solve your problem: a specially designed tunable filter to be fitted in-line with the aerial feeder, reduces breakthrough from strong VHF signals, (e.g. Band II, pagers, police) also includes HPF to reduce SW and MW interference, BNC connectors £78.95.

FLEXIBLE 1/4 WAVE AERIALS Discover a whole new world of signals: full-length ¼ waves are several dB better than "rubber duck". BNC plug. Available for VHF Airband, UHF Airband, 2m, 70cms also other VHF and UHF bands to order. VHF models: £11.95, UHF £9.95. Special 70/71MHz centre-loaded whip: £15.95.

Write, phone or fax for lists. Callers by appointment only, please.

ALL PRICES INCLUDE UK CARRIAGE AND VAT AT 17.5%



#### GAREX ELECTRONICS

Unit 8, Sandpiper Court, Harrington Lane, Exeter EX4 8NS Phone: (01392) 466899 Fax: (01392) 466887





97 HIGH STREET, YEADON, LEEDS LS19 7TA

FLIGHT SIMULATOR SHOW at Yorks Aero Club, Leeds Bradford Airport Sunday 13 April 1997 10am to 4.30pm

Send for our new "NO FRILLS" Frequency Guide.
Only £4.99 inc P&P. Revised catalogue £1.50, (refundable).

FOR PERSONAL AND FRIENDLY ADVICE, CONSULT THE AIRBAND EXPERTS.
PHONE KEN COTHUFF ON 0113-250 9581. Fax 0113-250 0119

# Info In Orbit



A call from the Royal Liverpool Hospital came a few hours into the New Year, telling me that my brother John had just been admitted to the Heavy Dependence Unit suffering from a severe, unexpected internal haemorrhage. He rapidly deteriorated so I caught the first coach back to my home town to be at his side. Miracles do happen, and despite the doctor telling us that his chances of survival were tiny, he came out of a four-day coma unscathed, unable to believe that he had been unconscious for so long. By Saturday his crisis was over and I caught the coach back to Plymouth.

During this return journey the coach passed through (it seemed) nearly every town in Britain, and I found myself associating the names of Short Wave Magazine readers with many places. Letters have been received from Liverpool, the Wirral, Birkenhead, Chester, Crewe, all along the line. When we approached Birmingham, I saw Telford (Roger Ray territory), then further into the Midlands. Bristol, Exeter and the southwest bring many letters as well. Brother John survived his ordeal - I had a call from him yesterday - finding his family probably feeling the worse for the experience!

#### **Current WXSATS**

Many WXSAT monitors have a computer and run a satellite tracking program to check on the orbits and pass times of the various satellites. These show that METEOR 2-21 and METEOR 3-5 were under low solar illumination in late December and early January - which is why neither were operating. I logged METEOR 3-5 on 14 January at 1624UTC, but I am sure it was on for the earlier passes while I was in town! The oceanographic satellites SICH-1 and OKEAN-4 (or 1-7) are in limited use. SICH-1 is nominally off until March, and OKEAN-4 remains transmitting for short periods according to the schedule published by Alex Ivanov.

#### GOES-8 Problem Fixed

The USA's geostationary GOES-8 WXSAT lost lock on the earth at around 1330UTC on 9 January and entered a 'safe-mode'. The controllers then put the spacecraft in a 'safe hold' and reported the system stable, pointing towards the sun, but not providing any meteorological data. At first, the engineers believed the satellite had experienced some type of electrostatic discharge causing attitude and orbit control



electronics to malfunction. NOAA found that the problem was unrelated to an electrostatic discharge. Data indicated that the attitude and orbit control computer was not receiving telemetry from one of two momentum wheels which keep the spacecraft facing the earth properly. A fix, which required using a back-up momentum wheel configuration, was performed. NOAA brought GOES-8 out of safe hold at 2130UTC on 10 January, and data started flowing during the early hours of 11 January. During the GOES-8 outage, GOES-9 was switched to its backup mode in which GOES-9 full disc scans were disseminated on the GOES-8 data circuits




Fig. 2: SICH-1 image from Steve Rake.

GOES-K (the next GOES WXSAT) is being prepared for a 24 April launch. NOAA will place GOES-K in an onorbit storage mode, only to be activated in the event of a GOES-8 or GOES-9 failure. My thanks to Jamie Hawkins, GOES Product Manager of NOAA/NESDIS for this information.

#### GOMS Images In Near Real-Time

Michael Zakharov, a scientist working at the Space Monitoring Information Support Laboratory (SMIS) of the Space Research Institute (IKI) recently announced that RPA PLANETA is on the Internet, and that images are to be updated each day:

http://smis.iki.rssi.ru/goms/ goms\_d.htm

They expect to have updates every two hours in the near future. I had a look on 21 January and downloaded Fig. 1, an infra-red image taken just a few hours earlier at 1204UTC.

## LRPT - The Time Scale For Changes

Further information concerning the time-scale of the change from a.p.t. (automatic picture transmission) to l.r.p.t. (low rate picture transmission) is now available. The new transmission format is planned for

Fig.1: GOMS on 21 January at 1204UTC courtesy Planeta.



the new generation of WXSATS. Wayne G. Winston of the NOAA/NESDIS Direct Services Division points out that I.r.p.t. will first fly on the European METOP-1 satellite, probably being launched in the 2001- early 2002 time frame. NOAA plans to continue flying the present analogue (a.p.t.) system aboard its spacecraft for some years. This means there should be several years when both systems (a.p.t. and I.r.p.t.) will be operational. Wayne tells me that the present system will remain available until NOAA-N fails or is decommissioned; launch of NOAA-N is not scheduled until 2007 making it approximately 2009-2010 before -N might be decommissioned and replaced with a U.S. I.r.p.t. WXSAT.

If the pace of development in electronics, and price-to-benefit ratios seen in the past decade are any indication, Wayne suggests that the transition to digital LRPT reception systems might not be as costly as they seem today. My thanks to Wayne for providing this comment.

#### New METEOSAT Schedule During 1997

Some positive changes are planned by EUMETSAT for both WEFAX and PDUS data dissemination from METEOSAT this year. Currently, in addition to METEOSAT imagery, METEOSAT-5 transmits WEFAX images from GMS-5 (the Japanese geostationary WXSAT) and GOES-E (GOES-8) on channel A2 (1694.5MHz). Later this year high resolution images from GOES-E, GOES-W (GOES-9), and GMS-5 are to be included in the schedule. In addition, GOMS (the Russian geostationary WXSAT) infra-red images are to be re-transmitted eight times per day in WEFAX format. No dissemination of high resolution GOMS images - from METEOSAT - is foreseen vet.

Existing GMS formats (the area covered by each image) are to be changed; GMSA, B, C and D formats will be replaced by GMST (total disc), GMSS (Australia) and GMSN (the north-west continent as seen from the WXSAT). More details will be provided in future months.

#### Letters & Pictures

Take a good look at **Fig. 2** from **Steve Rake** of Tredegar. I could only identify it because Steve told me that it is Alaska! This stored SICH-1 image was retransmitted to the ground station while passing over the UK (earlier last year). The

numbers sequence includes information on the elapsed time since mid-night in Moscow, as well as identifying which onboard systems were operating. The coastline is that near the Gulf of Alaska, and Kodiak Island is just in the picture, at the bottom left.

Brian Dudman has some late nights (or rather, early mornings) in order to catch the retransmissions of OKEAN-7 and SICH-1 which were active last year. Brian sent me a set of these images from which I selected Fig. 3, which includes part of Cuba.

John Fitzsimons of Sligo in the Republic of Ireland, uses the results from his WXSAT equipment for a novel purpose. His Martelec MSR50 WXSAT receiver is fed by their JVFII interface (which is used with the JVFAX WXSAT decoding software) to produce images. John works parttime, farming clams and oysters on the north-west coast, and told me that the a.p.t. often provides advance warning of the approach of Atlantic storms. These can devastate clam beds overnight. John is also into astronomy and uses the same make of telescope that I use - but that is another story!

#### STS Plus - Version 9650

Users of the satellite tracking program STS Plus are probably aware that the author **David H.**Ransom has continued to develop



Fig. 3: SICH-1 image from Brian Dudman.

his program throughout 1996. When the latest version - STS Plus 9650 arrived on the internet I downloaded it and invited David to tell me about its development.

David writes: "STSPLUS started life as STSORBIT about seven years ago when I got frustrated at my place in Northern California where I could not receive NASA Television no C-Band satellite dish there! Not being able to follow a Shuttle mission in progress made me hard to live with, or so my wife said, so I thought "Gee, I'll bet I could write a program to duplicate the wall map at



Fig. 4: Mercator display on STS Plus.

Mission Control in Houston!" Sure enough, several weeks of work brought forth the first (rather crude) version of the program.

STSORBIT had a rather simple 'flat map' and I came across a map database which had originated with the CIA in the early 1980s and which I was able to adapt for use as a map drawing program. More months of work later, and STSORBIT PLUS (STSPLUS) was born! Initially, it used a simple orbital model which had to be frequently 'adjusted' to track the space Shuttle. Then a friend, Paul Traufler, convinced me to adapt the program for US Space Command's Two-Line Elements (TLEs). Presto, I could track any satellite for which data was available.

The rest, as they say on television, is history. I posted STSPLUS on my own computer bulletin board system (RPV Astronomy BBS) and it started on its way around the world. Eventually, even the folks at NASA and USAF discovered it and five years later, STSPLUS can be found almost anywhere that satellites and the space programme are active. At one end of the user spectrum are the professional users like NASA, USAF, ESA, RSA, and so forth; at the other end are teachers and school children who get really excited to be able to track a satellite or the space shuttle in the classroom or outside at night and see it! Somewhere in the middle are the rest of us, amateurs, hams, and 'just plain folks' who are interested in satellites and our various nations' space programs.

This morning I just got back from a visit to Hollywood (Culver City) where I instructed some folks making a space and satellite related movie in some of the fundamentals of STSPLUS. With just a little luck, it will be in a theatre near you some time next year! Also next year, STSPLUS is due to fly on the Russian MIR Space Station and really get into space, another exciting adventure for my little qem!"

Version 9650 (it was issued in week 50 of 1996) is a features upgrade which also corrects a few minor bugs. A 'Night vision' option is added to allow use of the program on lap-top computers outside at night - where satellite spotting is done. Due to requests from geography teachers, Dave added a capability to specify the co-ordinates of the centre of the orthographic map in the Location Map mode. STS Plus is now millennium-proof - with the addition of code for proper operation past 1999! David also comments that "a number of small bugs have been fixed"

Any reader having difficulty in obtaining this new release from BBSs can have a copy from me by sending a secure 50p coin and one disk with return stamped envelope. Readers abroad should ensure that an international reply coupon is enclosed to cover return postage. I enclose a copy of current Kepler elements when readers request programs.

#### PDUS - Some Thoughts

Some years back I bought a receiver and high quality pre-amp for METEOSAT Primary Data (PDUS) - the high resolution imagery transmitted on channel A2 (1694.5MHz). My original system worked well, using a 1.6m dish fitted to a wooden frame. The frame eventually perished and I found it impossible to locate any supplier of

suitable mounts within a tight budget. Meanwhile EUMETSAT encrypted almost all of METEOSAT's Primary Data image stream, charging 700ECUs - about £500 - for the decryption unit, so I made no further effort to restart the system.

Recent advertisements for suitable dishes price a 1.8m dish at around £550 including a mount. The idea of checking out large dishes for satellite television use came to me. Satellite television uses the 12GHz band for ASTRA and many other satellites now transmitting direct to home. My new project is to identify a dish, together with a polar mount (one suitable for driving between the satellites on the Clarke belt) and convert its feed to one suitable for METEOSAT telemetry.

Large dishes remain extremely

## Kepler Elements - MIR and Shuttle

Before and during each Shuttle flight I receive a large number of requests for Kepler elements. This is how they are produced: Dave Simonson and his staff at the DOD C-Band Radar Network at Cape Canaveral, in Florida, generate and provide frequent state vectors (measurements of the Shuttle's orbit). These data are relative velocities quoted in 1/100s of feet/sec in their initial format They are processed by David H. Ransom (mentioned previously). The resulting two-line elements are sent via the Internet to a group of people, including me. Several sets may be processed each day. I print the latest set for each request that I receive. As



Fig. 5: Globe display on STS Plus.

expensive because of the surface accuracy required for 12GHz, and the delivery charge (about £70-£100) but have the added bonus of higher performance because they are figured for these higher frequencies. When the project is complete I shall mention the result in the column.

#### MIR Monitoring

Like hundreds of other monitors, I regularly hear MIR voice on 143.625MHz during most daytime passes. **Jack Gore** reports hearing voice from MIR on the new 145.200MHz frequency (announced last month). Jack also reported that it was quite clear on a hand-held receiver.

#### Shuttle Launch Information

I am surprised by the number of people who tell of their recent trips to America during which they were able to see a Shuttle launch! One such explorer was **Tony Gutorski** who kindly provided confirmation of telephone numbers which I had obtained elsewhere, for finding out the latest launch information. The number 00-1-407-867-2314 is quoted, together with one for future launch dates: 00-1-407-867-4636.

A comprehensive listing of all Shuttle flights and payloads, together with associated information is available from me as the 'Shuttle pack'. Please include £1 and a stamped s.a.e. for the A4 booklet.

an example of their value, some of the sets are about 60 minutes old when I post them!

- For a print-out of the latest WXSAT elements, MIR, and the Shuttle (if in orbit), send a stamped addressed envelope and secured 20p coin or separate, extra stamp. Transmission frequencies are given for all operating WXSATS.
- 2 I also send monthly Kepler print-outs to many people. To join the list please send a 'subscription' of £1 (secured, plus four self-addressed, stamped envelopes) for four editions.
- 3 You can have the data as a computer disk file containing current elements for the WXSATs, and a large file holding elements for thousands of satellites. A print-out is included. identifying NASA catalogue numbers (for the WXSATs, Amateur Radio satellites, and others of general interest). This is ideal for automatic updating of your tracking software. Please enclose 50p with your PCformatted disk and stamped envelope.

#### Frequencies

NOAA-14 transmits a.p.t. on 137.62MHz
NOAA-12 transmits a.p.t. on 137.50MHz
NOAAs transmit beacon data on 137.77 or 136.77MHz
METEOR 3-5 (or 2-21) uses 137.85MHz
OKEAN-4 uses 137.40MHz
METEOSAT-5 (geostationary) uses 1691 and 1694.5MHz for WEFAX
GOES-8 (western horizon) uses 1691MHz for WEFAX
MIR 145.55 and 143.625MHz.

# Timestep

PROsat II is used by most leading Weather Satellite enthusiasts. They have come to rely on the vastly superior features of PROsat II. Features such as 1,000 frame full screen full colour animate, 3D, direct temperature readout, latitude-longitude overlays and country outlines from NOAA, and Windows export make Timestep products preferred by most serious users. All satellites are catered for including the awkward Japanese GMS and the very infrequent Soviet Okean series. All current SVGA cards are supported. NOAA images contain full resolution visible and infrared data in a stunning 2.4Mb file!

If you really are serious about Weather Satellites, phone or write us now for a colour catalogue and find out why the world's experts including Arthur C. Clarke use and recommend our equipment.

Timestep

PO Box 2001 Newmarket CB8 8QA Tel: 01440 820040 Fax: 01440 820281

Advanced Weather Satellite users will by now have read about our new TRACK II prediction software. Full screen colour graphics and 6 simultaneous satellites are just some of the amazing features. For the ultimate in detail we offer HRPT digital systems with five 1.1km ground sensors, towns and rivers are clearly visible. For everyday use we also have the PDUS digital Meteosat system that takes 2.5km data every 30 minutes. Timestep PDUS colour animate is used several times a day by Anglia Television because of its very high resolution combined with spectacular colour. Forecasters will appreciate temperature calibrated 30 minute interval

A full range of separate Antennas, Preamplifiers, Cables, Receivers and accessories are held in stock.

**England** 

# essler

mance 40MHz-108MHz 2.3dB

PL comes as the standard.

50-75 ohm coaxial

# **ACTIVE ANTENNAS -**THE NEW ARA RANGE

## **ARA 40**

Technical performace 40kHz-40MHz at full perfor-Frequency range

Output impedance Connector to Rx

Intercept Point

Mast diameter Dimensions

Other standards can be fitted upon request 3dB +/-0.2dBs +45dBm IP 3rd order (10MHz/12V) DC power supply 11.5-13 volt DC at 70mA tvp. (230V mains adaptor for 12V

DC is supplied with the anten 30-50mm can be fitted ARA40 115cm total length with glassfibre whip. Antenna 40mm x 140mm ARA40 TEL 125cm total length with telescopic whip extended. cm minmum length. Antenna be 40mm x 140mm ortable radio

#### **ARA 60**

Technical performace Frequency range

Output impedance Connector to Rx

Intercept Point DC power supply

Mast diameter Dimensions

• 40kHz-60MHz (full performance) 60-120MHz 2-3dB less gain 50-75 ohm coaxial

PL type delivered as standard. Other standards can be fitted on request 10dB +/-0.2dBs +50dBm IP 3rd order (10MHz/12V) 11.5-13 volt DC at 80mA tvp.

(230V/12V DC stabilised mains adaptor is supplied with the antenna) 30-50mm can be fitted 115cm total length, Antenna tube 50mm x 160mm

Ideal for base stations

#### **ARA 2000**

**Technical performace** 

Frequency range Output impedance

Noise figure

3rd order IP

Output impedance Connector standards

Power supply

Dimensions Weight Accessories

50-2000MHz 50-75 ohms coaxial B -1000MHz

B -1400MHz 16dB -2000MHz 1.5-2dB -1000MHz 1.8-2.5dB -1500MHz 2.5-4dB -2000MHz +35dB typical

50-75 ohms coaxial N type connector at the antenna. BNC male connector to the receiver 12V DC at 160mA DC, Power supply for 230V AC is delivered comes with the antenna Length 450mm. Diameter 90mm

Mains wall plug adaptor (230V A/12V DC). Interface unit (remote supply unit) 12m coaxial cable and mast mounting clamps

Available from: CELEBRITY COMMUNICATIONS 191 FRANCIS ROAD, LEYTON E10 6NQ

Tel: 0181-558 0854/0181-556 1415. Fax: 0181-558 1298.

# Jecone All the Data Modes

#### FAX Alignment

One of the problems facing listeners that use computers for FAX reception is obtaining nice square pictures that don't run diagonally across the screen. The problem is caused by the inaccuracy of the clock oscillators used in most PCs. Although they are crystal controlled, absolute accuracy is not necessary for normal computing applications. The secret of success in this area is to calibrate your FAX program so that it compensates for the clock oscillator frequency of your PC. Whilst you can carry out this calibration with an existing FAX station, a much better way is to use the highly accurate standard frequency transmissions that can be found on the h.f. bands. These stations are generally operated by government agencies and are usually based around a caesium clock that's locked to an international standard. As a result they are extremely accurate. Whilst I usually recommend using MSF Rugby on 60kHz, Eric Lincoln of Heighinton points out that there are many other stations that can be used. Fric. recommends the RWM transmissions from Moscow that can be found on 4.996, 8.996 and 14.996MHz. The spread of frequencies offered means that the station can usually be received in Europe at any time of day. The transmission pattern used is: 10 mins unmodulated c.w., 10 mins of 1 sec pulses, 10 mins of digital code. This sequence is continuously repeated. To set-up your FAX program, first read the appropriate section of the operating manual, then tune your receiver to give a clear beat that registers on your FAX program's tuning indicator. Next set the FAX program to 60 or 120r.p.m. and any IOC. If you manually start the reception process you should start to see a pattern build-up you can now fine tune the receiver so that there is a very clear vertical stripe. If you have the facility to roll the image from side-to-side it's helpful to have the stripe running close to one side of the screen. This just makes it easier to spot any drift. All you need to do now is adjust the FAX program's timing correction factor so that you have a nice vertical stripe. You need to take your time when doing this remember a typical FAX chart

takes around fifteen minutes to send so you need to monitor the line for at least that length of time. Once you've completed the set-up you should receive well aligned pictures from all the standard weather stations. If the image is mis-aligned it's probably them!

#### Help....!

I've received a couple of pleas for help from readers wanting to receive utilities using older computer systems. Wilf Lycett of Walsall has an Apple II computer and wants to be able to send and receive RTTY. A second request comes from Alf Cartright of Birkenhead, in this case he wants to use his Amiga 1200HD for utilities. If you know of any software sources, please drop me a line and I will print the details here and pass it on to the Wilf or

#### New Station Database

Jan Nieuwenhuis from The Netherlands has been a regular contributor to this column for many years now. In addition to being a very keen monitor he is well known for his excellent WX-FAX program that provides a computer based database of h.f. FAX stations. This has been available via a number of shareware distribution outlets. including my readers offers for some time now. The latest development is a new Windows program called Euro-TX which is a fascinating database of broadcast stations. The program is very well put together and makes excellent use of graphics to make the database easy to use. In addition to the basic frequency data there are addresses (Internet where available) and a DX-programme listing. If you'd like a registered copy of version 1.0 all you have to do is send Jan 10 Dutch Guilders cash or the cash equivalent. For this not only do you receive a registered copy but a very good deal on programme updates. The address to send to is: Jan Nieuwenhuis, Vloedlyn 12, NL-1791 HH, Den Burg (Texel), The Netherlands. My thanks to Jan for supplying the review copy.

### Spectrum Analysis Tool

I've recently come across a brand new spectrum analysis program

#### Offenbach Weather Fax Schedule

This popular met station has just released its latest schedule of FAX transmissions so here it is for reference. The stations sends its output to three transmitters as follows: DDH3, 3.855MHz, 800W DDK3, 7.880MHz, 20kW DDK6, 13.8825MHz, 20kW Each station uses a shift of +425Hz for white and -425Hz for black. The detailed schedule follows:

Time	Chart Detail
UTC	Cital Coctan
0430	Surface weather chart
0512	H +24 surface pressure
0525	Repeat of 0430 chart
0546	H +12, H +24 (EMV) 500 hPa H+T surface
0559	H +12, H +24 (EMV) 850 hPa T, 700 hPa f
0612	H +36, H +48 (EMV) 500 hPa H + T surface
0625	H +36, H +48 (EMV) 850 hPa T, 700 hPa f
0638	H +36, H +48 (EM) 500 hPa H + T surface p
0651	H +36, H +48 (EM) 850 hPa T, 700 hPa f
0704	H +60, H +72 (EM) 500 hPa H + T surface
0717	H +60, H +72 (EM) 850 hPa T, 700 hPa f
0730	Repeat of 0512
0745	Surface pressure analysis
0808	H +48 (EM) surface pressure
0821	H +72 (EM) surface pressure
0834	H +96 (GM) surface pressure
0945	Sea surface temperature North Sea
1007	Ice conditions chart
1029	Wave predictions
1050	Surface weather chart
1111	Transmission schedule
1124	Test chart
1520	Ice conditions chart
1541	Ice conditions chart
1600	Surface weather chart
1810	Surface pressure analysis
1832	H +24 surface pressure
1845	repeat of 0808
1900	repeat of 0829
1915	Sea ice observations
2115	Ice conditions chart
2136	repeat of 1029
2200	Surface weather chart

#### from Kevin J. McWilliams

KW5Q. The program is called SbFFT which is an acronym for SoundBlaster Fast Fourier Transform. The basic principle relies on taking advantage of the digital signal processing capabilities of a modern computer sound card to carry out some sophisticated frequency analysis and filtering. Included within its range of features are selectable bandwidths of 2, 4, 8 or 16kHz and spectral resolutions of 1 to 16Hz per pixel. The spectral density can be displayed with any of 4 colour maps using either a linear or logarithmic scale. You can also use up to six filters simultaneously including bandpass, band-stop, low-pass and high-pass. The filters have 25Hz skirts, 3 to 50dB. Adjusting the filters can be done graphically using the mouse and the overall filter passband is shown on the main display. The program can take information from the CD-ROM and SoundBlaster line inputs so should interface easily with most radio kit. You can also use SbFFT to analyse .WAV files to process audio signals that have been previously stored on disk. To run a program like this you do need a fairly powerful PC and

Kevin recommends a 486/66 or Pentium processor with DOS 3 or higher a SVGA VESA display with 640 x 480 and 1024 x 768 resolutions. If you would like to try a copy it's available on the Internet in shareware form at any of the simtel mirror sites in directory /msdos/hamradio/sbfft12.zip. I found my copy in:

ftp.funet.fi/pub/ham/simtel/ms dos/hamradio/sbfft12.zip If you like the program don't forget to tell the author and register. My thanks to Kevin McWilliams for creating the program.

#### Wefax For Win

Les Crossan has written with an update on this new software package that he's putting together. It's now at version 0.99C1 and he promises that when it gets to version 1.0 he will release it so we can all join in the fun. In essence this program is likely to be just about the first that will enable FAX reception under Windows. I've shown a sample FAX in the column so you can judge for yourself the quality of the received image. As soon as it's finished I'll let you know how to lay your hands on a copy.

#### Missing Person

During the clear-up of outstanding readers offers I'm left with a package for a **Mr M. R. Gardiner** of Augustus Close but that's all the address I have! Would Mr Gardiner please make contact and I will forward his goods.

#### **Utility Macros**

Barry Stone enjoyed my recent feature on a specialist configuration file for Hamcomm and reminded me about the facility to record macros within Hamcomm. To many that are new to computing the whole idea of macros may well appear to be some form of black art that's best left to the experts.

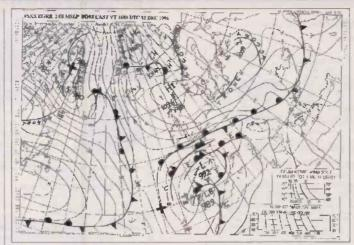
This is an ideal opportunity for me to tell you about the benefits of macros and how to use them. If you look up the word macro in the dictionary you won't find much help as most explain macro as being used to refer to or describe things that are large in size or scope (the definition comes from the BBC English Dictionary which is really excellent). So what does macro mean in computing terms? The simplest way I can think to describe it, is a way of grouping together a number of instructions or keystrokes so that they can be automatically carried-out. Let's try an example to help make it a little clearer. If you use Hamcomm and want to change from AMTOR to 50 baud, 400Hz shift RTTY you would have to first set the mode to RTTY (Baudot), then set the speed and finally set the shift. You can do this quite quickly using the keyboard shortcuts i.e. Alt M B to set the mode. But it would be even better if you could just press one key combination to do all of this. By using a macro you can do just that and so save a lot of time.

So how do we set about creating a macro? With Hamcomm it's dead easy as there's a macro recorder included with the program. All you do is go to the File menu and select Record Macro and follow the instructions to start the recording. You then press the key combinations that you want to store. When you've finished you just press 'Alt' and the number key where you want to store the macro.

To replay the macro that you've stored you just press 'Alt' and the required number key. The best way to learn is to try it so why not have a go now.

One of the first things you'll notice is the speed of the macro execution - it really is quick. Did it work? If not make sure you only used the keyboard to enter details of the macro as *Hamcomm*'s macros don't store mouse movements.

With Hamcomm you can store up to 10 macros using the combination 'Alt 1' through to 'Alt Short Wave Magazine, March



Wefax for window chart

O'. Of course, the next problem is remembering what macro you've stored where. A simple solution is to cut a strip of stiff card that you can mount just above the number keys on your keyboard. You can then write details of the macro on the card. Once you've created your macro Hamcomm has the facility to ......save it to disk for use on another occasion.

You can save as many macros as you like so you could get really clever and have different macros for different listening modes. If you do this you will need a number of different reminder strips to put above you number keys - don't forget to use both sides of the strip!

Just to get you started here's a few macros that I find useful: 45.5baud, 170Hz shift, RTTY = 'Alt mb' 'Alt sa' 'Alt k1' 50 baud, 400Hz shift, RTTY = 'Alt mb' 'Alt sb' 'Alt ks400' 75 baud, 400Hz shift, RTTY = 'Alt mb' 'Alt sc' 'Alt ks400'

Although I've concentrated on Hamcomm, the basic facility of being able to record often used keystrokes exists in lots of different computer programs. If you've put together what you think is an interesting combination of macros why not drop me a line with the details so I can print them here.

#### New Klingenfuss Releases

The 1997 Guide to Utility Radio Stations is now on general release. This book has become very well established and remains the single most up-to-date reference for utility listeners. Although it is most well known for its frequency listing, it contains a host of other invaluable information that should not be overlooked.. For example there's a full listing of FAX schedules that's shown grouped by country. There's also a real gem in the chronological listing of press stations. This splits the day into 30 minute segments and shows the stations that are scheduled to transmit.

As well as the station name and call, all the active frequencies are shown along with the language used. I've always found this section very useful.

The guide also contains a very comprehensive callsign listing along with the latest QSL addresses for all the major utilities. One thing that you mustn't do is expect to be able to hear all the stations that are listed! The guide is more commonly used as a reference to help identify a newly discovered station. Despite its rising price there is no real

alternative for the experienced listener.

Launched at the same time as the Utility Guide is a brand new publication - The 1997 Shortwave Frequency Guide. In the introduction Joerg explains the rationale for the new book as being to produce a timely publication that includes a combined list of broadcast and utility stations that includes the very latest 1997 broadcasting schedules. I believe this is likely to be a real winner as not only is the content good, but the price is also very attractive.

In order to make the book easy to use it has been simplified into two main sections, the first is a straightforward listing of utility stations by frequency. Each line of the listing shows the frequency, callsign, station, country, mode plus a few notes that covers details of the utility mode. The layout of the list had been well thought out and was easy to read.

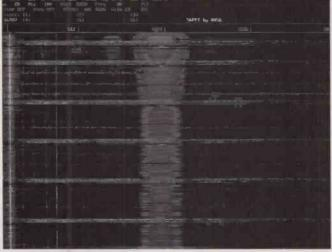
The broadcast stations listing is similar, but in this case the list shows frequency, station, location, IYU, start/end times, language, target area and a few helpful notes.

The main sections were supplemented with an introductory section on utilities and a comprehensive list of abbreviations. Overall this was a very attractive package that fills a gap in the market for a combined utility and broadcast frequency listing.

Both books are available from the SWM Book Service and my thanks are due to Joerg Klingenfuss for supplying the review copies.

#### Readers Special Offers

If you'd like a copy of Hamcomm/JVFAX, etc. I've arranged a very special offer with the Public Domain and Shareware Library (PDSL). They have put together a library set of all five disks for just £12.00, all inclusive. Using PDSL also makes ordering simpler as they accept all the usual credit cards so you can order by phone you don't even have to write a letter. Please direct all orders and enquiries about this disk set to **PDSL** Winscombe House, Beacon Road, Crowborough, Sussex TN6 1UL. Tel. (01892) 663298 and request library volume:H008739abcde. IBM PC Software(1.44Mb disks): Disk A - JVFAX 7.0, HAMCOMM 3.1 and WXFAX 3.2 Disk B - DSP Starter plus Texas device selection software. Disk C - NuMorse 1.3 Disk D - UltraPak 4.0 Disk E - Mscan 1.3 and 2.0



SBFFT spectral display

#### 1997 SHORTWAVE FREQUENCY GUIDE

worldwide broadcast and utility radio stations!

484 pages · £ 23 or DM 50 (including airmail)

464 pages \* £ 2.5 or DM 50 (including airmail)
Finally ... a really up-to-date handbook with the latest 1997 broadcast schedules compiled end November and available here in Europe only ten days later! Modern layout allows easy use and quick information access.
User-friendly tables include 11,500 entries with all clandestine, domestic, and international broadcast stations worldwide from our 1997 Super-Frequency List on CD-ROM (see below). Another 13,800 frequencies cover all utility stations worldwide. A solid introduction to real short-wave monitoring is included as well, plus 1,60 abbreviations. The right product at the right moment for worldwide listeners, radio amateurs and professional monitoring services alike - at a sensational low price!



#### 1997 SUPER FREQUENCY LIST ON CD-ROM



now includes all broadcast stations worldwidely

£ 27 or DM 60 (including alrmail)

11,500 entries with latest schedules of all clandestine, domestic and international broadcasters on shortwave, compiled by top expert Michiel Schaay from the Netherlands - now available as a standard dbf file for open access! 13,800 special frequencies from our international bestseller 1997 Utility Radio on the CD-ROM for PCs with Windows\* or Windows95\*\*. You can search for specific frequencies, coult interest, stations, languages, call signs, and times, and browse through all that data within milliseconds. It can't get faster than this!

#### 1997 GUIDE TO UTILITY RADIO STATIONS

includes latest Red Cross and UNO frequencies!

588 pages · £ 36 or DM 80 (including airmail)

588 pages • £ 36 or DM 80 (including airmail)

The international reference book for the really fascinating radio services on SW: aero, diplo, maritime, metco, military, police, press, and telecom. The conflicts on the Balkan and in Africa and Asia are perfectly covered. 13,800 up-to-date frequencies from 0 to 30 MHz are listed, including the very latest frequencies used now during the sunspot minimum. We are the world leader in advanced teleprinter systems monitoring and decoding! This unique reference book lists just everything: abbreviations, addresses, call signs, codes, explanations, frequency band plans, meteofax and NAVTEX and press schedules, modulation types, all Q and Z codes, and much more. Thus, it is the ideal companion to the publications above for the "special" stations on shortwave!



Special package price: CD-ROM + SW Frequency Guide = £ 45. More package deals available. Plus: Internet Radio Guide = £ 23. Worldwide Weatherfax Services = £ 27. Double CD Recording of Modulation Types = £ 45 (cassette £ 27). Radio Data Code Manual = £ 32, Sample pages and colour screenshots can be viewed on our superb Internet World Wide Web site (see below). We have published our international radio books for 28 years. Payment can be made by cheque or credit card - we accept American Express, Eurocard, Mastercard and Visa. Dealer discount rates on request. Please ask for our free catalogue with recommendations from all over the world! ©

Klingenfuss Publications · Hagenloher Str. 14 · D-72070 Tuebingen · Germany Fax 0049 7071 600849 · Phone 0049 7071 62830 · E-Mail 101550.514@compuserve.com Internet http://ourworld.compuserve.com/homepages/Kilngenfuss/

## INTRODUCING . . . SCANCAT GOLD for Windows

Since 1989, The Recognized Leader in Computer Control



#### Once you use SCANCAT with YOUR radio, you'll NEVER use your radio again WITHOUT SCANCATI

SCANCAT supports almost ALL computer controlled radios by:
AOR, DRAKE, KENWOOD, ICOM, YAESU and JRC (NRD) Including AR-8000/2700/PRO-2005/6/35/42 (with OS456/535), Lowe HF-150, and Watkins-Johnson HF-1000.

#### SCANCAT - GOLD FEATURES -

- Link up to 100 frequency disk files.
- D-BASE IMPORT w/DUPLICATE filters.
- Scan HF & VHF Icom's simultaneously. PRINT to ANY printer, or disk file.
- Automatic BIRDIE I OCKOUT.

Link up to 100 search banks.
IMPORT virtually any database

- Search by CTCSS & DCS TONES with PRO2005.6/2035 (& ICOM/DC440).
- MULTIPLE search filters

#### EXCLUSIVE WINDOWS FEATURES

- Ities WITHOUT importing:

  UNICUE database management system with
  moveable SPLIT columns for easy viewing.

  VERSATILE "Functional" spectrum analysis.

  \*MAPS Load virtually ANY map or GRAPHIC Image in "BMP" format (several included with Scimpty "mouse over" for read frequency of spectrum location. "CLICK" to Immediately tune **VOUT receiver**
- All the features you EXPECT from a true Windows application such as:

  NO MORE CONVERSIONI DIRECT scanning
  of most DBASE, FOXPRO, ACCESS, BTRIEVE
  files WITHOUT "importing".

  \*\*EXCLUSIVE "SLIDE RULE" tuner. Click or 'skate your mouse over our Slide-Tuner to change frequencies effortlessly! OR use our graphical transfer. your mouse over our Slide-Tuner to change trequencies effortlessly! OR use our graphical

SCANCAT is not copy protected - use on as many computers as yowneed<sup>as</sup> quires windows 3.1 or greater - 8 meg ram - 4 meg harddrive space - (dos version requires Requires windows 3.1 or greater - 8 meg ram - 4 meg harddrive space - (dos version requires windows 3.5 or greater - 8 meg ram - 4 meg harddrive space - (dos version requires a 640K MS DOS computer), RS-232C serial port. Manufacturer's interface not included.

SCANCAT GOLD

....\$99.95 + s&h FOR WINDOWS ..

SCANCAT GOLD FOR DOS .....

.....\$94.95 + sah

UPGRADE TO GOLD .....\$29.95 from any version

Shipping & Handling \$5.00 USA \$7,50 FOREIGN

INTERNET WEB ADDRESS - http://www.scancat.com WEB E-MAIL - scancat@scancat.com

#### COMPUTER AIDED TECHNOLOGIES

P.O. Box 18285 Shreveport, LA 71138

(318) 636-1234 (24 hrs) FAX (318) 686-0449 (24 hrs)

Also available in the UK from your favorite dealer inc. LOWE ELEC. & JAVIATION

## HOORAY! I'VE SUBSCRIBED TO SHORT WAVE MAGAZINE. WHY DON'T YOU?



PHONE MICHAEL ON 01202 659930 FOR FULL DETAILS

## Special offers for 1997



#### **Shortwave Eavesdropper** CD-ROM

A huge step forward in the accessibility of shortwave utility information has been made with the Shortwave Eavesdropper CD-ROM. It gives instant access to well over

32,000 frequencies and 42,000 callsigns listing military, tactical, ships - naval and merchant, embassies, aeronautical, press agencies, weather stations and countless more. In-depth country by country information containing QSL addresses, schedules, examples of traffic, and maps, DX Edge are also includ-

Price: £25.00 NOW ONLY £19.50 including UK post and airmail worldwide.

Directory

## The UK Scanning Directory

5th Edition



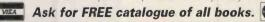
#### Now with FREE full colour bandplan worth £3

Thousands of Spot Frequencies listed in over 500 pages covering 25MHz to 1.8GHz its comprehensive coverage and detail will continue to amaze readers with its explicit listings of Civil and Military Aviation, Maritime, Army,

Navy, DSS snoopers, police and their helicopters, Eye-in-Sky-Links, Bailiffs, Prisons, Motor Racing, Outside Broadcasting, courier services and a vast amount more. Price £18.50 plus £1 UK postage.

SW Maritime Comm £17.50......now £15.50 Weather Reports from Radio... Scanner Busters 2 £7.00 ......now £5.00 Eavesdropping on British Military .....£18.75 

Prices include UK post. Overseas post extra. Allow 14 days delivery.





**INTERPRODUCTS** (S37) 8 Abbot Street, Perth PH2 0EB, Scotland Tel & Fax: 01738 441199

## Radio Beacons

uch to the delight of DXers the conditions at night were often favourable during October, November and December. Extensive logs were compiled by some listeners and there are many interesting entries in the chart.

Due to variations in propagation, one cannot be sure that the sky waves from any particular beacon will reach the UK at night. Those from Punta D. Penna, Italy (TL) on 314.5 were received on one evening only by Peter Polson in St.Andrews. The beacons at Cabo Carvoeiro Lt, Portugal (CV) on 287.5 and Punta de Llobregat, S.Spain (OR) on 303.5 were heard for the first time by Steve Cann in Southampton. Good reception from Iceland and Greenland was noted at night by Peter Rycraft in Wickham Market. On October 5 Dave Dawson (Birmingham) was surprised to find the beacon at Prinz Christian Sund, Greenland (OZN) on 372.0 still audible thirty minutes after sunrise!

Whilst searching the band in Edinburgh, Kenneth Buck discovered that Ingolfshofdhi Lt, Iceland (IN) is not the only beacon with that ident on 316.0 - the other is an aero one in Denmark! Both are amplitude modulated (400Hz) but Ingolfshofdi keys the ident several times and then radiates tone for about 50sec

A very welcome first report came from Patrick Vignoud in Pontcharra, which is in the heart of the French Alps. High mountains surround his house and he has great difficulty in receiving any of the beacons. Although some reach him via sky wave paths at night none are detectable during daylight.

Local electrical interference often troubled John Woodcock in Basingstoke but he managed to log 26 beacons. Similar problems were encountered late at night by John Wells in E.Grinstead, so he searched the band in the daytime or early evening. He heard for the first time the Norwegian beacons at Skrova Lt (KN) on 296.0 and Halten Lt (HA) on 313.0.

The ground waves from two beacons in Holland were picked up by Eric Tubman (Whitstable) for the first time - Ameland Lt (AD) on 299.0 and Vlieland Lt (VL) on 303.5. Three listeners noticed that the beacon at Pt. St. Mathieu Lt, France (SM) had moved to 291.0, but several others logged it on 292.5. It is not known if this change is intentional or due to a transmitter fault, so it is still listed on 292.5 in the chart.

Long Wave Maritime Radiobeacon Chart

- (A) Kenneth Buck, Edinburgh.
  (B) Steve Cann, Southampton
  (C) Robert Connolly, Kilkeel.
- Dave Dawson, Birmingham,

- Dave Dawson, Birmingham.
  John Eaton, Woking.
  Brian Heath, Stapleton.
  Tim McClellan, Christchurch.
  George Millmore, Wootton, IoW.
  Albert Moore, Douglas, IoM.
  Fred Pallant, Stomngton.
  Peter Pollard, Rugby.

- M NO POR
- Peter Polson, St.Andrews.
  Victor Robb, Berlast.
  Peter Rycraft, Wichham Market.
  Tom Snryth, Coemmangh.
  Philip Townsend, ELondon.
  Eric Tubman, Whitsable.
  Patick Vispoud, Portichara, France.
  John Wells, E.Grinstead.
  Peter Westwood, Famham.
  John Woodbodt, Basingstote.
  Ross Wortman, Shoreham-by-Sea,

real lette	C/S	Station Name	Location	DXer	Freq (kHz)	C/S	Station Name	Location	<b>DXer</b>
284.5	ız	Lizard Lt	S.Cornwall	A.C.D.H.I.J.N*,S.U.V	301.0	ER	Eierland Lt	Holland	C'
284.5	MA	Cabo Machichaco	N.Spain	B*,C*,D*,E*,F*,I,K*,L*,M,N*,R*,S,V*	301.1	RG	Raufarhoefn	keland	N°
84.5	PR NO	Porkkala Cabo de la Nao Lt	Finland	D*,L*,N*	301.5 301.5	KD	Kinnards Hd Lt	NE.Scotland	A.C*,I*,L*,S B*,C*,K*
85.0 85.0	NP	Nieupoort W.Pier	S.Spain Belgium	C°,V° N°.RS	301.5	08	Torre de Hercules   Hoburg	N.Spain Sweden	C,1,'W,
86.0	TR	Tuskar Rock Lt	S.Ireland	AB*CDE*EHUK*L*M.N*.P*.S.U.V	302.0	RB	Cherbourg Ft W Lt	France	B,C,D*,E,F*,G,H,J*,K*,N*,P,S*,T,U,V
86.5	AL	Almagrundet Lt	Sweden	K.T.N.	303.0	D	Rota	SW.Spain	C.'N.
86.5	BY	#Baily Lt	S.Ireland	C,i,0	303.0	FB	Flamborough Hd Lt	Yorkshire	A,C,D*,E,F*,J,L*,M,N*,P,S*,U,V
86.5	A	Cala Figuera	Majorca	B*,C*,E*,F*,I*,K*,M*,N*,R*,V*	303.0	PV	Falsterborev Lt	Sweden	A.C°,D°,I°,L°,T°
86.5	FT	Cap Ferret Lt	W.France	B*,C,D*,I*,K*,N*,R*,U,V*	303.0	YE	lle d'Yeu Main Lt	France	8°.C°,G°,H,1°,J°,K°,L°,N°,S,V
86.5	NK IB	Inchkeith Lt	F of Forth	N°	303.4	NIA VC	Malarrif Lt Cape St.Vincent	Iceland	N°
87.3 87.3	LE	I.Berlenga Leba Rear	Portugal Poland	N.	303.5	BJ	Bjornsund Lt	Portugal Norway	A.B*,C*,D*,F*,E*,I*,K*,L*,U
87.3	00	Swinouiscie	Poland	N'	303.5	FN	Feistein Lt	Norway	AL*,N*,0*
87.5	CV	Cabo Carvoeiro Lt	Portugal	B*	303.5	IA	Llanes Lt	N Spain	C°,N°
87.5	FR	Faerder Lt	Norway	C.T.	303.5	OR	Punta de Llobregat	S.Spain	8°,C°,R°
87.5	MD	Cabo Mondego	Portugal	C	303.5	VL.	Viieland Lt	Holland	C*,D,E,F,J,L*,N*,P,Q,S*,T,U,V
87.5 88.0	SE	Sete Mt St Clair	S.France	C.	304.0	ME	Punta D.Maestra	Italy	A De C De Es Es I ve te sa his De Ce lis
88.0	KL	Hoek van Holland Sidinna Lt	Hotland Norway	C,N*,S	304.0	SB	Pt Lynas Lt Sumburgh Hd Lt	Anglesey Shetland Is	AB*,C,D*,E*,F*,J,K*,L*,M,N*,P*,S*,V*
88.0	OH	Old <b>Hd</b> of Kinsale	S.Ireland	C*,D*,J*,M	304.5	MY	Cabo Mayor Lt	N.Spain	D°,N°,R°,V
88.5	FI	Cabo Finisterre Lt	N.W.Spain	B°,C,D°,I°,L°,N°,V°	305.0	FP	Fife Ness Lt	SE.Scotland	
88.5	UD	Cabo Salou	S.Spain	N°,R°	305.0	GL	lle de Giraglia L1	Corsica	N°
88.5	YM	Ijmuiden Lt	Holland	E*,D,F,N*,P,S	305.5	AL	Pt d'Ailly Lt	France	B*,C,D*,E*,F*,G,H,I,J,K*,L*,M,N*,P,Q,R*,S*,T,U,V
89.0	BL	Butt of Lewis Lt	Is of Lewis	[*	305.7	DA	Dalatangi Lt	Iceland	B.T.
89.0 89.5	RY BY	Oksov Lt	S.Ireland Norway	B*,C,D,A.I,M,N*,O	306.0 306.0	FN	Walney Is Lt Thyboron	Off Lancs Denmark	A,C,D°,F°,I,K°,L°,M,N°,O°,P,S A,L°,N°
89.5	LO	Landsort S Lt	Sweden	D*,I*,L*	306.5	GJ	Le Grand Jardin Lt	France	N°,V
89.5	MN	Hammerodde	Denmark	C.	306.5	H	Hel Lt	Poland	0*
89.5	NP	Punta Carena	Italy	C.	306.5	OR	0.0smussaar	Estonia	C'
89.5	SN	lie de Sein NW Lt	France	8°,E,H,J,N°,PS.V	306.5	RS	Ristna	Estonia	C*.D*,F*,J*,L*,M,N*
90,0	AV	Aveiro	Portuga!	C*	306.5	SY	Sorve	Estonia	C.
90.0	FD	Fidra Lt	F of Forth	₩C.h.r.	306.5	UT	Utsira Cook le to	Norway	AB-,C*,D*,E*,F*,J,K*,L*,M*,N*,P,S*
90,0	MR DY	Montedor Duncansby Hd Lt	Portugai NE.Scotland	C° Al°	307.0	GL	Eagle Is Lt Cabo Espichel	Portugal	C.D., K., T., W.V., O
90.5	Ц	Hallo Lt	Sweden	B*,D*,E*,L*,N*	308.0	RC	Cabo Roca	Portugal	C.N°
90.5	S8	S.Bishop Lt	Pembroke	B.C.D.E.G.H.L.K.*M.N.O. P.S.T.U.V	308.0	RD	Roches Douvres Lt	France	C.K.N.
90.5	VI	Cabo Villano Lt	N.Spain	A*.B*.C*.D*.E*.F.G*.LK*.L*.M*.N*,O.P*.Q*.R*.S.V	308.0	SN	Cabo de Sines Lt	Portugal	Nº
90.5	W	Visby	Sweden	N*	308.5	NZ	St Nazaire	France	B*,C*,E*,I*,L*,M*,P,S,V
91.0	CF.	Capo Ferro	Sardinia	E. W.	309.5	BA_	Punta Estaca Bares	N.Spain	C.D.IK.T.W.N.S.
91.0	SN	Cabo San Sebastian	S.Spain	C*	309.5	FH	Fruholmen Lt	Norway	C*,M
91.0 91.5	TG MA	Torsvag Lt, Koja O.Matvevev	Norway SSR Arctic	N*	309.5	MA PB	Marstein Lt Portland Bill Lt	Norway Dorset	A,B*,C*,E*,I,K*,L*,M,N*,S* B*,D,E*,F*,G,H,I,J,K*,M,N*,P,S*,U,V
91.5	MR	Mersrags	Latvia	N <sup>s</sup>	310.0	:ER	Pt de Ver 11	N.France	B*,C*,E,H,J,P,S*,U,V
91.5	SU	South Rock LV	Co.Down	A,B*,C,D*,F,I,K*,L*,M,O,PS,V	310.0	P	Capo Sandalo Lt	Sardinia	R°
91.9	LT	La Isleta	Canaries	C.	310.3	GV	Goltur	Iceland	E,N*
91.9	NA	Punta Lantailla	Canaries	C*	310.5	80	Bokfjord Lt	Norway	C*,N*
92.0	MH	Mahon, Minorca	Balearic Is	R*,V*	310.5	SG	Spellands N Lt	Denmark	C,L*
92.0	SJ	Souter Lt	Sunderland	A.C.D.F.I.K*,L*,M.N*,O.P.S	311.0	GD	Girdle Ness Lt	NE.Scotland	
92.0	TO	Torungen Lt Pt St.Mathieu Lt	Norway France	B.C.D.E.F.G.H.L.I.K.T.W.W.S.L.I.A	311.0	NF LP	N.Foreland Lt Loop Hd Lt	Kent S.Ireland	B*,C*,D*,E*,F*,H,J,K*,M,N*,P,Q,S*,T,U,V
93.0	CP	St.Catherine's Lt	I.O.W.	B.D*.E*,F*,G,H,1*,J*,K*,N*,P,S,T,U,V	312.0	HO	Tennholmen Lt	Norway	L*.M*.N*
93.0	RN	Rhinns of Islay Lt	Is of Islay	ACIL*MO	312.0	OE.	Oostende	Belgium	C°.D.F°.K°.M.N°.O.P.S°.V
93.0	SY	Svinoy Lt	Norway	AC.T.	312.0	UH	Eckmuhl Lt	France	B*,C*
93.5	RO	Cabo Silleiro Lt	N.Spain	C*,R*	312.5	AK	Akmenrags	Latvia	C.
94.0	KU	Kullen High Lt	Sweden	C,1,K,N.	312.5	BK	Baltiysk	Russia	C.E.T.
94.0	PH BA	Cap d'Alprech #Black Hd Lt	France	A.B.C.D*.E*,F.G.H.I.J*,K*,M,N*,P.Q.S.T,V	312.5	CS	Mys Taran Lt	Russia France	CE. HN. TS.
94.5	MH	Mohni Lt	N.Ireland Estonia	C*,0	312.5	08	Calais Main Lt Doobskiy	Ukraine	C. C'E WAY
94.5	PA	Pairineem Lt	Estonia	C.	312.5	KA	Klaipeda Rear Lt	Lithuania	C. N.
94.5	PS	#Pt.Lynas Lt	Anglesey	CJ,O	312.5	LB	Liepaja	Latvia	C.
94.5	PT	#Souter Lt	Durham	A	312.5	SR	Skardsfjara	Iceland	C*,K*
94.5	UK	Sunk Lt V	Off Essex	8°,D°,E°,F°,K°,N°,P,Q,S,T,U,V	312.5	VS	Cabo Estay Lt	N.Spain	K*,M,N*,T
95.0	DV	Djupivogur	Icetand	C*	312.6	KB	Krautsand	Germany	F*
95.0	JA	Jaroslawiec Slatena in	Poland	C,'D,'','K,'T,'L,	313.0	HA	Halten Lt	Norway	C°,D°,L°,N°,S°
95.0 95.5	SN	Sletnes Lt La Corbiere Lt	Norway Jersey C.I.	C*,N* B*,N*,S,V	313.0 313.0	PA TY	Cabo de Palos Lt Tory Is Lt	S.Spain N.Ireland	B*,C*,D*,E*,F*,G*,I*,K*,N*,R*,V* A,C,I,L*,M
95.5	CR	Cap Couronne	France	C°,N°,R°	313.5	BR	Cap Bear Lt	S.France	B*,C*,E*,R*
95.5	RE	La Rochelle	France	C,N°	313.5	CM	Cromer Lt	Norfolk	B,D*,E*,F*,I,K*,L*,N*,P,Q,S*,T,U,V
96.0	BH	Blavandshuk Lt	Denmark	AC*,0*,1,1*,N*,P*	313.5	OG	Olands Sodra Grund	Sweden	C*
96.0	GR	Goeree Lt	Holland	N°.P.S	314.0	HK	Hekkingen Lt	Norway	l*
96.0	KN	Sirova Lt	Norway	B°C°E°L°S	314.0	PQ	Porquerolles	S.France	B°,CN°,R°
97.0 97.5	FG MA	Pt de Barfleur Lt Mantyluoto	France Finland	B,C°,D°,E°,F°,G,H,K°,J°,ٰ,M,N°,P,Q,S,T,U,V	314.0	VG SK	lle Vierge Lt Strandhofn	France iceland	A,B*,C,D*,E,F*,G,H,I,K*,L*,M*,N*,O*,P,Q*,S*,T,U,V C*,N*
97.5	PS PS	Cabo Penas Lt	N Spain	C.D.T.&S.Y.	314.5	TL	Punta D.Penna	Italy	B*,C*,K*,L*,M*
98.0	GX	lle de Groox	France	B.C.I.J.K.T. b2.n.A	315.5	ND	Nidden	Lithuania	C.
98.0	TA	Cabo Gata	S.Spain	N°	316.0	IN	Ingolfshofdhi Lt	loeiand	A*,B*,C*,D*,I*,L*,M*,N*
98.5	RR	Round is Lt	Is Sailly	A,B*,C,D*,E*,F*,G,H,I,J*,K*,L*,M,N*,O*,PR*,S,T,U,V	319.0	LEC	Stavanger	Norway	A.B*,C,D*,E*,F*,G,H,I,K*,L*,M,N*,O*,P,Q,S*,T,U,V*
98.5	SW	Skagen	Denmark	C	328.0	HB	Hoisteinborg	Greenland	N°
99.0	AD	Ameland Lt	Holiand W.France	AN',QS	331.0	FH	Frederikshab	Greenland	Ne Ne
99.0	BN	Les Baleines Tarifa	W.France S.Spain	C, N,	337.0 367.0	JV JV	Myggenaes Jakobshavn	Faeroe Is Greenland	A* C'
99.0	UN	Understen Lt	Sweden	[*	372.0	OZN	Prins Chris's Sund	Greenland	B*.C*.O.I*.K*.M*.N*.U
99.5	NP	Nash Pt Lt	S.Wales	B*,C,D,E,G,I,J*,M,N*,P,S*,T,U,V	381.0	AB	Akraberg	Faeroe Is	A*,B*,C*,D*,E*,F*,I,K*,M,N*,U*,V*
99.5	SK	Skomvaer Lt, Rost		C*,K*,L*	399.0	UP	Upernavik	Greenland	N°
99.5	VR	Utvaer Lt	Norway	A,C°,J*,L*,N°	404.0	NL	Nolso	Faeroe Is	A*,B*,C*,D*,E*,F*,I*,K*,M,N*,V*
99.5	VS	Vieste Lt	Italy	N*					
0.00	MZ	Mizen Head	S.Ireland	C,D°,1°,1°,N°,S	No				h 1 1
0.00	П	Cap d'Antifer Lt	N.France	B°,H,N°,V					bration stations.
00.5	DU	Dungeness Lt	Kent	D,E°,F°,G,H,I,J°,K°,N°,P,Q,S°,T,U,V					gged during darkness.
00.5	LA	Lista Pt de Creach	Norway France	A.B°.C°,1°,K°,L°,M°,N° B°,C,D,E°,F°,G,H,J,K°,L°,M,N°,P,S°,T,U,V	All	oth	er entries v	vere log	ged during daylight or at
1.0	CA								



## 32 page full colour Computer Equipment Catalogue

with the Winter 96/97 Cirkit Catalogue

#### The Winter 96/97 Edition brings you:

- Even further additions to the Computer section extending our range of PC components and accessories at unbeatable prices.
- WIN: a 28,800 Fax Modem in our easy to enter competition.
- 100's of new products including; Books, Connectors, Entertainment, Test Equipment and Tools.
- New Speakers, Mixers and In-Car Amplifiers in the Entertainment section.

- £25 worth discount vouchers.
- 248 Page main Catalogue, plus 32 Page full Colour Computer Catalogue, incorporating 24 Sections and over 4000 Products from some of the Worlds Finest Manufacturers.
- Available at WH Smith, John Menzies and most large newsagents, or directly from Cirkit.
- Get your copy today!







### kit Distribution

Park Lane · Broxbourne · Hertfordshire · EN10 7NQ Tel: 01992 448899 · Fax: 01992 471314 Email:mailorder@cirkit.co.uk

# Amateur ARC Radio Communications **TUE TO SAT**

We have been trading for over 13 years and pride ourselves on our "before and after" sales service. That is why we are still in business and customers come back time and again. Why compromise on quality, service and advice for the sake of saving a few pounds. Come to the experts - you know it makes sense

#### Tel: 01925 229881 Fax: 01925 229882

#### KENWOOD'S MASTERFUL R-5000



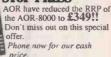
on, Kenwood's competition-

class R-5000 goes beyond meeting the demands of today's operators. It so the standard for the next generation of

Phone now for details.

SPECIAL CASH PRICE £925

#### STOP PRESS



New 500 channel ing 25MHz-

1.3GHz in 1000 continuous bands (25-550MHz and 760-1300MHz). Lots of features - phone for details RRP £310.00 Cash/Cheque

#### **BEARCAT UBC-220XLT**

Easy to use scanner with 200 memory channels. Includes 10 band coverage, automatic search, priority channel & selective scan delay.

Phone for our price! \$189.00



AR-3000A 100MHz-2036MHz

10AM-5PM

good things come in small packages", well the AOR-AR3000A proves it's true. £949 RRP.

£830 CASH/CHEQUE

## NOW IN STOCK IC-R8500



Proving to be a top seller, the ICR-8500 is not simply a scanner it is Cash/Cheque/Switch £1529 incl free AD-55 mains PSU.



AR-7030 If you are serious about shortwave listening, then this is the

Just read the reviews! CASH/SWITCH £729

IC-R10 NOW IN STOCK

latest handheld scanner from - a sure winner! The R-10 is the first handheld ever to boast a real-time bandscope function making it easy to locate busy frequencies and view the receiving frequency band conditions. £379

Ring for Cash/Cheque price!

Watson WSM-1900 antenna on micro magnetic

£29.95

R-5000

5th UK Scanning Directory £18.50 FREE P&P

Scanmaster QS-200 Mobile Holder £9.95 QS-300 Adjustable

desk holder £19.95

Scanmaster Base £39.95 Discone £49.95

#### SECONDHAND BARGAINS

IC-R7000 2 x IC-R71 Drake R-8E 2 x Yaesu FRG-9600 Yaesu FRG-100 Yaesu FRG-8800 Trio R-2000 MX-7000 2 x AR-2500 2 x Lowe HF-225 Trio R-1000 Trio R-600 Icom IC-R100 Realistic DX-160

C/W book and box £699 HF module... VGC from £600 As new ...... Excellent condition €650 from £350 Boxed VGC £375 + VHF converter £450 VHF converter C/W PSU. £325 £275 each from £350 £299 £250 ETEL.

The above is just a selection. Please phone for more details

#### INSTANT FINANCE AVAILABLE at low APR rates

ACCESS \* VISA \* SWITCH - ALWAYS WELCOME FREE PARKING AVAILABLE

38 Bridge Street, Earlestown, Newton-le-Willows. Merseyside WA12 9BA

# Long, Medium and Short Waves

or most purposes Universal Time Co-ordinated (UTC), as used by the international s.w. broadcasters, is the same as Greenwich Mean Time (GMT). At present GMT is indicated by clocks in the UK.

On March 30th UK clocks will be advanced by one hour to display British Summer Time (BST) but s.w. broadcast schedules and LM&S will continue to quote transmission times in UTC. To avoid confusion, place a clock by your receiver now and set it to UTC (=GMT). Do not alter it on the 30th.

#### Long Wave Reports

Note: I.w. & m.w. frequencies in kHz; s.w. in MHz; Time in UTC (=GMT).

Unless otherwise stated, all logs were compiled during December. A broadcast from Radiodiffusion-TV Morocco (RTM) via Azilal (800kW) on 207kHz was received at 2211UTC by Eddie McKeown in Newry, Co.Down. It was competing quite strongly with co-channel DLF via Munich (500kW) and rated SINPO 22222. By listening to it for about 15 minutes he was able to confirm the identity.

The Radiotelevisione Italiana (RAI) 10kW outlet at Caltanisseta, Italy on 189kHz was heard during some evenings - see chart. At 2044 on December 21, Fred Pallant (Storrington) logged it as 14333.

Over in Canada, Alan Roberts (Quebec) picked up a weak modulated carrier on 177kHz at 0100 on January 9. Six time pips were heard and then a man spoke in a language which sounded like German but Alan could not be sure because the signal rated only SIO131. It was probably DeutschlandRadio Berlin via Oranienburg (250kW), who still use that off-set frequency.

#### Medium Wave Reports

Some of the m.w. stations in E.Canada and E.USA were received in the UK after dark - see chart. Favourable conditions were noted on December 2, 3 & 7 by **Tony Stickells** in Thornton Heath. He spent part of December in Suevres, France but transatlantic signals were noticeably absent there WNRB in Boston, MA on 1510 was the only station positively identified.

Between 0135 and 0210 on the 8th, **Robert Connolly** (Kilkeel) logged CKVO on 710 as 22322; also WINS on 1010, WTOP on 1500 and WWRL on 1600 - they all rated 32322. During the early hours of the 8th & 9th Eric Duncan (St.Andrews) compiled an extensive log which included CFRB in Toronto on 1010, audible when Short Wave Magazine, March 1997

WINS faded out at 0030 and WHAS in Louisville, KY on 840, heard at 0128. Up in Shetland **John Sadler** (Scalloway) found reception good after sunrise on the 9th - at 0905 he logged WBBR on 1130 as SIO444. The conditions that morning surprised David Edwardson in Wallsend - at 0959 he logged WNRB on 1510 as 24542

During the second half of the month the conditions were often favourable, especially from the 19th to 21st and on the 31st. An extensive log was compiled by Paul Crankshaw (Troon), Many of the entries were heard around dawn or later! At 0900 on the 31st he listened to CJOB in Winnipeg, MB on 680, with a weather report (clear and -22C) and a news

Quite a few of the broadcasts from the Middle East and N.Africa reached the UK after dark - see chart. Unusual conditions were often present before dusk which enabled many European stations to be heard.

For some time now there have been reports of broadcasts in German on 1539 but no definite ident has been mentioned. Ted Harris (Manchester) has been using his knowledge of German to monitor them. He heard the ident ERF (Evangeliums Rundfunk) and 'das Zuhor radio', also an address was given, so he wrote to them. He has received a reply, which indicates that they (ERF) have been using the Mainflingen transmitter (700kW) since 1 April '96. Currently it is being operated at 350kW from 0400 until 2300UTC.

Ground waves from the new ILR Valleys Radio outlet on 1116 were picked up during daylight by Ronald Jefferies in Berkeley and Chris Ridley in Co.Sligo, Eire. Reports from other areas would be very welcome here.

#### Short Wave Reports

The propagation conditions in the 25MHz (11m) band are so unreliable that international broadcasters are unlikely to use it during 1997

Despite daily variations in propagation the 21MHz (13m) band is being used by a number of broadcasters. They include UAER Dubai 21.605 (Ar to Eur 0615-1030) rated 45454 at 0832 in Newry R.Australia via Darwin 21.725 (Eng to Asia 0630-1100) 35543 at 0832 in Wallsend; 54444 at 0939 by **Tom Winzor** in Plymouth & 35433 at 1007 by Darren Beasley in Bridgwater; R.Prague via Litomysl 21.705 (Eng to S.Asia, W.Africa 1000-1030) 33333 at 1000 by Chris Shorten in Norwich; UAER, Dubai 21.605 (Eng to Eur 1030-1055) 35333 at 1038 by Tim Allison in

#### Long Wave Chart

Freq (kHz)	Station	Country	Power (IdM)	Listner
153	Bechar	Algeria	1000	G*,I*
153	Donebach DLF	Germany	500	B,C°,D,E°,F,G°,H°,I,J,K
162	Allouis	France	2000	B,C,D,E,F,G,H,I,J,K,L*
171	Nador Medi-1	Morocco	2000	G.'I.'').'f.
171	B'shakovo etc	Russia	1200	B,C*,E,F,G,I,J*,K
171	Minsk	Belarus	1000	0
177	Oranienburg Polati	Germany Turkey	750 1200	B.C.,D.E.,EG.I.J.K.T.
180 183	Saarlouis	Germany	2000	B.C*.D.E.E.G.I.J.K
189	Caltanissetta	Italy	10	B*.G*.H*.J*
198	BBC R-4 via ?	UK	7	C,D,H,L°
198	Droitwich BBC	UK	500	B.E.F.I.J.K
207	Munich DLF	Germany	500	B,C*,D,E*,F,G,H*,I,J,K*
207	Azilal	Morocco	800	B*,D*,E*,G*,I*,J
216	Roumoules RMC	S.France	1400	B,C,D,E,F,G,H,I,J,K
225	Raszyn Resv	Poland	2	B,C°.D,E°.F,G°.H,I,J,K°
234	Beidweiler	Luxembourg	2000	B,C,D,E,E,G,H,I,J,K,L*
243	Kalundborg	Denmark	300	B,C.D,E,F,G,I,J,K
252	Tipaza	Algeria	1500	B.C°.F°.1°.J°
252	Atlantic 252	S.Ireland	500	A*,B,C*,D,E,F,G,H,I,J,K,L
261	Burg(R.Ropa)	Germany	200	B,C,D,F,G,I,J*,K
261	Taldom Moscow	Russia	2500	C*,I*
270	Topolna	Czech Rep	1500	B,C*,D,E,E,G,H,I,J,K*
279	Minsk	Belarus	500	B,C°,D,E°,F,G°,H,I°,J°,K°

Note: Entries marked \* were logged during darkness. All other entries were logged during daylight or all dawn/dusk.

Listeners:-(A) Tim Allison, Middlesbrough. (B) Paul Bowery, Burnham-on-Crouch. (C) Sheila Hughes, Morden. (D) Ronald Jefferies, Berkeley.

(E) Eddie McKeown, Newry, (F) George Millmore, Wootton, IoW. (G) Fred Pallant, Storrington. (H) Torn Smyth, Co.Fermanagh.

(I) Tony Stickells, Thornton Heath

(J) Tony Stickells, while in Suevres.

France.
(K) Phil Townsend, E.London.
(L) Thomas Williams, Truro.

Middlesbrough; RFI via Issoudun 21.620 (Fr to E.Africa 0800-1500?) 13341 at 1105 by Eric Shaw in Chester; BSKSA Saudi Arabia 21.495 (Ar [Holy Quran] to S.E.Asia 0900-1200) SIO344 at 1130 by Phil Townsend in E.London; REÉ via Noblejas 21.570 (Sp to S.America 1200-1800) 34343 at 1202 by John Eaton in Woking; RFI via Allouis? 21.580 (Fr to Africa? 0900?-1500?) 24322 at 1225 by Rhoderick
Illman in Oxted; BBC via Limassol, Cyprus 21.470 (Eng to E.Africa 1300-1700) 23322 at 1330 in Kilkeel; BBC via Ascension Is 21.660 (Eng to W/E/S.Africa 1100-1700) 34433 at 1545 by Stan Evans in Herstmonceux; WYFR via Okeechobee, USA 21.525 (Eng, Fr, Ger, Port to W.Africa 1600-2045) 45444 at 1632 by Michael Griffin in Ross-on-Wye.

The conditions also vary daily in the 17MHz (16m) band. During the morning R.Australia via Darwin 17.715 (Eng to Asia, Pacific 0200-0858) was SIO233 at 0738 in Woking; DW via Rwanda? 17.800 (Eng to Africa 0900-0950) 25433 at 0949 in Middlesbrough; V of Russia 17.860 (Eng [WS] to Asia) 55544 at 0955 in Herstmonceux; AIR via Bangalore 17.387 (Eng to Asia 1000-1100) 44333 at 1030 in Scalloway; R.Pakistan, Islamabad 17.900 (Eng to Eur 1100-1120) 35433 at 1107 in Bridgwater; BBC via Skelton, UK 17.640 (Eng to Eur 0700-1500) SIO333 at 1115 in E.London; R.Kuwait via Kabd 17.885 (Ar to Far East 0900-1505) 33333 at 1200 in Kilkeel.

After mid-day Africa No.1, Gabon 17.630 (Fr to W.Africa 0700-1600) was 33333 at 1239 in Oxted; UAER Abu Dhabi 17.760 (Ar to Far East 0900-1355) SIO433 at 1245 by Philip Rambaut in Macclesfield; RFI via Moyabi, Gabon 17.560 (Eng to M.East 1400-1500) 43333 at 1412 in Norwich; DW via Antigua, W.Indies 17.765 (Ger to S.America 1200-1700) 34233 at 1459 by Peter Pollard in Rugby; RAI via 17.780 (It [R.Uno] to America 1330?-1630? Sun) 34543 at 1501 in Wallsend; BBC via Ascension Is 17.830 (Eng to W/C.Africa 0730-2100) 34443 at

1600 in Chester; BBC via Antigua, W.Indies 17.840 (Eng to N/C.America 1400-1700) SIO222 at 1600 by Tom Smyth in Co.Fermanagh; WYFR via Okeechobee, USA 17.555 (Eng to Eur 1800-1955?) 44544 at 1622 in Ross-on-Wye; R.Nederlands via Bonaire 17.605 (Eng to S/E/W.Africa 1830-2025) 35312 at 2012 in Newry.

Rather more reliable conditions prevail in the 15MHz (19m) band. During the morning the Voice of Armenia, Yerevan 15.270 (Eng to Eur 0930-1000 Sun) rated 43443 at 0930 in Newry; AIR via ? 15.050 (Eng to NE.Asia 1000-1100) 33333 at 1000 by Bernard Curtis in Stalbridge; Voice of Malaysia, Kajang 15.295 (Mal to S.Asia 0830-1025) 33333 at 1000 in Scalloway; BBC via Masirah Is, Oman 15.310 (Eng to S.Asia 0300-0915, 1000-1500) 14332 at 1030 in Middlesbrough; R.Pakistan, Islamabad 15.470 (Eng to Eur 1100-1120) 54444 at 1105 in Norwich; BBC via Antigua, W.Indies 15.220 (Eng to C/S.America 1100-1400) 33433 at 1140 by Tony Hall in Freshwater Bay, IoW

After mid-day RCI via Sackville, Canada 15.425 (Fr to C.America 1300-1400) was 33333 at 1340 in Kilkeel; BBC via Cyprus 15.565 (Eng to Eur 0730-1500) 45434 at 1340 in Ross-on-Wye; BBC via Skelton, UK 15.575 (Eng to Eur, M.East, W.Asia 0600-1800) 34443 at 1502 in Woking; R.Japan via Moyabi, Gabon 15.355 (Eng/Jap to S.Africa 1500-1600) 23322 at 1537 by **Vera** Brindley in Woodhall Spa Channel Africa via Meyerton 15.240 (Eng to C/W Africa 1600-1700) 34444 at 1600 in Chester; WWCR Nashville, USA 15.685 (Eng to Eur 1100?-0000) 54433 at 1600 in Herstmonceux; China R.Int via Mali 15.130 (Eng to E/S.Africa 1600-1657) 25332 at 1630 in Bridgwater; WEWN Vandiver, USA 15.665 (Eng to Eur 1200-1756) 44333 at 1645 by Sheila Hughes in Morden; BBC via Ascension Is 15.400 (Eng to Africa 1430-2100) SIO344 at 1700 in E.London; VOA via Selebi-Phikwe, Botswana 15.445 (Eng to Africa

#### Medium Wave Chart

		(kW)	Listener	Freq (kHz)	Station	Country	(ANN)	Lietoner	Freq (kHz)	Station	Country	(kW)	Listener
Ain Beida	Germany Algeria	600/300	H*,I*,O*,P*	837 837	Nancy COPE via ?	France Spain	200	B,C,G,I,N°,O,P E*,G,H°,I*,O*,P°	1251 1260	R.Renascenca via ? Szczecin	Portugal Poland	10 160	P* .
orshavn	Faeroe Is.	100	B*,F*,Q H,I	846 855	Rome Berlin	Italy	540	G,I°,0°,P° H°,K°,0°	1260 1260	SER via ?	Spain UK	7 0.5	H°,I°,0°,P°
	Germany Spain	?	G,0°	855	RNE1 via ?	Germany Spain	100	G°.H°,I°,K°,O°,P°,Q	1269	Guildford (V) Neumunster(DLF)	Germany	600	O,P,Q B,G,H*,I,K,O,P*,
	Switzerland Belgium	500 150/50	B,O*,G,I,O*,P B,E,F*,G,H,I,K,O,P,Q	864 864	Santah Paris	Egypt France	500 300	1°,0°,P° B,E,G,H°,I,K,O,P	1269 1278	COPE via ? Strasbourg	Spain	? 300	0°.P° H°.I,O.P
Solt	Hungary	2000	0°,P*	864	Socuellamos(RNE1)	Spain	2	H*,K*,0*,P*	1278	Oublin/Cork(RTE2)	France Ireland (S)	10	A°,G,I,K,O,P°
Sidi Bennour Vitoria(EI)	Morocco Spain	600	B°,H°,I°,K°,0°,P°	873 873	Frankfurt(AFN) Zaragoza(SER)	Germany Spain	150	A,B,G*,H*,I*,O*,P* G*,H*,O*,P*	1287 1287	RFE via ? Lerida(SER)	Czech Rep. Spain	400	G,H*,O*,P*,Q
Les Trembles	Algeria	600	B*,G*,H*,I*,K*,O*,P*	873	Enniskillen(R.UI)	UK	1	M*	1296	Torento	Italy	5	P
	Germany Russia	200	B,D*,G,H,I,K,O*,P,Q G,Q	882 882	COPE via ? Washford(BBCWales)	Spain UK	100	H°,1°,0° B,G,1,K,O,P	1296 1296	Valencia(COPE) Orfordness(BBC)	Spain UK	10 500	B,G°,H°,I°,K°,0° B°,G°,H°,N°,0
Espoo	Finland	100	H	891	Algiers	Algeria	600/300	H°,I°,K°,0°,P°	1305	Genova	Italy	5	P*
	Spain Switzerland	300	G*,H,I*,K,P	891 891	Huisberg Vila Moura	Netherlands Portugal	20	B,G,H*,I,K,O O*	1305 1305	Rzeszow RNE5 via 7	Poland Spain	100	B*,H*,I* G,H*,I*,P*
Berlin	Germany	100	8*	900	Brno(CRo2)	Czech Rep	25	H*,I*	1314	R.Oue via ?	Italy	7	B*
	Ireland (S) Spain	500	B,D*,E,G,I,K,N,O*,P,Q H*,I*,O*	900	Milan COPE via ?	Italy Spain	600	G°,H°,O°,P,Q° H°,1°	1314	Kvitsoy	Norway	1200	A*,B,C,F*,G,H*,
Vidin	Bulgaria	100	B°	909	B'mans Pk(BBC5)	UK	140	B,D*,I,K,N,O,P	1323	Wbrunn (V.Russia)	Germany	1000/150	B,G,H°,K,N°,O,P
	Germany Latvia	500	G,H*,I,O*,Q	909	Clevedon(B8C5) Plesivec(Sloven'nR)	UK Slovenia	50	G G*,I*,O*,P*,Q*	1332 1341	Rome Lakihegy	Italy Hungary	300 300	G,H°,I,K°,0°,P° H°,I°,0°,P°
Braga	Portugal	10	G	918	Madrid(RJnt)	Spain	20	G°,H°,I°,0°,P°	1341	Lisnagarvey(BBC)	Ireland (N)	100	B.E.G.I,K.N,O,P
Barcelona(RNE5) Paris(FIP)	Spain France	50	B*,1*,0*,P* B,G,H*,I,K,O,P,Q	927 936	Wolvertem Bremen	Belgium Germany	300 100	B,G,H*,1,K,O,P B,D*,H*,1*,K,O*,Q*	1350 1350	Nancy/Nice Pecs	France Hungary	100	B,G°,H°,I,K,O,P,
Madrid(RNE1)	Spain	200	8",G"HI",K",O"P",Q"	936	Venezia	Italy	20	I°,0°,P°,Q°	1350	Cesvaine/Kuldiga	Latvia	50	i*
Gafsa Oumfries(BBCScot)	Tunisia UK	350	P* N.0*	936 945	RNE5 via ? Toulouse	Spain France	300	H*,0*,P* G*,H*,0*,P,Q*	1359 1368	Arganda (RNE-FS) Foxdale(Manx R)	Spain I.O.M.	600	B°,G,H°,K°,O°. E°,H°,N,O,P°
	Germany		B,F*,G,H,I,K,O*,P*,Q	954	Brno (CRo2)	Czech Rep.	200	B°,1°,0°,P°	1368	RAI via ?	Italy	?	P° ,N,U,P
Oujda-1	Morocco	100	1°,0°,P°	954	Madrid(CI)	Spain	20	1°,0°,P*	1377	Lille	France	300	B,G,H,I,K,O,P
Muge Lyon	Portugal France	100 300	6°,1°,0° 0°,P	963 963	Pori Tir Chonaill	Finland Ireland (S)	600 10	G,H°,1,K,O°,P° K°,N	1386 1386	Athens Bolshakovo	Greece Russia	50 2500	B°,G,H°,I°,K,
Sevilla(RNE5)	Spain	50	H*,I*,O*,P*	972	Hamburg(NDR)	Germany	300	B,G,H°,I°,K,0°,P					0°,P°,R°
	Tunisia Ireland (S)	10 100	P° B.D°,G,I,K,N,O°,Q	972 981	RNE1 via ? Alger	Spain Algeria	600/300	H*,0*,P* B*,G,H*,J*,K*,0*,P*	1395 1395	Lushnje(Tirana) TWR via Lushnje	Albania Albania	1000	B° G°.H°
Sebaa Aioun	Morocco	300	0°,P°	981	Trieste	Italy	10	ף. ט, א, ג, וו,ט, ס	1395	Lopic	Netherlands	120/40	B,G,H,I,O,P*
RNE1 via 7	Spain Relaium	10 80	1.0.b.	981 990	Coimbra	Portugal	10	0°	1404 1404	Brest	France	20	B,G,H*,I,K,O,P,C
Wavre RNE1 via ?	Belgium Spain	10	B,D*,G,H*,I,O,P,Q K*,O*,P*	990	Berlin Potenza	Germany	300	B,D*,H*,1*,0*,P*,Q* P*	1404	Sighet RNE5 via ?	Romania Spain	50	G'H.*'I.*'K.*'0.*'E
Barcelona(OCR)	Spain	50	H.l.	990	R.Bilbao(SER)	Spain	10	G,0°,P°	1422	Alger	Algeria	50/25	H*
Vigra Timisoara	Norway Romania	100 400	B,F°,G,H°,I°,O°	990 999	Redmoss(BBC) Torino	ltaly	20	H*,N,O O*.P*	1422	Heusweiler(OLF) Valmlera	Germany Latvia	1200/600 50	B*,C*,GH*,J*,KO,J O*,P*
Tunis-Ojedeida	Tunisia	600	B°,E°,H°,0°,P°	999	Madrid(COPE)	Spain	50	B°,G°,H°,K°,N,O°,P°,Q°	1431	Foggia	Italy	2	P•
Praha(Liblice) RNE1 via ?	Czech Spain	1500	B,D*,I,O*,P,Q G,H*,I*,K*,O*,P	1008	SER via ? Flevo(Hilv-5)	Canaries/Spa Holland	in ?	H*,K*,O*,P* B,G,H*,I,K,O,P,R	1431	Kopani Marnach(RTL)	Ukraine Luxembourg	500 1200	G° A°.B.C°.E°.G.H
	Spain	10	F,G*,O*,P*	1008	Aleksinac(B'grad-1)	Yugoslavia	400/200	p.	1770	(Viamachiarte)	Luxembourg		K",0",P",0",R,
	UK	500	B.D°.G.I.K.O.P.O	1017	Rheinsender(SWF)	Germany	600	B.D. GH. JKN.O. PO.	1440	Moscow via 7	Russia	?	b. 0.
Neubrandenburg(NOR) Napoli	Germany	250 120	B,H*,I,P* B,I*,O*,P	1017 1026	RNE5 via ? Hassi-Messaoud	Spain Algeria	7 5	H*,0*	1440	St.Petersburg(RFI)  Oamman	Russia Saudi Arabia	1600	B.*H.*O.
Madrid(RNE5)	Spain	20	B",G,H",1",K",0",P"	1026	Graz-Dobl	Austria	100	P•	1449	Squinzano	Italy	50	0°,P°
Wrexham(BBCWales) Tindouf	UK Algeria	2 5	B,D*,G,K,N,O	1026 1035	SER via ? RAI via ?	Spain Italy	?	H°.P°	1449 1458	Redmoss(BBC) Fllake	UK Albania	500	B*.G,H*,N,O*
	Germany	150	B,H*,O,P,Q	1035	Lisbon(Prog3)	Portugal	120	H*	1467	Monte Carlo(TWR)	Monaco	1000/400	A*,B,G,H*,I*,0
	Lithuania	500 135	B*,H*,O*,P*	1044	Dresden(MDR)	Germany	250	G.H*,I*,O*,P	1467	Bujanovac	Yugoslavia	1	B°.P°
Lisboa Barcelona(COPE)	Portugal Spain	10	0.P°	1053	SER via ? Zarogoza(COPE)	Spain Spain	10	G,I°,0°,P° H°.0°,P°	1476 1485	Dubai OCR via ?	Spain	1500	P+
	France	600	B,G,H°,0°,P	1053	Talk R.UK via ?	UK	?	D°,G,I,K,N,O,P	1485	SER via ?	Spain	?	G,K*.P*
	Holland Spain	120 500	B,D*,E,G,H*,I,K*,O,PQ B*,G,H*,I*,K*,O*,P*	1062 1062	Kalundborg R.Uno via ?	Denmark Italy	250	B, <b>G</b> ,H,I,O,P, <b>Q</b> G,O*,P*	1485	Carlisle(BBC) Clermont-Ferrand	UK France	20	K* 8*,F*,G,H*,I*,O*,
Kairouan	Tunisia	10	P*	1071	Brest	France	20	1	1494	St. Petersburg	Russia	1000	B°,E°,G°,H°,1°,
Avala(Beograd-1) Tortosa(RNE1)	Yugoslavia Spain	2000	B,H*,I*,O*,P*,Q	1071	Lille Riga	France Latvia	40 50	B,G,H*,O,P	1503	Stargard	Poland	300	K,O*,P*,Q*,R
	UK	150	D*,G,t,K,O,P,Q	1071	Bilbao(EI)	Spain	5	B*,G,H*,I*,O*,P	1503	RNE5 via 7	Spain	2	E*,K*,O*,P
	Germany	<b>5</b>	B*,C*,O*,G,H*,O*,Q*	1071	Talk Radio UK via ?	UK	?	K,0	1503	Beograd	Yugoslavia	10	B.
	Monaco Monaco	300	B	1080	Katowice SER via ?	Poland Spain	1500	H*,I*,O*,P G*,H*,I*,O,P*	1512	Wolvertem	Belgium	600	A*,B,C*,E*,G,H K,O*,P*,R*
	Morocco	740	P*,0	1089	Adrar	Algeria	5	P*		Jeddah	Saudi Arabia		0.
Slovensko 1 via ? Rennes 1	Slovak Rep. France	300	0° B,E,G,H°,I,K°,O,P	1089 1089	Krasnodar Talk Radio UK via ?	Russia UK	300	H* D*,G,I,K,N,O,P*	1521 1521	Kosice(Cizatice) Duba	Slovakia Saudi Arabia	2000	B*,H*,P*
	Germany	5	C°,0°	1098	Nitra(Jarok)	Slovakia	1500	8,G,H°,J°,K,O,P°	1521	R.Manresa(SER)	Spain	2	P*
Laayoune	Morocco '	600	I*,P°	1098	RNE5 via ?	Spain	?	1°,0°	1530	Vatican R	Italy	150/450	B",D",E",G,H",
Murcia(COPE) Langenberg	Spain Germany	5 200	D.	1107 1107	AFN via ? Rome (RAI)	Germany	10	A*,G,H*,N,O*,P*	1530	Penheira(VOA)	Sao Tome	100	K,O*,P*,Q,R* B*
Lisnagarvey(BBC4)	Ireland (N)	10	I,K,N	1107	Talk R.UK via ?	UK	7	G.I.O.P*	1539	Mainflingen(ERF)	Germany	350(700)	B°,D°,I,H°,O°,F
Norte Sfax	Portugal Tunisia	100	H*,P*	1116	Bari Pontevedra(SER)	Italy Spain	150	0°.P°	1539 1557	SER via ? Nice	Spain France	300	G.0° B°,G,O,Q°
Lots Rd,Ldn(BBC4)	UK	0.5	B,D*,G,I,O,P*	1125	La Louviere	Belgium	20	B,H*,I,O	1566	Samen	Switzerland	300	B,E,G,I*,K*,Q,R B,H*,I*,O*,P*,C
Cork(RTE1) RNE1 via?	Ireland (S)	10	G,H*,I,K,N*,O* C*,G*,H*,I*,K*,O*,P	1125	Deanovec RNE5 via ?	Croatia	100	B*,0*,P*	1575	Genova	Italy	50 <b>5</b>	B.H., I.O., P., C
Paris	Spain France	4	B,I,P	1125 1125	Llandrindod Wells	Spain UK	1	G ,r ,U ,F	1575 1575	SER via ? Villanueva(OCR)	Spain Spain	5	G,I*,K*,O*,P*
Poznan	Poland	300	B,H*,O*,P*,Q*	1134	COPE via ?	Spain	2 500/120	G",H",I",K,O",P"	1584	SER via ?	Spain	2	K*,0*,P*
Barcelona(RNE1) Flevo(Hilv2)	Spain Holland	500 400	C°.F,H°.I°,K°,0°,P°,Q B,C°.D°,E,G,H°.I,K	1134	Zadar(Croatian R) AFN via ?	Yugoslavia Germany	500/120	08°,G,H°,J°,O,P°,Q H°,O°,P°	1593 1602	Holzkirchen(VOA) SER via ?	Germany Spain	150	E".G",H",I",L",C
			O,P,Q,R	1143	Stuttgart(AFN)	Germany	10	G,I*	1602	Vitoria(EI)	Spain	10	C*,G,I*,K*,O*,F
Cadiz(RNE5) Braunschweig(DLF)	Spain Germany	10 800/200	8'D.'C'H.'1'0.'6'0.	1143 1143	Bolshakovo(Mayak) COPE via ?	Russia Spain	150	G*,H*,I*,O*,P*	1611	Vatican R	Italy	15	G,P*,Q*
Bilbao(EI)	Spain	5 2	H*,1,0*,P*	1152	RNE5 via ?	Spain	10	H*,J*,P*					
Redruth(BBC)	UK		I,N G,H*,I,K,O*,P,Q*	1161	Ain-Salah	Algeria	5	b. h. i. knub		ntries marked * were I			eown, Newry.
Sottens Bonn(WDR2)	Switzerland Germany	500	0°	1161 1179	Strasbourg(Fr-Int) Bacau	France Romania	200	B°,H°,1°,K,N,O,P B°	during (	farkness. All other enti	ries were (I)	George Mil	Imore, Wootton
Enniskillen(BBC)	Ireland (N)	1	N	1179	SER via ?	Spain	?	P*	logged dawn/d	during daylight or at usk.	(J) (K)	Clare Pinde Peter Pollar	r, while in Apple d, Rugby.
RNE1 via ? Leipzig(MDR)	Spain Germany	? 100	H*,I*,K*,O*,P D,G,H*,I*,K,O*,P,Q	1179	Solvesborg	Sweden	600	A*,B,F*,G,H*,I*, J*,K,O*,P*,R			(L)	Harry Richa	rds, Barton-on-H
Miramar(R.Porto)	Portugal	100	H°	1188	Kuurne	Belgium	5	B,H°,1°,0°,P	Listene	rs:- Allison, Middlesbroug			, Co.Sligo, Eire. Co.Fermanagh
Dammam Limoges	Saudi Arabia France	100 300	G,I*,O,P,Q*	1188	Reichenbach(MDR) Szolnok	Germany	135	B°,H°,O°	(B) Pau	I Bowery, Burnham-on	-Crouch. (0)	Tony Sticke	Ils, Thornton Hea
Lingen(NDR)	Germany	5	D.H.O.	1188 1188	Szolnok San Remo	Hungary	135	I*,O*,P*	(C) Joh	n Eaton, Woking.	(P)	Tony Sticke	lls, while in Sue
Sevilla(SER)	Spain	20	G*,1*,P*	1197	Munich(VOA)	Germany	300	B*,H*,O*	(F) She	Harris, Manchester. ila Hughes, Morden.		France. Phil Towns	end, E.London.
Londonderry(BBC) Munchen-Ismaning	Germany	300	N H*,K,O*,P,Q*	1197 1206	Virgin via ? Bordeaux	UK France	300	G,I,K,N,O,P*,Q B,H*,O,P	(F) Rho	derick Illman, Oxted.	(R)	Thomas Wi	Iliams, Truro.
Ajlun	Jordan	2000	1*	1206	Haifa	Israel	50	B*	(G) Ror	ald Jefferies, Berkeley	(S)	Iom Winzo	r, Plymouth.
RNE1 via ?	Spain	7	G°,H°,I°,0°,P°	1206	Wroclaw	Poland	200	H*,0*,P*					
Madrid(SER) Westerglen(BBCScot)	Spain UK	100	H°,K°,0°,P° B,C°,D°,G,I,K,N,	1215 1215	COPE via ? Virgin via ?	Spain UK	?	G,I,K,N,O,P*					34
			0,9,0,9	1224	Lelystad	Holland	50	B,G,H*,O*,P		-1800 [Sat/Su			
Toulouse Trieste	France	50 25	H* E*.0*.P*	1233	Liege	Belgium	5	B°,H°,0°,P°		in Rugby; RN			
Trieste	Italy Poland	300	E*,H*,I,O*,P*	1233 1233	Tanger Virgin via ?	Morocco	200	G,K,N,O,P°		ır 1630-2020)			
Warsaw	Spain	5	P* G,H*	1242	Marseille	France	150	B*,G,H*,O,P		via Woofferto			
S.Sebastian(EI)				1242	Virgin via ?	UK	7	G,K,O*	N.At	rica? 0730?-20	10071 SIO33	K at 18	uni in
	Germany Holland	100/5	B.H*.0	1251	Marcali	Hungary	500	G°,H°,0°,P°		clesfield; Afric			

#### Local Radio Chart

req kHz)	Station		e.m.r.p (kW)	Listener	Freq (kHz)	Station		e.m.r.p (kW)	Listener
558	Spectrum, London	1	0.80	A,E,F,G,J	1170	SCR, Portsmouth	1	0.50	B.F.J.K*
585	R.Solway	В	2.00	В	1170	Signal G,Stoke-on-T	-1	0.20	G
603	Cheltenham R.	1	0.10	B.E.F	1170	Swansea Snd, Swansea		0.58	A*
	InvictaSG,Litt'brne	1	0.10	A.F.J.L		1170AM, High Wycombe	1	0.25	A.J.L
	R.Bedfordshire(3CR)	В	0.20	A,C°,E,F,G,J,L	1242		1	0.32	A,D°,E,I,J,L
	R.Cornwall	В	2.00	B,F,I		loW Radio, Wootton	i	0.50	F
	R.Clwvd	В	2.00	B.F.L		Amber SGR, Bury StEd	i	0.76	A.B.E.G.J.L
	R.Comwall	В	0.50	B.F	1260			1.60	E.F
	Gemini AM, Exeter		0.34	B,E,F		Sabras Snd, Leicester	1	0.29	G
666	R.York	B	0.80	B,I		R. York	В	0.50	В
729	BBC Essex	В	0.20	A.C.D.F.G.J.L	1278			0.43	G
738	Hereford/Worcester	B	0.037	C,E,F,G,J,L		Radio XL, Birmingham		5.00	A,B,E,F,G,H°,I°,J
756	R.Cumbria	В	1.00	В	1305	Gt.Yks G, Barnsley	-1	0.15	В
756	R.Maldwyn, Powys		0.63	B.E.F.G	1305	Premier via?		0.50	A.B.F.J
765	BBC Essex	В	0.50	A.B.C.D.F.G.J	1305	Touch AM, Newport		0.20	E
	R.Kent	В	0.70	A.F.G.J.K.L		S.Coast R.Southwick	1	0.50	A.F.J
	R.Leeds	В	0.50	B	1323		В	0.63	E
774	3 Counties SG, Glos	ĭ	0.14	B.E.F.G	1332		ı	1.00	A,F,J
792	Chiltern SG.Bedford	1	0.27	A.E.F.G.J.L	1332			0.60	A.B.G
	R.Foyle	B	1.00	B,1	1332		В	0.30	E
801	R.Devon & Dorset	В	2.00	B.E.F.G.J*	1359		1	0.28	AJ
	Chiltern SG, Luton		0.20	A,G,L		CG 1359, Coventry	-1	0.27	G
828	Magic 828, Leeds	Li	0.12	В	1359	R.Solent	В	0.85	EH
828	2CR CG, Bournemouth	1	0.27	F,G	1359	Touch AM, Cardiff	1	0.20	E
837	R.Cumbria/Furness	В	1.50	В	1368	R.Lincolnshire	В	2.00	A,G
837	R.Leicester	В	0.45	A.B.C*,E.F.G.J	1368		В	0.50	A.C°.F.J.L
855	R.Devon & Dorset	В	1.00	F	1368		В	0.10	E,F
855	R.Lancashire	В	1.50	В	1377		1	2	G
					1413			0.50	
	R.Norfolk	В	1.50	A.J.L					A,B,I*,J
	Sunshine 855, Ludlow		0.15	A.C,E.G.J	1431			0.35	A.G.J.L
873		В	0.30	A.C.F.G.J	1431			0.14	C°,E.F.J
	Brunel CG, W.Wilts		0.18	B.E.F.J		R.Peterboro/Cambs	В	0.15	A.B.E.G
945	S.Coast R, Bexhill		0.75	A.F.J.K°	1458	R.Cumbria	В	0.50	В
945	Derby (Gem AM)		0.20	B.E.G	1458	R.Devon & Dorset	В	2.00	B.F
954	Gemini AM, Torquay		0.32	B,F	1458	1458 Lite AM Manch'	1	5.00	H
954		1	0.16	E.F.G.H	1458		1	50.00	A,E,F,H,J,K*
	Asian Sd, Manchester		2	B.G	1458		В	5.00	G
963			1.00	A.B.E.F.G.J.K	1476		i	0.50	A.B.E.F.H.I* J.K*
990	R.Devon & Dorset	В	1.00	B.E.F.H			В	1.00	
		5			1485				A°.E,H
	WABC, Wolverhampton	!	0.09	E,G	1485		В	1.20	B,I*
999		1	0.25	A,G,L		Southern Counties R	В	1.00	A,D°,E,F,J,L
999			0.80	B,H	1503		В	1.00	A°,B,C°,E,G,J,K°
999	R.Solent	B	1.00	A,E,F,J,L	1521	R.1521 Craigavon,NI	1	0.50	B,I
1017	WABC, Shrewsbury	1	0.70	B.C°,E,G,H°	1521	Fame 1521, Reigate	1	0.64	A,E,F,G,J,K*,L
	R.Cambridgeshire	В	0.50	A,E,G,J,L	1530	R.Essex	В	0.15	A,C°,F,J,L
	Downtown, Belfast		1.70	B.E.H.I		Gt,Yks G,Huddersf'd	I	0.74	BH°
026		B	1.00	F	1530		1	0.52	B,E,F,G,H*
	RTL Country 1035		1.00	A,B,E,F,G,H,I,J,K°		R.Bristol	В	5.00	E,H*
	N.Sound, Aberdeen	1	0.78	B.H	1548		1	97.50	A,F,G,H°,I°,J,K
		0							
1116		В	1.20	A.B,E,G,H,J,L	1548			4.40	B,H°
1116		В	0.50	B,F,J	1548			2.20	A°,H°
1116	Valleys R.		?	E,H	1557		B	0.25	В
1152	Amber, Norwich		0.83	A,H	1557	Mellow, Clacton	1	0.B	A,E,H
152	Clyde 2, Glasgow	1	3.06	H	1557	Northants CG	1	0.76	A°,G,H°
	LBC 1152		23.50	A.F.J.K*	1557		1	0.50	A°,EH°
1152		1	1.50	B		KCBC, Kettering	1	0.04	G "
			0.32	В			1	7	A,E,F,J
1152						London Turkish R	P	100	
1152		0	3.00	E.G	1584		B	1.00	C°,E,H°
1161		В	0.10	A,G.J,L	1584		В	0.50	8
1161	Brunel CG, Swindon	1	0.16	B,E,F	1584	Tay, Perth	1	0.21	H*
1161		В	1.00	A,F,J	1602	R.Kent	B	0.25	A,B,F,J,L
	Amber SGR, Ipswich	4	0.28	A	2.7				7

Note: Entries marked \* were logged during darkness. All other entries were logged during daylight or at dawn/dusk.

- Paul Bowery, Burnham-on-Crouch, Robert Connolly, Kilkeel. Sheila Hughes, Morden.

- Sheila Hughes, Morden.
  Rhoderick Illman, Oxted.
  Ronald Jefferies, Berkeley.
  George Millmore, Wootton, IoW.
  Peter Pollard, Rugby.
  Chris Ridley, Co.Sligo, Eire.
  Tom Smyth, Co.Fermanagh.
  Tony Stickells, Thornton Heath.
  Tony Stickells, while in Suevres, France.
  Phil Townsend, E.London.

Storrington.

In the 13MHz (22m) band R.Korea via Kimjae 13.670 (Eng to Eur 0800-0900) was 34443 at 0840 in Ross-on-Wye; SRI via Sottens? 13.685 (It, Eng, Fr, Ger, Port to Australasia 0830-1100) 45243 at 0900 in Newry; R. Australia via Darwin 13.605 (Eng, Chin to Asia 0900-1200) 33343 at 1021 in Middlesbrough; R.Austria Int via Moosbrunn 13.730 (Ger, Eng, Fr, Sp to Eur 0400-1800) 33333 at 1030 by **Thomas Williams** in Truro; UAER, 33333 at 1030 by **Thomas Williams** in Truro; UAER, Dubai 13.675 (Eng to Eur 1330-1355) 54544 at 1335 in Herstmonceux; UAER Abu Dhabi 13.665 (Eng to Eur 1300-1355) 54444 at 1349 in Plymouth; R.Nederlands via Flevo 13.700 (Eng to S.Asia, M.East 1330-1525) 32233 at 1352 by **Clare Pinder** in Appleby; R.Prague, Czech Rep 13.580 (Eng to Eur, E.Africa, N.America 1400-1427) 34433 at 1425 in Bridgwater; WHRI South Bend, USA 13.760 (Eng to E.USA, Eur 1500-2200) 34533 at 1523 in Woodhall Spa; R.Kuwait via Kabd 13.620 (Ar to Eur, N.America 0930-1605) \$10232 at 1531 in Woking: VOA N.America 0930-1605) SIO232 at 1531 in Woking; VOA via Selebi-Phikwe, Botswana 13.710 (Eng to Africa 1600-2230?) 43333 at 1740 in Stalbridge & 34232 at 2145 by Ron Damp in E.Worthing; SRI via Fr.Guiana 13.635 (Eng, Fr to Africa 2000-2100) 44444 at 2000 in Kilkeel; RCI via Sackville 13.650 (Fr, Eng to Eur, Africa 2000-2200) 24332 at 2010 in Oxted.

Good reception from some areas has been noted in the 11MHz (25m) band. Logged during the daytime were R.Georgia via Dusheti 11.910 (Eng, Ger to Eur 0830-0900), rated SIO333 at 0843 by Francis Hearne in N.Bristol; Slovak R.Int via Velke Kostolany 11.990 (Eng to Australia 0830-0857) 44444 at 0847 in Plymouth; FEBC Bocaue, Philippines 11.635 (Eng to Asia 0930-1100) 24232 at 1058 in Bridgwater; R.Australia via Darwin 11.660 (Eng to SE.Asia 1130-1300) 44444 at 1205 in Norwich; R.Jordan via Al Karanah 11.690 (Eng to W.Eur, E.USA 1200-1700) 44333 at 1232 in Middlesbrough;

Vatican R, Italy 11.625 (Eng to Asia, Pacific 1345-1400) SIO333 at 1345 in E.London; R.Finland via Pori 11.735 (Eng to N.America 1330-1400) 55555 at 1345 in Rosson-Wye; RCI via Sines, Portugal 11.915 (Eng, Fr to Eur, M.East, Africa 1430-1600) 22222 at 1430 in Truro; RCI via Skelton, UK 11.935 (Eng, Fr to Eur, M.East, Africa 1430-1600) 43433 at 1430 in Herstmonceux; R.Nederlands via Madagascar 12.090 (Eng to S.Asia 1530-1625) 24222 at 1544 in Newry; RCl via Sackville 11.855 (Eng to N/C.America 1300-1500) 32233 at 1455 in Stalbridge; RFI via ? 11.700 (Eng to Eur, M.East, Africa 1600-1700) SIO555 at 1600 in Co.Fermanagh.

Later, R.Nederlands via Meyerton, S.Africa 11.655 (Eng to Africa 1730-2025) was 44444 at 1755 in Rugby; Monitor R.via WSHB 11.550 (Eng to Eur 1800-1958) 24222 at 1815 in Woodhall Spa; R.Kuwait via Kabd 24222 at 1815 in Woodhall Spa; R.Kuwait via Kabd 11.990 (Eng to Eur, N.America 1800-2100) 33222 at 1925 in Morden; RCI via Sackville 11.945 (Fr, Eng to Eur, Africa 2000-2230) 34232 at 2010 in Oxted; AIR via Bangalore 11.620 (Eng, Hi to Eur 1745-2230) 44444 at 2108 in E.Worthing; VOA via Sao Tome 11.975 (Eng to Africa 1800-2230) 33222 at 2115 in Scalloway; RAE Argentina 11.710 (Sp 1900-2200) 35543 at 2152 in Wallsend; BBC via Ascension Is 11.835 (Eng to W.Africa 1930-2315) 34444 at 2215 in Chester; BBC via Ascension Is 11.750 (Eng to S.America 2000-0200) 33343 at 2347 in Woking; BBC via Kranji, Singapore 11.955 (Eng to S.Asia 0000-0300) 23322 at 0140 in Kilkeel; BBC via Cyprus 12.095 (Eng to M.East, E.Africa 0300-0500), noted as 'good' at 0400 by Bill Griffith (W.London) while in Doha, Qatar.

Some of the broadcasts in the **9MHz (31m)** band travel long distances to reach the UK. In the early morning R.New Zealand may be heard on 9.700. Their transmission to Pacific areas (Eng Mon-Fri 0816-1206, Sat/Sun 0758-1206) was rated 25222 at 0829 in Newry, 33333 at 0900 in Appleby, 33554 at 0955 in Plymouth and 32442 at 1200 in Bridgwater. R.Australia's broadcast to Pacific areas via Shepparton on 9.860 (Eng.

0600-1200) was 34343 at 0830 in Woking.

During the afternoon R.Norway Int, Oslo 9.590 (Norw [Eng Sun] to Eur 1300-1330) was 33333 at 1300 in Truro; Voice of Vietnam, Hanoi 9.840 (Eng to Far East 1330-1400) 54433 at 1340 in Herstmonceux; China R.Int 9.535 (Eng to Asia, America 1400-1455) 22222 at 1425 in Stalbridge; R.Austria Int via Moosbrunn 9.655 (Ger, Eng 1500-1600) SIO333 at 1530 in Macclesfield; Vatican R, Italy 9.940 (Eng to Asia 1550-1620) 33333 at 1551 in Woodhall Spa; R.Australia via Darwin 9.615 (Eng to Asia, Pacific 1500-1755) SIO333 at 1700 in E.London; Asia, Pacific 1500-1750 S10333 at 1700 in E.London; BBC via Kranji, Singapore 9.740 (Eng to S.E.Asia 0500-2200) 44333 at 1725 in Ross-on-Wye. In the evening, Africa No.1, Gabon 9.580 (Fr to C.Africa 0500-2300) was 24232 at 1807 in Storrington;

R.Nederlands via Madagascar 9.605 (Eng to S/E/W.Africa 1730-2025) 34333 at 1907 in Middlesbrough; WVHA via Scotts Corner, USA 9.930 (Eng to Eur, Africa 1900-2100?) 24333 at 1920 in Chester; Voice of Indonesia, Jakarta 9.525 (Eng to Eur 2000-2030) 34333 at 2021 in Oxted; VOA via Gloria, Portugal 9.760 (Eng to M.East 1700?-2200) 33323 at 2115 in Rugby; RCI via Sackville 9.805 (Fr, Eng to Eur, Africa 2000-2230) 23222 at 2128 in Thornton Heath; R.Nac del Paraguay 9.735 (Sp 0800-0400) 34443 at 2140 in Wallsend.

Later, R.Bulgaria, Sofia 9.700 (Eng to Eur? 2200-2230) was SIO444 at 2200 in Co.Fermanagh; VOFC Taiwan via WYFR USA 9.985 (Eng to Eur 2200-2300) 44444 at 2235 in Norwich; Voice of Greece, Athens 9.425 (Gr, Eng to Australia 2100-2250) 33222 at 2240 in Morden; Voice of Turkey, Ankara 9.560 (Eng to Asia, Pacific 2300-2358) SIO333 at 2337 in N.Bristol; HCJB Quito, Ecuador 9.745 (Eng to N.America 0030-0500) 33333 at 0120 in Kilkeel; BBC via Skelton, UK 9.410 (Eng to Eur, N/C.Africa 0300-2300), noted as 'good' at 0400 in Doha, Qatar.

Noted during the daytime in the **7MHz** (**41m**) band were R.Japan via Skelton, UK 7.230 (Eng to E.Eur 0700-0800) rated 44444 at 0700 in Appleby; WYFR via Okeechobee 7.355 (Eng to Eur, Africa 0600-0800) 32441 at 0730 in Chester; TWR Monte Carlo, Monaco 7.115 (Eng to Eur 0640-0820) SIO444 at 0800 in Co.Fermanagh; DW via Russia 7.390 (Chin to E.Asia) 23332 at 1030 in Oxted; R.Nederlands via Nauen 7.190 (Eng to Eur 1130-1325) 55354 at 1224 in Newry; DW via Wertachtal? 7.175 (Ger to Eur) 43444 at 1430 in Rugby; China R.Int 7.405 (Eng to W.USA 1400-1557) 43333 at 1450 in Norwich; R.Tirana, Albania 7.155 (Eng to Eur

#### Tropical Bands Chart

Freq (MHz)	Station	Country	UTC	DXer	Freq (MHz)	Station	Country	UTC	DXer
2.310	ABC Alice Springs	Australia	2004	G	4.828	ZBC R-4	Zimbabwe	2005	F,K,L,T
2.325	ABC Tennant Creek	Australia	1920	D,G	4.830	R.Tachira	Venezuela	2316	D,F,P
2.485	ABC Katherine	Australia	1930	D,G	4.832	R.Reloj	Costa Rica	0805	G,P
3.220	CPBS 1, Beijing	China	2111	Ĺ	4.835	R.Tezulutlan, Coban	Guatemala	0035	D
3.220	Channel Africa	S.Africa	0300	K	4.835	RTM Bamako	Mali	2005	B,D,F,I,K,L,P,R,S
3.220	R.Kara, Lome	Togo	2040	D	4.840	Heilongjiang, Harbin	China	1150	P
3.223	AIR Simla	India	1705	н,Р	4.840	AiR Bombay	India	1647	D,K,L,P
3.230	SABC Meyerton	S.Africa	0503	S	4.845	DRTM Nouakchott	Mauritania	2004	D,F,L,P
3.245	AIR Lucknow	India	1700		4.850	R.Yaounde	Cameroon	2100	D.F.I.K.P.S
3.255 3.270	BBC via Maseru SWABC 1, Namibia	Lesotho	2030	D.E.K.L.P.R D.L.P	4.850	AIR Kohima AIR Delhi	India	1347	D,P D,K
3.290	Namibian BC, Windhoek	S.W.Africa	2038 2038	D,K,L,P	4.860 4.865	PBS Lanzhou	tndia China	0040 2156	
3.300	R.Cultural		0630	U,K,L,P	4.865	L.V. del Cinaruco	Colombia	0045	B,D.I,L,P D
3.306	ZBC Prog 2	Guatemala Zimbabwe	2040	D,L,P	4.870			2028	B.D.K.P
3.315	AIR Bhopal	India	0106	B.D.P	4.875	R.Cotonou R.Roraima, Boa Vista	Benin Brazil	0410	D,K,L
3.316	SLBS Goderich	Sierra Leone	2104	B,E,L,P	4.879		Bangladesh	0045	D
3.320	Pyongyang	N.Korea	1615	P.E.L.F	4.880	R.Bangladesh AIR Lucknow	India	0045	D.P
3.320	SABC Meyerton	S.Africa	2025	D	4.885	R.Clube do Para	Brazil	2052	D.G.K.L.P
3.325	FRCN Lagos	Nigeria	2114	F,L,P	4.885	R.Difusora Acreana	Brazil	0025	
3.330	Christian Voice	Zambia	2125	P	4.885	KBC East Sce Nairobi		2020	D,K LP
3.335	CBS Taipei		2105	P	4.890	R.Port Moresby	Kenya		
3.340	R.Uganda, Kampala	Taiwan Uganda	2033	L.P	4 890	DRTS Dakar	New Guinea	2001 0345	G.L.T
3.345		India	0035		4.895		Senegal		K,P
3.345	AIR Jaipur AIR Jammu	India	1645	B.D P	4.895	R.IPB AM C'po Grande Voz del Rio Arauca	Brazil Colombia	2100	D,P
3.356	R.Botswana	Gabarone	2050	D.K.L.P.R	4.895	AIR Kurseong	India	2330 1455	D.P
3.365	GBC R-2	Ghana	2057	D,E,F,K,L,P	4.895	Pakistan BC	Pakistan	1408	G,P
3.365	AIR Delhi	India	1625	C.P	4.900	Haixia 2	China	1430	B.G.P
3.375	R.Nacional S.Gabriel	Brazil	2225	P.	4.905	R.Nat.N'djamena	Chad	2030	B,D,F,K,L,P,S,T
3.380	R.Chortis	Guatemala	0100	D	4.910	R.Zambia, Lusaka	Zambia	2006	B,L,P,T
3.395	ZBC Gweru	Zimbabwe	2245	D,P	4.915	R.Anhanguera	Braził	2114	D,G,L,P
3.900	Hulunbei'er, Hailar		1430	p,r	4.915	CDC 1 Agers		2121	D,I,K,L,P,T
3.915	BBC via Kranii	China Singapore	2059	G,K	4.920	GBC-1, Accra R.Quito, Quito	Ghana Ecuador	0545	B,G,P
3.925	NSB (R.Tampa)	Japan	0855	P	4.920	AIR Madras	India	0055	D.G.F
3.940	PBS Hubei Wuhan	China	2310	P	4.925	R.Mozambique, Maputo	Mozambique	2055	T
3.945	AIR Gorakhpur	India	1345	P	4.931	R.Internacional	Honduras	0120	K
3.950	Qinghai PBS, Xining	China	2315	D.P	4.935			2042	B.G.K.L.P.T
3.955	BBC via Skelton	England	2030		4.940	KBC Gen Sce Nairobi Haixia 1	Kenya China	2312	D.U.A.L.F.1
3.960	Xinjiang PBS, Urumqi		0030	C.D.E.F.K.Q.S	4.940				D.P
3.965	RFI Paris	China France	1730	B,D,P D,I,K,D,S	4.940	AIR Guwahati	India	1210	D
3.970					4.950	SLBC (Eng.Comm.Svce)	Sri Lanka	0050	
3.975	R.Korea via Skelton	England	1943 2040	A,K,M		R.Nacional, Mulvenos	Angola	2132	L,T H,L,P
3.985	R.Budapest	Hungary		A,D,F,I,K,M,S	4.950	AIR Jammu	India	1510	H,L,F
	Nexus, Milan	Italy	1645	J,0,S	4.950	VDA via Sao Tome	Sap Tome	2032	G.H,L,S
3.985 3.985	China R via SRI	Switzerland	2100	A,D,I,K,Q	4.955	R.Nac. de Colombia	Colombia	2310	D,K,P
3.300	SRI Beromunster	Switzerland	2050	D	4.960	Hanoi 2	Vietnam	1205	
3.990	Xinjiang BS, Urumqi	China	1410		4.970	PBS Xinjiang	China	1640	D,L,P
3 995	DW via Julich	Germany	2356 2044	D,F,K,S	4.970	AIR Shitlong	India	0055	P
3.995	DW via Meyerton	S.Africa		C,U	4.975	Fujian 1, Fuzhou	China	1420	
4.005	Vatican R.	Italu	2100	A.O.R.S	4.980	PBS Xinjiang, Urumqi	China	0100	D.P
4.035	Xizang PBS, Lhasa	Tibet	2320	K,P		Ecos del Torbes	Venezuela	2115	D.E.F.G.K.L.P
4.330	Xinjiang BS, Urumqi	China	0040	D,P	4.985	R.Brazil Central	Brazil	2320	D,K,L,P
4.460 4.500	CPBS 1, Beijing Xinjiang BS, Urumgi	China China	1435 0021		4.990 4.990	AIR Ext.Service	India	2029	K,P D,P,R
				C.D,K.P	5.005	FRCN Lagos	Nigeria		
4.725	R.Myanmar, Yangon	Burma	1430			R.Nacional, Bata	Eq.Guinea	1906	K,L,P
4.735 4.750	Xinjiang, Urumqi	China China	0020 0118	D,K,P D,K,P	5.005 5.009	R.Nepal, Kathmandu R.TV Malagasy	Nepal Madagascar	1415 1755	H,L,P H,L
1.755	Xizang BS, Lhasa R.Educ CP Grande			D,R,P	5.009				ח,נ
1.760	Yunnan PBS, Kunming	Brazil China	2335	D,P	5.010	Guangxi 2, Nanning	China	2320	D.K
			2305			AIR Thiru'puram	India		
1.760	ELWA Monrovia	Liberia	0332	K	5.020	PBS-Jiangxi Nanchang	China	2305	B,D,P
1.760	TWR Manzini	Swaziland	0300	K	5.020	La V du Sahel, Niamey	Niger	2100	B,D,F,K,L,P,R,T
1.765	R.Integracao	Brazil	0020	0.000	5.025	ABC Katherine	Australia	2138 2117	DATE
1.770	FRCN Kaduna	Nigeria	2027	B.C.D.E.G.	5.025	R.Parakou	Benin		D,K,L,P
775	AID Imphal	India	15.40	K,L,PR,S,T	5.025	R.Pakistan, Quetta	Pakistan	1300	H K,L
4.775	AIR Imphal	India	1540	D.N.P	5.025	R.Uganda, Kampala	Uganda Costo Pico	2059	
.775	RRI Jakarta	Indonesia	2000	D D ELL DO T	5.030	AWR Latin America	Costa Rica	1005	D.P P
1.777	R.Gabon, Libreville	Gabon	2205	B.D.F.I.L.P.S.T	5.035	R.Aparecida	Brazil	0510	
1.783	RTM Bamako	Mali Tanzania	2011	B,E,F,L,P	5.035	R.Bangui	C.Africa	2117	P
4.785	R.Tanzania	TOTIEGTIO	2010		5.040	PBS Fujian, Fuzhou	China	2300	
4.790	Azad Kashmir R.	Pakistan	1650	D,I,L,N,P	5.045	R.Cultura do Para	Brazil	0110	D
4.790	R.Atlantida	Peru	2255	1	5.047	R.Togo, Lome	Togo	2116	D,F,K,L,P,R
1.800	CPBS 2 Beijing	China	0035	B,D,P	5.050	Guangxi FBS, Nanning	China	2322	LP
1.800	AIR Hyderabad	India	1649	L,P	5.050	AIR Aizawl	India	0115	D
1.800	LNBS Lesotho	Maseru	1956	D.K.L,R,T	5.050	R.Tanzania	Tanzania	1903	B,K.L
4.805	R.Nac.Amazonas	Brazil	2206	B.D.L.P	5.055	RFD Cayenne(Matoury)	French Guiana	2115	D,L,P
4.815	R.Difusora, Londrina	Brazil	0035	D	5.060	PBS Xinjiang, Urumqi	China	0009	D,FI,P
1.815	R.diff TV Burkina	Duagadougou	2006	B,F,K,L,P,S,T	5.075	Caracol Bogata	Colombia	0105	D,K,P
	R.Botswana, Gaberone	Botswana	2131	B,S,T	5.090	Taiwan 2 Sce, Beijing	China	1410	P
4.820									
4.820 4.820	AIR Calcutta	India	0040	D	5.125	Taiwan 1 Sce, Beijing	China	1420	L,P
4.820 4.820 4.820 4.825	AIR Calcutta Xizang, Lhasa		0040 2315 0600	D I.P B	5.125 5.163	Taiwan 1 Sce, Beijing CPBS 2, Beijing	China China	1420	L,P P

- DXers:-(A) Tim Allison, Middlesbrough.
- Paul Bowery, Burnham-on-Crouch. Vera Brindley, Woodhall Spa. Robert Connolly, Kilkeel.

- (E) Ron Damp, Worthing. (F) John Eaton, Woking. (G) David Edwardson, Wallsend.
- Bill Griffith, while in Doha, Qatar.

- (I) (X) (X)
- Sheila Hughes, Morden. Rhoderick Illman, Oxted. Eddie McKeown, Newry. Fred Pallant, Storrington. Clare Pinder, while in Appleby. Peter Pollard, Rugby.
- (D) Alan Roberts, Quebec, Canada,

- John Slater, Scalloway. Tom Smyth, Co.Fermanagh. Tony Stickells, Thomton Heath Phil Townsend, E.London.
- Mahendra Vaghjee, Rose Hill, Mauritius. Thomas Williams, Truro.

1715-1730) SIO344 at 1715 in E.London.

In the evening, R.Thailand via Udon Thani 7.295 (Eng to Eur 1900-2000) was 33222 at 1920 in Morden; Israel R, Jerusalem 7.465 (Eng to in Morden; Israel H, Jerusalem 7,465 (Eng to Eur, N.America 2000-2030) 33333 at 2005 in Truro; DW via Sines 7.285 (Eng to Eur 2000-2050) 45343 at 2016 in Storrington; R. Bulgaria via Plovdiv 7.335 (Eng to Eur 2000-2100) 44434 at 2032 in Woodhall Spa; VOA via Selebi-Phikwe, Botswana 7.415 (Eng to Africa 1900-2230) 32222 at 2114 in E.Worthing; AlR via Aligarh? 7.410 (Hi, Eng to Eur 1745-2230) 43333 at 2124 in Plymouth at 2124 in Plymouth.

Later, the Voice of Russia 7.125 (Eng [WS]) was SIO444 at 2329 in N.Bristol; Monitor R.Int, via WSHB 7.510 (Eng to S.Europe, W.Africa 2300-2355) 34323 at 2344 in Middlesbrough; RFPI Costa Rica 7.385 (Eng 24hrs) 33443 at 0001 in Bridgwater; WRNO New Orleans, USA 7.355 (Eng to E.USA 2330?-0300) 34323 at 0012 in Woking; Monitor R.Int via WSHB 7.535 (Eng to

E.N.America 0000-0100) 44444 at 0054 in Rosson-Wye.

Many of the broadcasts in the 6MHz (49m) band are intended for listeners in Europe Among those noted were AWR via Slovakia 5.905 (Eng 0500-?), rated 44444 at 0530 in Newry; HCJB Quito 5.860 (Eng 0700-0900) 44444 at 0700 in Norwich; WEWN Vandiver 5.825 (Eng 2100-1000) 43444 at 0840 in Oxted; R.Vlaanderen Int, Belgium 6.035 (Eng 1000-1030 Mon-Sat) 54554 at 1015 in Bridgwater; R. Austria Int, via Moosbrunn 6.155 (Ger, Eng, Fr, Sp 0400-2300) 54444 at 1541 in Plymouth; R.Prague via Litomysl 5.835 (Eng 1800-1827) 54444 at 1800 in Morden; China R.Int 6.950 (Eng 2000-2157) SIO222 at 2000 in E.London; R.Pyongyang, Korea 6.576 (Eng, Fr 2000-2150, also to M.East, Africa) 34333 at 2028 in Woodhall Spa; Vatican R, Italy 5.882 (It, Esp, Fr, Eng, Sp, Port 2000-2158) 55445 at 2040 in Thornton Heath R.Austria Int 5.945 (Eng, Ger, Fr, Sp 1800-2300)

43333 at 2118 in E.Worthing; Monitor R.Int, via WSHB 5.835 (Eng 2000?-2200, also to USA) 33323 at 2120 in Rugby; R.Korea via 6.480 (Eng 2100-2200) 43433 at 2159 in Herstmonceux; VOFC Taiwan via WYFR? 5.810 (Eng 2200-2300) SIO444 at 2200 in Co.Fermanagh; R.Japan via Skelton, UK 6.180 (Eng, Jap 2300-0100) 32333 at 2300 in Appleby; WHRI South Bend, USA 5.745 (Eng 2200-0400) 34433 at 2315 in Chester. Some to other areas were also logged:

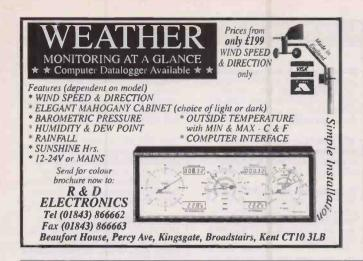
RCI via Sackville 5.960 (Eng, Fr to USA, Caribbean 2300-0100) was 32332 at 2339 in Woking; R.Nederlands via Ned.Antilles 6.165 (Eng to N.America 2330-0125) 33333 at 0032 in Middlesbrough; SRI via Schwarzenburg? 6.135 (Ger, Eng, Sp, Fr, It to N/C.America 0030-0315) 44544 at 0110 in Ross-on-Wye; R.Havana Cuba 6.000 (Eng to N.America 0100-0400) 32332 at 0110 in Kilkeel; BBC via Ascension Is 6.005 (Eng to W.Africa 0300-0730) noted as 'good' at 0400 in Doha, Qatar; BBC via Antigua 6.195 (Eng to C/S.America 1000-1400) 43333 at 1000 in Stalbridge.

#### Transatlantic DX Chart

Fren Station Location Time Mor

Freq (kHz)	Station	Location	Time (UTC)	DXer
		USA		
660	WFAN	New York, NY	0002	B.C.O
670	WMAQ			
		Chicago, IL	0802	В
680	WRKD	Boston, MA	0844	В
710	WDR	New York, NY	0004	В
770	WABC	New York, NY	0055	B,C,D
780	WBBN	Chicaago, IL	0837	В
820	WBAP	Fort Worth, TX	0759	В
840	WHAS	Louisville, KY	0128	B,C
850	WEEI	Boston, MA	2327	B,C,D,G
870	WW.F	New Drleans, LA	0500	B,D
880	WCBS	New York, NY	0600	B.C.D
010	WINS	New York, NY	0145	A,B.C.D,G
020	KDKA	Pittsburg, PA	0743	В
030	WBZ	Boston, MA	0110	C.D
1050	WEVD	New York, NY	2234	D
120	KMDX	St.Louis, MD	0815	В
130	KFAN	Minneapolis, MN	0905	В
130	WBBR	New York	0015	
				B.C.D.E.F.G
1170	WWVA	Wheeling, VA	2353	8
180	WHAM	Rochester, NY	1000	В
190	WDWD	Ft.Waine, IN	0800	В
380	WFCL	Clintonville, WI	0037	В
390	WXTC	Charleston, SC	0300	В
1410	WPOP	Hartford, CDN	0020	В
430	WENE	Endicott, NY	0906	В
1440	WLPZ	Portland, MA	0001	В
1450	WFPG	Atlantic City, NJ	0007	8
1500	WTDP	Washington, D.C.	0155	A,C,D,E,F,G
1510	WNRB	Boston, MA	0030	C,D,E,G
1520	WWKB	Buffalo, NY	0021	В
1560	WOEW	New York	0207	B,C,D
1590	WAKR	Akron, DH	0510	В
590	WARY	Warwick, RI	0000	В
1590	WSMN	Nashau, NH	2348	В
1600	WWRL	New York, NY	0210	A
1660	WJDM	Elizabeth, NJ	0009	В
		CANADA		
560	CHVD	Carbonear, NF	0215	B,C
580	CJFX	Antigonish, NS	0001	B,C,D
590	VDCM	St.John's, NF	0135	B,C,D
620	CKCM	Grand Falls, NF	0115	C
640	CBN	St.John's, NF	0800	В
650	CKGA	Gander, NF	0148	B,C,O
680	CJDB	Winnipeg, MB	0900	В.
680	CKXG	Grand Falls, NF		В
			0823	
700	CHSJ	St.John, NB	0817	В
710	CKV0	Clarenville, NF	0135	A
740	CHCM	Marystown, NF	0027	B,C
750	CBGY	Bonavista Bay, NF	1100	C
780	CFDR	Dartmouth, NS	0220	B.C
820	CHAM	Hamilton, DN	0827	В
850	CKVL	Montreal, PQ	2146	D
920	CJCH	Halifax, NS	0012	B,C,D
930	CJYO	St.John's, NF	2323	B,C,D,G
940	CBM			
		Montreal, PQ	2346	B,C,D
950	CHER	Sydney, NS	0045	C
950	CKNB	Cambellton, NB	2359	B,D
980	CBV	Quebec, PQ	0754	D
1010	CFRB	Toronto, DN	2338	C,D
1070	CBA	Moncton, NB	0000	8
1140	CBI	Sydney, NS	1007	В
200	CHRM	Matane, PQ	0032	В
1290		Victoriaville, PQ	0035	В
1380	CFDA	Victoriaville, Pis		

- (A) Robert Connolly, Kilkeel
- (B) Paul Crankshaw, Troon. (C) Eric Duncan, St. Andrew (D) David Edwardson, Walle
- Eric Duncan, St. Andrews.
  David Edwardson, Wallsend.
  Harry Richards, Barton upon Humber.
- John Slater, Scalloway Tony Stickells, Thornton Heath.





For ALL your AIRBAND needs. Scanners, Aerials, Accessories, Software etc and much more. If it's worth having - we sell it! Also exclusive suppliers of

A.C.A.R.S. Decoding & Analysis Software for 'Air Master' users.

Catalogue £1 from Flightdeck, Dept SW., 192 Wilmslow Rd, Heald Green, Cheadle, Cheshire SK8 3BH. 3 miles from M/C Airport. Tel: 0161-499 9350 Fax: 0161-499 9349 E-mail: 101543,661@compuserve

9.30am - 5.30pm Mon-Sat. Closed Weds

## **Attention Radio** Dealers!

Would you like to stock our best selling titles like the World Radio TV Handbook & Passport to World Band Radio? If the answer's ves then telephone Michael Hurst in the PW Book Store on (01202) 659930 for the best quantity discounts.

# Simba

Shenzi Simba 8

We are sometimes asked if our baluns are "magnetic". ALL baluns are "magnetic". It simply means that they contain coils of wire!

CHOOSE FROM OUR R	RANGE P&P
Simba 3 long wire balun	£19.95 + £1.50
Simba 4 T2FD type balun	£19.95 + £1.50
Simba 5 antenna isolator	£14.95 + £1.50
Simba 6 HF antenna splitter	£22.95 + £1.50
Simba 7 HF splitter/combiner	£24.95 + £1.50
Simba 8 as above to 2 receivers	£24.95 + £1.5
Simba 9 HF/VHF/UHF combiner	£23.95 + £1,5
Simba 10 as S9 splitter/combiner	£24.95 + £1.5
Simba 11 Airband splitter	£23.95 + £1.5

SAE for full details of all products





PO BOX 35 RICHMOND N. YORKS DL11 7YX

#### **CITY & GUILDS RADIO AMATEURS EXAM**

Pass your exam the easy way with an RRC home study course. For details write or phone:

THE RAPID RESULTS COLLEGE. Dept JV400, Tuition House, London SW19 4DS.

Tel: 0181 947 2211.



#### HARD TO FIND SPECIALISED AND UNUSUAL PC SOFTWARE

We have the largest range of specialised technical, scientific and rare programs for DOS and Windows in Europe, on CD ROM or Floppy disk. 1000s of programs in 250+ categories including Electronics, Radio, Audio, Maths, Chemistry, Music, Education, Engineering etc.
SEND STAMPED SAE FOR FREE PRINTED CATALOGUE OF 4000+ ITEMS

PDSL Dept SW, Winscombe House, Beacon Rd, Crowborough, Sussex TN6 1UL Tel: 01892 663298 Fax: 01892 667473

#### MS Windows Radio Related Software

MUFsight™ £25.00 + £2.50 P&P (if in UK) or £5.00 air-mail.

MINIMUF propagation prediction on colour-shaded orld maps

SWLlog™ £15.00 + £2.50 P&P (if in UK) or £5.00 air-mail. wave listeners logbook with wave audio

For details send an SAE to Simon Collings, Radio Communications Consultant, 46 St. Michaels Road, Cheltenham, Gloucestershire GL51 5RR. Tel/Fax: 01242 514429 (auto-switching).

E-mail: scollin@sapphire.win-uk.net. Website: http://www.ibmpcug.co.uk/~g4sgi/Visa, Access, Mastercard, Eurocard, Delta credit cards accepted.

#### NORTHERN SHORTWAVE CENTRE

BLACKDYKE RD, KINGSTOWN IND EST., CARLISLE, CUMBRIA CA3 OPJ

Phone/Fax: 01228 590011 David Brown G4KFN

New and used short wave receivers, scanning radios, amateur radio equipment and accessories plus books and magazines.

## JAYCEE ELECTRONICS LTD

20 Woodside Way, Glenrothes, Fife, Scotland KY7 5DF Tel: 01592 756962 (Day or Night) • Fax No. (01592) 610451 Open: Tuesday-Friday 9-5; Saturday 9-4

KENWOOD, YAESU & ICOM APPROVED DEALERS

A good stock of new and secondhand equipment always in stock

#### VALVES WANTED

KT88, £48, PX4, £50, PX25, £85, KT66, £35, KT77, £15

Must be W. European manufacture to achieve price. Any audio valve considered. Top prices paid, prompt decision and payment. \*We will always equal any genuine rival offer on the above valves\*. Please ask for our new Wanted List. Visitors strictly by appointment only please

Billington Export Ltd., Billingshurst, West Sussex RH14 9EZ. Tel: (01403) 784961 Fax: (01403) 783519

#### CQ...CQ! Call us on the "GOOD NEWS"

Every Sunday at 8am and 2pm on 3747kHz, sharing Christian fellowship over the air

CHRISTIAN NETS

For more information write to our Membership Secretary

51 ALMA ROAD, BRIXHAM, SOUTH DEVON TQ5 8QR



# TRADING POST

Please write dearly in BLOCK CAPITALS - up to a maximum of 30 words plus 12 words for your address, and send it together with your payment of £6.00 (£4.00 subscribers), to Zoë Crabb, Trading Past, Short Wave Magazine, Acrowsmith Court, Station Approach, Broadstone, Darset BH18 8PW.

If an order form is not provided due to space constraints, a form from a previous issue can be used as long as the cornerflash or Subscriber Number is attached as proof of purchase of the magazine.

Adverts appear on a first-come-first-served basis. If there is not enough space to feature a Trading Post ad in the issue you request it is automatically entered into the next one. All queries to Zoë (rabb on (01202) 659910.

We cannot accept advertisements from traders, or for equipment which is illegal to passes, use or which cannot be licensed in the UK.

#### For Sale

ACARS decoder, Lowe Airmaster V3.00, latest software, £70. Realistic scanner PRO-2039, 200ch with cellular, £90. Both as new. Graham, Bucks. Tel: (01844) 208411

AEA PK232 decoder with manuals, unmarked, and in excellent condition, boxed, £150. Tel: Basingstoke (01256) 473715

AKD2001 2m transceiver with Jaybeam base antenna, £120. AKD h.f. wavemeter, £38, plus carr. John, QTHR. Tel: 0191-416 2606 or (0378) 386843.

AOR AR2002 Scanner, excellent condition, boxed and complete, £185. Tel: Wilts (01725) 512635.

AOR AR2700 hand-held scanner, mint, boxed with carrying case and Watson regular gainer flexible antenna, £150 o.n.o. 1940s Ericsson headset and two No. 2 MkIII military Morse keys, offers please. Tel: Inverurie (01467) 625038 evenings.

AOR AR2800 wideband scanner, AOR AR2002 wideband scanner, both boxed in very good condition, £200 each or near offers. Tel: Reading (01734) 463449.

AOR AR8000 all-band scanner, as new, still boxed, with leather case, NiCads, charger and scanning directory, £250. Tel: Sutton Coldfield 0121-378 0815 evenings.

AR3000A (AOR)/Realistic PRO-2006, both mint condition, manuals and aerial included. Realistic boxed, both used very little, £650/£200. Tel: Yorkshire {0410}

Audio Technica AT-1220 12 channel audio mixer, own a piece of radio history, ex 'Laser 558' production studio mixer, may need a little attention, £225. Circuit schematics available. Martin Clarke, Essex Tel: 1171-510 (1402.

Bearcat 9000XLT, latest wide band base scanner, 25-1300GHz, £200. Yupiteru MVT7100, NiCads, leather case, £150. Yupiteru VT225, NiCads, £100. All boxed and as new. Tel: Oxford (01865) 749374.

Eddystone 358X, fully restored, only needs seeing, £100. Also some other doubles, Viz. EC10, 830/7, etc., please 'phone for further details. Tel: Surrey (01372) 454381 or (0374) 128170 anytime.

Eddystone S870 general coverage receiver (150kHz to 18MHz), valved 110/240V a.c./d.c., good working order, original owners manual, offers? Tel: Devon (01822) 612652.

Icom IC-R7100 h.f. wideband receiver, Icom approved h.f. conversion, CT17/RS232 interface, 1000 memories, multi-scan functions, etc., £750. AOR AR3000A Plus, full AOR modifications for use with SDU5000, etc., £650, boxed, leads, manuals, etc. Peter on (01803) 855544

Icom IC-R7100 v.h.f./u.h.f. receiver, p.s.u., mint, £850. Lowe HF-150, almost new, keypad, RS-232 interface, £225. Paul, Oxford. Tel: (01235) 850156.

Icom IC-T7E hand-held transceivers, 144-146 and 430-440MHz, charger, unmarked, excellent condition, boxed, manual, £150. Tel: Basingstoke (01256) 473715.

Icom R100 mobile receiver/scanner with s.s.b., 100kHz to 1800MHz and Diamond D505 mobile active aerial, 500kHz to 1500MHz, both boxed as new, with complete car mounting kit, instructions, etc., £390 (cost £650). Tel: Northants (01604) 832862.

JRC NRD-535 + Lowe mods, boxed, manual, ex. speaker, £800. Howes CTU9 a.t.u., £25. Tel: Leics (01530) 222840.

Kenwood R-5000 + v.h.f., excellent condition, £600. Icom ICR-71E, g.w.o., £400. Sony CRF-320 world zone 32-band s.s.b. classic radio, £350. Panasonic RF-B60 s.s.b., mint condition, £90. Panasonic DR29 world band s.s.b., digital, £140. Century 210 29-band digital general coverage, £140. Swap or sale. Tel: Middlesex 0181-813 9193.

Kenwood R-5000 with v.h.f. all-modes, in factory condition, £725. AR88, £135. Europa HF-225 with keypad and manual, £425. HF-225 with keypad, £330. Microreader 4:1, £100. Terry on (01249) 653735.

KW204TX, KW202RX with ant. tuner, manuals, £150 or exchange for NAVTEX RX or marine general coverage RX. Tel: Huddersfield (01484) 549249.

Linear amplifier, 2m 4CX-250B, internal p.s.u., 17 x 9 x 14in deep, good working order, nicely finished project, £200 o.n.o. Tel: Derby (01283) 537683.

Meteosat weather receiving system, see weather pictures from space as seen on TV, Timestep 2 metre dish, 2 channel dedicated receiver pre-amp, PROSATTII software and card and all cables, £550. Tel: (01209) 715387.

MLB r.f. systems magnetic longwire balun, new, in sealed package, £30 posted or exchange PC-Pakratt or Scancat software. Tel: Cornwall (01288) 361739.

Momentum data decoder MCL-1100 with latest synoptic upgrade, 9in monitor, a.c. power adapter, cables, manuals, under guarantee, new, cost £450, bargain at £325 o.n.o. As new condition. Tel: Warwicks (01926) 854556.

Momentum MCL1100 decoder unit with latest synoptic update, monitor, mains adapter, all leads, full instructions, all in mint condition, new cost, £460, only, £260. Tel: Blackpool area (01253) 727279.

Notebook computer, latest Mitac 4023 TFT screen windows 95, 586, 8Mb with software. Lowe Airmaster 3 ACARS decoder, AEA, FAXIII for FAX RTTY NAVTEX complete package, boxed with accessories, £700. Tel: 0xford (01865) 749374.

NRD-535 h.f. receiver, mint condition, original packaging and manual, control software and lead, £850 o.n.o. Tel: Malvern (01684) 576989

Shack Tidy, I've just got too many radios, they must go to make space! Lowe HF-250 - £460, Kenwood TH-42 70cm h/held - £145, Realistic PRO-2036 base scanner - £120, FL3 audio filter £80. Tel: (01202) 668689.

Sony ICF-2001D, this superb receiver is in new condition and boxed, £199, no offers at this price! Also Yaesu FRG-7, excellent condition, £90. Kevin, Gloucestershire. Tel: (01594) 842126 evenings.

Sony SW55, immaculate condition, hardly used, as new, boxed with manual and main power supply, £170. David, Worcs. Tel: (01386) 792183.

Vectronics VC-300D antenna tuner, 1.8-30MHz, 300W continuous, cross needle forward/reflected s.w.r. meter plus 21 segment bargraph, built-in dummy load, manual, unmarked, excellent condition, £90. Tel: Basingstoke (01256) 473715.

Yaesu FR-DX400 h.f. RX, (160-10m) plus FL-DX400 TX (80-10m), a.m., s.s.b., c.w., speaker and manual, complete and working, suitable starter rig for Novice or beginner, £110 o.n.o. G4FAA, QTHR. Tel: 0181-300 1894 evenings/weekends.

Yaesu FRG-100 receiver, 0-30MHz, f.m. fitted + p.s.u., boxed as new, £300. Racal Syncal 30 manpack TX/RX, 1.6-30MHz, built-in a.t.u., a.m., u.s.b., l.s.b., Racal longwire + Morse key, £220 o.n.o. Delta 1 934MHz transceiver, £50. Ten Tec a.t.u., 200W, £60. Tel: Derby (01332).739440.

Yaesu FRG-8800 with all manuals and MLB antenna, £400. FRG-9600 with 12V p.s.u., £300 (boxed). Yaesu RS-232, interface, £50 or free with both radios. Tel: (01236) 767471, E-mail: jim@dcs.gla.ac.uk for further details.

#### Wanted

Any info., manuals, etc., on SSR1 comms receivers made by RL Drake Company and any info., manuals on Vidor CN426 portable 4-valve receivers. Tel: Hampshire (01252) 515338 before 2pm or late evening.

Early wireless sets, crystal sets, horn speakers, valves, etc., particularly by Marconi, Ericsson, Sterling, Tingey, etc., serious collector with private museum, will pay well. Jim Taylor, Bournemouth. Tel: (01202) 510400.

Eddystone EB35, EB36, EC10 MkII, receivers must be in good condition and working order, urgently required. Jim McGowan, Essex. Tel: (01708) 340304.

Philips (AE3905) digital world (receiver), good condition, good price paid. It folds up, small and compact. Tel: (01753) 730579 (24hrs) answer machine or ask for Sunil Nathalal at (01753) 570736.

Sony AN-P1200 weather satellite antenna and frequency converter for a Sony CRF-V21 communications receiver. John, Solihull. Tel: (0976) 384020 or leave message.

Top prices paid for your German gear of WWII vintage. Looking for receivers, transmitters, accessories. Will collect. Lissok, Rue M. Poedts 9, B-1160 Brussels, Belgium. Tel: 00-322 6737115.

ORDER FORM	FOR SALE/WANTED/EXCHANGE maximum 30 words	
PLEASE WRITE IN BLOCK CAPITALS	FOR SALE/ WARIED/ EACHARDE MOXIMUM 30 WORDS	
I enclose Cheque/P.O. for £(£4.00/£6.00)		
Mode payable to PW Publishing Ltd.		
Nome		
Address		
· · · · · · · · · · · · · · · · · · ·		
Post (ode		
Credit Card Details O 🔼 O 🚾 O		
Card Number	(30)	
	(307)	
	CONTACT DETAILS maximum 12 words	
PLEASE INSERT THIS ADVERTISEMENT IN THE NEXT AVAILABLE ISSUE OF SHORT WAVE MAGAZINE		
Signature		
Expiry date of card		(12)
En will be charned unless Subs number is given		

SWM MARCH 97 TP

#### SUBSCRIPTION RATES enquire **SHORT WAVE MAGAZINE - 6 MONTHS** for ☐ £13.15 (UK) ☐ £16.00 (Europe) ☐ £17.00 (Rest of World Airsaver) ☐ £19.50 (Rest of World Airmail) rates **SHORT WAVE MAGAZINE - 1 YEAR** ☐ £25.00 (UK) ☐ £30.00 (Europe) □ £32.00 (Rest of World Airsaver) □ £37.00 (Rest of World Airmail) SPECIAL JOINT SUBSCRIPTION WITH **PRACTICAL WIRELESS (1 YEAR)** □ £45.00 (UK) ☐ £54.00 (Europe) ☐ £58.00 (Rest of World Airsaver) Please start my subscription with the . issue THREE YEAR SUBS OFFER ☐ £65.00 (UK only) ☐ 1996 'Bound Volume' £20.00 (UK only) BINDERS ☐ Please send me .... SWM Binder(s) @ £6.50 each. Postal charges: £1 for one, £2 for two or more (UK & overseas surface) ☐ Please send me .... copy(ies) of The UK Scanning Directory @ £18.50 inc P&P (UK only). ☐ Please send me the following books

# ORDER FORM

#### FOR ALL MAIL ORDER PURCHASES IN SHORT WAVE MAGAZINE

CREDIT CARD ORDERS TAKEN ON (01202) 659930 between the hours of 9.00am - 5.00pm. Outside these hours your order will be recorded on an answerphone

#### **FAX ORDERS TAKEN ON (01202) 659950**

Or please fill in the details ticking the relevant boxes, a photocopy will be acceptable to save you cutting your beloved copy!

To: PW Publishing Ltd., FREEPOST, Arrowsmith Court, Station Approach, Broadstone, Dorset BH18 8PW.

PAYMENT DETAILS
Name
Address
Postcode
Telephone No
The second secon
l enclose cheque/PO (Payable to PW Publishing Ltd.) £
Or
Charge to my Access/Visa Card the amount of
Card No.
Valid fromto
SignatureTel:
Jighature
Orders are normally despatched by return of post but please allow 28 days for delivery. Prices
correct at time of going to press. Please note: all payments must be made in Sterling.

CREDIT CARD ORDERS TAKEN ON (01202) 659930

# The UK Scanning \*\*\*\*\*\*\*\*\*\* \*\*\*\*\*\* Directory 5th Edition Over 42,500 VHF/UHF Frequencies

**FAX ORDERS TAKEN ON (01202) 659950** 

One of the most popular books in the SWM Book Store, The UK Scanning Directory covers everything from secret government frequencies to your local store detective. This edition has been completely revised and updated and covers 25MHz to 1.8GHz, including what is claimed to be the largest police frequency listing ever published.

If you own or use a scanner, this book is an essential adjunct to your scanner. The UK Scanning Directory costs £18.50 and, until 30 March 1997, post & packing is **FREE** for our UK readers.

To order your copy of this essential book please use the order form above or call the Credit Card Hotline on (01202) 659930

Postal charges.

Overseas: £2.00 per item.

**GRAND TOTAL** 

UK: £1 for one, £2 for two or more.

NEW FASTER NEXT DAY SERVICE (UK) (For orders received before noon) £4.00

£

\*\*\*\*

# BOOK STORE









#### **TO ORDER YOUR BOOKS:**

E-MAIL: bookstore@pwpub.demon.co.uk

TEL: (01202) 659930 (24 HOURS)

FAX: (01202) 659950 (24 HOURS)

OR USE THE ORDER FORM ON PAGE 87

### The books listed have been selected as being of special interest to our readers. They are supplied direct to your door. Many titles are overseas in origin.

LISTENING GUIDES		SATELLITE BOOK - A Complete Guide to Satellite TV Theory and Pract John Breeds
AIRBAND		SATELLITE EXPERIMENTER'S HANDBOOK 2nd Edition.  Martin Davidoff K2UBC.
AIR BAND RADIO HANDBOOK 6th Edition. David J. Smith.		
AIR TO GROUND RADIO FREQUENCIES. Ken Davies		SATEILITE PROJECTS HANDBOOK. L. Harris
URWAVES 96.		SATELLITE TELEVISION INSTALLATION GUIDE. 5th Edition. John Breeds
IRWAVES EUROPE.	124 pages. \$9.50.	SPACE RADIO HANDBOOK (RSGB). John Branegan GM74IHJ
CALLSIGN 97.	144 pages. £8.95	SATELLITE HACKERS HANDBOOK. Colin A. Grellis.
FLIGHT ROUTINGS 1996. Compiled by T.T. & S.J. Williams.		WEATHER REPORTS FROM RADIO SOURCES. Philip. C. Mitchell
NTERNATIONAL AIR BAND RADIO HANDBOOK. David J. Smith.		WEATHER SATELLITE HANDBOOK. 5th Edition. Dr Ralph E. Taggart WB8DQT
THE AIRBAND JARGON BOOK. Ron Swinburne.		WRTH SATELLITE BROADCASTING GUIDE. 1996 Edition. Bart Kuperus
THE POCKET UK AIRBAND FREQUENCY GUIDE. Ron Swinburne		
UNDERSTANDING ACARS	and page agree	SCANNING
Brd Edition. Aircraft Communications Addressing and Reporting System. Ed Flynn.	80 pages \$9.95	AN INTRODUCTION TO SCANNERS AND SCANNING BP311. I. D. Poole
WORLDWIDE AERONAUTICAL COMMUNICATIONS FREQUENCY DIRECT		SCANNER BUSTERS 2. D.C. Poole.
Ind Edition. Robert E. Evans. 260 pages. £19.95	0.0.	SCANNERS 2 INTERNATIONAL. Peter Rouse GUIDKD.
WORLDWIDE AERONAUTICAL HF RADIO HANDBOOK. Martyn R. Cooke.	124 nages, £6.95.	SCANNERS 3 PUTTING SCANNERS INTO PRACTICE.
The state of the s	minima pageo ao.	New Edition 4th Revision. Peter Rouse
BROADCAST		SCANNING SECRETS. Mark Francis.
A GUIDE TO THE WORLD'S RADIO STATIONS BP355. Peter Shore.	266 nages \$5.95	
GLOBAL RADIO GUIDE 1997 The Association of International Broadcasts		
RADIO LISTENERS GUIDE 1997. Clive Woodyear.		THE PROPERTY OF THE PARTY OF TH
CADIO LISTENZAS GOIDE 1777. CINC WOODINGAL.		AMATEUR RADIO
DATAMODES		
	62 magas 60.04	ANTENNAS & TRANSMISSION LINES
FAX & RTTY WEATHER REPORTS. Philip Mitchell		
GUIDE TO UTILITY STATIONS. 15th Edition. Joerg Klingenfuss		25 SIMPLE AMATEUR BAND AERIALS BP125. E. M. Noll. 25 SIMPLE INDOOR AND WINDOW AERIALS BP136. E. M. Noll.
	13/ 535.00	25 SIMPLE INDOOR AND WINDOW AERIALS BP130. E. M. Noll.
oerg Klingenfuss		
INTERNET RADIO GUIDE. 1st Edition, Joerg Klingenfuss		25 SIMPLE TROPICAL AND MW BAND AERIALS BP145. E. M. Noll.
WEATHER REPORTS FROM RADIO SOURCES. Philip Mitchell		ALL ABOUT VERTCAL ANTENNAS. W. I. Ort W6SAI & S. D. Cowan W2LX.
POCKET GUIDE TO RTTY AND FAX STATIONS. Bill laver.		ANTENNAS & TECHNIQUES FOR LOW BAND DXING (ARRL)
RADIO DATA CODE MANUAL. 15th Edition. Joerg Klingenfuss		ANTENNA IMPEDANCE MATCHING (ARRL). Wilfred N. Caron
INTERCEPTING NUMBERS STATIONS. Langley Pierce	96 pages. 29.95	ANTENNAS FOR LOW BAND DXING. John Devoldere ON4UN
DXTV		ANTENNAS FOR VHF AND UHF BP301. I. D. Poole.
		ARRL ANTENNA BOOK 17th Edition.
DXTV FOR BEGINNERS. Simon Hamer.		ARRL ANTENNA COMPENDIUM Volume One.
GUIDE TO DX-TV. Keith Hamer & Garry Smith.		ARRL ANTENNA COMPENDIUM Volume Two.
GUIDE TO WORLDWIDE TV TEST CARDS		ARRL ANTENNA COMPENDIUM Volume Three. Edited by Jerry Hall K1TD
THE ATV COMPENDIUM. Mike Wooding G6IQM	104 pages. \$4.00	ARRL ANTENNA COMPENDIUM Volume Four.
DECLERATE CHIPEC		BEAM ANTENNA HANDBOOK. W. 1. Orr W6SAI & S. D. Cowan W2LX.
FREQUENCY GUIDES		BUILD YOUR OWN SHORTWAVE ANTENNAS 2nd Edition. Andrew Yoder
1997 SUPER FREQUENCY LIST. ON CD-ROM. Joerg Klingenfuss.		CUBICAL QUAD ANTENNAS 3rd Edition. William Orr W6SAI and Stuart Cowan V
1997 SHORT WAVE FREQUENCY GUIDE. Joerg Klingenfuss		EXPERIMENTAL ANTENNA TOPICS BP278. H. C. Wright.
FERRELLS CONFIDENTIAL FREQUENCY LISTINGS 10th Edition	386 pages. £19.95	G-QRP CLUB ANTENNA HANDBOOK
PASSPORT TO WORLD BAND RADIO 1997.		Compiled and edited by P. Linsley G3PDL & T. Nicholson KA9WRL/GW0LNQ.
UK SCANNING DIRECTORY. 5th Edition.		HF ANTENNA COLLECTION (RSGB). Edited by Erwin David G4LQ1.
VHF-UHF SCANNING FREQUENCY GUIDE. Bill Laver	192 pages. £12.95	HF ANTENNAS FOR ALL LOCATIONS (RSGB). Les Moxon G6XN.
WEATHER REPORTS FROM RADIO SOURCES. Philip C. Mitchell.		MORE OUT OF THIN AIR (PWP).
WORLD RADIO TV HANDBOOK 1997	608 pages. £17.95	PRACTICAL ANTENNAS FOR NOVICES. John Heys G3BDQ.
		PRACTICAL ANTENNA HANDBOOK 2nd Edition. Joseph J. Carr.
<b>GENERAL</b>		PRACTICAL WIRE ANTENNAS RSGB. John Heys G3BDQ.
COMMUNICATIONS RECEIVERS PRINCIPLES & DESIGN.	.Ulrich Rohde. £17.95.	RADIO AMATEUR ANTENNA HANDBOOK. W. I. Ort W6SAI & S. D. Cowan W2LX
EAVESDROPPING ON THE BRITISH MILITARY. Michael Cannon		RECEIVING ANTENNA HANDBOOK Joe Carr. 1
THE COMPLETE SHORT WAVE LISTENER'S HANDBOOK 4th Edition		SPREAD SPECTRUM SOURCE BOOK (ARRL).
Hank Bennett, Harry Helms & David Hardy.	321 pages. £18.95	SIMPLE, LOW-COST WIRE ANTENNAS FOR RADIO AMATEURS.
SHORT WAVE COMMUNICATIONS. Peter Rouse GUIDKD.		W. I. Orr W6SAI & S. D. Cowan W2LX
		THE ANTENNA EXPERIMENTS GUIDE (RSGB) New Edition. Peter Dodd G3
		W1FB'S ANTENNA NOTEBOOK (ARRL). Doug DeMaw W1FB.
MARINE -		
MARINE SSB OPERATION. J. Michael Gale.	96 pages £11.95	BEGINNERS (Inc. RAE)
SCANNING THE MARINE BANDS. F. F. O'Brian		AMATEUR RADIO FOR BEGINNERS (RSGB). Victor Brand G3JNB.
SHORTWAVE MARITIME COMMUNICATIONS. B. E. Richardson.		AN INTRODUCTION TO AMATEUR RADIO BP257. 1, D. Poole.
SHIP TO SHORE RADIO FREQUENCIES. Ken Davies.		AN INTRODUCTION TO THE ELECTROMAGNETIC WAVE BP315.
SIMPLE GPS NAVIGATION. Mik Chinery.	90 pages. 29.95	F. A. Wilson.
		ETI BOOK OF ELECTRONICS. Dave Bradshaw.
SATELLITE		HOW TO PASS THE RADIO AMATEURS' EXAMINATION (RSGB)
		Clive Smith G4FZH and George Benbow G3HB.
AN INTRODUCTION TO AMATEUR COMMUNICATIONS SATELLITES	400	PRACTICAL RECEIVERS FOR BEGINNERS (RSGB) John Case GW4HWR
BP290. A. Pickard.	102 pages. \$3.95	THE NOVICE RADIO AMATEURS EXAMINATION HANDBOOK (BP375)
AN INTRODUCTION TO SATELLITE COMMUNICATIONS BP326.		lan Poole G3YWX.
F. A. Wilson	230 pages. £5.95	THE RADIO AMATEURS' QUESTION & ANSWER REFERENCE MANUAL.
ARRL SATELLITE ANTHOLOGY 4th Edition		Fifth EditionRay I
NEWNES GUIDE TO SATELLITE TV. Derek Stephenson,		RAE MANUAL (RSGB). G.L.Benbow G3HB.
	220 pages. £12.99	RAE REVISION NOTES (RSGB). G.L.Benbow G3HB.

SATELLITE BOOK - A Complete Guide to Satellite TV Theory and Prac	tice
John Breeds.	280 pages. £32.00
SATELLITE EXPERIMENTER'S HANDBOOK 2nd Edition.	
Martin Davidoff K2UBC.	313 pages. £14.50
SATELLITE PROJECTS HANDBOOK. L. Harris SATELLITE TELEVISION. A layman's guide. Peter Pearson.	174 pages. £14.99 73 pages. £1.00
SATELLITE TELEVISION INSTALLATION GUIDE. 5th Edition. John Breeds	76 pages. £15.00
SPACE RADIO HANDBOOK (RSGB). John Branegan GM74IHJ	242 pages. £12.50
SATELLITE HACKERS HANDBOOK. Colin A. Grellis.	120 pages. £18.75
WEATHER REPORTS FROM RADIO SOURCES. Philip. C. Mitchell	32 pages. £6.00
WEATHER SATELLITE HANDBOOK. 5th Edition. Dr Ralph E. Taggart WB8DQT	192 pages. £15.50
WRTH SATELLITE BROADCASTING GUIDE. 1996 Edition. Bart Kuperus	366 pages. £17.95
SCANNING	
AN INTRODUCTION TO SCANNERS AND SCANNING BP311. I. D. Poole	152 pages. \$4.95
SCANNER BUSTERS 2. D.C. Poole.	
SCANNERS 2 INTERNATIONAL. Peter Rouse GUIDKD.	261 pages. £9.95
SCANNERS 3 PUTTING SCANNERS INTO PRACTICE.	
New Edition 4th Revision. Peter Rouse.	271 pages. \$9.95
SCANNING SECRETS. Mark Francis.	280 pages. £16.95

AMATEUR RADIO	
ANTENNAS & TRANSMISSION LINES	
25 SIMPLE AMATEUR BAND AERIALS BP125. E. M. Noll.	63 pages, £1.9
25 SIMPLE INDOOR AND WINDOW AERIALS BP136. E. M. Noll.	50 pages. £1.7
25 SIMPLE SHORT WAVE BROADCAST BAND AERIALS BP132. E. M. Noll.	
25 SIMPLE TROPICAL AND MW BAND AERIALS BP145. E. M. Noll.	54 pages. \$1.7
ALL ABOUT VERTCAL ANTENNAS, W. I, OFT W6SAI & S. D. COWAN W2LX.	
NTENNAS & TECHNIQUES FOR LOW BAND DXING (ARRL)	
NTENNA IMPEDANCE MATCHING (ARRL). Wilfred N. Caron	195 pages. £14.50
NTENNAS FOR LOW BAND DXING. John Devoldere ON4UN	£15.50
INTENNAS FOR VHF AND UHF BP301. I. D. Poole.	104 pages. \$4.9
RRL ANTENNA BOOK 17th Edition.	
RRL ANTENNA COMPENDIUM Volume One.	175 pages. £10.0
ARRL ANTENNA COMPENDIUM Volume Two.	208 pages. £10.0
IRRL ANTENNA COMPENDIUM Volume Three. Edited by Jerry Hall KITD	236 pages. & 12.5
ARRL ANTENNA COMPENDIUM Volume Four.	204 pages. £15.5
BEAM ANTENNA HANDBOOK. W. 1. Orr W6SAI & S. D. Cowan W2LX.	
BUILD YOUR OWN SHORTWAVE ANTENNAS 2nd Edition. Andrew Yoder	208 pages. £15.9
CUBICAL QUAD ANTENNAS 3rd Edition. William Orr W6SAI and Stuart Cowan V	
EXPERIMENTAL ANTENNA TOPICS BP278. H. C. Wright	70 pages. \$3.50
Compiled and edited by P. Linsley G3PDL & T. Nicholson KA9WRL/GW0LNQ.	155 pages. £7.25
HF ANTENNA COLLECTION (RSGB). Edited by Erwin David G4LQ1.	233 pages. £10.9
HF ANTENNAS FOR ALL LOCATIONS (RSGB). Les Moxon G6XN.	322 pages. £14.6
MORE OUT OF THIN AIR (PWP).	112 pages. \$6.9
PRACTICAL ANTENNAS FOR NOVICES. John Heys G3BDQ.	52 pages. \$6.3
PRACTICAL ANTENNA HANDBOOK 2nd Edition. Joseph J. Carr	437 pages. £25.9
PRACTICAL WIRE ANTENNAS RSGB. John Heys G3BDQ.	
RADIO AMATEUR ANTENNA HANDBOOK. W. I. Ort W6SAI & S. D. Cowan W2LX	
RECEIVING ANTENNA HANDBOOK Joe Carr. 1	
SPREAD SPECTRUM SOURCE BOOK (ARRL).	384 pages. £15.9
SIMPLE, LOW-COST WIRE ANTENNAS FOR RADIO AMATEURS.	
V. I. Orr W6SAI & S. D. Cowan W2LX.	
THE ANTENNA EXPERIMENTS GUIDE (RSGB) New Edition. Peter Dodd G	
W1FB'S ANTENNA NOTEBOOK (ARRL). Doug DeMaw W1FB.	123 pages. £7.5
BEGINNERS (Inc. RAE)	
AMATEUR RADIO FOR BEGINNERS (RSGB). Victor Brand G3JNB.	
AN INTRODUCTION TO AMATEUR RADIO BP257. 1, D. Poole	150 pages. £3.50
AN INTRODUCTION TO THE ELECTROMAGNETIC WAVE BP3 15.	
A. Wilson.	
ETT BOOK OF ELECTRONICS. Dave Bradshaw.	208 pages. \$10.9
HOW TO PASS THE RADIO AMATEURS' EXAMINATION (RSGB)	
Clare to CAPTILL A Company Deals COMP	00 00000 00 70

.88 pages. \$8.75

.165 pages. £12.00 150 pages. £4.95

..127 pages. \$8.75

...92 pages. £5.25

..Ray Petri GOOAT. £13.95

REVISION QUESTIONS FOR THE NOVICE RAE (RSGB). Esde Tyler GOAF THE NOVICE LICENCE STUDENT'S NOTEBOOK. John Case GW4HWR HORTWAVE RADIO LISTENING FOR BEGINNERS.	124 pages. \$6.50
nita Louise McCormick KA8KGI. RAINING FOR THE NOVICE LICENCE A MANUAL FOR THE INSTRUCTOR (R.	SGB)
ohn Case GW4HWR. VIFB'S HELP FOR NEW HAMS (ARRL). Doug DeMaw W1FB.	
CALLBOOKS MATEUR RADIO CALL BOOK AND INFORMATION DIRECTORY (RS	CR)
997 Edition.	579 nages 313 50
NTERNATIONAL CALLBOOK 1997 Edition	£20.95
OINT CD/ROM (INT. & N.AMER.). 1997 Edition.	
ORTH AMERICAN CALLBOOK. 1997 Edition	
COMPUTING  CCESS 95 ONE STEP AT A TIME BP408  N INTRODUCTION TO COMPUTER COMMUNICATIONS BP177.  A. Penfold. T.	
. A. PETHOID. IOW TO EXPAND, MODERNISE AND REPAIR PCs AND COMPATIBL	2 pages. \$2.95 ES BP271
A. Penfold	
NTERFACING PCs AND COMPATIBLES BP272. R. A. Penfold.	
IS-OFFICE ONE STEP AT A TIME (BP402)	
IS WORD 95 EXPLAINED BP406	175 pages. £6.99
IS WORKS FOR WINDOWS 95 EXPLAINED BP405	
IEWNES COMPUTER ENGINEER'S POCKET BOOK Third Edition.	
lichael Tooley	
Cs MADE EASY. Second Edition. James L.Turley.	
THE INTERNET AND WORLD WIDE WEB EXPLAINED. J. Shelley.	
VINDOWS 95 EXPLAINED (BP400).	
EMC	
NTERFERENCE HANDBOOK. William R. Nelson WA6FQG.	250 nages £9.50
THE RADIO AMATEUR'S GUIDE TO EMC (RSGB). Robin Page-Jones G3JV	
	1-900 401/
HISTORICAL	
934 OFFICIAL SHORT WAVE RADIO MANUAL. Edited by Hugo Gernsback	
XPERIMENTAL TELEVISION (1932)	
OLD TIME RADIOS RESTORATION & REPAIR. J. Carr.	
ECRETS OF HOMEBUILT REGENERATIVE RECEIVERS (Rockey)	
THOSE GREAT OLD HANDBOOK RECEIVERS (1929 + 1934)	
THE BRIGHT SPARKS OF WIRELESS (RSGB). G. R. Jessep G6JP	307 2/20
VORLD AT THEIR FINGERTIPS (RSGB). VISION BY RADIO (1925) (Jenkin)	
131011 B1 RADIO (1723) ((enall)	140 pages. a/.0)
MAPS AND LOG BOOKS MATEUR RADIO LOGBOOK (RSGB). IORTH ATLANTIC ROUTE CHART. DITH LOCATOR MAP OF EUROPE. RADIO AMATEURS MAP OF THE WORLD. RECEIVING STATION LOG BOOK (RSGB).	740 x 520mm. \$8.50 1080 x 680mm. \$6.50 980 x 680mm. \$6.50
MICROWAVES  IN INTRODUCTION TO MICROWAVES (BP312).  IRRL UHF/MICROWAVE EXPERIMENTER'S MANUAL Various Authors.  IRRL UHF/MICROWAVES PROJECT MANUAL  RSGB MICROWAVE HANDBOOK VOLS 1, 2, 3	
OPERATING AND HANDBOOKS	
MATEUR RADIO OPERATING MANUAL (RSGB). Ray Eckersley G4FTJ IRRL HANDBOOK FOR RADIO AMATEURS 1997 (ARRL). COMPLETE DX'ER. Bob Locher.	
MATEUR RADIO OPERATING MANUAL (RSGB). Ray Eckersley G4FTJ LRRL HANDBOOK FOR RADIO AMATEURS 1997 (ARRL). COMPLETE DX'ER. Bob Locher	
MATEUR RADIO OPERATING MANUAL (RSGB). Ray Eckersley G4FTJ LRRL HANDBOOK FOR RADIO AMATEURS 1997 (ARRL). COMPLETE DX'ER. Bob Locher. HINTS AND KINKS FOR THE RADIO AMATEUR. Idited by Charles L. Hutchinson and David Newkirk.	
MATEUR RADIO OPERATING MANUAL (RSGB). Ray Eckersley G4FTJ	
MATEUR RADIO OPERATING MANUAL (RSGB). Ray Eckersley G4FTJ	
MATEUR RADIO OPERATING MANUAL (RSGB). Ray Eckersley G4FT]  URRL HANDBOOK FOR RADIO AMATEURS 1997 (ARRL).  COMPLETE DX'ER. Bob Locher.  HINTS AND KINKS FOR THE RADIO AMATEUR.  Clauded by Charles L. Hutchinson and David Newkirk.  CADIO COMMUNICATION HANDBOOK (RSGB).  CHETTING UP AN AMATEUR RADIO STATION BP300. 1. D. Poole.  PACKET  PRACTICAL GUIDE TO PACKET OPERATION IN THE UK.	
MATEUR RADIO OPERATING MANUAL (RSGB). Ray Eckersley G4FT]	
MATEUR RADIO OPERATING MANUAL (RSGB). Ray Eckersley G4FT]  RRL HANDBOOK FOR RADIO AMATEURS 1997 (ARRL).  COMPLETE DX'ER. Bob Locher.  HINTS AND KINKS FOR THE RADIO AMATEUR.  Idited by Charles L. Hutchinson and David Newkirk.  ADIO COMMUNICATION HANDBOOK (RSGB).  th Edition. Dick Biddulph G8PDS.  ETTING UP AN AMATEUR RADIO STATION BP300. I. D. Poole.  PACKET  PRACTICAL GUIDE TO PACKET OPERATION IN THE UK.  Idike Mansfield G6AWD NEW EDITION.  PACKET RADIO PRIMER (RSGB). Dave Comber G8UYZ & Martyn Corft G8N	
MATEUR RADIO OPERATING MANUAL (RSGB). Ray Eckersley G4FTJ	
MATEUR RADIO OPERATING MANUAL (RSGB). Ray Eckersley G4FTJ	
MATEUR RADIO OPERATING MANUAL (RSGB). Ray Eckersley G4FT]  RRL HANDBOOK FOR RADIO AMATEURS 1997 (ARRL).  COMPLETE DX'ER. Bob Locher.  HINTS AND KINKS FOR THE RADIO AMATEUR.  Idited by Charles L. Hutchinson and David Newkirk.  ADIO COMMUNICATION HANDBOOK (RSGB).  th Edition. Dick Biddulph G8PDS.  ETTING UP AN AMATEUR RADIO STATION BP300. I. D. Poole.  PACKET  PRACTICAL GUIDE TO PACKET OPERATION IN THE UK.  Idike Mansfield G6AWD NEW EDITION.  PACKET RADIO PRIMER (RSGB). Dave Comber G8UYZ & Martyn Corft G8N	
MATEUR RADIO OPERATING MANUAL (RSGB). Ray Eckersley G4FT]  RRL HANDBOOK FOR RADIO AMATEURS 1997 (ARRL).  COMPLETE DX'ER. Bob Locher.  HINTS AND KINKS FOR THE RADIO AMATEUR.  CHARLOW COMMUNICATION HANDBOOK (RSGB).  CHARLOW COMMUNICATION BP300. L. D. Poole.  CHARLOW COMPACKET OPERATION IN THE UK.  CHARLOW COMPACKET RADIO. Stan HORZEPA WAILOU.  COUR PACKET COMPANION. Steve FORD WBBIMY.  COUR PACKET COMPANION.  COUNTY COMPAGATION  COUNTY COUNTY COMPAGATION BP293. J.G. Levelow PROPILE AMATEUR RADIO OPERATING A HAM STATION FROM THE COMPANION FROM	
MATEUR RADIO OPERATING MANUAL (RSGB). Ray Eckersley G4FT]  RRL HANDBOOK FOR RADIO AMATEURS 1997 (ARRL).  COMPLETE DX'ER. Bob Locher.  HINTS AND KINKS FOR THE RADIO AMATEUR.  Claided by Charles L. Hutchinson and David Newkirk.  CADIO COMMUNICATION HANDBOOK (RSGB).  CHETTING UP AN AMATEUR RADIO STATION BP300. L. D. Poole.  CHETTING UP AN AMATEUR RADIO STATION BP300. L. D. Poole.  CHETTING UP AN AMATEUR RADIO STATION IN THE UK.  CHECKET  CH	
MATEUR RADIO OPERATING MANUAL (RSGB). Ray Eckersley G4FT]  RRL HANDBOOK FOR RADIO AMATEURS 1997 (ARRL).  COMPLETE DX'ER. Bob Locher.  HINTS AND KINKS FOR THE RADIO AMATEUR.  Idited by Charles L. Hutchinson and David Newkirk.  RADIO COMMUNICATION HANDBOOK (RSGB).  THE Edition. Dick Biddulph G8PDS.  THE TIME UP AN AMATEUR RADIO STATION BP300. I. D. Poole.  PACKET  PRACTICAL GUIDE TO PACKET OPERATION IN THE UK.  Mike Mansfield G6AWD NEW EDITION.  PACKET RADIO PRIMER (RSGB). Dave Comber G8UYZ & Marryn Corft G8N  OUR GATEWAY TO PACKET RADIO. Stan Horzepa Wallou.  POUR PACKET COMPANION. Steve Ford WB8IMY.  PROPAGATION  AN INTRODUCTION TO RADIO WAVE PROPAGATION BP293. J.G. Lee  LOW PROFILE AMATEUR RADIO · OPERATING A HAM STATION FRO  LNYWHERE (ARRL). Jim Kearman KRIS.  ORP  GARP CLUB CIRCUIT HANDBOOK. Edited by Rev. G. Dobbs G3RJV.	
MATEUR RADIO OPERATING MANUAL (RSGB). Ray Eckersley G4FT]  RRL HANDBOOK FOR RADIO AMATEURS 1997 (ARRL).  COMPLETE DX'ER. Bob Locher.  HINTS AND KINKS FOR THE RADIO AMATEUR.  Claided by Charles L. Hutchinson and David Newkirk.  CADIO COMMUNICATION HANDBOOK (RSGB).  CHETTING UP AN AMATEUR RADIO STATION BP300. L. D. Poole.  CHETTING UP AN AMATEUR RADIO STATION BP300. L. D. Poole.  CHETTING UP AN AMATEUR RADIO STATION IN THE UK.  CHECKET  CH	
MATEUR RADIO OPERATING MANUAL (RSGB). Ray Eckersley G4FT]  URRL HANDBOOK FOR RADIO AMATEURS 1997 (ARRL).  COMPLETE DX'ER. Bob Locher.  HINTS AND KINKS FOR THE RADIO AMATEUR.  CHARLOW COMMUNICATION HANDBOOK (RSGB).  CHARLOW COMPACKET OPERATION IN THE UK.  CHARLOW COMPACKET COMPANION. Steve Ford WB8IMY.  COUR PACKET COMPANION. Steve Ford WB8IMY.  CHARLOW COMPACKET COMPANION OF COMPAGATION BP293. J.G. Let.  COUNTY COUNTY COMPANION COMPAGATION BP293. J.G. Let.  COUNTY COUNTY COMPANION COMPAGATION BP293. J.G. Let.  COUNTY COUNTY COUNTY COMPAGATION FROM THE COMPAGATION FROM THE COMPAGATION FROM THE COUNTY COU	
MATEUR RADIO OPERATING MANUAL (RSGB). Ray Eckersley G4FT]  IRRL HANDBOOK FOR RADIO AMATEURS 1997 (ARRL).  COMPLETE DX'ER. Bob Locher.  HINTS AND KINKS FOR THE RADIO AMATEUR.  Idited by Charles L. Hutchinson and David Newkirk.  ADIO COMMUNICATION HANDBOOK (RSGB).  THE Edition. Dick Biddulph G8PDS.  THE HEITING UP AN AMATEUR RADIO STATION BP300. L. D. Poole.  PACKET  PRACTICAL GUIDE TO PACKET OPERATION IN THE UK.  THE MINISTER GENERAL (RSGB). Dave Comber G8UYZ & Marryn Corft G8N  OUR GATEWAY TO PACKET RADIO. Stan Horzepa WAILOU.  TOUR PACKET COMPANION. Steve Ford WB8IMY.  PROPAGATION  IN INTRODUCTION TO RADIO WAVE PROPAGATION BP293. J.G. Lee  LOW PROFILE AMATEUR RADIO - OPERATING A HAM STATION FROM PROPAGATION FROM PROPILE ARRL). Jim Kearman KRIS.  ORP  GARP CLUB CIRCUIT HANDBOOK. Edited by Rev. G. Dobbs G3RJV.  PROPAGATION.  TEST EQUIPMENT	
MATEUR RADIO OPERATING MANUAL (RSGB). Ray Eckersley G4FT]  IRRL HANDBOOK FOR RADIO AMATEURS 1997 (ARRL).  COMPLETE DX'ER. Bob Locher.  HINTS AND KINKS FOR THE RADIO AMATEUR.  Idited by Charles L. Hutchinson and David Newkirk.  RADIO COMMUNICATION HANDBOOK (RSGB).  THE Edition. Dick Biddulph G8PDS.  THE EDITING UP AN AMATEUR RADIO STATION BP300. I. D. Poole.  PACKET  PRACTICAL GUIDE TO PACKET OPERATION IN THE UK.  THE MISSIED OF THE RADIO. STATION BP300. I. D. Poole.  PACKET RADIO PRIMER (RSGB). Dave Comber G8UYZ & Marryn Corft G8N  TOUR GATEWAY TO PACKET RADIO. STATION BP293 MAILOU.  TOUR PACKET COMPANION. Steve Ford WB8IMY.  PROPAGATION  AN INTRODUCTION TO RADIO WAVE PROPAGATION BP293. J.G. Lee  LOW PROFILE AMATEUR RADIO • OPERATING A HAM STATION FROM  TOURY PROFILE AMATEUR RADIO • OPERATING A HAM STATION FROM  TOURY PROFILE AMATEUR RADIO • OPERATING A HAM STATION FROM  TOURY PROFILE AMATEUR RADIO • OPERATING A HAM STATION FROM  TOURY PROFILE AMATEUR RADIO • OPERATING A HAM STATION FROM  TOURY PROFILE AMATEUR RADIO • OPERATING A HAM STATION FROM  TOURY PROFILE AMATEUR RADIO • OPERATING A HAM STATION FROM  TOURY PROFILE AMATEUR RADIO • OPERATING A HAM STATION FROM  TOURY PROFILE AMATEUR RADIO • OPERATING A HAM STATION FROM  TOURY PROFILE AMATEUR RADIO • OPERATING A HAM STATION FROM  TOURY PROFILE AMATEUR RADIO • OPERATION DOUGH DE MAW WIFB.  TOURY PROFILE OF THE MOST FROM YOUR MULTIMETER BP239. R. A. Penfold.	
MATEUR RADIO OPERATING MANUAL (RSGB). Ray Eckersley G4FT]  IRRL HANDBOOK FOR RADIO AMATEURS 1997 (ARRL).  COMPLETE DX'ER. Bob Locher.  HINTS AND KINKS FOR THE RADIO AMATEUR.  Idited by Charles L. Hutchinson and David Newkirk.  ADIO COMMUNICATION HANDBOOK (RSGB).  THE Edition. Dick Biddulph G8PDS.  THE HEITING UP AN AMATEUR RADIO STATION BP300. L. D. Poole.  PACKET  PRACTICAL GUIDE TO PACKET OPERATION IN THE UK.  THE MINISTER GENERAL (RSGB). Dave Comber G8UYZ & Marryn Corft G8N  OUR GATEWAY TO PACKET RADIO. Stan Horzepa WAILOU.  TOUR PACKET COMPANION. Steve Ford WB8IMY.  PROPAGATION  IN INTRODUCTION TO RADIO WAVE PROPAGATION BP293. J.G. Lee  LOW PROFILE AMATEUR RADIO - OPERATING A HAM STATION FROM PROPAGATION FROM PROPILE ARRL). Jim Kearman KRIS.  ORP  GARP CLUB CIRCUIT HANDBOOK. Edited by Rev. G. Dobbs G3RJV.  PROPAGATION.  TEST EQUIPMENT	

MORE ADVANCED USES OF THE MULTIMETER BP265. R. A. Penfold	
PRACTICAL TRANSMITTERS FOR NOVICES. John Case GW4HWR.	126 pages. £10.00
TEST EQUIPMENT FOR THE RADIO AMATEUR. Clive Smith G4FZH	ENT FOR THE RADIO AMATEUR. Clive Smith G4FZH170 pages. \$10.95
VHF	
ALL ABOUT VHF AMATEUR RADIO. W. L. Orr W6SAI.	163 pages. £9.50
AN INTRODUCTION TO VHF/UHF FOR RADIO AMATEURS BP281.	
.D. Poole.	102 pages. £3.50

#### FLECTRONICS

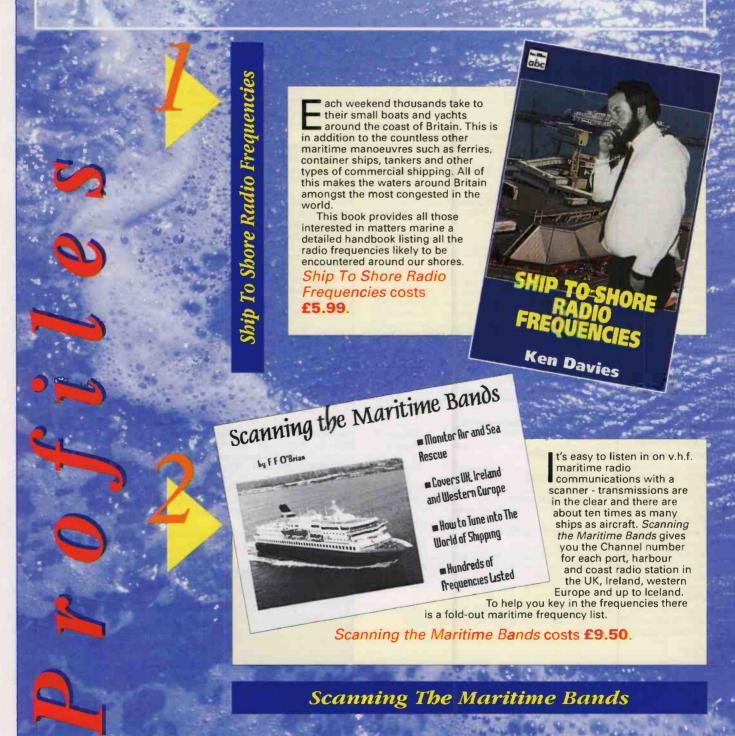
A REFERENCE GUIDE TO BASIC ELECTRONICS TERMS BP286.	
	472 pages. £5.95
A REFERENCE GUIDE TO PRACTICAL ELECTRONICS TERMS BP287.	4/2 pages. 13.93
	431 pages. £5.95
BEGINNERS GUIDE TO MODERN ELECTRONIC COMPONENTS BP285.	431 pages. 43.7)
R. A. Penfold.	166 namer \$2.05
CIRCUIT SOURCE BOOK 1 · BP321. R.A. Penfold.	
CIRCUIT SOURCE BOOK 2 · BP321. RA Penfold.	
ELECTRONIC HOBBYIST DATA BOOK. BP396. R. A. Penfold	
GETTING STARTED IN PRACTICAL ELECTRONICS BP345. Owen Bishop	
NEWNES AUDIO AND HI-FI ENGINEER'S POCKET BOOK Third Edition.	170 pages 84.7)
Vivian Capel.	
NEWNES ELECTRONICS ENGINEER'S POCKET BOOK. Keith Brindley	
POWER SUPPLY PROJECTS BP76. R. A. Penfold.	
PRACTICAL ELECTRONIC FILTERS BP299. Owen Bishop.	
PRACTICAL ELECTRONICS HANDBOOK. Ian Sinclair.	
PRACTICAL OSCILLATOR CIRCUITS BP393. A Flind.	
PREAMPLIFIER & FILTER CIRCUITS BP309. R. A. Penfold.	
TEST EQUIPMENT CONSTRUCTION BP248. R.A. Penfold.	
W1FB's DESIGN NOTEBOOK (ARRL). Doug DeMAW W1FB	104 pages. \$2.95
WIFD'S DESIGN NOTEBOOK (ARKE). Doug Demaw WIFB	195 pages. \$8.50
DATA	
	2/0 /0.01
ARRL ELECTRONICS DATA BOOK. Doug DeMaw WIFB.	260 pages. \$8.95
BASIC RADIO & ELECTRONIC CALCULATIONS	
(using the Casio scientific calculator). Ray Petri GOOAT.	
PRACTICAL ELECTRONICS CALCULATIONS AND FORMULAE BP53.	
F. A. Wilson	
PRACTICAL ELECTRONIC DESIGN DATA BP316. Owen Bishop.	
RADIO AMATEUR AND LISTENER'S DATA HANDBOOK. Steve Money. 2	40 pages. £12.95
RADIO DATA REFERENCE BOOK (RSGB) 6th Edition	252 pages. £8.50
RADIO FREQUENCY TRANSISTORS PRINCIPLES AND PRACTICAL APPL	
Norm Dye & Helge Granberg.	235 pages. £19.95
SECRETS OF RF CIRCUIT DESIGN. Joseph Carr.	405 pages. \$18.95
SOLID STATE DESIGN FOR THE RADIO AMATEUR (ARRL).	
SOLID STATE DESIGN FOR THE RADIO AMATEUR (ARRL). Les Hayward W72OI & Doug DeMaw W1FB. TRANSMITTER HUNTING - RADIO DIRECTION FINDING SIMPLIFIED.	256 pages. £10.50
TRANSMITTER HUNTING · RADIO DIRECTION FINDING SIMPLIFIED.	
Joseph D. Moell & Thomas N. Curlee.	
TRANSISTOR DATA TABLES (BP401).	178 pages. \$5.95
DDOTECTC	
PROJECTS	
COIL DESIGN AND CONSTRUCTION MANUAL BP160. B.B. Babani.	
HOW TO DESIGN AND MAKE YOUR OWN PCBs BP121 . R. A. Penfold	
MODE ADVANCED DOWED SUPPLY DECISE POIGS DA BARRALA	92 pages. £2.95
MORE ADVANCED POWER SUPPLY PROJECTS BP192. R. A. Penfold.	
PROJECTS FOR RADIO AMATEURS AND SWLS BP304. R. A. Penfold.	92 pages. £3.95
PROJECTS FOR RADIO AMATEURS AND SWLS BP304. R. A. Penfold SHORT WAVE SUPERHET RECEIVER CONSTRUCTION BP276 R.A. Penfold.	80 pages. £2.95
PROJECTS FOR RADIO AMATEURS AND SWLS BP304. R. A. Penfold.	80 pages. £2.95
PROJECTS FOR RADIO AMATEURS AND SWLS BP304. R. A. Penfold SHORT WAVE SUPERHET RECEIVER CONSTRUCTION BP276 R.A. Penfold. SIMPLE SHORT WAVE RECEIVER CONSTRUCTION BP275 R. A. Penfold	80 pages. £2.95
PROJECTS FOR RADIO AMATEURS AND SWLS BP304. R. A. Penfold	80 pages. £2.95 88 pages. £3.95
PROJECTS FOR RADIO AMATEURS AND SWLS BP304. R. A. Penfold	80 pages. £2.95 88 pages. £3.95
PROJECTS FOR RADIO AMATEURS AND SWLS BP304. R. A. Penfold	80 pages. £2.95 88 pages. £3.95 350 pages. £19.95
PROJECTS FOR RADIO AMATEURS AND SWLS BP304. R. A. Penfold	80 pages. £2.95 88 pages. £3.95 350 pages. £19.95 475 pages. £9.95
PROJECTS FOR RADIO AMATEURS AND SWLS BP304. R. A. Penfold SHORT WAVE SUPERHET RECEIVER CONSTRUCTION BP276 R.A. Penfold VALVES/TUBES ELECTRON TUBE LOCATOR. George H. Fathauer. ESSENTIAL CHARACTERISTICS (TUBES & TRANSISTORS) (Original Publishers General Electric) Re-published by Antique Electronic Supply (Arizona) HANDBOOK OF RADIO, TV, INDUSTRIAL & TRANSMITTING TUBE & VA	80 pages. £2.95 88 pages. £3.95 350 pages. £19.95 475 pages. £9.95 LVE
PROJECTS FOR RADIO AMATEURS AND SWLS BP304. R. A. Penfold	80 pages. £2.95 88 pages. £3.95 350 pages. £19.95 475 pages. £9.95 LVE
PROJECTS FOR RADIO AMATEURS AND SWLS BP304. R. A. Penfold	80 pages. £2.95 88 pages. £3.95 350 pages. £19.95 475 pages. £9.95 LVE60 pages. £2.95 62.95 each
PROJECTS FOR RADIO AMATEURS AND SWLS BP304. R. A. Penfold	80 pages. £2.9588 pages. £3.95475 pages. £9.95475 pages. £2.95
PROJECTS FOR RADIO AMATEURS AND SWLS BP304. R. A. Penfold	80 pages. £2.9588 pages. £3.95475 pages. £9.95475 pages. £2.95
PROJECTS FOR RADIO AMATEURS AND SWLS BP304. R. A. Penfold	80 pages. £2.9588 pages. £3.95475 pages. £9.95475 pages. £2.95
PROJECTS FOR RADIO AMATEURS AND SWLS BP304. R. A. Penfold	80 pages. £2.95 88 pages. £3.95 350 pages. £19.95 475 pages. £9.95 
PROJECTS FOR RADIO AMATEURS AND SWLS BP304. R. A. Penfold	80 pages. £2.95 88 pages. £3.95 350 pages. £19.95 475 pages. £9.95 

Just a very quick word this month, I hope you have all survived that awful winter! As you can see, I have been busy stocking up with some new titles. So, now's the time to keep those frequency directories up-to-date.

Bye for now 73 Michael

ORDER NOW ON (01202) 659930 OR PLEASE USE THE ORDER FORM ON PAGE 87.

his month we have focussed on books catering for those interested in Maritime Radio. This is a very popular subject with readers of *Short Wave Magazine* and these books have been selected to provide something of interest to listeners and sailors alike.



To order any of the titles mentioned on these two pages please use the Or

## der Form in this issue or telephone Michael or Shelagh on (01202) 659930.



he range of Marine SSB radio is potentially world-wide, allowing sailors to maintain contact from anywhere on the world's oceans. If you intend to sail blue water, you need Marine SSB and if you need Marine SSB, you need this book

In Marine SSB Operation, Michael Gale uses his 12 year's experience teaching thousands of sailors to qualify for their VHF and

sideband marine radio systems work. This book covers everything you need to know to gain the international 'Restricted' Certificate. It also explains how to choose and install your set and get the best out of it. there is also a chapter on Amateur Radio with the emphasis on the Maritime Mobile Nets.

Marine SSB Operation costs £11.95.

#### **Shortwave Maritime Communications**

Shortwave Maritime **Communications** B. E. Richardson

Marine SSB

ou can be in the thick of the action with Shortwave Maritime Communications. This book gives you step-by-step instructions on how to monitor all the short wave shipping frequencies around the world.

The book is laid out with both beginner and well-seasoned maritime radio enthusiast in mind, providing the most accurate and detailed information in an easy-to-use format. There are two mammoth frequency lists with every coastal station around the world listed together with the shore and corresponding ship's frequency.

Shortwave Maritime Communications costs £16.50.

#### 1997 Shortwave Frequency Guide

lingenfuss has long been regarded for his range of comprehensive frequency guides. Now he has produced the first edition of a new and really up-to-date Shortwave Frequency Guide covering both broadcast and utility radio stations.

This new book is a by-product of the Klingenfuss Guide to Utility Radio Stations and the Super Frequency List On CD-ROM. It is claimed that, by using the latest technology, the Shortwave Frequency Guide is as up-todate as possible.

The book is divided into two sections, one dealing with short wave utility stations, the other with short wave broadcast stations.

The Shortwave Frequency Guide First Edition costs £21.00.

Klingenfuss 1997 SHORTWAVE FREQUENCY GUIDE First Edition

der Form in this issue or telephone Michael or Shelagh on (01202) 659930.





**Keith Orchard G3TTC** provides a potted history of the BBC's transmitting/ station at Daventry.

#### DEVIEWED!

- The Watson **DS-232** Multi-mode Modem.
- OA Single Paddle Key & A Touch Keyer from the Kent Keys Collection.

O Build an L&C bridge with the help of Denis Payne 63KCR.

#### REGULAR COLUMNS!

- Scene USA
- 0 **Carrying On The Practical Way**

Antenna Workshop

Ellins mamaile mappres

### SPECIAL FEATURES

Dick Fascoe GOBDS takes a behind the scenes look at Channel Travel Radio the radiip station responsible for keeping Channel crossers on the move!

## CAN YOU AFFORD TO MISS IT? - ON SALE 13 MARCH 1997 - PLACE YOUR ORDER

This new book, from the pen of one of the leading writers on radio, explains exactly what short wave listening is, how radio waves travel, what you need to receive a signal, how to set up and run a short wave listening station, and how to obtain an amateur radio licence.

Each topic is clearly explained and illustrated. The practicalities of short wave listening are detailed - the varous types of transmission likely to be encountered on the h.f. bands, new or second-hand receivers, making and erecting antennas and selecting ancillary equipment to enhance your listening.

Readers of Short Wave Magazine can buy their copy at a special pre-publication price of £13.99 saving themselves £1.00 on the normal price of £14.99.

# OR JUST

CALLED ST	** 1 1.845.00 som				

Please send me .... copy(ies) of Short Wave Listener's Guide at £13.99 each plus £1,00 P&P (UK) £2.00 P&P (Overseas).

Address .....

......Postcode .....

I enclose cheque/PO (payable to PW Publishing Ltd.)

£ Or

> Charge to my MasterCard/Visa/AMEX/Switch the amount of £

Card No.

Valid from

.........to ........

Issue No. ...... Signature

Please allow 28 days for delivery. Please note: all payments must be made in Sterling. **OFFER CLOSES 14 APRIL 1997** 

**CREDIT CARD ORDERS TAKEN ON (01202) 659930 FAX ORDERS TAKEN ON (01202) 659950** 

PUBLISHED on the fourth Thursday of each month by PW Publishing Ltd., Arrowsmith Court, Station Approach, Broadstone, Dorset BH18 8PW. Printed in England by Southernprint (Web Offset), Factory Road, Upton Industrial Estate, Poole, Dorset BH16 5SN. Tel: (01202) 622226. Distributed by Seymour, Windsor House, 1270 London Road, Norbury, London SW16 4DH. Tel: 0181-679 1899, Fax: 0181-679 8907, Telex: 831245, Sole Agents for Australia and New Zealand - Gordon and Gotch (Asia) Ltd.: South Africa - Central News Agency Ltd. Subscriptions INLAND £25, EUROPE £30, OVERSEAS (by ASP) £32, payable to SHORT WAVE MAGAZINE, Subscription Department, PW Publishing Ltd., Arrowsmith Court, Station Approach, Broadstone, Dorset BH18 8PW. SHORT WAVE MAGAZINE is sold subject to the following conditions, namely that it shall not without the written consent of the publishers first having been given, be lent, re-sold, hired out or otherwise disposed of by way of trade at more than the recommended selling price shown on the cover and that it shall not be lent, re-sold, hired out or otherwise disposed of in a mutilated condition or in any unauthorised cover by way of Trade, or affixed to or as part of any publication or advertising, literary or pictorial matter whatsoever.

Contents subject to change



ICOM O O O O

1299.9950



This latest handheld receiver from ICOM covers

0.5MHz~1300MHz in all-modes (including CW capability).

The IC-R10 is the first handheld in the world to boast a real-time bandscope function! This makes it easy to find busy frequencies and observe the receiving frequency band conditions, also, the passband width of the scope is selectable. Voice-scan function (VSC) pauses scan, only when modulated signals are received.

Other functions and features include; bank and memory functions plus new SIGNAVI function. This is an additional feature to speed up scanning that adds to the already impressive range of scan modes available in this power-packed ICOM handheld. We know the IC-R10 has appeal so why not take one out, and see for yourself just how appealing this little handful can be!

WANT TO KNOW MORE?

CONTACT YOUR LOCAL DEALER TODAY!

ICOM... manufacturers of top performing base-stations, mobiles, handheld transceivers and receivers. Icom (UK) Ltd. Sea Street Herne Bay Kent CT6 8LD. Telephone: 01227 741741. Fax: 01227 741742. INTERNET: http://www.icomuk.co.uk/ E-MAIL: icomsales@icomuk.co.uk.

# The Lowe receiver range

- HF-150
  - Your first 'real' receiver
- HF-150M
  Marine version of the HF150
- SP-150

  Matching speaker/filter for the HF150
- PR-150
  - RF preselector for the HF150
- RK-150

receiver

- Stack and rack system
- HF-225
  Higher specification h.f.
- HF-225E
  - Super high performance model
  - HF-250E
  - New top line receiver



Distributors and dealers in most countries

Contact Lowe
Electronics to find out
your nearest dealer

**Tel: (01629) 580800** Fax: (01629) 580020



Manufactured by:

Lowe Electronics, Chesterfield Road, Matlock, Derbyshire, DE4 5LE, UK