

SCANMASTER SCAUMASTER SCANASTER

Active Discone

As left with 20 dB Pre-Amp

56'69F

25-1300MHz. Fitted frequency range of A quality wideband

56.94£

NEM

ouble Discone **ACTIVE** SCAUMASTER

masthead amplifier, As left but with 20dB

56.9T

Willera Wideband TX Capability

PL259 connector, mounting pole plus

conventional discone. Stainless antenna, offering gain over a

> **Double Discone SCAUMASTER**

YIIA3A TAHT

CANNITNA

56.653

ZHW00E1-SZ

SCANMASTER

LOW HOISE WIDEBAND PRE-AMPLIFIER



G & As FET technology to wideband pre-amplifier using A compact lower end

gain

Powered by internal

Powered by internal boost reception. • 0-1300MHz • Variable

> position selectable for Band Pass Filters, 3 (43 to +30dB) Variable gain control ZHW0051-42 handheld scanners. both base and

2 AAA internal batteries 📦 I2V DC external supply or esch band

56'69



optimum performance in



protected magnetic DNA\alpha cable\BNC Sindom STZEMMADS

Sindom STZEMADS

Antelopada

Antelop

Sulq DNB & x603

gnol εneters long

a curtain rail.

Covers VHF/UHF

56.9

56'617

Supplied complete with Amtrs

cord supplied in the attic or from

A wire indoor extension antenna

scanners. Suspend it with the

for both base and handheld

SCAUMASTER HOMAD

1092 DS1 SCAMMASTER

ZHW 006 @ nisg &b 4.8 daiw ZHW 0001 - 001 29cm long, covers Handheld scanner

> wide band mobile scanning SCANMASTER
> ON GLASS SCANNER ANTENNA
> ON GLASS SCANNER ANTENNA
> O discrete but effective

nnetnA elidoM **InuoM undT-llin** SCAMMASTER

for the UHF bands c/w 10'

GCGINGS 200 KHZ - 1200 WHZ SIFFEM

PLUS MANY MORE PUBLIC SERVICES PMR = 900 MHz BAND **OIDAR RADIO** MILITARY AIRCRAFT MARINE O CIVIL AIRCRAFT

£36.95

In our Trade D TIHE For further

Thoughout dealers

We supply

for use with all handhelds. Fitted

A fully adjustable desk top stand

operation of most hand-helds. dashboard to allow easy and safe

air vent grills on a car

Mounts on the

SCANMASTER

\$6*677

and BMC plug.

36" high with 4 mirs of cable covering 25 - 1300 MHz just

A complete desktop antenna

SCANMASTER Desktop

SCANMASTER Base Stand

56'613

SO239 connectors.

with BNC and

coaxial fly lead

ITOW

E11893 2071 (4400) Ital

1705 690626 Intl (0044) 1705

qmA-919 SWD

56°677

Supplied complete with SMC

evodo ent to noisses evital

antenna with 20 dB Pre-Amp

All mode reception (SSB, CW, AM, NFM, WFM) 1000 memory channels (inc 10 search banks) \$ 256.9813 ■ 100kHz - 2060MHz direct keyboard control. and all mode reception including SSB. Easy to use Top of the range with ultra wide frequency coverage Supplied c/w MiCads & charger WINT OBRUT Uniden with TURBO SCAN 6379,00 Mew top of the range handheld from bower supply 4 AA NiCads or 4.5-16V external noiserage operation selectable modes covering AM, FM and Wide FM modes. Selectable Auto mode and tuning step for £46.95 Full computer access capability professional front panel. User Optional CTCSS board VSC (Voice Scan Control) name function manual tuner together with direct 1000 memory channels with memory telescopic antenna and owners to read large LCD display and Wide band coverage with all mode (SHM00E) - zHM2.0) (zHM00E) - zHM2.0) AC mains power adapter, definable priority channels. Easy search modes with 10 user Newly designed 'BUSY CATCH SCAN' output feature! Featuring Twin Turbo scan & All mode - FM, WFM, SSB, CW, AM Receiver recorder ON/OFF and tape (zHM00E1-097 bns zHM022 options are available direct from the keyboard. Automatic tape in two continuous bands (25model covering 25MHz to 1.3GHz receiver attenuator, delay and data A new 500 channel base station £372.00 **IRC 9000XLT**

Rotary or keypad frequency control

Earpiece, Carry Strap

£526'00

YUPITERU MVT 9000 EU

and a host of other features, this will be real time bandscope, twin VFO receiver, With a range of exceeding 2000MHz, a

original English handbook. and is supplied with Yupiteru's own Europe to meet full EMC specifications designated by Yupiteru for the UK and Note the EU version is especially Yupiten's flagship model in 1997!

00.2743

Fast Scan Speed (20 Channel per second) User programmable step sizes (IkHz - 999kHz)

Supplied with NiCads & Charger, DC cigar lead, Priority Channel Monitoring

9

AOR AR8000

Supplied c/w MiCads & charger

UBC 120XLT

TADRASS

● 200kHz-1600WHz

● Data clone Computer control

■ 100 Memories

=00.9E13

(sqeg Aziw) zHMS18-99

use with TURBO SCAN,

For 2500/3000 XLT.....£34.95 @ Bb5200

56'623"



FOF 220 XLT

■ 8b550

■ 8₽205

charger

MA/MA •

■ 200 Memories

COVERS CIVIL AIRBAND

For 100/200/205 XLT .. £34.95

Supplied c/w NiCads &

(sqsg daiw) zHM326-33

Easy to use with a good

UBC 220XLT

TADAA38

100 Memories (sde8 431M) ZHW956-99.

norqsbs znisM

00.9813

00.6623

O/w NiCads & charger

AM/FM/WFM/SSB/CW

Yupiteru's own EMC version of

● 1000 Memories

● 230KHZ-1650MHZ

this popular radio.

■ AM/FM ● 400 Memories ■ TURBO SCAN

O 25-1300MHz (with gaps)

EZZZ.00
SPECIAL PRICE

UBC 3000XLT BEARCAT

979069 • 90Z10 20Z10 • 90Z10 - Trade & Export. • Retail & Mail Order 01705 • 662145

<u>Europe's Number 📈 Supplier</u>





Communications Solutions

with a scoul frequency recorder, nothing transmits unknown.

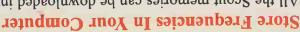
number of hits per frequency. frequencies are not duplicated, as the Scout will keep track of the liseconds, and record up to 400 frequencies in memory. Recorded quencies from 10MHz-1.4GHz are captured in less than ten miltime. Problem Solved. With the Scout just turn it on and frechances are you would never be able to capture the signal in take an educated guess as to what frequency to start scanning, and ing place. Now What? Using your scanner you would have to You're driving down the road and you see 2-way communications tak-

Why Do I Need A Scout?

Reaction Tune® function. The Scout automatically manually program them into your scanner. Or, use the will capture unknown signals off the air so you can Air Show, Ham Fest, Crime Scene, Etc. The Scout ask themselves. At the Races, a Sporting Event, An intelligent question that every scanner owner should

R7000/7100/9000 to the frequency it captunes your AR8000/AR2700 or ICOM

tures in less than ten milliseconds.



FCC database. Now you can keep track of all OptoLinx and checked against the Spectrum your PC using the optional Optoelectronics All the Scout memories can be downloaded into

Transmits Unknown. The Scout Frequency Recorder, Nothing the activity along your scanning journey. With



9280 0500

205, 174.2 No. 5,471,402

5821 NE 14th Avenue • Ft. Lauderdale, FL • 33334

NEVADA CAMMUNICATIONS

TEL: (01705) 662145 FAX: (01705) 690626 189 London Rd. • Portsmouth • Hampshire • PO29AE

TEL: 0181-951-5781 FAX: 0181-951-5782 132 High Street • Edgeware • Middlesex • HA8 7EL

HAYDON COMMUNICATIONS

ASU NI **30AM**

DB32

TEL: (01702) 206835 FAX: (01702) 205843 22 Main Road • Hockley • Essex • SS5 4QS WATERS & STANTON ELECTRONICS

CONTENTS

short wave magazine

Vol. 55 ISSUE 2 FEBRUARY 1997

ON SALE JANUARY 23
Next issue on sale FEBRUARY 27 1997

EDITOR: Dick Ganderton, C. Eng., MIEE, G8VFH
ASSISTANT EDITOR: Kevin Nice, BRS95787, G7TZC
EDITORIAL ASSISTANT: Zoë Crabb
ART EDITOR: Steve Hunt
PAGE LAYOUTS: Jon Talbot, Paul Blachford

EDITORIAL

Arrowsmith Court, Station Approach, Broadstone, Dorset BH18 8PW

Telephone: (01202) 659910 Facsimile: (01202) 659950

If you wish to send E-mail to anyone at SWM then our Internet domain name is: pwpub.demon.co.uk

Simply add the forename of the person you wish to contact. For example:
dick@pwpub.demon.co.uk

BOOKS & SUBSCRIPTIONS

CREDIT CARD ORDERS: Michael Hurst (01202) 659930 (Out-of-hours service by answering machine)

ADVERTISEMENT DEPARTMENT

ADVERTISEMENT MANAGER: Roger Hall G4TNT

Telephone: 0171-731 6222 Facsimite: 0171-384 1031 Mobile: (0585) 851385

ADVERTISEMENT DEPARTMENT (Broadstone)
Chris Steadman MBIM (Advertising Sales)
Carol Trevarton (Advertisement Production)
Paul Orchard (Advertisement Administration)

Telephone: (01202) 659920 Facsimile: (01202) 659950

© PW PUBLISHING LTD. 1997.

Copyright in all drawings, photographs and articles published in Short Wave Magazine is fully protected and reproduction or imitation in whole or in part is expressly forbidden. All reasonable precautions are taken by Short Wave Magazine to ensure that the advice and data given to our readers is reliable. We cannot, however, guarantee it and we cannot accept legal responsibility for it. Prices are those current as we go to press. Short Wave Magazine, USPS No. 006996, is published monthly for £25 (UK) per year by PW Publishing Ltd., Arrowsmith Court, Station Approach, Broadstone, Dorset BH18 8PW. Second Class Postage paid at South Hackensack. Postmaster: Send USA address changes to Royal Mail International, có Yellowstone International, 2375 Pratt Boulevard, Elk Grove Village, IL 60007-5937.

DISCLAIMER. Short Wave Magazine wishes in no way to either condone, or encourage, listeners to monitor frequencies and services which are prohibited by law. We respectfully refer you all to both the Wireless Telegraphy Act 1949, and the Interception of Communications Act 1985. Some of the products offered for sale in advertisements in this magazine may have been obtained from abroad or from unauthorised sources. Short Wave Magazine advises readers contemplating mail order to enquire whether the products are suitable for use in the UK and have full aftersales back-up available. The Publishers of Short Wave Magazine wish to point out that it is the responsibility of readers to ascertain the legality or otherwise of items offered for sale by advertisers in this magazine.

Yupiteru MVT-9000
REVIEW
Alan Gardener

Radio Secrets Of The War David White G3ZPA

Martelec MSR50 WXSAT Receiver - REVIEW Lawrence Harris

When 'Megahertz' Isn't Enough
Joe Carr K4IPV

34 Heard All Continents
Dick Ganderton G8VFH



Regular Columns

BACKGROUND PICTURE: C.M. LINDARS' LARGE TESLA COIL GENERATING HALF A MILLION VOLTS

Airband	70)	MilAir	58
Amateur Bands Round-up	66	Order Form	87
Bandscan America	8	Bropagation Extra	58
Book Store	88	Propagation Forecast	59
Communique	4	Rallies	8
Competition	69	<u>Satellite</u> TV/ News	60
Decode	76	Scanning	62
DXTV	6 7 ²	Shackware	79
Editorial	10	SSB Utility Listening	64
Frequency Exchange	54	Trading Post	86
Grassroots	9	What's in PW?	92
Info in Orbit	73		
LM&S	81	11/11	
Letters	10	god Lister	WING

Win a Roberts R861 Portable World-band Receiver See page 69 for the final part of this two-part competition.

Gommuniqué

SEND YOUR
NEWS TO
KEVIN NICE AT
THE EDITORIAL
OFFICES

1996 WACRAL CONFERENCE

Last October, the Forest Lodge Conference Centre at Cleobury Mortimer, Shropshire, hosted the three day 1996 WACRAL Conference. A record attendance and a highly unusual programme produced many comments of the 'best ever' conference.

Dick Whittington
G3UQD/S79DW, the Schedules
Engineer for FEBA Radio,
presented a special paper
entitled 'Frequency management
for Missions'. Recently returned
from the Seychelles station,
Dick's hilarious description of
bolting down his transmitter
solder tags with a six foot
spanner and his pictures of the
huge antennas held the hall
spellbound.

David Palmer G4PFX, of the Satellite Engineering Centre at the University of Surrey, described the world leading technology and amazing activities of this British team of space scientists.

BMS missionaries Dr and Mrs Adrian and Sylvia Hopkins, home on leave from the



Dick Whittington G3UQD/S79DW, Broadcast Schedules Engineer for FEBA Radio addresses the 1996 WACRAL Conference on frequency management. Christoffel Blindenmission in the Central African Republic, spoke eloquently on the desperate plight of the African populations in river areas. By putting questions on a routine scenario to the Conference, they demonstrated the apparently insoluble problems faced almost daily by medical missionaries and aid workers in those strife torn areas.

The AGM returned all officers for a further year and resolved to start a new programme of outreach, including a WACRAL site on the Internet.

In lighter vein, Victor Brand G3JNB introduced the pleasures of QRP operation, a 'silly price surplus sale', raised over £200 for club funds and members were instructed in the subtle arts of archery at the sports centre. Fellowship and services of Christian worship were enjoyed by all and the traditional 'scratch' choir of the ladies was a big hit!

A new innovation was the construction competition to make a ONER 1W transmitter kit in an unusual cabinet. The silver trophy was won by G3LRQ for his working rig built into a large Marmite jar!

The WACRAL club call GX3NJB was activated on 80m with many contacts with UK members and overseas QSOs. The most outstanding of which was American YL member Chrissie G7UXJ, working an Israeli amateur working portable from Spain.

Further information on WACRAL can be obtained from the Membership Secretary **G3XNX** on **(01803) 854504**.

BOWLER STRIKES 212!

The winner of the 1996 FEBA Radio Nationwide Ten Pin Bowling Competition was Kim Harle from Leamington, Newcastle Upon Tyne. Her brilliant score of 212 just beat that of closest rival Paul Andrews from Southampton, who scored 208. Kim, who bowled in a team of 20 players from West Denton Church was 'surprised and overwhelmed' to receive the National Champion's trophy!

More than
200 teams
from across
the UK
registered for
the third FEBA Ten
Pin Bowling event, which
took place on October 5th
1996. An estimated 3000
bowlers participated, each one
receiving sponsorship or making
a donation to support the
building and equipping of
FEBA's new Christian Radio
Centre in Kenya.

The aim of the event was to raise £30 000 for this exciting project. The new studios and offices will help FEBA's East African team to expand their ministry, getting new language services in Dinka, Nuer and Maasai on air in addition to existing programmes in Swahili.

Back at the start of December, £15 500 has been received from those taking part, with more sponsorship monies still being collected.

40 YEARS HONOURED

Recently, Colchester Radio
Amateurs decided to make a presentation to their longserving Honorary Secretary to commemorate two of his many remarkable achievements. Firstly, the organising and teaching of the RAE course in Colchester by Frank Howe G3FIJ over a period of 40 years without a break from 1955-1996.

Frank G3FIJ started classes for the Amateur Radio Certificate and training for the Morse Test in 1955 to enable interested persons to become licensed Radio Amateurs. These have continued every year until now, with no breaks. For some years, it was said that the only day without Morse Practice Transmissions in Colchester was Christmas Day!

In the years up to 1979, more than 300 people had obtained their Amateur

Licence. From 1979 on, the Multiple Choice Exam was introduced and to date there have been

over 900 entries with around 750 first time passes and 180 referrals on one paper. Most of these managed a pass at the next attempt.

In one year, there were over 100 candidates taught in three classes per week on three evenings! New courses were devised for the Novice Licence Amateur Radio Exam, with similar success.

Candidates, of both sexes, aged from 9-70 years have travelled from various parts of East Anglia, from as far away as Norfolk, Southend in Essex and Newmarket in Suffolk. Many Morse candidates have listened to Frank and **Ted G4LFD** (144.160MHz daily at 9.15pm) from Kent to Lincolnshire and have had their efforts corrected and speed improved.

Some candidates are physically handicapped or partially sighted and therefore unable to attend classes. Frank Howe has tutored them

personally in their homes so that they have obtained Amateur Radio Licences and thus widened their horizons considerably. For this group particularly, Frank has recorded six long play cassette tapes to enable them to cope with RAE





theory. Copies are loaned whenever needed.

Under Frank's direction and organisation, with his team of helpers from Colchester Radio Amateurs, it is likely that the achievement of training more than 1200 Radio Amateurs will not be surpassed.

Secondly, in 1965 he helped form Colchester Radio Amateurs and became Secretary. He still holds this office and his guidance has been the key to the club's success. It has gone steadily from strength to strength, participating in many Amateur Radio activities and is one of the largest in East Anglia, with a membership of over 70!

Frank, a natural teacher, is in some demand, particularly for his antenna demonstrations which he gives freely to many schools and clubs in North Essex and Suffolk. He is always ready to assist other amateurs from the newly qualified licensee to advanced operators, attempting satellite communication for the first time. All benefit from his support and encouragement.

The value of Frank Howe's efforts should be seen in the context of the Amateur Radio Service being officially recognised for maintaining communications in times of a national disaster, when the essential services communication systems have been unable to cope in an emergency.

The Colchester Radio
Amateurs would like to wish
Frank well in the continued
enjoyment of the Amateur Radio
hobby, to which he has given so
much.



(L to R) Colin Smith GOLIN (Chairman of Colchester Radio Amateurs), Frank R. Howe G3FIJ (Hon. Sec. of Colchester Radio Amateurs) and Peter Chadwick G3RZP (Ex-President RSGB and Member of Council RSGB).

1000 CHANNEL BASE STATION SCANNER

Realistic have just released their new PRO-2042 base station scanner. This 1000 channel scanner has a frequency coverage of 25 - 520 and 760 - 1300MHz and has switchable a.m., w.f.m. and n.f.m. modes over the entire frequency coverage. Tuning is carried out by either keypad entry or the rotary tuning knob.

Scanning rate is 25 memory channels per

second
and the
search rate is 50
steps per second. The Auto Store

feature quickly logs all active frequencies only once so that memories are available for all the new stations monitored, while Frequency Sort arranges them in ascending order.

To reduce interference from

To reduce interference from i.f. images, the PRO-2042 is a triple conversion superhet. The scanner can be powered from the 240V a.c. mains or from a 12V d.c. supply.

The PRO-2042 is supplied complete with whip antenna to fit the BNC antenna socket, is CE approved and retails at £249.99.

For further details contact Link Electronics, 216 Lincoln Road, Peterborough PE1 2NE. Tel: (01733) 345731.

LOSS OF PART OF THE AMATEUR 10GHz MICROWAVE BAND

The Radiocommunications Agency has announced that the date for the withdrawal of the Amateur service from part of the present 10GHz Amateur band will be 1 April 1997.

The current allocation for Amateur use is 10.00 to 10.50GHz, but to facilitate the introduction of Radio Fixed Access services in the UK, the segment of the band situated between 10.15 and 10.30GHz will be withdrawn.

A Gazette Notice will be published in the London, Edinburgh and Belfast Gazettes to vary the Amateur Radio Licence as from 1 April 1997 to take into account this 150MHz reduction in the Amateur frequency allocation.

DIGITAL TELEVISION PROPOSALS

The proposals on the provision of conditional access services for

digital

television

provide that licensing of the conditional access technology needed to support pay television must take place on fair, reasonable and non-discriminatory terms.

In a written answer to a

In a written answer to a Parliamentary Question from Charles Hendry MP (High Peak) the President of the Board of Trade Ian Lang said:
"Regulations (1996/2185) were brought into effect on 23 August 1996 governing the licensing of proprietary conditional access technology to manufacturers of consumer equipment (eg: set top boxes). These provide that licensing of conditional access technology must take place on fair, reasonable and non-discriminatory terms.

"They also prohibit anyone granted such a licence from discouraging the manufacturer from including, in the same equipment, another conditional access system or a Common Interface."

"The basic approach of these regulations is to ensure that all broadcasters can gain access on fair, reasonable and non-discriminatory terms, to any digital set top boxes which can receive their signal. We have made provision for a range of powers to allow the Director general, OFTEL, to move quickly to firm and effective enforcement action in the event of any anticompetitive behaviour which may significantly distort competition."

National Heritage secretary, Virginia Bottomly said: "These final draft regulations clearly show the Government's commitment to a future in which

viewers can look forward to more choice and the industry to competition based on programming which meets viewers' needs and interests. They give clear notice that any unfair or anti-competitive behaviour by dominant players in the conditional access market will be prevented. We look forward to broadcasters using the new technology to provide attractive new services, and cooperating in launching digital receivers. Regulation can only provide a framework for success. It is the vision and enterprise of broadcasters and manufacturers which will make it happen."

GLOBAL MOBILE TELEPHONES MOVE A STEP CLOSER

Odyssey, the global, satellitebased cellular telephone system has moved a step nearer with the final approval being granted by the US Federal Communications Commission for TRW Inc. to build and operate the new system. The approval follows the FCC's recent adoption of a frequency band allocation plan that made radio spectrum available for use by satellite feeder links and other radio systems. Odyssey's links between satellites and earth stations will use the newly designated bands.

Odyssey is a personal communications satellite services system that, when operational, will allow subscribers, equipped with just a pocket telephone, to reach any telephone anywhere on earth - from anywhere else on earth. The system is scheduled to start in the year 2002 and will also provide FAX, computer data and short message services.

The FCC order also approved modifications to enhance the Odyssey system design to allow it to operate more efficiently and facilitate the process of coordinating internationally with other systems.

RADIO AND TVDX NEWS

By the end of 1997 the first test transmissions from a future digital terrestrial network across Sweden should be on-air. SVT will offer five subscription channels comprising sports, local news, arts, repeats and a 'gold' (archive material) channel.

Telewizja Wisla TVN with nine local TV channels across Southern Poland is to link with the central Polish Nasza Telewizja to compete with the national network TVP and Polsat.

The Czech RTL-7 is also to hit Poland with a Hot Bird distributed channel intended for cable and satellite viewers which currently number over four million subscribers.

Problems arise with Israeli TV, the First Channel has run into financial problems and the government is wanting to privatise the station. The Second Channel also is under surveillance and may lose the monopoly of advertising with two cable channels being allowed to include commercial transmissions. Aned on the West Bank and Gaze Palestinian TV has now opened transmission from Ramallah on channel E30 in PAL 0500-0730 with Gaza TV taking over 1200-2300.

The UK Metropolitan Police have just completed a £15 million investment into new telephone equipment and automatic exchanges at Scotland Yard. It was revealed that in '95 the Met. system had been hacked long distance from the 'States with nearly £1 million worth of 'phone calls being made via the Met. The electronic loophole has now been plugged and the 'Metphone' system is now

secure (they think!).

MMDS (terrestrial microwave TV distribution) is now on a two year test in Burgess Hill (Convergence Group) and in West Kent (Eurobell Holdings) are running similar tests for three years. Digital and analogue TV will be transmitted during this period, along with Internet and various telephonic type hookups between consumer and cable operator head ends. Frequencies typically used for MMDS are at 2.5GHz with small dishes or Yagis feeding directly into head downconverters.

MORE WRONG WAY **MARINERS**

There is considerable interest in the Round the World 'the wrong way' Yacht Race and particularly so for active short wave radio listeners, some of whom have sent in questions which can now be answered

TWIN UNIVERSAL LNB

Tailored specifically for the European satellite television market, the unique Grundig Microwave Technology Twin Universal LNB is now in production

The unit is housed in a lightweight magnesium casting with a plastics cover. Essentially it is two universal LNBs within one casing so that it can handle two signals independently and so generate two frequencies without the need for switch boxes.

The new unit offers a 0.7dB minimum noise figure and is compatible with digital reception.

Grundig Microwave Technology are not stopping at a twin unit - they expect to launch a Quattro Universal LNB very soon!

here. DXers will be interested to know about Malcolm Thornley, a crew member on the yacht 3Com and school teacher, currently taking a year off to participate in the Race, who lives in Bournemouth. He has initiated quite a following through his World Wide Web site and welcomes participation from around the world. The yacht relies on both the Internet and h.f. radio for daily contact (as this was written they are mid South Pacific, as far from major continents as you can get on this planet) and this is where you can join in.

If you hear 3Com's R/T

communications, Malcolm invites your reception report and will respond with a QSL verification in due course from dry land. All the details, what and how to report, where to address reception reports, plus plenty about the yacht and race are available on the web site which is at

http://3com.bournemout h-net.co.uk and look for the radio page, which is subject to frequent updating. The Race still has several months to run so there are plenty of opportunities to listen in to 3Com and add an historic maritime mobile verification to your collection. Plus here is

provided the unique facility to monitor ever-changing round the world propagation - an educational project in its own

NEW MEMBERSHIP SECRETARY FOR BARTG

The newly appointed Membership Secretary for BARTG is Bill McGill

GODXB, 14 Farquahar Road, Maltby, Rotherham, South Yorkshire S66 7PD, Tel: (01709) 814010, Home BBS: GB7WRG.

Along with dealing with enquiries about BARTG membership, Bill will also handle subs from new and renewing members, changes of address of BARG members and maintains the list of BARTG members.

Bill, like all BARTG committee members, is a volunteer working for BARTG in his spare time. The best times to contact Bill by 'phone are: Tuesdays, Thursdays and Fridays, between 1900 and 2100 and Saturdays and Sundays before 2100.

Following is a list of the complete committee with a brief description of the rôles occupied by each committee member:

Membership Secretary - Bill McGill GODXB @ GB7WRG 14 Farquahar Road, Maltby, South Yorkshire S66 7PD, Tel: (01709) 814010.

SWISS PRE-PAID GSM SOARS

In just two and a half months Swiss Telecom has sold more than 28400 GSM pre-paid cards under the NATEL D Easy label to specialised stores around their market. Daily sales soared to 600 units for the months of October and November alone. Value Cards - used to recharge the NATEL D Easy - also proved very popular. Sales by Swiss Telecom to retailers totalled 19366 units.

With a large proportion in the hands of end users, some 8000 cards have already been used for recharging. It seems that this new kind of charging for mobile call is gaining wide acceptance in

Launched by Swiss Telecom in early October, NATEL D Easy allows customers to make 'phone calls immediately they have purchased their mobile 'phones. All that is necessary for the GSM 'phone to be operational is to insert the NATEL D Easy card. NATEL D eliminates the tedious service initiation, completion of service application and subsequent waiting. What is more at a cost of just SFr120 call credits total SFr80, the balance covers the cost of the card. When the card becomes exhausted, NATEL D users can recharge it with ValueCards which are available at SFr20, 50 and 100.

Based on SICAP (SIM Card Application Platform), NATEL D Easy is an innovative development by Swiss Telecom that has aroused international attention. Indeed the objective of mobile communications providers world-wide is to introduce attractive enhanced service to the marketplace.

Swiss Telecom claim that SICAP is the first platform to utilise the potential of the microchip embedded on the SIM card

The Membership Secretary is the main contact person for all subs payments, enquiries about membership and notification of members' change of address.

Chairman & Contests Manager - John Barber **GW4SKA**

29 Brithdir Street, Cathays, Cardiff CF2 4LE, Tel: (01443) 842643 (0900-1700 Mon to Fri).

John is now Chairman in addition to running BARTG's very successful contest.

Secretary & Publicity Officer - Ian Brothwell G4EAN @ **GB7NOT**

56 Arnot Hill Road, Arnold, Nottingham NG5 6LQ, Tel: 0115-926 2360.

lan handles admin and the publicity side of BARTG.

GB2ATG News Service Editor - Bob Canning GOARF @ **GB7MAD**

Green Lane Cottage, Eardisland, Leominster, Herefordshire HR6 9BN, Tel: (01544) 388350, bcanning@fclass.kc3ltd.co.uk

GB2ATG transmits regularly every month (each evening in the first full week of the month) on h.f. and is also posted to the packet network.

DATACOM Editor - Arthur Bard G1XKZ

9 Linden Close, Oak Park, Cullompton, Devon EX15 1TE, arthur.bard@btinternet.com

DATACOM is the quarterly magazine published by BARTG. It carries all manner of articles related to data comms within amateur radio.

Awards Manager & Component Sales - Nigel Roberts G4KZZ

13 Rosemoor Close, Hunmanby, N. Yorkshire YO14 ONB, Tel: (01723) 890786.

BARTG offers several awards. details can be obtained from Nigel. He also sells BARTG's range of components by mail order.

Publications Sales & Rally Co-Ordinator - Ken Godwin

11 St Lukes Way, Allhallows, Kent ME3 9PR, Tel: (01634) 271548, 101461.3054@compuserve.com

Ken arranges (and staffs most of) BARTG stands at rallies. He also sells BARTG's range of publications by mail order.

G4ATG Station Operator (And Computer Topics) -Mike Kerry G4BMK

2 Beacon Close, Seaford, East Sussex BN25 2JZ, Tel: (01323) 893378.

100577.1452@compuserve.com

Mike operates the BARTG station G4ATG. He is also a specialist in computer related data comms.

President & Mechanical RTTY Topics - Alan Hobbs G8GOJ

83 St Peters Street, S. Croydon, Surrey CR2 7DG, Tel: 0181-688 2564.

Alan is the longest serving committee member of BARTG. He is also the committee's specialist in mechanical RTTY (still a very popular mode of data comms).

Treasurer - Dick Whittering G3URA @ GB7TUT

The Coach House, 28a Flamstead End Road, Cheshunt, Hertfordshire EN8 OHT.

Dick manages the finances of BARTG.

So, there you have it, a full run down of the 1997 **BARTG** committee. BARTG is also on the web at: www.bartg.demon.co.uk

CLUB CALLS FOR 1997

Recently landed on the SWM Newsdesk are details of the operators of the ISWL's Club Callsign GX4BJC/P for 1997. As in previous years, a special ISWL club callsign QSL card is available to anyone who hears or works the station.

QSL cards will be sent out upon receipt of an incoming QSL or reception report. The station can be QSL'd either via the bureau or direct to: David Beale G-10618/GODBX, ISWL Club Call QSL Manager, 'Kenwood', London Road, Louth, Lincolnshire LN11 8QH, United Kingdom.

NATIONAL TRANSMITTER NEWS

Corsham: A new television relay station opened on 19 November 1996 for Corsham in Wiltshire, about 13km north-east

Provided jointly by the BBC and NTL on behalf of the Independent Television Commission (ITC), it is located on a mast on the edge of the Corsham School playing fields. It is designed to bring good television, NICAM stereo and teletext reception to approximately 430 people in Corsham, particularly Brakspear Drive, Furzehill, Poynder Road and the eastern end of Brook Drive.

STATION DETAILS

Channels BBC 1 (West) 51 BBC 2 11 ITV (HTV) 41 Channel 4 47

Antenna Group:

Polarisation:

Vertical (Brook Drive) Horizontal Poynder

Rd/Brakspear Drive

Vertical 8.0W Horizontal 5.0W

Southway: A new television relay station opened on 12 November 1996 for the Southway and Tamerton Foliot areas, about 6km north of Plymouth City Centre.

Provided jointly by NTL of behalf of the ITC and the BBC, it is located on a mast above Whitleigh Wood and is designed to bring good television, NICAM and teletext reception to approximately 430 people in the village of Southway, particularly the western end of Southway Drive and the southern parts of Bampfylde Way. It is also designed to provide good signals to the Seven Stars Lane and Fore Street areas in Tamerton Foliot.

STATION DETAILS

55 Channels: BBC 1 (S. West) BBC 2 62 ITV (Westcountry) 59 Channel 4 65

Antenna Group Polarisation: ERP:

C/D Vertical 10W

Further information from either of the below addresses:

ITC Engineering Information Information **Kings Worthy Court**

Kings Worthy Winchester Hants SO23 7QA Tel: (01962) 848647 **BBC Engineering**

Villiers House The Broadway Ealing London W5 2PA

Tel: 0181-231 9191.

ISWL Club Callsign Operators 1997

Operator Callsign January Bill Trenchard G4EHŪ February Roy Smyth GI4CBG using GN4BJC/P March Nigel Dyche GORRW April Brian Smith GOIER May David Beale GODBX Mike Rutland June **GOVIX** July Paul Westripp **GOSLD** August Fred Connor G4FMI Dick Rugg G2BRR using G4BJC September Roger Provins October GORGJ November Bill Griffiths **GWOUHJ** December Philip Conway G4LAN

SEND YOUR **NEWS TO:**

Short Wave Magazine ARROWSMITH COURT, STATION APPROACH, **BROADSTONE, DORSET BH18 8PW.**

February 2: The 12th South Essex Amateur Radio Society Radio Rally is being held at the Paddocks, Long Road, Canvey Island, Essex. The Paddocks is situated at the end of the A130. Doors open at 10am. Features includes amateur radio, computer and component exhibitors. There will also be a Bring & Buy, RSGB Morse testing on demand (two passport photos

required). Home made refreshments, free car parking with space outside main doors for disabled visitors. Admission is £1. Further information from **David G4UVJ** on **(01268)** 697978

February 2: The Harwell Amateur Radio Society are holding their indoor Radio & Computing Rally at the Harwell Science & Engineering Centre, 1 mile west of the A34 between Oxford and Newbury. Talkin on S22 Doors open at 10am. There will be trade stands, a Bring & Buy, craft exhibitors, bar and light refreshments. Admission is £1 and children are free. Arthur GOKOC on (01235) 815399

http://www.rmplc.co.uk/eduweb/sites/ntaylor/rally.html

February 16: The Northern Cross Rally is to be held at Thornes Park Athletics Stadium, Wakefield - one large hall - just out of town on the Harbury road. Easy access from M1 juncts. 39 & 40 - well signposted and with talkin on 2m and 70cm. Doors open at 11am (10.30am for disabled visitors and Bring & Buy). Further details from Peter GOBQB on (01924) 379680, FAX: (01924) 257445, E-mail: Further rally@waveg.demon.co.uk Web page: http://www.waveg.demon.co.uk /rally/

February 22: The Tyneside Amateur Radio Society will be holding their 11th annual rally at the Temple Park Centre, South Shields. The Temple Park Centre is located on John Reid Road, approached from A194 and with excellent access from all parts. Doors open at 11am with special entry at 10.30am for disabled persons. Admission is £1 on the door. The talk-in station will be provided on S22 from Sam. There is ample parking space for visitors and special arrangements will be made for disabled visitors. There will be a Bring & Buy and all the usual trade stands. More details from Jock GODZG on 0191-265 1718

February 22: The 12th Rainham Radio Rally, sponsored by the Bredhurst Receiving and Transmitting Society. This is the 4th year at the new venue, which is, The Rainham School for Girls, Derwent Way, Rainham, Kent ME8 9PP. Talk in on S22 GB4RRR. Doors open 10am, (9.30am for disabled visitors and items for Bring & Buy). Admission is £1.50, under 14s free. There will be the usual mix of trade stands, Bring & Buy, many special interest groups will also be represented, ie. RNARS, RAYNET, KRG, KEPAC, parking, a licensed bar, food and refreshments. More details from Martin MOAAK on (01634) 365980 at any reasonable time.

February 23: The Barry Amateur Radio & Computer Rally will be held at the Barry Leisure Centre, off Holton Road, Barry. Doors open at 10.30am, (10am for disabled badge holders). There will be trade stands, a Bring & Buy, refreshments, a swimming pool and free car parking. Brian GWOPUP, Tel/FAX: (01222) 832253.

Various Argentine medium wave broadcasters continue to appear on short wave on a vary sporadic basis, relayed by one of the Argentine utility stations. It's believed the relays may be intended for Argentines working in Antarctica, at least in part.

For several years, Radio Rividavia was heard regularly on short wave via a utility station. Now it is one of several Argentine medium wave (and perhaps f.m. outlets, too) being relayed in this fashion.

The airings don't seem to have any particular schedule and are heard very much on a catch-as-catch-can basis. Weekends and special nationwide sporting events involving Argentine teams seem to offer the best opportunities. The frequencies which may be in use include 8.100, 11.055, 13.361, and 20.276.

Radio Nacional Arcangel San Gabriel, the Argentine station in Antarctica, has gone silent again. Short wave listeners now understand that this station comes and goes in concert with activity at Argentina's Antarctic Base. The station begins operating sometime in March and closes for the season sometime in October or November. The station uses 15.476 with call letters LRA36 and normally signs off around 2300

Brazil - Here's a run-down of Brazilian short wave outlets reported recently

Radio Liberal, Belem 4.774

Radio Integracao, Cruzeiro do Sol 4.775

Radiodifusora Londrina, Londrina 4.815

4.825 Radio Cancao Nova, Cachoeira Paulista

Radio Capixaba, Vitoria 4.835

4.845 Radio Meteorological Paulista, Ibitinga

Radio Alvorado, Londrina 4.865 4.866 Radio Sentinela da Amazonia,

Oriximina

Radiodifusora de Roraima, Boa Vista 4.875

4.885 Radio Clube do Para, Belem

4.895 Radio Bare, Manaus

Radiodifusora de Macapa, Macapa 4.915

Radio Alvairada, Parintins 4.965

4.985 Radio Brazil Central, Goiania

Radio Nova Visoo, Santa Maria 5.965

6.000 Radio Guaiba, Porto Alegre

6.020 Radio Gaucha, Porto Alegre

6.170 Radio Cultura, Sao Paulo

9.615 Radio Cultura do Sao Paulo

9.630 Radio Aparecida, Aparecida

9.645 Radio Bandeirantes, Sao Paulo

Radio Marumbay, Florinapalis 9.665

11.705 Radia Nava Visao, Santa Maria

11.815 Radia Brazil Central, Goiania

11.830 Radio Anhanaguera, Goiania

Radio Gaucha, Porto Alegre 11 916

15.135 Radio Record, Sao Paulo

In North America, Brazilian short wave stations are best heard early in the morning at their sign on times (such as 0800 and 0900), during the evening hours on the lower bands and during the afternoons and early evenings on the higher frequencies

The Brazilian government recently expanded the frequency

ranges Brazilian short wave stations are allowed to use. The added bands are: 9.775 to 9.900, 11.650 to 11.700, 11.975 to 12.050, 13.600 to 13.800, 15.450 to 15.600, 17.550 to 17.700 and 21.750 to 21.850. You might want to check 9.820 now and then for usage by Radio Nove de Julho, Sao Paulo which is due on in a few months. It

was active on short wave some 20 years ago!

A few Brazilian short wave stations are reported to be inactive at the moment, including Radio Record on 6.150, Radio Rio Mar on 9.695, Radio Aparecida on 11.885 and Radio Inconfidencia on 15.190 Canada -CKZN, the CBC short wave outlet in St. John's Newfoundland, which relays local medium wave CBN on 6.160 wants to hear from more

of its listeners. The CBC's Don Lockhart says the short wave station is designed to serve parts of the Canadian coast which can't hear the medium wave outlet well enough, but that the station receives very little mail.

We have to wonder whether, if that situation were to continue long enough, the powers that be might begin to question the value of continuing the short wave relay. Letters can be sent to Don Lockhart, CBC, Goose Bay, Labrador, Canada. He can also be reached via E-mail at: dlockhar@nlet.nf.ca.

Chile - A rarely heard Chilean broadcaster is Radio Triunfal Evangelica, a religious outlet operating on 5.825 (or a hair below) which operates daily except Thursdays and Sundays from 2100 to 0100. The station is located in the small town of Talagante, about 30 miles southwest of Santiago.

Unfortunately, the frequency is also used by WEWN, one of the powerful UŚ religious broadcasters during that time period so until, or if, this station ever moves any chance for further reception of the Chilean station appear to be pretty bleak

Colombia - Ecos del Orinoco, from Puerto Carreno, has been reactivated on 4905.5, and is heard as late as 0330, although sometimes it signs off shortly after 0200. Another reactivation is Radio Macarena, Villavicencio on 5.974 variable.

Costa Rica - The University of Costa Rica's short wave station is being heard quite frequently and quite well, too, on 6.105, running with cultural programming in Spanish until sign off just after 0600.

Dominican Republic - Radio

of The Christian Science Manie

Herald Broadcasting's KHBI on the

Pacific island of Saipan is relaying the

service.

Cristal, Santo Domingo, (5.012 variable) has been active on a somewhat irregular basis since it came on the air last year. (A station of the same name was active on this frequency perhaps 20 years ago). The station usually manages to put in only a poor to fair signal at best. Check between 0000 and 0100, but it may or may not be on the air at present. Their address is PO Box 9252, Santo

US government's new Radio Free Asia Domingo. This station carries some English

programming, including commercials.

Ecuador - A very rare catch from this country is Radio Chinchipe (also 'La Voz de Chinchipe') on 3.570, sometimes heard around 0000

Mexico - Tus Panteras, 6.105, resumed short wave transmissions last October, apparently to provide additional coverage of the hurricane threatening Mexico at the time.

After the hurricane passed, the station was silent for a few days, then returned. Unfortunately, most of the private Mexican short wave stations have a history of long periods of inactivity interspersed with brief periods of operation. The Meridabased broadcaster had not been active on short wave for years and it's anyone's guess how long this latest appearance will last. Indeed, it may

Meantime, Radio Educacion, one of the few steadily active Mexican short wavers, plans an increase in both its power and its broadcast hours. The transmitter power will jump from 5 to 20kW and the operating schedule will increase to 16 hours per broadcasting some programs in Russian. Radio Educacion operates on

United States - The US government's Radio Free Asia service

well have disappeared already. day. The station will also begin

Short Wave Magazine, February 1997

is now in operation. Some of the Asian governments who were asked to air RFA programming on their short wave stations said 'no' for fear of offending China, which is not happy about the Radio Free Asia effort. The US government then had to look for other outlets. One which agreed was Herald Broadcasting (the Christian Science Monitor) which is carrying RFA on its KHBI in Saipan. Several transmitters in the former Soviet Union are also relaying RFA, including Kazakhstan, Armenia and Tajikistan. The US government is in the process of building a large short wave station on the island of Tinian in the Northern Marianas. When finished, this station will provide the majority of RFA's coverage, which is intended for Burma, China, Vietnam, North Korea, Cambodia and Laos. The site, not due to become active until late next year, will probably use three 500kW short wave transmitters. Six such units were originally planned but that number was cut back due to budget restraints. Even with the cutbacks the project is expected to cost over \$20 million. Radio Free Asia plans to set up a web site at www.rfa.org so you may be able to find current schedules there. For regular, postal mail their address is 1201 Connecticut Avenue, NW, Suite 400, Washington, DC 20036.

The Voice of America has discontinued use of the remainder of its short wave 'feeders', the last of which provided service to the relay station in Kavala, Greece. Until then, the VoA lacked an agreement with the Greek government, which prevented access to its satellite interconnect system. Now that such an agreement is in hand there's no need for the short wave feeders any longer. Still, it seems there'll always be a chance use may be made of these in emergencies or to test the equipment now and then.

Uruguay - Radio Monte Carlo and Radio Oriental share time on the same transmitter which, at this writing, is off the air for repairs. The stations operate on 6.140, 9.595 and 11.735, the latter being the most often heard in North America. although even that is a fairly rare occurrence. Also inactive at the moment is SODRE on 9.620, although it is expected to return once the transmitter is made operative again. The fairly new Emisora Ciudad de Montevideo on 9.650 (slightly variable) has largely escaped the ears of North American DXers, in part perhaps due to its very early sign off time - 2130, which is mid-Afternoon over here.

Until next time, good listening!

AVON

Bristol International RC:
Tuesdays, 8pm. The Little Thatch
Country Club, 684 Wells Road,
Whitchurch, Bristol. All visitors are
welcome. The club has been formed
so that all radio enthusiasts, whether
they be Licensed Amateurs, s.w.l.s
or CBers' can get together and have
a good natter and do things that
you do in radio clubs. PO Box 28,
Bristol BS99 1GL.

RSGB City of Bristol Group: last Tuesdays, 7pm. New Friends Hall, Purdown, Bell Hill, Stapleton, Bristol BS16 1BG. January 28 - Facts & Fallacies in Amateur Radio by Peter Chadwick MIEE G3RZP, February 25 - The RLO Speaks! - Dave Collins will try to answer all your questions about RSGB matters - if he can't, he will get the answers. Robin Thompson G3TKF on (01225) 420442.

South Bristol ARC: Wednesdays, 7.30pm. Whitchurch Folkhouse Assoc., Bridge Farm House, East Dundry Rd, Whitchurch. January 29-Bring & Buy Car Boot Sale, February 5 - 10m evening and committee meeting, 12th - VHF workshop for newcomers, 19th - Any interest in hand-held rigs by Dave G7PKJ. For more information ring (01275) 834282 on a Wednesday evening.

BEDFORDSHIRE

Dunstable Downs RC: Fridays 8pm. Chews House, High Street South, Dunstable, Bedfordshire. New members and visitors welcome, just drop in or call Paul G7TSJ on (01582) 861936.

BUCKINGHAMSHIRE

Aylesbury Vale RS: Wednesday evenings, 8pm. Hardwick Village Hall, (Hardwick is situated off the A413 between Aylesbury and Buckingham). February 5 -Discussion evening. Gerry Somers G7VFV on (01296) 432234.

DERBYSHIRE

Derby & DARS. Wednesdays, 7.30pm. 119 Green Lane, Derby. Martin Shardlow G3SZJ, 19 Portreath Drive, Allestree, Derby DE22 2BJ on (01332) 556875.

EDINBURGH

Lothians RS: 2nd & 4th Wednesdays, 7.30pm. Orwell Lodge Hotel, Polworth Terrace, Edinburgh. Tommy Main GM4DCL, QTHR on 0131-663 8501 day and evening.

GREATER LONDON

Southgate ARC: 2nd & 4th
Thursdays. Winchmore Hill Cricket
Club, The Paulin Ground, Firs Lane,
Winchmore Hill, London
N21 3FR. January 23 Radio on the air, February
13 - Development of
WWII AI Mk8 by D.
Hawes G8DIS, 27th Radio on the air. M.
Viney G0ANN on
(01707) 850146.

Wimbledon & DARS: 2nd & last Fridays, 7.30pm. St Andrews Church Hall, Herbert Road SW19. January 31 - General activity evening, February 14 - Racal RA17 by G8MOB. (01737) 356745.

HAMPSHIRE

Horndean & DARC: 1st & 4th Tuesdays, 7.30pm. Lovedean Village Hall, Lovedean Lane, Lovedean, Hants. January 28 -Digital communications by GOJEZ, February 4 - Natter night, 25th -Bring & Buy sale. S. Swain (01705) 472846.

Southampton ARC: Mondays, 7pm. This club is now up-and-running after some years of inactivity. New members welcome. Harold McIntyre on (01703) 737715.

HEREFORD & WORCESTER

Bromsgrove ARS: 2nd & 4th Tuesdays. Lickey End Social Club, Alcester Road, Burcot, Bromsgrove. January 28 - Talk, February 11 - Technical topics from RadCom, 25th - Talk. Barry Taylor. (01527) 542266.

Hereford ARS: 1st & 3rd Fridays, 8pm. Many talks and interesting evenings including, February 7 -AGM, 21st - Informal evening. Tim GOJWJ, QTHR. Tel: (01432) 279435 or Paul GODJF on (01432) 353765.

HERTFORDSHIRE

Harpenden ARC: 1st Thursday of the month from September to May, at Aldwickbury School, Harpenden. Morse classes each Monday during term time. Further details from Peter 2E1BDB on (01727) 860631 or John G4JOV on (01582) 765821.

ISLE OF MAN

Isle of Man ARS: 1st Mondays, 8pm Transport House, Fort St, Douglas. Other Mondays, 8.30pm, Royal Naval Assoc., Regent St., Douglas. Every Thursday, The Manx Legion, Peel, 9pm for an informal get together. Chris Wood GD6TWF, 2 Lyndale Avenue, Peel, Isle of Man.

KENT

Dover RC: Wednesdays, 8pm to 10pm during term time. Duke of York's Royal Military School, Dover. Morse classes are held from 7pm to 8pm and Novice training courses are also conducted as required at that time. The club is in the course of registering as a C&G Exam centre and hopes to be operational as such in time for the May exams next year (1997). The club also operates a CB station and encourages practical project work. Brian Hancock G4NPN on (01304) 821007.

LANCASHIRE

Preston ARS: Thursdays, 8pm. The Lonsdale Sports & Social Club, Fulwood Hall Lane, Fulwood, Preston. Eric Eastwood G1WCQ. (01772) 686708.

Mower

Club Secretaries:
Send all details of your club's up and coming even sto:
Short Wave Magazine, Arrowsmith Court, Station Approach, Broadstone, Dorset BH18

NORTH YORKSHIRE

Hambleton ARS: All meetings held at Allertonshire School, Northallerton, 7.30 to 9.30pm. January 23 - AGM, February 6 -Video, 20th - Talk. More details from John GOVXH on (01845) 537547.

NOTTINGHAMSHIRE

South Notts ARC: Wednesdays, 7pm. Meetings held (in term time) at Fairham Community College, Farnborough Road, Clifton Estate, Nottingham. Julie Brown GOSOU. (01509) 672734.

SOMERSET

Yeovil ARC: Thursdays, 7.30pm. The Red Cross Centre, 72 Grove Avenue, Yeovil. January 23 - Microwave communications - Part 2 by G3TSK, 30th - Club station on air and committee meeting. Cedric White, QTHR. (01258) 473845.

WARWICKSHIRE

Mid Warwickshire ARS: 2nd & 4th Tuesdays, 8pm. St Johns HQ, Warwick Div., 61 Emscote Road, Warwick. G8HRI on (01926) 424465.


Stratford-upon-Avon & DRS: 2nd & 4th Mondays, 7.30pm.
Home Guard Club, Main Street, Tiddington, Stratford-upon-Avon. January 27 - Members' evening/demonstration of home-built equipment, February 10 - Kitchen table metal bashing by John Harris G8HJS, 24th - Test equipment, bring your equipment for checking. The Society are again organising a course of instruction for the Radio Amateur Examination of the City & Guilds of London Institute and further details can be obtained by writing to the Chairman of the Society, Mr J. Harris G8HJS, enclosing a stamped addressed envelope. The address to write to is: 57 Evesham Road, Stratford upon Avon, Warks CV31 2PB.

WEST YORKSHIRE

Wakefield & DRS: Tuesdays, 8pm. The Ossett Community Centre, Prospect Road, Ossett. January 25 -Annual dinner, 28th - On the air, February 4 - RAYNET, 11th - Rally preparation, 16th - Northern Cross Rally, 18th - on the air, 25th - Video show. Bob 0113-282 5519 or G3WWF@GB7WRG.



8PW



Home Construction

In this issue I am once again propounding the joys of building your own equipment. The d.i.y. approach to radio offers a lot to the short wave listener. Not only will you have the thrill of using something that you have put together with your own hands - you will also learn much more about radio and how it works than you can by using the latest computer controlled black box. The 'SWM One-valve Project', described in the December '96 issue of SWM, seems to have stirred up a lot of interest and I am looking forward to receiving many pictures and logs from builders of the replica 'Denco Beginner's Simple Short Wave Receiver' who should be entering our competition.

The Global Radio Guide

Short Wave Magazine readers and subscribers in the UK will find a free copy of the Global Radio Guide inside their magazine. This very useful little booklet provides a comprehensive and up-to-date listing of international broadcast stations. We are able to bring this publication to you as a result of close cooperation between Short Wave Magazine and The Association for International Broadcasting Limited.

Dick Ganderton G8VFH

etters

The Editor reserves the right to shorten any letters for publication but will try not to alter their sense. Letters must be original and not have been submitted to any other magazines. The views expressed in letters published in this magazine are not necessarily those of Short Wave Magazine.

Dear Sir

I wonder if any SWM readers out there can help me. I've recently purchased a communications receiver, Benedix RA10. It is a valved set, there are eight thermionic devices in all. Unfortunately, the audio valve is suspect. Does anyone know where to get one from? ! believe it's an ex RAF set. To the left is a large tuning wheel, below it is a b.f.o. switch, and in the centre is the waveband switch, no frequencies, just four red dots along the bottom, on/off volume r.f. gain and, antenna. Does anyone know of such a receiver and if so do they have

Stewart Leeming Rotherham S. Yorkshire

any information?

Dear Sir
I am a disabled short
wave listener and when I
am bed bound, there are
times when I cannot lift my World
Radio TV Handbook and my
Passport To World Band Radio.
Something had to be done, and I
hope the following tip is of some

use to other unfortunate s.w.l.s in the same boat.

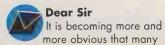
Take a large transparent envelope, cut a square of white card to fit the envelope, rule the card across and also in columns for band, frequency, SIO and station, etc., both sides. When filling in the card, use every other line, that way you have space for other frequencies that one might obtain.

I have two transparent envelopes filled in with all the gen. I required when I cannot get up. My radio, a Sangean ATS803A, is on the bedside table and when I am propped up with piles of pillows, I can still work in comfort.

I have been trying to write to you and send you the above tip, but it is not very often that I write properly. Thank you and your staff for SWM. The date for next month's magazine can't come quick enough.

E.S. Walden-Vincent Great Yarmouth

What is a Scanner?



people who should know better are commenting incorrectly on a subject of which they know little and I feel that some authority should make available a definitive description of what exactly a scanner is and what it is capable of.

The word 'Scanner' is a somewhat loose term used to describe many dissimilar devices in today's world of technology.

The scanner most lay people are probably familiar with is the supermarket Checkout Scanner which is used to scan the goods purchased. The data scanned is sent to the store computer which responds with the price and totals your bill. At the same time the product scanned is deducted from the store stock record and advises the manager when to order fresh supplies. The data scanned is used for many other useful bits of information which is another subject.

We also have the various 'scanners' used in the medical field for examining conditions inside the body. These use ultrasonic sound waves and their echoes are transformed by computer into pictures for the medical practitioners to interpret.

When considering radios, not a lot of people realise that the 'Scanner' principle is also used in everyday products such as television sets and VCRs. When being tuned to receive the various channels the set scans the relevant waveband until it receives an active signal which, if wanted, you then select and allot to the channel number of your choice.

A slightly more sophisticated scanning device is included in the circuitry of most car radios. Again initial tuning is carried out by scanning and selecting from the various wavebands the stations you want and assign to the pre-select buttons, but, in addition there is usually a special button which allows you to scan and select the strongest signal should you stray from the area for which your radio was originally tuned. The uninitiated usually do not realise that many Radio Stations can be received on different frequencies in different parts of the country and as you leave one area so the signal weakens.

Then we have the device about which a lot of

misinformation appears to be currently circulating - the multiband radio receiver. Although having a much wider band of frequencies from which to select it is really not much different in the way it works to the other electronic devices already mentioned. Usually miniaturised into a hand-held receiver it is still simply a radio receiver and nothing more. As with other areas of modern technology the fact that it has a lot of automated (Computerised) functions tends to encourage the uninitiated to look upon it with suspicion and with some fear of it's ability to intrude into what is often considered to be (quite wrongly) areas of confidentiality.

This latter subject is what I call the 'mobile 'phone phobia!'

Some people seem to believe that their analogue cellular 'phone should give them absolute protection and conveniently forget the crossed lines one gets on the traditional telephone system where anyone and everyone can and often do listen in to other people's conversations. This is particularly relevant to international telephone calls where it has been publicly stated that GCHQ monitor every 'phone call into and out of the country - a fact which seems to have gone unnoticed by most complainants of intrusion!

If such multiband radio receivers were to be (unnecessarily) banned I believe the authorities would be opening a flood gate in a number of respects. First of all the subject of compensation would I am sure amount to many millions (if not billions) of pounds if one considered an average price of £250.00 plus the cost of any supplementary equipment, antennas and speakers, etc., and any sets in shops and stores in addition to those already in private ownership and possibly an integral part of a computer. Next I am confident that manufacturers, already aware of the market potential, would rapidly develop a similar, nonscanning, manually tuned receiver which would retain all the other advantages and probably be more efficient than the 'Scanners' currently on the market! So the banning of scanners could very well prove to be a very expensive waste of

I personally feel that scanner owners are providing a service by making people aware that any form of electromagnetic radiation is not secure from being intercepted. This includes mobile 'phones, cordless 'phones, walkie-talkies, next door's VCR and even baby alarms. I am sure that owners of baby alarms would be horrified if they knew their homes were wide open to anyone caring to listen in yet there is no warning of this when purchased.

When it comes to the criminal fraternity using scanners to combat police activities this is nonsense. A scanner, I imagine, is probably the most inefficient way of listening to police broadcasts - and, more to the point, we can't even ban guns, imitation or otherwise, knives, getaway vehicles, crash helmets, etc. Those materials and devices which are banned simply go underground. I rest my case!

K. A. Robinson Potters Bar Hertfordshire

Dear Sir

I was interested to read Dick Ganderton's

observations regarding the decline of attendance at Radio Rallies, SWM September Editorial. For the past eight years I have had experience of Radio Rallies from both sides of the table, as a Trader and also as a customer.

The first few years were good. There were not a lot of Rallies, trading space was cheap and customers came to spend money. Everyone was happy!

But about three years ago I noticed a general decline and trade began to fall off quite rapidly. The people that used to spend money, i.e. those in employment, became more reluctant to buy anything as they faced the uncertainty of not knowing if they would have a job the following week.

This is turn brought about a feeling of apathy and the customer that used to frequent the Rallies became more of a sightseer. Indeed, many that I spoke to openly admitted that they only came to get away from the TV and meet friends or anyone who would stand and talk radio with them.

Now we have Rallies which are more akin to Company Trade Exhibitions staffed by sharp suited personnel standing behind banks of expensive 'black boxes' that very few people can afford to buy and the 'little guy' selling bits and pieces of assorted radio gear at bargain prices, has virtually disappeared. There also seems to be an increasing amount of stalls selling a right 'dolly mixture' of items amongst which you will find dried flowers, toy cars, toffees and telephones.

This is quite ridiculous. Why these traders are allowed the facility within a Radio Rally is quite beyond me. What they are selling has absolutely nothing at all to do with Amateur Radio. Is it really necessary?

And to make matters worse, every Rally now suffers from an invasion of computers. Are the Computer Fairs so popular that these Traders can't get a place to do their business there?

As the general costs of living spiral ever upwards contrasting with wage settlements of between one and three percent for the majority, it is little wonder that people have become apathetic and disillusioned as they realise that the money which they have worked so hard for is now only providing an existence. Certainly customers attending Rallies now seem to have less money to spend than five or six years ago.

If there is to be a future for Radio Rallies in this country, then I sincerely believe that the only way is to make it attractive to Amateur Radio enthusiasts by making them a cheap way of selling and buying. To prove this point, go to any Rally and there are now only two types of trade doing any real business.

The Bring & Buy stand where customers will push and shove each other desperately seeking a bargain and at events with outdoor facilities, the 'car booters'. So, let's get rid of Toffee and Telephone Merchants and encourage the small traders back by offering them cheap and economically viable space in preference to the full time professional business trader.

If the 'Big Company' boys find this idea objectionable, then they should think very carefully because their future is far more dependant upon the success of Radio Rallies than the small time 'Ham Radio' trader.

Paul Beckett Nr. Crewe Cheshire



l own a Racal RAII 7L receiver which being

general coverage, responsive, simple to use, has given me hours of enjoyment. While using the receiver, I have wondered what the receiver's history is.

Is there any way I can trace the receiver's history? The receiver's markings are as follows: Rear of chassis, Serial No N5346, Year SK. Front panel RAC2413, QL Year.

While reading through your excellent magazine, I have noted that there has been frequent mention of the RA17L, yet I can not recollect seeing any user group for Racal radios. Does one exist and if so what is their address?

I can't remember seeing any RA17L modifications, alterations, add-ons, etc., do they exist, do any of your readers have any, do you have any back issues showing these? I have just replaced the rectifier valve GZ34 due to failing emission. Is there a recognised solid state version which can be plugged into the valve holder without damaging or impairing the performance or modifying the set

I. G. Bennett Whitley Bay Tyne & Wear

Dear Sir

Re: the film scale of my R210 receiver featured in SWM January 1990 by Tom Harrison GM3NHQ. I have

Tom Harrison GM3NHQ. I have just been able to build a converter for same with the kindly help of Bryan Robertson G4POL, Woodstock, Oxon, whose address you gave me four years ago.

However, I have now noticed that the film scale is damaged beyond repair and wonder if you or a member of your staff would be able to help me in finding a replacement. I seem to remember that this subject has been featured in your magazine a long time ago by one of your subscribers.

I also contacted J. Birkett of Lincoln, and he informed me that one of his clients had a replacement being made up by means of a photographic process, but he is unable to trace this gentleman. I do hope there is a way out of my predicament.

P.S. The size of the film is, off by 70mm wide with a sprocket track running along the edges.

W. J. Borgardts Malvern Worcs.

Is there something you want to get off your chest?
Do you have a problem fellow readers can solve?
If so then drop a line to the Editor.
IF YOUR LETTER IS PUBLISHED YOU
WILL RECEIVE A £5 YOUCHER TO
SPEND ON ANY SWM SERVICE

SWM SERVICES

SUBSCRIPTIONS

Subscriptions are available at £25 per annum to UK addresses, £30 in Europe and £32 (Airsaver), £37 (Airmail) overseas. Subscription copies are despatched by accelerated Surface Post outside Europe. Airmail rates for overseas subscriptions can be quoted on request. Joint subscriptions to both Short Wave Magazine and Practical Wireless are available at £42 (UK) £47 (Europe) and £51 (rest of world).

Components for SWM Projects

In general all components used in constructing SWM projects are available from a variety of component suppliers. Where special, or difficult to obtain, components are specified, a supplier will be quoted in the article.

The printed circuit boards for SWM projects are available from the SWM PCB Service, Badger Boards, 87 Blackberry Lane, Four Oaks, Sutton Coldfield B74 4JF. Tel: (0956) 374918 (Mon. - Fri. 9am - 5.30pm).

Photocopies and Back Issues

We have a selection of back issues, covering the past three years of SWM. If you are looking for an article or review, or whatever that you missed first time around, we can help. If we don't have the whole issue we can always supply a photocopy of the article. Back issues are £2.60 each, photocopies are also £2.60 per article, plus £1.00 for subsequent parts of serial articles.

Binders, each taking one volume are available for £6.50 plus £1 P&P for one binder, £2 P&P for two or more, UK or overseas. Please state the year and volume number for which the binder is required. Prices include VAT where appropriate.

Orders for back numbers, binders and items from our Book Service should be sent to: PW Publishing Ltd., FREEPOST, Post Sales Department, Arrowsmith Court, Station Approach, Broadstone Dorset BH18 8PW, with details of your credit card or a cheque or postal order payable to PW Publishing Ltd. Cheques with overseas orders must be drawn on a London Clearing Bank and in Sterling.

Credit card orders (Access, Mastercard, Eurocard or Visa) are also welcome by telephone to Broadstone (01202) 659930. An answering machine will accept your order out of office hours and during busy periods in the office. You can also FAX an order, giving full details to Poole (01202) 659950.

Technical Help

We regret that due to Editorial time scales, replies to technical queries cannot be given over the telephone. If you require help with problems relating to topics covered by *SWM*, please write to the Editorial Offices, we will do our best to help and reply by mail.



Lowe Electro

NUMBER ONE FOR SHORT WAVE AND SCANNERS



Following on from our hugely successful Europa and the more recent HF260, we now present the HF250, Europa...

Our HF250 has proven that performance is a key factor in anyone's choice of receiver but more important than that, today's busy SWL'S need a receiver that is uncomplicated and truly easy to operate. The HF250 EUROPA offers performance through an improved front end with magnetically shielded inductors

and low-noise switching diodes. Together with a tighter IF filter bank, this offers a lower- noise level, excellent sensitivity with good strong signal handling and better selectivity, making it the ideal choice for the serious Dxer and the dedicated listener too.

The HF250 Europa includes a synchronous detector with selectable sideband with a deep lock range, offering lower distortion audio for long periods of programme listening that also helps with fading. Users will also like the RC250 remote commander that allows tuning, mode changing, memory selection and programming and a number of other functions.

The bright, clear, backlit liquid crystal display shows frequency to 100Hz resolution, or contents of the 255 memory channels, which store mode filter settings as well as frequency. A bank of LED's keeps you informed as to what mode you are in and a separate moving coil meter tells you the received signal strength. All the information you need for easy operation is there at a glance.

There are two rotary controls for volume and tone plus another for tuning. In addition there are just seven other push-buttons controlling a wide range of functions but keeping the operation very, very simple. Behind this simplicity, we've concealed an impressive array of advanced features for those who need them, including filter selection, clock and timer functions, attenuator, memory store and recall.

The HF250 Europa is superb for audio broadcasts but is also ideally suited to those interested in data communications too. A fixed level output on the rear panel makes connection to external decoders very easy. We haven't forgot those who like to control their receivers from their computers either and the HF250 Europa has a built-in RS232 interface. We supply a lead from the HF250 Europa to 9-way RS232 connector for direct connection to most modern PC's. A free MS-DOS-based control program is also included to get you started but advanced users may want to look at our RCON control software for more advanced features.

If you need more details, we have a brochure describing the HF250 Europa in our shortwave information pack. For those already aware of our legendary skills in design and manufacture plus the excellent reputation we have built up with our previous award-winning quality products and first-class support, you can order right away!

And the price.... just £799.00 plus carriage.

JPS COMMUNICATIONS ANC4



Plagued by noise? Perhaps local powerline noise, or maybe TV timebases or even local industrial noise, if so, you need an ANC4! This device sits between your main antenna and receiver and collects an "interference" signal which it combines with the main signal and subtracts the interference, leaving you with a much cleaner signal

just £189.95 plus carriage.

RF SYSTEMS MAGNETIC LONG WIRE BALUN

There's no point in having a good receiver without a good antenna. The MLB is the best way we know to convert a length of wire into a great antenna system which will also help to elimintate interference.

just £45.00 plus carriage

MVT7100EX



Whether you want to monitor airband, marine or ham radio frequencies the MVT7100EX is the one for you! As well as a complete range of memory control and scanning facilities, it also has excellent receive performance. Our best selling scanner...

Lowe Price £299.00 plus carriage

AIRMASTER ACARS DECODING SOFTWARE

The launch of our Airmaster ACARS decoding software took the aviation world by storm and the new V3.00 is selling even better.! To access the wealth of aviation data communications, all you need is a reasonable airband receiver tuned to 131.725MHz and at least a 386 IBM compatible PC plus AIRMASTER and you are there! Flight numbers, tail numbers and engineering infomation and other data is there waiting to be looked at!

AIRMASTER V3.0 £89.95 plus carriage

AIRUP (upgrade from V2 to V3) £29.95

nics Ltd



With the launch of our HF 150 short wave receiver, we set amazing new standards for performance against price. Despite a couple of price increases over the years, the HF150 still offers this superb value for money. No one

has come even close to meeting these standards, which shows why even after five years in the market, it is still the number one selling communications receiver and an ideal choice for those about to buy a new receiver but having to watch the pennies.

Frequency coverage of 30kHz to 30MHz includes all short-wave broadcast, marine aviation and amateur bands, and AM, USB and LSB modes mean that nearly all voice modes are covered. For those who like to listen to radio broadcasts rather than looking for exotic DX stations, the HF150 offers unrivalled audio quality via the selectable sideband synchronous detector and a special hi-fi filter setting. We know a number of customers using the '150 as a tuner in their hi-fi systems and that leads me to another of its qualities - the look. Honestly it will not be out of place in your living room, allowing the whole family to benefit from global transmissions with a rich content of music, culture and current affairs from around the world.

The SSB filter is selective enough to allow reception of utility stations like long-distance marine or Trans-Atlantic aviation and the ssb performance is also ideally suited to data modes like FAX, RTTY, and NAVTEX. Indeed a growing number of boat owners are specifying the HF-150 marine version together with our Modemaster software as an on-board weatherfax monitoring station.

The HF150 on its own will provide years of entertainment with enough performance to satisfy a huge number of listeners - there are nearly nine thousand of you out there already. We do however have a complete range of accessories to add operational convenience, like the KPAD1 keypad which allows direct frequency entry or selection of one of 60 memory channels. You can also add a backlight to the LCD, or carry case for portable operation and the IF150 interface can add computer control. By the way, it comes complete with a 12V mains power supply and has provision for battery operation too. These can be dry cells or built-in charging circuit can charge Ni-Cads if you wish.

If you want to improve performance at a later date then consider the matching PR150 pre-selector or AP150 audio processor and amplifier for improved selectivity and audio performance. There's even a neat-looking rack system to store all these items together!

The HF-150 series starts at just £419.00 plus carriage.

For some this is an ideal short wave receiver - for a lot of others it may be the only short wave receiver they will ever need.

RCON - A WORLD LEADER IN RECEIVER CONTROL

RCON, our windows-based receiver control application launched a couple of months ago has quickly established itself as a market leader, with lots of users commenting on how we'd managed to achieve so many functions but still have an application that is so easy to set up and get working! Since the initial launch, we have been busy making more receiver drives available. The first batch will be to add ICOM ICR8500, AOR AR7030, Yaesu FRG100 and Kenwoodf R5000. These will probably not be available at the same time but if you are interested, drop us a line and we'll keep you informed of developments as they happen. Just to remind you, RCON currently supports the HF250, HF250E, HF150, NRD535 (plus RTTY board if you have it!), AR8000, AR5000 and AR3000A.

At just £49.95 plus carriage, RCON is superb value for money, costing

less than half that of some of its competitors

Bristol & Wales

79 Gloucester Road, Patchway, Bristol BS12 5QJ

Branches at...

Tel 0117 931 5263 Fax 0117 931 5270

East Anglia

152 High Street, Chesterton Cambridge, CB4 1NS Tel 01223 311230 Fax 01223 315099

North East

Unit 18B Airport Industrial Estate Newcastle, NE3 2EF

Tel 0191 214 5424 Fax 0191 214 0761

Yorkshire

12 Station Road, Crossgates Leeds, LS15 7JX Tel 0113 232 8400 Fax 0113 232 8401

South West

117 Beaumont Road St Judes Plymouth PL4 9EF Tel 01752 257224 Fax 01752 257225

Lowe Europe BV

Schutstraat 58 7901 EE Hoogeveen, Netherlands Tel +31 528266308 Fax +31 528272221

Need more info? We've got some great info packs available to help you choose the most suitable products for your needs. Packs of interest to amateur radio operators include HF transceivers, VHF transceivers, Antennas, Data Comms and Amateur accessories. We also have packs dedicated to GPS receivers, scanners and decoding. To order any of our packs, just send us four first class stamps for each pack requested plus your full name, address and telephone number to our Matlock address and we'll do the rest!

> Lowe Electronics Ltd **Chesterfield Road** Matlock Derbyshire DE4 5LE

Tel 01629 580800 Fax 01629 580020 Email: info@lowe.co.uk URL: http://www.lowe.co.uk

Showroom opening hours are 9.30am to 5pm Mon-Fri and 10am to 4pm on Sat, but check with our local branches as times may vary



Yupiteru MVT-9000

Alan Gardener recently fought his way though the crowd and got his hands on the very latest offering from Yupiteru. Here he reveals his findings.

uring the last decade I have watched with interest the rapid development of hand-held scanners. From the first generation of not quite pocket sized receivers offering limited frequency coverage, slow search and scan speeds, poor sensitivity, heavy battery consumption and minimal operating features to the latest designs with features which would not have seemed possible, even just a couple of years

The past few years have produced a distinct rivalry between two of the main manufacturers of scanning receivers, AOR and Yupiteru, as each takes it in turn to try and produce a more attractive product than its competitor. This

14

generated a great deal of discussion between enthusiasts as they extol the virtues of each new model. AOR stole the show for some time with the AR8000, but now Yupiteru have launched the MVT-9000 which many people are expecting to be the hand-held scanner of 1997. I was lucky enough to be able to try one of the first to enter the UK and put it through its paces.

External Appearance

I think the first thing that struck me was the styling of the MVT-9000 which reminded me of a hand-held cellular telephone. This is due to the slightly indented keyboard which curves in towards the centre in order to present a fairly constant key depression range across the face of the front panel. This makes the keyboard pleasant to operate and naturally guides the operators fingers towards the main keys. Above the keyboard is a custom l.c.d. display which consists of a dot matrix area which is used to display graphical and alpha-numeric data and above it a pre-defined text area which is used to display the main operational information. This gives much greater visibility of the display than would be possible with just a dot matrix type l.c.d. panel. The upper part of the front panel is occupied by

loudspeaker

grill, main

switch and

power

2nd function button. The left hand edge of the receiver has three small buttons to select the display and keyboard illumination, operate the monitor function and lock the keyboard and controls to prevent accidental operation. The right hand side of the case has sockets for an earphone and external 12V d.c. power supply whilst the top edge of the receiver has a BNC socket to connect an external antenna, volume, squelch and rotary tuning dial. The tuning dial is situated towards the extreme right-hand front edge of the panel and as such is fairly easy to operate, but I did find my finger catching the volume control on one or two occasions. The overall size of the unit is 66(w) x 175(h) x 40mm(d) including knobs. This makes it a comfortable fit in the palm of your hand.

My own preference would have been for it to be slightly smaller, but that would almost certainly have been at the expense of build quality.

Well Built

Internally the receiver is very well constructed with all the main receiver boards enclosed within a pressed metal enclosure. The control board is also screened and is linked to the receiver by means of a short flexible printed circuit board cable. Judging by the amount of internal electrical screening, Yupiteru have taken no chances with the design in order to ensure that it would pass the EEC EMC regulations, which are now mandatory before items can be CE marked and sold within the European community. This legislation is good news as it should ultimately reduce the number of spurious

emissions and electrical noise produced by electronic products which could otherwise ruin radio listening in urban environments.

Main Features

The receiver is capable of tuning from 530kHz to 2039MHz in step sizes of 50, 100, 200, 500Hz 1, 5, 6.25, 8, 9, 10, 12.5, 15, 20, 25, 30, 50, 100 and 125kHz. It can receive n.b.f.m. w.b.f.m., a.m., narrow a.m., l.s.b., u.s.b. and c.w. The narrow a.m. mode being particularly useful for the reception of short wave stations in crowded broadcast bands. The unit has twin v.f.o.s, 1000 memory channels in 20 banks of 50, 20 search banks which are labelled A-J and a-j, all of which can be given up to a nine character long alphanumeric name. The memory and configuration settings are stored in EEPROM memory so no worries about losing data when the batteries go flat. Like the AOR AR8000 the receiver has a bandscope but more of that later.

Yupiteru have also included a Duplex facility, which allows you to programme in a standard frequency offset. So if you are listening to duplex transmissions such as amateur radio repeater stations you can quickly check for the presence of local signals on the input frequency. The other method commonly used by scanner owners to perform this function is to programme base transmit and receive frequencies into adjacent memory locations. If a limited memory scan is then selected the receiver will tune to the base receive frequency once the base transmission has ceased or if the scan resumes. Unfortunately, the

MTV-9000, like its predecessors, has a global delay setting which cannot be stored on a channel by channel basis. This has a default value of about one second with an optional additional delay of around three seconds, which makes this method of duplex monitoring difficult.

Operation

In operation the MVT-9000 has a similar keyboard layout and style of data entry which should be familiar to existing Yupiteru owners. As is the case with most designs of this type second function key is required in order to provide control of all the functions with only a limited number of buttons available. Fortunately Yupiteru have chosen to site this in a convenient spot next to the power switch which makes it very easy to find, and the electronic latching means that you don't have to use both hands to drive the keyboard. I don't really want to comment too much on the standard features which by now are fairly common on most hand-helds in this price range. All of them do pretty much the same sort of thing and but have slightly different methods of operation, for this reason I would always recommend buying from a dealer who will let you exchange the model if you find it doesn't suit your style of operation.

You can link search banks and memory banks, set the mode and tuning step size independently from the internal factory set band plan, set search pass frequencies and edit the titles of search and memory banks and individual memories. This is achieved by a combination of button pressing and knob turning, it can be more than a bit time consuming if you forget which way to turn the dial. In use the alpha-numeric display alternates between the bank name and

Short Wave Magazine, February 1997

individual memory name which can be a bit distracting at times, but it would be difficult to think of any other way to provide the information without the display becoming overcrowded.

As you can imagine, loading up 1000 memories with frequency data is quite time consuming and trying manually to alphanumerically tag them all could be classed as being worth some form of award for lifetime achievement. This is where a computer interface really comes into its own as you can up and download memory banks with relative ease. A great facility if you want to visit special events such as airshows, just sort the frequencies in your database, convert them to a suitable format to export to your scanner press the Enter key and away you go. However, a quick check of the operating manual reveals that there is no computer interface port - I don't believe it! Although the number of people using computer/scanner combinations is still relatively small it is an increasing trend, not to mention the other uses for a such a facility, plugging in an Optoelectronics Scout frequency counter to


local

transmissions for example.

One of the more interesting aspects of the receiver is the Bandscope display which seems to be becoming a fairly common feature on the more upmarket hand-helds these days. The Bandscope allows you to see activity on adjacent frequencies providing the receiver has stopped searching or scanning. In theory this is a great idea as it allows you view signals up to ±800kHz either side of the frequency the set is tuned to. A marker can be moved by means of the tuning knob to determine the frequency of any signal displayed on the screen

press of the monitor button temporarily tunes the receiver to the marker frequency. Pressing Monitor and Enter sets the marker frequency as the new v.f.o. frequency - a nice touch. Fun as this is, I can't help but feel that Yupiteru could have made a lot more of this feature by incorporating a 'peak-hold' function so that you can leave the display running and review transmissions that have occurred without having to keep your eyes permanently glued to the screen. The facility to load memories from the display, or the ability to jump directly to the next active frequency during searches could also have

been considered. Still it's the best bandscope of this type that I have seen



▶15 Receive Performance

Leaving the Bells and Whistles aside and concentrating purely on the reception of signals, I was pleasantly surprised by its performance on the short wave bands. Reception of a.m. broadcast stations and s.s.b. amateur and commercial signals with the supplied flexible antenna was very good, although replacing it with a 2-3m length of wire made a significant improvement. Connecting an external short wave long wire antenna was not quite so successful, as the large number of extremely strong broadcast signals present resulted in a cacophony of intermodulation distortion. Switching the internal attenuator on made a dramatic improvement and although a few spurious signals could still be heard I'm sure a bit more attenuation or the use of an external pre-selector would have solved this problem. I tried comparing the MVT-9000 with my dedicated short wave receiver by providing both with a feed from an active antenna. For the most part this produced



identical results, it was only under extremely crowded band conditions or in the presence of strong broadcast signals on adjacent frequencies that the dedicated short wave receiver showed its true worth. Performance on the medium wave broadcast band was very good for a receiver of this type, and the ability to switch off the internal ferrite rod antenna must make it attractive to listeners who would prefer to use a directional loop antenna on this band.

The v.h.f. and u.h.f. performance was also good with a measured receive

sensitivity of -117dBm (\sim 0.3 μ V p.d.) @ 150MHz for 12dB SINAD n.b.f.m. and -108dBm (\sim 0.9 μ V p.d.) @ 150MHz for 10dB S/N wide a.m., -110dBm (\sim 0.6 μ V p.d.) @ 150MHz for 10dB S/N narrow a.m. The values didn't seem to vary across the main operating frequency ranges and would appear to be in line with previous Yupiteru models.

Although the figures are not sparkling, the actual performance seemed to be better than that indicated by the measured results. I can only assume that this is due to the characteristics of the recovered audio which had a

small amount of residual background noise present, even on very strong signals.

The intermodulation performance was adequate and varied slightly depending on the choice of frequencies. On average a measured 3rd order intercept point of -25dBm for a 100kHz frequency spacing was obtained, which is fairly typical for a modern design of this type. With an external log-periodic

antenna connected I did notice some spurious signals from local paging transmitters in the v.h.f. aircraft band but these were also observed on my base station scanner, so I shouldn't be too critical of the performance. Using the supplied antenna or a loft mounted broadband antenna I didn't notice any unwanted signals, so most users would probably not experience any problems unless they live in a major urban area or close to an amateur radio, p.m.r. or paging base station.

SUMMARY

The MVT-9000 is a very attractive, wide frequency coverage scanning receiver offering good performance, particularly on the short wave bands. It is relatively easy to operate and provides a large number of features which most owners will find a use for. The Bandscope function is extremely interesting to watch, particularly when monitoring h.f. broadcast stations and propagation conditions change, although its usefulness as an aid to monitoring is somewhat limited.

I suggest that the lack of a computer or RS-232 port will be seen as a major limitation by potential owners, many of whom would consider it to be an essential requirement on a top of the range model. This facility is especially useful when trying to maintain the contents of 1000 alpha-numerically tagged memories. In addition it would be nice if it was possible for more experienced users to be able to modify the internal bandplan and configuration details, as the values programmed into the review model were not ideally suited to the UK and any current allocations are liable to change as a result of new frequencies and modes being made available for commercial use.

I would definitely say that the MVT-9000 was worthy of being called Yupiteru's flagship handheld receiver, although its price and the competition from other manufacturers may influence many people's decision to buy one - only time will tell if this model is destined to become a Classic.

My thanks to Waters and Stanton Electronics, 22 Main Road, Hockley, Essex SS5 4QS. Tel: (01702) 206835, Fax: (01702) 205843, for the loan of the review model. The MVT-9000 has an RRP of £489.

OMMUNICATIONS

Q-TEK

Q-TEK APOLLO 2000

A brilliant new compact indoor antenna that covers 0-1650MHz and is just 20" tall (collapsed). Supplied with coax and BNC plug fitted. Are you looking for a compact indoor antenna that covers VHF/UHF and short wave. The Apollo 2000 offers the best possible performance available from an indoor antenna. It gives excellent performance on SW. Thanks to its built-in magnetic balun feeding a multi telescopic array and even greater HF performance can be obtained by utilising the earth point supplied at the base of the antenna. VHF/UHF performance is maximised thanks to its adjustable telescopic

ONLY £49.95 P&P £5

O-TEK HF INDUCTIVE INTERFACE

Do you own a scanner with short wave coverage? Have you ever heard SW signals on it? Do you find that all you hear is noise? We've now solved your problems.

Presenting the Q-Tek HF inductive interface. Allows the connection of any external long wire of HF antenna to any scanner that has a BNC connector. No direct contact is made with the actual receiver so therefore the usual overloading and noisy breakthrough problems are eliminated. Simply connect the long wire antenna to the push terminal on the top of the interface and attach to your scanner in place of you existing antenna. We guarantee you'll notice a difference. (0-30MHz)

Q-TEK HF-30

An amazing new design concept in compact HF antennas. Thanks to its six-stage multi resonant coil system stacked vertically utilising a magnetic balun at the base you can obtain better results than ever. Experienced from a compact-vertical HF antenna. (S0-239 fitting:- 4" high - clamps to any mast up to 2" dia).

SUPERB HF SHORTWAVE ANTENNA

SCANNING ANTENNAS

NEW

dipoles.

AIR-44'N'

NEW AIR-44'N' Prof. quality airband antenna (Base - Civil & Military Air). Thanks to the huge success of the Air-33 we have now produced a slighter higher gain version with a low-loss N-type fitting (1.7m long). (Gain 6.6/9.65dBi). £69.95 P&P £8

AIR-33...1m long (3/6dB)£44.95 P&P£5

NISSEI HS-8000

Miniature wideband scanning antenna covers 25MHz-2.8GHz.

Includes 5m coax + BNC fitted. (4" long).

RRP **£24** 95 P&P £1

DB-770H

Telescopic antenna with wideband RX 25 -1300MHz RRP £24.95 P&P£1

TSC-2602

Flexible Wideband Antenna 25 - 1300MHz 14" Long. Superb for scanners.

£22.95 P&P £1

NEW DB-32

A miniature wideband antenna. Receives 30 -1200MHz. BNC fitting only 1.5" long. It's superb (for its size).

RRP £29.95 P&P£1

TSA-6671 New ultra small BNC magmount. Amazing. Allows you to use any existing BNC antenna from your scanner to transceiver on your car without having to purchase a car antenna. (Supplied with 3m miniature coax + BNC fitted)

Our price £22.95 P&P £1

HANDHELD ACCESSORIES

MULTI-BUY



FP-300 Deluxe over the ear earpiece. Buy 1 £9.95 + £1 P&P. Buy 2 £15.00+ £1 P&P.



MA-339

Mobile holder for handhelds

QS-200 Air vent holder...... ...£9.99 QS-300 .Desk stand .£19.95 P&P £2 on all mounts



the belt or attached to the quick release body holster.

P&P£1

SCANMASTER SP-55

Boost reception of your scanner with this pre-amp. 25-1500MHz, variable gain, band pass filters.

RRP £69.95 P&P £3.50



5th EDITION UK SCAN DIRECTORY

£18.50 P&P FREE

***EL2** SCANNER BUSTERS 2

Overcome new technology and listen into what you want to hear. OUR PRICE F6 00 P&P1

H.F. ACCESSORIES

VECTRONICS AT-100



This is a superb self contained antenna system for inside the house/flat. (built in preselector). RRP £79.95 P&P £4

Sony AN-1 active antenna system£68.95 P&P £6 Sony AN-100 active antenna£49.95 P&P £5 Sony AN-71 pull out S.W. antenna£9.99 P&P £1



500kHz-30MHz ATU with built in balun. Ready built **£69.00** P&P £5

CTU-8 shortwave ATU**£49.00** P&P £5 AT-2000 ATU with Q selector£99 P&P £5

NEW SP-1 SPYWIRE

Ideal for any receiver. Receives all short wave bands. All mode, no ATU required. Built in balun. SO239 connection.

27 FFFT ∩ HOOK SO239



Be protected this summer! Inline lightning surge protector.

INTRO PRICE £19.99 P&P £1



QTEK LW-2

The ultimate in high quality long wire antenna kits. Complete ready to go wire antenna that should last forever - don't forget

you get what you pay for! (0-30MHz) length - adjustable up to 150ft. **£39.95** P&P £5.

(All parts - high quality and replaceable)

DON SHOWROOM & MAIL ORDER:- 0181-951 5781/2



Address: - 132 High St. Edgware, Middx HA8 7EL



HAYDON

COMMUNICATIONS

HANDHELD SCANNERS



ICOM IC-R10

Wideband scanning receiver covers 0.5MHz-1300MHz (all mode). Full computer access capability.

RRP £379

FREE DB-32

AOR AR-8000

The ultimate h/held scanner covers everything from 500kHz-1900MHz without gaps. All mode AM, NFM, WFM, USB, LSB + CW. RRP £410.



 Case for 8000
 AOR soft case
 £17.95

 AR-5000
 Comms receiver
 £1499.95

 ABF-125
 Airband filter from AOR
 £29.50



YUPITERU MVT-7100EX

100kHz-1650MHz. Wideband scanner with SSB. RRP £349.95

OUR PRICE £259.95



NETSET PRO-44

50 channel handheld scanner. Listen to aircraft, ham, marine, public services and much more. RRP £149.95 OUR PRICE **£99.95**



TSA-6201

Extension speaker with volume control.

OUR PRICE **F1499** P&P£1

SCANNING RECEIVERS



ICOM IC-R8500

The ultimate all mode base receiver. 100kHz-2GHz. Part-

ex your old receiver and move into the 21st century. RRP £1695. OUR PRICE £1549

Interest free credit available. Send us four post-dated cheques for £389 (incls. P&P UK mainland).



AOR AR-5000

Wideband all mode base receiver. Covers 10kHz-2600MHz (all mode).

RRP £1749. OUR PRICE £1549.95



AOR AR-7000

- ★ All mode communications receiver ★ 100kHz-2GHz
- ★ True digital signal processing
- ★ Spectrum display
- ★ Infrared remote control

OUR PRICE EPHONE

POWER SUPPLIES



PORTABLE 12V POWER STATION

Will deliver 50 amps peak. Charges from AC mains or trickle charge from car cigar lighter

using lead supplied. Has 12AH sealed cell and dramatically reduces HF car electronics noise. RRP £54.95.

OUR PRICE £46.95
Next day delivery £8.00

WARNING!!

Not all advertisers are authorised stockists for the products they sell. Manufacturers advise customers to purchase from authorised dealers to ensure full company guarantee back-up. Haydon Communications sell only brand new factory sealed stock direct from the manufacturers and are authorised for all its brands.

Why buy from Haydon Communications?

- ★ Our massive buying power gives you the best possible deal
- ★ We have friendly expert advisers on hand who can offer advice and full demonstration
- ★ We offer the fastest mail order department in the business
- ★ We have fully trained service personnel
- ★ Price promise: we always try to ensure our prices are competitive and are rarely beaten
- ★ Unlike our competitors who are closing branches all over the country, we are expanding. Our West Midlands branch is located a few miles west of Birmingham in Brierley Hill. This now gives you the opportunity to take advantage of our low pricing and still shop locally.

NEW PRODUCTS NEW PRODUCTS NEW PRODUCTS NEW PRODUCTS NEW PRODUCTS NEW PRODUCTS NEW PRODUCTS

TELESCOPIC MASTS

QUALITY PRODUCTS AT AFFORDABLE PRICES TELESCOPIC MASTS

5 section telescopic mats. Starting at 2½" in diameter and finishing with a top section of 1½" diameter we offer a 8 metre and a 12 metre version. Each mast is supplied with guy rings and stainless steel pins for locking the sections when erected. The closed height of the 8 metre mast is just 5 feet and the 12 metre version at 10 feet. All sections are extruded aluminium tube with a 16 gauge wall thickness.

8 mtrs £69.00. 12 mtrs £98.00. Carriage £8.00.

QUALITY USED EQUIPMENT



AOR AR-3030

Communications

receiver with VHF converter. Immaculate condition.

condition.	£549).95
FRG-100	VGC	£349.95
HF-225	Immaculate condition	£399.95
HF-150	VGC	£299.95
FRG-7700	VGC	£299.95
FRG-7	VGC	£189.95
R-5000	Immaculate	.£699.95
R-5000	As new with VHF converter	£799.95
HF-150	Complete system	.£649.95
IC-R70	VGC	£399.95
FRT-7700	SW ATU	£59.95
AT-1000	SW ATU	£69.95



Opto Scout

AR-1500Ex

ICOM IC-R7100

0.1-1300MHz all mode£149.95

£249.95

£999.95 Immaculate condition.

As new.

TOO!		
IC-R7000	Wideband scanner	£749.95
AR-3000	VGC	.£599.95
PRO-2036	Base scanner (as new)	.£199.95
AR-2800	All mode scanner (base)	.£249.95
PRO-2039	Latest model desk top	.£129.95
Handhelds		
AR-8000	As new (all mode)	.£249.95
MVT-7100	As new	.£199.95
Icom R-1	Miniature handy	.£179.95
PRO-32	(66-88/108-174/380-512)	£79.95
MVT-7000	Excellent condition	£179.95
AR.2700	2 months old	£149 95

SECTIONAL MASTS

Aluminium mast sets available in 4 x 5 foot sections. Each section is swaged on its end so that they slide into each other. The final section is left plain to allow for a mast cap or pulley assembly. Each mast totals 20 feet in height and is available in the following sizes:

1½" dia £19.95. 1½" dia £29.95. 1½" dia £36.00. 2" dia £45.00. Carriage £8.00.

WHY BUY FROM ANYWHERE ELSE?

OPTOELECTRONICS - AT THE FOREFRONT OF TECHNOLOGY



OPTO SCOUT

Latest mini frequency finder from Optoelectronics. It will capture

and memorise up to 400 frequencies that can be recalled directly into the AR-8000. Supplied with ant, nicads and fast charger. This month we are giving away a free case worth £16. RRP £399.

SALE PRICE **£349.95**



+ FREE CASE & DB-32 WORTH £45

NEW OPTO CUB

The Cub is ideal for communication, surveillance and recreational monitoring applications, From 10MHz-2.8GHz. The Cub has maximised sensitivity

for detecting RF in the near field and displaying the frequency detected. The cub features a digital filter that reduces false counts and random noise, digital auto capture that acts like an intelligent hold button allowing any frequency captured to remain displayed as long as needed. RRP £139

CC30 Opto carry case..

...£14.95 P&P £1

Think about it! How much would you pay for a freq counter, R-10 Interc'r freq., recorder, decoder, deviation meter and GPS interface? The

Xplorer does it all & more in one unit!

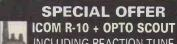
RRP £899. SALE PRICE £799

(Send A4 stamped addressed envelope for a full colour catalogue).



Receives 30 - 1200MHz. BNC fitting only 1.5" long. It's superb (for its size).

RRP £29.95 P&P£1 Beware of cheap copies!



INCLUDING REACTION TUNE CABLE, RRP £778.

SALE PRICE £679

A universal interface which allows multiple radio connection for PC control. Full and half duplex device compatability. Can connect to radios incl AR-8000/2700/3000A/ R-7000/R-7100.

INTRO PRICE £129.95

THE SHORTWAVE SPECIALISTS



AOR AR-7030

Brilliant new all mode short wave receiver with

synchronous AM + remote control. RRP £799. SALE PRICE £71

YAESU FRG-100

UK's best selling SW receiver. RRP £599

OUR PRICE £449.00



Communication receiver covers 30kHz-30MHz. Complete with power

supply and long wire aerial.

RRP **£159.95**

ORDER YOURS TODAY AND CLAIM FREE POST.



SANGEAN ATS-818

Award winning portable SW receiver. (All mode 0-30MHz). RRP £169.95

OUR PRICE £139.95



SONY SPECIALIST



SONY SW-100E

Award winning miniature SW receiver.

RRP £219.95

OUR PRICE £199.95

SW-77RRP £399 ..OUR PRICE £359.95 SW-55.....RRP £299 ..OUR PRICE £259.95 ICF-7600G RRP £199 .. OUR PRICE £169.95

DIGITAL AUDIO FILTERS



Award winning digital audio filter.

RRP £259

SALE PRICE £239.95

DSP-9+ RRP £239OUR PRICE £179.95 RRP £299OUR PRICE £269.95 DSP-599 + NOW IN STOCK ... OUR PRICE £349.95



WORLD BAND

Bargain shortwave portable broadcast receiver.

The ideal holiday accessory. RRP £39.95.

SALE PRICE £29.95 P&P £3.50

LONDON SHOWROOM & MAIL ORDER:- 0181-951 5781/2



Address:- 132 High St. Edgware, Middx HA8 7EL FAX:- 0181-951 5782

Open Mon-Fri 9.30-5.30pm Sat 9.30-4pm. Close to Edgware underground station (Northern line) close to M1, M25, A406.

WEST MIDLANDS BRANCH:- Tel: 01384 481681







Unit 1, Canal View Industrial Estate, Brettel Lane, Brierley Hill, W Mids DY5 3L0



David White G3ZPA explains how the source of enemy radio transmissions were detected during the war.

n 1943, near the RAF's famous eavesdropping radio station at Chicksands in Bedfordshire, was a small hut standing alone in a field next to the road to Clophill. In this hut sat a young girl waiting for a telephone to ring. It was a lonely existence, often with long periods of inactivity and she could be there at any time of the day or night, depending on what shift duty she was doing.

Due to the worry of putting young girls on their own in the middle of nowhere, the military authorities issued each girl with a loaded Webley revolver and told them to use it on the approach of anyone who could not identify themselves when challenged. The small team of girls who did a lone watch for each duty were members of the Womens Royal Naval Service (WRNS) and were there for a special purpose, this was to try and determine the direction from which enemy radio transmissions were emanating.

deeply in the ground and only surfaced inside the hut. These were fed into two stationary coils of wire located at right angles to each other.

A third coil, which was rotatable, was placed inside the other two coils and was connected by a metal shaft to an electric motor. When it was switched on, it would rotate this third coil at a predetermined speed inside the other two coils. The signal that was received in the antennas was fed direct to an American HRO communications receiver, to which a pair of headphones were attached. The signal was also fed into the Yamplifier of a type OR2 oscilloscope.

On the spinning disc of the electric motor a small magnet was placed and upon every rotation of the motor, a pulse would be fed from this direct into the X-input of the scope. The signal could be observed directly on the screen of the scope and the face of the c.r.t. was graduated in degrees from 0

to 180. This meant that however short the duration of Peak of maximum signal the signal, the bearing could be 180° read from the screen verv precisely oint of minimum indeed. This consisted of four vertical metal poles,

> How the bearing was seen on an oscilloscope.



A group of WRNS at the Navy 'Y' Intercept Station in 1942.

system was known as the Marconi Spinning Goniometer.

Frequency Intercepting

The procedure of the system's use was as follows: An intercept operator sitting at an HRO receiver in the Navy's wartime 'Y' service monitoring station at Scarborough would hear an enemy radio transmission, which he or she was unable to identify and would immediately advise the supervisor who was sitting at a control panel called the 'Concentrator'.

After checking with the operator, the supervisor would then decide if the transmission warranted location and accordingly would telephone the girl in the direction finding hut and advise her of the frequency on which they were

intercepting and to which she would immediately tune her own receiver.

The supervisor would then throw a small switch on this control panel, which had the effect of diverting the signal heard on the operators receiver down a landline direct into the DF hut and into the right hand earpiece of the headphones of the DF operator. The operator would then search on the given frequency until the signal in the left hand earpiece of the headphones matched the one in the right hand earpiece, which was coming down the line.

Exact Degree Bearing

In the meantime, the Spinning Goniometer had been switched on and the bearing of the required station was read directly on the oscilloscope by means of

Strange

Radio

System

The hut

surrounded 0°

system, which

which were known as Adcock

antennas. The coaxial feeders

to these poles were buried

was

by a strange

radio

antenna

finding the null or minimum signal, which was clearly displayed. The bearing in exact degrees was then relayed back down the telephone to the supervisor on the 'concentrator'.

Then, immediately, two further places would be advised of this, 1) the Admiralty in London and 2) the section known as 'control' at Bletchley Park. Once it had been determined whether the received signal was a new one that would be transmitting on a regular basis, a continuous watch would be kept and any signals heard were faithfully recorded and sent to the teleprinter room in the Scarborough station. It would then be sent to the Admiralty and into Hut 4 at Bletchley Park where decryption of the messages would take place.

Friends Reunion

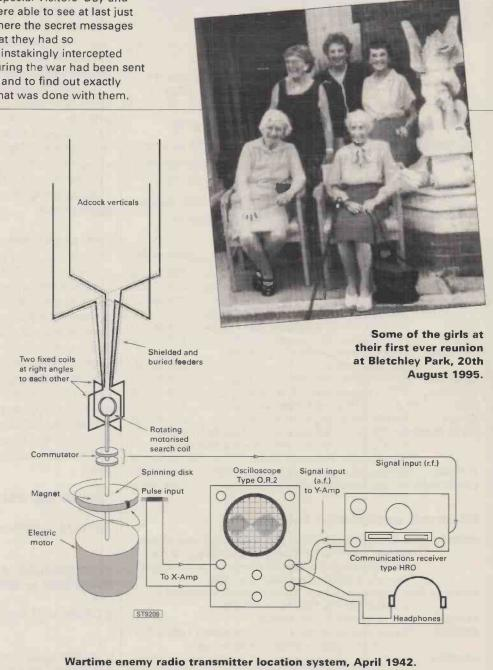
Peggy Sinclair was this particular young girl and she had been sworn to secrecy and never was told who or what she was listening to or what it was that she was attempting to locate. Her six friends were also WRNS and were part of the wartime eavesdropping service that spied on the enemy electronically. They were all based at the large Scarborough station. They too never knew what they were listening to as all the signals were coded five letter groups in German.

In 1995 the friends decided to hold a reunion for the first time since they were demobilised in 1945. It was difficult to arrange as they had all long since retired and lived in very widely separated locations all around the country, but

eventually, it was all organised and they decided they would visit the centre of wartime codebreaking operations.

So, on 20th August 1995 they visited Bletchley Park on a special Visitors' Day and were able to see at last just where the secret messages that they had so painstakingly intercepted during the war had been sent to and to find out exactly what was done with them.

They also found out for the first time in 50 years just what a vital contribution to the final Allied victory in 1945 that their hard and often boring work had been.



OR AOR (UK) LTD

Prices correct at time of going to press and include VAT E&OE CAORIUK) LTD, 1997

4E EAST MILL, BRIDGEFOOT, BELPER, DERBYS DE56 2UA

AOR (UK) LTD **AOR MANUFACTURING LTD** WORLD RADIO CENTRE e-mail: info@aor.co.uk

http://www.demon.co.uk/aor Fax: 01773 880780 Tel: 01773 880788



Awarded Five Stars Passport to World Band Radio 1997

High dynamic range short wave receiver £799 UK designed & built to high standards, 0 - 32 MHz, all mode, built-in RS232 port and more. Innovative features include auto-tune synchronous detector and automatic filter alignment. Supplied with infrared hand controller, mains power supply and illustrated operating manual.

AR7030 options

price (P&P)

MF500	500 Hz Collins mechanical CW filter£89.29 (£2)
CFJ455K8	1.0 kHz Murata ceramic data filter£39.99 (£2)
XTAL2.4	2.4 kHz high quality 8 pole crystal filter£129.99 (£2)
	(daughter board recommended for fitting)
FL124	Daughter board for fitting crystal filters£24.99 (£2)
MF2.5	2.5 kHz Collins mechanical SSB filter£89.29 (£2)
CFK455J	3.0 kHz Murata ceramic very narrow
	AM / SSB filter£29.99 (£2)
MF4	4.0 kHz Collins mechanical AM filter£89.29 (£2)
CFK4551	4.0 kHz Murata ceramic AM filter£29.99 (£2)
MF6	6.0 kHz Collins mechanical AM filter£89.29 (£2)
BP123	(BA7030) Internally mounted battery£99.99 (£6)
DATA MAS	TER PC control software for the AR7030 & AR3030
	running under Windows®95. Built-in data base,
	logbook, MUF, maps and more£129.00 (£3)
TW7030	Optional telescopic whip for the AR7030£12.95 (£2)
COMP7030	10 page explanation of RS232 control£3.00 (free)

Planned options to follow:

NB7030	Enhanced multi function audio notch filter plus RF noise
	blanker. "Features CPU" also supplied as part of the
	package providing additional memories, alpha-tagged
	memory, enhanced timer etc late 1996

Features CPU Enhanced microprocessor, additional features as supplied with the NB7030 or FM7030

SC7030 Soft carry case for the AR7030

Stereo internal converter with RDS display - still under FM7030

consideration and dependent upon demand

SM7030 Service kit. Circuit diagrams, PC controlled alignment / test disk supplied, RS232 lead etc£35.00 (£3)

AR8000 - wide band hand-held receiver, affordable RRP £349

The AR8000 UK receiver is an all mode full featured wide band hand held receiver offering computer control and more... Frequency coverage is from 500 kHz - 1900 MHz without gaps with all mode reception... twin frequency display, alphanumeric text comments.

The CU8232 is a compact interface unit measuring 75mm(W) x 30mm(H) x 123mm(D) and weighs 170g (approx). The interface permits computer control via the RS232 serial port of a computer and clone of data between two AR8000 receivers or two AR2700 receivers.

An additional piece of software will usually be required in order to address the computer's serial port with the correct set of parameters. If using an IBM-PC or clone (with 80386 processor or higher) Microsoft WINDOWS "TERMINAL" may be used to address the computer's serial port and configuration of "TERMINAL" is covered in the illustrated 50 page CU8232 operating manual (and 16 page AR2700-CU8232 supplement).

PC-MANAGER (versions for DOS and Windows) is an optional utility for memory & search bank

management. The software (which works in conjunction with the optional CU8232 interface) permits upload, download, editing, renumbering, saving of data, editing of auto-mode bandplan data (plus a built-in terminal driver for DOS and extra features for Windows including spectrum display and sound recording to disk).

AR8000 UK £349.00

CU8232 interface £99 (£3)

PC-MANAGER £49 (£3) State DOS or WINDOWS

SC8000 soft case £17.95 £1.50)

CR8000 tape control interface £44.90 (£2)



AR5000 high performance in a single wide band receiver...



The AR5000 advances the frontiers of performance providing excellent strong signal handling, high sensitivity and wide frequency coverage with microprocessor facilities to match. A great advancement in wide band front end design has been made, partly due to the introduction of automatic electronic preselection between 500kHz - 999.99999MHz with low pass, band pass and high pass filters for other bands. The preselection may be "manually tracked" when monitoring spot

Bonjour, matelot...

It was The Trawler Band on the radios of my youth. So were the great romantic radio names like Daventry and Hilversum but as we leave the medium-wave, radio takes a professional stance. British Telecom operate a network of Coastal Radio Stations to provide broadcast information to ships and radiotelephone services. In Europe, try for:

Navigation warnings at 0603GMT and 0633GMT with a Weather Bulletin at 0703GMT. 0903GMT for Gale Warnings. Navigation warnings at 1003GMT and 1033GMT. Also at 1803GMT, 1833GMT, 1903GMT, 2103GMT, 2203GMT and 2233GMT on 1883KHz or try 1856KHz.

More weather and navigation information can be found at 0733GMT, 0903GMT, 9033GMT, 1333GMT, 1433GMT, 1733GMT, 1833GMT, 1933GMT, 2103GMT, 2133GMT and 2233GMT on 1834KHz. A general weather forecast for shipping is also carried by Radio Four LW, a station we have never forgiven for scrapping "Sailing By" before the midnight bulletin. So great was the outcry they had to restore it, bless them...

Keep an ear on 2182KHz: Coast Station Distress, Urgency and Calling. The listening mode is AM compatible USB. To get the best out of whichever mode is in use, use USB. AOR users will note that ships audio comes in a range of colours and sizes. It is them, not you. Listen here for weather updates, navigational warnings and the traffic list, a run-down of ships with calls waiting. Once a call has been made to the coast station, the operator will assign a clear frequency. In the golden days of yore, in a time before fishing quotas, the frequency would be announced in kilohertz. Now they use a simple letter code. Space does not allow the table here, but you can always get me at bob@aor.co.uk

I must go down to the sea again,
To the lonely seas and the sky
They've changed all the numbers for letters,
Will somebody tell us why?

Ellis after Milligan after Masefield

©Bob Ellis 1997

frequencies to help reduce any potential effects of interference caused by nearby monster transmitters. 'True receive' throughout it's range, not an upconverter above 1GHz.

There simply is not enough room here to list all the available microprocessor facilities, in fact the whole story of this feature-rich miracle is not revealed until you are able to study the operating manual... alternatively give us a call and "chat through" all the features!

Government departments on both sides of the Atlantic have carried out extensive trials against rival units and we are pleased to find they are placing

orders for the AR5000, good sensitivity at frequency extremes, excellent range of facilities, compactness & light weight leading to great flexibility in operation.

- Very wide frequency coverage 10kHz 2600MHz
- All mode reception: AM, FM, USB, LSB & CW
- Automatic electronic preselection of the front end
- Excellent strong signal handling
- NCO (Numeric Controlled Oscillator) with tuning steps down to 1Hz
- TCXO fitted as standard
- Multiple I.F. bandwidths 3, 6, 15, 30, 110 & 220kHz (500Hz optional)
- Auto mode bandplan selection
- Multi-function LCD with 8 character alpha-text comments
- Extensive search & scan facilities
- "Cyber Scan" fast search & scan speeds up to 45 channels / increments per second
- Analogue S-meter
- 1000 memory channels and 20 search banks with EEPROM storage
- Auto memory store
- Extensive RS232 command list
- Sleep timer / alarm
- Standard DTMF decode / display
- Optional CTCSS search & decode
- Two aerial inputs with programmable switching from the front panel
- Flexible BANK LINK menu with enhanced features such as DELAY, PAUSE, VOICE etc
- Built-in squelch tone eliminator
- Audio and discriminator out plus tape recorder control
- SDU ready
- More, more, more...!



Martelet MSR50 Weather Satellite Reserver

Lawrence Harris shakes down the latest offering in the dedicated WXSAT receiver market - a software controlled receiver for both PC and Amiga.

eather satellite (WXSAT) receivers have a tough job tuning into the 137MHz band as it exists in the midnineties. There was a time, during the eighties, when almost any WXSAT receiver could be tuned between 136.00 and 137.99MHz and pull in a signal which, after demodulation, presented a full spectrum of the contents to the decoder, ready for picture production. Then along came pager units! These are activated, country-wide, by powerful transmitters, using officially allocated frequencies alongside the 137MHz band.

Leave a conventional scanner looking anywhere between 136 and 138MHz, and you are likely to hear the most awful shriek as the scanner receives the repeated transmissions. All WXSAT receivers have had to be modified to reject as high a proportion as possible of this unwanted signal. One possible consequence of this requirement for careful designing is that there are not many WXSAT

receivers on the UK market.

Those receivers that exist incorporate special filtering and unusual bandwidth characteristics, and are sold to a limited market, a small percentage of the 'ham' market, where conventional scanners are popular. I take a particular interest in testing new receivers, when the manufacturers offer them for review!

The new model, the MSR50 from Martelec is described as a 'virtual' WXSAT receiver, because it is controlled by computer. This has significant advantages, offering the possibility of software upgrading instead of having to return the receiver for a hardware upgrade. The other side of the coin is that it requires a computer to operate.

Connections

The MSR50 has five connectors, the power supply connector is a 2.1mm dia. d.c. socket and can take between 12 and 16V d.c., consuming 85mA, so battery operation is feasible. I used both mains transformer and battery supplies, without problems. The receiver power input is protected against accidental polarity reversal.

The input connector for the r.f. signal (the antenna), is a BNC socket, labelled antenna, and matched for 50Ω . Advice is given on the use of good quality 50Ω cable, and for maximum cable lengths for carrying the antenna feed down to the receiver. The receiver includes a link in order to supply voltage for a pre-amplifier, should this be required.

The third connection is a phono output to take the demodulated signal from the receiver. This can be



Fig 1: External view showing connectors.

suitable decoder, and, using an internal level control, has a fully adjustable output level that varies between 200mV and 2V p-p (peakto-peak).

To control the receiver, a connecting lead joins it to either a PC (via the printer port) or to an Amiga. Controlling software for the receiver is included with the package, more on this shortly, together with a special offer at the end!

The remaining connector is an auxiliary input/output, multifunction port, which can be used for connection to the Martelec METEOSAT receiver (if you have one), and can change channels under software control.

Software Installation

The program which controls the receiver is supplied in both Amiga and PC formats and installs semi-automatically. I used a PC- 486DX2-66 - for these tests, installing the software in a new directory. The MSR program is mouse compatible; I operated it using mouse and keyboard without any problems.

Screen Display

The receiver itself, see Fig. 1 has little more than connectors and a volume control, the latter used to adjust the audio (monitor) level of the output signal. All the 'controls' are presented on screen, hence the description 'virtual'. Parameters are controlled either by the keyboard or by previously editing the configuration file.

The display, Fig. 2 consists of two sections, the upper shows the virtual receiver with frequency display, channel selections, power switch, operating mode, 'l.e.d.' indicators and satellite mode. The right-hand side of the frequency display provides an indication of the signal strength in the form of a changing number of vertically stacked bars, the number of bars indicates the signal strength.

Frequency Selection

Being totally software oriented, frequency selection can be programmed to your choice, between the limits of 136.50 and 141.50MHz. This upper limit actually permits the receiver to be used within a METEOSAT system, without the need to change channels via the down-converter!

It works as follows: using a METEOSAT down-converter, the normal connection would be from the antenna pre-amplifier (at 1691/1694.5MHz) to a receiver tuned to 137.50MHz. Switching between the METEOSAT channels would be done at the down-converter, which usually holds two

frequency synthesisers, one per channel.

Operating 1691.00MHz (A1) using a 137.50MHz setting, means that 1694.50MHz (A2) can be found with the setting at 141.0MHz. This permits scheduling of both METEOSAT channels to be performed without adjusting the down-converter.

The default configuration file (MSR50.cfg) includes each of the standard WXSAT frequencies in the 137MHz band, with spare slots occupied by 137.500MHz. There are ten available programmable channels numbered one through ten, and two (channels A1 and A2) for METEOSAT reception. Editing

(changing the frequencies for routine use) is easily done, either using the built-in DOS editor 'edit', or by using any word-processor and remembering to save the file in DOS format (ASCII text).

When running, individual frequencies can still be adjusted using either the mouse (click the increment and decrement icons), or the left/right cursor keys. New frequencies are also saved automatically to the configuration file (MSR50.cfg) by pressing 'W' on the keyboard, and this is probably the easiest method.

The 'msr50.cfg' file also allows editing of the parameters RXGEOTYPE and LPTPORTNUMBER; the first used to control METEOSAT reception, the other is unlikely to be changed unless you plan to add a second parallel port to your computer, just to control the receiver.

Below the frequency display is a screen guide to key presses. These avoid the use of a mouse, should you prefer. Key presses include channel selection and cycling, mode change, a.f.t. (automatic fine tuning), power on/off and quit. The automatic fine tuning (a.f.t.) function, monitors the incoming signal and corrects for drift by re-tuning in 2.5kHz steps.



Fig 2: Screen shot of control software.

Operation

For powering the unit I first used a 12V d.c. supply, then a conventional main p.s.u. Using a suitable antenna, a right-circularly phased, crossed dipole is recommended for WXSATs, the receiver can be set in one of three modes: single frequency, SCAN or SEEK mode. Mode change is accomplished by pressing 'M' on the keyboard, or using a mouse and clicking on 'mode'

SEEK steps through each of the programmed frequencies until a signal is detected, and then locks to that frequency. SCAN simply steps through each

frequency without locking on any signal which might be present. This

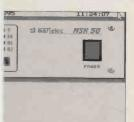


Sample images decoded whilst using the MSR50.


proved a problem from my location because the signal indicator showed the presence of noise regardless of frequency.

There is no external or software 'squelch' adjustment to change this level. Ideally, the SEEK option should be held by the detection of the 2.4kHz sub-carrier, which would only respond to WXSAT signals. The latest version, V1.1 of the software provides a 'bell' from the computer's speaker, to alert the operator when a signal is present. This allows the volume control to be left off if required.

I have two WXSAT antenna feeds, one from the crossed-



dipole on the roof, and one from a similar antenna positioned on a much shorter mast, just a few metres above ground level. Using the lower one I connected



The 'guts' of the receiver.

the receiver to monitor both METEORs and the NOAA birds.

As mentioned, a computer is essential to control the receiver, but once a frequency is selected, the program can be exited and the receiver remains operational on that frequency. By this means one can select the appropriate

> frequency for the next pass, exit the MSR program, then load-up a suitable decoding program.

The receiver is fully compatible with the JVFAX software, which provides a DOS shell, consequently the receiver can be retuned without leaving the program. JVFAX

requires the use of a decoder, and on this occasion, Martelec provided me with the latest version of their JVFAX decoder, the JVF2 interface.

To produce images containing a complete range of grey scales, the signal from the receiver to the decoder must be adjusted to a suitable level, and that from the decoder to the computer similarly optimised. The output from the receiver can be adjusted between 0.8V p-p (peak-to-peak) and 4V p-p.

Adjustment is made by removing the back cover from the receiver and turning a potentiometer inside the box. A diagram is provided, making identification easy. A miniature screwdriver is required for this adjustment. Using the screen level monitor provided with my current decoding software, I made the necessary adjustment within a few seconds.

Results

By monitoring a number of WXSATs during a period of a few days, I quickly established that the receiver worked well, perhaps rather better than my own receiver which dates back to the late eighties. I saved images from

METEOR and NOAA satellites, and examined them closely after the passes. Interference was usually minimal, resulting in clean pictures, limited more by the decoding software which is now a little old.

Technical Information

The manual supplied with the receiver is more than adequate, providing a comprehensive description of the circuitry and principal components, for example the Plessey SL6444 frontend integrated circuit is identified. The process by which the received signal is analysed, is described.

Interestingly, the first i.f. (165MHz) is actually higher in frequency than the incoming signal. The local oscillator frequency (137 + 165) is 302MHz, which places greater demands on the synthesiser, but produces improved responses for the receiver.

An Invitation From Martelec

Chris Pretty of Martelec is inviting third parties - individuals and companies - to write control software for the MSR50. This offer means that anyone prepared to write software for nonmainstream computers, such as the Archimedes, (or any computer) can obtain all the necessary information from Martelec. This offer also applies to other WXSAT equipment manufacturers who might wish to incorporate the MSR50 into their own systems - even rebadging the receiver! This seems to be a remarkable offer which can be taken up by any enthusiast wishing to develop a custom program.

My thanks to Chris Pretty of **Martelec Communication** Systems, The Acorns, Wyck Lane, East Worldham, Alton, Hants GU34 3AW for supplying the receiver and decoder, and for the opportunity to announce an unusual offer.

Specifications

The principle receiver specifications are as follows:

Type: Triple conversion superhet (i.f.s of 165MHz, 10.7MHz and 455kHz) Frequency Range: 136.5MHz to 141.5MHz approx. Tuning: Computer controlled - 2.5kHz (a.f.t. mode) 5kHz in manual mode Selectivity: -90dB Noise Figure: <3dB Sensitivity: -118dBm for 12dB SINAD (±17kHz modulation) -114dBm for 20dB SINAD (as above) Input impedance: 50Ω IF Bandwidth: 165MHz: ±50kHz; 10.7MHz: ±30kHz; 455kHz: ±25kHz APT Bandwidth: 900Hz to 4000kHz Input power: 12 to 16V d.c. and 85mA Dimensions: 120 x 95 x 50mm.

Further Options

Apart from the MSR50 receiver, Martelec supply a number of accessories including: MSC30 Low noise downconverter, IMR50 Integrated METEOSAT/GOES receiver MSY50 1.7GHz Loop Yagi antenna for METEOSAT/GOES reception and a range of further hardware for the a.p.t. hobbyist. Details from Martelec on (01420) 827520.

WATERS & STANTON The Largest Range of Communications in the UK

Remembering This Number Costs You Nothing!

Free-Phone Order Line 0500 73

WS-1000E **Smallest** Scanner

FM, WFM & AM

500kHz - 1300MHz

145529

FREE CREDIT

WELZ

True pocket size, designed by one of the world's largest com-

munications manufacturers. Up

to 24 hour's continuous opera-

tion from AA cells, programma-ble power off, 400 memories, fabulous sensitivity, excellent

strong signal handling. Sendy

today for full details.

Ni-cad pack £9.95

Locks onto any

Gives digital

readout.

frequency in less than a secod!

decodes audio

and reads tone

NIDE

1997 Catalogue Out Now!



144 pages plus 12 page price guide. The standard reference for enthusiasts!

£2.50 inc postage

To order:

Phone credit card Send cheque Send £2.50 in stamps. Roberts R-861



- Full Short Wave coverage plus
 - FM, LW and MW

£139

- LSB, USB, AM, FM
- RDS, Alphanumeric display 307 memories, 29 pages

Includes frequency guide, carry case,

aerial and mains adaptor **UBC-220XLT** Are You Paying Too Much? 200 Memories 66-956MHz AM/FM Ni-cads & Charger Helical Antenna Full Manual List £189

MVT-9000 The Most Powerful

Package Yet!

Want the very latest with a station pulling sensitivity that gurantees there is nothing better? Then look no further than the MVT-9000.

Enjoy the internal filing system that an Alphanumeric display offers. Hear true short-wave reception that no other scanner comes close to

This poweful package offers a range of breathtaking features including a blistering scanning speed.

- 530kHz 2039MHz SSB FM AM
- 1000 Memories Duplex monitor
- Channel Scope
- Alphanumeric storage

530kHz - 1650MHz

£269.95

- Ni-cdads and AC charger
- Comprehensive manual
- Latest European version

MFJ-784B Filter ₹£2593

The best receiver filter in the world - at least that's what users say!

Long Wire Balun

Watson LWB-1 lets you end-feed your wire aerial with coax cable

OUR Model "EX" YUPITERU **SCANNERS** ARE LEGAL!

If you are buying a Yupiteru Scanner, make sure it is the latest legal CE version and not old stock! Just check the back and look for the CE label and the "EX" model number.

SSB - FM - AM - CW

Tthe MVT-7100EX conforms to the Electro Magnetic Compatibility Regulations that became law as from 1st of January, 1996. We can now supply this latest version from stock



Phone

AC charger £39.95 **Xplorer Monitor Special Offer**

25 - 1300MHz XDIOLE! **Professional** Near-field Monitor

Get the complete Xplorer monitor kit at no extra cost.



Kit comprises, Receiver, AC adaptor and charger, DB-32 Aerial, Carry Case, and software with PC cables



UHF. Phone for free

brochure and details

of all our accessories

SSB - FM - AM - CW Narrow SSB filter AM Ferrite Aerial

100kHz to

1300MHz

Yupiteru's latest model and includes a ferrite aerial for low frequency reception. Also included is a new narrow band SSB filter. AM reception has also been improved by the addition of a new narrower filter and a circuit revision has reduced total battery consump-



GOT A COPY OF OUR NEW CATALOGUE?

Lowe Receivers



HF-150	30kHz -30MHz	£419.00
	Speaker plus filter	
	30kHz -30MHz	
	30kHz - 30MHz	
WA-250	Active antenna	£35.00

YAESU FRG-100



NEW Icom ICF-8500

FM Unit

PA-100 AC adaptor



Icom's super new receiver that goes from 100kHz to 2GHz. This is a fabulous new design that puts all your receiving requirements into one very compact package.

AOR R-5000 £1659.


10kHz to 2600MHz. All modes, 1000 memories, auto store, superb short wave performance, - in fact everything you need in one box

AOR AR-7030

Short Wave Receiver



"Scanning Secrets



The book that lets you into the secrets of successful monitoring. It is a "Best Seller" and one that should be on everybody's bookshelf.

Mobile Scan Aerial

WATSON WSM-1900

Now everybody can go mobile - in Seconds!

25MHz - 1.9GHz

Features black 400mm wideband whip, latest micro multi-pole magnet, and 2.75m coax fitted BNC

Just place on car roof and hear the improvement! Light and compact with super strong magnet.

Complete with micro technology mag-mount, cable and BNC plug.



Why not trade up?

Give us a call for a deal on your old receiver, It may be worth more than you think when traded against a new model. We can arrange collection anywhere in the UK. Give us a call.

Price Match



We'll match or beat our

A^TsO

Scanning Aerials 25 - 1900MHz

A new range of scanto give you what others promise.

Hear The Difference

These Antennas Available all MAPLIN STORES

Tele-Gainer:

41cm telescopic with knuckle joint BNC Maplin Ref BH82D £14.95 Regular-Gainer:

21cm flexible whip BNC

Maplin Ref BH81C £12.95

Super-Gainer

40cm flexible whip BNC Maplin Ref BH83E £19.95

AT-2000 Receiver ATU.



500kHz - 30MHz

- Long wire coax balanced
- SO-239 sockets & terminals
- "Q" control for ultimate reception

Connect between short-wave aerial and receiver socket and adjust the controls for best reception. The most popular receiver atu on the market - and no wonder!

WEP-400 Earpiece



Not all earpieces are the same! This new model is in use by the US police and a growing number of UK security organisations. Why? Because it is the most comfortable to wear and its quality and construction are unequalled

NEW Icom ICR-10





Special Offer Save £80

500kHz - 1.9GHz SSB - FM - AM Ni-cads & Charger

24 Hour delivery

WSE £329

MFJ-8100K kit Regenerative Receiver



NEW AKD HF-3 Short-wave Receiver



Available from stock

30kHz - 30MHz LSB, USB & AM

An exciting new receiver for short-wave listening

Switched LSB & USB with digital readout

Fly-wheel dial and quick memory function

RSGB Review Nov. 1996 says: "very sesitive indeed - audio quality was excellent - Is it worth it; very definitely yes - easier to tune than similar priced Japanese radios - At the price you can't go wrong"

AR-7000 receiver arriving soon! Phone for info & Price

Kenwood R-5000



GARMIN GPS-38 £189

2100	
GPS-45XL	£259
GPS-68	£289
GPS-40	£219
Cigar cable (45)	£14.95
Cigar cable (38)	£17.95
Mobile mount	£17.95
PCX-5 software.	£79.95
Data cable (45) .	£16.95
Data cable (38) .	£14.95
Mag Mount	£34.95

VHF - UHF Frequency Guides

Scanning **Directory**

New 5th edition with even more frequencies. Covers VHF and UHF in detail.

The VHF - UHF

Scanning quency Guid

The UK Scanning Directory £17.95

Latest editions mm

VHE - UHE Scanning Frequency Guide 500kHz - 105GHz! £12.95

Spiral bound flip style quide

Shop & Mail Order 22, Main Road, Hockley, Essex. SS5 4QS 24 Hour Answerphone and Fax. Open Mon-Sat. 9am - 5.30pm



When 'Megahertz' Isn't Enough

A quick look at microwave antennas with Joseph J. Carr K4IPV.

he microwave bands were once beyond the capability of everyone except commercial and government users, save only a few eccentric and/or wealthy hobbiest. But with the advent of technologies such as TVRO and DSS satellite TV, and various local wireless communications services, the microwaves are open to a wider variety of users. Even relatively inexpensive scanner receivers used by communication hobbyists operate to 1.3 or 2GHz, and TVRO devices operate to Ku-band (14GHz).

The microwaves are different from the lower frequency bands. One major reason is that wavelengths are so short that antenna types that are impossible at lower frequencies become the antennas of choice. In this article we will take a look at several different microwave antennas.

The Microwave Bands

The microwave bands began to get well used during World War II when Allied forces began using them for radar and other purposes. German aircraft attacking Britain and allied submarines in the Atlantic were quite unprepared for 'centimetric radar' (a reference to the wavelengths of microwave

signals). To keep security, the forces used a letter designation system to label the various microwave bands. The security aspects are no longer a factor, but the practice of labelling the various bands continues. The various literature includes references to the old (US) military, the new (US) military and the IEEE band designations, which are given in **Tables I** through **III**, respectively.

Table I: Old US Military Band Designation

Designator	Frequency Range
P	225-390MHz
L	390-1550MHz
S	1.55-3.9GHz
C	3.9-6.2GHz
X	6.2-10.9GHz
K	10.9-36GHz
Q	36-46GHz
V	46-56GHz
W	56-100GHz

Table II: New US Military (post 1970) Band Designation

Designator	Frequency Ran
A	100-250MHz
В	250-500MHz
C	500-1000MHz
D	1-2GHz
E	2-3GHz
F	3-4GHz
G	4-6GHz
Н	6-8GHz
1	8-10GHz
J	10-20GHz
K	20-40GHz
L	40-60GHz
M	60-100GHz

Table III: IEEE Band Designation

Designator	Frequency Range
HF	3-30MHz
VHF	30-300MHz
UHF	300-1000MHz
L	1-2GHz
S	2-4GHz
С	4-8GHz
X	8-12GHz
Ku	12-18GHz
K	18-27GHz
Ka	27-40GHz
millimetre	40-300GHz
Sub-mm	Above 300GHz
	0 to infrared

Horn Antenna Radiators

The horn radiator is basically a tapered termination of a length of waveguide (see Figs. 1a -1c) that provides the impedance transformation between the wavequide impedance and free space impedance. Horn radiators are used both as antennas in their own right and as illuminators for reflector antennas. Horn antennas are not a perfect match to the waveguide, although standing wave ratios of 1.5:1 or less are achievable.

The gain of a horn radiator is proportional to the area (A) of the flared open flange (A = ab in **Fig. 1b**), and inversely proportional to the square of the wavelength:

 $G = \frac{10 \text{ A}}{\lambda^2}$

Where:

A is the flange area and λ is

the wavelength (both in same units)

The -3 dB beamwidth for vertical and horizontal extents can be approximated from:

Vertical:

$$Ø_v = \frac{51\lambda}{b}$$

Horizontal:

$$ø_h = \frac{70\lambda}{a}$$

Where: \emptyset_V is the vertical beamwidth in degrees, \emptyset_h is the horizontal beamwidth in

degrees, a, b are dimensions of the flared flange and λ is the wavelength.

A form of antenna related to the horn is the cavity antenna of Fig. 2a. In this type of antenna a quarter wavelength radiating element extends from the waveguide or transmission line connector into a resonant cavity. The radiator element is placed one-quarter wavelength into a resonant cavity; and is spaced quarter wavelength from the rear wall of the cavity. A tuning disk is used to alter cavity dimensions in order to provide a limited tuning range for the antenna. Gains to about 6dB are possible with this arrangement.

Some years ago, when I was in engineering school,

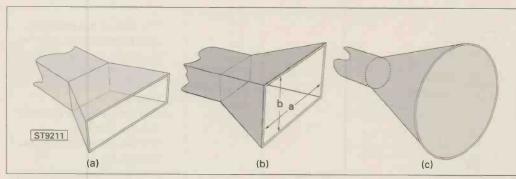


Fig 1.


a popular project amongst some of the more adventurous students was picking-up television signals distributed via microwaves to apartment house and office buildings (for a fee, of course). Some fellows were also interested in picking-up the police speed radar, which operated at 2.455GHz in those days. A common

The antenna pick-up unit can be a small 20-30mm loop soldered between the centre conductor of the BNC connector and the tin. In the students' case, however, a local oscillator signal was passed up the coaxial cable to the antenna, where the diode shown in Fig. 2b downconverted the signal to a u.h.f. television

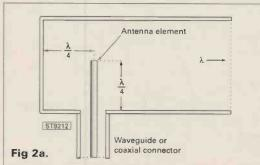
because of the short wavelengths involved. Reflectors are theoretically possible at lower frequencies, but because of the longer wavelengths the antennas would be so large that they become impractical. Several forms of reflector are used (Figs. 3 and 4). In Fig. 3 we see the corner reflector

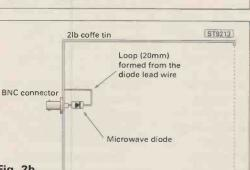
ST9214 O Dipole

Figure 4 shows several other forms of reflector surface shape, most of which are used in assorted microwave applications. The version in Fig. 4a is the full paraboloid antenna, which is a near-hemisphere, although of parabolic shape. This is the antenna normally seen as 'dish' antennas for TVRO or DSS. The truncated paraboloid antenna of Fig. 4b is used in many maritime and naval surface search radar antennas. The truncated paraboloid of Fig. 4c is used for radar height finding equipment. Other paraboloids are the orange peel (Fig. 4d) and cylindrical-paraboloid of Fig. 4e.



The parabolic reflector antennas is one of the most widespread of all microwave antennas, and is the type that normally comes to mind when thinking of microwave systems. This type of antenna derives its operation from physics similar to optics, and is





solution was to use the 'coffee tin antenna' of Fig. 2b. This antenna is related to the cavity style, but it uses a discarded metal coffee tin as the cavity. We found that the two pound American size tin gave around 6dB gain for little effort, as nearly as we could measure it.

Fig. 2b.

channel. It's a good thing that u.h.f. television receivers in that era used continuous tuners because the local

Fig. 3.

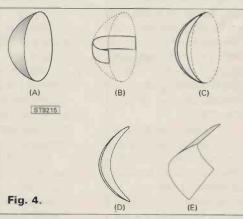
oscillator frequencies generated by students was not accurate enough to fit into an existing legal TV channel...but it worked.

Reflector Antennas

At microwave frequencies it becomes possible to use reflector antennas

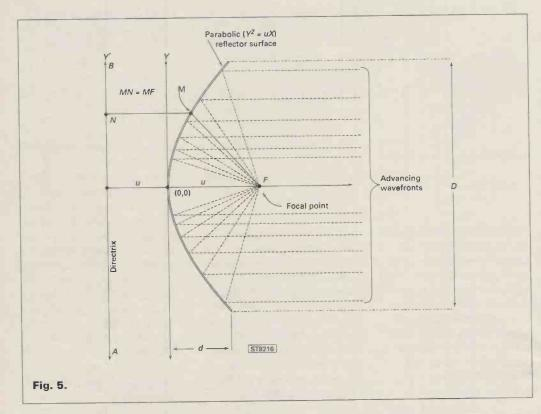
antenna. which is used primarily in the high-u.h.f. and lowmicrowave region. A dipole element is placed at the 'focal point' of the corner reflector, so receives in-phase the

reflected wavefronts from the surface. Either solid metallic reflector surfaces or wire mesh may be used. When mesh is used, however, the holes in the mesh must be λ/12 or smaller.



possible because microwaves are in a transition region between ordinary radio waves and either infrared or visible light.

The dish antenna has a paraboloid shape as defined



The gain of the parabolic dish antenna is found from:

$$G = \frac{k(\pi D)^2}{\lambda^2}$$

Where:

G is the gain over isotropic D is the diameter λ is the wavelength (same units as D) k is the reflection efficiency (0.4 to 0.7, with 0.55 being most common)

The -3 dB beamwidth of the parabolic dish antenna is approximated by:

$$BW = \frac{70 \text{ A}}{D}$$

and the focal length by:

$$f = \frac{D^2}{16d}$$

For receive applications the effective aperture is the

by Fig. 5. In this figure the dish surface is positioned such that the center is at the origin (0,0) of an X-Y coordinate system. For purposes of defining the surface we place a second vertical axis called the directrix (Y') a distance behind the surface equal to the focal length (µ). The paraboloid surface follows the function $Y^2 = 4\mu X$, and has the property that a line from the focal point (F) to any point on the surface is the same length as a line from that same point to the directrix (in other words, MN = MF).

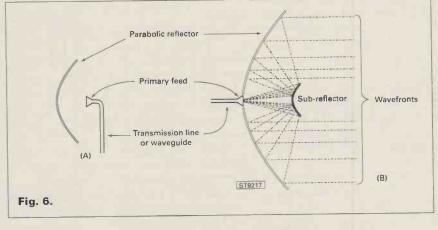
If a radiator element is placed at the focal point (F), then it will illuminate the reflector surface, causing wavefronts to be propagated away from the surface in-phase. Similarly, wavefronts intercepted by the reflector surface are reflected to the focal point.

Gain. The gain of a parabolic antenna is a function of several factors: dish diameter, feed illumination, and surface

accuracy. The dish diameter (D) should be large compared with its depth. Surface accuracy refers to degree of surface irregularities. For many commercial antennas λ/8 surface

accuracy is usually sufficient, although on certain high performance antennas the surface accuracy specification must be tighter $(\lambda/12)$.

The feed illumination refers to how evenly the feed element radiates to the reflector surface. For circular parabolic dishes a circular waveguide feed produces optimum illumination, while rectangular waveguides are less than optimum. The TE₁₁ mode is desired. For best performance the illumination should drop off



evenly from the centre to the edge, with the edge being -10 dB down from the centre. The diameter, length and beamwidth of the radiator element or horn must be optimised for the specific F/d ratio of the dish. The cut-off frequency is approximated from:

$$f_{cutoff} = \frac{175698}{d_{mm}}$$

Where:

f_{cutoff} is the cutoff frequency d is the inside diameter of the circular feedhorn in millimeters (mm)

relevant specification, and is found from:

$$A_e = k\pi \left(\frac{D}{2}\right)^2$$

The pattern radiated by the antenna has sidelobes which tend to be 23 to 28dB below main lobe, or 10 to 15dB below isotropic. It is found that 50% of the energy radiated by the parabolic dish is within the -3dB beamwidth, and 90% is between the first nulls on either side of the main lobe.

If a dipole element is used for the feed device, then a splash plate is

SOUTH MIDLANDS COMMUNICATIONS

* AOR * KENWOOD * DAIWA * COMET * YAESU * STRUMECH VERSATOWER * LAFAYETTE * HY-MOUND * MANSON









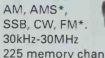






























SANGEAN WORLD BAND SHORTWAVE RECEIVERS

ATS-202
FM, MW,
SW1 2.3-7.3MHz.
SW2 9.5-20.1MHz.
20 pre-set
channels
Carriage: Post B and Next Day C

TOME PRICE 299
OUR PRICE 2399

★ AOR ★ KENWOOD ★ DAIWA ★ COMET ★ YAESU ★ STRUMECH VERSATOWER ★ LAFAYETTE ★ HY-MOUND ★ CUSHCRAFT ★ TAIWAN SERENE ★ HOKUSHIN ★ ICOM





248/250 TOTTENHAM COURT ROAD, LONDON, W1P 9AD • Tel: 0171-637 0353/0590 • Fax: 0171-637 2690

SONY RADIOS ARE ON SPECIAL OFFER

All products covered by a total manufacturers guarantee

NEW FROM SONY

ICF-SW1000T RRP £449 ASK price £360.00 As reviewed in Short Wave Magazine April issue ICF-SW77150-29995kHz, usb/lsb cw, 160 memories & labelling facility, 5 event timer, world timer ICF-SW55 RRP £299.95. . ASK price £235.00 ICF-SW100E RRP £219.95 ... ASK price £159.95 ICF-SW100S KIT inc active antenna ASK price £235.95 RRP £299.95. ICF-SW7600G RRP £189.95. . ASK price £129.95 ICF-SW33 RRP £149.95..... ASK price £135.00 .. ASK price £39.95 ICF-SW10 RRP £49.95 ICF-SW40 RRP £119.95..... ASK price £84.95 ASK price £59.95£4.99 AN-100 Active antenna for ICF-SW100 or ICF-SW7600G AN-102 Compact active antenna.... ...£59.95

ROBERTS

RC-818	£184.95
R-817	£159.95
R-617	£120.95
R-621	£59.95
R-101	£49.95

AS ADVERTISED IN SWM GARMIN

GPS 38£170.0	00
GPS 40 now only£165.0	00
GPS 45XL£230.0	00

Receivers

HF-150	£385.00
KEY PAD	£39.95
PR-150	£205.00
IF-150 interface	£39.95
HF-225 Europa	£615.00
HF-250	£700.00

GRUNDIG AT ASK

Satelit-700	£320.00
Yachtboy-500	£159.95
Yachtboy-400	£120.00
Yachtboy-207	£32.95
Yachtboy-217	£42.95

MAGELLAN

GPS 2000	£175.00
GPS 3000	£199.00
Trailblazer	£249.00
Trailblazer XL	£299.00

MAIL ORDERS WELCOME ON THE ABOVE PHONE NUMBERS. FAST-EFFICIENT-CONVENIENT TO YOUR DOOR STEP!!

How to INTERPRET FACSIMILE WEATHER MAPS & CHARTS £8.95

WEATHER REPORTS FROM RADIO SOURCES £6.00

We also have in stock a range of Frequency Scanning Guides and Books

UK Scanning Directory 5th Edition	£18.50
Shortwave International Frequency H/Book	£14.95
Ham Tool Kit - CD ROM	
Shortwave Maritime Communications	£16.50
QRZ Call Sign Data Base (CD ROM)	
Global Radio Guide	£3.95
Passport To World Band Radio	

HANDHELD & BASE

YUPITERU

MVI-125II air band	£169.95
MVT-150 FM marine	£169.95
VT-225 civil & military airband	£240.00
MVT-7000 100kHz-1300MHz	
(no gaps)	.£255.00
MVT-7100EX 500kHz-1650MHz.	.£265.00
MVT-7200	.£345.00
MVT-8000 home base 8MHz-	
1300MHz	£335 00

REALISTIC DX-394£249.00



SPECIAL OFFER AR-8000	
Full UK spec£329.00	
AR-7030£715.00	

AR-2700 500kHz-1300MHz.....£260.00

AR-3000A 100kHz-2038MHz home base. £840 00 AR-3030 30kHz-30MHz home base .£615.00 AR-3000..... £810.00 OPTO-SCOUT ...£369.95 SAC-8000 To link Scout to AR-8000 without modification £24.95 SDU-5000.....£650.00 WA-7000 Active wide band antenna 30kHz-2000MHz.....£149.95

WELZ ws-1000 The smallest hand held receiver available. RRP £349ASK PRICE £299.00

UNIDEN UBC-220XLT£150.00

TAX FREE FOR EXPORT. MAIL ORDER IMMEDIATE DESPATCH. GOVERNMENT & LOCAL AUTHORITY ORDERS WELCOME

YAESU

FRG-100

50Hz-30MHz£509.95 FRG-9600 60MHz-905MHz£525.00

DJ-X1D 200KHz-1300MHz

£240.00

ICR-1

100KHz-1300MHz£380.00 (The smallest hand held scanner)

ICR-7100 homebase£1279.00

All products are subject to a posting & packaging charge

PLEASE MAKE ALL CHEQUES PAYABLE TO: ASK ELECTRONICS AT 248-250 TOTTENHAM COURT ROAD, LONDON W1P 9AD

For the best prices give us a call on: 0171-637

▶30

placed \(\lambda/4\) behind the dipole in order to improve illumination. The splash plate must be several wavelengths in diameter, and is used to reflect the backlobe back toward the reflector surface. When added to the λ/2 phase reversal inherent in the reflection process, the two-way 2/4 adds another half wavelength and thereby permits the backwave to move out in-phase with the front lobe

Parabolic Dish Feed Geometries

The diagram Fig. 6 shows two methods for feeding parabolic dish antennas, regardless of which form of radiator (horn, dipole, etc.) is used. In Fig. 6a we see the method in which the radiator element is placed at the focal point, and either waveguide or transmission line is routed to it. This method is used in low-cost installations such as home satellite TV receive only (TVRO) antennas. In Fig. 6b we see the Cassegrain feed system. This system is modelled after the Cassegrain optical telescope. The radiator element is placed at an opening at the centre of the dish. A hyperbolic sub-reflector is placed at the focal point, and is used to reflect the wavefronts to the radiator element. The Cassegrain system results in lower noise operation because of several factors: less transmission line length, lower sidelobes, and the fact that the open horn sees sky instead of earth (which has lower temperature); on the negative side, galactic and solar noise may be slightly higher on a Cassegrain dish.

Monopulse feed geometry. In the system a

pair of radiator elements are placed at the focal point, and fed to a power splitter network that outputs sum and difference signals. When these are combined the resultant beam shape has improved -3dB beamwidth due to the algebraic summation of the two.

Microwave Antenna Safety Note

Microwave r.f. energy is dangerous to your health. Anything that can roast beef can also cook you! Although not normally dangerous on receive only systems, people connecting transmitters, even low power transmitters, should be very careful. Even 100mW police speed radars have been implicated in health risks to police officers. In one US state, a study showed that male traffic police were many times more likely to acquire testicular cancer because of their unfortunate habit of placing the radar gun in their laps when not immediately needed. Unfortunately, the standard police radar handheld unit of that time was a continuously operating Gunn diode oscillators. More modern units operate only when a trigger button is pressed.

The US Government sets a safety limit for microwave exposure of 10mW/cm² averaged over six minutes; some other countries use a level one-tenth of the US standard or less. The principal problem is tissue heating, and eyes seem especially sensitive to microwave energy. Some authorities believe that cataracts form from prolonged exposure. Some authorities also believe that genetic damage to offspring is possible, as well as other long-term

effects due to cumulative exposure.

One time some years ago I was involved with airborne radar equipment. We had a customer who wanted to mount a strong radar unit on the roof of an aircraft. My task was to contact a friend who was a leading expert on the effects of microwave energy on biological tissue. Our question was "whether this field intensity might cause cataracts in the air crew members?" His reply was: "No, don't worry about the air crew getting cataracts from long term exposure. At those power densities their eyes will explode a long time before cataracts develop!"

Because of their relatively high gain, microwave antennas can produce hazardous field strengths in close proximity even at relatively low r.f. input power levels. At least one technician in a TV satellite earth station suffered abdominal

adhesions, solid matter in the urine and genital disfunction after servicing a 45m diameter 3.5GHz dish antenna with r.f power applied.

Be very careful around microwave antennas. Do not service a radiating antenna. When servicing non-radiating antennas be sure to stow them in a position that prevents inadvertent exposure to humans should power accidentally be applied. A Radiation Hazard sign should be prominantly displayed on the antenna. Good design practice requires an interlock system that prevents radiation in such situations. 'Hot' transmitter service should be performed with a shielded dummy load replacing the antenna.

Again Joe has written a Windows program to assist with the calculations pertaining to this article. If you would like a copy of the software, then send two pound coins taped to a piece of card addressed to Short Wave Magazine, When MHz S/W, Arrowsmith Court, Station Approach, Broadstone, Dorset BH18 8PW. In return we will send you a PC formatted 3.5in floppy disk containing the installation files. Don't forget to include the return address. Please allow 21 days for delivery.



HEARD A

In his search for a suitable design for the SWM One-valve Project Editor, Dick Ganderton, looked at the HAC 'K' model before settling on the Denco design.


he idea for the SWM One-valve Project (December '96) came originally from Ron Pearce. He suggested that he build and describe a replica of the HAC 'K' design, using the 1T4 valve, but replacing the Denco 'Green Range' of coils used in the original design with suitable home wound coils, the Denco coils having long since gone out of production.

In the meantime, however, Ronnie Allwright had started his nostalgia trip and was once again making Denco coils on the original Denco machinery. I arranged to visit both Ronnie at Clacton and Ron at Bungay to see what the chances were of using Denco coils in the project.

Ronnie had already been in contact with Ron Pearce, but he also told me that he had

had some correspondence with the former 'Chief Engineer' of HAC - a certain C.M. Lindars. To cut a long story short, It was decided to use the original Denco design, rather than the HAC 'K' mainly for copyright reasons - Ronnie Allwright was more than happy to give his blessing for the original Denco 'words and music' to be used.

On my return to The prototype HAC T-Twin. the office I dug into the magazine's filing system and located the file on C.M. Lindars. He had written two or three constructional articles and they had ben published in SWM! But, although we had corresponded and even talked fairly regularly over the telephone, he had never once mentioned his former association with HAC. A visit was obviously called for and was quickly arranged.



HAC was established in 1935 by a bright young lad called Arthur Baccus, who found that he could sell his designs in kit form. The original HAC 'DX' kit used an AR8 valve, Denco 'Octal' plug-in coils and was supplied complete with everything needed to build the set - all the constructor had to provide was the time and, of course, tools,

Arthur Baccus died in 1974, his widow continuing to run HAC. Encouraged by his wife, C.M. Lindars answered her


advertisement for an 'engineer and consultant', and got the job, which he carried out in his spare time until the cost of the high quality components used in the kits priced them out of the market and HAC closed for good in 1983.

When a constructor purchased one of HAC's kits he also got the HAC pledge that they would make sure that his set worked. If it failed to work he could return it to HAC and they would sort it out - free of charge!

Of course, this meant that C.M. Lindars was going to spend many a long hour in the evenings and weekends answering queries or rectifying the mistakes of many a ham-fisted builder. Often it was quicker and easier to simply strip everything out of the chassis and rebuild it from scratch!

Into The Transistor Age

With transistors rapidly ousting valves it was decided that HAC needed a



This is the prototype HAC Triple-T transistorisd receiver designed and built by C.M. Lindars.

ITINENTS

transistorised model to replace the Model 'K'. C.M. Lindars designed the 'T-Twin' model. This used one field effect transistor (f.e.t.) together with a bipolar transistor and the Denco DP range of coils. To use up HAC's stock of components and so keep the costs down, the 'T-Twin' used as much as possible from the 'K'. All the components, including the transistors, were tested before being packed into kits. The f.e.t.s were tested and sorted into two groups - those that would work with the component values supplied with the kit and those that wouldn't. Later on a special batch of kits, with suitably revised resistor values, were issued to use up the second group!

As well as the 'T-Twin' he also designed the 'Triple-T' - the 'T-Twin' with an extra audio amplification stage.
Other kits produced by HAC included an 'Aerial Tuning Unit' and a 'battery

eliminator'. This was a mains driven power supply that replaced the 90V h.t. battery needed for the 'K' one-valver.

Tesla Coils

C.M. Lindars still enjoys making things. While we were in his workshop he proudly showed me the many receivers that he had made, both to his own designs and those of his friend, Sir Douglas Hall, Bart. - a name that older readers of the erstwhile Radio Constructor magazine will remember well.

But the highlight of my visit was to see his two homemade Tesla Coils in action. These awesome devices are capable of producing very high voltages. Built from the contents of his 'parts box', the smaller version uses a motor cycle ignition coil to supply the low tension side of the Tesla Coil! The larger model has its low tension provided by a TV fly-back transformer. On both versions, the action

ow tension circuit on


This is the larger

of the low tension circuit on its own is spectacular enough, with a spark jumping an air gap of about 10mm! The discharge from the ball on top of the main column is incredible - as you would expect with a potential of around half a million volts!

I left knowing that here is a man who has really enjoyed radio throughout his long life. This is the larger of C.M. Lindars' two Tesla coils. The copper ball was originally intended to be a vital piece of household plumbing!



The 'Chief Engineer' of HAC in his workshop. Like most of us who have been into home construction for a long time, his workshop is full of interesting and nostalgic gear.



Another view of the Triple-T.

SHORTWAVE & SCANNING

THIS MONTHS used Equipment SELECTION

RECEIVERS

DRAKE R8E	GOOD COND - BOXED	£750
ICOM R-72E	.NARROW FILTER, FM	£725
ROBERTS R-818	.CASSETTE RECORDER BUILT-IN	£159
JRC 525	HF 200 MEMORIES, EXCELLENT.	.£699
KENWOOD R-2000.	.NICE TO OPERATE - FROM	£299
KENWOOD R-5000.	.2 NICE ONES	£6 9 9
SOMMERCAMP SRG-	8600DX (AS 9600)	£299
SONY SW-1	.C/W CASE & ACCS	£129
50NY 2001	CHEAP PORTABLE RECEIVER	299
SONY 2001 D	.HF + AIR8ANO	£175

LATE ARRIVALS


AOR-AR3000	WIDE COV RX, ALL MODE	BASE £575
AOR-AR1500	BOXED	
ERA MICROREADER.	AS NEW - BOXED	£225
OPTO 3300	MINI COUNTER	2105
YAESU FRG 8800	WITH VHF FITTED	£450
YUPITERU MYT 7100	80XED	£225


SCANNERS

ALINCO DJ-X1G COV.	GOOD COND - BOXED	\$275
AOR 800EH/HELD		
AOR 8000BOXED		£279
BEARCAT BC350A BASE		£99
BEARCAT 200XLT200 ME		
BEARCAT SOXLT10 CH V	HF/UHF · BOXED	£79
8EARCAT 65XLT10 CH V	HF/UHF	\$85
BEARCAT 700A MOBILE,	/BASE, G COND	£120
BLACK JAGUAR III 16 CH+	SWITCHABLE AM/FM	.£130
FAIRMATE HPIOOH/HELD	- BOXED	.£165
NETSET PRO-2032 BASE +	G COVERAGE, 80XED	£175
NETSET PRO-46 HANDIE		
REALISTIC PRO-26H/HELD		£175
REALISTIC PRO-35 NICE H/	HELD , GOOD STARTER .	299
REALISTIC PRO-39 H/HELD		
REALISTIC PRO-43H/HELD		.£145
REALISTIC PRO-50 20 CH F		
REALISTIC PRO-2024 .BASE, G	COND	£110
REALISTIC PRO-2021 BASE SO	ANNER	.2165
REALISTIC PRO-2036NICE BA	SE SCANNER	.£189
SKYVOICEAIRBANE		
YUPITERU VT-225AIRBAND	HANDIE	.£175
YUPITERU MVT-7000WIDE CO	OV. HANDIE, 80XED	.£179

Other p/x bargains in stock from only £50 phone now for details 01705 662145

On The Internet? E Mail Us at:





http://www.nevada.co.uk

OFFICELECTRONICS

Opta have quickly established themselves as the world leaders in wideband monitoring equipment - we carry their full range and will be pleased to give you in-depth advice on ANY Opto product plus super fast delivery to

Its a WIDE BAND MONITOR

Its a FREQUENCY COUNTER lis a DECODER

a CLOCK/CALENDER

a TUNEABLE RECEIVER



High speed FM Nearfield Receiver sweeps range of 30MHz - 2GHz in less than 1 second.

 A host of features - too man to list! Send SAE for details

OPTO SCOUT V3.1

• 10 MHZ - 1.4 GHz • 400 memories . Software for PC inc. Supplied c/w ontenna, Nicads & charger.

£399 £349



OPTO CUB

Nicads & charger.

Price £139

OPTO LYNX



Universal radio to PC interface computer control AR 8000, AR 2700, Icom R7000, R7100, R10 plus GPS etc.

£129.95



OPTO Scan 535

Computer controlled interface for Realistic Pro 2035...£249.95

R10 - FM

- 30MHz-2GHz continuous coverage
- Nearfield Test Receiver
- Dual 10 segment bargraphs provide deviation and relative signal level indication
- Earphone supplied
- Excellent for bug detection
- Pocket sized
- Self tuning to strongest nearfield signal
- c/w antenna, NiCads & Charger

£369 95 £299.95



RA Microreader



 Decodes RTTY/AMTOR/CW/SITOR/FEC • Includes CW tutor mode • Complete

stand alone unit • 12V Supply red £199 £189

SONY Radios

We are a SONY SHORTWAVE CENTRE and carry the full range of Receivers IN STOCK! All our stock is guaranteed by SONY (UK).

SONY	SW1000T NEW Worldwide Receiver	£389.00
SONY	SW77 Digital World Receiver	£349.95
SONY	SW55 Compact World Receiver	£259.00
SONY	SW100E Miniature World Receiver	£199.00
SONY	SW7600G World Receiver	£179.00
SONY	AN 1 Active antenna 150kHz-30MHz	£59.95
SONY	AN 3 General purpose antenna	£59.95

IIIIIIIIIIII TIMEWAVE IIIIIIIIIIII

DSP-9+ DIGITAL FILTER



Connects to the speaker socket of your radio to give improved reception and noise reduction on CW, SSB, RTTY, AMTOR, PACTOR, HF PACKET, G-TOR

Price £199

> DSP-59+ - VER. 3.04 0 00

Deluxe version of the DSP-9+ above with 555 control settings for the very best reception under all adverse conditions

£269 **DSP-599ZX**

£369 RECEIVING RAVE

REVIEWS FROM AROUND THE WORLD

This is the most POWERFUL DSP unit on the market. Variable bandwidth down to 10Hz! Plus a host of features too long to list here.

SEND IN FOR A FULL LEAFLET.

Ideal for radio enthusiasts

with lots of features including ...£299 Price



ALINCO DJG5

the licenced Radio Amateur Not only a 2/70cms dual band transceiver, but receives with scan facilities.

• 108-173.9MHz • 400-511.9MHz

SPECTRUM CHANNEL DISPLAY FULL VHF/UHF DUPLEX UP TO SW RFOUTPUT



JUST LOOK AT THESE FEATURES Covers Police, Marine,

Land Mobile etc 66-512MHz (with gaps)

● 10 memories

VECTRONICS AT 100

A combined, tuneable pre-amp and active antenna. Boost reception of your existing antenna or use as a

stand alone indoor active antenna 300 kHz - 30 MHz

£79.90

DRAE Wire Antennas **GSRV**Full size(80 - 10 mtrs)

.Half size.....(40 - 10 mtrs) GW40Vindom(40 - 10 mtrs) £55.00 GW80 Windom 180 - 10 mtrs) €65.00 EFWEnd Fed Wire..(s/waves) ... £39.95 .60p per metre

GSRV FOR THE PERFECTIONIST

- uses 450Ω ladderline & balun for coox feed. GSRV Plus Full size (80 - 10 mtrs).......£ £75 GSRV Plus Half size (40 - 10 mtrs)

EFW - Shortwave Antenna

20 meter s/w receive end fed wire antenna. Balun fed, uses high quality "Flex Weave" copper wire, 1-30MHZ

Price ... £59 95

DLB - Shortwave Balun Matches end fed long wires to 50Ω coax, helps on rec. to reduce noise & interference. Transmits up to 100W. Fully moulded for full weather protection.

Price

ORDER HOTLINES: TEL: (01705) 662145 FAX: (01705) 690626

SHOWROOMS:- 1A MUNSTER ROAD, PORTSMOUTH PO2 9BS MAIL ORDER:- 189 LONDON ROAD, PORTSMOUTH PO2 9AE



- WE'VE BEEN SHIPPING WORLDWIDE

- **LOWEST PRICES**
- **FAST DELIVERY**
- FRIENDLY ADVICE
- **SERVICE BACK UP**

YOUR CREDIT CARD FOR SAME DAY DESPATCH!

AOR AR7030



An excellent, British made SW receiver boasting more than 100 dB of dynamic range in AM mode!

- Razor sharp selectivity
- Better than 0.3µV sensitivity

Price.

£749 £749

The NEW AR 5000



PROFESSIONAL GRADE ULTRA WIDEBAND SCANNER

Covers 10kHz - 2600MHz. All mode eception and a huge range of facilities DEMAND IS HIGH for this set and supplies are limited. CALL NOW AND PAY BY 3 POST DATED CHEQUES! ... SHAP £1569 YES, we've got them IN STOCK!

This receiver is everything we hoped it would be, covering 100kHz - 2GHz and lots of features including computer control.

PAY BY 3 POST DATED CHEQUES! £516 each Our Price £1649.00 £1548.00



- FRG 100 STANDARD Save £150 and buy the standard model at £449 (£8 p&p)
- FRG 100 'SPECIAL' Fitted with FM board and extended receive coverage from 50kHz to 30MHz. Now you can listen to the New 74kHz amateur allocation!

£499 (£8 p&p)

Scanner Antennas

New SW2 Indoor wire antenna

- Wideband coverage
- 100 kHz · 1 GHz
- Special VHF/UHF section
- For handheld & base scanners Vastly improves reception on short waves - fully adjustable to suit your room, attic, garden and extends to 45ft if required. Supplied c/w fitted BNC plug, support line and insulator ready to go.

Price

£19.95

DIAMOND D707 **ACTIVE WIDEBAND ANTENNA**

For the serious listener, active antennas give the ultimate reception.

- Variable pre-amp gives 20dB gain
- Overs 500KHz 1500MHz
- Japanese high quality

£129.95

SCANMASTER DE-LUXE

DELUXE DESKTOP ANTENNA 500kHz - 1500MHz

A beautifully engineered top performance desktop antenna. Should substantially improve your scanners reception when used at home. Supplied c/w 4.4 mtrs of good quality cable & fitted BNC plug

ready to go. May be mounted on the floor ceiling, wall or desktop... £39.95

. . AND PAY BY

3 POST-DATED CHEQUES

ON ANY ITEM OVER £100 IN VALUE

Nº & expiry date on the back of each cheque.

supplied FREE



● 5 - 1300MHz

A compact and

coverage that's

programme and has a triple

pocket sized

continuous

frequency

simple to

conversion

sensitive

receiver.

- 125 channel memory storage
- Reception of AM, FM & WFM modes
- Direct keyboard/rotary control
- Five independent search steps (5, 10, 12.5, 25, 30kHz)
- Delay/Hold Function
- Priority Channel Monitoring

Complete selection of Accessories

- NiCads
- Charger
- Belt clip
- Earphone
- 12V cigar plug & lead
- Wide band antenna

WHY NOT PAY BY 3 POST DATED CHEQUES



- Continuous coverage, 500kHz-1900MHz
- 1000 memory channels
- All mode reception AM, NFM, WFM, USB, LSB, CW
- Rotary tuning dial
- Selectable steps, 50Hz 995kHz
- Band scope
 Twin frequency display
- Alpha-numeric display
- Data clone facility
 Computer control

This set is supplied complete with these accessories:-

- NiCad batteries
 Antenna
- 12V cigar plug and lead
- Belt clip
 UK mains charger Carrying strap

ONLY LIMITED QUANTITIES AT THIS PRICE - SO HURRY!



BUDGET PRICED COMMUNICATIONS RECEIVER

Covers 30kHz-30MHz Supplied c/w Power Supply £159

ROBERTS R861

Portable Shortwave and VHF FM radio with

RDS & SSB reception. 150kHz - 29.99MHz

- 9 87.5 · 108MHz AM/SSB/FM [VHF]

£199

+ \$4.75 p&p



ROBERTS Multi-band Digital Pre-set Stereo World Radio

- Receives SSB & CW
- SW, MW, LW, FM 45 preset stations
- 5 tuning methods:






RADIO SHACK DX394 Communications Receiver



Covers 1 50 KHz - 30 MHz
 Receives AM/CW/SSB
Ideal for the newcomer to Short Wave Radio.

INTRODUCTORY OFFER USUALLY £349

£249



Europe's Number



Brian Berry investigates some analysis techniques that can utilise some cheap and cheerful equipment to enhance your listening pleasure.



ne of the more fascinating aspects of short wave listening is the analysis of the various signals received, particularly on the h.f. bands. Such an analysis can be done in various ways and the results can be quite revealing.

Unfortunately, with the arrival of the communications satellite, many interesting transmissions disappeared from the h.f. bands, and most of those left are either extremely sophisticated data links that require equally sophisticated equipment to monitor, or are heavily encrypted. Of all the signals that can be heard on the h.f. bands, probably less than 10% can now be decoded (in the RTTY sense) or read by the average short wave listener

The keen s.w.l. is therefore left with very little to listen to, apart from broadcast stations and a jumble of unintelligible data signals that frustratingly refuse to resolve themselves on his decoder.

Traffic Analysis

All is not lost however. The s.w.l. who is prepared to spend some time and attack the problem methodically can still gain a considerable amount of information about the station to which he or she is listening. It requires dedication to the task and painstaking recording of every possible detail of the transmission in a log over a period of time. The results of a subsequent analysis of the log, which should contain such details as callsigns, frequency, transmission

times, lengths and type of transmission, country of origin (if known) can then be entered into a computer database.

The database program chosen should allow for as much manipulation of the data as possible, with particular emphasis on the ability to cross correlate the data, both with itself, and also with external events - such as for example a Coups D'etat in another country. This is where the dedication comes in; it requires hard work over a considerable period of time - and not just in the short wave bands!

The results can be very gratifying however, as the father of traffic analysis, Gordon Welchman, showed at Bletchley during World War II, when the results of his

meticulous analysis of German Military radio traffic began to indicate the location and strengths of enemy battalions. Bear in mind that at this time the traffic was heavily encrypted, and his deductions were made purely on an analysis of callsigns, frequencies and the layout of message preambles. His database was a blackboard what could he have done with a modern computer database! His book The Hut Six Story published by Penguin in 1984 should be required reading for all budding traffic analysts.

Signal Analysis

Together with traffic analysis, a degree of signal analysis should also be brought to bear on the problem. Here the ground is somewhat more thorny, since the type of equipment necessary is usually extremely sophisticated and expensive the spectrum analyser springs to mind. However, a lot can be done with the type of equipment that the s.w.l. already possesses. Digital decoder/analysers are beyond the range of most of us, but computer programs such as JVFAX and HAMCOMM can be pressed into service to determine such things as bit rate and type of transmission using just the simple interface. For example, HAMCOMM has a spectrum analyser type display that can instantly identify the number of tones, their frequency and separation. It can also identify the bit rate, although it does seem to have trouble with some of the higher rates. Often with an encrypted transmission it is well nigh impossible to determine the bit rate, and at this point we can turn to JVFAX for some help. The following procedure works well with synchronous signals - not so well with asynchronous signals (plain old RTTY).

Set JVFAX up for FAX reception, LPM120/288, (J) colour off and (G)rey scale to 2. Feed in the digital signal from the receiver via the small interface unit and start fax reception. The screen will soon start to display a series of columns as the picture builds up. Allow it to fill the screen, particularly if you wish to print it out later. Experiment with various settings until you get good results, although those given above will serve in most




Fig. 1: JVFAX screen display with l.p.m. set to 120/288. With l.p.m. set to 120 the duration of one line is 60s/120 i.e. 500ms. Since there are 46 pulses per line, the length of one pulse is given by the calculation 500ms/46 which gives 10.86ms per bit. The bit rate is determined thus 1000/10.86 which is 92.08b.p.s. Note that in this example, each bit is the same length. This is therefore a synchronous transmission, and although some noise is present is enough information to make the calculation.

Ancillary Equipment

Other hardware can also

reel-to-reel tape recorder,

make the job a little easier. A

capable of running

second can often

difficult signal by

recording it at the

playing it back at

the slow speed.

It could also be

useful to those

who monitor

c.w. stations

and whose

perhaps up to the higher

Another useful item would

be a panoramic adapter with

variable sweep width. For

Morse is not

high speed and

3.25i.p.s. per

pin down a

at both 7.5i.p.s. and



instances. Fig. 1 shows a typical result from a 92.08b.p.s. (bits per second) synchronous transmission. Note that the length of each bit is identical, this is the 'fingerprint' of a synchronous transmission. Had it been asynchronous, then the stop bit of each character would have been slightly longer than the code pulses. This is why the use of this method with a normal asynchronous RTTY signal, where one pulse of a series is of a different length, is not quite as satisfactory, and the resulting 'fingerprint' is badly smeared.

A Bit Of Maths

Now for the mathematics! At a drum speed of 120l.p.m. each full line will occupy

60/120 seconds. That is 500ms. Count the number of columns across the page (each column represents 1 bit) Assuming that there are 24 columns, then the length of each bit is 500/24 milliseconds = 20.83 milliseconds

The bit rate is therefore 1 bit per 20.83ms i.e. 48.0076 bits per second approximately 48 Baud.

There are available other programs that could prove useful in this sort of analysis such as some of the FFT

spectral analysis programs which can be found on several bulletin boards and

graphical form. This can be quite enlightening. Fig. 2 shows the results from one such program, although the black and white reproduction does not really do it justice.

Armed with

Bits Versus Bauds

A lot of confusion exists between bit rate and Baud rate. Both are concerned with the measurement of code pulses. Bit rate is the number of pulses that carry information per second. Baud rate is a unit of signalling speed which is equal to the number of bits transmitted per second - regardless of whether number of bits are carrying information. Baud rate is only or not those bits are carrying information. Baud rate is only equivalent to bit rate when each pulse represents exactly one bit. In asynchronous transmission, the stop bit is 1.5 times the length of the data bits, and therefore the actual bit rate will be slower than that of a synchronous transmission. This is one of the reasons why synchronous transmissions are more efficient.

tones, frequencies and their separation, we are now in a position to make a pretty

shrewd guess as to the system in use.

For help in this there is no better reference to which to turn than that well known author and monitor. Klingenfuss. His book. Radioteletype Code Manual describes in depth virtually every type of telegraph

transmission system in use today, and is required reading for the dedicated short wave monitor. It is of course available from the SWM Book Store.

the bit rate, number of

those who have receivers with a fairly low i.f. frequency quite an effective adapter was described by Bill Wilson in the January 1995 issue of Short Wave Magazine. Easily constructed from readily available parts, the sweep control enables a single signal to be displayed on an oscilloscope invaluable in this type of

rates!

Other Alphabets

Many of the signals present on the short wave bands are using Baudot alphabets that are not fully compatible with the ITA2 code (standard RTTY). These signals such as Russian Cyrillic, Arabic and third shift alphabets appear to the uninitiated to be encrypted. This is not so however. They can be decoded via look up tables in

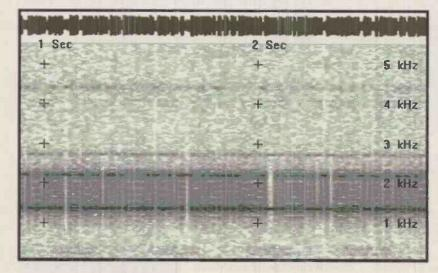


Fig. 2: Spectral display of part of the signal in Fig. 1. The display was obtained with an FFT (Fast Fourier Transformation) program sampling at 512 points at a sample rate of 11.025kHz.

Internet FTP sites. These programs will record a signal sent to them - usually via the sound card on the computer, and then execute a Fourier analysis of the data, presenting the results in a

Short Wave Magazine, February 1997

a computer program. As the name implies, a look up program merely takes the non-standard alphabet character, looks it up in a table, and then substitutes a more recognisable Latin character in its place. Some knowledge of programming is essential in order to be able to do this. However, such signals can usually be recognised by their on screen effect when decoded via a computer that is using normal ITA2 code. Again Klingenfuss fully describes the effects in his manual and suggest methods of transposing them into the standard alphabet.

Many such transmissions are in a foreign language of course, but with the aid of a dictionary of the language or lists of 'key' words that have been gathered from various sources the intelligent s.w.l. can still glean much information. There are many such sources available on the Internet - a few interesting sites are given below.

Data Encryption

Finally a few words about encryption. You will appreciate the need for circumspection here, suffice it to say that most of the encrypted signals on the short wave bands are very resistant to crypto analysis you don't stand a chance! However, just to whet your appetite, the odd signal here and there will show cracks under statistical analysis. In particular auto correlation tests have proved very useful in investigating polyalphabetic and shift register ciphers, some of which are still in use, as are some very old variants of the German Enigma machine. Many years ago the thought of even being able to make a start on the cracking of an Enigma enciphered message would have been laughable. With the computers available today a competent programmer with a little

Glossary

Asynchronous Signal: A transmission in which the time intervals between

successive characters may be of unequal length.

Transmission is controlled by stop and start pulses at the

beginning and end of each character.

Auto Correlation: To compare a set of data with itself in order to determine if

such things as repetitions or other links are buried within the

data itself.

Bit Rate/Baud rate: See box for information.

Cross Correlation: To compare one set of data with another in order to

determine if any relationship exists between the two.

Decoder: The interface between radio receiver and computer.

Enigma: A German cipher machine of WWII which performed a

polyalphabetic type encryption of military traffic.

JVFAX/HAMCOMM Computer programs for decoding facsimile, slow scan TV and

RTTY using a PC - available through this magazine - see the

'Decode' section.

Panoramic Adapter: An adapter which, connected to a receiver gives a panorama

display of the transmissions occurring either side of the frequency to which the receiver is tuned - see also spectrum

analyser below.

Polyalphabetic: A polyalphabetic cipher is one in which the message is

enciphered with many different alphabets - each time a letter is enciphered it is replaced with a different letter. The well

known Vigenère is a typical example of this.

Signal Analysis: The breaking down of a signal into its component parts in

order to determine the transmission characteristics.

Spectrum Analyser: Sweeps a pre-determined range of frequencies and then plots

the signals found on an oscilloscope type display.

Synchronous Signal: Signal in which the data characters and bits are transmitted at

a fixed rate with the transmitter and receiver synchronised.

This eliminates the stop start pulses needed with

asynchronous transmission.

mathematical knowledge and plenty of traffic would make very short work of such a method of encryption! A couple of stations have been noted still using bit inversion as a simple method of encrypting their signals, although most professional data decoders will deal with this as a matter of course. For the amateur short wave listener it is a fairly simple task to carry out bit inversion as an 'add on' piece of hardware or software to the normal

decoding program, XORing the necessary bits. However, the old adage that "If it's worth encrypting it's worth reading" is not necessarily true - these sort of messages usually deal with the most mundane matters - decrypting endless variations of the Sheikh's shopping lists are hardly worth the effort!

Further Information:

For those on CompuServe there is more information to be found in the 'Hamnet Forum' libraries, whilst those on the Internet should check out the site at:

http://www.ftech.net/~m onark/crypto/links/oldlin k.hts

At this site you should also check out the book list from Agean Park Press.

Roberts



- RDS Multi-band digital preset stereo world radio
 PLL digital tuner with FM/MW/LW/SW wave band coverage
 307 memories (261 on SW, 18 MW, 18 FM, 9 on LW plus priority station)
- RDS (Radio Data System) station name
 SSB (USB/LSB) 40Hz/step fine tuning AM RF gain control
- Five tuning methods direct frequency tuning, auto scan, manual tuning, memory recall, rotary tuning
 ATS (Auto Tuning System) auto scan and pre-set stations in signal strength priority (FM/MW/LW)
 - Continuous AM coverage 153kHz 29.999MHz. RRP £200.00



- PLL multi-band digital preset stereo world radio
- Automatic tuning system scans the band and puts the 9 strongest signals into memory automatically (not on SW)
- 5 tuning methods and 45 preset stations
- Dual time clock/alarm with precise setting
- Complete with auto dual voltage AC adaptor, portable short wave aerial, stereo earphones and soft carrying pouch
- Continuous AM coverage 153kHz 29.999MHz

RRP £130.00



- PLL multi-band digital preset stereo world radio
- 5 tuning methods: direct frequency keying, auto-scan, manual scan, memory recall and rotary
- 45 preset stations
 Dual time clock/alarm
 Receive single side-band and CW transmissions
 Continuous AM coverage
 150kHz 29.999MHz

RRP £160.00



- PLL multi-band digital preset stereo world radio
- 5 tuning methods and 45 preset stations Dual time display Clock/alarm Complete with soft carrying pouch
- Continuous AM coverage 150kHz 29.999MHz

RRP £100.00



- PLL multi-band digital preset stereo world radio cassette recorder 5 tuning methods: direct frequency keying, auto-scan, manual scan, memory recall and rotary
- 45 preset stations
- Time recording start
- Dual time clock/alarm
- Receive single side-band and CW transmissions
- Continuous AM coverage 150kHz - 29.999MHz

RRP £220.00

Contact Roberts Radio Ltd. for further details or local stockists Tel: 01709 571722 Fax: 01709 571255



Building your own equipmer offers a thrill unmatched by buying it ready-made. Dick Ganderton has been taking a look at three kits from manufacturers with quite different outlooks.

started making simple crystal sets some 50 years ago. I had two main reasons for making rather than buying - I couldn't afford to buy and I soon found out that building and experimenting was more fun anyway. Crystal sets were easy to build, cheap to run no batteries needed - and offered an operating challenge. The single headphone was easy to conceal under the bedclothes for covert nightime listening when my mother thought that I was fast asleep!

A Real Thrill

Nowadays, it is more cost effective to buy a ready made cheap set imported from the 'Pacific Rim' than it is to build one - that is if all you want to do is just listen. But, if you want to experience a real thrill, and learn how radio works, then there is nothing to beat building your own.

There are three basic approaches to building your own equipment. You can buy a kit, build a design published in a magazine or book or design your own from the circuit diagram upwards. Each approach has its advantages, and its drawbacks.

Designing your own set requires a knowledge of circuit design, components and how they can be used in different types of circuits. After the theoretical circuit has been arrived at, you have to translate this into a practical and working piece of hardware.

Getting your own design to actually perform to your original specification must be one of the most satisfying feelings imaginable but it is only for the few.

Most readers of SWM will have to satisfy themselves with one of the other two approaches - build a published design or build a kit. Let's look at building a published design.

Over the years there have been thousands of different designs for receivers published in books and magazines around the world. So, what should you be looking for in selecting a suitable project? I would suggest that you only seriously consider projects published in books or magazines from your own country. Why? Well, not all electronic components specified for projects are readily available in other countries. If you cannot get all the components you do not stand a very good chance of completing the project - unless you have enough technical knowledge to make substitutions.

Next only look for recently published designs. Unfortunately, technology advances at an ever increasing rate and components can become obsolete and unobtainable overnight. I can remember working on one particular project for our sister magazine *Practical Wireless* and learning on the day the magazine was published that a vital integrated circuit had just been withdrawn by the manufacturer! The replacement i.c. had the same specification and was in the same style package - but the pin-out designations were different, so rendering our p.c.b. design useless!

Even if the design you choose is recent, always make certain that you can get all the components before you start. This can involve you in a lot of searching through different component suppliers' catalogues. However, you will learn a lot about components in the process.

While checking out the availability of components don't forget the metalwork. Does the project use a standard and readily available case, or will you need to make your own? If it uses a standard case will you be able to drill and punch out all the various holes? If you can't, because you don't have the necessary tools and

equipment, do you know someone who

Take the recently republished Beginner's Simple One-valve Short

Wave Receiver as an example of a suitable project. Thirty-odd years ago this type of project was considered ideal for a beginner to 'cut their teeth on'. All of the components were readily available from a variety of different sources even the chassis was readily obtainable either as a basic aluminium box or with all the holes prepunched. The idea of drilling and punching holes in a ready folded aluminium box was not as daunting then as it would be now. I remember that I managed to put all of the holes into a GW Smith aluminium chassis using nothing more than a cheap Woolworth hand drill and my mother's large scissors to 'ream' the drilled holes to accept the valve holders! Now, you cannot easily obtain the basic aluminium chassis.

When deciding to re-publish the Denco version of the design in the December '96 issue, I was very much influenced by the recent re-introduction of the appropriate Denco range of coils. The valve and tuning capacitors for this type of set have always been fairly easily obtained and the only major problem was the chassis. This was solved by CM Howes
Communications offering to provide the chassis with all the larger holes ready punched for those who were

unable to make their own.

So, if you fancy building a onevalve short wave receiver and entering the competition for the best log, start collecting the necessary parts and get on with it.

Kits

The third approach is to build one of the many kits available. At the end of this article you will find a list of UK suppliers of kits, some of which are imported, some British.

The kit approach has a lot to commend it. You know that you are going to get all the components to enable you to assemble the project and get it working. The kit supplier should have made certain that the circuit works, can be built by the average person and when finished can be made to work. I am not saying that the raw beginner will be able to take any kit on the market and end up with a working project. There are kits designed for the absolute beginner, kits for the competent intermediate level builder and those aimed purely at the advanced and experienced constructor.

You can buy kits for just about any type of project you care to name. Want a weather satellite station - there are several kits. How about a Morse code reader? Yes, you can get a kit for one of them. Computers, test gear, musical


instruments, receivers, antennas, accessories - there are kits for all of these. Some of them come complete with the case ready punched and front and back panels preprinted, others only provide you with the 'electronics' and leave you to provide your own case.

To see just how
easy they were to
build, I put together kits
from three different suppliers. One
was a complete kit for a basic
receiver from a well-known British
manufacturer, another was a
complete kit for an active antenna
from a respected American
manufacturer while the third, again
British, was a kit for the more
experienced constructor and came
with no metalwork at all.

CM Howes DX2000 Receiver Kit

Dave Howes has been noted for his quality kits for about fifteen years. His first kit was a 'direct conversion' receiver aimed at the beginner and this remained in his ever expanding list until quite recently. The DX2000 'direct conversion' receiver offers an amateur radio receiver in kit form covering all the short wave bands by using plug-in modules. The completed receiver is suitable for s.s.b., c.w. and related modes and is compatible with many other kits in the Howes range.

To build a complete DX2000 receiver requires at least two



Top quality compoents are supplied in Howes kits. These are some of the parts for the Howes DC2000 receiver.

Specification


Frequency coverage: Modes: Sensitivity:

Audio output: Power: Tools needed: 1.8 - 30MHz determined by band module in use. s.s.b., c.w. (Morse)

-118dBm (0.3μV) for 10dB S/N over audio bandwidth (-6dB) of 2.6kHz. 1.2W into 8Ω

10 - 15V d.c. at 200mA. 22mA quiescent.

Small 25W electric soldering iron; Rosin cored solder; Small side cutters, Wire strippers; Long nosed pliers; Trimming tool for oscillator coils.





to the p.c.b. and hints are given

faultfinding guide is included as

on how to solder correctly. A

is a description of how the

receiver works and full set of

circuit diagrams. No p.c.b.

track patterns or component

glass fibre, single sided type

side. The copper tracks and

pads are big enough that the

beginner need not worry too

much about overheating them

during soldering. All too often

designers try to make the p.c.b.

as small as possible so that the

very small. This makes it all too

tracks and pads have to be

easy to lift them during

with the component references

silk screened on the component

The printed circuit board is a

placement drawings are

included.

kits from the Howes range. The DX2000 kit itself provides all the electronic components and p.c.b. hardware, and comes with one band module kit, the BM80, for the 3.5MHz (80m) amateur band. To complete the receiver requires the HA22R Hardware Pack, which provides the complete case and other metalwork and comes with the DT1 fine tune kit. The kits I assembled comprised the DX2000 - with the BM80 and the HA22R.

Each Howes kit comes with a full set of instructions. These are clear and easily understood and a beginner should have no difficulty in following them. Each type of component is clearly described as to its physical shape and identifying

as you take your time over correctly placing the components according to the instruction sheets and the annotations on the p.c.b. itself, you should have no problems.

There is one component that

you have to make yourself. The mixer input transformer is supplied as a two-hole ferrite balun core and two lengths of insulated wire. You have to wind the two windings onto the core to make the transformer. This is not a difficult task - there are only eight turns of the yellow wire and two turns of

the red one. Again the instructions explain it all - so just take your time and follow them to the letter.

The plug-in module is assembled in the same way as the main DX2000 board. When completed it should plug onto the main board using the two plugs and sockets. Carefully inspect both p.c.b.s for 'dry joints', bridged tracks, components in the wrong positions or the wrong way round - or even missing. Correct any errors before moving to the next stage.

It is possible to build the DX2000 into any other style of metal case - as long as the case is large enough, of course. However, to finish off the receiver I recommend that you use the HA22R Hardware Pack. This provides the complete metal case, with all the sockets, knobs and main tuning capacitor as well as the necessary nuts and bolts and wire. The front panel is already fitted with a neat screen printed overlay - Dave obviously recognises that this is a difficult operation for the average constructor and a badly aligned panel overlay looks terrible - and you also get the DT1 fine tune kit. This enables the frequency to be adjusted by a small amount to make exact tuning easier.

As with the DX2000 kit, the instructions are comprehensive and clear. You have to drill several small diameter holes in the chassis, but the larger ones are pre-punched for you. For this you will need 2, 2.5, 4

and 7mm drill bits. You will also need a medium cut flat file, screwdriver, centre punch and a Junior hacksaw.

The small p.c.b. for the DT1 fine tune unit needs to built before you can complete the internal wiring of the receiver. This is a simple unit that is soldered directly onto the three tags of the fine tune potentiometer.

The internal wiring is straightforward and it should not take long before you are ready for the magic moment of applying power to your creation. With a length of wire connected to the antenna socket and a pair of 8Ω headphones plugged in you should get some noise when you switch on. If you have set the core of the plug-in module as suggested in the instructions, you should be able to tune in some stations. Full instructions on aligning the receiver are given, but you can buy ready-built and aligned band modules from Howes if you feel that this is easier. I had no dificulties in aligning the module to give full coverage of the 3.5MHz amateur band. If you are unlucky and your DX2000 doesn't seem to be working, a fault finding checklist is provided in the instructions. If you still cannot get it to work, Dave Howes offers telephone advice during office hours - but only after you have exhausted the checks in the instructions

physical shape and identifying soldering. With this kit as long

had a lot of fun building it.
The price of the DX2000 kit
is £22.90, the HA22R
hardware pack is £18.90.
Extra band module kits cost
£7.90 each. I would like to
thank CM Howes
Communications, Eydon,
Daventry, Northants
NN11 3PT. Tel: (01327)
260178 for supplying the
kits used in this section of the
article.

The DX2000 receiver kit

that I built worked well and I



The contents of the Ramsey AA-7 All Band Active Antenna kit.

The Ramsey AA-7 Active Antenna kit completed.

Ramsey also believe that a nicely finished case makes or breaks a project. The self-adhesive front and back panel labels need a lot of care to ensure that they are correctly placed.



Specification

Ramsey AA-7 All Band Active Antenna

Frequency coverage: Power: Tools needed: Wideband (h.f. to u.h.f.) 9V d.c. PP3 battery Small 25W electric soldering iron; Rosin cored solder; Small side cutters, Needle nosed pliers.

Ramsey All Band Active Antenna Kit

The Ramsey range of kits originate in the USA. The kit that I built was the AA-7, an active antenna kit covering the h.f., v.h.f. and u.h.f. parts of the radio spectrum, together with the appropriate Custom Case Enclosure Set.

The kit comes with everything you need to build the antenna except the tools, which you have to find. The 16-page instruction manual, printed on re-cycled paper, is comprehensive. It even tells you how many 'solder points' there are to make and gives estimated assembly times for a beginner (2 hr), intermediate (1 hr) and advanced (30 mins). How many readers remember the Heathkit range of electronic kits and their instruction manuals? Well, the Ramsey instruction manuals are similar to the Heathkit ones. You get a box to tick off as you complete each step. And each step is comprehensive. "p 5. Notice that Q2, the 2SC2498 transistor is installed with the flat side facing the rear (antenna and receiver jacks) of the PC-board. Press the transistor gently but firmly into it three holes so that the exposed wire leads are as short as possible. Carefully solder all three leads on Q2." You do this and tick the box. That way you know that you have performed each step. Ideal for beginner and expert alike.

Two Pre-amplifiers

The AA-7 has two independent, switchable r.f. pre-amplifiers. One for h.f. and the other for v.h.f./u.h.f. The manual details how the unit works and outlines the research work that was used to help with its design. All setting out its credentials as a serious piece of listening kit.

You get a full circuit diagram - drawn in the American style, of course - and a component placement diagram of the p.c.b. I must admit that I always like to have a printed placement diagram, even if the components

are silk screened onto the board. However, I can understand why some kit makers are unwilling to put them in their instructions.

This is a very straightforward kit - in fact it is the ideal beginner's kit with no difficult components to fit and a p.c.b. that has 'acres' of room with large pads and wide tracks.

The Case

The Custom Case provided follows Ramsey's standard design. There are two main halves of the black plastics box with a front and back panels also moulded in black plastics. Printed self-adhesive plastics overlays are provided for the panels. The adhesive is very quick grabbing and strong so that once you have positioned the overlays on the panels you will not be able to remove them. I must admit that I found it difficult to position both overlays accurately and I would have liked to have been able to move them around a bit to get them accurately lined up.

A paper template is provided to help with the accurate drilling of the hole needed in the top tray of the case if you want to fit the whip antenna provided with the kit. I did want to use the whip so I drilled the hole. The p.c.b. needs a bit of juggling to get the various sockets and switches into their respective holes - I fitted the front and rear panels loosely over the protrusions and 'wangled' the panels into the appropriate slots in the bottom tray. The p.c.b. is held in place with four screws provided.

The AA-7 active antenna is powered by a PP3 9V battery which is held in a spring clip attached directly to the p.c.b. An On/Off switch is provided to turn the active antenna off when not in use.

The AA-7 kit was supplied for review by Waters & Stanton Electronics, 22 Main Road, Hockley, Essex \$55 4QS.
Tel: (01702) 206835 and costs £29.95 plus £14.95 for the case kit. My thanks to Waters & Stanton for supplying the AA-7 kit for me to play with.

Hands Electronics RX1 Simple Superhet Receiver

The third kit I assembled was the RX1 from Hands Electronics. This kit, when assembled, provides the basic features of a superhet receiver on a single, fairly compact printed circuit board. Although it can be used as a complete receiver for one frequency band, its real attraction is that it forms a building block that can be used in a more complex receiver or transceiver.

The instructions are comprehensive and provide full building information with component descriptions and identification aids, such as colour coding explained. A full technical circuit description is provided together with a circuit diagram and component placement drawing. However, this had no copper track information to enable you to determine exactly which holes each component used. But, it proved to be very useful when, as happened in several locations, soldering component leads to the

ground plane obliterated part of a screen printed component

The receiver is constructed on a glass fibre, double sided printed circuit board. The copper ground plane is on the component side of the board with the component positions silk screened on top of it. While most component 'legs' pass through the board and are soldered to the appropriate pads on the other side, some are bent out at right angles and are soldered directly to the ground plane. Because of this, as well as the fairly close packing of the components and the small size of copper tracks and pads, I would not be able to recommend this kit for the raw beginner. It is, however, a satisfying project to build and would be ideal for the constructor who has gained experience on a simpler kit.

On the version I built there are two torroidal transformers and one torroidal coil to be wound. These are described in detail in the instructions, but care needs to be taken to ensure that you have the correct number of turns on each winding. Each time the wire passes through the hole in the torroidal core it makes one turn - it's all too easy to get confused and end up with one turn too many!

For the advanced constructor, extra pads are provided on the

p.c.b. to allow extra capacitors to be added to tailor the width of the F1 filter bandpass. Temperature compensation and bandspread can also be added using the extra pads provided around the v.f.o. circuit.

Testing And Alignment

Complete details are provided to enable the constructor to test and align the RX1 receiver board. Initial testing and alignment are carried out before fitting the board into its case. Although the instructions state that no special equipment is required for testing, life is made much easier if a signal generator and frequency counter are available. If you run into problems with one of his kits, Sheldon Hands is always willing to try and help you sort it out.

I haven't yet decided what sort

of case I will use for the RX1 board - in fact, Tex Swann, Technical Projects Sub-editor on Practical Wireless has been making noises that he wouldn't mind using it in one of his projects.

The Hands Electronics RX1 Simple Superhet Receiver kit costs £45.00 plus £1.50 P&P and is available from Hands Electronics,

Tegryn, Llanfyrnach,

Pembrokeshire \$A35 OBL.

Tel: (01239) 698427. You can contact them by E-mail at

hands@rf-kits.demon.co.uk

My thanks to
Sheldon
Hands for
providing me
with the means of
passing several
interesting hours of my
spare time.

Kit Manufacturers and Suppliers

Badger Baards, 87 Blackberry Lane, Four Oaks, Suttan Coldfield B74 4JF. Tel: {0956} 374918.

Cirkit Distribution Ltd., Park Lane, Broxbourne, Herts EN10 7NQ. Tel :{01992} 441306.

CM Howes Communications, Eydon, Daventry, Northants NN11 3PT. Tel: (01327) 260178.

G-QRP Club, c/o G3RJV, 498 Manchester Raad, Rochdale, Lancs OL11 3HE. Tel: (01706) 31812.

Hands Electronics, Tegryn, Llanfyrnach, Pembrokeshire SA35 OBL. Tel: {01239} 698427.

Kanga Products, Seaview House, Crete Road East, Folkestone, Kent CT19 4AU. Tel: (01303) 891106.

Lake Electronics, 7 Middleton Close, Nuthall, Nottingham NG16 1BX. Tel: 0115-938 2509.

Maplin Electronics, PO Box 3, Rayleigh, Essex SS6 8LU. Tel: (01702) 554161.

Spectrum Communications, Unit 6b Poundbury West Estate, Dorchester, Dorset DT1 2PG. Tel: (01305) 262250.

Walford Electronics, Upton Bridge Farm, Long Sutton, Langport, Somerset TA10 9NJ. Tel: (01458) 241224.

Waters & Stanton Electronics, 22 Main Road, Hockley, Essex SS5 4QS. Tel: (01702) 206835.

Building your own receiver or other pieces of radio gear such as an active antenna or antenna tuning unit can not only give you great pleasure while building it. It can also give you a great thrill when you hear a station through it for the first time. If you haven't already tried your hand at building a kit, give it a go - you are sure to enjoy yourself.

Specification

Hands Electronics RX1 Simple Superhet Receiver

Frequency coverage:

Modes: Audio output: Power: Tools needed: 3.5, 7.0 or 14.0MHz amateur bands (determined by components fitted during construction).

s.s.b., c.w. (Morse) 325mW into 8Ω

12V d.c. 30-40mA quiescent.

Small 15 - 25W electric soldering iron; Rosin cored solder; Small side cutters, Electrician's pilers; Small half round file; Multimeter.




The Hands **Electronic RX1** superhet receiver. This is the completed printed circuit board awaiting testing and alignment before being fitted into a The RX ! p.c.b is quite densly packed and needs a steady

hand on the soldering iron







Everything you need or want to know about electronics as applied to model railways is in this

254 pages, hardback.



be neglected by **UK** railway modellers. How to run your model like the real thing. 176 pages, hardback

Step-by-step guides to building and operating model railways - in the garden ...or indoors. 160 pages, hardback.

> 192 pages hardback




A step-by-step guide to the remote operation of models by radio control. 160 pages,



The Complete Car Modeller 1 136 pages, hardback.

The techniques used to make breathtaking models of stunning cars.

The Complete Car Modeller 2 128 pages, hardback



dd A.Wingrove

Interested In Modelmaking?

The SWM Book Store is noted for fast service and range of radio-related books. Now it's expanding to stock books on other topics. These modelling books offer value for money ideal presents for anyone interested in models!

To order please use the Order Form on page 87. All prices exclude P&P.

Please send me my Howes CTU8 and AA2 kits @ £33.90 inc. P&P (UK only).

To get you started on the kit building trail our Special Offer this month includes a Howes CTU8 Receiving Antenna Tuning Unit Kit together with their AA2 Active Antenna Kit.

The CTU8 covers 500kHz to 30MHz and by matching the antenna

to the receiver helps reduce spurious signals and interference. The Howes kit includes the case and all hardware to enable you to build this very useful piece of gear for your listening station.

Also included in the package is the Howes AA2 kit. This covers 150kHz to 30MHz and is a neat and compact answer to the listener with limited space for an antenna.

The CTU8 kit is listed at \$33.90 (inc. VAT and P&P), while the AA2 is normally \$10.40 (inc. VAT and P&P). Our Special Offer gives you both for just \$33.90 (inc. VAT and P&P) in effect you get the AA2 FREE!!

Overseas readers please enquire as to availability of this offer.

Nome Address

I enclase cheque/PO (payable to PW Publishing Ltd.) for £33.90

Charge to my Mastercard/Visa/AMEX or Switch Card the amount of £33.90

Card No.

Valid from Signoture. Tel:.....

Send your order to: PW Publishing Ltd., Kit Offer, Arrowsmith Court, Station Approach, Broadstone BH18 8PW.

This offer closes on 28 February 1997

SRP TRADING

Manufacturers & distributors of communications equipment SRP Radio Centre, 1686 Bristol Road South, Rednal, Birmingham B45 9TZ Tel: 0121-460 1581/0121-457 7788 Fax: 0121-457 9009

SKY SCAN DXVI300 Discone

Most discones only have horizontal elements and this is the reason that they are not ideal for use with a scanner. Most of the transmissions that you are likely to receive on your scanner are transmitted from vertically mounted antennas. The Sky Scan VI300 discone has both vertical and horizontal elements for maximum reception. The V1300 is constructed from best quality stainless steel and aluminium and comes complete with mounting pole. Designed and built for use with scanners.

€49.95

+ £3.00 p&p

SKY SCAN

Magmount MKII

For improved performance, wide band reception, 25 to 1300MHz. Comes complete with protective rubber base, 4m RG.58 coax cable and BNC connector. Built and designed for use with

£24.95

+ £3.00 p&p



SKY SCAN Desk Top Antenna Model Desk 1300

Built and designed for use with scanners. Coverage: 25 to 1300 MHz. Total height - 36ins - 9ins at widest point. Comes complete with 4 metres of RG58 coax cable and BNC connector fitted. Ideal indoor - high performance antenna and can also be used as a car antenna when your car is static. REMEMBER YOUR SCANNER IS ONLY AS GOOD AS YOUR ANTENNA SYSTEM!



€49.00

+ £3.00 p&p

New DX-394

MAJOR FEATURES

* Frequency Coverage

LW 150 - 509.9kHz

MW 510 - 1729.9kHz

SW 1.73 - 29.9999MHz

Fine Tune

Fine tunes the reception signal, especially when you tune to SSB and CW

Step ▲, Step ▼

Selects the 0.1, 1, 5, or 10 (9) kHz tuning frequency step sequentially

Band

Selects LW (150-509.9kHz), MW (510-1729.9kHz), or SW (1.73-29.9999MHz) sequentially

* LCE

Large LCD display with LCD signal strength meter

SALE PRICE ONLY



60 01/02

. £10 n2n

ROBERTS R861 Short Wave Receiver

FM-STEREO/MW/LW/SW DIGITAL PLL RDS WORLD RADIO

- ◆ AM coverage 153kHz-29.999MHz continuous
 ◆ RDS-Auto clock set
 ◆ SSB (LSB/USB) 40Hz tuning steps
- Dual conversion if on SW FM stereo via earphone socket Direct frequency input Rotary tuning
- ◆ Auto scan
 ◆ Memory recall
 ◆ 307 memory presets
 ◆ 29 page SW station name memory
 ◆ Home/world
 - time display Adjustable sleep timer AM RF gain control
 - Soft carrying pouch AC adaptor Shortwave aerial
 - Earphones SIZE: 210 x 127 x 38mm (8.25 x 5.0 x 1.5in) WEIGHT: 850g (30oz) without batteries.

£199.00 + £5 P&P

FREE SW ANTENNA FREE PSU FREE SW FREQUENCY GUIDE

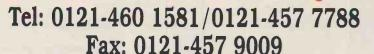


SRP Radio Centre

1686 Bristol Road South, Rednal, Birmingham B45 9TZ









PRO 2042 BASE SCANNER

(1000 CHANNEL WITH HYPERSCAN) JUST £359.99 WITH ANTENNA AND GUIDE OR £299.99 ALONE INC P&P*



- 1000 memory channels (100 channels x 10 banks)
- 10 limit search banks
 100 monitor channels
- 50 channels/sec & 50 steps/sec scanning speeds
 Large orange backlit LCD display Rotary or keypad frequency control.

Size: 232mm W x 210mm D x 90mm H.

Modes: AM, FM and WFM.

Step sizes: 5kHz, 12.5kHz and 50kHz (WFM).

COMES WITH TELESCOPIC ANTENNA AND OWNERS MANUAL.

We are offering with each purchase of the PRO 2042 at a cost of £359.99 inc P&P*, both a copy of the 5th Edition UK Scanning Directory (RRP £18.50) and a choice of either

our Skyscan DX VI300 discone antenna (RRP £49.95) or our Skyscan Desk I300 discone antenna (RRP £49.00).

To take advantage of this special offer or for more information, call either Rod, Richard or Mary on:

0121-460 1581 or 0121-457 7788

Demand is likely to be high, and orders will be fulfilled strictly on a first come first served basis (subject to stock availability). *Free P&P applies to mainland UK deliveries only.

Frequency Coverage

Freq (MHz)	Step	Mode			
25.000-29.995	5.0kHz	AM	137.00-224.995	5.0kHz	FM
30.000-87.495	5.0kHz	FM	225.000-400.000	12.5kHz	AM
87.500-107.995	50kHz	WFM	400.005-520.000	12.5kHz	FM
108.00-136.995	12.5kHz	AM	760.000-1300.000	12.5kHz	FM





The UK Scanning Directory

QUANTEK FC2000

This sensitive "nearfield" counter is ideal for on-air frequency checking. Simply hold the counter near to the transmitter to get an accurate frequency reading. Comes complete with nicads, AC charger and aerial. An ideal frequency counter for service engineers or surveillance personnel who need an accurate handheld

SPECIFICATIONS

Frequency range: IMHz to 2.4GHz Sensitivity (Typical): 800µ√ @ 10MHz 500µV @ 30MHz 225µV @ 150MHz 640µV @ 450MHz ImV @ 850MHz <10mV @ 1.3GHz

<200mV @ 2.4GHz +15dB (50mW), Maximum Input Power:

1.26V RMS

50Ohm Input impedance:

+/- Ippm 25-35°C Timebase stability: Timebase ageing: Ippm per year typical Timebase accuracy. +/- I count in LSD

Gate time: Fast 0.25 seconds for IkHz

resolution. Slow 2.5 seconds for

100Hz resolution

Power: Internal nicad batteries 4 x AA.

700mAh or mains

adaptor/charger, 240VAC input, 12VDC output, centre positive

100 x 87 x 28mm Size:

Specifications subject to change without notice









By Kevin Nice G7T8C

Key

a.m. Amplitude Modulation
c.w. Morse Cade
EE English language
FAX Facsimile
HRPT High Resolution Picture Telemetry
I.s.b. Lawer Sideband
n.b.f.m. Narrow
NATO North Atlantic Treaty Organisation
OB Outside Broadcast
p/p Phone Patch
Picc Piccolo
stby Standby
u.s.b. Upper Sideband
VFT Vaice Frequency Telegraphy
wkg Working
tfc Traffic
wx Weather
dpx Duplex
xmsn Transmission
YL Femole Op.

MHz	Mode	Time	Call	Location	Monitor	Notes
2.716	SITOR	1540		Gotenberg	abt	Calling MQDX England.
2.8933	RTTY	1531		Whitehall	abt	Encoded - Naval.
3.494	u.s.b.	1900	EC-FTL	Stockholm	dm	On ground Trandheim, phone patch to aps.
4.204	SITOR A		·	Bergen	obt	Re: arrival of the M/V St. Bruce (callsign) 3ESET, Panoma.
4.261	C.W.	2034		Turkey	abt	Turkish Navy sending info re firing exercise into the Aegean sea.
4.645	C.W.	17.15		Chatham R.	abt	Mitchigan, sending WX forecast.
5.438	u.s.b.	1638		2	obt	EE Numbers station - YL
			Frenchline 754	Managalishu	dm	ANTAX 2053 flight level 310 overheard Mogadishu 2111 Selcall ELAF DC10 FBTDD.
5.517	u.s.b.	2053		Mogardishu		
5.535	u.s.b.	1313	UNID	Partick and D	aib abt	a/c wkg Shannon with VIP needing to return to mainland - routed to Luton.
5.610	U.S.b.	2137	C: 404	Portishead R. Mauritius		Phone potch - re: prob with landing geor.
5.634	U.S.b.	2150	Singapre 406 New Zealand		dm	PEDPI-2149 flight level 350 PATKI next.
5.643	u.s.b.	0901		Auckland Urumgi	dm dm	Position report. KCA-2055 flight level 10800m Ramsi 2114.
5.658		2055	Cothay 289			
5.670	u.s.b.	1934	Qontas 9	Madras	dm	BBI-1933 flight level 310 BBM-1949 Selcal AQCE B747-400 VHOJF.
5.680	u.s.b.	1335	RESCUE138	?	oib	wkg Kinloss rescue.
5.685	u.s.b.	2133		Caira	abt	ICAO Very busy.
5.696	u.s.b.	1700	HMID	Culdrose	obt	Pilot passing messages to his squadron.
5.719	f.s.k.	1403	UNID	US?	kn	Alternating tones approx 500ms period.
5.748	U.S.b.	1710	UNID	?	aib	Numbers station German.
6.151	u.s.b.	2135		Asia	obt	Radio Free Asia.
6.556	U.S.b.	1640	Korean 8073	Calcuttsa	dm	LSO-1639 flight level Chilo 1714 Chittagong next.
6.577	U.s.b.	2142	Salamander693	New York	dm	KRAFT-2142 flight level 310 HOMER 2250 CHAMP next Selcal CJHS.
6.637	u.s.b.	0948	Connie 811	Cedar Rapids	dm	Over Costa Rica, Message far compony.
6.637	u.s.b.	1000	Fine Air 29UA	Houston	dm	Off Santo Domingo 0836/47 ETA Miami 1056 Selcal ADCG DC8.63 N29UA.
6.647	u.s.b.	1355	GUZA	?	aib	Fishing surveillance a/c wkg London.
6.739	u.s.b.	1525	KING561	?	lg	p/p requesting overfly KMTC (Selfridge).
7.800	1.s.b.	1902	VKS	Australia	H.	Alice Springs Palice.
8.685	C.W.	1800		Italy	obt	Radio Rome Re Free Radio Medical Service.
8.809	u.s.b.	2200	-	Rome Radio	abt	Phone patch.
8.819	u.s.b.	1900	Swissair119	Rainbow Radio	dm	125 miles SW of Gander. Radio and Selcol check EMBC.
8.861	u.s.b.	1900	Ascot 3221	Recife	dm	En-route Mount Pleasant to Ascension 20°S/21°W-1857 flight level 370 15°S/18°W 194
						10°S/15°W next Selcal LMBJ Tristar.
8,867	u.s.b.	0859	Anset 872	Brisbone	dm	Position report.
8.903	u.s.b.	2154		S. Africa	abt	Luanda Control Tower.
8.942	u.s.b.	1640	Northwest 7	Singapore	dm	Position report.
8.942	u.s.b.	1641	Indonesia 972	Singapore	dm	Position report.
8.945	u.s.b.	1601	Thule ACC	Sondrestrom	dm	Passing air traffic on OY-HER position 66°49N/58°10W - 1557 Holsteinborg 1700.
8.970	u.s.b.	1034	HERKY400	?	oib	USAF a/c wkg Romstein AB.
11.175	u.s.b.	1016	IF019	?	lg	p/p to US Embassy Sorajevo.
11.406	u.s.b.	2120	Air Indio 1	Delhi	dm	Air India, Relaying message from Director SPG on board the aircraft.
14.284	u.s.b.	2258	All Illulo t	Romania	obt	Romanian marine mobile talking to LY1EFY QTH Lithuania whilst sailing between Sicilly and
14.204	U.S.D.	2230		Kollidina	001	N. Africa near the island of Patered.
15.016	u.s.b.	1014	CANFORCE2925	?	lg .	p/p via Ascention to Mildenhall meteo for Lynhom and Monchester WX.
17.245	u.s.b.	0810	GK?	Portishead R.	abt	Phone potch from Warship Washington.
17.245	U.S.b.	1600	GK?	Portishead R.	abt	Phone patch from RO -BT globol challenge.
17.287	u.s.b.	1651	UNI	Germony	obt	Phone potch Norddeich Radio.
17.410	0.S.U.	0933	UNID	?	aib	Two messagess for EZI, YL EE Numbers stn.
	RTTY	1200	- UNID			Re: conflict between Morocco & Shiaria.
18.268		-	-	Robat Tangier		City Hospital paging.
31.7750,	n.f.m.	241	NO	W.Birmingham		
70.750	0.m.	24hrs	NO	Northampton	kr	Fire Control.
85.0635	n.f.m.	1700	1	Birmingham	onon	'Ambuline' Private Ambulonces.
85.925	n.f.m.	1700	-	Birminghom	tt	Toxi Firm.
152.5750	a.m.	24hrs	NG	Northampton	kr	Ch1 Base (143.0250 Mobile) Police.
154.950	o.m.	24hrs	HB	Berkshire	kr	M25,M40,M4,M5, Police.
163.2000	n.f.m.		-	W.Birminghom		City Hospital Medical Engineering.
164.0610	n.f.m.		-	Aston Villa	anon	St. John Ambulance Ch.3 Aston Villa/B'ham City
164.125	n.f.m.			Woltham Abb.	(0	Sego Mega World Staff.
164.650	n.f.m.	1238	Cannock Base	Cannock	Ħ	Doctors On Call.
165.3625	n.f.m.			London	(0	Tosca Skips, West London Skips and Streetwise Buses (Community Repeater 170.1625).
165.0875	n.f.m.		-	Biggleswade	ca	Jordons Cereals (Duplex 169.8875).
165.150	n.f.m.		-	Coventry	ca	Walsgrave Hospital Porters (Repeater 169.950).
165.1625			-	Plymouth	co	Plant Hire? (Repeater 169.9625).
165.1875	n.f.m.		-	S. Birmingham	anon	SellyOak Hospital porters.
165.200	n.f.m.			Bere Regis	(O	Ferndown Skip Hire (Duplex 170.000).
165.2875	n.f.m.			Rochester	co	Marcani Avionics Sec./Fire (Duplex 170.0875).
165.3625	n.f.m.		-	Mendlesham	(0	Norcom Sky1/2 (Repeater 170.1625).
165.3875	n.f.m.			Medway	(0	Kingsferry Cooches (Duplex 170.1875).
165.400	n.f.m.			London	ca	Sounders Heavy Rescue (Repeater 170.200).
165,4125	n.f.m.			South Devon	co	Plumbing controctors (Repeater 170.2125).
	n.f.m.			Brecon		Mountain Rescue (Duplex 170.2375).
165.4375		-	-	Stortford	ca	
165.5625	n.f.m.	1	CACTIC		(0	Tree Surgeons (Repeater 170.3625).
166.2000	n.f.m.		CASTLE	West Mids.	anon	Ambulonce Patient Transport Services.
166.2750	n.f.m.		METRO	West Mids.	anon	Ambulance 'Data Ch.' Automatic Vehicle Location.
166.2875	n.f.m.		-	Nottingham	anan	Ambulance.
166.3000	n.f.m.			Leicester	anon	Ambulance.
166.3125	n.f.m.		-	Derbyshire	anon	Ambulance.
	n.f.m.		CASTLE	West Mids.	anon	Ambulance Patient Transport Services.
	n.f.m.	1.	-	Derbyshire	anon	Ambulance.
			TROJAN	Staffs.	anon	Ambulance 'North' Ch 3 A&E.
166.3750	n.f.m.					
166.3500 166.3750 166.3875 166.4000	n.f.m.		-	Derbyshire	anon	Ambulance.
166.3750		7.	-		anon	Ambulance.
166.3750 166.3875 166.4000	n.f.m.	7.	-	Derbyshire		

MHz	Mode	Time	Call	Lacation	Manitar	Nation
		18710		Location	Monitor	Notes
166.4400	n.f.m.		TROJAN	Stoffs.	anon	Ambulance Patient Tronsport Services.
166.4450	n.f.m.			W.8irmingham	anon	Community Midwives Aston Lozells.
166.4625 166.4625	n.f.m.		METRO	Owyd West Mids	anon	and Wrexham Ambulance (Signal Strength 4/5 at home QTH, Staffordshire). Ambulance B Div. Ch 2 A&E.
166.4750	n.f.m.		-	Hereford	anon	Ambulance.
166.4880	n.f.m.	-	TROJAN	Stoffs.	апоп	Ambulance 'South' Patient Transport Services.
166.5000	n.f.m.			S.8irmingham	anon	SellyOok Hospital transport.
166.5000	n.f.m.	-		Warwickshire	anon	Ambulance.
166.5125	n.f.m.	-		Salop	anon	Ambulance.
166.5125 166.5250	n.f.m.			Warwickshire Warwickshire	anon	Ambulance. Ambulance.
166_5375	n.f.m.			Leicester	anon	Ambulance.
166.5625	n.f.m.	21	1.	Hereford	anon	Ambulance.
166.5750	n.f.m.	-		Hereford	anon	Ambulonce.
166.5875	n.f.m.		TROJAN	Staffs.	anon	Ambulonce 'On Scene Major Incidents' Ch 4.
166.6000	n.f.m.		METRO	West Mids	anon	Ambulance A Div. Ch 3 A&E.
166.6125 166.950	n.f.m.		TROJAN	Stoffs. Southampton	onon	Ambulonce 'South' Ch 2 A&E. 'Candox' Doctors (Repeater 171.750).
167.025	n.f.m.			North Kent	(0	Mobile Garage (Duplex 171.825).
167.125	n.f.m.	181		Slough?	ca	Door and window supplier (Repeater 171.925).
167.1250	n.f.m.	w/ends		Donning	kr	Castle Donnington Racing (Rescue).
167.290	n.f.m.	1247	-1	Birmingham	tt	Taxi Firm (Sheldon area).
167.3125	n.f.m.	-		Essex	(0	Vulture Osprey CH Mil (Repeater 172.1125).
167.525 167.550	n.f.m.		•	Cheltenham	(0	Leeds Costle Staff-Sec. (Repeater 172.325).
167.6125	n.r.m. n.f.m.			Hollingborne	CO	Fort Regent Leisure Complex CH1. (Repeater 172.350). Security Co. (Repeater 172.4125).
167.625	n.f.m.		i.	Jersey	co	Hospital Patient Transport Service (Duplex 172.425).
168.000	n.f.m.		- 1	Millbank	(0	Brewers Quay Exhibition.
168.2875	n.f.m.	100	-	Nationwide	ca	OAP Worden CTL.
168.850	n.f.m.			Weymouth	(0	Mount Vernon Post Office.
168.975 168.975	n.f.m.			Exeter	(0	Ambulance and Fire CTL.
169.0125	n.f.m.			Landon Glasgow	(0	Market. Army Ops Discrete.
169,0125	n.f.m.			Liverpool	(0	UNID Men working on a roof at night.
169.025	n.f.m.	-		Brockwood	(0	Chippenham Shopping Centre.
169.0250	n.f.m.	-		Birmingham	anon	St. John Ambulance Ch.2 Birmingham/Sutton Area Channel/Nat Freq: 2.
169.0375	n.f.m.			Zaa Staff	ca	
169.0625	n.f.m.	-31		W' Stadium	CO	Pavillion Shopping Centre Security.
169.075 169.1125	n.f.m.			London N. London	(0	QPR FC Stewards. Power Station.
169.125	n.f.m.			Oldham	(0	Merryhill Shopping Centre.
169.1375	n.f.m.			London	ca	Sega Mega Warld Staff.
169.1375	n.f.m.	-		Sizewell	ca	Old Warden Airfield Fire Service.
169.150	n.f.m.			London	ca	Phoenix Alexandra Place Staff.
169.1875	n.f.m.			Landon	03	Seag Mega World Staff.
169.200 169.2125	n.f.m.	15		Essex	60	Harvey Nichols Shop. WKAEA.
169.225	n.f.m.			Biggleswade Harwell	CO	North Weald Airfield Sec./Fire.
169.2375	n.f.m.	4		London	(0	Knightsbridge, Dolcis Shoes Ordering Net.
169.250	n.f.m.		2 50	Walthom Gross	co	Market Traders.
169.2500	n.f.m.			5.8irmingham	anon	SellyOak Hospital (Outside Contractor).
169.3125		, ,	-	Essex	Ca	North Weold Airfield MKT Car Park Stewards.
169.3375 169.3375		w/ends w/ends		Brands Knockhill	kr	Brands Hatch Racing (Rescue).
169.3375	n.f.m.	w/ends		Oulton	kr kr	Knockhill Racing (Marshalls/Rescue). Oulton Park Racing (Marshalls/Rescue).
169.3375		w/ends		Silverstone	kr	Silverstone Racing (Marshalls/Rescue).
169.3375	n.f.m.	w/ends		Snetterton	kr	Snetterton Racing (Marshalls/Rescue).
169.3375		w/ends		Thruxton	kr	Thruxton Racing (Marshalls/Rescue).
169.3625	n.f.m.	197	*1	Birmingham	nono	St. John Ambulance Ch.1 Brigade National Frequency: 1.
169.5250 169.7625	n.f.m.	1		Birmingham W'hampton	anon	'Ambicare' Private Ambulances. Tower Records.
169.965	n.f.m.	24hrs	L.	Northampton	kr	Billing Aquadrome Ch1.
171.5500	n.f.m.	24hrs		Northampton	kr	8illing Aquadrome Ch2.
177.7625	n.f.m.	14		London	ca	RSPCA Vans (Repeater 185.7625).
178.0625	n.f.m.	-1	1	London	co	RSPCA Vans (Repeater 186.0625).
178.325	n.f.m.			London	(0	Hammersmith-Fulham Council (Repeater 186.325).
178.475 180.1625	n.f.m.		2	London London	(0	Thames Water (Repeater 186.475). BIS Bus Co Tours (Repeater 188.1625).
207.200	n.f.m.			London	co	Securiplan Security (Repeater 199.200).
440.375	n.f.m.	4		London	(a	Redbridge Council (Repeater 425.875).
440.450	n.f.m.	11		London	co	Whittington/BARTS Hospital (Repeater 425.950).
440.925	nti.m.	14		London	(O	Borking Council (Repeater 426.425).
441.425	n.f.m.			Landon	(0	Motorola Engineers (Repeater 426.925).
441.650	n.f.m.			Ch' St. Peters	(0	OAP Transport Service (Repeater 427-150). Frobel Institute (Repeater 427.425).
442.100	n.f.m.			London	ca	Grove Fair Security/Apollo Dispatch (Repeater 427.600).
442.125	n.f.m.			Landon	60	Lynx (Repeater 427.625).
442.150	n.f.m.			London	¢0	Ircheck (Repeater 427.650).
442.200	n.f.m.	0.41	vcc .	London	co	Greenwich Council (Repeater 427.700).
450.6250 451.450	n.f.m.	24hrs 1315	XSS TA	Northampton Atherstone	kr #	Police Helicopter Ch 88. Police.
757,750	11.1.111.	1013	18	Allicisione	-11	TORCE.



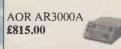
THE UK'S LARGEST SPECIALIST SHOWROOM &



















RECEIVERS









YUPITERU








£225.00



KENWOOD







★ ★ WE NEED YOUR USED EQUIPMENT ★ ★ . . Guaranteed!!!

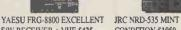
Let us sell your equipment for you. 0% commission.


EQUIPMENT MULTICOMM 2000 USED



ICOM IC-R7100 25-2GHZ









ICOM IC-R71E COMMERCIAL



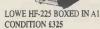




KENWOOD R-1000 2 TO

CHOOSE FROM MINT

CONDITION £255



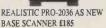


YAESU FRG-100 AS NEW. 3 TO CHOOSE FROM £375











YUPITERU MVT-8000 6 IN VARIOUS CONDITION £250



KENWOOD R-5000 WITH VHF CHOICE OF 2 FROM £550



SONY SW-77 4 TO CHOOSE FROM £199



SONY SW-55 POPULAR PORTABLE £195

WARRANTY
ON OUR
USED
EQUIPMENT

12 MONTHS





SIGNAL R-535 ROLLS ROYCE CIVIL/MILITARY AIR £385

AOR 1500EX	£170
AOR 3000A	£62
Eddystone 750	£110
Eddystone 770U	£13:
Eddystone 770R	£110
Eddystone EC10 MkII	£14:
Grundig YB400	
Grundig YB700	
Icom ICR1new	£29
Icom ICR100	£37
Icom ICR100	£38
Icom ICR100 SSB	£42:
Icom ICR71E	£49
Icom ICR7000	£62:
Icom ICR7100	£89


ICOM IC-R100 6 TO CHOOSE FROM. PRICE FROM £325

Icom ICR72E	£45
Icom ICR72E	£49
JRC NRD525	£45
JRC NRD525	£59
JRC NRD535	£95
Kenwood R1000	£25
Kenwood R1000	£28
Kenwood R5000	
Kenwood R5000 + VHF	£67
Lake ATU	
Lowe HF125	£22
Lowe HF225	£32
Nevada MS100	£19
Орю 2300	£7
Opto Interceptor	£15

Roberts RC818	£159
Realistic 9506	£145
Realistic PRO2036	£175
Signal R532	£149
Signal R535	£299
Signal R537	£90
Sony SW55	.£169
Sony SW77	
Sony SW7600	£85
Sony ICF2001D	.£169
Universal M-8000	.£550
Yaesu FRG7DIG	£199
Yaesu FRG8800	£399
Yaesu FRG100	£395
Yaesu FRT7700	£50

Yaesu FRA7700	£5
Yupiteru MVT8000	£26
Yupiteru MVT7100	
Yupiteru MVT7000	
Yupiteru VT225	
Hoka Code3 V5	

Collection arranged









Tel: 01480 406770 Fax: 01480 406770

HOKA CODE3 GO

THE ULTIMATE MONITORING TOOL USED BY PROFESSIONALS

Anyone used to using our professional package, Code30, will be amazed at how we managed to achieve such high performance from so little hardware. Over a year of hard development work at our Netherlands HQ has resulted in this latest decoder product. Code3 Gold uses the very best of software DSP filtering and detection technology (borrowed from our professional Code30) and the very latest surface mount miniaturised electronics for the hardware interface.

"The performance is stunning, the compactness remarkable and the price is simply unbelievable!"

We are unique in the decoder market because we put all the DSP software onto the PC. This makes it much easier to fully combine the DSP filters with the software signal detectors and the system decoders. This makes on-the-fly adjustments to the shift or baudspeed completely seamless to the decoding process. All decoding is optimised for every possible combination of keying speed and bandwidth. All of this DSP filtering means your receiver does not need to have expensive narrow filters for RTTY. Simply use your wideband SSB setting for SW monitoring and AM or FM for VHF.

Short Wave and VHF

Systems supplied as standard: ACARS, POCSAG, DTMF, PACKET, BAUDOT, ASCII, SITOR, NAVTEX, PACTOR, FAX, SSTV This allows you to receive nearly every decodable system there is on shortwave and VHF. Diplomatic stations, Customs, Police, Military & Weather Stations sending 5 figure groups, Decode "Annex 10" Aircraft selcals, Morse, Hellscreiber, ARQ-S, ARQ-E, ARQ-N, ARQ6-90/98, ARQ-E3, ARQ-SWE, ARTRAC, POL-ARQ, F7BBN Baudot, Twinplex, CCIR242 TDM, CCIR342-2 TDM, FEC-A, FEC-S, Autospec, Spread, HC-ARQ, TORG10/11, ROU-FEC, HNG-FEC, CCIR242 TDM, PICALAYX, PRYX, with 10 000 stations) and GMDSS-DSC. COQ8, COQ13, Piccolo Mk6, SYNOP (AAXX, BBXX with 10,000 stations) and GMDSS-DSC.

Upgrading from a previous version of Code3?

We have all the latest upgrades for Code3, or why not upgrade your old decoder for a competitive upgrade to the new Code3 Gold.

THE PRICE FOR THIS REMARKABLE FULL DECODER PACKAGE £399 inclusive.

SEND A LARGE SAE FOR FULL DETAILS. CODE3 AND CODE30 ALSO IN STOCK.

ACCESSORIES

SHORTWAVE ANTENNAS

MILLER HF1 COMPACT £65.00 SONY AN-1 ACTIVE.....£59.00 SONY SWA-30.....£POA G5RV DIPOLE HALF£25.00 WATSON BALUN.....£19.95

VHF/UHF ANTENNAS

BSS-1300 NEST OF DIPOLES	£65.00
DSS-1300 DESK NEST	£41.00
MSS-1300 MOBILE NEST	£41.00
SKYSCAN MOBILE	£25.00
SCANMASTER DISCONE	£45.00
SCANMASTER D/DISC	£56.00
SCANMASTER SBA-100AIR	£65.00
DIAMOND D-707 ACTIVE	£139 00

WHIPS

WATSON REGULAR	£12.95
WATSON TELEGAINER	£14.95
WATSON SUPER	£19.95
DIAMOND MINI	£28.00
DIAMOND MICRO	£29.95

TIMEWAVE DSP-599ZX



£325





MFJ-784B DSP



VECTRONICS AT-100 **U/Preselector**



GLOBAL



£90



5.00
8.90
9.90
9.90
8.90
8.80
7.00

	SCANMASTER SP-55	£69.00
	VECTRONICS AT-100	£76.00
	AOR SDU-5000	£599.00
	OPTO SCOUT	£395.00
	OPTO CUB	£135.00
	OPTO INTERCEPTOR	£179.00
	AOR CU-8232 INTERFACE.	£99.00
_		

GARMIN GPS-38	£199.00
GARMIN GPS-45	£289.00
ICOM SP-3 SPEAKER	£69.00
ICOM SP-7 SPEAKER	£35.00
ICOM SP-12 SPEAKER	£POA
LOWE KEYPAD	£45.00
YUPITERU SOFT CASE	£17.00

UNIT 3, 86 CAMBRIDGE STREET, ST. NEOTS, CAMBS PE19 1PJ Tel: 01480 406770 E-Mail: multicomm@intecc.co.uk

Mil - Air

irstly, let me thank those of you who wrote in to comment favourably on the new MilAir column. Having said that I was a bit disappointed to only receive three letters with questions or information during the past month. Consequently, a slightly shorter column this month due because of this and also a reduced lead time for copy because of Christmas. Come on you airband enthusiasts, lets see you put pen to paper!

GPS

A reader from Bedfordshire asks if the hand-held Global Positioning Systems reviewed in SWM would be of use to military aviation and airband enthusiasts. As a result of his letter, I borrowed a Garmin GPS-45 from a colleague to evaluate the unit and to see if I could answer the question. The first thing that becomes apparent is that it is an amazing little box of tricks. Even with the US military installed accuracy degradation, it is still an amazingly accurate piece of Navigational equipment. If your hobbies were Orienteering, Walking, Hiking, Sailing, etc., I would say this was the item of electronic wizardry just for

you, but as an aid for the aviation enthusiast I really cannot see it being of that much use.

Lakenheath

Thanks go to 'Big Ears' and Tony Gaunt who both answered the request I had for information relating to the Operations frequencies at RAF Lakenheath, Information has also come in from other sources but there still seems to be a couple of queries as to whether certain frequencies are Air to Air, Aux. or general operations. Essentially, Aux. frequencies appear to be Air to Air anyway, so I have listed them as such. Having combined all the various lists including channel numbers, I hope the enclosed column is an fairly accurate representation:

If information is forthcoming, the next airfield to be covered in the same way as Lakenheath will be Yeovilton - so all discrete frequencies, studs, etc. would be welcome.

Frequency Focus

Brian from Portsmouth asks if there is still any Fleet Air Arm activity at Lee-on-Solent and if so what are the frequencies? As far as I am aware the Navy moved out earlier this year taking the Air Traffic Control unit with them, thus leaving only the Search and Rescue helicopters. A word with a friend who lives nearby confirms that since around May the SAR helicopters use what is thought to be a new Fleetlands Air/Ground frequency on 135.7.

Tony asks if anyone knows who the aggressors were during an exercise in the Welsh mountains on the 29th November. An AWACS (Magic 67), was heard working various aircraft formations on

250.9 with the formation callsigns, Black, Silver, Savage, Warthog, Triplex and Lancer.

Please write in with information or queries, much of the content of this column is dependant on your input - see you next month.

That's it for this month - Best wishes to all of you for the festive season and 1997.

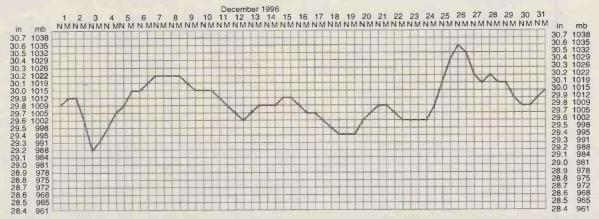
492 FS (Fighte Ch01 Ch11 Ch12 Ch13	r Squadron) 300.075 242.375 248.275 369.375	'Bolar Ops.' Air/Air Air/Air Air/Air
493 FS Ch01 Ch05 Ch06 Ch07 Ch08 Ch11 Ch12 Ch13	316.7 280.725 343.6 293.725 367.2 343.475 367.475 361.95	'Reaper Ops.' Air/Air Air/Air Air/Air Air/Air Air/Air Air/Air Air/Air Air/Air
494 FS Ch01 Ch11 Ch12 Ch13	299.5 276.225 317.375 339.875	'Panther Ops.' Air/Air Air/Air Air/Air
General Ops.	(Safety Officer) 282.15 343.675 361.95 269.075 300.825	Standby Air/Air Standby Air/Air Standby Air/Air Command Post Ops. Dispatch
Ch09	362.125	SOF

Dick Ganderton, c/o SWM Editorial Offices, Broadstone

Propagation Extra

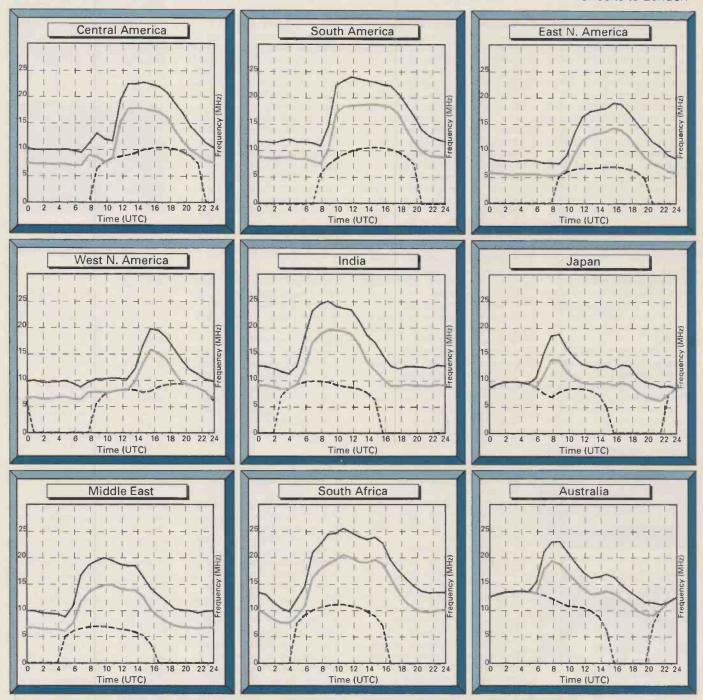
believe that it is still essential that those readers who have an ongoing interest in propagation still have access to the various pieces of information collated by Ron Ham. I have asked Ron to continue to provide his monthly barometric pressure charts in the same format as before. In the meantime I am trying to arrange for a regular supply of sunspot charts and other similar information. If there are any readers who would be prepared to provide such information on a regular basis, please get in touch with me at the Editorial Offices, Broadstone.

Ron's barometric pressure chart for the month of December 1996.



Propagation Forecasts February

Circuits to London



How to use the Propagation Charts.

The charts contain three plots. The lower dashed line represents the lowest usable frequency (LUF), or ALF (Absorption Limiting Frequency). The chances of

success below this frequency are very slim.

The middle line indicates the optimum working frequency (OWF) with a 90% probability of success for the particular path and time.

Lastly, the upper dashed line, represents the maximum usable frequency (MUF) a 50%

probability of success for the path and time.

To make use of the charts you must select the chart most closely located to the region containing the station that you wish to hear. By selecting the time chosen for listening on the horizontal axis, the best frequencies for listening can be

determined by the values of the intersections of the plots against frequency.

Good luck and happy listening.

Satellite TV News

ith the Christmas deadline advancing copy dates we've fewer readers' sightings this month, though the past few weeks have been eventful!

'Burger-Bugs' was the dramatic headline referring to a food poisoning scare that swept parts of Scotland end November and into December, sourced from a butcher's shop in Hamilton. BBC Scotland sent their SNG (satellite news gathering) truck 'BBC-UKI 234' to the area on November 24th with their reporter to send a hard news report live back into their evening news magazine programme via Intelsat K (21.5°W). As I write, the food poisoning outbreak has claimed its 10th victim.

Good to see a new satellite and a late night 'phone call from John Locker (Wirral) alerted me to Hot Bird 2 testing at 29°E at 11.795/11.845GHz in Ku-DBS. Both downlinks carried the same generic Eutelsat satellite test film but even for my location, through trees, signals were very strong. Eutelsat some years ago had registered the 29°E slot with the ITU for a future satellite position yet only recently SES Astra had applied for the 28.5°E slot for their soon to launch Astra 2 series parking orbit. Clearly tests at 29°E show to Astra that the 29°E slot is booked by Eutelsat and that a 28.5° adjacent slot is completely unworkable, usually a 3° spacing is sought for high powered Ku-band craft. I'm sure the politics will continue

I've received a letter from Bandula Gunasekera (Sri Lanka), he's now using an offset 600mm dish for his Ku-Telecom band experiments with some success. More recently Intelsat 703 has been moved to the 57 °E slot and new channels visible include Indian dialects offerings such as Tamil, Telegu and Malayalam. The new bird has 26 C-band trdrs



A flashy German test card again 7°E.



Not ch.E3 via Sporadic E but Eutelsat II F2 @ 10°E with a news



Welcome back APNA-TV, this time on Orion-1 Atlantic @ 37.5°W (pictures from Roy Carman, John Locker and RB)

up to 37.3dBW and 10 Ku-band up to 45.4dBW - 47.8dBW in the spot beams.

John Womersley (Bradford) reports that transponder 11 on Astra currently used by Filmnet will be vacated this winter thus allowing Channel 5 to take over the lease, Filmnet having already moved to new lodgings on Thor (0.8W) at 12.092GHz right hand circular. Filmnet have been bought out by Canal Plus and rumour suggests that the old Canal Plus scrambling codes will be in usel The very weak Dubai TV feed using NTSC (525 lines · 12.728GHz vert) into the 'States via Intelsat K is being received by Julian Redwood in Christchurch, Dorset, at weak levels, though magazine reference data suggests that a 6.5m dish is necessary for good signals. Fortunately with good threshold extension signals that were previously at noise floor levels can now be brought up to quite acceptable quality. Julian has gone overboard and equipped with the latest Echostar LT-8700 with inbuilt VC and external D2MAC decoders, performance is extremely impressive. A service tip from Julian, Grandata in London can supply all sorts of TV and satellite components at trade prices - 0181-900 2329 he has found service good.

Across Bournemouth Bay to the Isle of Wight and Roy Carman sent in a splendid log covering many weeks. One highlight was the live outside broadcast from Chile of Fidel Castro, he was arriving for the Hispanic Conference on November 9th, followed some 15 minutes later by the King of Spain. PanAmSat 3B - 43°W - was fired up for this event at 12,702GHz horizontal mid-afternoon significantly a red carpet was rolled out for Fidel! Goonhilly Downs is famed for the BTI earth station that tested the first USA to UK Cband satellite link via Telstar back in the very early 1960s - goestationary parking was then unheard of, the moving satellite had to be tracked across the sky and with limited access time before the line of sight signal path between the US and UK via the moving bird was lost. And so Roy found a mid-afternoon test transmission November 26th via PAS-3R (43°W, 12.731GHz hor.) -

'GOONHILLY 1CC UPLINK TO PANAMSAT 3 TRANS 7EK DOWNLINK 12731 H PAL VBW 18MHz Audio 6.6 + 7.2 J17'.

John Locker in the Wirral is moving house shortly and hopefully to a more friendly satellite receiving environment. He comments that the recent Kirch digital TV package in Germany hasn't been too popular resulting in thousands of digital 'decoders' unused and a few trickling onto the enthusiast market. One such decoder has been acquired by a Scandinavian sat DXer and successfully used to resolve both conventional broadcast TV and news/OB feed links. So it looks as if perhaps enthusiasts will have access to digital equipment within the year. One ongoing problem is LNB stability, the present triple/quad band LNBs have great difficulty in locking up digital signals. Unfortunately manufacturers seem reluctant to offer European digital 'boxes' into the UK market, even for enthusiasts, and the few that have been willing are asking prices of +£6001 Hopefully, within the year, MPEG equipment will become available.

A new satellite is always good news and a late night 'phone call December 3rd from John

Locker alerted me to Eutelsat's Hot Bird 2 that flew from Cape Canaveral November 21st was offering test transmissions from 29°E (11.795 + 11.845GHz). Hot Bird will eventually locate to 13°E though the 28-29°E slot is rather controversial - Eutelsat booked 29°E some years ago but more recently SES Astra sought a 28.5°E slot for the new digital Astra series 2 that will launch later in '97. High power birds with only 0.5° spacing will simply not co-exist and Eutelsat sitting at 29°E testing is an interesting challenge to Astra!

A quick check across Orion-1 at 1800UTC December 12th found several signals, 'BBC PLYMOUTH UKI-231' was feeding a live Christmas shopping arcade item from Brewers Key, Weymouth - bands, reindeers, a school choir and olde worlde shops (12.67 4GHz vertical) back into the Plymouth magazine programme. Meanwhile on 12.652GHz horizontal the 'BT UKI-100' was in technical line-up (colour bars +1kHz tone) for live basketball later that evening.

News In Space

German broadcaster ZDF is planning a new free-to-air digital TV service - 'ZDF-INFOBOX' to air from August '97 taking input from both ORF Austria and SRG Switzerland with contributions fromthe Franco/German ARTE channel. The ZDF service will take programming from the ORF/SRG/ZDF networks + other public channels. German network ARD also intend launching their own digital TV channel package in mid July '97. SAT-1, the Kirch commercial satellite channel is to open a 'SAT2' variation shortly, mainly to offer programme repeats from the vast library available. Canal Plus are joining with Kirch into a single German digital TV package (DF1) from March '97.

And Spain's Teleconica intends launching their digital satellite TV package late March with partners RTVE, Antena 3 and Mexico's Televisa. They will lag two months behind the Canal Plus Espagne digital package that opens January '97. The new Polish RTL-7 opened up December 7th from Eutelsat's Hot Bird 1 at 11.489GHz vertical offering 18 hours of clear general entertainment programming. Polonia 1 and Canal Plus Polska are both departing Eutelsat 16°E in favour of 13°E residence.

There are strong media rumours that claim a new Iranian satellite channel will open covering Europe, North Africa and the Middle East 'in the near future'. There is no indication of satellite though IRIB state uplinking equipment has been purchased. Other reports suggest that the satellite system 'ZOREH' is being registered with the ITU and is seeking orbital slots at 26, 34, 41, 47, 59 and 61.5°E, the satellite service will 'counter the Western cultural invastion'. Other sources have suggested the satellite is ready to launch, though this may mean that Russia will either launch the satellite or offer carriage via Gorizont.

Another claim to a World TV satellite channel has been made by Daar Communications in Lagos, Nigeria. 'African Independent Television' intends to open late 1996, though initially this may be for African coverage only. Two licences remain valid for satellite TV though the authorities have taken away six commercial TV licences from potential terrestrial broadcasters as no service



Behind the scenes of GMTV's 'Fun in the Sun' Summer 1996 via Intelsat K.



Live space feeds via Eutelsat 7°E from the MIR space station.



On the Presidential trail during the US elections, another European distribution feed via Eutelsat II F45 @ 7°E.

actually started!

New name on the block soon may be Gibraltar as GE Americom have applied to the ITU for Ku-band satellite slots at 23, 15, 10°W and 3, 37.5, 47, 51, 97, 100.7, 105.3, 108.2°E to offer an almost world-wide network. Once the Gib government OK the plan, a large teleport and production centre will be built on the 'Rock'. Arabsat are to seek tenders for providing the construction and a future possible launch for an Arabsat-2C satellite as a ground based spare pending a need for replacement or increased capacity at 26°E. Arabsat-2B that launched November 13th has slotted at 30.5°E offering both C and Ku-band transponders for DTH TV, data and general telecommunications work across the Arab world.

Out in New Zealand there's much pioneering work being achieved with the first generation of MPEG digital satellite receivers. Several big names have offered digital equipment but there have been considerable problems in a lack of flexibility, being difficult if not impossible to successfully lock up MPEG programming with differing digital parameters. Generally a PC or Amiga workup with a remote control have been necessary to change FEC and bit rates - if it is possible to change technical specs at all. Equipment from Pace, Nokia and Scientific Atlanta have suffered a lack of flexibility though a fresh arrival has been the Thomson Digiscan SK888 chassis that has already programmed in numerous MPEG standards. It's made in the Far East and over two million have been manufactured to date. The Thomson group has made most of the DirecTV (USA) digital receivers and with 3rd generation chips coming on stream the earlier models complete with dish, LNB have been selling as a complete receive digital package in the 'States for \$49! Things do look better on the digital front.

The American Forces Radio/TV services have delayed the move from B-MAC to coded MPEG-2 from January to mid-summer '97, B-MAC decoders for AFRTS are still being UK advertised, which if purchased will have a glorious but rather short life!

MOMENTUM Communications

MCL 1100 DATA DECODER

FOR THE SERIOUS UTILITY LISTENER WITHOUT A COMPUTER.

From

£255



RECEIVERS

STANDARD FEATURES

- SMARTLOCK system for easy tuning.
- Full screen of readable text with on-screen tuning indication. DISCOUNTED
- Automatic decoding of RTTY, CW, FEC (NAVTEX) and ARQ.
- Auto or manual selection of transmission speeds.
- Extremely rapid lock onto signal.
- Connection for a parallel type printer.

* SYNOPTIC UPGRADE *

for MCL-1100 and DM-1000's Now available



PHONE FOR DETAILS



6 & 7 Clarkson Place, Dudley Road,

Lye, West Midlands DY9 8EL



CARLTON WORKS, CARLTON STREET, BRADFORD BD7 1DA

Frequency & Callsign List - Together

The latest edition of our most successful publication ever is due to be published during December 1996 - in time for Christmas and the New Year. Fully updated with this years frequency changes together with a comprehensive update on the Military Callsign section. Same format as all previous editions and from customer feedback still the best airband guide there is.

£12.50 including postage

128000 Owners

Want to improve performance on the AM Broadcast bands?

We now have available a small PCB that fits internally within the AR8000 and allows the narrower SSB filters to be selected when in AM mode. This can greatly assist with AM listening on crowded Shortwave bands. Once the PCB is fitted the narrower filters can be selected by pressing the LOCAL button and deselected in the

For further details please give us a call.

Robust leather carry cases also available for the AR8000 - £15.00 inc P&P.

If you have internet WWW access then surf along to our Web Site at:- http://www.demon.co.uk/javiation



32 page full colour **Computer Equipment Catalogue**

with the Winter 96/97 Cirkit Catalogue

The Winter 96/97 Edition brings you:

- Even further additions to the Computer section extending our range of PC components and accessories at unbeatable prices.
- WIN! a 28,800 Fax Modem in our easy to enter competition.
- 100's of new products including; Books, Connectors, Entertainment, Test Equipment and Tools.
- New Speakers, Mixers and In-Car Amplifiers in the Entertainment section.

- £25 worth discount vouchers.
- 248 Page main Catalogue, plus 32 Page full Colour Computer Catalogue, incorporating 24 Sections and over 4000 Products from some of the Worlds Finest Manufacturers.
- Available at WH Smith, John Menzies and most large newsagents, or directly from Cirkit.
- Get your copy today!







Cirkit Distribution Ltd

Park Lane · Broxbourne · Hertfordshire · EN10 7NQ Tel: 01992 448899 · Fax: 01992 471314 Email:mailorder@cirkit.co.uk

Scanning

nis month sees a packed column, so, let's get down to the main topic first of all, then move into answering a huge mailbag!

I promised to look at mountings this month, but not in excessive detail. There are many books and excellent articles around on effective rigging, great if you're into putting up masts, but in the case of scanner owners, a usual mount is atop the chimney or on the gable end. That's what I'll look at and also touch on 'free standing' mounts on top of scaffolding poles and the like!

Safety

Firstly, a brief word on safety.
Always, but always make sure that any mount you put up satisfied the following basic criteria. a) - What you put up can be bought down, b) - What you put up can be adjusted accordingly and c) - End of lesson one. What you put up stays up!

Choose your location and bear in mind the basics of any installation. You must not overshadow or work under either power or telephone lines. You should not work when there is a risk of lightning and you must always think of your safety and that of others. A basic rule is that for any work above ground, you bag your tools safely so that they cannot come under the influence of gravity and whack some passer-by on the head!

I've been working aloft in a garden and above ground and I've dropped tools before now, and part of my job was rigging, so I should have know better! Lash all ladders securely and tell someone where you're going. Work within safe limits and if it is wet on the roof, either defer it to a dry day or if you're insistent, at least tie a security line around the chimney and secure yourself to it. You can do this with a karibiner from the local outdoor shop and a basic climing seat harness.

I would advise you to make up a strap or better still acquire a specialist webbing climing sling which can be thrown around the chimney on to which you can clip-on with your karibiner. For those not in the know, a screw gate karibiner is the one to use - on second thoughts if you're not in the know you had better leave the whole excersise to someone who is.

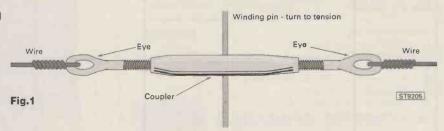
Attach yourself via your harness and karibiner to the strap/sling. The only way to work aloft is to be properly equiped for it, so, unless you have a parttime job in a circus as a tightrope walker or you are a climber, either get an expert to put the installation in or

observe the rules and play safe! Right, Mountings! Suitably outfitted with a strap around the breast, proper secured ladders with ridge hooks, a safety line, having told someone where you are and what you're doing, it's time to lash up and secure. You can buy lashing kits form many places and these are usually simple. They take the form of a wire with a clip, which you wind to take the tension up with. You fit this first, with the mounting pole attached, and always go for a short and stout pole to which you can attach a longer piece. Why? Well, as the tension is taken up you will have to allow for the extra weight, so don't think that the mounting wire you cannot pull by hand once you've fitted it is safe. It isn't! Add pieces to it and it will give again.

Mounting is usually made by a short mast, see Fig. 1 and Fig. 2 for lashing and pole. To this you clip the antenna. Bear in mind the size of the antenna you are putting up and the fact that you will have to incorporate extra support for its physical length. Tip, see Fig. 3 for a 'cop out' I've used to bear the weight, which has, over the years, proved to be good in coastal areas with good gales of wind. Without the lip, you can infill with a piece of non-porpus material, such as an aluminium block. Bear in mind again that you will have to ensure it stays there so go for solid mountings with a minimum of movement.

Once you've clipped the antenna to its mounting pole, check everything again and remember that wind moves any antenna. Do not make the thing so solid that you cannot allow play in it by a good pull. You do not want too much play, but you also do not want a mast so stiff that it breaks under a powerful gale. I work on the rule of a small amount of play to allow for windage, which is then re-tensioned about a month after and always when we've had a few gales. You have to build in play to any mast, or give, or you'll lose it!

After that, check the installation on a regular basis and make sure



that you have greased everything that moves. It doesn't hurt to grease the chimney wire either to stop it rusting. Sensible when you need to take it down!

Fit the feeder and again tape or zip-clip it with a loop, see Fig. 4, and secure it to anything running down like the TV coaxial feeder. or a downspout. Grease the plugs and, if exposed, try taping over with something like Denso tape. Denso tape is the terrible sticky stuff, which is awful to apply, but has the waterproof abilitiesof the proverbial duck's bottom...! Next, run the feeder into the shack, couple up and look for signals!

Okay, so that's really basic, but, expert installation is always the way to go - if you have to do it yourself, at least do it with care. Different size masts require different sizes of wires and clips, so always buy oversize if in doubt. It's hopeless trying to support a 7.5m GRP vertical with a light lashing clip. Beware the sales pitch that says it can hold it up, the

penalties are injury, insurance claims and possibly death. Be aware!

More detailed advice on mounting can be had in the books on masts and antennas, which are part of the magazine book service. Just be cautious and, if any doubts exist in your mind, pay an expert!

Onto the mail!
Phenomenal amounts
again - so I'll be briefish! Thanks to John T.
Wagner of
Pickerington, Ohio, in
the USA, for his QSL
card. Nice to know I'm
read in the US!

Two listeners who reported in about McDonald's and the MoD - thanks! It appears that Ronald got his wires crossed with headsets

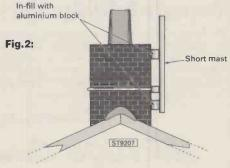
purchased in Holland, which were used at Colchester Drive-in.....and which had the MoD hammering away like crazy as the frequencies used were the same as those used by MoD! Bit of a faux-pas on that one, but thankfully 'Big Mac and Fries' wasn't a code used to nuke some poor soul somewhere.....!

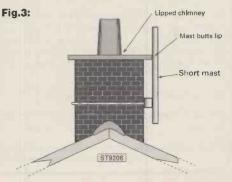
L. Collins asks for info. on a callsign heard on 123.700 and named 'Sovereign 7' inbound to Leeds, Bradford. Airband is now a separate issue Lee, but I'll go so far as to suggest to you that this is a civvy call used by a carrier and possibly a scheduled flight. Any advances on that anyone?

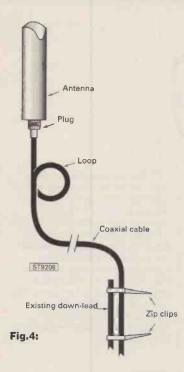
A letter from **J. Marsh** asks if any overseas listeners would be interested in exchanging audio tapes of scanner action with him? He can be contacted at: **6 Cunnock Close**, **Helston**, **Cornwall TR13 8XQ**.

Another letter from K.

Robinson asks if he has passed his 'sell-by' date for the amateur license at 61. Answer - no! If anyone who







has taken the exam late in life would like to exchange with Ken, can you contact him on: 40 Auckland Road, Potters Bar, Herts EN6 3EY. Ken also asks if an a.t.u. and long wire would be good on his Yupiteru. Hmm, trick one! The frontend of the set may overload with the signals produced by such an arrangement, but I'd be interested in hearing from anyone else who uses and knows of a good a.t.u. for a scanner with a wire antenna for the bands below 30MHz. He has the venerable 7100 if anyone's interested!

It seems my piece on the article carried by *Police Review* on scanners touched a few nerves! Firstly, there were those who said it was not very well informed on really? - and that I should stick to 'logging illegal frequencies' and so forth. An enormous raspberry to you all! Misinformation is not as overt as you'd like to think and the article itself was mis-informed.

I'd just also like to say thanks to the three letters of support I got from serving police officers who endorsed my piece and views and added that the average police officer is not out to get scanner owners, but that sometimes the actions of a few draw attention to themselves. I've always endorsed the police force in the UK as I think they do a difficult and dangerous job for very poor acknowledgement. If I

was a bit overzealous, I apologise, but it's something to do with the hysteria about the subject and we caught in it!

Support the law is a good cause for us all to take up and, again, I'd say here that we have a duty to do that. Work together and we'll be fine, but we do sometimes draw attention and the police do have a duty. Many thanks anyway to those officers who wrote to point out a few things to me. Appreciated.

Some frequencies of interest to all now - get cracking on these!

154	.470	Blue dot
154	.600	Green dot
151	.625	Red dot
151	.955	Purple
462	.625	Black
462	.675	Orange
462	.575	White
464	.500	Brown
464	.550	Yellow
467	.580	Silver star
467	.875	Gold star
467	.900	Red star
467	.925	Blue star

GMRS stands for General Mobile Radio Service and this is a low cost radio service used in the US, but these sets can be purchased in the UK. Identified by a colour-coded dot on the side of the set, would any listener hearing anything from this system please write in? Not, I hasten to add, Proma members!

There are more channels but please monitor this bank first and report back on time, location, callsigns, etc., etc.

Right! That should keep you busy for a while! I'll look at basic hand-held sets for beginners next month, straying into sets that are more suited to the experienced listeners, but usually bought by the Novice and then becoming too much to handle, and also touch on why some people hear stuff that you don't.....and how to 'scan' properly!

Lastly, my apologies to my regular correspondents for my not writing back as quickly as normal. The old computer died here and, putting it mildly, I cannot afford to replace it yet! I will though, it's just when and the money that's the issue! Rest assured, I'll be in touch!

Until next month, keep the letters coming in and let's keep it legal and all that. Catch you down the log sometime again.

The SWM Book Store has managed to get hold of a limited number of the Ninth Edition of Ferrell's Confidential

This user-friendly guide to short wave utility stations can be yours for just £12.95 plus £1

for post and packing.

PLEASE USE ORDER FORM ON PAGE 87.

SSB Utility Listening

Balloons

In the past few weeks, the subject of round the world balloon flights has come back into the news media. About a year ago, there were two balloons which seemed to be ready for launch, with a third attempt in the advanced planning stage. All these flights were eventually cancelled due to bad weather at the launch sites.

Now, a year later, there are plans for at least five attempts on the challenge to be the first to circumnavigate the globe. The launch relies on favourable weather conditions at the launch site, so it is impossible to predict if/when any of the launches will take place. The most favourable winds for each flight occur between December and March each year. The launches are taking place from different parts of the globe, and to provide some publicity for each venture there are Internet Web sites set-up for each, to keep interested parties up-to-date with each flight.

Steve Fossett, in the balloon Solo Spirit, is now waiting at Busch Stadium in St. Louis, USA. His web page is http://www.luc.edu/solo, but it seems to be purely for people to leave messages for the crew. The web pages seem to indicate that there are other pages with all sorts of information about the balloon, crew and flight, but I was unable to access them.

In contrast, the web-site of Richard Branson and Per Lindstrand (balloon Virgin Global Challenger) contains a large amount of information about the crew, planned flight-path and the balloon. At the start of December, the crew flew to Marrakech in Morocco (Africa) to prepare for the flight. The web page is

http://www.challenger.iclnet.co.uk

Next up is the attempt by Australian Bob Martin, flying a balloon named *Dymocks Odyssey*. It will be launched from Australia, the only flight due to launch from the southern hemisphere. This is actually another American attempt on the flight, but is launching from the southern hemisphere so that it can travel westwards around the globe (everyone else is in the northern hemisphere, and floating eastwards). The web page is at http://www.viva.com/odyssey

A famous name in the history of round the world flight is that of Dick Rutan. He is also preparing to launch an attempt, but from the western USA. His balloon is named Aeolus 1,

and his web pages http://www.iag. net/~aeolus1/ are jam-packed with information about the balloon, the crew and details of their planned launch.

The final attempt is being mounted from Switzerland, and is sponsored by chronograph manufacturer Breitling. They have been running adverts in major newspapers around Europe, which provide some information about the balloon and crew. The advert even contains their web page address, http://www.breitling-orbiter.ch but I have been unable to connect to this page either.

Each of these flights has a ground station/HQ which will be providing information about the progress of their flight; the one for the Virgin Challenger is in a hotel in London. As with previous balloon flights by Virgin, they have used Portishead Radio for their longdistance communications, so it is worth keeping a watch on the Portishead frequencies once you hear that the balloon has been launched. A likely frequency is 5.610MHz, which has been used in the past by Richard Branson in previous balloon flights. I would expect that the Breitling balloon would attempt to use Berne Radio for h.f. communications, while the Americans would probably use US based LDOC stations.

Vigilant

When was the last time that you heard a Royal Navy nuclear submarine on h.f.? Because of the nature of their work, they are hardly ever heard on any frequency, so the chance to hear one is not to be missed.

During the middle of November, a message was put onto the Internet explaining that a Royal Navy submarine would be joining a Sea Cadet Corps (SCC) net on a particular Saturday. No mention was made of the name of the submarine, or where it would be, but it did list the frequency and time.

I tuned in to the SCC frequency (6.9925MHz) about 30 minutes before the scheduled call-up time, and the very first signal was from Submarine Vigilant calling the SCC units. Over the next few hours, several SCC units contacted the submarine, including stations from London and Scotland. At the time, I was not able to confirm the exact location of the submarine, but I subsequently wrote to one of the

SCC units asking for some more information. The submarine had planned to visit Douglas in the Isle of Man, but the sea was a bit too rough. Instead, a local fishing vessel took parties of SCC cadets out to see the submarine.

A few days later, I went to a local library, and looked-up some details of this submarine in Janes Fighting Ships. I was very surprised to read that HMS Vigilant is a nuclear powered Vanguard Class strategic missile submarine. It just goes to show what you can pick-up by keeping your eyes open for information. Now, how do I QSL a nuclear submarine?

Diary Dates

At the Leicester Show in October, I spoke with somebody at length about military exercises, and he asked if I knew of any dates for military exercises in 1997. At that time, the information was not available, but since then I have received a list, from which the following events will probably be of interest to utility listeners.

In 1997, there will be three Joint Maritime Courses (JMC) held in UK waters. These are exercises which involve large-scale naval and air force task-forces, and always generates a lot of h.f. communications traffic. The exercises attract both aircraft and ships from NATO nations, so there are plenty of chances to hear the signals. The 1997 dates are as follows: JMC 97-1, 24th February until 7th March; JMC 97-2, 6th June until 23rd June; JMC 97-3, November 1997.

There are another two military exercises during 1997 which may be of interest. They are principally air defence exercises, but there are usually a large number of tanker and transport aircraft involved as well. Since this is an air defence exercise, there will also be AWACS radar aircraft controlling both sides, and this means that h.f. communications get used a lot more than normal. The exercises are called Northern Adventure (20th January - 7th February), and Brilliant Invader (27th May - 30th May).

This Year

Well, here we are at the start of 1997. Last year I received a few letters and requests asking me to continue with the Traffic Log. I did mention why dropped it from this column last year, but I am prepared to start including it again every month if I receive some logs from you. What I need are interesting logs of things happening on unusual frequencies, or rare or momentous events heard. What I'm not looking for are pages and pages of logs for RAF and USAF frequencies. Try some new frequencies, especially the marine bands. I used to get very few logs for traffic in the marine bands, and it would be nice to do a whole column devoted entirely to these bands. Of course, I can only do it with your assistance and letters, so please find the time to contact me at least once during the year.

I'm also on the look-out for some more readers questions. I have one or two left, which I will be covering in the next few months, but after that, I don't know what I will do.



The capsule of the Virgin Balloon

M.HOWE



Mail Order to: Eydon, Daventry, Northants. NN11 3PT T 01327 260178



SSB & CW Filter - £29.801

Clean up your reception!

· Reduce noise and interference! · Sharp SSB/ Speech filter with faster roll-off than IF crystal filters! · 300Hz bandwidth CW filter · Printed and punched front panel • All aluminium case • Simply connects between radio and external 'speaker or 'phones uits all general coverage receivers & transceivers

ASL5 Kit plus HA50R hardware: £29.80



HOWES DC2000 SSB/CW Receiver Kit - £22.90.

This great little receiver makes an excellent project for the novice constructor! The plug-in band module system gives a wide frequency coverage combined with simple construction. Choose from 160, 80, 40, 30, 20, 15 & 10M amateur bands. Also suitable for BM11 and BM54 HF air-band modules. One band kit supplied with DC2000, extra band kits £7.90 each. Expands into an amateur transceiver with add-on kits! A great way to start building your station! DC2000 Electronic kit: £22.90 (inc. one band module). HA22R Hardware: £18.90.

ACCESSORY KITS

Internal SSB & CW Filter for our RXs "5 Meter" for direct conversion RXs DCS2 Counter Buffer (fit to Rx to feed DFD5) Add-on Digital Readout for superhets

£10.90 £49.90 £15.90

£10.50

MW1 Medium Wave & Topband TRF Receiver



A real bargain for the budding constructor. Complete beginner's kit with all hardware. Only whilst stocks last: £19.90 (was £29.90)



Enjoy your radio more with great projects from HOWES!



Multiband SSB/CW Receiver

The DXR20 covers 20, 40 & 80M bands as standard. You can add any other SW band with optional plug-in band modules (same type as DC2000). Versatile and popular!

DXR20 Kit: £39.90. DCS2 "S meter" Kit: £10.90. HA20R hardware pack: £28.90

The famous HOWES Active Antenna Kits

AA2. Covers 150kHz to 30MHz. The neat compact answer for those with limited space. Assembled PCB module: £14.90

AA4. Covers 25 to 1300 MHz. Broad-band performance in a neat, compact package. Assembled PCB modules: £28.90

AB118. Optimised for long distance reception on 118 to 137MHz air-band.

Assembled PCB modules: £27.90 MB156. 156 to 162MHz marine band active antenna system (the brother of AB118!)

Kit: £18.50 Assembled PCB modules: £27.60





Top Value ATUs!

Antenna Tuning Units for use with HF receivers

CTU8. Covers 500kHz to 30MHz. Matches antenna impedance and helps reduce spurious signals and interference with extra front-end filtering for the receiver. SO239 sockets. Factory Built: £49.90. Kit (including case and all hardware): £29.90.

CTU9. As CTU8 plus balun, bypass switch and terminal posts. The fully featured Rx ATU! Factory Built: £69.90. CTU9 Kit (including case and all hardware): £39.90.

Please add £4.00 P&P or £1.50 P&P for electronics kits without hardware.

HOWES KITS contain good quality printed circuit boards with screen printed parts locations, full, clear instructions and all board mounted components. Sales, constructional and technical advice are available by phone during office hours. Please send an SAE for our free catalogue and specific product data sheets. Delivery is normally within seven days.

73 from Dave G4KQH, Technical Manager.



Listen to Your World!

Subscribe to *Monitoring Times* and Satellite Times Magazines Monitoring

Do you own a radio, a shortwave receiver, a scanning receiver, or a ham radio? Then Monitoring Times is your magazine! Each monthly issue of MT offers 20 pages of worldwide, English language, shortwave broadcast schedules; departments on aero, military, government, public safety communications; broadcast band, satellite television, longwave coverage; reviews of new products and radio-related software; technical articles and projects for the hobbyist; feature articles, and much, much more.

If it's on the radio, it's in **Monitoring Times!**

Satellite Times is the world's first and only full-spectrum satellite monitoring magazine, exploring all aspects of satellite communications, including commercial, military, broadcasting, scientific, governmental and personal communications as well as private satellite systems. The satellite industry's most respected experts contribute to every bi-monthly issue of Satellite Times, addressing both amateurs and experts alike.

If it's in orbit, Satellite Times covers it!



1	FREEPOST, ARROWSMITH CT. STATION APPROACH, BROADSTONE, DORSET BHI8 8PW. SUBSCRIPTION RATES INCLUDE SPEEDY AIR MAIL SERVICE!
1	☐ I YEAR MONITORING TIMES - £38 (12 ISSUES) ☐ I YEAR SATELLITE TIMES - £32 (6 ISSUES)
i	NAME
i	ADDRESS
1	Postcode
i	TELEPHONE
i	I ENCLOSE CHEQUE/PO (PAYABLE TO PW PUBLISHING LTD.) £
i	OR CHARGE TO MY ACCESS/VISA CARD THE AMOUNT OF £
i	Card#
i	Valid From Thru
-	SIGNATURE
-	

Amateur Bands Round-up

Listening to the Amateurs Let's have all your news and comments, sent as usual for the start of the month.

nhere does seem to be a slight feel on the bands that we've passed the nadir and are on the upturn.
Of course, we won't know in which month the upturn actually occurred until six months later, when the 'smoothed' data appears. 'Smoothing' is a mathematical procedure which, in effect, takes out the daily random variations which obscure the long-term trend.
Whatever, we want a spotty-faced sun!

Equipment Location

In the modern tiny house this is a mighty problem especially if you have a young family. In such a case there isn't a hope of a room for your gear. An outside shed is probably an open invitation to thieves, and even in years gone by when theft wasn't a problem, taking refuge at the bottom of the garden was regarded as a bit antisocial.

So - where? Do try and be a bit open-minded. I've seen a successful radio shack set-up in a small house where the architect had designed in a slightly larger-than-usual landing. Both functions - landing and radio shack were admirably served, although the lady of the house did call for a curtain as a screen when the gear was out of use. Another shack I remember well, was my own when I was first licensed 40-plus years back; this was a cupboard under the stairs on the first floor, so small that my back projected into the bedroom when operating. Someone I know took over the downstairs loo; another one looked in the roof-space of his bungalow when he moved in, and promptly built into it a beautifully-appointed operating area, workshop, and an area set aside for another hobby. Radiators, windows, the lot

Which brings me to the major consideration namely ventilation. Firstly, of course, for your gear's sake - it wants to get rid of heat. Secondly, for yourself. 'A nice fug' in the shack is not the way to remain alert. No-one wants to see that expensive heat disappearing outside, but you can discharge it into, say, another room.

Letters

Let's begin with **Dennis Miller** in Dawlish who heard WW2Y on Top Band, along with EA5GCT, LA5FHA, OK2RZ, SM5AQD, UY0QY, and 7X5JF. At 3.5MHz C31SD, EA8AH, EA9PD, HJ6PPN, LU1IV, RX9JM, VE3KPU, VK3DZM, W9QQ, 4L4MM, 4X4BL, 5X1T, and 7X5JF. Skipping Forty, Dennis went on to 14MHz for A51J, KP2W5SJ, KP4AAQ, SU3AM, SV2ASP/A on Mount Athos, VU2DVP, 3A2MD, and 4K7DWZ. As for 21MHz the pickings here included FR/EA2KL, S92/Port/KE1AT, XZ1N in Myanmar, YC9VX, YI1XW, 5N9SA,

9J2BO, 9K2CE, and 9M2KQ. There have been some interesting callsigns about on 14MHz says Ted Hearn from Newcastle, Staffs who starts at Top Band with Europeans, including M6T, one of the new UK contest calls and 9A800S as a commemorative. Turning to 3.5MHz Ted mentions JA6BJT, SM7DLZ(Oland ls), OX5TS, OY1HJ, XT2DP, JH7JGG, RX6LF, VO1FG, 9H1EU, and DS5RNM. On 7MHz the wings were spread wider to include DU2XOX, BY3VAM/2, AP2TM, T77C, A92FZ, ZL4BO, VK4MR, VK7TS, 1B/DL6NBR, ZD8Z, C310F, JG1GBY. Up again to 14MHz where VE7XR, 9H4CSG/J, VA3RJR, TA2KK, EA8ZS, GJ1EH who must have been a misreading or a pirate, PJ9E, EA9IE VE9DH, 4X6TT, OX3RO, VU2DK, VO1FK, 4Z4UR, AA4Z, WM2V, KC2MF, 7S4RL, Z22JE, OD5OD, 9K2KW, A71BY, 3D2AD, VR2KF, TA1BM, HL3VQ, ZZ1ZZ, PY6JJ, C21NJ, A35HB, and UE1ALK aboard an icebreaker ship. At 21MHz the tally came to Z23AZ, ZP5WYV, A41KT, EA9EA, WA2QZQ, ON4UNYR2R, V51BP, and PY7CPC. Finally a report on 28MHz where IK4FMS, I3FNG, IK2UVR, and 9A1ATC were all logged. And of course though not listed here, the usual crop of smaller fry, common Europeans and the

It's a long time since I last heard from Philip Davies in Market Drayton Firstly Philip has clarification for L75AA this one is for the Argentine Radio Club's 75th anniversary and QSLs go via LU4AA, Secondly EM1KA and EM1U are both at the Ukrainian Antarctic base 'Vernadasky' on Argentine Island , IOTA-AN 006. EM1KA is ex-4K2OT.QSLs for EM1KA is via JA2JPA, while EM1U's cards go via 9H3UP. Finally, DX1A; Philip reckons it isn't quite an impossibility as DX calls have been known in major contests; on the other hand it might be a misreading of DX1EA - Philip took twenty minutes of careful concentration before he was certain he had it right Philip listened on 3.5MHz to hook A92FZ, AC6CX in California, DS5RNM in S. Korea, EO6F in Ukraine, FM5GU, JW8GV, R1FJZ(Franz Josef Land), SV2ASP/A, UN7TX, VP2MAE, XT2DP, YB3OSE, YK1AO, 5N0MVE, and 5X1T while on 7MHz we see A71EM, BV5BG, CE8EIO, EX0V, FT5WE(Crozet Is), UA00P, VU2RX, ZP7BIA, 3E1DX (IOTA NA-072, QSLs via KU9C), 3V8BB, 4L5O, and 5X1T. Next it was the turn of 14MHz and here A61AN, J68AS, JT1BG, R1ASP(Kotlin Island), XZ1N, and 8S0FRO for the 50th anniversary of the founding of the Swedish Voluntary Radio Service At 18MHz Philip noted HK0TCN(San Andres Is), T77C, 4L7AA, and 5Z4TTand on 21MHz the crop included LW5DRL, VK8KTC(Groote Is, IOTA OC-141), and XZ1N.

Now we come to **Colin Dean** in Barnsley, who stuck to the lower bands.

Top Band accounted for DJ8WL, EA8AH, LA7WCA, OH1TX, ON4AEK, OZ1ING and SP9IEK. Next came a peep at 3.5MHz where Colin noticed A61AJ, A92FZ, C31HK, C31LD, DK1BN/C6A, EY8MM, FM5DP, FM5GU, HC1JQ, HP1DA, JA5AQC, JA9CNG, JT1BCT, KB9FIG/AM over mid-Scandinavia, OD5NJ, PZ5HP, R1RFZ, SV2ASP/A TI4CF, T77C, UN0AA, VK1DH, VK3DZM, VK3EW, VK5PO, VK6APZ, VP9KK, V21AC, YK1AO, 3A2MD, 4L1UN, 4L7AT, 5X1T, 9K2HN, and 9K2MU. Finally, the maelstrom at 7MHz yielded CO8SC. FT5WE, TI4CF, VK3AJJ, XE3RN, 8R1RPN, and 9G1YR.

Everything so far has been noted as single-sideband telephony. Now we move to a c.w. addict by way of Ted Trowell in the Isle of Sheppey. Ted is another who thinks conditions picked up in the period reported on. On Top Band, Ted found KC1XX, CG1ZZ and OY9JD all around 0600z; on 3.5MHz around 2100z JA2EPW was entered in the book. Earlymorning sessions on 7MHz gave ZL1BVB and VE3EJ/HC8, and in the evenings around 2000z Ted noted VK3KM, VK8AV and WA4DAN/CY0. At teatime Ted tried 10MHz where he noted DU/AH8F, 3C1DX, 9H1AL, XU6WV, ET3BN, 5N3/SP5XAR, while a little later, around 1900 he found FY5YE and EA9PB. On 14MHz around 1600z Ted noted ZS6QU, VQ9QM, W7SE, VE7NH, K3TEJ/C6A, 8P9Z, V2/G6QQ, JW5VK and HS2B. Mid-morning on 18MHz was the time for JY9QJ, while 1600z was right for VQ9QM, ZS6QU, HP6LK, 9U5DX, HK7AAG, 6W6JX, 9J2BO, KG4O, 9L1KA, V31VT, N5KO/HC8, V47VJ, 8P9HT and 8P9Z. Finally on 21MHz a session at 1100z located LU4FM, LU5UAI, J68AH and at 1600 Ted logged D44BC and 8P9Z again. On a different tack, Ted Trowell is decidedly uptight about the invasion of the whole c.w. end of the Top Band by sideband stations during the 'CQ WW SSB Contest' - but hardly anything above 1.850MHz in the proper sideband segment. As he says, "it's a bit much".

QSLs

Ted Trowell again. For J68AH, send to ACOS; 9L1KA to W0HSC; XU6WV to K0TLM; JY9QJ to DL5MBY; and 3C1DX to EA6BH. Incidentally, if your cards go via the Bureau, you should still mark them, as these are the stations that in the end will answer your cards.

More Letters

Our anonymous correspondent again this time on the topic of 'what constitutes a valid hearing?' I suppose we all have our own ideas. Personally I exclude stations calling CQ - purely as my own preference I agree - and in a pile-up or if in doubt I stick around until

I'm quite sure that I've got his callsign right and got it from the owner. Once I've copied it in full from him, then I probably dig amongst the pile-up until someone else verifies my own reading of the call. Two reasons: firstly because I frequently receive logs from people where I know that they've got the call from someone calling the DX and probably haven't heard the DX at all; and secondly because I personally won't enter anything into my log until I'm absolutely sure. On the other hand that begs the definition of 'sure' and I'm sure there are as many definitions of that as there are s.w.l.s. All that being said some logs I receive never show an obvious mishearing, others are full of 'em, often as basic as failing to allow for imperfect pronunciation - and yet others I suspect hear them right but omit something in the logging, such as a digit omitted from a callsign.

A final letter comes from John
Charles from Louth; John tried 14MHz
where his log shows 4X4JU, VK2CSZ by
the short path and ZP5WBM. On 18MHz
we see XY8HI, 9K2QQ, 9H4CM, 7X5JF,
TM2P, EA8BYR, 9H4M, AA3GZ, W1JU,
4X1FQ, 9H1DE, W4XJ, VE2YV, 9K2QQ
again, J52AK, 9H4CM, TA1AL, WD4DD,
NM1B, A71CD, and the usual crop of
European signals. 21MHz saw Z58IR,
N2II, 7X5JS, 9H1DL, N8II, UY0QY, Z31ET,
HK6QQ, XZ1N, CN8SN, PT7BZ, and
CN8VK while the 24MHz band offered
Europeans plus 9H1MF.

Here and There

The 1997 Heard Island DX-pedition looks to have the following schedule: December 29 to January 2 on Reunion FR, using the call TOOR; January 8/9 on FT8W, Crozet with TX0C as the call; 13 to 27 January VK0IR on Heard Island; January 30/31 on Kerguelen Is signing TX0K, and February 6-9 back on Reunion and TO0R. Fully half of the team of 20 are experts on the lower bands, and Heard Island in particular will be perched on the 'grey line' for fully eight hours each day, and extended low-band openings into Europe are likely. On arrival at Heard Island, the first exercise will be to set up the NCDXF five-band beacon. Activity on Top Band will be on 1826.5kHz, and when they are not on Top Band, there will also be a beacon on that frequency.

Final-Final

That's the lot for this time, put together a mite hastily to beat the Christmas mail problems. As ever, your letters are welcomed, addressed to me at PO Box 4, Newtown, Powys SY16 1ZZ to arrive by the first of the month.

DX lelevision

ovember was less impressive than the previous month for longdistance TV reception. Tropospheric reception was minimal but, fortunately, Sporadic-E activity was noted on several dates, the best being the 10th. There was an upsurge of Meteor-Shower activity in Band I on the 14th and 15th but nothing could be identified.

Reception Reports

Peter Barber (Coventry) is fortunate in being able to devote much of his spare time tuning through Band I in search of signals. It pays off and virtually every day throughout November signals of some description were encountered on Channel E3. Much of the reception is usually too brief to identify (especially with Meteor-Shower signals). Fortunately, there were longer openings too, with a three-hour session on the 10th with watchable pictures from the Ukraine (YT-1 on Channel R2 from Minsk), Austria (ORF-1 on Channel



Fig. 3: The Fremont Point TV mast in the Channel Islands. Photo supplied by Roger Bunney (Romsey).

E2a from Jauerling) and Italy (RAI Uno on Channel IA). An Italian private station 'TVA' was also identified during the opening on 53.740MHz. Peter identified Rumania (TVR-2 on Channel R2 from Bucuresti) during a shorter opening on the 19th at 1433UTC. Tom Crane (Hawkwell, Essex)

also identified signals from the Ukraine during the Sporadic-E opening on November 10th.

Stephen Michie (Bristol) also witnessed the opening of the 10th and resolved pictures from Estonia (ETV on Channel R2 from Tallinn) and Italy (RAI Uno on Channel IA). There was a glimmer of tropospheric reception on the 15th and 16th with low-level signals from Dutch and French transmitters in Band III and u.h.f.

TVA Transmitters

There seems to be at least two 'TVA' transmitters operating around the Channel IA frequency. Several times during the summer, a 'TVA' station was identified at 200kHz above the Channel IA nominal vision frequency of 53.75MHz. Tom Crane (Hawkwell, Essex) has also commented on the possibility of there being a second, or even a third, 'TVA' outlet. Signals have been noted on 54.079MHz, i.e. having an offset of +347kHz. During this reception, Tom was able to separate TVA from a RAI Uno signal on Channel IA using the reduced i.f. bandwidth facility of his D-100 converter. The TVA logo has occasionally carried the additional identification 'NAPOLI'.

Directional **Transmissions**

Andrew Burfield (Braintree, Essex) is able to receive signals from the Mendip and Oxford transmitters on a daily basis. Both transmitters are in Group C/D with 500kW e.r.p. However, the Mendip outlet comes in stronger despite it being further away and Andrew wonders why. One likely explanation is that the radiation pattern of the latter transmitter directs the signal to the east. There is also a good reception path from the Mendip area across to the east. This is confirmed by Stephen Michie in Bristol where he can tune into the Goes (Netherlands) Channel E35 transmitter on a daily basis using a wideband grid antenna indoors.

Service Information

Netherlands: Stephen Michie (Bristol) advises that current test



Fig. 1: An early Portuguese test card.

transmission schedules for the Dutch 2nd network are as follows:-'FuBK test pattern with 'ZENDER LOPIK' identification until 0745. Widescreen (16:9) Philips PM5544-type test card until 1050. Normal (4:5) PM5544 with 'NEDERLAND-2' identification until 1130. Station opening: clock followed by '2' logo bursting out of

bubbles followed by '2' symbol with the name 'TELEAC'.

Gssta van der Linden (Netherlands) advises that a new regional service, 'TV-WEST', is now available via cable in The Haque, Zoetermeer, Leiden and Gouda-en- Delft regions.

Germany: The 'WEST-3' (also identified by the initials 'WDR') network in Germany has recently introduced local news bulletins. Meanwhile, the German MDR network is making use of their stereo sound channel for duallanguage broadcasts: Channel 1 is in German while Channel 2 is in




Fig. 2: Polish TV programme schedules received in the UK on Channel R3 from the Zielona Gora transmitter.

albeit on a limited basis in order to prevent interference with equipment such as video recorders and satellite receivers which have not yet had their modulators retuned to a clear frequency. Already Sutton Coldfield (Channel 37) and Belmont (Channel 56) have been on test, although the latter transmitter is unlikely to cause interference to modulators which traditionally use the Channel 30-40 part of the band. If you have not seen the test pattern, it consists of colour bars with the 'Give Me 5' phrase emblazoned across the screen.

Channel 5 Tests Commence

Most DX-ers are bracing themselves for the onslaught of the Channel 5 network. The new network uses channels previously unused (or little used) by other transmitters in the United

Kingdom. Most of the main transmitters such as Sutton Coldfield. Emley Moor, Black Hill, Mendip and Croydon are using Channel 37, so the first hint of tropospheric activity will show up all the technical shortcomings of the new Channel 5 network.

By the time you read this, several transmitters will have introduced test transmissions,

TV In The Fifties

A cutting from a 1959 issue of Wireless World magazine came to light recently with details of test cards and TV channel allocations for various countries. According to the information, East Germany had their own exclusive channel allocations in the Fifties:




Fig. 4: An unusual colour test pattern occasionally radiated by Ukraine TV during the Eighties.

UNIT 5 **PARSONS GREEN ESTATE BOULTON ROAD** STEVENAGE, HERTS SG1 4QG

Target HF receiver for the shortwave listener Made in England by AKD

A communications receiver at an affordable price

The receiver is fully synthesised employing a phase lock loop VCO to ensure stable and accurate signal reception

★ Frequency range 30kHz-30MHz

★ CE approved

★ 1kHz steps with clarifier

★ Audio output 2 watts

★ Headphone socket



and aerial

£159.95 incl VAT

Add £6 P&P

includes 12V power supply

AKD NAME TO THE

★ Band width SSB = 4.0kHz ★ Modes USB/AM/LSB AM = 6kHz

AKD HF Converter

Model HFC1/BNC

The HFC1/BNC Converter is designed for use with various scanners and is supplied with BNC termination (12V DC). The converter uses

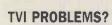
AKD

a SBL1 (double balance mixer) with a low pass filter on the input which cuts off around 65MHz. The insertion

oscillator is at 100MHz making it easy to translate the receiver frequency by simply tuning the scanner within the range 100MHz to 160MHz. This will enable reception between 100kHz to 60MHz. No RF pre-amp has been employed to ensure good "large signal handling capacity" is achieved.

Model HFC1/FRG

This Converter supplied as HFC1/BNC but with adaptor to allow Converter to be connected to the FRG9800/965 (8 - 9.6V). Price £52.40 inc. VAT + £1 P&P.



Are you having trouble receiving a watchable picture on your TV? If so, the cause may be aerial-borne interference. For many years AKD has manufactured a low cost range of in-line interference suppression filters that are easily inserted into the aerial system to help reduce the effects of interference from local taxi radio, CB, amateur radio, airport radar, etc. Each filter is terminated in standard aerial co-ax plug and socket and requires no external power. Fitting could not be more simple. No technical knowledge is needed. There are 13 standard stocked filters in our range, but individual filters can be tuned to reject interference at specific frequencies if required. If you are not sure which filter type to order or have any questions regarding interference phone our helpline on 01438 351710 and ask for John who will be pleased to assist you in making the best choice of filter.



Tel no: 01438 351710 Fax no: 01438 357591









★ SALE SALE SALE ★ NEW BOOKS

Deduct 25% discount on orders of £30 and over before post and packing

Bargain offer - the last 50 copies of Jane's now reduced Jane's Military Communications Eleventh Edition 1990-1991. A vast volume of 886 pages. Large format, wraps. Contains descriptions, photographs and basic details of the world's military communications equipment. Brand new. Published at £80. Special price £35, p&p £5 (overseas postage extra).

Janes Military Communications 12th edition 1991-1992. A vast volume of 814pp. Large format, v tils of the world's military communications equipment. Brand new. Published at over \$100. SPECIAL PRICE \$35 postage \$5.50. Overseas postage extra.

WW2 German/Italian/Japanese Military Wireless Equipment Manuals. Facsimile reprint of the original www definition and applications and tactical information on German and Italian military receivers and nitters, etc. Approx. 150 pages, large format. Volume 2 covers additional German equipment and contains hard-to-obtain information and photos on Japanese military equipment. Approx, 88 pages, large format. The two volume set £35 including carriage (carriage overseas extra).

Valve Communications Receiver Handbook. Contains circuits and technical information for valve communications receivers both commercial and of military origin, 1940s to 1960s. Incorporates a surplus/commercial cross-referenced valve guide. Large format, approx 100 pages. \$16.50 p&p \$3.50, foreign post extra. Available mid-February.

Winning the Radar War hy Jack Alssan. A new book on WWII radar. The suspense-filled story of the experiments and electronic eavesdropping. Includes details of German radar. Author was one of the key technicians. 224 pages, illus, £9.95 n&P \$2

The Authorised Biography of Sir Bernard Lovell. Includes detailed chapters on the development of wi radar, H₂S and various centimetric equipment, etc. 320 large-format pages. Many illustrations. A big book, \$8.75 p&p \$2.25.

Eddystone Communications Receiver Data 1950-1970. A facsimile reprint of the circuit diagrams, general description and some service notes for sets from 1950-1970. 50 pages, \$9.75 incl p&p.

Racal RA17 Communications Receiver Technical Service Manual. Facsimile copy, contains general description includes circuit diagrams, layout and alignment and brief fault finding notes. Large format. 46 pages

AR88D Communications Receiver Manual. A facsimile reprint of circuits and data. Includes maintenance and nent procedure. 25 pages. Large format, \$9.25 incl. p&p.

Wireless Set (Canadian) No 19 Mk.III Technical Manual. Facsimile copy, contains detailed description ults, operating instructions, etc. 62 pages. Large format. \$12.50 p&p \$2.50.

Receiver Type R107. Facsimile reprint. Circuits, data, technical notes. 11 pages. Large format. £7.50 incl p&p.

Communications Receiver Type CR100. Complete handbook, 56 pages, full circuits, layout and alignment notes. Large format. \$9.25 incl p&n

HRO Communications Receiver Data. A facsimile reprint of circuits and data for models HRO, HRO-5, HRO-JR, HRO-5T, HRO-5R, HRO.M, HRI.MX, HRO.M-RR, HRO-TM, HR-SR, 35 pages, Large format, \$9.25 incl p&p.



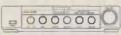
(Dept SW) CHEVET SUPPLIES LTD. 157 Dickson Road, BLACKPOOL FY1 2EU
Tel: (01253) 751858. Fax: (01253) 302979. Telephone orders accepted.



CDM-800 MULTISYSTEM DIGITAL

CONVERTER ■ Professional quality, full digital processing

- Accommodates input systems of NTSC 3.58, PAL and SECAM (optional 4.43 available)
 Output systems NTSC 3.58, NTSC 4.43 and
- 4M bit field memory, Static resolution 500 lines, dynamic resolution 300 lines
- Accommodates two inputs and two outputs
- Built-in time Base correction (T.B.C.)
 Line conversion: 525 to 625 lines, 625 to 525
- Field conversion: 60 to 50 and 50 to 60 fields
- AC mains powered £449.00 inclusive of VAT.



RR-50 MANUALLY TUNED SATELLITE RECEIVER

Full communications facilities such as variable I.F. bandwidth from 26MHz down to a very narrow 12MHZ. Variable audio bandwidth 150-350kHz, Pos/Neg video switching for C/Ku band, 14/18v LNB options,


5.5/6MHz modulator. £199.00 inclusive of VAT. DELUXE MODEL fitted with Threshold Assistance Device (TAD), lowers threshold to tween 3-4dB, switchable and adjustable, a must for very weak signal work.

£329.00 inclusive of VAT (All above prices are inclusive of VAT, delivery by courier £9.00)

■ Multi-System Reception System

HITACHI 21" MULTI-SYSTEM COLOUR TV. PAL/SECAM/NTSC also available

- RF: B/G/D/K/H/I-PAL B/G/D/K/K" SECAM M-NTSC VIDEO: NTSC3.58, NTSC4.43,
- NTSC50 PAL60 SECAM 60
- Square flat picture tube Preset tuning (Voltage Synthesizerauto, manual, fine)
- 40-program preset
 Rainbow colour on-screen display
- Preset volume on each program ■ AV terminals ■ Channel skip ■ Blue back ■ Auto off
- On/off alarm timer (0:00-24:00) Game function (Slot Machine, Black Jack)
- Infra-red remote control £399.00 inclusive of VAT



AKAI VS X480 EGN MULTI-SYSTEM VCR Covers PAL 1; PAL B/G; PAL 0; SECAM B/G; SECAM D/K; SECAM L (for FRANCE): NTSC 3.58MHz and NTSC 4.43MHz. VHF/UHF Hyperband Tuner, DX4 head with Long play NTSC playback on a PAL TV. 8 Event, 1 year timer. Auto voltage selector for use worldwide. Complete with infra-red remote

£499.00 inclusive of VAT

COMPREHENSIVE CATALOGUE Features all the usual popular specialist

products, together with many new items, Satellite, Multi-system TV's & VCR's, Converters, Decoders, Amplifiers and Aerials,

AVAILABLE BY RETURN OF POST FOR ONLY £1,

11 Kent Road, Parkstone, Poole, Dorset BH12 2EH Tel: 01202-738232 Fax: 01202-716951






Fig. 5: Dubai clock received by Lt. Col. Rana Roy (India) via Sporadic-E propagation on Channel E2.

Channel 1 (Leipzig 100kW): 59.25MHz vision /64.75MHz sound Channel 2 (Katzenstein/Dresden) 100kW: 145.25MHz / 150.75 MHz! Channel 3 (Helpterberg. ERP not given): 55.25MHz / 60.75MHz Channel 5 (Berlin 100kW) 175.25MHz / 180.75MHz.

Genned-up enthusiasts will recognise that the above Channel 1 vision frequency is the same as Channel R2 as used in Russia but using the 5.5MHz sound spacing. The Channel 2 video frequency is most interesting. Perhaps some of our veteran DX enthusiasts can tell us whether these transmitters were ever received in the UK?

The article also mentioned commercial TV stations operating in Saarland using the 819-line system. The stations closed before it became part of the Federal Republic of Germany. The Saarland test card resembled the old ORTF (early French) type with frequency wedges extending outside the centre circle radiating like cat's whiskers. A similar test card was used by the Portuguese service, RTP (see Fig. 1). Luxembourg was using a test card similar to BBC

Test Card C but with a letter 'G' instead. However, there was no outer circle present on this version of Test Card G, unlike the ones used by other services at the time. It's a pity the rest of the

article was missing!



Fig. 6: This month's photo from the archives. The Identification Symbol radiated in the early Eighties by BBC Scotland.

Test Card Book

The 3rd edition of *Guide To World-Wide Television Test Cards* is now available from the *SWM* Book Store. The 60-page book, which was produced to help DXTV enthusiasts identify reception, features over 200 photographs of

test cards, clocks, identification captions, etc. Other sections give detailed information about TV systems used around the world, TV services country-by-country and additional advice about many TV stations. The publication makes essential reading for all DXTV enthusiasts. It should also prove to be ideal for those who are interested in world-wide television graphics. Details about the book should be included in

this month's Book Store section; if not, just give Book Store a ring on (01202) 659930, for more information!


DX-TV FOR BEGINNERS by Simon Hamer

Keep On Writing!

Please send DXTV reception reports, equipment news, off-screen photographs and general information to arrive by the 3rd of the month to:-Garry Smith, 17 Collingham Gardens, Derby DE22 4FS.

WIN

a £200 Roberts Radio R861



So, you read Simon Spanswick's review of the Roberts R861 in the December '96 issue of SWM* - or you should have done! Roberts Radio have generously donated a brand new R861 world-band portable radio as the prize in a SWM two-part competition - and you could be the lucky winner!

Entering this competition is simple. Just write your answer to the simple question below in the appropriate space on the entry form, together with the answer to the question posed in last month's issue of SWM*. Send the completed form, together with the Corner Flashes from this page and last month's issue, to: R861 Competition, Short Wave Magazine, Arrowsmith Court, Station Approach, Broadstone, Dorset BH18 8PW.

The lucky winner will be drawn out of the Editorial Hat containing the correct entries.

The competition closes on 28 March 1997. The Editor's decision is final

* The December '96 and January '97 issues of SWM are still available by using the Order Form on page 87.

Question 2: How many different cities around the world have their time programmed into the R861's sophisticated clock?

My answer to Question 1:
My answer to Question 2:
Name:
Address:
Post Code:
Daytime telephone number:
□ Please tick the box if you do not wish to receive any future mailing re: Roberts products.

* If you missed the December 1996 issue of *Short Wave Magazine* containing the R861 review don't worry, back issues are available at £2.60 including P&P from the address on page 87. You can also obtain back issues via 'phone on (01202) 659930 by using your credit card.

Airband

Best of luck to Marie (North East Yorkshire) with the RAE and Morse. Not a good location for v.h.f., but when conditions 'lift' the sea path brings in interesting stuff from Europe, to the east. At the end of October, Marie found plenty of amateurs (including on 432MHz) from that direction. This could be a good indicator of v.h.f./u.h.f. conditions in general, on other (non-amateur) bands.

Now to help with some frequencies that Marie asks about (all MHz). 118.75 Dusseldorf ACC Sector 3; 118.975 Ekofisk VOLMET (helideck is on 130.55); 119.4 Dusseldorf Arrival Radar; 127.625 Maastricht ACC; 128.0 Stavanger ACC, Sector W; 128.55 Dusseldorf ACC Sector WR2; 129.3 Amsterdam ACC controlling B1/UB1; 132.75 Maastricht ACC W sector.

Please note that frequencies in the v.h.f. communication airband are spaced at 25kHz so 126.1375 is not possible, it must be 126.125 or 126.150MHz. An unidentified one is 128.825, who will tell me what it is?

Information Sources

The most common enquiry that I receive is from readers wanting to know the frequency for some aerodrome or airway. All basic information is published, but knowing the sources is the key. Start by sending a self-addressed, post-paid envelope (big enough to hold two A4 sheets) to the Broadstone Editorial Offices (not to me!). Ask for the Airband Factsheet.

Currently on Issue 5, the Factsheet lists contact addresses and 'phone numbers for official publishers of information who sell to the public by mail order. Among these are Aerad (part of British Airways) and the RAF.

The latest issue also includes the only chart of supersonic routes intended for enthusiasts, courtesy of my Museum. When choosing information sources, you'll be spoilt for choice - so read the guidance I offered on page 26 of the July 1996 issue ('Sources of Aeronautical Information'). If you haven't kept that issue, you can order back-numbers from Broadstone (£2.60 each).

I recommend Marie to buy the Aerad En-Route Supplement Europe and Middle East as it will help to locate the frequencies mentioned above. It also tells you which runway directions are available at each airport, this information can sort out confusion. For example, an airport with runway 5R must be Dusseldorf and not Frankfurt. Beware that there aren't enough frequencies to go round, so they are re-used throughout the world but with wide geographical separation. Lift conditions can cause problems, though!

Marie already has the ABC World Airways Guide. Each month, your local travel agent receives a new copy. Why not beg the old one for yourself? It will still contain plenty of current information about schedules and flight numbers.

Of interest to Mike Richards' 'Decode' column, too, is **Arthur Budd's** (Southport) observation that the Meteorological Office, Bracknell, transmit the 'Airep' service on 4.489MHz. North Atlantic tracks are included as well as atmospheric conditions.

Flight Ops Dept.

Concorde remains a popular subject (September '96 'Airband' and subsequently). Arthur notes that British Airways flights are followed closely by Air France, a separation of 20 minutes equating to about 250nm by my calculation (say Mach 2.2).

Air France Concordes
(according to **Andy Higginbotham** from Cornwall)
call Shannon Oceanic Transition
Area on 135.6MHz above FL480.
Air France 002 passes 15°W
between 11:10 and 11:30. Next call
would be on NAT-C 5.649MHz.

Despite decelerating away from land, Speedbird Concorde 2 at 16:45 or Concorde 4 at 21:45 can still rattle Andy's windows. If all goes to plan, no damage should result but I don't know to whom you should complain if anything does happen. Andy recommends BBC1 teletext page 444 as it shows Terminal 4 flight arrivals from which you can predict the passage of both the above Speedbird flights.

Living in Uckfield, **John Stitt** is naturally interested in Gatwick. I can tell John that TIGER is a reporting point where A20 and R8 cross.

TIMBA is Mayfield 312R 7d, as shown on certain charts. Have



Rotorway Executive. Christine Mlynek.

you ever wondered what that all means? Well, Mayfield is a v.o.r. beacon, a radio-navigation aid that tells the pilot in which direction to fly to get to it. If you were following the 312° radial (R for radial, you see) then, if the wind was calm, you would fly a compass heading of 312° to arrive overhead the beacon from your present position. Also, if your present position is 7nm from the beacon, you'd actually be at the TIMBA point. The 7d means 7 distance (in nautical miles, indicated by distance measuring equipment, another navigation aid triggered by the ground beacon).

Eastwood has been deleted as there is no longer a Standard Terminal Arrival Route (STAR) based on it. Where do you obtain this information? Try the London Area Chart and a set of Gatwick let-down plates, all from Aerad. The Factsheet (see above) tells you how to contact Aerad. All replies to enquiries appear in the column, John, and cannot, unfortunately, be sent direct.

Some interesting frequency information is supplied by Geoffrey Powell (Tamworth). Auckland VOLMET on 6.679, 8.828 and 13.282MHz transmits at 20 and 50 minutes past the hour with 5kW to a vertical monopole. The frequencies are shared (minutes past the hour in brackets) with: Anchorage (25 & 55); Hong Kong (15 & 45); Honolulu (00 & 30); Oakland (05 & 35) and Tokyo (10 & 40). Each broadcast occupies a five minute slot.

The Unexplained?

An anonymous reader wrote about a subject that would also interest John Griffiths, our 'Scanning' columnist. The suggestion is that something has flown through controlled airspace without painting on either primary or secondary radar. Whereas a stealth aircraft could do this, the military are generally sensible enough not to try this sort of thing unless properly co-ordinated with

air traffic control.

Other, more likely, possibilities are balloons, airships, gliders or wooden aircraft. These leave a poor (or no) primary return and might not be equipped with a transponder. Private pilots are not immune from accidental airspace infringements due to navigational problems. There have been isolated but documented cases of naughty pilots going through a control zone "to save time" (?!).

I don't agree that 'UFO' automatically means 'visitor from outer space.' Are such visits even possible? In our universe, the laws of physics tell us that you can't go faster than the speed of light, you just get heavier. So the journey to the nearest star with a lifesupporting stellar system would be many years at least. To accelerate a human to light speed would take nearly two and a half years, with just as long to decelerate again, assuming the person could tolerate a continuous 4g acceleration - an uncomfortable prospect.

Could an alien life-form undertake this physically demanding adventure? If the alien is from a different universe, then our laws of physics might not apply, the alien's journey then being easier than our own, perhaps.

Unfortunately, we could only detect the alien's presence by physical means. Hence, the alien would not be detectable in our universe and we wouldn't know that it had visited! My opinion? Chance of life-forms, probably intelligent, elsewhere in the universe: very high. Chance of an encounter with them: extremely low.

Follow-Ups

Roy Dent (Harrow) is following the development by NASA of a neural-network flight control system. As outlined in the September '96 'Airband' this system learns to take control of a damaged aircraft. The pilot is

GAREX ELECTRONICS

WIDEBAND SCANNERS

All major brands available, with the all-important service back-up from a company who pioneered the UK scanner market; we are completely independent so contact us for impartial advice.

WIDEBAND SCANNER AERIALS

"REVCONE" premium quality British VHF/UHF Discone 16 element for all-round coverage, S0239 connector £38.95 or N-Type connector for improved UHF performance £39.95. "REVCONE PLUS" with improved low frequency coverage £48.95. "REVCONE EXTRA" ready to go package; discone, 10m co-ax fitted PL259, mast clamps, BNC plug £49.95.

"RADAC" NEST OF DIPOLES
Imitated but not equalled. Receive 25-1300MHz, outperforms discones: £74.95. Special VHF/UHF
Airband RADAC: 108-136MHz and 220-400MHz £74.95.

"NOMAD" PORTABLE SCANNER AERIAL
Lightweight design using ribbon cable elements: rolls into a small bundle for ease of transport, hang from any convenient point, ideal for travelling, with 4m co-ax and BNC plug. £16.95.

NEW ACTIVE "NOMAD"

With built-in wideband preamp complete with supply/splitter box (internal battery or external 9-15v supply) £29.95.

SCANNER AERIAL FILTER
Is your scanner useless due to breakthrough? Then this product could solve your problem: a specially designed tunable filter to be fitted in-line with the aerial feeder, reduces breakthrough from strong VHF signals, (e.g. Band II, pagers, police) also includes HPF to reduce SW & MW interference, BNC connectors £27.95.

VHF PREAMPLIFIERS

Miniature (only 34x9x15mm), any frequency in the range 40-300MHz, up to 25dB gain. Assembled, but unboxed pcb. Stock versions: 6m, 4m, 2m, 137MHz (W-Sat) £12.95. Airband (118-136MHz) (reduced gain due to frequency spread) £12.95. Other frequencies in the range 40-300MHz to order: £14.95.

VHF AIRBAND PREAMP 118-137MHz

16dB gain, boxed ready for use, powered by internal battery or external 9-15 volts DC, BNC connectors and patch lead £29.95.

VHF MARINE BAND PREAMP 156-162MHz

20dB gain (other details as Airband model) £29.95.

WIDEBAND PREAMPLIFIER

Model GA4-B. Covers 25–1300MHz, typical gain 12dB (at 500MHz); (other details as Airband model) £35.95.

MAINS ADAPTOR

MAINS ADAPTOR

Suits our preamps, Active "NOMAD", etc. 3/4.5/6/7.5/9/12V regulated at 300mA £8.95.

FLEXIBLE ½ WAVE AERIALS

Discover a whole new world of signals: full-length ½ waves are several dB better than "rubber ducks".

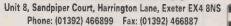
BNC plug. Available for VHF Airband, UHF Airband, 2m, 70cms also other VHF & UHF bands to order.

VHF models: £11.95, UHF: £9.95.

Write, phone or fax for lists. Callers by appointment only, please.

ALL PRICES INCLUDE UK CARRIAGE AND VAT AT 17.5%

GAREX ELECTRONICS





AVIATION HOBBY

VISITOR CENTRE

MAIN TERMINAL

BIRMINGHAM

INTERNATIONAL **AIRPORT**

B26 301

TEL: 0121-782 2112 FAX: 0121-782 6423

Why not send for our free Mail Order Catalogue full of Aviation Books, Videos, Scanners, Antennas, Maps & Charts. Always available are the UK POCKET VHF/UHF FREQUENCY GUIDE at \$3.95 + 50p P&P. THE AIRBAND JARGON BOOK - Explains what exactly is being said and the instructions being given over your airband radio between ATC and the aircraft - Price: &6.95 post free. AVIATION VIDEOS - PLANE FOOTBALL CRAZY - see the aircraft such as Martinair B747 + MD-11, Corsair B747, Czech IL-62 and TU154's plus lots lots more when visiting fans arrived at BHX in June for one of the biggest football events held at Villa Park. 90 Minutes Plus Extra Time of aircraft action! Price: \$16.99 + £1 P&P. FIVE DAYS IN MAY - BIRMING-HAM INTERNATIONAL AIRPORT - 2 video 'diary' including the aircraft that visited BHX for the Western European conference including German AF VFW614 and A310 Airbus, Polish AF YAK40, Slovak & Czech TU154's as well as various Military and private exec jets. Also features BHX's regular 'traffic'. The best of the five days compressed into a 2 hour action video. Price: \$14.99 + \$1 P&P. Brand new video release:-

"HONG KONG '96" 2 hours all action. Includes footage of a/c making the last minute 45 degree turn onto finals. A/c such as BT47,

B757, B767, and B777 plus Airbuses A300, A310, A330 and A340 and others. Over 46 airlines covered - with ATC. Price: \$16.99 + \$1 P&P.

We accept VIsa. Access, Switch, Visa Delta, Cheques, Postal Orders and Cash of course! And we are open 7 days a week 8am - 7pm.

LOOK FORWARD TO HEARING FROM YOU



Consult the Aviation Experts for Personal and Friendly Service

FOR ENTHUSIASTS: O.O.D. **AERAD SUPPLEMENTS** £5.00 each AIRWAYS RADNAV CHART £2.50 each Postage extra

> **ALSO STOCKISTS OF AIRBAND RADIOS AND SCANNERS**

Catalogue £1.50: refundable.

97 HIGH STREET, YEADON LEEDS LS19 7TA

Call in or phone: Ken Cothliff on 0113-250 9581 Fax: 0113-250 0119

SHORT WAVE MAGAZINE

Printed circuit boards for SWM constructional projects are available from the SWM PCB Service. The boards are made in 1.5mm glass-fibre and are fully tinned and drilled. For a list of boards see May '95 issue of Short Wave Magazine (p.48).

Orders and remittances should be sent to: Badger Boards, 87 Blackberry Lane, Four Oaks, Sutton Coldfield B74 4JF. Tel: 0956 374918 (Mon-Fri 9am-5.30pm) marking your envelope SWM PCB Service. Cheques should be crossed and made payable to Badger Boards. When ordering please state the Article Title as well as the Board Number. Please print your name and address clearly in block capitals and do not enclose any other correspondence with your order.

> Please allow 28 days for delivery. Only the P.C.B.s listed are available.

BADGER BOARDS, 87 BLACKBERRY LANE, FOUR OAKS, SUTTON COLDFIELD B74 4JF Telephone 0956 374918

enabled to fly as normally as possible while the computer interprets control demands and operates the control surfaces unconventionally so as to compensate for the damage. An eight foot long, remotely piloted aircraft called 'LoFLYTE' will operate the trials. Although potentially capable of hypersonic speeds, this won't be called for in the trials.

Frequency & Operational News

If you find the CAA's Cheltenham (Printing and Publication Services) 'phone number (01242) 584139 is now a FAX machine, try 235151 instead (see *Airband Factsheet*). They seem to have swapped the old voice and FAX numbers over. If you find they've changed them back again, let me know!

Amendments to the UK
Aeronautical Information
Publication ('Air Pilot') come from
Martin Sutton (CAA) to whom
grateful thanks on behalf of all
readers. You can inspect the
current edition of the Publication
at flying clubs and aerodromes.

Aerodromes: Farnborough runway 18/36 withdrawn except as a taxiway. Stubton Park is a new aerodrome, no further information, anyone know where it is or its frequency? Looking back to my comments last month under 'Flight Ops Dept.' and I can now officially confirm that Wattisham has changed to 125.8 (was 124.925MHz).

Reporting points: new ones are BOYSI, CLIPY and DELBO, this latter being a new hold for Gatwick arrivals. I don't want to clog up the pages with lists of latitude/longitude fixes for reporting points, so if you need the location of any new one then write in (stating in which month's column I mentioned it). As no-one has yet made such a request. I assume you've all got the latest charts and know where these points are! Suppliers of charts are, as ever, listed on Airband Factsheet (see above).

The Southport airshow is actually controlled by Woodvale (119.75MHz) according to Arthur Budd, who lives locally.

The next three deadlines (for topical information) are February 17, March 17 and April 14. Replies always appear in this column and it is regretted that no direct correspondence is possible. Genuinely urgent information/enquiries: 0181-958 5113 (before 21:30 local please).



Dragon Rapide. Christine Mlynek.

Abbreviations

ALL	Area Control Centre
CAA	Civil Aviation Authority
FL	flight level
g	acceleration due to gravity
kHz	kilohertz
MHz	megahertz
nm	nautical miles
RAE	Radio Amateurs' Examination
u.h.f.	ultra high frequency
v.h.f.	very high frequency
v.o.r.	very high frequency omni-directional radio range

We're well into the New Year now, so, along with the Rallies on page 8, we've got room to squeeze a few more in for you! Take a look at this list and decide which Rallies you will be attending this year. Please note, this list only contains details of Rallies which we have received at the time of going to press.

February 23: The Kidderminster Radio & Electronics Foir is to be held at the Kidderminster College, Hoo Road, Kidderminster, Worcestershire. Doors open at 10,30am to 3pm. Admission is £1. There will be traders, a Bring & Buy, Flee Morket, food and drink and talk in an \$22. John G&MGK on (01527) 545823 or mobile on (0860) 147954 or Tony G4ALT on (01562) 69652 or mobile on (0860) 902165.

March 1: The 4th West Wales Amateur Radio & Computer Rally will take piace at Penparcau School, Aberyshwyth, Doors open at 10.30am to 4pm (disabled visitors 10am). Admission is £1. All on one level with ample free parking. There will be trade stands, computers and radio, Bring & Buy, special interest groups, Repeater Group, West Wales Packet Group. Listen out for h.f. and v.h.f. GCOARA on the air. There's also lots more for the amateur radio and computer hobbyist, this is where the bargains are. Talkin on \$22. Further details and trade bookings from Katy on (01545) 580675.

*March 8-9: The London Amoteur Rodio & Camputer Show is to be held at the Lee Valley Leisure Centre, Picketts Lock Lane, Edmonton, London, NP. Doors open 10am to 5pm each day (disabled visitors from 9.30am). There will be a trade show, with over 100 exhibitors, Bring & Buy, RSGB Committee and book stands, andemand Morse tests, talkin an 2m and 70cm, special interest groups, disabled facilities, priority admission for disabled persons, bars, restourants, ample free car parking and lectures. (01923) 893929.

March 9: The Wythall Radio Club are holding their 12th Annual Radio Club Rally on Sunday at Wythall Park, Silver Street, Wythall, near Birminghom an the A435, just two miles from junction 3 of the M42. Doors open from 100m to 4pm. Admission is just £1. The usual traders in three halls and a large marquee. Bar and refreshment facilities on site, big Birng & Buy stand and talkin on \$22. More information from Rally Organiser, Chris G0EYO an 0121-430 7267 evenings, weekends for details.

March 16: The Mid-Devon Rally, sponsored and arranged by the Tivertan South West Radio Club is a permanent fixture, set for the 3rd Sunday in March, so no need to watch the magazines for the

date in future! There will be a wide selection of traders to the rally, no matter what your interest, you will be able to find something useful to take home to the shack. There will also be all the usual, excellent catering facilities. More details from Alan GOMAS on (0884) 252259.

March 23: The Bournemouth Radia Society will hold its 10th annual sale at the Kinson Community Centre, Pelhams, Kinson, Bournemouth, Dorset, Doors open from 10m until Apr. Talkin by RAYNET will be available on \$22. As usual, there will be a mixture of radia and computer equipment on sale plus a Bring & Buy stall, Morre details can be obtained from John G1 HOK on (01 202) \$35219 or mobile (0850) 240931. Those with Internet can contact Journems@bournemouth.ac.uk ar via packet as G1HOK@GB7BNM with "BRS Sole" as the subject.

Morch 23: The Pontefract & District Amateur Radio Society are holding their 17th Components Fair & Spring Rally at the Carlton High School, 300 yds from Carlton Community Centre. Doors open at 11 am (disabled visitors at 10.300m). There will be many traders on the ground floor and in the main building, admission by prize programme. Colin Wilkinson GONQE on (01977) 677006

May 18: The Dunstable Downs Radio Club are holding their 14th Annual National Amoteur Radio and Car Boot Sale at Stockwood Country Park, Lutan, nr. junction 10, M.1. Doors open 10 am to 4pm. Talkin on 2m. Free entry to Mossman collection of Horse drawn vehicles, craft museum, plus much, much more. Plat details on (01.582) 61389, pre-bookings for plots until May 14th. Plots can be purchased on the day.

May 25: The Plymouth Radio Club is holding its rally at the College of Further Education, Kings Road, Devanport, Plymouth. Admission is £1. Doors apen at 10am for disabled visitors and 10.30am for others. Anyone wonting further information, contact Stephen Ramsden G7UXL on (01752) 662051 during office hours or before 9pm on (01752) 7777189.

"June 27-29: Ham Radia '97 - Europe's largest Hamfest will take place in Friedrichshafen, Germany. The Barnsley & DARC in conjunction with the RSGB will again be arganising a UK coach trip to this Hamfest. More information from Ernie G4LUE on (01226) 16339 or mobile on (0836) 748958.

*June 29: The 40th Langleat Amateur Radio Rally. Doors open at 10am. Further details from the bookings manager Gordon Lindsay on 0117-940 2950.

July 6: The 8th York Radio Rally will be held in the new Knavesmire Building, York Racecourse, York, Doors apen at 10.30cm and odmission is £1.50. Children accompanied with a adult go free! There will be ample free parking, amateur radio, electronics and computers, Morse tests and repeater groups, refreshments and a licensed bar. Talkin an 522. Further details from Pat Trask GODRF on (01904) 628036.

July 27: The Colchester Radio & Computer Rally with a hobbies and leisure fair is to be held at SI Helena School at 10am. This is a family event. Further info, from Frank Howe G3FU on (01206) 831189.

*July 27: The Scarborough Amateur Radio Society is halding its annual Radio, Electronics and Computer Rally in The Spa, South Foreshore. Doors open at 11 am. The rally features all the usual traders, radio, electronics, components, computer hardware and software. Morse tests are available on demand, but please remember the fee and two passport lype photographs. Further details from the Rally Manager/Secretary Ross Neilson on (01377) 257074 after 6pm.

August 10: The Derby & District Amateur Rodio Society ore holding their 40th Derby Mobile Rolly at the Littleaver Communi School, Derby. More information on (01332) 556875.

August 15: The Cockenzie & Port Seton Amateur Rodio Club are holding their 4th Annoul Rodio Junk Night at the Cockenzie & Port Seton Community Centre, South Seton Pork, Port Seton. Doors apen 18.30 to 21.30. Bring along your own junk and sell it yourself. Tables will be provided on a first come first served basis (no charge for the table). Raffle at approx. 21.00. Refreshments will be available. Disabled persons access. Entrance fee is \$1 for all persons. All money raised is donated to the British Heart Foundation. Further details from Bob Glasgow GM4UYZ on (1875) 811723.

August 25: The Torbay ARS are holding their rally at the Torbay Leisure Centre, Poignton. Doors open at 10om. Talkin on 522 by GBNNA/P. Further details can be obtained from Alan G7UEK on (01803) 214445.

November 9: The Midland Amateur Radio Society Birmingham 9th Radio & Camputer Rolly is being held at Stockland Green Leisure Centre, Slade Road, Erdington, Birmingham. Doors open 10am to 4pm and admission is £1. There is a large free car park, free hampers draw, trade stands, local clubs, special interest exhibits. Irader details from Norman G8BHE on 0121-422 9787 or general information from Peter Haylor on 0121-443 1189.

If you're travelling a long distance to a rally, it could be worth 'phoning the contact number to check all is well, before setting off.

The Editorial staff of SWM cannot be held responsible for information on Rallies, as this is supplied by the organisers and is published in good faith as a service to readers.

If you have any queries about a particular event, please contact the organisers direct.

Editor



* Short Wave Magazine & Practical Wireless in attendance

Info In Orbit





ew Year begins again so perhaps a brief summary of 'Info's' purpose in life would be appropriate. The column is mostly about weather satellites (WXSATs in radio parlance), so readers can expect to keep up-todate with current events on a monthly basis. In addition, many correspondents have expressed an interest in the coverage of news about the American Shuttle and the Russian manned space station MIR, and as these happen to be pet interests of mine I am keen to include occasional features.

The world of WXSATs is heading towards a significant milestone. Since the sixties we have been able to receive WXSAT transmissions while using ever more advanced hardware. Meanwhile, the satellites themselves have provided transmissions in a format which has remained essentially unchanged since that decade. This will all change as we move beyond the year 2000. The next generation of METEOSATs, NOAAs and METEORs will carry new equipment designed to provide ever better imagery. 'Info' will provide information on the new systems as it becomes available.

Current WXSATs

Operations with SICH-1 and OKEAN-4 (1-7) (occasional transmissions on 137.40MHz) have been of great interest recently. Alex Ivanov provides a transmission schedule via the Internet for both these radar-imaging satellites, but the cessation of operations on both OKEAN and SICH occurred when the side-looking radar imagers appeared to have failed. Alex reported that "Some time later it somehow recovered and produced acceptable images again" - looks like nobody knows for sure why (why faulted and why recovered). Taking into account this fact, and to spare SLR's resource, they decided to use only one of the satellites in a period of time. Until March 1, 1997 OKEAN 1-7 must work - of course if its Radar doesn't jam again before this date.

On 25 November he reported that a new schedule had been released, as had one for SICH-1. The SICH schedule ends with the remark: "... from December 1, 1996 to March 1, 1997 SICH/SLR operation will be planned only for purposes of checking the system work ability..."

At the time of writing (9 December due to publication

schedule limits prior to Christmas) METEOR 3-5 remains transmitting as the sunlit part of its orbit drifts towards the morning terminator. It will shortly be switched off because of the poor illumination of its solar panels, and is not scheduled to be re-activated until 7 January. METEOR 2-21 won't be activated because its orbit is under similar constraints. A glance at the orbits of both METEORs shows that they are in similar planes - southbound in eclipse during the early evening.

WXSAT Decoding Using A Sound Card

Steve Bonnett of Christchurch wrote to me some time ago with details of his WXSAT development project, which has already produced viable results. Steve started monitoring the 2m band using a wide range scanner, an AOR AR1500, and decided to investigate the possibilities of receiving and decoding satellite images. At a time when funds were limited, Steve bought the Cirkit 137MHz receiver. He already had a 486PC fitted with a sound card and decided to try to use it to interface the PC to the receiver.

Steve is a software engineer and eventually produced a program running on the Windows platform.



using suitable software to reproduce the original sound. BMP file (bitmap) is an image format which can be displayed by using a bitmap editing pakeage such as Paintbrush.

Steve describes his early results as "essentially satisfactory", but because his initial experiments took no account of the Doppler effect (the WXSAT is approaching the observer and then receding.) the effect of the changing frequency is consequent image distortion.

Steve tackled the Doppler problem in two ways. Firstly, the provision of an option which causes the software to try to lock to the 2400Hz sub-carrier. Steve reports that this works when playing back taped recordings in which wowand-flutter are evident, but in general he found it too slow.

Fig. 2 is an OKEAN-4 image showing Iceland at the top. This was taken using the 'monitor' option on Steve's software, which locks to the sub-carrier and triggers image collection, in which OKEAN's transmission on 137.40MHz was recorded.

The second option in Steve's software is based on calculating the relative motion of the WXSAT for each line in the image, and then calculating what the actual Doppler shift (of the 2400Hz sub-carrier) should be. This is then used to



Fig.11: Buran seen in Gorky



Fig.6: NOAA10 NOAA image of Greenland in May from Martin Duinen.



Fig.7: NOAA image of Iceland from Martin Duinen.

A PC-BASED METEOSAT-PDUS STATION

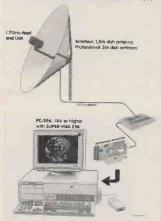


Fig.5: Diagram of a PC-based NOAAh.r.p.t. receiving system - from Martin Duinen.

understand he may be considering making more widely available. As described, the main requirements are a PC, a sound card and a suitable WXSAT receiver.

An Amiga System

I receive occasional queries from Amiga and Atari users asking about the availability of software and WXSAT decoding hardware for these computers. I have managed to obtain satellite tracking software for both machines - which I can provide if readers supply one standard PC disk, a return stamped

Frequencies

NOAA-14 transmits a.p.t. on 137.62MHz NOAA-12 transmits a.p.t. on 137.50MHz NOAAs transmit beacon data on 137.77 or 136.77MHz METEOR 3-5 (or 2-21) use 137.85MHz OKEAN-4 and SICH-1 use 137.40MHz METEOSAT-5 (geostationary) uses 1691 & 1694.5MHz for WEFAX GOES-8 (western horizon) uses 1691MHz for WEFAX

His program tracks a single satellite, and when this rises above the horizon, its signal is recorded as a WAV format file. The Cirkit receiver output is connected to the microphone input on the sound card, then the mixer controls on the card are set - depending on the card's software. The 'tuning' option allows the connections to be checked. A display allows the spectrum of the signal to be monitored.

After the end of the pass, the program converts the WAV file into an image file in BMP format. For those not too familiar with file formats, WAV (wave) is a multimedia file containing digitised sound which has been sampled at high speed and can be replayed

resample the WAV file at the correct frequency - see **Fig 3**. Steve reports that this method works reasonably well, and having tested it for some months, he feels that it is ready for a wider audience. Steve has written a comprehensive 'help' file to accompany his program.

The image Fig. 3 was taken using the second option and, after minimal contrast enhancement (quite normal for such images), can stand with the best of them. Steve points out that his program does not include image processing facilities because there are already many programs which provide this utility.

I think Steve can be congratulated for producing some innovative software which I

addressed envelope and 50p coin. Ray Holmes of Stockport has sent me an image obtained from his Amiga 1200 computer on which he runs 'Telfax' (French version 1.33) from AARUG. Ray's equipment includes a Yupiteru MVT-7100 receiver, a crossed-dipole, the Maplin interface and StereoMaster Sound Sampler.



Fig.1: Steve Bonnett's program.



Fig.9: Web page linked to NASA's home page.



Fig.2: Okean capture from Steve Bonnett



Fig.4: Iceland and Greenland from Ray Holmes.

Considering the limitations of the Yupiteru receiver - which I doubt will be optimised for WXSAT use - the print-out which Ray sent me clearly reveals Iceland and the east coast of Greenland, imaged by METEOR 3-5 on 7 November. Ray only recently set-up his system and had not had much experience at identifying land masses, but he quickly recognised this image as Greenland and Iceland. Ray reports

that his experience at recognising land is rapidly improving as the images of the North African coast, Gibraltar and the Mediterranean. See are seen on most days.

HRPT Reception In Holland

Following my request, Dr. Martin Th. A. van Duinen sent further details of his NOAA high resolution picture telemetry system set-up in Holland. This is the imagery obtained from the Advanced Very High Resolution Radiometers (AVHRR) carried by the NOAA WXSATs. Because of the very high data rate which has to be transmitted in order to provide high resolution images, the carrier frequency (which carries the digital image information) has to be suitably high. NOAA h.r.p.t. is therefore transmitted on 1698MHz (for even-numbered NOAAs) and on 1707MHz (for odd-numbered NOAAs). As with METEOSAT WEFAX and PDUS (low and high resolution imagery respectively) an antenna suitable for this frequency must be used; a dish - usually about 1m diameter - controlled by computer is the usual method. Unlike the geostationary METEOSAT (for which a fixed dish can be used), an antenna for NOAA h.r.p.t. must be driven to follow the WXSAT, because of the narrow beamwidth.

Martin uses a Hansen WSR (WXSAT receiver) system which includes software and a card for the PC. Martin emphasises that the product is a complete system which can also receive METEOSAT PDUS, but he restricts himself to NOAA imaging using a 1.2m dish mounted on the Yaesu-Musen G5400 B rotor to track the satellites. After one year's operation he found the outside feed-mounted low noise amplifier (LNA) cable was suffering from some corrosion. Consequently he moved the LNA indoors and connected it via some 15m cable to the circular feed on the dish.

Martin's system can use a tracking program to directly control the dish - as long as recent Kepler elements are available. As the elements become older, the tracking loses accuracy, so he prefers to do the tracking manually, using the four switches on the rotor controller, guided by the acoustic signal and the 'S-meter'. Martin comments that experience of manual tracking came with practise and he no longer needs the latest Kepler elements.

The Hansen software includes options to display a composite five-channel view, or one channel in full resolution. Martin uses a Pentium computer running Windows-95, with the 16-bit ISA card fitted. A large capacity hard drive is required because one pass can occupy 60-70Mb disk space. Martin has accumulated some 200 images in different categories. From the set that Martin sent me, I have selected Fig. 6, a channel two infra-red image of the east coast of

Greenland which Martin collected last year, and **Fig. 7**.

Internet Site Update

The spread of the Internet has encouraged the two-way flow of information from Russia and the west at an unprecedented rate. Images of American and Russian space vehicles and information about their use is now available within minutes - if you know where to look! I have been monitoring the joint releases by NASA and the Russian Space Agency (RKA) of details about the Buran vehicle, once expected to become the Russian 'Shuttle'. The RKA is headed by Yuri Koptev (featured in the picture), who has a role not unlike that of NASA's administrator.

The web page, http://liftoff.msfc.nasa.gov/rsa/r sa.html includes background information on the history, programs, administration and launch control of RKA. The Military Space Forces (VKS) is the military counterpart of the RKA and controls Russia's Plesetsk Cosmodrome launch facility. RKA and VKS share control of the Baikonur Cosmodrome. A link on the web, http://liftoff.msfc.nasa.gov/hom e/liftoffnpi.html is provided to collections of images of Russian space vehicles, some of which I have included here - courtesy of NASA/RKA

BURAN - the Russian 'Shuttle'

Funding for the BURAN project was cut after the first flight, and officially cancelled in 1993. The second orbiter, *Ptichka* ('Little Bird' in Russian) was originally scheduled for completion in 1990, and the third was due in 1992. Neither was finished. The partially completed shuttles were dismantled at their production site. The manufacturing plant is to be converted for production of buses, syringes, and nappies.

Shuttle Launch Schedule

The first flight of 1997 is the fifth in the series of link-ups with the orbiting MIR space station, taking another module. The February flight is the second Hubble telescope servicing mission.

STS-81 (*Atlantis*) launch date 12 January into a 51.6° inclination orbit for the 5th MIR link-up.

STS-82 (*Discovery*) launch date 13 February into a 28.45° inclination orbit for servicing the HST.

A comprehensive listing of all Shuttle flights and payloads, together with associated information is available from me as the 'Shuttle pack'. Please include a secured £1 and stamped s.a.e. for the A4 booklet. If you are writing from outside the UK, please provide IRCs (international reply coupons) to the correct value.



Fig.3: NOAA-14 visible-light 8 June

Kepler Elements - MIR and Shuttle

- 1 For a print-out of the latest WXSAT elements, MIR, and the Shuttle (if in orbit), send a stamped addressed envelope and secured 20p coin. Transmission frequencies are given for operating satellites. This data originates from NASA. I send Kepler elements by return-of-post.
- 2 I also send monthly Kepler print-outs to many people. To join the list please send a 'subscription' of £1 (secured, plus four selfaddressed, stamped envelopes) for four editions. Non-UK requests should include IRCs instead.
- You can have the data as a computer disk file containing recent elements for the WXSATs, and a large file holding elements for thousands of satellites. A print-out is included, identifying NASA catalogue numbers (for the WXSATs, Amateur Radio satellites, and others of general interest), ideal for automatic updating of your tracking software. Please enclose 50p with your PC-formatted disk and stamped envelope.



Fig.8: Russian Space Agency

Timestep

PROsat II is used by most leading Weather Satellite enthusiasts. They have come to rely on the vastly superior features of PROsat II. Features such as 1,000 frame full screen full colour animate, 3D, direct temperature readout. latitude-longitude overlays and country outlines from NOAA, and Windows export make Timestep products preferred by most serious users. All satellites are catered for including the awkward Japanese GMS and the very infrequent Soviet Okean series. All current SVGA cards are supported. NOAA images contain full resolution visible and infrared data in a stunning 2.4Mb file!

If you really are serious about Weather Satellites, phone or write us now for a colour catalogue and find out why the world's experts including Arthur C. Clarke use and recommend our equipment.

Timestep



PO Box 2001 Newmarket CB8 8QA Tel: 01440 820040 Fax: 01440 820281

Advanced Weather Satellite users will by now have read about our new TRACK II prediction software. Full screen colour graphics and 6 simultaneous satellites are just some of the amazing features. For the ultimate in detail we offer HRPT digital systems with five 1.1km ground sensors, towns and rivers are clearly visible. For everyday use we also have the PDUS digital Meteosat system that takes 2.5km data every 30 minutes. Timestep PDUS colour animate is used several times a day by Anglia Television because of its very high resolution combined with spectacular colour. Forecasters will appreciate temperature calibrated 30 minute interval images.

A full range of separate Antennas, Preamplifiers, Cables, Receivers and accessories are held in stock.

England

Special offers for 1997



Shortwave Eavesdropper CD-ROM

A huge step forward in the accessibility of shortwave utility information has been made with the Shortwave Eavesdropper CD-ROM. It gives instant access to well over 32,000

frequencies and 42,000 callsigns listing military, tactical, ships - naval and merchant, embassies, aeronautical, press agencies, weather stations and countless more. In-depth country by country information containing QSL addresses, schedules, examples of traffic, and maps, DX Edge are also included.

Price: £25.60 NOW ONLY £19.50 including UK post and airmail worldwide.

Directory

The UK Scanning Directory

5th Edition

Now with FREE full colour bandplan worth £6

Thousands of Spot Frequencies listed in over 500 pages covering 25MHz to 1.8GHz its comprehensive coverage and detail will continue to amaze readers with its explicit listings of Civil and Military Aviation, Maritime, Army,

Navy, DSS snoopers, police and their helicopters, Eye-in-Sky-Links, Bailiffs, Prisons, Motor Racing, Outside Broadcasting, courier services and a vast amount more. Price £18.50 plus £1 UK postage.

Intercepting Numbers Stations£	29.95 Weather Reports from Radio£6.00
Scanner Busters 2	7.00 Eavesdropping on British Military£18.75
Fax & RTTY Weather Reports£	28.95 Scanning the Maritime Bands£9.50
Prices include IIV hast One	errans bost entro. Allow 14 days deline.



Ask for FREE catalogue of all books.



INTERPRODUCTS (P27)

8 Abbot Street, Perth PH2 0EB, Scotland Tel & Fax: 01738 441199

If space is tight get an Active Antenna from Datong Electronics.

If your garden is a bit like this advert, lacking in space, then you're probably not able to erect the best antennas for the H.F. bands. Or maybe you don't want to advertise the fact that you have expensive equipment in your house.

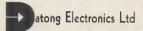
The AD270 and AD370 Active Receiving Antennas from Datong Electronics offer an ideal solution to your problems. Offering compact size they have a frequency coverage of 200kHz to well over 30MHz. Their performance is comparable to a full size dipole, without the disadvantage of being tuned to a specific frequency.

The use of dipoles in the AD270/370 design elminates any noise that is picked up by the coaxial cable, unlike a mono-pole antenna. A switchable pre-amplifier enables an extra 12dB of gain to be added if required.

The AD270 is for indoor use while the AD370 is designed to withstand the British weather.

At a cost of £70.44 for the AD270 and £93.94 for the AD370 they offer excellent value for money. The price also includes a Power Supply, VAT and Postage.

For Converters, Filters and Active Antennas call now for a catalogue and information.



Clayton Wood Close, West Park, Leeds. LS16 6QE Tel: 0113-274 4822 Fax: 0113-274 2872

Decode

All the Data Modes

RTTY Tune-up

One of the common problems that arrive on my desk is that of how to get started with RTTY. Whilst many are able to load and run programs like HAMCOMM the problem comes when they try to find a suitable station to monitor. If you don't know what RTTY sounds like or how to set the variables like speed, shift, polarity, etc. it's not surprising new listeners have problems getting started. I've tackled similar problems before, but I think a new approach may be helpful.

One of the fundamentals is finding a real RTTY station to monitor. Tuning around the h.f. bands you can find a host of whirs and warbles that really sound like convincing RTTY signals even to the trained ear so what chance does the new listener stand? To help with this, I've included an extract from the Day Watson Beginners Frequency List in this month's Decode. This list concentrates on RTTY stations, but lists them by time of day rather than just by frequency. This is done specifically to make life easier - all you do is check the time of day and then move directly to the appropriate part of the list.

Before you start trying to decode signals it's a good idea to tune around some of these frequencies so you can get used to the sounds of a RTTY signal. With this buttoned-up you next need to run your decoder, set it to RTTY or Baudot and set the basic parameters to match those of the signal you're trying to receive. These are all listed in the Beginners list using the format speed/polarity/shift where the speed is in baud, polarity is normal or reversed and the shift is in Hz. Whilst I can accurately state the speed and shift the polarity is slightly different and depends somewhat on your listening set-up. However, you should find the list is correct in most cases if you tune with your receiver set to upper

Next step is to familiarise yourself with your decoder's tuning display as this is the main tool used to get the tuning spot-on. If you're using HAMCOMM you have several options available. The latest version (3.1) has a handy tuning indicator that sits on the left-hand edge of the screen. In this case you need to adjust the tuning so that the bars that represent your signal straddle the two on-screen markers. A more accurate alternative is to use

HAMCOMM's Spectrum display, To select this press 'Alt M' then 'P' and you will be presented with a display showing a horizontal line with two vertical lines. The trick here is to alter the receiver's tuning so that the broad humps that correspond to the RTTY signal align with the two vertical lines. It may sound complicated but if you get the screen up whilst reading this it really will make sense!

Once this exercise is complete, just press 'Alt F4' to return to the main receive screen. If you're still not receiving some form of intelligible information, go to the Keying menu and alter the polarity from normal to reverse or vice versa. If you still not receiving the signal check all the settings once again to find where you've gone wrong.

On Target AKD Style

The Target HF-3 receiver has caused quite a stir since its introduction last year. The prime attraction is obviously price as where else can you get your hands on a communications receiver for just £159? The big question for 'Decode' readers must be how good is it for utility decoding? I recently had an opportunity to get my hands on a current model and put it through its paces so I thought you might be interested in the results. The Target has a number of fairly obvious advantages over the Japanese portables that form its main price competition.

For a start it looks like a communications receiver, has a proper well balanced tuning knob and a decent frequency readout. But it doesn't end there as the Target has been specifically designed to be a communications receiver by making best use of today's modern components. One of the first techniques you will need to acquire is a mastery of the tuning control. As the Target doesn't have any direct frequency entry facilities you have to make all changes with this knob. This potentially laborious process has been simplified with four automatically selected tuning rates that are linked to the rate at which you spin the knob. This proved to be very effective and, with a little practice, I was zooming effortlessly around the bands.

So what about utilities? The tuning steps available from the main tuning knob are set at 1kHz which would normally be far too coarse for utility work. However, the solution is to be found in the clarifier which has a range of ±800Hz from the main tuning

frequency. This enables interpolation between the 1kHz steps and effectively provides continuous coverage from 30kHz right through to 30MHz. Next comes the frequency stability which has to be very good to support the reception of FAX images.

The long term stability proved to be very good indeed and well up to the required standard for general FAX reception. I used the Target to receive FAX images continuously from Bracknell (GFE25) on 2.6185MHz without problem. The Target did suffer a degree of synthesiser wobble that sounds most unpleasant when listening to a steady carrier but has a very marginal effect on the quality of basic FAX and RTTY signals. This may prove to be a more serious problem if you're into some of the sophisticated narrow band modes but, if you can afford the expensive decoders, you're unlikely to even consider the humble Target receiver!

The other area of the Target's performance you need to be aware of is its r.f. screening. As most utility listeners use computer based decoding systems you may find the Target susceptible to direct pick-up of interference as the case is unscreened. The solution could be as simple as making sure the receiver's not right next to the computer or maybe providing some addition screening outside the case - take care not to block any ventilation holes. One of the cost compromises of the Target is the omission of any form of line or other fixed level audio output. Other than the internal speaker, the only output is the external speaker socket on the rear panel.

I was pleased to see that this has now been modified to reference it to ground rather than the positive rail! To connect your decoder and still be able to monitor the signal you will need to buy yourself an external speaker and a 3.5mm 'Y' connector. These are readily available from most hi-fi shops or component suppliers so shouldn't present a problem.

So what's the conclusion? The Target is certainly okay for most general utility work and is a very worthy competitor for the Japanese super portables. Despite the obvious similarities it doesn't compare with the Lowe HF-150 - but then neither does the price.

Yet More T2FD

Yes, the saga continues! My mentioning this antenna a few months ago has certainly aroused considerable interest. This is not surprising really as most listeners appear to use some form of random wire and the T2FD offers a useful advantage for those that have sufficient room. If you missed my original feature, the main advantages of the T2FD are wide bandwidth and lower noise. The latest information comes from George Talbot who's based in Bryanston, South Africa. He has recently bought himself a Barker & Williamson model BWD1.8-30 broadband folded dipole, i.e. T2FD.

This is a full blown commercial antenna system that's rated for operation between 1.8 and 30MHz and can be used for transmission as well as reception - mind you the price in the US is nearly \$200. If you are into transmitting, this antenna could be ideal as it's all weather rated for 1-2kW p.e.p. The overall length is just 27.4m and it's available in two versions using either hard drawn copper or stranded stainless steel wire. Other than the fact that it's ready built, the main difference between this antenna and the home made version I've described rests in the balun and balancing networks. It's careful design in these areas that extends the bandwidth and maintains the s.w.r. at less than 2:1 over the 2 to 28MHz range. If you'd like more information Barker & Williamson can be found at 10 Canal Street, Bristol PA 19007 USA. The 'phone number is: 001 215 788-5581.

Readers Special Offers

The FactPacks and Frequency Lists remain temporarily withdrawn, but watch this space for a revised service. Looking on the bright side, I do still have the special offer with the Public Domain and Shareware Library (PDSL). They have put together a library set of all five disks for just £12.00, all inclusive. Using PDSL also makes ordering simpler as they accept all the usual credit cards so you can order by phone so you don't even have to write a letter. So in future please direct all requests for this disk set to PDSL, Winscombe House, Beacon Road, Crowborough, Sussex TN6 1UL, Tel: (01892) 663298 and request library volume: H008739abcde. IBM PC Software (1.44Mb disks): Disk A - JVFAX 7.0, HAMCOMM 3.1 and WXFAX 3.2. Disk B - DSP Starter plus Texas device selection software. Disk C NuMorse 1.3 Disk D - UltraPak 4.0. Disk E - Mscan 1.3 and 2.0.

				s' Frequency l	List	
Time 0630-0800	Station Name	Туре	Mode	Params	Frequencies (MHz)	Notes
9630 9700	MFA Belgrade MFA Warsaw_	(DP)	RTTY	75/R/400	5.312, 7.808, 9.046	Serb occ English.
800-0900			RTTY	75/R/250	5.923, 8.154, 9.153	_Polish
	Bracknell Met Moscow Met	[MR]	RTTY	50/N/400 50/N/999	4.489_10.5513 7.685_11.450_13.530	Regional met.
0845	TANJUG Belgrade	[PR]	RTTY	50/N/400	11.604, 12.2125, 13.440	Regional met. English press.
0900-1000	Hamburg Met	[MR]	RTTY	_50/N/400	4.583, 7.646, 11.638	WX (Germ).
	Bracknell Met _TANJUG Belgrade	MRI	RTTY	50/N/400	4.489, 10.5513	Regional met.
	MENA Cairo	(PR)	RTTY	50/N/400 75/N/470	11.604, 12. 2 125 13.440 15.935	English press. Eng/Fr press.
0900 0930	ROMPRES Buchrst Portishead R.	[PR]	RTTY	50/N/500	9 797	English press.
1000 <u>-11</u> 00	Porusneau n.	[MM]	FEC	100/N/170	4.211, 6.315, 8.417	Atlantic WX.
	Bracknell Met TANJUG Beigrade	[MR]	RTTY	50/N/400	4.489, 10.5513	Regional met.
	Santa Maria Air	[AE]	RTTY	50/ N/40 0 50/R/800	11,604, 12.2125, 13.440 9.994	English press. Air traffic.
1000	MENA Cairo MAP Rabat	[PR]	RTTY	75/N/400	15.935	Eng/Fr press.
000	MTI Budapest	[PR]	RITY	50/N/425 50/R/425	7.8424, 14.760, 15.6549 9,114	French press. English press,
1000 1100-1200	ROMPRES Buchrst	[PR]	RTTY	50/R/500	9.797	French press.
	Bracknell Met	[MR]	RTTY	50/N/400	4.489, 10.5513	Regional met.
	MENA Cairo	IPRI [PR]	RTTY	50/N/400 75/N/470	11.604_12.2125, 13.440 15.935	English press.
100	TANJUG Belgrade	[PR]	RTTY	50/N/400	15.705	Eng/Fr press. French press.
100	JANATripoli ROMPRES Buchrst	[PR]	RTTY	50/R/400	15.462	French press.
100	AA Ankara	[PR]	RTTY	50/N/400 50/N/800	12.110 18.040	English press, Turk/Eng/Fr NX.
100 130	XINHUABeijing XINHUA Beijing	IPR)	RTTY	50/N/800 75/N/400 50/N/425	14.367, 16.136	English press.
200-1300Ω					17.443	French press.
	Bracknell Met TANJUG Belorade	[MR]	RTTY	50/N/400	4.489, 10.5513	Regional met.
	Santa Maria Air	[AE]	RTIY	50/N/400 50/R/800	11.604, 12,2125, 13.440 9.994	English press. Air traffic.
200	MENA Cairo XINHUA Beijing	[PR]	RTTY	75/N/500	15.935	Eng/Fr press.
200	AA Ankara	[PR]	RTTY	75/N/400 50/N/950	14.367, 16.136 18.040	English press. Turk/Eng/Fr NX.
200 20 0	Hamburg Met	[MR]	RTTY	50/N/400	4.583, 7.646, 11.638	Stormwng Ger/Eng.
240	MAP Rabat Chatham R	[PR] [MM]	RTTY	50/N/425 100/N/170	14.760 15.654 9 19.1711 16.817	English press.
300-1400	Bracknell Met	[MR]				
	TANJUG Belgrade	[PR]	RTTY	50/N/400 .50/N/400	4.489 10.5513 11,604 12.2125 13.440	Regional met. English press.
	MENA Cairo Dakar Met	[PR]	RTTY	75/N/470	15.935	Eng/Fr press.
300	MAP Rabat	[MR]	RTTY	50/R/400 50/N/425	19.7475 14.760, 15.6549, 19.1711	Met traffic. English press.
400-1500	Descript Man					
	Bracknell Met TANJUG Belgrade	[MR]	RTTY	50/N/400 50/N/400	4.489, 10.5513 11.604, 12.2125, 13.440	Regional met. English press.
	Santa Maria Air	[AE]	RTTY	50/R/810	9.994	Air traffic.
	Nairobi Air MENA Cairo	[PR]	RTTY	50/R/170 75/N/500	13.3665 15.935	Air traffic.
420	Dakar Met	[MR]	RTTY	50/R/400	19.7475	Eng/Fr press Met traffic.
430 430	MFA Belgrade XINHUA Beijing	[DP]	RTTY	75/R/400 75/N/400	13.3999, 17.432, 18.055 _11.680, 12.2284	Serb occ English.
500-1600					11.000, 12.2204	English press.
	Bracknell Met TANJUG Belgrade	[MR]	BTTY	50/N/400 50/N/400	4.489, 10.5513	Regional met
	MENA Cairo	[PR]	RTTY	75/N/470	11.604, 12.2125, 13.440 15.935	English press.
500	Dakar Met XINHUA Beijing	[MR]	RTTY	50/R/400	19.7475	Met traffic.
530	MAP Rabat	[PR]	RTTY	75/N/400 50/N/400	11.680, 12.2284 7.8424, 10.6341, 15.6549	English press. French press.
600-1700	Bracknell Met	[MR]	PTTV	FOALMOO	4 400 40 5540	
	TANJUG Belgrade	[PR]	RTTY	50/N/400 50/N/400	4.489, 10.5513 11.604, 12.2125, 13.440	Regional met. English press.
	Santa Maria Air Rome Met	[AE]	RTTY	50/R/850	9.994	Air traffic.
	Dakar Met	[MR]	RTTY	50/R/850 50/R/400	5.887, 11.453 19.7475	Met traffic. Met traffic.
600	MENA Cairo MAP Rabat	(PR)	RTTY	75/N/425	5.275	Eng/Fr press.
600	JANA Tripoli	[PR]	RTTY	50/N/400 50/N/400	7.8424, 10.6341, 15.6549 14.573	English press.
630 630	ROMPRES Bohrst USCG Boston	[PR] [MM]	RTTY	50/N/500	6.972	Fr/Eng press.
630	ROMPRES Buchrst	[PR]	FEC	100/N/170 50/N/500	12.5 7 9, 16.8065 6.972	WX/Nav Warnings. Fr/English Press.
700-1800						
	Bracknell Met TANJÜG Belgrade	[MR]	RITY	50/N/400 50/N/400	4.489, 10.5513 5,240, 7.658, 7.806	Regional met.
100	Santa Maria Air	[AE]	RTTY	50/R/800 50/N/400	9.994	Air traffic.
700	TANJUG Belgrade MENA Cairo	(PR)	RTTY	50/N/400 75/N/425	12.2125 5.275	French press.
'00	MTI Budapest	(PR)	RTTY	50/R/400	9.114	English press.
700	ROMPRES Buchrst Hamburg Met	(PR)	RTTY	50/N/500 50/N/400	6.9732 4.583, 7.646	Fr/English press.
800-1900						NAVwng Ger/Eng.
	Bracknell Met_ TANJUG Belgrade	[MR] [PR]	RTTY	50/N/400 50/N/400	4 489 6.835, 10.5513	Regional met.
	Santa Maria Air	[AE]	RTTY	50/N/400 50/R/8500	5.240, 7.658, 7.806 9.994	English press. Air Traffic.
300 300	Hamburg Met Nairobi Air	[MR] [AE]	RTTY	50/N/400 50/R/250	4,583, 7.646	Strmwngs/codes.
300	ROMPRES Buchrst	[PR]	RTTY	50/H/250 50/N/500	7.423, 13.3666 6.972	Air traffic. Fr/English press.
000-2000	Bracknell Met	[MR]	RTTY	50/N/400		
	TANJUG Belgrade	(PR)	RTTY	50/N/400	4.489, 6.835, 10.5513 5.240, 7.658, 7.806	Regional met. English press.
00 00-2100	IRNA Tehran	[PR]	RTTY	50/N/400	7.959, 8.049	English press.
	Bracknell Met	[MR]	RTTY	50/N/400	4.489, 6.835	Regional met.
018	TANJUG Belgrade Niton Radio	IPRI	RTTY	50/N/400	5.240, 7.658, 7.806	English press_
)48	Cullercoats Radio	[MM] [MM]	FEC EEC	100/N/170 100/N/170	518kHz 518kHz	Wx/Nav warnings. Wx/Nav warnings.
100-2200						
	Bracknell Met TANJUG Belgrade	[MR] [PR]	RTTY	50/N/400 50/N/400	4.489, 6.835 5.240, 7.658, 7.806	Regional met.
100	Hamburg Met	[MR]	RTTY	50/N/400	4,583, 7.646	English press. Wx (Germ).
30	Portishead Radio Port Patrick Radio	[MM] [MM]	FEC FEC	100/N/170 100/N/170	4.211, 6.315 518kHz	Atlantic WX.
00-2300						Wx/Nav warnings.
	Bracknell Met TANJUG Belgrade	[MR] [PR]	RTTY	50/N/400 50/N/400	4.489, 6.835	Regional met. English press.
	CF Halifax	MRI	RTTY	75/N/600	5.240, 7.658, 7.80 4.271, 6.4964	English press. Met Traffic.
230 300-2400	Bracknell Met	(MR)	RTTY	50/N/400	4.489, 6.835	Regional met.

1997 SHORTWAVE FREQUENCY GUIDE

worldwide broadcast and utility radio stations!

484 pages · £ 23 or DM 50 (including airmail)

464 pages 1. 2.3 of DM 50 (including airmail)
Finally ... a really up-to-date handbook with the latest 1997 broadcast schedules compiled end November and available here in Europe only tendays later! Modern layout allows easy use and quick information access. User-friendly tables include 11,500 entries with all clandestine, domestic, and international broadcast stations worldwide from our 1997 Super-Frequency List on CD-ROM (see below). Another 13,800 frequencies cover all utility stations worldwide. A solid introduction to real short-wave monitoring is included as well, plus 1,160 abbreviations. The right product at the right moment for worldwide bisteners, radio amateurs and professional monitoring services alike - at a sensational low price!



1997 SUPER FREQUENCY LIST ON CD-ROM



now includes all broadcast stations worldwidel

£ 27 or DM 60 (including airmail)

11,500 entries with latest schedules of all clandestine, domestic and international broadcasters on shortwave, compiled by top expert Michiel Schaay from the Netherlands - now available as a standard. ddp file for open access! 13,800 special frequencies from our international bestseller 1997 Utillty Radio Guide (see below). 1160 abbreviations. 14,100 formerly active frequencies. All on one CD-ROM for PCs with Windows® or Windows95®. You can search for specific frequencies, countries, stations, languages, call signs, and times, and browse through all that data within milliseconds. It can't get faster than this!

1997 GUIDE TO UTILITY RADIO STATIONS

includes latest Red Cross and UNO frequencies!

588 pages · £ 36 or DM 80 (including airmail)

588 pages · £ 36 or DM 80 (including airmail)

The international reference book for the really fascinating radio services on SW: aero, diplo, maritime, meteo, military, police, press, and telecom. The conflicts on the Balkan and in Africa and Asia are perfectly covered. 13,800 up-to-date frequencies from 0 to 30 MHz are listed, including the very latest frequencies used now during the sunspot minimum. We are the world leader in advanced teleprinter systems monitoring and decoding! This unique reference book lists just everything: abbreviations, addresses, call signs, codes, explanations, frequency band plans, meteofax and NAVTEX and press schedules, modulation types, all Q and Z codes, and much more. Thus, it is the ideal companion to the publications above for the *special* stations on shortwave!



Special package price: CD-ROM + SW Frequency Guide = £ 45. More package deals available. Plus: Internet Radio Guide = £ 23. Worldwide Weatherfax Services = £ 27. Double CD Recording of Modulation Types = £ 45. (cassette £ 27). Radio Data Code Manual = £ 32. Sample pages and colour screenshots can be viewed on our superb Internet World Wide Web site (see below). We have published our international radio books for 28 years. Payment can be made by cheque or credit card - we accept American Express, Eurocard, Mastercard and Visa. Dealer discount rates on request. Please ask for our free catalogue with recommendations from all over the world! ⑤

Klingenfuss Publications · Hagenloher Str. 14 · D-72070 Tuebingen · Germany Fax 0049 7071 600849 · Phone 0049 7071 62830 · E-Mail 101550.514@compuserve.c Internet http://ourworld.compuserve.com/homepages/Klingenfuss/

NEW INTRODUCING . . . WIN SCANCAT GOLD for Windows

Since 1989, The Recognized Leader in Computer Control



Once you use SCANCAT with YOUR radio, you'll NEVER use your radio again WITHOUT SCANCATI

SCANCAT supports almost ALL computer controlled radios by: AOR, DRAKE, KENWOOD, ICOM, YAESU and JRC (NRD) Including AR-8000/2700/PRO-2005/6/35/42 (with OS456/535), Lowe HF-150, and Watkins-Johnson HF-1000.

SCANCAT - GOLD FEATURES -

- Link up to 100 frequency disk files.
- D-BASE IMPORT w/DUPLICATE filters.
 Scan HF & VHF Icom's simultaneously.
- . PRINT to ANY printer, or disk file.
- Automatic BIRDIE LOCKOUT.

- Link up to 100 search banks.
 IMPORT virtually any database.
 Search by CTCSS & DCS TONES with PRO2005.6/2035 (& ICOM/DC440).
- MULTIPLE search filters

- your receiver
- All the features you EXPECT from a true Windows application such as:

 NO MORE CONVERSIONI DIRECT scanning of most DBASE, FOXPRO, ACCESS, BTRIEVE your mouse over our Slide-Tuner Exclusive 'SLIDE RULE' tuner. Click or 'skate' your mouse over our Slide-Tuner to change frequencies effortlessly! OR use our graphical
- files WITHOUT "importing".

 UNIQUE database management system with moveable SPLIT columns for easy viewing.

 VERSATILE "Functional" spectrum analysis.

 Simply "mouse over' to read frequency of spectrum location. "CLICK" to immediately tune

→SCANCAT is not copy protected - use on as many computers as you need** Requires windows 3.1 or greater - 8 meg ram - 4 meg harddrive space - (dos version requires a 640K MS DOS computer), RS-232C serial port. Manufacturer's interface not included

.....\$99.95 + s&h FOR WINDOWS ...

SCANCAT GOLD\$94.95 + s&h FOR DOS

from any version

UPGRADE TO GOLD\$29.95

Shipping & Handling \$5.00 USA \$7.50 FOREIGN

INTERNET WEB ADDRESS - http://www.scancat.com WEB E-MAIL - scancat@scancat.com

COMPUTER AIDED TECHNOLOGIES

P.O. Box 18285 Shreveport, LA 71138 (318) 636-1234 (24 hrs) FAX (318) 686-0449 (24 hrs)

Also available in the UK from your favorite dealer inc. LOWE ELEC. & JAVIATION

Attention Radio Dealers!

Would you like to stock our best selling titles like the World Radio TV Handbook & Passport to World Band Radio? If the answer's yes then telephone Michael Hurst in the PW Book Store on (01202) 659930 for the best quantity discounts.

DEMODULATORS FOR JVFAX HAMCOMM PKTMON12 DL4SAW SSTV & POCSAG

THE ORIGINAL RECEIVE ONLY with 25 way 'D' type £16.99 POCSAG RECEIVE version (as above, with variable hysteresis) £19.99 TRANSMIT version (Pocsag Rx + Fax/SSTV/HamComm Tx) £24.99 25 to 9 way Adaptor £3.00. Shareware on 3.5" HD Disks JVFAX7 + HAMCOMM3.1 + PKTMON12 + POCSAG (PD2.03) £2.50 DL4SAW SSTV £2.50 (Minimum 386 + VESA - REVIEWED PW JAN '97)

REGISTERED VERSIONS OF SOFTWARE

DL4SAW SSTV £34.99 HamComm3.1 £19.99 POCSAG £19.99 All prices UK/Eire inc VAT + P&P. For non-EU deduct 17.5% VAT All products (except software) carry a full money back guarantee. Minimum Credit Card order £15.00 Outside British Isles add £2.00

Pervisell Ltd, 8 Temple End, High Wycombe, Bucks. HP13 5DR Tel: (01494) 443033 Fax: (01494) 448236 http://www.pervisell.com e-mail ham@pervisell.com









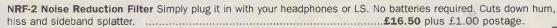






Is nOi*!**Se a problem?

THEN TRY ONE OF THESE!



CT400 Long - Wire Coupling Transformer (Sometimes known as a "Magnetic Balun"). Use your wire antenna with a screened down leadONLY £6.75 plus £1.00 postage

TU3 Antenna tuning unit. A very versatile ATU with a special mode switch. Quality aluminium case. £54 plus £4.00 postage. Low frequency version (below 500kHz). Only £64 plus £4.00 postage.

SEND SSAE FOR BROCHURE OF OUR COMPLETE RANGE

(Callers by appointment only)



LAKE ELECTRONICS, DEPT SW, 7 Middleton Close, Nuthall, Nottingham NG16 1BX 0115 - 938 2509 - E-mail 100775.730@compuserve.com



ShackWare

here's no doubt that the dark winter evenings serve only to deepen our interest in trawling the ether for the distant and unusual, and what does a deepening interesting equate to (for SWM columnists at least)? Problems, requests and queries! So, without further ado, let's press on to this quarter's bulging mail bag...

Reader Mail

First up is **J. F. Nichols** of Birchwood, Lincoln who has acquired an Atari 130XE complete with "...tape drive, joystick and about ten games". Mr Nichols's comprehensive shack consists of a Yaesu FRG-100, Realistic PRO2006 and an MVT-7100 and he wants to know if there's anything useful he can do with the Atari such as "...keep an inventory of frequencies and connect my receivers to decode the data modes?"

The answer, of course, is an emphatic yes, though you'll need to get hold of a disk drive before the machine can really be put to work. Fortunately, drives are cheap and relatively plentiful. Several models are available though you're likely to encounter just two: the 810, a single-sided breeze block of a drive offering 90Kb (!) of data storage or the later 1050, an altogether smaller and more stylish device offering enhanced data capabilities of 130Kb.

Several commercial outlets cater to the Atari 8-bits and principal among them is Micro Discount at 265 Chester Road, Streetly, West Midlands B74 3EA. Tel: 0121-353 5730. Alternatively, there's always the good old boot sale which is where virtually all of my stuff comes from. Pay no more than around a fiver for a drive at a boot sale, and between £15 and £25 for a reconditioned drive from Micro Discount (depending upon model).

And when you've sourced a drive, write again with a formatted 5.25in disk and I'll provide you with software for FAX and c.w. decoding as I did for **Mick Bolstridge** of Ilkeston, Derbyshire who has several Atari Classics and a Yaesu FRG-100.

The other half of my pair of Apple Mac enquiries makes his appearance this quarter. Mr T.

Stalker GM7TZU has a llcx and a yen for "radio-related software – could you point me in the right direction?". Hopefully Mr Stalker is now enjoying the copy of WEFAX decode software RadFax I sent him.

York's **T. G. James** rallied to my plea for help with a source of Spectrum spares and writes "... the following companies may be of use. Trading Post, Victoria Road, Shifnal, Shropshire. Tel: (01952) 462135. Another source is Brympton Cottage, Brunswick Road, Worthing, Sussex (send an A5 s.a.e for lists) or alternatively, subscribe to 8BIT, the mag for 8-bit computer users. Details from Brian Watson, 39 High Street, Suttonin-the-Isle, Ely, Cambs CB6 2RA. Tel: (01353) 77006". Thanks for that, Mr James.

Brian Watson did in fact make contact too, with a description of 8BIT magazine. Unfortunately, he didn't send me a copy (hint!) so I can't tell you what it's like, though it's always a good idea to support effort like this because it benefits everyone.

Fax on a Spectrum

From Leicester, **Andy Hall**, writes with compliments for ShackWare (which modesty forbids me from publishing here!) and says that he likes "the idea of a column which covers older computers rather than the £1500-plus PCs". Andy has recently acquired a Spectrum +2 for £2 at a boot sale which he's now using with the RAMS IV software for RTTY, Morse and SSTV. Andy wants to have a go at FAX and wonders what's available.

Well, I use Technical Software's excellent FAX and APT package which, uniquely I think, uses the Spectrum for the actual decode but a printer for the display, thereby sidestepping the Spectrum's limited screen resolution and making full use of the dots-per-inch quotient of the average Epson. This means that full resolution is possible along with a reasonable stab at reproducing greyscales. The software responds to sync tones and will start and stop automatically with a reasonable success rate after each FAX, and there's an on-screen tuning aid which helps enormously with setting-up. All in all, a super piece of software and the only surprise is that it's not still available commercially - why pay possibly hundreds when you can pay a few tens and get the computer, too!

Ah well, just a thought. Technical Software is no longer in the amateur radio software business, but the FAX software is certainly available second-hand, which is how I acquired mine. And if you're out there, Technical Software people, thanks for a great package!

This quarter I've had several queries from readers with STs of one sort or another, but I'm afraid I've had to disappoint them all. There certainly is software out there, some of it available from public domain

outlets (such as Goodman PDL at 16 Conrad Close, Meir Hay Estate, Longton, Stoke-on-Trent ST3 1SW. Tel: (01782) 335650), but tracking it down is proving difficult and finding the interfaces it was originally intended to work with even harder!

I did once see what looked like an excellent FAX program (which I believe required no special interface) sent in by a correspondent to Mike Richards's ,Decode, column but what became of it, I don't know (and if anyone does, write and tell me so I can share the good news!). There's also a public domain APT decode program for use with the Maplin satellite receiver and decoder which I can pass on to anyone who has the required combination of hardware who sends me a blank disk.

So for **Matt Currie**, **Peter Lee** et al sorry, but I'll keep trying and when I find something, you'll be the first to know.

Finally, a tale of woe. **Keith Cope** of Dudley in the West
Midlands says that "...I got the radio
bug just over 12 months ago,
starting with a Sangean ATS-803A
and have now moved to a NRD-535
connected to 70 feet (21m) of wire. I
also bought an MCL1100 data
decoder to resolve RTTY and c.w.
signals."

Sounds reasonable but Mr Cope

has problems...
"Having spent many hours
tuning around the bands I have
logged only four frequencies. I have
a pocket guide to RTTY and FAX but
it's not just a matter of putting in a
frequency and away you go. The
RTTY and c.w. signals I'm picking-up
make no sense as they all seem to be
coded."

All of which just go to show that, working by yourself, it's often very difficult to bring the necessary factors together in order to resolve a data mode – even the so–called 'easy' ones!

On the whole the data modes are transmitted using single side-band which means that you have to tune your receiver to a frequency around 2Hz lower than the published frequency for upper side-band transmissions and 2Hz higher than that published for lower side-band. With a receiver which reinserts the carrier you enter say, the u.s.b. frequency minus a couple of hertz and then fine tune, but with a b.f.o.-based receiver such as the Sangean, you enter the frequency and twirl the b.f.o. control very slowly until the signal is resolved.

With the correct tuning however, your problems are just beginning. RTTY is transmitted in a variety of speeds, shifts and polarities and

these three things alone can leave you struggling for hours. Get just one factor wrong and the result is pages and pages of scrolling text which looks for all the world like it has been encoded by the combined forces of the world's secret services! Morse code (c.w.) is easier, but Morse keyers have a shorthand all their own which, even if you resolve the signal correctly, could still be unintelligible for the uninitiated.

Therefore, Keith, I'd suggest you need a couple of 'tools' to help you to successful decoding: a good beginner's frequency list showing speed, shift and polarity such as that compiled by Day Watson, (a portion of which is included in Mike Richards' 'Decode' column this month - KN), and a good text introducing ham radio with a potted listing of Morse shorthand. Those published by Bernard Babani and available from bookshops everywhere are exceptionally cheap and very well written.

Perhaps the best advice though, is to watch someone who has experience resolving data modes (either a friend, a local club's public evening or one of the demonstrations given at radio rallies), because seeing it done properly will certainly help solve many of your problems.

Finally, remember that everyone has difficulty from time to time. I have problems tracking down maritime beacons for example, yet a regular contributor to the *SWM's* quarterly 'beacons' column, **Ross Workman** who also lives very close to me in Shoreham and uses identical equipment, seems to manage just fine!

Late News

Anyone who's about to contact the LACE Atari enthusiast's club featured in the last 'Shackware' should wait until the next instalment, when I will have located a contact address for TWAUG (Tyne and Wear Atari User Group) instead. After more than a decade serving Atari-owning enthusiasts LACE, unfortunately, is about to close down.

And Finally...

That's it for this quarter. With so many letters, I simply didn't have space for the Quarterly Computer Cameo (which will return in the next Shackware), or the review of the German decode program I've recently discovered. Watch this space. And until next quarter, good listening.



HIGH QUALITY ACCESSORIES FOR SCANNING, MONITOR RECEIVERS

PSU-101A Mk5

1. JIM PSU-101A Mk5. UK manufactured regulated 230V AC power supply with ADJUSTABLE radio base holder. combined. For use with most pocket scanners. (Please state radio type). 2 DC output sockets, one for radio the other for accessories. 12 volt DC output. A 9 volt output version for Tandy, Comtel, Netset etc available. (PSU -101ATA). PRICE £34.95. CE Approved

2. JIM PSU-101AC Mk5. As above but includes 12' fitted 50ohm coaxial cable assembly with BNC plug and socket for base antenna connection. PRICE £36.95.

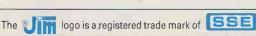
3. JIM BH-A3A. Universal base holder. With ADJUSTABLE radio base holder, combined. Convenient, safe support of radio. Adjustable front stop. Heavy duty chromed base. TWO models "If you don't need the cable why pay for it". PRICE ONLY £13.95.

4. JIM BH-A3AC. As above includes 12" fitted 50ohm coaxial cable assembly with professional BNC plugs and sockets for base antenna connection TNC type plug available on request. Ideal RX and TX up to 4GHz. PRICE ONLY £17.95.

Payment by postal order or cheque. Price includes postage (UK). Other high quality products available: Car Holder, S Meter, Notch Filter, Flexi Antenna & Wire Antenna. For further information on SSE products, send A4 SAE to:

Solid State Electronics (UK)

6 The Orchard, Bassett Green Village, Southampton SO16 3NA Tel: (01703) 769598





26 Clarendon Court • Winwick Quay Warrington • WA2 8QP

Tel: (01925) 573118 Fax: (01925) 812117

SYNOPTIC DECODER

The easy way to translate the five figure code groups from meteo weather stations around the world into plain English. Messages can be displayed on



£99.50

home PC, dumb terminal or printed using a serial printer. Write or ring today for more information with example

For years the Microreader has been one of the most successful and widely used decoders in Britain. With the Microreader you don't need computers, monitors or any special equipment simply plug into your speaker socket



MKII (V4.2) MICROREADER £199.50

and turn on. Please call or write for more information as space limits a full description.

> Computer Terminal Program £10.00 Upgrade old MkII Microreader £20.00 ALL PRODUCTS GUARANTEED FOR 2 YEARS & PRICE INC. VAT & DEL P&P

UPGRADES £20.00 TERMINAL PROG £10.00

As recommended for

Low Noise Antenna

Antenna isolated from feeder. 20dB noise reduction compared to other Baluns.

Removes mains noise from feeder by up to 40dB. Choice of S0239 or BNC connectors on all of our products.

Large SAE for full details of our range of HF & VHF signal splitters and combiners, Antenna Switches etc.





ВН-АЗА

Shenzi-Simba VISA Tel & Fax 01325 374229

PO BOX 35 RICHMOND N. YORKS DL11 7YX

REALISTIC SCANNER SPECIALISTS *

		- J C	AIVIVE D.	LCIAL	
	LIST PRICE	OUR PRICE	L	IST PRICE	OUR PRICE
PRO-26	£299.99	£199.99	PRO-62	£229.99	£129.99
PRO-27	£99.99	£49.99	PRO-63	£149.99	£139.99
PRO-28	£99.99	£89.99	PRO-2014	£149.99 Fr	ree directory
PRO-29	£189.99	Free nicads	PRO-2039	£219.99	£149.99
PRO-50	£109.99	£59.99	PRO-2042	£359.99	£329.99
PRO-60	£219.99	£199.99	PRO-2045	£249.99 Fr	ee directory
PRO-70	£109.99	Free nicads	DX-394	£349.99	£199.99
Plus £5 pos	t and packing.	WE ARE N	EVER KNOW	NGLY UN	DERSOLD





Link Electronics GEYTE GOCYZ 216 Lincoln Road, Millfield, Peterborough PE1 2NE Tel (01733) 345731 Fax (01733) 346770

PHOTAVIA PRESS — "AIRWAVES 96" — PHOTAVIA PRESS

THE THIRD EDITION OF THE UK'S MOST COMPREHENSIVE AND UP TO DATE HF / VHF / UHF AVIATION FREQUENCY DIRECTORY

HF / VHF / UHF AVIATION FREQUENCY DIRECTORY
FULLY UPDATED - EXPANDED BY 12 PAGES - THE LATEST CIVIL
AND MILITARY ARBAND FREQUENCIES - 45 SIZE - WIRE SPIRAL
BOUND - SUPPLIED WITH AN UPDATE SHEET OF THE LATEST INFO
TOWER - APPROACH - RADAR - GROUND - VOLMET - ATIS - IR TO AIR
SQUADRON OPS - RADIGS - CLEARANCES - AIR REFUELLING - STOUS
ARLINE OPERATIONS - LIKADGE / AIR DEFENCE RADAR - AEROBATIC TEAMS
GROUND OPERATIONS - AIS - SSR SQUAWN CODES - SEARCH & RESCUE
RUMMAY DESIGNATIONS - AIRPIELD 4 LETTER ICAD CODES
UK AND EUROPEAN CAVIL / MILITARY AREA RADAR
MAPS OF - LIK TRANSMITTER SITES & FREQUENCIES - MILITARY TACAN ROUTES
AIR REFUELLING AREAS - UK AREA RADAR SECTORS AND FREQUENCIES
UK PRIMARY ARIWAYS AND REPORTING POINTS - UK OCEANIC ROUTES
MID PH FREQUENCIES FOR CIVIL AND MILITARY ANAITON I INDICIDING MANY AIRWAVES

EXTENSIVE WORLDWIDE HE FREQUENCES FOR CML AND MILITARY AVIATION (INCLUDING MAN) DISCRETE FREQUENCIES) - MAJOR WORLD HIS ROUTES - COMPANY ORS JEDOC - DOMESTIC HE RANTO - US MILITARY GLOBAL - USN - USCS - VOLUMET - SEARCH AND RESCUE - SPACE SHATTICE - ETC

UK PRICE £8 - 95 / EIRE & EEC £9 - 95 / INCLUDING P & P

THE NEW 1997 EDITION OF OUR CIVIL AND MILITARY AVIATION CALLSIGN DIRECTORY

FULLY UPDATED - OVER 2400 ADDITIONS AND AMENDMENTS - WIRE SPIRAL BOUND A5 SIZE - OVER 140 PAGES WITH OVER 7000 MILITARY & CIVIL AVIATION CALLSIGNS

OVER 5000 MILITARY CALLSIGNS - INFORMATION INCLUDES - CALLSIGN - ARCLART TYPE CODE - OPERATOR A SQUADRON - HOME BASE - GENERAL REMARKS - MILITARY INFORMATION IS LISTED BY BOTHALPHABETICAL CALLSIGN AND AIRARM OR SQUADRON ORDER - ALDMOST 2000 CIVIL CALLSIGNS FROM OVER 1TO COUNTRIES ARE LISTED BOTH ALPHABETICALLY AND ALSO BY 3 LETTER ATC PREFIX - MIRLINE OR OPERATOR COUNTRY OF ORIGIN - REGISTRATION PREFIX **PUBLISHED FEB 97**

UK PRICE £8 - 95 / EIRE & EEC £9 - 95 / INCLUDING P & P

ALEANA - AUSTRIA - BELGIUM - BELORUSGIA - BOSNIA - BULGARIA - CROATIA - CYPRUS CZECH REPUBLIC - DEMMARK - ESTONIA - FINLAND - FRANCE - GERMANY - CREECE HUINGARY - ICELAND - ITALY - LATVIA - LITHIANA - LUXEMBULINES - MALTA - MOUDOYA HERILANDS - NORYMAY - POLAND - PORTUGAL - ROMANIA - RUSSIAN FEDERATION - SLOVA SLOVENIA - BPAIN - SWEDEN - SWITZERLAND - TURKEY - UKRAINE - YUGOSLAVIA

UK PRICE £9-50 / EIRE & EEC £10-50 / INCLUDING P & P

(- NO CREDIT CARDS.) CHEQUES / EUROCHEQUES / POSTAL ORDERS / PAYABLE TO PHOTAVIA PRESS / DEPT AI - SUNRISE BREAK CHISELDON FARM - SOUTHDOWN HILL - BRIXHAM DEVON - TQ5 OAE - UK Tel: 01803 - 855599

Long, Medium and Short Waves

ost of the new receivers advertised in this magazine are complex and therefore expensive. However, even a simple receiver will enable a listener to search the broadcast bands and derive endless hours of pleasure.

Anyone starting out on this hobby should not overlook the one-valve set described by Dick Ganderton (SWM Editor) in the December issue of this magazine.

Long Wave Reports

Note: I.w. & m.w. frequencies in kHz; s.w. in MHz; Time in UTC (=GMT).

Unless otherwise stated, all logs were compiled during November.

The 10kW transmission from the Radiotelevisione Italiana (RAI) outlet at Caltanisseta, Italy on 189kHz reached the UK during some evenings. At 1941UTC on October 25 it was rated SINPO 33223 by Tony Stickells in Thornton Heath. On November 13 it was noted as 33333 at 2000 by Paul Bowery in Burnham-on-Crouch; on the 18th as 33343 at 2052 by John Eaton in Woking and SIO222 by Kenneth Buck in Edinburgh; on the 24th as 'just audible' at 2025 by Norman Thompson in Oadby; on the 29th as 13232 at 2149 by Fred Pallant in Storrington.

Medium Wave Reports

Broadcasts from some of the m.w. stations in E.Canada and E.USA were received in the UK after dark see chart. Favourable conditions were noted on the 4th by Harry Richards in Barton-on-Humber. He logged WNRB on 1510 as 24232 at 0240. WBBR in New York on 1130 was just audible. Good conditions were also noted on the 4th by Tony Stickells. The highlight for him was hearing during the four nights 4th-12th WLPZ in Portland, ME on 1440, which runs just 5kW!

November proved to be another good month for David Sayles in Doncaster - he added five stations to his growing list of DX! On the 6th he logged CJYQ on 930 as SIO333 at 2330. Most of his other entries were heard during the nights of the 4th, 10th, 11th, 12th, 13th & 18th. On the 23rd he heard WHAS in Louisville, KY on 840 at 0531; also WFAN on 660 at 0622, but reception was poor.

In anticipation of good conditions David Edwardson (Wallsend) erected a three turn wall mounted 2.5m by 2.5m loop

aimed East/West. Whilst using it during the second week of November he found that VOCM on 590 became audible around 2040. He also heard VOCM being relayed by CKGA in Gander, NF on 650 at 0630. In Derby Roy Patrick logged VOCM at 2330 but CJYQ was heard more often at 2315.

Up in Shetland John Slater (Scalloway) found the conditions favourable around 0700 on the 20th, logging CJYQ on 930 as SIO322 and VOCM on 590 as SIO222. At 0810 on the 21st WBBR on 1130 was peaking SIO433! The band was often searched before sunrise by Paul Crankshaw in Troon. On the 30th he heard for the first time WWL in New Orleans, LA on 870 at 0750. Sunrise with him was at 0815.

Over in Canada Alan Roberts (Quebec) joined a group of local DXers and spent a long weekend in St. Bernard de Lacolle, some 50km South of Montreal. Two Beverage antennas were erected, aimed at NE Europe and E.Africa. At 0335 on November 2 he logged Egyptian Radio via Santah (500kW) on 864kHz as SIO333. During the next night he heard France-Inter via Marseille (600kW) on 675, which rated SIO222 at 0105.

Some broadcasts from the Middle East and N.Africa also reached the UK after dark - see chart. Many European stations were heard before dusk. The broadcasts from RTL via Marnach on 1440 usually reach the UK via sky wave paths after dark but Harry Richards has been able to hear them all day!

A test transmission from the new ILR Valleys Radio on 1116 was rated SIO322 at 1103 by David Matthews in Llandrindod Wells. Whilst in London, Ross Lockley (Galashiels) noticed that ILR Viva 963 has adopted the name '963 Liberty'

Short Wave Reports

It seems unlikely that international broadcasters will use the 25MHz (11m) band in 1997.

Although the propagation conditions in the 21MHz (13m) band are unreliable R.Australia's broadcast to Asia via Darwin on 21.725 (Eng 0630-1100) often reaches the UK - sometimes remarkably well. It was rated 44444 at 0908 by Ron Damp in E.Worthing; 55544 at 0955 by Stan Evans in Herstmonceux and 54444 at 1130 by Tom Winzor in Plymouth.

Other broadcasters using this band include RFI via Allouis

Long Wave Chart

Freq (kHz)	Station	Country	Power (kW)	Listner
153	Bechar	Algeria	1000	D*.J*
153	Donebach DLF	Germany	500	A.B.C.D*,E*,F*,G,I,J,K*,L,M*
153	Bod	Romania	1200	AB
162	Allouis	France	2000	A,B,C,D*,E*,F*,G,I,J,K*,L
171	Nador Medi-1	Morocco	2000	A°.D°.L°
171	B'shakovo etc	Russia	1200	A*,B,E*,F*,H*,I,J*,L
171	Minsk	Belarus	1000	6
177	Dranienburg	Germany	750	A,B,C,D*,E*,G,H*,I,J*,K*,L
183	Saarlouis	Germany	2000	A.B.C,D*,E*,F,G,J,J,K*,L,M*
189	Caltanissetta	Italy	10	A*,B*,D*,J*,L*,M*
198	BBC R-4 via ?	UK	7	K.
198	Droitwich BBC	UK	500	A.C.E°,F.G.H°,I,L,M°
198	WesterglenBBC	UK	50	B
207	Munich DLF	Germany	500	A,B,C,D*,E*,G,H*,I,J,L*,M*
207	Azilal	Morocco	800	A*.G*J*.L*
207	Kiev	Ukraine	500	A°
216	Roumoules RMC	S.France	1400	A,B,C,D*,E*,F*,G,I,J,K*,L,M*
225	Raszyn Resv	Poland	?	A.B.C.D*,E*,F*,G,H*,I,J,K*,L*,M*
234	Beidweiler	Luxembourg	2000	A,B,C,D*,E*,G,H*,J,J,K*,L,N*
234	Ark'gelsk etc	Russia	500	B*
243	Kalundborg	Denmark	300	A,B,C,D*,E*,F,G,H,I,J,L
252	Tipaza	Algeria	1500	A,F°,H°,I°,J°,L°
252	Atlantic 252	S.Ireland	500	A,B,C,D*,E*,F,G,H*,I,J,K*,L,M*,N*
261	Burg(R.Ropa)	Germany	200	A,B,D*,F*,G,I,J,L
261	Taldom Moscow	Russia	2500	A*,B*,D*,E*,F*,H*,J*
270	Topoina	Czech Rep	1500	A*,B,D*,E*,F*,G,H*,I,J,K*,L*,M*
279	Ashgebat	Turkmenistan	150	A*
279	Minsk	Belarus	500	A*,B,D*,E*,F*,G*,H*,I,J*,L*,M*

Note: Entries marked * were logged during darkness. All other entries were logged during daylight or at dawn/dusk.

Liste	ners:-	
(4)	Paul	Rowe

- Paul Bowery, Burnham-on-Crouch, Kenneth Buck, Edinburgh, Martin Dale, Stockport, John Eaton, Woking.
- Ted Harris, Manchester. Sheila Hughes, Morden. Ronald Jefferies, Berkeley. Eddie McKeown, Newry.
 - George Millmore, Wootton, loW.
- Fred Pallant, Storrington
- Tom Smyth, Co.Fermanagh.
 Tony Stickells, Thornton Heath. Norman Thompson, Gadby. Thomas Williams, Truro

21.580 (Fr to Africa? 0900?-1500?) rated 45554 at 0940 by John Parry in Larnaca, Cyprus; BSKSA Saudi Arabia 21.495 (Ar [Holy Quran] to S.E.Asia 0900-1200) 34333 at 1018 by Rhoderick Illman in Oxted; BSKSA Riyadh, Saudi Arabia 21.665 (Ind to S.E.Asia 1000-1200) 35433 at 1045 by Eric Shaw in Chester; UAER, Dubai 21.605 (Eng to Eur 1030-1055) 54444 at 1047 by Chris Shorten in Norwich; UAER, Abu Dhabi 21.735 (Ar to Far East? 1100-1300) 34343 at 1125 in Scalloway; RFI via Issoudun 21.620 (Fr to E.Africa 0800-1500?) 23232 at 1210 by Robert Connolly in Kilkeel; BBC via Ascension Is 21.660 (Eng to W/E/S.Africa 1100-1700) 35333 at 1225 by Michael Griffin in Ross-on-Wye; BBC via Limassol, Cyprus 21.470 (Eng to E.Africa 1300-1700) 33333 at 1300 by Peter Pollard in Rugby; UAER, Dubai 21.605 (Eng to Eur 1330-1355) 45444 at 1330 by Eddie McKeown in Newry; REE via Noblejas 21.570 (Sp to S.America 1200-1800) 33243 at 1404 in Woking; HCJB Quito, Ecuador 21.455 (Eng, u.s.b. + p.c.) 24332 at 1530 by Darren Beasley in Bridgwater; WYFR via Okeechobee, USA 21.525 (Eng, Fr, Ger, Port to W.Africa 1600-2045) 22222 at 1645 by Thomas Williams in Truro.

The propagation conditions in the 17MHz (16m) band also vary daily. During the morning R.Pakistan via Karachi 17.900 (Eng to Eur 0800-0845) was 54444 at 0800 in Norwich; R.Australia via Darwin 17.715 (Eng to Asia, Pacific 0200-0858) 44444 at 0825 in Plymouth; Africa No.1, Gabon 17.630 (Fr to W.Africa 0700-1600) 55534 at 1004 by Richard Reynolds in Guildford; BBC via Woofferton, UK 17.640 (Eng to Eur 0800-1500) 44333 at 1025 by Tony Hall in Freshwater Bay; R.Austria

Int via Moosbrunn 17.870 (Ger, Eng. to Australia 0800-1100) 43333 at 1030 in Truro; BSKSA Saudi Arabia 17.880 (Ar [Holy Quran] to S.E.Asia 0900-1200) 43443 at 1042 in Oxted; AIR via Bangalore 17.387 (Eng to Pacific areas 1000-1100) 43433 at 1050 in Herstmonceux; DW via Rwanda? 17.800 (Eng to W.Africa 1100-1150) 44444 at 1105 by Sheila Hughes in Morden; R.Pakistan, Islamabad 17.900 (Ur to Eur 0845-?) 34434 at 1120 in Oadby.

After mid-day BBC via Mayhe, Seychelles 17.885 (Eng to E.Africa 0500-1400) was 22332 at 1225 in Kilkeel; Israel R, Jerusalem 17.545 (Heb [Home Sce rly] to W.Europe, N.America 0800-1425) 44444 at 1305 in Rugby; BBC via Ascension Is 17.830 (Eng to W/C.Africa 0730-2100) 34223 at 1320 in Thornton Heath; V of Russia 17.860 (Eng. [WS]) 43334 at 1400 by Gerald Guest in Dudley; RAI via 17.780 (It [R.Uno] to America 1330?-1630? Sun) 45554 at 1406 in Wallsend; RFI via Moyabi, Gabon 17.560 (Eng to M.East 1400-1500) SIO232 at 1425 in Woking; Monitor R via WSHB? 18.930 (Eng [Various Sun] to Eur? 1600-1800?) 34333 at 1701 in Bridgwater; R.Nederlands via Bonaire 17.605 (Eng to S/E/W.Africa 1830-2025) 44243 at

1906 in Newry. Noted in the 15MHz (19m) band before noon were BBC via Rampisham, UK 15.575 (Eng to Eur, M.East, W.Asia 0400-1615), logged as 44554 at 0645 in Cyprus; R.Japan via Moyabi, Gabon 15.165 (Eng 0700-0800) 32222 at 0700 by Clare Pinder in Appleby; R.Pyongyang, Korea 15.340 (Eng to SE.Asia 0700-0750) 22222 at 0705 in Norwich; R.Pakistan, Islamabad 15.470 (Eng to Eur 0800-0848) 33333 at 0804 in Plymouth; BCC via Pali, Taiwan 15.125 (China to

Medium Wave Chart

20 31 31 31 31 31 31 40	Hof/Hurzburg (BR) Ain Beida Torshavn	Germany Algeria	0.2 600/300	K°,R°	837	Nancy	France	200	A,K*,L*,R*	(kHz) 1260	Szczecin	Poland	160	A°,R°
31 31 31 31				A*,C*,L*,R*	837	COPE via ?	Spain	7	C*,H,K*,L*,R*	1260	SER via ?	Spain	?	C°,K°,R°
		Faeroe Is.	100	A*	837	Sombor	Yugoslavix	10	A°	1260	Guildford (V)	UK	0.5	Ł,R
	Leipzig RNE5 via ?	Germany Spain	100	A*,C*,K*,L,Q*,S*	846 846	Rome Noginsk	Italy Russia	540 150	A*,R*	1269	Neumunster(DLF)	Germany	600	A,C*,E*,H*,K,L*, Q*,R,S*,T
U	Beromunster	Switzerland	500	E*,H,L,R*	855	Berlin	Germany	100	C.'H.'K.'T.'O'B.	1269 1269	COPE via ? Novi Sad	Spain Yugoslavia	? 600/150	C.
40	Wavre Solt	Belgium Hungary	150 /50 2000	A,C*,H,K*,L,Q,R,S* A*,R*	855 864	RNE1 via ? Santah	Spain Egypt	500	D*,L*,R*	1278	Strasbourg	France	300	A,L,R°,S°
10	Sidi Bennour Vitoria(EI)	Morocco Spain	600 10	A*,C*,K*,L*,R* A*,R*	864 864	Paris Socuellamos(RNE1)	France Spain	300	A.C°,H,K°,L,R L°.R°	1278 1287	Dublin/Cork(RTE2) RFE via ?	Czech Rep.	10 400	C,G°,H,I,L°,Q,R C°,H,K°,L°,Q°,R,
49	Les Trembles	Algeria	600	A*,C*,H*,K*,L*,R*	873	Frankfurt(AFN)	Germany	150	A°,C°,E°,I,K°,L°,R°,S°	1287	Lerida(SER)	Spain	10	C*,H,R*
19 58	Thumau (DLF) Espoo	Germany Finland	200	A,C E*,,H,K*,L*,Q*,R*	873 873	Zaragoza(SER) Enniskillen(R.UI)	Spain UK	20	K°,L°,R°	1296 1296	Kardzali Valencia(COPE)	Bulgaria Spain	150 10	A°,C°,H°,R°
58	Rostock(NDR)	Germany	20	C.*K.*T.********************************	882 882	COPE via ?	Spain	?	K°,L°,R° AB°,C,E°,HI,JL,QR,S°	1296 1305	Orfordness(BBC)	UK Poland	500 100	A,C°,H°,Q,R°,S° A°,K°
58 67	RNE5 via ? Berlin	Spain Germany	100	K*	891	Washford(BBCWales) Algiers	UK Algeria	100 600/300	A°,G°,K°,L°,R°	1305	Rzeszow RNE5 via ?	Spain	?	C*,K*,R*
67 67	Tullamore(RTE1) Bologna	Ireland (S)	500 20	A.C.E*,H.I,L.Q.R.S*	891 900	Huisberg Bmo(CRo2)	Netherlands Czech Rep	20 25	A,H,L K°,L°	1314 1314	R.Due via ? Kvitscy	Italy Norway	1200	A.B.*.C.*.E.H.
67	RNE5 via ?	Spain	?	R*	900	Milan	Italy	600	A*,C*,H*,K*,R*,S*					K,L,N°,Q,R,T
76 76	Muhlacker(SDR) Riga	Germany Latvia	500 500	A,C°,E°,H,K°,R L°,R°	900	COPE via ? Qurayyat	Spain Saudi Arabia	1000	L°,R°	1323 1323	Zyyi(BBC) W'brunn (V.Russia)	Cyprus Germany	200 1000/150	M,R° A.C,E°,G,H,K,R°
76	Barcelona(RNES)	Spain	50	A,C°,D°,K°,L°,R°	909	B'mans Pk(BBC5)	UK	140	A,E°,L,Q,R,S°	1332	Rome	Italy	300 300	A°,84,L°,R° A,C°,R°
85 85	Paris(FIP) Madrid(RNE1)	France Spain	200	A,H,K*,L,R,S* A*,C*,H*,K*,L*,Q,R*	909	Exeter(BBCS) M'side Edge(BBCS)	UK UK	200	H	1341 1341	Lakihegy Lisnagarvey(BBC)	Hungary Ireland (N)	100	A.C.G.H.I.L.,Q.R
85 85	Gafsa	Tunisia UK	350 2	D.	918	Plesivec(Sloven'nR)	Slovenia	600/100	A*,C*,H*,K*,L*,R*,S*	1341 1350	Tarrasa(SER) Nancy/Nice	Spain France	100	R* C*,H*,K*,L*,Q*,I
34	Dumfries(BBCScot) Frankfurt(HR)	Germany	1000/400	C,I,J,R* A,C*,E*,H,K*,L*,Q*,R*	918 927	Madrid(R.Int) Wolvertem	Spain Belgium	300	A°,C°,K°,L°,Q,R° A,C°,E°,H,K,L,Q°,R,S°	1350	Pecs	Hungary	10	R°
94 94	Oujda-1 Muge	Morocco Portugal	100 100	L°,R°	936 936	Bremen Venezia	Germany Italy	100	A,C*,E*,K*,L*,Q,R* L*,R*	1350 1359	Cesvaine/Kuldiga Arganda (RNE-FS)	Latvia Spain	50 600	K*,R* C*,K*,L*,R*
03	Lyon	France	300	Q.R*,S*	936	RNE5 via ?	Spain	?	L*,R*	1368	Foxdale(Manx R)	I.D.M.	20	A°.B°,C.E°,
03	Sevilla(RNE5) Newcastle(BBC)	Spain UK	50	C°,L°,R°	945	Toulouse	France	300	A*,C*,H*,K*,L*, Q*,R*,\$*	1377	Lille	France	300	G,I,K,L°,Q,R° A,C°,H,K,L,R
12	Athlone(RTE2)	treland (S)	100	A°.B°,C,E°,H,J,L,Q,R°	954	Brno (CRo2)	Czech Rep.	200	A*,C*,L*,R*,S*	1386	Ahwaz	Iran	400 2500	R* A*,C*,G*,H,
12 12	Sebaa Aioun RNE1 via ?	Morocco Spain	300 10	R* L*,R*	954 9 63	Madrid(CI) Pori	Spain Finland	20 600	A*,C*,L*,R* A*C*,,H,K*,L*,R*,\$*	1386	Bolshakovo	Russia	2500	K°,L°,Q,R°,T°
21	Wavre	Belgium	80	A,C,E°,H,K°,L,R	963	Tir Chonaill	Ireland (S)	10 300	Q A,C*,E*,G*,H,	1395 1395	Lushnje(Tirana) TWR via Lushnje	Albania Albania	1000 500	C°,Q H°,K°,R°
21	Batra RNE1 via ?	Egypt Spain	2000	K*	972	Hamburg(NDR)	Germany		K*,L*,R,S*	1395	Lopic	Netherlands	120/40	A,E°,H,K,L,R
21	Barcelona(OCR)	Spain	50 100	C.	972 981	RNE1 via ? Alger	Spain Algeria	? 600/200	R* C*,G*,H*,L*,R*,S*	1404 1404	Brest Sighet	France Romania	20 50	A,C*,H,K*,L,R
30	Dannenberg(NDR) Vigra	Norway Norway	100	A°,C*,E°,H°,	990	Berlin	Germany	300	C*,E*,L*,R*,S*	1413	RNE5 via ?	Spain	?	H,K°,L°,R°
30	Tunis-Djedeida	Tunisia	600	K*,L*,R*,S* A*,C*,L*,R*	990 990	R.Bilbao(SER) Redmoss(BBC)	Spain UK	10	C°,K°,L°,R°	1422 1422	Heusweiler(DLF) Valmiera	Germany Latvia	1200/600	A.C*,E*,H,K,L*,I R*
39	Praha(Liblice)	Czech	1500	A*,C*,E*,K*,L*,R*	990	Tywyn(BBC)	UK	1	I,R*	1431	Kopani	Ukraine	500	H°,K°
39 48	RNE1 via ? RNE1 via ?	Spain Spain	?	C*,H,K*,R* H*,K*,R*	999 999	Schwerin (RIAS) Torino	Germany	20	C°	1440	Marnach(RTL)	Luxembourg	1200	A,B°,C,E°,F°, H,K,L,O,Q,R, T °
48	Orfordness(BBC)	UK	500	A.C,E°,H,L,R,S°	999	Madrid(COPE)	Spain	50	H*,K*,Q,R*,S*	1440	St.Petersburg(RFI)	Russia	10	R* K*
57 57	Neubrandenburg(NDR) Tet Aviv	Germany	250 200	A*,E*,K*,R* A*	1008 1008	SER via ? Flevo(Hilv-5)	Canaries/Spa Holland	in ?	C*,R* A,C*,E*,H,K,L,Q,R,S*,T	1440	Damman Squinzano	Saudi Arabia Italy	1600 50	A°,R°
57	Napoli	Italy	120	L*,R*	1017	Rheinsender(SWF)	Germany	600	A,C°,E°,G,H°,K°,L°,R	1449 1458	Redmoss(BBC) Flake	UK Albania	500	A*,E*,H,K,R* A*
57 57	Madrid(RNE5) Wrexham(BBCWales)	Spain UK	20	A°,H°,K°,L°,R°,S° A,C,E°,J,Q°,R	1026	RNE5 via ? SER via ?	Spain Spain	?	C*,L*,R*	1467	Maiac	Moldova	150	A*
666 666	MesskirchRohrd(SWF) Sitkunai(R.Vilnius)	Germany	150 500	A,C*,E*,K*,R* K*,R*	1035	Lisbon(Prog3) Gresden(MDR)	Portugal Germany	120 250	C*,K* C*,E*,K*,L*,Q*,R*,S*	1467 1476	Monte Carlo(TWR) Dubai	Monaco UAE	1000/400 1500	A*,C*,E*,H,K*,L
666	Lisboa Lisboa	Lithuania Portugal	135	A°,L°	1044	Sebaa-Aioun	Morocco	300	ſ.	1485	AFN via?	Germany	1	R*
66 75	Barcelona(CDPE) Marseille	Spain France	10 600	A*,R* A*,K*,L*,R*	1044	SER via ?	Spain Romania	1000	H,L°,R°	1485 1494	SER via ? Clermont-Ferrand	Spain France	? 20	C*,H A,H,K,R
75	Lopic(R10 Gold)	Holland	120	A,B*,C,E*,H,	1053	Zarogoza(COPE)	Spain	10	C*,K*,R*	1494	St.Petersburg	Russia	1000	A°,H°,K°,L°,R°,
84	Sevilla(RNE1)	Spain	500	K*,L,Q,R,S* A*,C*,H*,K*,L*,R*	1053	Talk R.UK via ? Kalundborg	UK Oenmark	? 250	B*,C,E*,H,L,Q,R A.C*,H,K,L*,R	1503 1503	Stargard RNE5 via ?	Poland Spain	300	C°,H L°,R°
84	Avala(Beograd-1)	Yugoslavia	2000	A*,C*,L*,R*,S*	1062	R.Uno via ?	Italy	?	H.'B.	1503	Beograd	Yugoslavia	10 600	A A,C,G*,H,K,L,N*
i93 i93	Tortosa(RNE1) Droitwich(BBC5)	Spain UK	150	K*,R* A,C,E*,H,L,Q,R,S*	1071	R.France via ? Riga	France Latvia	50	A,C°,H,K°,L,R,S°	1512 1512	"Wolvertem Jeddah	Saudi Arabia		R°
02	Flensburg(NDR)	Germany	5	A,C*,E*,K*,R*	1071	Bilbao(EI)	Spain	5	C*,L*,R*	1521 1521	Kosice(Cizatice) Duba	Slovakia Saudi Arabia	600 2000	C°.L°
02	TWR via Monte Carlo	Monaco Monaco	40 300	R	1071	Katowice	UK Poland	1500	R* C*,L*,R*	1530	Vatican R	Italy	150/450	A°,C°,K,L°,R
02	Slovensko 1 via ? Zamora(RNE1)	Slovak Rep. Spain	?	R*	1080 1089	SER via ? Krasnodar	Spain Russia	300	H°,K°,L°,R°	1539 1539	Mainflingen?(ERF) SER via ?	Germany Spain	700	A,C°,E°,K,L°,R H,R°
11	Rennes 1	France	300	A,H,L,R	1089	Talk Radio UK via ?	UK	?	C,E*,H,L,Q,R,S*	1557	Nice	France	300	A,H,R*
11	Heidelberg Laayoune	Germany Morocco	5 600	A*,E*,K*,R L*,R*	1098 1098	Nitra(Jarok) RNE5 via ?	Slovakia Spain	1500	A,C*,H,K*,L*,R* K*,L*,R*	1566 1566	Mjadzel Sarnen	Belarus Switzerland	10 300	A,C°,H,L°
11	Murcia(COPE)	Spain	5	C.	1107	AFN via ?	Germany	10	C*,E*,K*,R*	1575	Genova	Italy	50	A*,C*,K*,L*,R*
720	Norte Lots Rd,Ldn(BBC4)	Portugal UK	100	A°,K°,L° A,C,E°,H,L,Q°,R	1107 1107	RNE5 via ? Talk R.UK via ?	Spain UK	?	R° C,E°,H,L,R	1575 1584	SER via ? SER via ?	Spain Spain	5 2	C°,H,L°,R° A°,C°,L°,R°
29	Cork(RTE1)	Ireland (S)	10	A*,E*,H,I,K*,Q,R*	1116	Bari	Italy	150	L°,R°	1593	Holzkirchen(VDA)	Germany	150	A*,C*,H*,K*,L*, C*,L*,R*
29	RNE1 via ? Paris	Spain France	?	C°,H°,K°,1°,R° A,L,R	1116 1125		Spain Belgium	5 20	R° A,K°,L°,R	1602 1602	SER via ? Vitoria(EI)	Spain Spain	10	A*,C*,H,L*,R*
38	Poznan	Poland	300	A,R°,S°	1125	Deanovec	Croatia	100	R*	1611	Vatican R	Italy	15	A*,E*,H,R*
38	Barcelona(RNE1) Flevo(Hilv2)	Spain Holland	500 400	A,C°,K°,L°,Q°,R° A,C,E°,H,K°,L,Q,R, S° ,T	1125 1125	Llandrindod Wells	Spain UK	1	C°,H°,K°,L°,R° H,I,J		ntries marked * were log arkness. All other entrie		ian Keyte, Br	ookham. ws. Llandrindod Wi
47 56	Cadiz(RNE5)	Spain	10 800/200	K., K., F., H., K., T., O'B.	1134 1134		Spain Yugoslavia	500/120	H*,L*,R 0 C*,H,K*,L*,Q*,R*,S*		buring daylight or at day		die McKeov	
56	Braunschweig(DLF) Bilbao(EI)	Germany Spain	5	L*,R*	1143	AFN via ?	Germany	1	A.E°,H,I,K°,R°	Listener	en.			ore, Wootton loW. rnaca, Cyprus.
56 65	Redruth(BBC) Sottens	UK Switzerland	2 500	K*,L C*,E*,H*,K*,L*,R*,S*	1143 1152		Spain Spain	10	H*,L*,R*	(A) Paul	Bowery, Burnham-on-C	rouch. (N) Cl	are Pinder, w	while in Appleby.
74	Sofia	Bulgaria	50	ſ.	1161	Strasbourg(Flmt)	France	200	C*,K*,L*,R*		tin Cowin, Kirkby Stepho tin Dale, Stockport.			s, Barton-on-Humbe ranmore, Co.Sligo.
74	Abis Enniskillen(BBC)	Egypt Ireland (N)	500	S°	1161 1179	S.Sebastian(EI) SER via ?	Spain Spain	50	R° C°,R°	(D) Johr	Eaton, Woking.	(Q) To	m Smyth, Co	o.Fermanagh
74	RNE1 via?	Spain	?	C*,K*,L*,R*	1179		Sweden	600	A.B°,C°,E°,H,		Harris, Manchester. cis Hearne, N.Bristol.			Thornton Heath. pson, Oadby.
83	Leipzig(MDR) Miramar(R.Porto)	Germany Portugal	100	C*,E*,H*,K*,L*,R*	1188	Kuurne	Belgium	5	K*,L*,N*,Q,R,S*,T* A,C*,K*,L*,R	(G) Shei	la Hughes, Morden.	(T) Th	omas Willia	ims, Truro.
83	Dammam	Saudi Arabia	100	L*	1188	Reichenbach(MDR)	Germany	5	E*,R*	(H) Rona	ald Jefferies, Berkeley,	(U) To	m Winzor, Pl	yrnouth.
92	Limoges Lingen(NDR)	France Germany	300 5	A,H,L,R*,S* A*,E*,K*,L*,R*	1188 1188		Hungary Italy	135 6	K*,L*,R*		ia 2100-1700)			
92	Kavala(VOA)	Greece	500	M*	1197	Munich(VOA)	Germany	300	C,K°,R°,S°	BBC	via Ascensio	n Is 15.400	(Eng to	W/C.Afric
92	Sevilla(SER) Munchen-Ismaning	Spain Germany	20 300	A*,H*,K*,L*,R* A,C*,E*,K*,L*,Q*,R*	1197 1206	Virgin via ? Bordeaux	UK France	100	C,E*,H,L,Q*,R A,K*,L,R,\$*)-1130) 32223			
301	Ajlun	Jordan	2000	L*	1206	Wroclaw	Poland	200	K*,L*,R*		bridge; AIR vi			
101	RNE1 via ? Madrid(SER)	Spain Spain	? 20	C*,H*,K*,L*,R* A*,C*,K*,R*	1215 1224		UK Holland	? 50	C.E°,H,L,Q,R,S°,U° A,C°,H,K,R)-1100) 44333 ai 15.395 (Eng			
10	Westerglen(BBCScot)	UK	100	A,C,E°,H,I,J,L,P,Q,R	1224	Manningtree(V)	UK	0.5	L		ai 15.395 (Eng in Freshwate			
1153	Batra Toulouse	Egypt France	450 50	K*,L*,R*,S* A*,K*	1233 1233		Belgium UK	5	K°,R° C,H°,R	15.4	70 (Eng to Eu	r 1100-1120) 4433	3 at 1111 b
			05	A.R°	1242		France	150	A*,C*,H,K*,R,S*					
319 319	Trieste	Italy	25					150		vera	a Brindley in	vvoodinaii	opa, n.	Delilliark
319 319 319 319 319	Varsaw Hannover(NDR)	Poland Germany	300 100/5	A,C*,K*,L*,R* H,K*,R*	1242		UK Hungary	? 500	C,H,R* A*,H*,K,R*,S*	RNI	15.270 (Da to 14 at 1138 in 1	Eur, N.Am		

Transatlantic DX Chart

Freq (kHz)	Station	Location	Time (UTC)	DXer
		USA		
660	WFAN	New York, NY	0622	C.G
680	WRKO	Boston, MA	0104	C
770	WABC	New York, NY	0005	C
840	WHAS	Louisville, KY	0531	G
850	WEEL	Boston, MA	0004	A.C
B70	WWL	New Orleans, LA	0750	C
880	WCBS	New York, NY	0259	C.G
1010	WINS	New York, NY	0011	A.C.G.I
1050	WEVD	New York, NY	0010	C.D
1080	WTIC	Hartford, CON	2358	C
1130	WBBR	New York	0130	A.C.G.H.I
1180	WHAM	Rochester, NY	0001	C,G
1440	WLPZ	Portland, MA	0005	C,I
1470	WRBD	Fort Lauderdale, FL	0140	1
1500	WTOP	Washington, D.C.	0119	A,D,G,I
1510	WNRB	Boston, MA	0005	A.C.D.F.G.I
1520	WWKB	Buffalo, NY	0747	C
1540	WDCD	Albany, NY	2359	C
1560	WQEW	New York	0027	A,C,D
1590	WARV	Warwick, RI	0000	C
1660	WJDM	Elizabeth, NJ	0012	C
		CANADA		
560	CHV0	Carbonear, NF	2141	C
580	CJFX	Antigonish, NS	2350	C
590	VOCM	St. John's, NF	2330	C.D.E.G.H
620	CKCM	Grand Falls, NF	0000	C
640	CBN	St.John's, NF	0045	C
650	CKGA	Gander,NF	2 144	C,D
680	CFTR	Toronto, ON	0921	C
700	CHSJ	St.John, NB	0750	C
710	CKVD	Clarenville, NF	0150	B,C
730	CKAC	Montreal, PQ	2347	C
740	CHCM	Marystown, NF	2324	C
750	CBGY	Bonavista Bay, NF	0002	C
780	CFDR	Dartmouth, NS	0751	C
820	CHAM	Hamilton, ON	0215	В
920	CJOH	Halifax, NS	0100	C,G,I
930	CJYO	St.John's, NF	2315	A,C,E,G,H,I
950	CHER	Sydney, NS	0750	C
1010	CFRB	Toronto, ON	0007	C
1140				
11 40 1380	CBI	Sydney, NS Victoriaville, PQ	0747 0404	C

DXers:	
(A) (B) (C) (D) (E) (F) (G) (H)	Paul Bowery, Burnham-on-Crouch. Robert Connolly, Kilkeel. Paul Crankshaw, Troon David Edwardson, Wallsend. Roy Patrick, Derby. Harry Richards, Barton-on-Humber. David Sayles, Doncaster. John Slater, Scalloway. Tony Stickells, Thornton Heath.

(Eng to Asia, Pacific 1230-1300) was 23333 at 1248 in Rugby; BBC via Masirah Is, Oman 15.310 (Eng to S.Asia 0300-0915, 1000-1500?) 32322 at 1310 in Kilkeel; WEWN Vandiver, USA 15.665 (Eng to Eur 1200-1756?) 55544 at 1330 in Herstmonceux; BBC via Cyprus 15.565 (Eng to ? 0900?-1500) 35553 at 1424 in Wallsend; RCI via Sines, Portugal 15.325 (Eng to Eur, M.East, Africa 1430-1500) 54534 at 1435 in Ross-on-Wye; Channel Africa via Meyerton 15.240 (Eng to C/W Africa 1600-1700) 45433 at 1605 in Bridgwater; China R.Int via Mali 15.130 (Eng to E/S.Africa 1600-1657) 12332 at 1638 in Storrington; WWCR Nashville, USA 15.685 (Eng to Eur 1100-0000) 34443 at 1652 in Oxted; Africa No.1, Gabon 15.475 (Fr to W.Africa 1600-1900) 44434 at 1657 in Woking; WYFR via Okeechobee 15.695 (Eng to Eur, Africa 1600-1900) 44333 at 1730 in Morden; RNB Brazil 15.265 (Port, Eng, Ger to Eur 1630-2020) 45334 at 1801 in Thornton Heath; VOA via Greenville 15.580 (Eng to Africa 1800-2200) 34332 at 1830 in Chester; R.Nederlands via Bonaire 15.315 (Eng to S/E/W.Africa 1830-2025) 44333 at 1907 in Newry; BBC via Ascension Is 15.400 (Eng to Africa 1430-2330?) 32222 at 2015 in E.Worthing. In the 13MHz (22m) band SRI

In the 13MHz (22m) band SRI via Sottens? 13.685 (It, Eng, Fr, Ger, Port to Australasia 0830-1100) was rated SIO333 at 0900 by Tom Smyth in Co.Fermanagh; R.Austria Int via Moosbrunn 13.730 (Ger, Eng, Fr, Sp to Eur 0400-1800) 44444 at 1030 in Morden; R.Australia via Darwin 13.605 (Eng, Chin to Asia 0900-1200) 33333 at 1032 in Truro; Croatian R, Zargreb 13.830 (Cr, Eng) 54544 at 1205 in Oadby; R.Kuwait via Kabd 13.620 (Ar to Eur, N.America 0930-1605) 54444 at 1212 in Plymouth; ISBS Reykjavik 13.860 (Ic [u.s.b.+ p.c] to Eur 1215-1300) 45444 at 1215 in Woking; R.Tashkent, Uzbekistan 13.785 (Eng to S.Asia 1200-1258) 23433 at 1218 in Rugby; WVHA via Scotts Corner, MA 13.825 (Eng to Eur 1100-1258) 43343 at 1240 in Scalloway; SRI via Sottens? 13.635 (Eng, Fr, It, Ger to S.E.Asia 1300-1445) 44444 at 1300 in Kilkeel; UAER, Dubai 13.675 (Eng to Eur 1330-1355) 44444 at 1331 in Newry; VOA via Selebi-Phikwe, Botswana 13.710 (Eng to Africa 1600-2130?) 24333 at 1718 in Storrington; WHRI South Bend, USA 13.760 (Eng to E.USA, Eur 1500-2200) 35343 at 1830 in Bridgwater; WWCR Nashville, USA 13.845 (Eng to E.USA 1400-0100) 24432 at 1916 in Oxted; WEWN Birmingham, USA 13.695 (Eng to Eur 2000-2157) 34343 at 2030 in Chester; R.Havana, Cuba 13.715 (Eng to Eur 2100-2200) 33233 at 2100 in Appleby.

R.New Zealand has been reaching the UK in the 11MHz (25m) band. Their transmission from Rangitaki on 11.905 (Eng to Pacific areas Mon-Fri 0459-0715, Sat/Sun 0459-0758) was rated 34343 at 0745 in Ross-on-Wye.

Also noted during the morning were Slovak R.Int, via Velke Kostolany 11.990 (Eng to Australia 0830-0857) SIO444 at 0849 by Francis Hearne in N.Bristol; R.Cairo via Abis 12.050 (Ar [Home Sce Relay]) 34334 at 1045 in Oadby; Vatican R, Italy 11.740 (It, Fr, Eng to Eur 1100-1130) SIO323 at 1115 in Co.Fermanagh.

During the afternoon R.Jordan via Al Karanah 11.690 (Eng to W.Eur, E.USA 1200-1700) was 45444 at 1200 in Derby; R.Australia via Darwin 11.660 (Eng to SE.Asia 1130-1300) 32222 at 1213 in Truro; R.Sweden via Horby? 11.650 (Eng to N.America 1230-1300) 53433 at 1240 in Herstmonceux; Polish R, Warsaw 11.815 (Eng to Europe 1300-1355) 33333 at 1329 in Rugby; Voice of Vietnam, Hanoi 12.020 (Eng to F.East 1330-1400) 23322 at 1334 in Newry; WWCR Nashville, USA 12.160 (Eng to Eur? 1400-2300) 32233 at 1400 in Stalbridge; RCI via Sackville 11.855 (Eng to USA, Caribbean 1300-1500) 34433 at 1410 in Kilkeel; WYFR via VOFC Taiwan 11.550 (Eng to Asia 1302-1502) SIO232 at 1416 in Woking; BBC via Woofferton, UK 12.095 (Eng to Eur, N/W.Africa 1000-2230) 33333 at 1657 in Oxted

Later, R.Nederlands via Meyerton, S.Africa 11.655 (Eng to Africa 1730-2025) 32233 at 1752 in Woodhall Spa; WEWN Birmingham, USA 11.875 (Eng to N.America 1200-1755, Sp to S.America 1755-?) SIO322 at 1755 by Philip Rambaut in Macclesfield; Monitor R.via WSHB 11.550 (Eng to Eur 1800-1958) 44444 at 1800 in Morden; Voice of Tanzania Zanzibar via Dole 11.734 (Swa 1200-2000) 34333 at 1905 in Burnham-on-Crouch; REE via Noblejas, Spain 11.775 (Eng to Eur 2000-2055) 35554 at 2003 in Storrington; HCJB Quito, Ecuador 11.960 (Eng to Eur 1900?-2200) 35433 at 2004 in Bridgwater; RCI via Sackville 11.945 (Fr, Eng to Eur, M.East, Africa 2000-2230) 44444 at 2020 in Chester; BBC via Ascension Is 11.835 (Eng to W.Africa 1930-2315) 44434 at 2022 in Freshwater Bay; R.Kuwait via Kabd 11.990 (Eng to Eur, N.America 1800-2100) 43333 at 2022 in E.Worthing; R.Damascus via Adra 12.085 (Eng to Eur 2005-2105) 43333 at 2054 in Norwich; AIR via Bangalore 11.620 (Eng, Hi to Eur 1745-2230) 54444 at 2135 in Plymouth; R.Nac da Amazonia, Brazil 11.780 (Port 0900-0200) 24322 at 2332 in Guildford.

In the **9MHz** (**31m**) band R.New Zealand has been reaching the UK. Their broadcast to Pacific areas on 9.700 (Eng Mon-Fri 0816-1206, Sat/Sun 0758-1206) was rated 44544 at 0840 in Herstmonceux, 35553 at 0906 in Wallsend and 35433 at 0948 in Guildford; 22222 at 1030 in Truro. Also received before noon were KOL Israel 9.435 (Eng 0500-0515) S10434 at 0500 in Co.Fermanagh; Voice of Greece, Athens 9.425 (Gr, Eng to Eur 0700-0750) 54444 at

0748 in Plymouth; SRI via Fr.Guiana 9.885 (It, Eng, Fr, Ger, Port to Australasia 0830-1100) 34222 at 0904 in Newry; KTWR Guam 9.870 (Eng to Asia 1000-1100) SIO322 at 1100 in Macclesfield.

In the afternoon DW via ? 9.665 (Chin to Far East, Asia 1200-1320) was 44554 at 1230 in Cyprus; Polish R, Warsaw 9.525 (Eng to Eur 1300-1355) 44333 at 1320 in Morden; VOA via Poro, Philippines 9.760 (Eng to Asia, Pacific 1100-1500) 33333 at 1440 in Kilkeel; KOL Israel 9.390 (Eng to Eur 1500-1530) 55555 at 1500 in Appleby; R.Mediterranee Int via Nardor, Morocco 9.575 (Fr, Ar to N.Africa, S.Eur 0500-0100) 32323 at 1523 in Woking; R.Australia via Darwin 9.615 (Eng to Asia 15007-1755) 44444 at 1628 in Woodhall Spa.

During the evening TWR
Manzini, Swaziland 9.500 (Eng to
E.Africa 1600-1830) was 34333 at
1800 in Scalloway; AIR via Delhi?
9.950 (Eng to W/N.Africa, M.East
1745-1945) 43333 at 1807 in
Norwich; Africa No.1, Gabon 9.580
(Fr to C.Africa 0500-2300) 23343 at
1923 in Storrington; R.Nederlands
via Madagascar 9.605 (Eng to
S/E/W.Africa 1730-2025) 43432 at
1954 in Oxted; Voice of Indonesia,
Jakarta 9.525 (Eng to Eur 20002030) 34332 at 2012 in Chester;
VOIRI Tehran, Iran 9.022 (Eng to
Eur 1930-2027) 44444 at 2024 in
E.Worthing; WVHA via Scotts
Corner, USA 9.930 (Eng to Eur,
Africa 1900?-2200?) 44334 at 2038
in Freshwater Bay.

Later R.Bulgaria, Sofia 9.700 (Eng to Eur? 2200-2230) was 42223 at 2200 in Dudley; RCI via Sackville 9.805 (Eng to Eur, Africa 2100-2230) 34444 at 2125 by Martin Cowen in Kirkby Stephen; WWCR Nashville, USA 9.475 (Eng 1100?-2300) 32223 at 2140 in Stalbridge; R.Cairo via Abis 9.900 (Eng to Eur 2115-2245) 44232 at 2228 in Bridgwater; SRI via Sottens 9.885 (Eng, Ger, It, Fr to S.America 2215-0000) SIO233 at 2318 by Ted Walden-Vincent in Gt. Yarmouth; Voice of Turkey, Ankara 9.655 (Eng to Eur, N.America 2300-0000) SIO333 at 2354 in N.Bristol; HCJB Quito, Ecuador 9.745 (Eng to N.America 0030-0700) 33443 at 0035 in Rosson-Wye; R.Havana, Cuba 9.820 (Eng to N.America 0200-0500) 23333 at 0330 in Rugby

In the **7MHz (41m)** band WYFR via Okeechobee 7.355 (Eng to Eur, Africa 0600-0800) was 44444 at 0721 in Plymouth; Vatican R, Italy 7.250 (Eng to Eur 0730-0745) 54444 at 0730 in Morden; TWR Monte Carlo, Monaco 7.115 (Eng to Eur 0640-0820) 55455 at 0745 in Newry; R.Denmark via RNI 7.295 (Da to Eur, N.America 1130-1200) 33223 at 1138 in Truro; R.Nederlands via Nauen 7.190 (Eng to Eur 1130-1325) 33333 at 1225 in Rugby; R.Australia via ? 7.330 (Eng to S.Asia 1800?-2100) SIO211 at 1830 in Macclesfield; R.Thailand via

Udon Thani 7.295 (Eng to Eur 1900-2000) 35543 at 1906 in Wallsend; Voice of Nigeria, Ikorodu 7.255 (Eng to W.Africa 1900-2100) 33333 at 1910 in Kilkeel; VOIRI Tehran 7.260 (Eng to Eur, M.East 1930-2027) SIO323 at 2000 in Co.Fermanagh; R.Denmark via RNI 7.250 (Da to Eur 2030-2055) 44344 at 2030 in Appleby; Voice of Russia 7,400 (Eng [WS] to Eur) 44444 at 2043 in Woodhall Spa; AIR via Aligarh? 7.412 (Hi, Eng to Eur 1745-2230) 43333 at 2050 in Freshwater Bay; R.Tunisia Int via Sfax 7.475 (Ar [Rly of

Nat.Network] 0400-0600, 1700-0000) 55444 at 2115 in Chester; Monitor R.Int via WSHB 7.510 (Eng. to Eur, Africa 2100-0000?) 54444 at 2141 in Kirkby Stephen; R.Romania Int, Bucharest 7.195 (Eng to Eur 2100-2156) 33333 at 2144 in E. Worthing; China R.Int via

Russia 7.170 (Eng to Eur 2200-2257) 54444 at 2210 in Norwich; VOA via Selebi-Phikwe, Botswana 7.415 (Eng to Africa 1900-2230) SIO223 at 2214 in Gt. Yarmouth; R.Prague, Czech Rep 7.345 (Eng to N.America 2200-2257) SIO444 at 2255 in N.Bristol; Monitor R.Int, via WSHB 7.510 (Eng to S.Eur, W.Africa 2300-2355) 45444 at 2325

in Bridgwater; WJCR Upton, USA 7.490 (Eng to E.USA 24hrs) SIO333 at 2357 in Woking. Many of the broadcasts in the

6MHz (49m) band are intended for listeners in Europe. Some of those noted came from HCJB Quito 5.860 (Eng 0700-0900), rated 45444 at 0700 in Derby; Ross-on-Wye; R.Austria Int, via Moosbrunn 6.155 (Ger, Eng, Fr, Sp 0400-2300) SIO444 at 0849 in N.Bristol; R. Vlaanderen Int, Belgium 6.035 (Eng 1000-1030 Mon-Sat) 54454 at 1000 in Freshwater Bay; R.Nederlands via Julich 6.045 (Eng 1130-1325) 45344 at 1130 in Newry; WVHA via Scotts Corner, USA 5.850 (Eng 1800-1900 Sun) 44433 at 1810 in Kilkeel; R.Prague via Litomysl 5.835 (Eng 1800-1827) SIO444 at 1815 in Macclesfield, Voice of Russia 5.940 (Eng [WS]) 43343 at 1907 in Kirkby Stephen; China R.Int 6.950 (Eng 2000-2157) 44444 at 2006 in Woodhall Spa; R.Austria Int 5.945 (Eng, Ger, Fr, Sp 1800-2300) 54444 at 2030 in Chester; RCI via Skelton, UK 5.995 (Eng 2100-2230, also to Africa) 43333 at 2100 in Appleby; R.Bremen, Germany 6.190 (Ger 24hrs) 44444 at 2100 in Oadby; AWR via Slovakia 6.055 (Eng 2100-2158) 44444 at 2108 in Plymouth; RCI via Sackville 5.925 (Eng 2100-2200, also to Africa) 23322 at 2115 in Rugby; Polish R, Warsaw 6.035 (Eng 2030-2125) 44434 at 2120 in Ross-on-Wye; Monitor R.Int, via WSHB 5.835 (Eng 2000?-2200, also to USA) 32233 at 2130 in Stalbridge; R.Korea via ? 6.480 (Eng 2100-2200) 34333 at 2150 in E.Worthing; VOFC Taiwan via WYFR? 5.810 (Eng to Europe 2200-2300) 43333 at 2220 in Norwich; Vatican R, Italy 6.065 (Eng 2245-2315) 43333 at 2245 in Morden; Croatian R. via Deanovec 5.895 (Cr [News in Eng hourly 2300-0400]) 22222 at 2300 in Truro; R.Japan via Skelton 6.180 (Eng, Jap 2300?-0000?) 32542 at 2315 in Bridgwater; WHRI South Bend, USA 5.745 (Eng 2200-0400) 44444 at 2325 in Woking.

Also noted in the reports were Voice of Hope, Lebanon 6.280 (Ar, Eng to M.East 24hrs) rated 45554 at 0925 in Cyprus; RCI via Sackville 5.960 (Eng, Fr to USA, Caribbean 2300-0100) SIO222 at 2315 in Gt. Yarmouth; R. Corp of Singapore (RCS) 6.155 (Eng [R.One] 2200-1600) 53533 at 2324 in Guildford; R. Nederlands via Ned. Antilles 6.165 (Eng to N.America 2330-0125) SIO444 at 0000 in Co.Fermanagh.

Tropical Bands Chart

req MHz)	Station	Country	UTC	DXer	Freq (MHz)	Station	Country	UTC	DXer
2.310	ABC Alice Springs	Australia	1702	Ę	4.835	R.Tezulutlan, Coban	Guatemala	0120	D
.485	ABC Katherine	Australia	2045	C,J	4.835	RTM Bamako	Mali	2132	A.C.D,G.I.J.N.P,R
210	Em.Nacional, Maputo	Mozambique	0554		4.840	Heilongjiang, Harbin	China	1235	R
220	Channel Africa	S.Africa	0259		4.840	AIR Bombay	India	1545	A.D.G.L.N.P.R
220		Togo	2148	P	4.845	R.Fides, La Paz	Bolivia	0150	D
223	AIR Simla	India	0055	.D,J,R	4.845	RTM Kuala Lumpur	Malaysia	1502	R
230	SABC Meyerton	S.Africa	0125	D.I	4.845	ORTM Nouakchott	Mauritania	2144	J,R
245	AIR Lucknow	India	1738	E,N	4.850	R.Yaounde	Cameroon	1957	E
255	BBC via Maseru	Lesotho	2054	B,C,E,I,J,U	4.850	AIR Kohima	India	1515	A.B.K.L.P.R
270	SWABC 1. Namibia	S.W.Africa	2054	D.E.I.J.R	4.850	Ulan Bator 1	Mongolia	1310	K
290	Namibian BC, Windhoek	S.W.Africa	2056	D.E.J.P.R	4.865	PBS Lanzhou	China	1430	B,E,G,K,P,R
300		Guatemala	0020	D,I,P	4.870	R.Cotonou	Benin	2148	E,J,R
306	ZBC Prog 2	Zimbabwe	2120	B,J	4.875	R.Roraima, Boa Vista	Brazil	2305	D,P
315	AiR Bhopal	India	1638	D.N.P.R	4.875	VOA via Meyerton	S.Africa	1855	R
316	SLBS Goderich	Sierra Leone	2121	A,E,F,J,P	4.879	R.Bangladesh	Bangladesh	1434	B,D
					4.885		Brazil	0135	D,i,P
320	SABC Meyerton	S.Africa	2030	A.U		R.Clube do Para		0135	
325	FRCN Lagos	Nigeria	2118	D,J,P	4.885	R.Difusora Acreana	Brazil		D
30	Christian Voice	Zambia	1927	E,L,P	4.890	RFI Paris	via Gabon	0357	1
335	CBS Taipei	Taiwan	1750	J.P.R	4.890	R.Port Moresby	New Guinea	2021	J
340	R.Uganda, Kampala	Uganda	1958	J	4.890	ORTS Dakar	Senegal	1812	E,R
345	AIR Jaipur	India	0036	D,P	4.895	Voz del Rio Arauca	Colombia	0140	D
45	Channel Africa	S.Africa	2118	J	4.895	AIR Kurseong	India	1500	D,R
356	R.Botswana	Gabarone	1925	A.B.D.E.I.J.P.R	4.895	Pakistan BC	Pakistan	2011	J.R
365	GBC R-2	Ghana	2122	A,D,F,I,J,N,P,R	4,895	RTM Kuching	Sarawak	1417	P
365	AIR Delhi	India	1742	B,C,E,N,O,P,R	4.900	Haixia 2	China	1441	B.P.R
80	R.Chortis	Guatemala	0110	D	4.905	R.Nat.N'djamena	Chad	2010	A.D.E,G,I.J.PR,U
390	BBC via Meyerton	S.Africa	1745	D	4.910	AIR Jaipur	India	1335	J.K
395	ARI Tanjung Karang	Indonesia	2020	P	4.910	RRI Bukittinggi	Indonesia	1320	B B
								1859	
300	Hulunbei'er, Hailar	China	1305	R FLANDY	4.910	R.Zambia, Lusaka	Zambia		A,I,P,R,T
915	BBC via Kranji	Singapore	2058	E,I,J,N,P,V	4.915	R.Anhanguera	Brazil	0713	Y
950	Qinghai PBS, Xining	China	231B	E,F,P,R,U	4.915	GBC-1, Accra	Ghana	2100	A.D.E.I.J.P.R.U
355	BBC via Skelton	England	2000	D,E,G,H,I,N,S,V	4.920	R.Quito, Quito	Ecuador	0533	E,P,R
955	R.Budapest	Hungary	2107	U	4.920	AIR Madras	India	0120	D,R
960	Xinjiang PBS, Urumqi	China	0115	D	4.935	KBC Gen Sce Nairobi	Kenya	1806	D,F,J,P,R,T
965	RFI Paris	France	0604	D.G.I.U	4.940	Haixia 1	China	1230	R
970	R.Korea via Skelton	England	1930	G.M	4,940	AIR Guwahati	India	1427	P.B
975	R.Budapest	Hungary	2000	D,G,M,N,Q,\$	4.950	R.Nacional, Mulvenos	Angola	2053	A,P
985	Nexus, Milan	Italy	0800	G G	4.950	AIR Jammu	India	1545	D,G,J,R
	China R via SRI				4.950	R.Madre de Dios	Peru	2358	p
985		Switzerland	2200	M	4.950				J,N
985	SRI Beromunster	Switzerland	1805	D,E		VOA via Sao Tome	Sao Tome	2030	
986	RRI Manokwari	Indonesia	0636		4.955	R.Nac. de Colombia	Colombia	0140	D.P.R
995	DW via Julich	Germany	2054	C,D,E,G,I,N,U	4.960	Hanni 2	Vietnam	2327	P.R
005	Vatican R.	Italu	1810	B,D,G.N.O,T,U	4.970	PBS Xinjiang	China	0005	P
035	Xizang PBS, Lhasa	Tibet	1255	R	4.970	AIR Shitlong	India	0125	D
130	V of the Strait 1	China	2314	U	4.975	Fujian 1, Fuzhou	China	1452	D,R
330	Xinjiang BS, Urumqi	China	1330	R	4,980	PBS Xinjiang, Urumqi	China	0004	D.P.R
500	Xinjiang BS, Urumgi	China	1540	A.C.E.I.R	4,980	Ecos del Torbes	Venezuela	2330	D.E.F.G.I.J.P.R
725		Burma	1245	R	4.985	R.Brazil Central	Brazil	0005	D.F.P
735	Xinjiang, Urumqi	China	0016	A,D,E,FI,R	4.990	Hunan 1, Changsha	China	1332	ER
750	Xizang BS, Lhasa	Tibet	2309	D.P.B	4.990	FRCN Lagos	Nigeria	1930	D.E.R
		Indonesia	1450	B B	5.005	R.Nacional, Bata	Eq.Guinea	2141	A.E.J.P.R.T
753	RRI Ujung, Padang Yunnan PBS, Kunming			P,R,U	5.005	R.Nepal, Kathmandu		1320	D,R
760		China	2305	r,n,U			Nepal		
760	TWR Manzini	Swaziland	0300		5.009	R.TV Malagasy	Madagascar	1710	R
765	R.Integracao	Brazil	0110	D	5.010	Guangxi 2, Nanning	China	1335	B
765	R.Rural, Santarem	Brazil	0125	D	5.010	AIR Thiru'puram	India	0130	D
765	Brazzaville	Pep.Rep.Congo	1945	J,P	5.020	PBS-Jiangxi Nanchang	China	0012	A,D,E,G,P,R
770	Centinela del Sur	Ecuador	0120	D	5.020	Voz del Upano, Macas	Ecuador	0130	D
770		Nigeria	2122	A.B.C.D.E.I.J.P.R.U	5.020	La V du Sahel, Niamey	Niger	2110	E,J,P,R
775	AIR Imphal	India	1446	D.P.R	5.025	R.Parakou	Benin	2147	A.D.E.I.J.P.R
777	R.Gabon, Libreville	Gabon	2126	A,E,J,P,R	5.025	R.Rebelde, Habana	Cuba	0150	DP
783	RTM Bamako	Mali	2135	A.B.C.E.I.J.P.R.U	5.030	AWR Latin America	Costa Rica	0024	D.E.P
790	Azad Kashmir R.	Pakistan	1720	D,L,P,R,T	5.035	R.Bangui	C.Africa	2032	I.J.P
		Peru	0026	D,L,r,n,1 p	5.040	PBS Fujian, Fuzhou	China	1330	R B
790	R.Atlantida			, ,	5.040	RRI Pekanbaru	Indonesia	2338	E
300		China	2241	B,D,P,R					
B00	AIR Hyderabad	India	1609	D.E.G.P.R	5.045	R.Cultura do Para	Brazil	2334	D,E
800	LNBS Lesotho	Maseru	2130	J.P.R.T	5.047	R.Togo, Lome	Togo	2147	A,E,J,N,P,R
805	R.Nac.Amazonas	Brazil	2246	D.P	5.050	Guangxi FBS, Nanning	China	1507	B,P,R
815	R.diff TV Burkina	Ouagadougou	2144	A.E.J.P.R	5.050	AIR Aizawl	India	0155	D
820	R.Botswana, Gaberone	Botswana	2136	E.P	5.050	R. Tanzania	Tanzania	1827	D,I,J,R,T
820		Honduras	2322	E	5.055	RFO Cayenne(Matoury)	French Guiana	0023	ELJ.PR
820		India	1659	A,D,E	5.060	PBS Xinjiang, Urumqi	China	1633	A.E.P.R
820 820		Tibet	2339	P.R	5.075	Caracol Bogata	Colombia	2325	B.G.I.L.PR.U
828	ZBC R-4	Zimbabwe	2028	J.P.R	5.090	Taiwan 2 Sce.Beijing	China	1305	R
830	China Huayi BC	China	1320	R	5.125	Taiwan 1 Sce, Beijing	China	1317	R
		Managuala	2304	D,E,I,P,R	5.163	CPBS 2, Beijing	China	1315	R
830 832	R.Tachira R.Reloj	Venezuela Costa Rica	2321	E.U.	0.100	or be E, beijing			

DXers	
(A)	Darren Beasley, Bridgwater.
(B)	Paul Bowery, Burnham-on-Crouch.
(C)	Vera Brindley, Woodhall Spa.
(D)	Robert Connolly, Kilkeel.
(E)	John Eaton, Woking.
(F)	David Edwardson, Wallsend.
(G)	Sheila Hughes, Morden.

- Rhoderick Illman, Oxted. Eddie McKeown, Newry. Fred Pallant, Storrington (K) (L) (M) (N) John Parry, Larnaca, Cyprus. Roy Patrick, Derby. Clare Pinder, while in Appleby. Peter Pollard, Rugby. Philip Rambaut, Macclesfield.
- Richard Reynolds, Guildford Chris Shorten, Norwich. John Slater, Scalloway. Tom Smyth, Co.Fermanagh (R) (S) (E) (V) Tony Stickells, Thornton Heath. Norman Thompson, Oadby Thomas Williams, Truro.

7he SHORTWAVE Shop SOUTHERN SCANNING & SHORTWAVE including South Coast CB Supplies

KENWOOD

THE SCANNER SPECIALISTS

New scanners from £75-£1,075

Call and discuss which part of the Radio Spectrum you wish to monitor and we will advise you on the most cost effective way of doing it.

Full range of new and secondhand equipment available.
 We stock all famous brands.

AOR, YUPITERU, BEARCAT, SCANMASTER + ALL THE ACCESSORIES

AMATEUR RADIO

We are the Kenwood main dealer for the south coast and appointed dealers for Yaesu and Icom equipment.

Plus Amateur - SWL - Novice - Airband - Marine

Same day despatch on all sales, quoting your Visa/Access number. Call for best prices on equipment

18 FAIRMILE ROAD, CHRISTCHURCH, DORSET BH23 2LJ

Phone/Fax: 01202 490099 Mobile 0836 246955 2 Miles from Bournemouth International Airport. Junction on A338 Forecourt Parking for disabled

SERVICE MANUALS & Technical Books

Available for most equipment, any make, age or model.

Technical Book and Manual Compilations now on CD-ROM. Return the coupon for your free catalogue.

MAURITRON TECHNICAL SERVICES (SWM)

8 Cherry Tree Road, Chinnor, Oxon OX9 4QY. Tel: 01844 351694 Fax: 01844 352554

Please forward your latest catalogue for which I enclose 2 x 1st class stamps or £4.11 for the

complete Service Manuals Index on PC disc plus catalogue

POSTCODE.....

NAME...

ADDRESS...

For ALL your AIRBAND needs. Scanners, Aerials, Accessories, Software etc and much more. If it's worth having - we sell it! Also exclusive suppliers of

DATABASE

A.C.A.R.S. Decoding & Analysis Software for 'Air Master' users.

Catalogue £1 from Flightdeck, Dept SW., 192 Wilmslow Rd, Heald Green, Cheadle, Cheshire SK8 3BH. 3 miles from M/C Airport. **Tel: 0161-499 9350** Fax: 0161-499 9349 E-mail: 101543,661@compuserve 9.**3**0am - 5.30pm Mon-Sat. Closed Weds

UNIVERSAL MAGNETIC BALUN

The integrated solution to building the T2FD using the new 9:1 Balun fitted with a 500 ohm Thick Film 5W Terminator. This Balun is simply fixed to the central spreader with two screws and connected to the antenna and Terminator wires. The feeder is isolated from the antenna to reduce noise. Erection details supplied. £27.95 £2 P&P

UMB130 Now 9:1 Balun for low noise Longwire, dipole, T2FD Isolated feeder reduces noise by 20dB (90%)

ANTENNA FEEDER ISOLATOR ● Reduces mains borne noise by up to 40dB • 50kHz-30MHz. £18.95

WELLBROOK COMMUNICATIONS Wellbrook House, Brookside Road, Bransgore Christchurch BH23 8NA. Phone 01425 674174

S.S.A.E for Data

£2 P&P

HARD TO FIND SPECIALISED AND UNUSUAL PC SOFTWARE

We have the largest range of specialised technical, scientific and rare programs for DOS and Windows in Europe, on CD ROM or Floppy disk. 1000s of programs in 250+ categories including Electronics, Radio, Audio, Maths, Chemistry, Music, Education, Engineering etc. SEND STAMPED SAE FOR FREE PRINTED CATALOGUE OF 4000+ ITEMS

PDSL Dept SW, Winscombe House, Beacon Rd, Crowborough, Sussex TN6 1UL Tel: 01892 663298 Fax: 01892 667473

CITY & GUILDS RADIO AMATEURS EXAM

Pass your exam the easy way with an RRC home study course. For details write or phone:

THE RAPID RESULTS COLLEGE. Dept JV400, Tuition House, London SWI9 4DS. Tel: 0181 947 2211.



VALVES WANTED

KT88, £48, PX4, £50, PX25, £85, KT66, £35, KT77, £15

Must be W. European manufacture to achieve price. Any audio valve considered. Top prices paid, prompt decision and payment. *We will always equal any genuine rival offer on the above valves*. Please ask for our new Wanted List. Visitors strictly by appointment only please

Billington Export Ltd., Billingshurst, West Sussex RH14 9EZ. Tel: (01403) 784961 Fax: (01403) 783519

YAESU, ICOM, AOR etc.

SALES & SERVICE Holdings of Blockburn Ltd. Inc. 1952, Yaesu Agents since 1972. G3LL 40-years in electronics. Best prices for collers (try us with cheque or 'real money' if you want to bargain) only xyl and self to pay so we can afford to give good prices - valves and CW filters for old Yaesu ea. Phone, normally open Thursday, Friday and Saturday. Lunch 12.00-1.30 but phone first we enjoy a few holidays!

G3LL HOLDINGS, AMATEUR ELECTRONICS

45 JOHNSTON STREET, BLACKBURN, BB2 1EF (01254) 59595

JAYCEE ELECTRONICS LTD

20 Woodside Way, Glenrothes, Fife, Scotland KY7 5DF Tel: 01592 756962 (Day or Night) • Fax No. (01592) 610451 Open: Tuesday-Friday 9-5; Saturday 9-4

KENWOOD, YAESU & ICOM APPROVED DEALERS

A good stock of new and secondhand equipment always in stock

NORTHERN SHORTWAVE CENTRE

BLACKDYKE RD, KINGSTOWN IND EST., CARLISLE, CUMBRIA CA3 OPJ

Phone/Fax: 01228 590011

David Brown G4KFN

New and used short wave receivers, scanning radios, amateur radio equipment and accessories plus books and magazines.



MS Windows Radio Related Software

MUFsight™ £25.00 + £2.50 P&P (if in UK) or £5.00 air-mail.

SWLlog™ £15.00 + £2.50 P&P (if in UK) or £5.00 air-mail.

MINIMUF propagation prediction on colour-shuded world maps

Shortwave listeners logbook with wave audie

For details send an SAE to Simon Collings, Radio Communications Consultant, 46 St. Michaels Road, Cheltenham, Gloucestershire GL51 5RR. Tel/Fax: 01242 514429 (auto-switching).

E-mail: scollin@sapphire.win-uk.net. Website: http://www.ibmpcug.co.uk/-g4sgi/
Visa, Access, Mastercard, Eurocard, Delta credit cards accepted.

TRADING POST

Please write clearly in BLOCK CAPITALS - up to a maximum of 30 words plus 12 words for your address, and send it together with your payment of £6.00 (£4.00 subscribers), to Zoë Crabb, Trading Post, Short Wave Magazine, Arrowsmith Court, Station Approach, Broadstane, Dorset BH18 8PW.

If an order form is not provided due to space constraints, a form from a previous issue can be used as long as the cornerflash or Subscriber Number is attached as proof of purchase of the magazine.

Adverts appear on a first-come-first-served bosis. If there is not enough space to feature a Trading Post od in the issue you request it is automatically entered into the next one. All queries to Zoë Crabb an (01202) 659910.

We cannot accept advertisements from traders, or for equipment which is illegal to passes, use or which cannot be licensed in the UK.

For Sale

AOR AR3000, brand new condition, very little use, with manual, £400 inc. postage, Scanmaster antenna, £25. Tel: Yorkshire (01482) 815625.

AR88D, AR88LF, £80 each. Two 38 Sets, £25 each. 1392 airband, £50. PCR1 and power supply, £45. RCA wavemeter TE149, £25. HR0, £65. R1116, good working order, £48. Tel: Essex (01702) 522929.

Base Scanner, Realistic PRO-2036 - £150. Tel: (01202) 668689.

Commodore 128 1571 disk drive 1901 colour monitor, mouse WN128 GEOS h/bks, £150. RadCom late 50s to current, offers. Commodore 128 datasette, £25. Commodore 64 datasette, £15. Tel: Bucks (01494) 530018.

Eddystone 1650/9 ant. receiver, as new, offers. JRC NRD-525, £450. Tel: 0131-468 3578 0930 to 1630.

FRG-7700 communications receiver with memories, plus FRT-7700, boxed and manual, one owner, £300. Also PRO-44 hand-held receiver, boxed and instructions, £85. Tel: Essex (01702) 555395.

Grundig Satellit 700, spares, s.w. coverage, f.m. stereo + RDS, synchronous detection, u.s.b./l.s.b., etc., 608 memories with station naming, excellent audio, mains adapter, new condition, £150. David, Essex. Tel: {01392}

Icom IC-70 communications receiver with notch filter, all modes including f.m., like new with box and manual, gift at, £240 plus post. Tel: Warwick (01295) 670749.

Icom IC-R71E, all modes, £550 (cost £1300) and HF-225 Europe with keypad, as new, bargain at, £450. Terry on (01249) 653735.

JRC NRD-525, as new condition, boxed, manual, ex. speaker, £525. Tel: Coalville (01530) 222840.

Lowe HF-125 receiver, excellent order, mains p.s.u., £125 o.n.o. Tel: Berks (01635) 48633.

Lowe HF-225 with keyboard, £300. Global AT1000 a.t.u., £40. Both items rarely used, v.g. condition, will sell together, £325. Mark Lewis, Cheshire. Tel: 0151-423 1014 evenings.

Sangean ATS803A, perfect, boxed with accessories, £75. Maplin WXSAT decoder, latest model, complete with cable and software, £75. Both delivered and demonstrated anywhere in Sussex.

Timestep framestore, good order, £25 + P&P. Jerry Glenwright on (01273) 593557, Email: j.glenwright@ndirect.co.uk

Sony CRF320 world zone, 32 bands, digital s.s.b., classic radio, £350. Icom ICR-71E, excellent radio, £400. Kenwood R-5000 + v.h.f., mint condition, £600. Panasonic B-60 s.s.b. world band traveller, £90. Century 21-D digital, 29 bands pre-selector, book, £140. Panasonic DR29 world band, £140. Tel: London 0181-813 9193.

Sony PR080, mint condition, 11 months guarantee, all the bits, poor box, £200 o.n.o. Don, W. Yorks. Tel: (01924) 403708 8am to 4.30pm, Mon to Fri.

Uniden Bearcat 890XLT scanner, 29MHz to 956MHz, including civil airband and u.h.f. airband, power supply S0-239 antenna socket, fully boxed and manual, £200 o.n.o. Tel: Plymouth (01752) 606569 before 2100 local.

Yaesu FRG-9600 scanner MkIII, 100kHz to 950MHz, no breaks, with instruction manual, p.s.u., leads, etc., modified and tested by Withers of Warley, so p.w.o., can be posted, £275 o.n.o. Tom, Dorset. Tel: (01305) 812758.

Yaesu FT-101 RX/TX, K107 a.t.u., HAMIV rotator with controller, 30ft lattice tower, 3-element beam, the lot for, £465 or swap, w.h.y.? Computer laptop? Tel: Keighley (01535) 633726.

Exchange

Durst complete colour dark room with transformer TPA C/100 A/T dish warmer chemical paper F/Finder 2.8 lens for R71E. Tel: Huntingdon (01487) 823879.

Wanted

CFL-260 600Hz, CFL-230 300Hz, filters and mounting PCB, also NVA-515 speaker for JRC NRD-515 receiver. Alan G0PHT, Leics. Tel: (01509) 231289.

Circuit or any information on Elizabethan Pathfinder, model no: NR52FI, your price paid. Jim, Belfast. Tel: (01232) 283789.

Early wireless sets, crystal sets, horn speakers, valves, etc., particularly by Marconi, Ericsson, Sterling, Tingey, etc., serious collector with private museum, will pay well. Jim Taylor, Bournemouth. Tel: (01202) 510400.

Eddystone sets 358, 358X, 960, etc., plus power supplies 5390 and S390B, anything is acceptable in any condition. Please look in your loft! Collection possible. Also literature wanted, ref 261296. Peter Lepino, Surrey. Tel: (01372) 454381 or (0374) 128170 anytime.

Icom 725 tran/RX, PC h.f. FAX (John) E-Hoot, 386 notebook/laptop, printer-Cannon BJ30. The Interpretation of facsimiles of weather maps and charts Philip Mitchell. Tel: Hants (01243) 376538.

Top prices paid for your German gear of WWII vintage. Looking for receivers, transmitters, accessories. Will collect. Lissok, Rue M. Poedts 9, B-1160 Brussels, Belgium. Tel: 00-322 6737115.

ORDER FORM PLEASE WRITE IN BLOCK CAPITALS	FOR SALE/WANTED/EXCHANGE maximum	30 words
I enclose Cheque/P.O. for £(£4.00/£6.00) Made payable to <i>PW Publishing Ltd</i> .		
Name		
Address		
Post Code		
Card Number	(30)	
	CONTACT DETAILS maximum 12 words	
PLEASE INSERT THIS ADVERTISEMENT IN THE NEXT AVAILABLE ISSUE OF SHORT WAVE MAGAZINE		
Signature		
Expiry date of card		(12)
	SWM	

SUBSCRIPTION RATES

enquire

airmail

rates

SHORT WAVE MAGAZINE - 6 MONTHS

☐ £13.15 (UK) ☐ £16.00 (Europe)

□ £17.00 (Rest of World Airsaver) □ £19.50 (Rest of World Airmail)

SHORT WAVE MAGAZINE - 1 YEAR

☐ £25.00 (UK) □ £30.00 (Europe)

☐ £32.00 (Rest of World Airsaver) ☐ £37.00 (Rest of World Airmail)

SPECIAL JOINT SUBSCRIPTION WITH PRACTICAL WIRELESS (1 YEAR)

□ £45.00 (UK)

□ £54.00 (Europe)

☐ £58.00 (Rest of World Airsaver)

Please start my subscription with theissue.

THREE YEAR SUBS OFFER

☐ £65.00 (UK only) ☐ 1996 'Bound Volume' £20.00 (UK only)

BINDERS

☐ Please send me SWM Binder(s) @ £6.50 each. Postal charges: £1 for one, £2 for two or more

(UK & overseas surface)

STAR BUY

☐ Please send me copy(ies) of The UK Scanning Directory @ £18.50 inc P&P (UK only).

Please send me the following books

Postal charges.

UK: £1 for one, £2 for two or more.

Overseas: £2.00 per item.

NEW FASTER NEXT DAY SERVICE (UK) (For orders received before noon) £4.00 £

GRAND TOTAL

£

ORDER FOR

FOR ALL MAIL ORDER PURCHASES IN SHORT WAVE MAGAZINE

CREDIT CARD ORDERS TAKEN ON (01202) 659930 between the hours of 9.00am - 5.00pm. Outside these hours your order will be recorded on an answerphone **FAX ORDERS TAKEN ON (01202) 659950**

Or please fill in the details ticking the relevant boxes, a photocopy will be acceptable to save you cutting your beloved copy!

To: PW Publishing Ltd., FREEPOST, Arrowsmith Court, Station Approach, Broadstone, Dorset BH18 8PW.

PAYMENT DETAILS Name.....

Postcode Telephone No.

I enclose cheque/PO (Payable to PW Publishing Ltd.) £

Charge to my Access/Visa Card the amount of

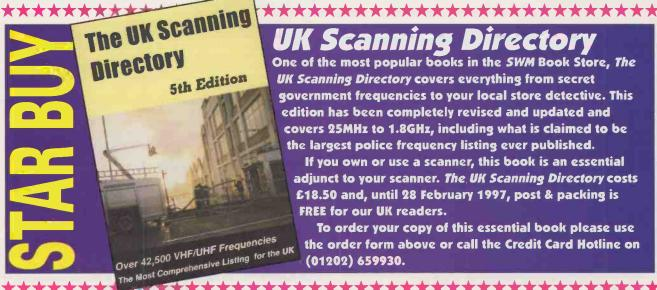
Card No.

.....Tel:...

Orders are normally despatched by return of post but please allow 28 days for delivery. Prices

CREDIT CARD ORDERS TAKEN ON (01202) 659930 **FAX ORDERS TAKEN ON (01202) 659950**

correct at time of going to press. Please note: all payments must be made in Sterling.



One of the most popular books in the SWM Book Store, The **UK Scanning Directory covers everything from secret** government frequencies to your local store detective. This edition has been completely revised and updated and covers 25MHz to 1.8GHz, including what is claimed to be the largest police frequency listing ever published.

If you own or use a scanner, this book is an essential adjunct to your scanner. The UK Scanning Directory costs £18.50 and, until 28 February 1997, post & packing is FREE for our UK readers.

To order your copy of this essential book please use the order form above or call the Credit Card Hotline on (01202) 659930.

BÔOK STORE

The books listed have been selected as being of special interest to our readers.

They are supplied direct to your door. Many titles are overseas in origin.









TO ORDER YOUR BOOKS:

E-MAIL: bookstore@pwpub.demon.co.uk
TEL: (01202) 659930 (24 HOURS)

FAX: (01202) 659950 (24 HOURS)

OR USE THE ORDER FORM ON PAGE 87

AIR TO GROUND RADIO FREQUENCIES. Ken Davies	
AIRWAVES 96.	
AIRWAVES EUROPE.	124 pages. \$9.50.
CALLSIGN 97.	
FLIGHT ROUTINGS 1996. Compiled by T.T. & S.J. Williams.	140 pages. £6.60
INTERNATIONAL AIR BAND RADIO HANDBOOK. David J. Smith.	192 pages. £9.99
THE AIRBAND JARGON BOOK. Ron Swinburne.	72 pages. \$6.95
THE POCKET UK AIRBAND FREQUENCY GUIDE. Ron Swinburne	76 pages. \$3.95
UNDERSTANDING ACARS	
3rd Edition. Aircraft Communications Addressing and Reporting System. Ed Flynn	80 pages. £9.95

BROADCAST

A GUIDE TO THE WORLD'S RADIO STATIONS BP355. Peter Shore	j
GLOBAL RADIO GUIDE 1996/7 The Association of International Broadcasting . 30 pages. \$3.95	;
RADIO LISTENERS GUIDE 1997. Clive Woodyear)

DATAMODES

DATAMODES	
FAX & RTTY WEATHER REPORTS. Philip Mitchell	
GUIDE TO UTILITY STATIONS. 15th Edition. Joerg Klingenfuss.	588 pages. £35.00
GUIDE TO WORLDWIDE WEATHERFAX SERVICES. 16th Edition	
Joerg Klingenfuss	
INTERNET RADIO GUIDE. 1st Edition. Joerg Klingenfuss	
WEATHER REPORTS FROM RADIO SOURCES. Philip Mitchell	32 pages. £6.00
POCKET GUIDE TO RTTY AND FAX STATIONS. Bill Laver.	57 pages. \$3.95
RADIO DATA CODE MANUAL. 15th Edition. Joerg Klingenfuss	604 pages. £28.00
INTERCEPTING NUMBERS STATIONS. Langley Pierce	96 pages. \$9.95

DXTV

DXTV FOR BEGINNERS. Simon Hamer.	31 pages £3.95
GUIDE TO DX-TV. Keith Hamer & Garry Smith.	36 pages. £3.95
GUIDE TO WORLDWIDE TV TEST CARDS	\$4.95
THE ATV COMPENDIUM. Mike Wooding G6IQM	104 pages. £4.00

FREOUENCY GUIDES

1997 SUPER FREQUENCY LIST. ON CD-ROM. Joerg Klingenfuss.	
FERRELLS CONFIDENTIAL FREQUENCY LISTINGS 9th Edition	386 pages. £17.95
PASSPORT TO WORLD BAND RADIO 1997.	528 pages. £15.50
UK SCANNING DIRECTORY, 5th Edition.	540 pages. £18.50
VHF-UHF SCANNING FREQUENCY GUIDE. Bill Laver	
WEATHER REPORTS FROM RADIO SOURCES. Philip C. Mitchell	32 pages. \$6.00
WORLD RADIO TV HANDBOOK 1997.	608 pages. \$17.95

GENERAL

EAVESDROPPING ON THE BRITISH MILITARY. Michael Cannon.	£17.50
THE COMPLETE SHORT WAVE LISTENER'S HANDBOOK 4th Edition	
Hank Bennett, Harry Helms & David Hardy.	321 pages. £18.95
SHORT WAVE COMMUNICATIONS. Peter Rouse GU1DKD.	187 pages. \$4.50

MARINE

MARINE SSB OPERATION. J. Michael Gale.	96 pages. £11.95
SCANNING THE MARINE BANDS. F.F. O'Brian	
SHORTWAVE MARITIME COMMUNICATIONS. B. E. Richardson.	
SHIP TO SHORE RADIO FREQUENCIES. Ken Davies.	
SIMPLE GPS NAVIGATION. Mik Chinery.	% pages. £9.95

SATELLITE

Martin Davidoff K2UBC.

OTT ENGLISH AS	
AN INTRODUCTION TO AMATEUR COMMUNICATIONS SATELLITES	
BP290, A. Pickard,	102 pages. £3.95
AN INTRODUCTION TO SATELLITE COMMUNICATIONS BP326.	
F. A. Wilson	230 pages. £5.95
ARRL SATELLITE ANTHOLOGY 4th Edition	150 pages. \$8.95
NEWNES GUIDE TO SATELLITE TV. Derek Stephenson.	371 pages. £18.95
SATELLITE BOOK - A Complete Guide to Satellite TV Theory and P	
John Breeds.	280 pages. £32.00
SATELLITE EXPERIMENTER'S HANDBOOK 2nd Edition.	

.313 pages. £14.50

SAIELLIE PROJECTS HANDBOOK L. Hams	1/4 pages. \$14.99
SATELLITE TELEVISION. A layman's guide. Peter Pearson.	73 pages. £1.00
SATELLITE TELEVISION INSTALLATION GUIDE. 5th Edition. John Breeds	76 pages. £15.00
SPACE RADIO HANDBOOK (RSGB). John Branegan GM74IHJ	242 pages. £12.50
SATELLITE HACKERS HANDBOOK Colin A. Grellis.	120 pages. £18.75
WEATHER REPORTS FROM RADIO SOURCES. Philip. C. Mitchell	32 pages. \$6.00
WEATHER SATELLITE HANDBOOK. 5th Edition. Dr Ralph E. Taggart WB8DQT	192 pages. £15.50
WRTH SATELLITE BROADCASTING GUIDE. 1996 Edition. Bart Kuperus	366 pages. £17.95
SCANNING	

DC/E 11/1/10	
AN INTRODUCTION TO SCANNERS AND SCANNING BP311. L. D. Poole	
SCANNER BUSTERS 2. D.C. Poole.	
SCANNERS 2 INTERNATIONAL. Peter Rouse GU1DKD.	261 pages. \$9.95
SCANNERS 3 PUTTING SCANNERS INTO PRACTICE.	
New Edition 4th Revision. Peter Rouse.	271 pages. £9.95
SCANNING SECRETS. Mark Francis.	280 pages. £16.95

AMATEUR RADIO

ANTENNAS & TRANSMISSION LINES

2) SIMPLE AMAIEUK BAND AEKIALS BP12). E. M. NOII.	
25 SIMPLE INDOOR AND WINDOW AERIALS BP136. E. M. Noll.	
25 SIMPLE SHORT WAVE BROADCAST BAND AERIALS BP132. E. M. Noll.	
25 SIMPLE TROPICAL AND MW BAND AERIALS BP145. E. M. Noll.	54 pages. \$1.75
ALL ABOUT VERTCAL ANTENNAS. W. I. Orr W6SAI & S. D. Cowan W2LX.	192 pages. £8.50
ANTENNAS & TECHNIQUES FOR LOW BAND DXING (ARRL)	394 pages. £15.50
ANTENNA IMPEDANCE MATCHING (ARRL). Wilfred N. Caron	195 pages. £14.50
ANTENNAS FOR LOW BAND DXING. John Devoldere ON4UN	
ANTENNAS FOR VHF AND UHF BP301. 1. D. Poole.	104 pages. \$4.95
ARRL ANTENNA BOOK 17th Edition.	732 pages. £21.95
ARRL ANTENNA COMPENDIUM Volume One.	175 pages. £10.00
ARRL ANTENNA COMPENDIUM Volume Two.	208 pages. £10.00
ARRL ANTENNA COMPENDIUM Volume Three. Edited by Jerry Hall K1TD	236 pages. £12.50
ARRL ANTENNA COMPENDIUM Volume Four.	
BEAM ANTENNA HANDBOOK W. L. Orr W6SAI & S. D. Cowan W2LX.	268 pages. \$8.50
BUILD YOUR OWN SHORTWAVE ANTENNAS 2nd Edition. Andrew Yoder	
CUBICAL QUAD ANTENNAS 3rd Edition. William Orr W6SAI and Stuart Cowan V	W2LX
EXPERIMENTAL ANTENNA TOPICS BP278. H. C. Wright	70 pages. £3.50
G-QRP CLUB ANTENNA HANDBOOK	
Compiled and edited by P. Linsley G3PDL & T. Nicholson KA9WRL/GWOLNQ.	155 pages £7.25
HF ANTENNA COLLECTION (RSGB). Edited by Erwin David G4LQI.	233 pages. £10.99
HF ANTENNAS FOR ALL LOCATIONS (RSGB). Les Moxon G6XN.	
MORE OUT OF THIN AIR (PWP).	112 pages. \$6.95
PRACTICAL ANTENNAS FOR NOVICES, John Heys G3BDQ.	52 pages. \$6.30
PRACTICAL ANTENNA HANDBOOK 2nd Edition. Joseph J. Carr.	437 pages. £25.95
PRACTICAL WIRE ANTENNAS RSGB. John Heys G3BDQ.	100 pages. £8.95
RADIO AMATEUR ANTENNA HANDBOOK. W. L. Orr W6SAI & S. D. Cowan W2LX	188 pages. \$8.50
RECEIVING ANTENNA HANDBOOK. Joe Carr. 1	89 Pages. £17.50
SIMPLE, LOW-COST WIRE ANTENNAS FOR RADIO AMATEURS.	
W. L. Orr W6SAI & S. D. Cowan W2LX.	188 pages. £8.50
THE ANTENNA EXPERIMENTS GUIDE (RSGB) New Edition. Peter Dodd G3	SLDO
W1FB'S ANTENNA NOTEBOOK (ARRL). Doug DeMaw W1FB.	123 pages. £7.50

BEGINNERS (Inc. RAE)

AMATEUR RADIO FOR BEGINNERS (RSGB). Victor Brand G3JNB.	65 Pages. £3.50
AN INTRODUCTION TO AMATEUR RADIO BP257. L. D. Poole	150 pages. £3.50
AN INTRODUCTION TO THE ELECTROMAGNETIC WAVE BP315.	
F. A. Wilson	122 pages. \$4.95
THE BEGINNER'S HANDBOOK OF AMATEUR RADIO 3rd Edition.	
Clay Laster W5ZPV	398 pages. £15.95
ETI BOOK OF ELECTRONICS. Dave Bradshaw.	208 pages. £10.95
HOW TO PASS THE RADIO AMATEURS' EXAMINATION (RSGB)	. 0
Clive Smith G4FZH and George Benbow G3HB.	88 pages. \$8.75
PRACTICAL RECEIVERS FOR BEGINNERS (RSGB) John Case GW4HWR	165 pages. £12.00
THE NOVICE RADIO AMATEURS EXAMINATION HANDBOOK (BP375)	
lan Poole G3YWX.	150 pages. £4.95
THE RADIO AMATEURS' QUESTION & ANSWER REFERENCE MANUAL.	
Fifth Edition. Ray	Petri GOOAT. £13.95
RAE MANUAL (RSGB). G.L.Benbow G3HB.	127 pages. £8.75
RAE REVISION NOTES (RSGB). G.L.Benbow G3HB.	92 pages. £5.25
REVISION QUESTIONS FOR THE NOVICE RAE (RSGB). Esde Tyler GOAEC.	60 pages. £5.75

THE NOVICE LICENCE STUDENT'S NOTEBOOK. John Case GW4HWR. ..

SHORTWAVE RADIO LISTENING FOR BEGINNERS. Anita-Louise McCormick KA8KGI. TRAINING FOR THE NOVICE LICENCE A MANUAL FOR THE INSTRUCTOR (RSGB) John Case GW4HWR. WIFB'S HELP FOR NEW HAMS (ARRL). Doug DeMaw W1FB. CALLBOOKS AMATEUR RADIO CALL BOOK AND INFORMATION DIRECTORY (RSGB) 1997 Edition.	176 pages 610.0
TRAINING FOR THE NOVICE LICENCE A MANUAL FOR THE INSTRUCTOR (RSGB John Case GW4HWR. WIFB'S HELP FOR NEW HAMS (ARRL). Doug DeMaw W1FB. CALLBOOKS AMATEUR RADIO CALL BOOK AND INFORMATION DIRECTORY (RSGB), 1997 Edition.	176 pages 610 0
W1FB'S HELP FOR NEW HAMS (ARRL). Doug DeMaw W1FB. CALLBOOKS AMATEUR RADIO CALL BOOK AND INFORMATION DIRECTORY (RSGB), 1997 Edition.)
AMATEUR RADIO CALL BOOK AND INFORMATION DIRECTORY (RSGB, 1997 Edition.	101 pages. £6.7
AMATEUR RADIO CALL BOOK AND INFORMATION DIRECTORY (RSGB, 1997 Edition.	
1997 Edition.	,
	529 pages £13 5
INTERNATIONAL CALLBOOK 1997 Edition.	£20 9
JOINT CD/ROM (INT. & N.AMER.). 1997 Edition. NORTH AMERICAN CALLBOOK. 1997 Edition.	
NORTH AMERICALY CALLBOOK. 1997 Edition.	£20.9
COMPUTING	
ACCESS 95 ONE STEP AT A TIME BP408 AN INTRODUCTION TO COMPUTER COMMUNICATIONS BP177.	
R. A. Penfold. 7 HOW TO EXPAND, MODERNISE AND REPAIR PCs AND COMPATIBLES I	BP271
R. A. Penfold	166 pages £ 5.95
MS-OFFICE ONE STEP AT A TIME (BP402).	86 pages. \$5.9
MS WORD 95 EXPLAINED BP406	175 nages \$6.0
MS WORKS FOR WINDOWS 95 EXPLAINED BP405	175 pages. \$5.9
NEWNES COMPUTER ENGINEER'S POCKET BOOK Third Edition. Michael Tooley.	256 pages (12.0
PCs MADE EASY. Second Edition. James L.Turley.	38 pages, £15.9
THE INTERNET AND WORLD WIDE WEB EXPLAINED. I. Shellev.	130 pages, \$5.9
WINDOWS 95 EXPLAINED (BP400).	175 pages. \$5.9
EMC	
INTERFERENCE HANDBOOK. William R. Nelson WA6FQG.	250 pages. £9.50
THE RADIO AMATEUR'S GUIDE TO EMC (RSGB). Robin Page-Jones G3JWL	117 pages. \$8.9
HISTORICAL	
1934 OFFICIAL SHORT WAVE RADIO MANUAL. Edited by Hugo Gernsback	260 pages. £11.8
EXPERIMENTAL TELEVISION (1932)	312 pages. £11.75
SECRETS OF HOMEBUILT REGENERATIVE RECEIVERS (Rockey) THOSE GREAT OLD HANDBOOK RECEIVERS (1929 + 1934)	127 pages. £7.9
THE BRIGHT SPARKS OF WIRELESS (RSGB). G. R. Jessep G6JP	\$12.50
WORLD AT THEIR FINGERTIPS (RSGB).	307 pages. \$6.30
VISION BY RADIO (1925) (Jenkin)	140 pages. £7.8
MAPS AND LOG BOOKS	
AMATEUR RADIO LOGBOOK (RSGB).	
NORTH ATLANTIC ROUTE CHART. QTH LOCATOR MAP OF EUROPE.	
RADIO AMATEURS MAP OF THE WORLD.	980 x 680mm, 36.50
RECEIVING STATION LOG BOOK (RSGB).	
MICROWAVES	
AN INTRODUCTION TO MICROWAVES (BP312). F. A. Wiles	on. 134 pages. \$3.99
ARRL UHFIMICROWAVE EXPERIMENTER'S MANUAL Various Authors.	446 pages. £14.50
ARRL UHF/MICROWAVES PROJECT MANUAL RSGB MICROWAVE HANDBOOK VOLS 1, 2, 3	400 pages. £15.50
MUNOTATE HARDOOK TOLE 1, 2, J	(411 J) 336.00
OPERATING AND HANDBOOKS	
AMATEUR RADIO OPERATING MANUAL (RSGB). Ray Eckersley G4FTJ	
ARRL HANDBOOK FOR RADIO AMATEURS 1997 (ARRL). COMPLETE DX'ER. Bob Locher.	
HINTS AND KINKS FOR THE RADIO AMATEUR.	
Edited by Charles L. Hutchinson and David Newkirk.	129 pages. £9.50
	750 pages 621 00
RADIO COMMUNICATION HANDBOOK (RSGB).	81 pages. £3.99
KADIO COMMUNICATION HANDBOOK (RSGB). SETTING UP AN AMATEUR RADIO STATION BP300. I. D. Poole.	
oth Edition. Dick Biddulph G8PDS. SETTING UP AN AMATEUR RADIO STATION BP300. I. D. Poole.	
oth Edition, Dick Biddulph G8PDS.	
th Edition. Dick Biddulph G8PDS	220 pages. £11.50
SETTING UP AN AMATEUR RADIO STATION BP300. I. D. Poole. PACKET PRACTICAL GUIDE TO PACKET OPERATION IN THE UK. Wike Mansfield GGAWD NEW EDITION. PACKET RADIO PRIMER (RSGB). Dave Comber G8UYZ & Marryn Corft G8NZU.	266 pages. \$8.95
Sth Edition. Dick Biddulph G8PDS. SETTING UP AN AMATEUR RADIO STATION BP300. I. D. Poole. PACKET PRACTICAL GUIDE TO PACKET OPERATION IN THE UK. Mike Mansfield G6AWD NEW EDITION.	266 pages. \$8.95 278 pages. \$8.95
SETTING UP AN AMATEUR RADIO STATION BP300. I. D. Poole. PACKET PRACTICAL GUIDE TO PACKET OPERATION IN THE UK. Mike Mansfield G6AWD NEW EDITION. PACKET RADIO PRIMER (RSGB). Dave Comber G8UYZ & Marryn Corfi G8NZU. WOUR GATEWAY TO PACKET RADIO. Stan Horzepa WAILOU. YOUR PACKET COMPANION. Steve Ford WB8IMY.	266 pages. \$8.95 278 pages. \$8.95
The Edition. Dick Biddulph G8PDS. SETTING UP AN AMATEUR RADIO STATION BP300. I. D. Poole. PACKET PRACTICAL GUIDE TO PACKET OPERATION IN THE UK. Mike Mansfield G6AWD NEW EDITION. PACKET RADIO PRIMER (RSGB). Dave Comber G8UYZ & Marryn Corft G8NZU. WOUR GATEWAY TO PACKET RADIO. Stan Horzepa WAILOU. YOUR PACKET COMPANION. Steve Ford WB8IMY. PROPAGATION	266 pages. £8.99 278 pages. £8.99 170 pages. £5.99
PACKET PRACTICAL GUIDE TO PACKET OPERATION IN THE UK. Wike Mansfield GGAWD NEW EDITION. PACKET RADIO PRIMER (RSGB). Dave Comber G8UYZ & Marryn Corft G8NZU. WOUR GATEWAY TO PACKET RADIO. Stan Horzepa WALLOU. WOUR PACKET COMPANION. Steve Ford WB8IMY. PROPAGATION AN INTRODUCTION TO RADIO WAVE PROPAGATION BP293. LG. Lee.	
The Edition. Dick Biddulph G8PDS. SETTING UP AN AMATEUR RADIO STATION BP300. I. D. Poole. PACKET PRACTICAL GUIDE TO PACKET OPERATION IN THE UK. Mike Mansfield G6AWD NEW EDITION. PACKET RADIO PRIMER (RSGB). Dave Comber G8UYZ & Marryn Corft G8NZU. WOUR GATEWAY TO PACKET RADIO. Stan Horzepa WAILOU. YOUR PACKET COMPANION. Steve Ford WB8IMY. PROPAGATION	
PACKET PRACTICAL GUIDE TO PACKET OPERATION IN THE UK. Wike Mansfield GGAWD NEW EDITION. PACKET RADIO PRIMER (RSGB). Dave Comber G8UYZ & Marryn Corfi G8NZU WOUR GATEWAY TO PACKET RADIO. Stan Horzepa WAILOU. WOUR PACKET COMPANION. Steve Ford WB8IMY. PROPAGATION AN INTRODUCTION TO RADIO WAVE PROPAGATION BP293. J.G. Lee. LOW PROFILE AMATEUR RADIO - OPERATING A HAM STATION FROM ANYWHERE (ARRL). Jim Kearman KRIS.	
PACKET PRACTICAL GUIDE TO PACKET OPERATION IN THE UK. Wike Mansheld GGAWD NEW EDITION. PACKET RADIO PRIMER (RSGB). Dave Comber G8UYZ. & Marryn Corft G8NZU WOUR GATEWAY TO PACKET RADIO. Stan Horzepa WAILOU. WOUR PACKET COMPANION. Steve Ford WB8IMY. PROPAGATION AN INTRODUCTION TO RADIO WAVE PROPAGATION BP293. J.G. Lee LOW PROFILE AMATEUR RADIO - OPERATING A HAM STATION FROM A	

TEST EQUIPMENT	
GETTING THE MOST FROM YOUR MULTIMETER BP239. R. A. Penfold	102 pages 12.0
HANDS-ON GUIDE TO OSCILLOSCOPES. Barry Ross.	228 pages (17 0
HOW TO USE OSCILLOSCOPES & OTHER TEST EQUIPMENT BP267.	220 pages. 217.7
R. A. Penfold.	104 pages £3.5
MORE ADVANCED TEST EQUIPMENT CONSTRUCTION BP249. R. A. Pen	fold 102 pages \$3.5
MORE ADVANCED USES OF THE MULTIMETER BP265. R. A. Penfold.	96 nages 62 9
PRACTICAL TRANSMITTERS FOR NOVICES. John Case GW4HWR.	126 nages \$10.0
TEST EQUIPMENT FOR THE RADIO AMATEUR. Clive Smith G4FZH	170 pages. £10.9
VHF	
	1/2
ALL ABOUT VHF AMATEUR RADIO. W. L Orr W6SAL	163 pages. £9.5
N INTRODUCTION TO VHF/UHF FOR RADIO AMATEURS BP281. D. Poole.	102 0000 62 6
D. POOIC	102 pages. 33.5
ELECTRONICS	
A REFERENCE GUIDE TO BASIC ELECTRONICS TERMS BP286.	
A. Wilson.	472 pages. £5.9
REFERENCE GUIDE TO PRACTICAL ELECTRONICS TERMS BP287. A. Wilson.	421 pages (5.0
SEGINNERS GUIDE TO MODERN ELECTRONIC COMPONENTS BP285.	
A Penfold.	166 pages. £3.9
CIRCUIT SOURCE BOOK 1 - BP321. RA. Penfold.	182 pages. \$4.9
IRCUIT SOURCE BOOK 2 - BP322. R.A. Penfold.	214 pages. \$4.9
LECTRONIC HOBBYIST DATA BOOK. BP396. R. A. Penfold	242 pages. £5.9
ETTING STARTED IN PRACTICAL ELECTRONICS BP345. Owen Bishop. IEWNES AUDIO AND HI-FI ENGINEER'S POCKET BOOK Third Edition	198 pages \$4.9
ivian Capel.	
EWNE'S ELECTRONICS ENGINEER'S POCKET BOOK. Keith Brindley	306 pages. £12.9
OWER SUPPLY PROJECTS BP76. R. A. Penfold.	89 pages, \$2.5
RACTICAL ELECTRONIC FILTERS BP299. Owen Bishop.	
RACTICAL ELECTRONICS HANDBOOK. lan Sinclair.	439 pages, \$13.9
RACTICAL OSCILLATOR CIRCUITS BP393. A. Flind.	136 pages. £4.9
EST EQUIPMENT CONSTRUCTION BP248. R.A.Penfold	104 pages, \$2.9
71FB's DESIGN NOTEBOOK (ARRL). Doug DeMAW W1FB.	195 pages. £8.5
DATA	
RRL ELECTRONICS DATA BOOK. Doug DeMaw W1FB.	260 pages. \$8.9
ASIC RADIO & ELECTRONIC CALCULATIONS	
ising the Casio scientific calculator). Ray Petri GOOAT	£13.9
LECTRON TUBE LOCATOR. George H. Fathauer.	350 pages. £19.9
SSENTIAL CHARACTERISTICS (TUBES & TRANSISTORS)	
Original Publishers General Electric) Re-published by Antique Electronic Supply (Arizon	
ANDBOOK OF RADIO, TV, INDUSTRIAL & TRANSMITTING TUBE & V. QUIVALENTS.	
RACTICAL ELECTRONICS CALCULATIONS AND FORMULAE BP53.	
A. Wilson	249 pages. £3.9
ADIO AMATEUR AND LISTENER'S DATA HANDBOOK. Steve Money. 2	40 pages 24.9
ADIO DATA REFERENCE BOOK (RSGB) 6th Edition	252 pages \$2.5
ADIO FREQUENCY TRANSISTORS PRINCIPLES AND PRACTICAL APP	LICATIONS
orm Dye & Helge Granberg. ADIO VALVE GUIDE BOOKS 1-5	255 pages. £19.9
CA RECEIVING TUBE MANUAL (Original Publishers Radio Corporation Of Amer-published by Antique Electronic Supply (Arizona).	
CA TRANSMITTING TUBES	
Original Publisher Radio Corporation of America) Re-published by Antique	
ectronic Supply (Arizona)	318 pages. £9.95
ECRETS OF RF CIRCUIT DESIGN. Joseph Carr.	405 pages. £18.9
OLID STATE DESIGN FOR THE RADIO AMATEUR (ARRL).	20/
25 Hayward W7ZOI & Doug DeMaw W1FB. RANSMITTER HUNTING - RADIO DIRECTION FINDING SIMPLIFIED.	256 pages. £10.5
The state of the s	
oseph D. Moell & Thomas N. Curlee. RANSISTOR DATA TABLES (BP401).	325 pages. £21.9

PROJECTS

COIL DESIGN AND CONSTRUCTION MANUAL BP160. B.B. Babani 106 pages. \$3.95

HOW TO DESIGN AND MAKE YOUR OWN PCBs BP121. R. A. Penfold. 66 pages. \$2.50

MORE ADVANCED POWER SUPPLY PROJECTS BP192. R. A. Penfold. 92 pages. \$2.95

PROJECTS FOR RADIO AMATEURS AND SWLS BP304. R. A. Penfold. 92 pages. \$3.95

SHORT WAVE SUPERHET RECEIVER CONSTRUCTION BP276 R.A. Penfold. 80 pages. \$2.95

SIMPLE SHORT WAVE RECEIVER CONSTRUCTION BP275 R. A. Penfold. ...

I have heard it said that Spring is near. If that's the case, tidy up that bookcase and renew some of those old editions. As usual, a good and varied selection once more, plus some old favourites back in again. I also have some spare wallplanners for 1997, I can throw one in your package, just ask!

Bye for now 73 Michael

ORDER NOW ON (01202) 659930 OR PLEASE USE THE ORDER FORM ON PAGE 87.

..88 pages. £3.95

Fireside Reading

What can you read while you're all wrapped up warm and sat in front of the fire while outside it's just started to snow? Well, have a look at the five book profiles this month, make your choice, curl up and start that reading!

idio Listener's Guide 1

This is the ninth edition of the popular guide to all the radio stations in the UK. Full of interesting articles on broadcast radio stations and broadcasting in general, this A5 size 96 page book is a must for everyone who listens to radio.

Also included are listings of each national radio station's daily programming together with a coverage map showing the transmitters and the area they cover.

Lots of very useful information is packed into the Radio Listener's Guide 1997 Edition, which costs £4.50.



The UK Scanning
Directory

5th Edition

Over 42,500 VHF/UHF Frequencies
The Most Comprehensive Listing for the UK
Largest published Police Frequency List

The UK Scanning Directory covers everything from secret government frequencies to your local store detective. Also contained within its pages is what is claimed to be the largest police frequency listing ever published. This edition has been completely revised and updated and covers 25MHz to 1.8GHz.

If you own or use a scanner then this book is essential to enable you to get the most out of your scanner.

most out of your scanner.

The UK Scanning Directory costs
£18.50 post free! (UK only)

UK Scanning Directory

To order any of the titles mentioned on these two pages please use the Or

der Form in this issue or telephone Michael or Shelagh on (01202) 659930.



LISTINGS exclusive of North America and Hawaii

TRACE BOILD.

Third Edition

Third Edition

UNDERSTANDING
ACARS

Aborded Communications Addressing and Reporting System

Page 18 the information your need to understand and decode File Accrain Communications Addressing and Reporting System

Page 10 Person

Page 10 Person

Page 10 Person

Page 11 Perso

This is the third edition of understanding ACARS, (Aircraft Communications Addressing and Reporting System). Radio enthusiasts who enjoy aeronautical listening will find that ACARS monitoring provides an interesting new insight into aircraft communications. This book provides the information you need to interpret and understand these messages.

Message types and formats are clearly defined and abbreviations are fully explained. There are also useful tables of airline and airport identifiers contained within the 92 pages.

At only £9.95, it's well worth it.

Radio Amateur Call Book International Listings

Radio Amateur Call Book North American Listings

Strengthen your shack table, the 1997 editions of both the Radio Amateur Call Book International Listings and Radio Amateur Call Book North American Listings are now available from the SWM Book Store.


Essential reference books if you are a regular DXer of amateur stations, these two large books between them cover the callsigns and details of 1 433 785 amateurs throughout the world. The *North American Listings* cover North America and include Hawaii and US possessions, while the

International Listings deals with the rest of the world.


Also included are many useful sections dealing with subjects as diverse as world-wide QSL bureaux, Reciprocal licences, census of amateur radio licences, DXCC

Countries List, call sign allocation tables, radio amateur prefixes, 6 and 10m beacon lists, etc., etc.

Radio Amateur Call Book International Listings and Radio Amateur Call Book North American Listings cost £20.95 each.



der Form in this issue or telephone Michael or Shelagh on (01202) 659930.



ADVERTISERS INDEX

Aerial Techniques
Air Supply71
AKD68
AOR22/23
ASK32
Aviation Hobby Centre71
Billington Export85
Chevet Supplies63
Cirkit Distribution61
Computer Aided Technologies78
Datong Electronics75
ERA80
Fairhaven Electronics85
Ferrells Confidential
Frequency List68
Flightdeck85
Garex Electronics71
Haydon Communications 17, 18/19

Holdings Amateur Electronics85
Howes, C M65
Icom UKIBC
Interproducts75
Javiation61
Jaycee Electronics85
Klingenfuss Publications78
Lake Electronics78
Link Electronics80
Lowe Electronics12/13, OBC
Martin Lynch & Son45, 46/47
Mauritron Technical Services85
Momentum Communications61
Monitoring Times65
Multicomm 200056/57
Nevada Communications
IFC/1, 36/37
Northern Shortwave Centre85

Optoelectronics	2
PCB Service	71
PDSL	85
Pervisell	78
PhotAvia Press	80
Practical Wireless	92
Rapid Results College	85
Roberts Radio	41
Shenzi	80
Shortwave Shop	85
Simon Collings	85
SMC	31
Solid State Electronics	80
SRP Trading	50/51
Timestep Weather Systems	75
Waters & Stanton	26/27
Wellbrook Communications	85

PUBLISHED on the fourth Thursday of each month by PW Publishing Ltd., Arrowsmith Court, Station Approach, Broadstone, Dorset BH18 8PW. Printed in England by Southernprint (Web Offset), Factory Road, Upton Industrial Estate, Poole, Dorset BH16 5SN. Tel: (01202) 622226. Distributed by Seymour, Windsor House, 1270 London Road, Norbury, London SW16 4DH. Tel: 0181-679 1899, Fax; 0181-679 8907, Telex: 881245. Sole Agents for Australia and New Zealand – Gordon and Gotch (Asia) Ltd.; South Africa – Central News Agency Ltd. Subscriptions INLAND £25, EUROPE £28, OVERSEAS (by ASP) £30, payable to SHORT WAVE MAGAZINE, Subscription Department, PW Publishing Ltd., Arrowsmith Court, Station Approach, Broadstone, Dorset BH18 8PW. SHORT WAVE MAGAZINE is sold subject-to the following conditions, namely that It shall not without the written consent of the publishers first having been given, be lent, re-sold, hired out or otherwise disposed of by way of trade at more than the recommended selling price shown on the cover and that it shall not be lent, re-sold, hired out or otherwise disposed of in a mutilated condition or in any unauthorised cover by way of Trade, or affixed to or as part of any publication or advertising, literary or pictorial matter whatsoever.

COM





If you want to hear everything that's going down on the streets, then the R8500 is for you. Covering 100kHz~2GHz in all modes the R8500 gives you the chance to be a REAL nosey-parker! The R8500 includes IF shift, APF, direct RS-232C computer compatability and will appeal to professionals and serious listeners who demand top performance - but not top prices.

ICOM... manufacturers of top performing base-stations, mobiles, handheld transceivers and receivers.

Icom (UK) Ltd. Sea Street Herne Bay Kent CT6 8LD.

General Operator: 01227 743000 - Sales & Service: 01227 74174 Fax: 01227 741742

INTERNET: http://www.lcomuk.co.uk/

E-MAIL: Icomsales@icomuk.co.uk.

Count on us!

TO EVERYTHING THAT'S GOING ON

The Lowe receiver range

- HF-150
 Your first 'real' receiver
- HF-150M
 Marine version of the HF150
- SP-150

 Matching speaker/filter for the HF150
- PR-150
 RF preselector for the HF150
- RK-150
 Stack and rack system
- HF-225
 Higher specification h.f. receiver
- HF-225E
 Super high performance model
- HF-250E

 New top line receiver



Distributors and dealers in most countries

Contact Lowe
Electronics to find out
your nearest dealer

Tel: (01629) 580800 Fax: (01629) 580020



Manufactured by:

Lowe Electronics, Chesterfield Road, Matlock, Derbyshire, DE4 5LE, UK **ICOM**

the super receiver with street-credibility





If you want to hear everything that's going down on the streets, then the R8500 is for you. Covering 100kHz-2GHz in all modes the R8500 gives you the chance to be a REAL nosey parker! The R8500 includes If shift, APF, direct R\$-232C

computer compatability and will appeal to professionals and serious listeners who demand top performance - but not top prices.

ICOM... manufacturers of top performing base-stations, mobiles handheld transceivers and receivers.

Icom (UK) Ltd. Sea Street Herne Bay Kent CT6 8LD.

General Operator: 01227 743000. Sales & Service: 01227 741741 Fax: 01227 741742.

INTERNET: http://www.icomuk.co.uk/

E MAIL: icomsales@icomuk.co.uk.




BIG EARS

IS HERE! LISTEN TO EVERYTHING THAT'S GOING ON

The Lowe receiver range

- HF-150
 Your first 'real' receiver
- HF-150M
 Marine version of the HF150
- SP-150
 Matching speaker/filter for the HF150
- PR-150
 RF preselector for the HF150
- RK-150
 Stack and rack system
- Higher specification h.f. receiver
- HF-225E
 Super high performance model
- HF-250E

 New top line receiver



Distributors and dealers in most countries

Contact Lowe Electronics to find out your nearest dealer

Tel: (01629) 580800 Fax: (01629) 580020



Manufactured by:
Lowe Electronics,

Chesterfield Road, Matlock, Derbyshire, DE4 5LE, UK COM





If you want to hear everything that's going down on the streets, then the R8500 is for you. Covering 100kHz~2GHz in all modes the R8500 gives you the chance to be a REAL nosey-parker! The R8500 includes IF shift, APF, direct RS-232C computer compatability and will appeal to professionals and serious listeners who demand top performance - but not top prices.

ICOM... manufacturers of top performing base-stations, mobiles, handheld transceivers and receivers.

Icom (UK) Ltd. Sea Street Herne Bay Kent CT6 8LD.

General Operator: 01227 743000 - Sales & Service: 01227 74174 Fax: 01227 741742

INTERNET: http://www.lcomuk.co.uk/

E-MAIL: Icomsales@Icomuk.co.uk.

Count on us!


TO EVERYTHING THAT'S GOING ON

The Lowe receiver range

- HF-150
 Your first 'real' receiver
- HF-150M
 Marine version of the HF150
- SP-150

 Matching speaker/filter for the HF150
- PR-150
 RF preselector for the HF150
- RK-150
 Stack and rack system
- HF-225
 Higher specification h.f. receiver
- HF-225E
 Super high performance model
- HF-250E

 New top line receiver



LOWE

Countries

Contact Lowe
Electronics to find our
your nearest dealer

Tel: (01629) 580800 Fax: (01629) 580020 Manufactured by:

Lowe Electronics, Chesterfield Road, Matlock, Derbyshire, DE4 5LE, UK