**ISSN 0037** 

You're Just Not A Serious Listener Without SWM

Effected Special

John Wilson on Filters in Receivers

MFJ-784B Digital Signal Processing Filter Reviewed

Build a Signal Processor



Sony ICF-SW1000T Reviewed



COMPETITION WIN an AOR AR7030
Communications Receiver



UBC860XLT

A stylish designer base station scanner which offers 100 memory channels and a 12 band coverage including 800MHz. Features Uniden's patented TWIN TURBO scan and search facility. The BC860XLT represents the best value for money in the home base scanner market - covering all of the most

popular bands including the Amateur VHF and UHF bands, Civilian Airband, Marine & PMR, plus the high UHF 800MHz band.

Features include manual keyboard entry with auto track tuning and a unique data skip option for bypassing unwanted data transmissions. It also helps to reduce birdies!

- Full frequency LCD display Programmable delay 10 priority channels Automatic squelch
- 3-day memory back-up Channel lock-out and priority
- Frequency coverage 66-88, 108-174, 406-512, 806-956MHz
- Scan/Search speed: Max 100 ch/steps per sec (300 ch with Turbo on) Power requirements: 12V DC via. supplied 240V AC mains adapter

PRICE £ 139.00

uniden

Bearcat

The new UBC 65 XLT offers outstanding value for money with 10 memory channels and wide frequency coverage. It will prove especially popular for Amateur radio, Ship to Shore, Land Mobile and Public Service coverage Features 10 channels, 8 band coverage, 2 digit LCD display, memory backup, keyboard lock switch and channel



lockout and battery low indicator. Accessories included are charger and earphone. Frequency coverage: 66 -88, 137 - 174, 406 - 512 MHz. Scan speed: 10 channels per second. Required: 5 x AA Nicads or 12 VDC adaptor

PRICE £95.95



uniden

#### **UBC** 3000XLT

A superior 400 channel handheld from the Uniden stable, offering a near continuous coverage from 25-550MHz and 760-1300MHz. Reception modes include AM, FM and Wide FM, user selectable (FM & WFM only on the upper bands). Automatic search, priority channel and selective scan delay. Turbo scan/search facility offers 300 channels per second in search mode and 100 channels per second in normal mode. With a switchable delay of approximately 2 seconds. Backlight LCD display and fully functional keypad for direct frequency entry.

#### **Accessories included:**

- belt-clip = earphone = case
  - flexible antenna together with 240V AC adapter/charger.

PRICE £249.95

#### **UBC**9000XLT

A new 500 channel base station model covering 25MHz to 1.3GHz in two continuous bands (25-550MHz and 760-1300MHz). Featuring

Twin Turbo scan & search modes with 10 user definable priority channels. Easy to read farge LCD display and manual tuner together with direct frequency keypad make up a very professional front panel. User selectable modes covering AM, FM and Wide FM modes. Selectable receiver attenuator, delay and data options are available direct

from the keyboard. For unattended operation

the 9000XLT has an automatic tape recorder ON/OFF and tape output feature! Accessories

> included: AC mains power adapter, telescopic antenna and owners manual

> > PRICE £325.00





**ALL UNIDEN MODELS** 

ARE ( APPROVED





#### **UBC220XLT**

The UBC 220 XLT is an easy to use scanner with 200 memory channels. Includes 10 band coverage, automatic search, priority channel and selective scan delay. Display light, automatic lockout and direct channel access. Also includes Belt clip, earphone case and flexible antenna accessories. Frequency coverage: 66 - 88, 108 174, 406 - 512, 806 - 956 MHz. Scan speed 100 channels per second scanning and 25 frequencies per

second in search mode.

PRICE £ 189.95

#### UBC120XLT

#### **Handheld**

A new compact designed handheld featuring Twin Turbo Scan & Search, and a preprogrammed SVC (service) search facility which allows you to toggle the aircraft, marine and other service bands in search mode.

For maximum convenience in monitoring, the 120XLT has 100 memories arranged in 10 banks plus 10 priority channels enabling you to keep track of your favourite frequencies. Channel lock-out and unique data skip facility are also

included. Full frequency LCD display with direct frequency entry keyboard. Complete with NiCad battery and charger, belt clip, earpiece and rubber duck antenna.



- - Trade & Export 01705 698113
    - Fax 01705 0 690626

Frequency coverage: 66-88, 108-174, 406-512MHz

PRICE £ 39.00

189 London Road, North End, Portsmouth, PO2 9AE



into the world of communications. **FEATURES** 

- Records up to 400 unique frequencies in memory.
- Records up to 255 hits on each frequency in memory.
- 10MHz 1.4GHz single frequency range.
- Records frequencies automatically with Patented Digital Auto Filter & Digital Auto Capture.
- Reaction Tune the AOR AR8000, AR2700, ICOM R7000, R7100, R9000, Radio Shack Pro 2005/2006 with OS456 installed, and the Radio Shack Pro 2035/2042 with OS535 installed.
- · All frequencies are automatically saved until deleted.
- Interface to a PC with the optional **OPTOLINX** or **CX12AR** for data download.
- Custom 10 digit LCD display with automatic EL backlighting.
- 16 segment RF signal strength bargraph.
- Pager style vibrator for discreet recording. Distinctive beeper indicates frequency detection.
- Rapid charge NiCads with AC charger supplied; 2 hour recharge and 8-10 hour battery discharge.

446,100

Frequency Range: 10MHz - 1.4GHz Input Amplifier: 50 Ohm vswr <2:1 Sensitivity: 1mV 30MHz - 900MHz Maximum Input: +15dBM, 50 milliwatts Display: 10 digit LCD with backlight

Operating Time: 8 - 10 hours

Power: 2VDC 1 Amp wall plug adapter for rapid charging. 6VDC 130mA minimum operating power required. AC90 adapter supplied.

#### Direct Order Line: 1-800-327-5912

MADE IN USA

•Using the optional SAC8000 is a snap-Just

plug and play. \$AC8000 includes cable, back panel with slot, and velcro attachments.

5821 NE 14th Avenue • Ft. Lauderdale, FLA. 33334 • Tel. 954•771•2050 Fax 954•771•2052

#### HAYDON COMMUNICATIONS

Tel:0181 •951 •5781 Fax: 0181 •951 •5782

#### **NEVADA COMMUNICATIONS**

132 High Street • Edgeware • Middlesex • HA8 7EL 189 London Rd. • Portsmouth • Hampshire PO29AF Tel: (01705) 662145 Fax: (01705) 690626

#### **WATERS & STANTON ELECTRONICS**

22 Main Road • Hockley • Essex • SS5 4QS Tel: (01702) 206835 Fax: (01702) 205843

#### short wave magazine

Vol. 54 ISSUE 4 APRIL 1996

#### **ON SALE MARCH 28** Next issue on sale APRIL 25

EDITOR: Dick Ganderton, C. Eng., MIEE, G8VFH ASSISTANT EDITOR: Kevin Nice, BRS95787, G7TZC EDITORIAL ASSISTANT: Zoë Shortland ART EDITOR: Steve Hunt PAGE LAYOUTS: Jon Talbot, Marcus Hall

Arrowsmith Court, Station Approach, Broadstone, Dorset BH18 8PW

Telephone: (01202) 659910 Facsimile: (01202) 659950

If you wish to send E-mail to anyone at SWM then our Internet domain name is:

#### pwpub.demon.co.uk

Simply add the forename of the person you wish to contact. For example:

dick@pwpub.demon.co.uk

BOOK SERVICE, SUBSCRIPTIONS, BACK ISSUES ETC.: CREDIT CARD ORDERS: (01202) 659930 (Out-of-hours service by answering machine)

#### ADVERTISEMENT DEPARTMENT ADVERTISEMENT MANAGER:

Roger Hall G4TNT

Telephone: 0171-731 6222 Facsimile: 0171-384 1031 Mobile: (0585) 851385

ADVERTISEMENT DEPARTMENT (Broadstone)

Lynn Smith (Advertisement Sales)

Carol Trevarton (Advertisement Production)

Telephone: (01202) 659920 Facsimile: (01202) 659950

#### © PW PUBLISHING LTD. 1996.

Copyright in all drawings, photographs and articles published in Short Wave Magazine is fully protected and reproduction or imitation in whole or in part is expressly forbidden. All reasonable precautions are taken by Short Wave Magazine to ensure that the advice and data given to our readers is reliable. We cannot, however, guarantee it and we cannot accept legal responsibility for it. Prices are those current as we go to press. Short Wave Magazine, USPS No. 006996, is published monthly for £25 (UK) per year by PW Publishing Ltd., Arrowsmith Court, Station Approach, Broadstone, Dorset BH18 BPW. Second Class Postage paid at South Hackensack. Postmaster: Send USA address changes to Royal Mail Userpational. (27) Perutsee International (27) Perutsee Internation Royal Mail International, c/o Yellowstone International, 2375 Pratt Boulevard, Elk Grove Village, IL 60007-5937

#### Cover Subject

#### Filters, filters, filters ......

Photo.'Tex 'Swann



# CONTENTS

**Little Wonder Mains Aerial** Jürgen F. Hemme HB9ANR

Tape Aids for the DXer Dick Moon

**Barlow Wadley Receiver** Ben Nock G4BXD

**Filters in Receivers** John Wilson G3PCY

**Audio Signal Processor** Robert Penfold

MFJ-784B Tuneable DSP Filter - Review Mike Richards G4WNC

Sonv ICF-SW1000T - Review Peter Shore

> Coming in SWM this year **Wood Norton Listeners'** Convention - Book NOW! Competition - Win an AOR AR7030 **Special Offer** More savings for our readers

59

13

45

55

#### Regular Columns

Airband	62	Satellite TV News	57
Amateur Bands Round-up	60	Scanning	64
Bandscan Europe	52	Special Offer	59
Book Store	79	SSB Utility Listening	61
Decode	70	Trading Post	77
DXTV	54	What's in PW	63/5
Editorial The State of the Stat	4		
Grassroots	6		
Info in Orbit	67		
Junior Listener	7	First Control of the	
Letters	(4		1 1
LM&S	73		11/11/1/
News	8		WINT
Off the Record	51	11,010	
Order Form	78	0 1 10	
Propagation Extra	59		
Propagation Forecast	58	Good Lister	
Rallies	6		

OISCLAIMER. Short Wave Magazine wishes in no way to either condone, or encourage, listeners to monitor frequencies and services which are prohibited by law. We respectfully refer you all to both the Wireless Telegraphy Act 1949, and the Interception of Communications Act 1985. Some of the products offered for sale in advertisements in this magazine may have been obtained from abroad or from unauthorised sources. Short Wave Magazine advises readers contemplating mail order to enquire whether the products are suitable for use in the UK and have full after-sales back-up available. The Publishers of Short Wave Magazine wish to point out that it is the reponsibility of readers to ascertain the legality or otherwise of items offered for sale by advertisers in this magazine.



#### **SWM SERVICES**

#### Subscriptions

Subscriptions are available at £25 per annum to UK addresses, £28 in Europe and £30 overseas. Subscription copies are despatched by accelerated Surface Post outside Europe. Airmail rates for overseas subscriptions can be quoted on request. Joint subscriptions to both Short Wave Magazine and Practical Wireless are available at £42(UK) £47 (Europe) and £51 (rest of world).

#### Components for SWM Projects

In general all components used in constructing SWM projects are available from a variety of component suppliers. Where special, or difficult to obtain, components are specified, a supplier will be quoted in the article.

The printed circuit boards for *SWM* projects are available from the *SWM* PCB Service, Badger Boards, 80 Clarence Road, Erdington, Birmingham B23 6AR. Tel: 0121 - 384 2473.

#### Photocopies and Back Issues

We have a selection of back issues, covering the past three years of SWM. If you are looking for an article or review, or whatever that you missed first time around, we can help. If we don't have the whole issue we can always supply a photocopy of the article. Back issues are £2.60 each, photocopies are also £2.60 per article, plus £1.00 for subsequent parts of serial articles.

Binders, each taking one volume are available for £5.50 plus £1 P&P for one binder, £2 P&P for two or more, UK or overseas. Please state the year and volume number for which the binder is required. Prices include VAT where appropriate.

Orders for back numbers, binders and items from our Book Service should be sent to: PW Publishing Ltd., FREEPOST, Post Sales Department, Arrowsmith Court, Station Approach, Broadstone Dorset BH18 8PW, with details of your credit card or a cheque or postal order payable to PW Publishing Ltd. Cheques with overseas orders must be drawn on a London Clearing Bank and in Sterling.

Credit card orders (Access, Mastercard, Eurocard or Visa) are also welcome by telephone to Broadstone (01202) 659930. An answering machine will accept your order out of office hours and during busy periods in the office. You can also FAX an order, giving full details to Poole (01202) 659950.

#### Technical Help

We regret that due to Editorial time scales, replies to technical queries cannot be given over the telephone. If you require help with problems relating to topics covered by *SWM*, please write to the Editorial Offices, we will do our best to help and reply by mail.

## **EDITORIAL**

#### Waveguide

The BBC World Service announced recently that their long-running and popular *Waveguide* programme was to finish at the end of March this year after a run of 16 years. This will leave the BBC as the only major international broadcaster without a regular programme for the DXer. One of the reasons given for the decision was the lack of any ten minute slots in the new broadcasting schedules.

World Service has announced that there will be an eight-part series giving basic listening advice to be aired in the coming autumn. Informed sources have indicated that it is hoped to give airtime to a new media programme from April next year, but this is not yet certain.

A lot of disappointed listeners have already expressed their reactions to World Service. If you, also, feel strongly about this ill-conceived decision, write to World Service to express your views. Address your letters to: Audience Correspondence, BBC World Service, Bush House, London WC2B 4PH.



Dick Car Gura

#### **Translating Manuals**

While reading the instruction manual for the Sony ICF-SW1000T, reviewed by Peter Shore in this issue, my eyes alighted upon an intriguing section headed 'To fall asleep while listening to the desired broadcast - Sleep timer'. I find that I don't need a 'sleep timer' to get this effect - what I really need is something that will keep me awake! An 'Awake timer', perhaps? I wonder if the other language translations from the original Japanese manual offer such gems?

Dick Ganderton G8VFH

IF YOU HAVE ANY POINTS OF VIEW THAT YOU WANT TO AIR PLEASE WRITE TO THE EDITOR. IF YOUR LETTER US PUBLISHED YOU WILL RECEIVE A £5 VOUCHER TO SPEND ON ANY SWM SERVICE



#### Dear Sir

Whilst I look forward to your excellent magazine every month, I was wondering why you have never run an article on the maintenance and restoration of the Racal RA17. I have often seen these sets at radio rallies and some are working and some do not and I have been very tempted to purchase one, but as my knowledge of electronics is limited, I am quite wary about doing so.

Would it be too much for me to hope that you could run an article on this most excellent set which is idea for those starting out as short wave listeners as you did for the AR88 and the R1155?

#### Alan Dry Bransholme Hull

Alan, we rely, for this type of restoration article, upon authors who bave undertaken a restoration of these increasingly rare receivers and documented and photographed the process. We would consider publishing such an article if one were available. Perhaps one of our readers is in a position to help here, by producing such an article based on their restoration experiences. - KN.

#### Dear Sir

I refer to the letter from G. Fry of Freshwater, Isle of Wight (Feb. issue) regarding leaking batteries as I, too, have experienced the same problem on two occasions. He asks why they wished to examine/repair his sets - I will tell him.

The defective batteries leak an alkaline electrolyte which is highly corrosive and while the set may be working fine now, he may find that at some time in the future they will fail due to corrosion caused by the

leaking electrolyte finding its way into the innards of his sets.

I can vouch for the corrosive nature of this electrolyte from the damage caused to my slate chimney breast and polished wood gas fire.

Repairs cost &1<sup>-5</sup>, which amount was paid by the battery manufacturers promptly and without demur and the defective batteries were replaced threefold.

J. A. Senior G7RXS Enderby Leicester

The Editor reserves the right to shorten any letters for publication but will try not to alter their sense. Letters must be original and not have been submitted to any other magazines. The views expressed in letters published in this magazine are not necessarily those of Short Wave Magazine.

Is there something you want to get off your chest? Do you have a problem fellow readers can solve? If so then drop a line to the Editor.



#### Dear Sir

I was recently fortunate enough to have been given an Amiga 500 computer together with hard-drive, monitor, colour printer etc. Prior to this, I purchased an AR3000A communications receiver, which as you will be aware, is computer controllable. Following a telephone conversation with AOR (UK) Ltd., it became apparent that there is no 'commercially available' software compatible with the Amiga 500 or any other Amiga for that matter.

As a regular reader of SW.M, I have noticed that computer related articles have been causing quite a stir during the closing months of 1995 and although I am by no means 'computer orientated' I would cherish the thought of being able to combine technology with excellence, or convenience with pleasure.

May I request through your magazine for owners or previous owners of the AR3000A who have used

#### To: dick@pwpub.demon.co.uk Subject: Letters

Whilst recently browsing around a large Radio Specialist Store, I overheard a lady and gentleman discussing the merits of a short wave radio. The gentleman was trying to explain why he wished to purchase the dearer of the two units he was looking at, and his wife was trying to understand the benefits of the dearer receiver.

The gentleman explained that the radio he wished to purchase could be operated by computer control, to which she replied "but you have not got a computer". I know from experience at this point the gentleman wanted to say "no, but I am going to get one", but he let the moment pass. His wife then came back on him with

this receiver in conjunction with the Amiga to pass on the relevant information which would enable others like myself to enjoy this hobby to its fullest.

May I also point out that I have written to you previously on the subject of 'musical discones' and to my bewilderment the response was overwhelming as I recall, prompting a reply from New Zealand, which I noted several issues later.

Now, let me take this opportunity to wish you and all the staff at SW.V best wishes and say that I am continually looking forward to yet another issue of SW.W.

A. S. Webb Risca Gwent

This is the sort of problem that the new 'ShackWare' column will be addressing - Ed.

"what will the computer do for you?", His reply I can only hope was to cut short a full explanation of computer benefits in the store, as he shot himself in the foot stating that "All of the controls on the Radio can be operated from the computer".

The reply came as I would have expected from my wife "Oh I see, you want the dearer radio which is computer controlled, but you have not got a computer to control it, and when you get a computer all it will do is press the buttons on the dearer radio which you could do on the cheaper one with your finger". Needless to say, she helped carry out all of the packages including the computer operated radio.

Dave Lloyd...via the 'net

#### Dear Sir

My interest in radio started during World War II when I was a WOp/Air in the Royal Air Force using the T1154 and the R1155. I am now in my 70s and retired and so I have more time to enjoy radio as a hobby and it was with great interest I followed the correspondence on the pros and cons of having a computer column in

Unlike todav's youngsters who are taught all about computers at school, I have very little knowledge of what they are capable of doing and was delighted to read your editorial in the February SWM that you have decided to include in SWM a new 'ShackWare' column. Having read Jerry Glenwright's article I was very impressed with his approach to the subject and felt sure that his articles would be of great help in enabling me to increase my enjoyment of radio by being able to understand and use a computer in radio.

However, I am disappointed in

one respect. In your editorial you stated that 'ShackWare' will only be one page every third issue. For people of my generation to only have four pages of information a year on what to us is a new subject is not very much. I feel sure that many of your readers are in the same situation as myself and would welcome the amount of articles per year to be increased. Could you not ask for their views and if the demand is there, increase the number of articles

Thank you for your consideration in this matter.

#### Roy K. Woodman West Malling Kent

accordingly.

A very delicate matter this. As I stated when introducing the new column, I have no plans to increase space given to 'ShackWare'. - Ed.

#### Dear Sir

I have been taking SWM regularly since last summer and being a beginner, have found the articles both enlightening and riveting! Brian Oddv's LM&S is, for me, compulsive reading whatever some other readers think!

I've corresponded with Brian several times and the help he has given has been invaluable in pointing me in the right direction. Being an ex-BBC World Service engineer for many years, Brian is my 'professor'!

I'm, no doubt, one of your many devoted readers out here who use portable RXs. Mine is a Sangean ATS 803A + 30m long wire. Are there are fellow 803A owners who'd be interesting in meeting, say, twice a year, to exchange hints and tips? Venue to be agreed (e.g. Union Jack Club in London).

Any 803A owners are invited to

contact me either by 'phone or letter and we can take it from there. After getting a compact/portable receiver, the next stage, I've found, is to tweak it to improve reception. How about some articles on a.t.u.s and baluns, comparative tests of the various makes and performance ratings a la Passport To World Band Radio (e.g. Shenzi, Global, Howes).

The worst thing about SWM is having to wait a month for the next issue! Meanwhile, my sincere appreciation for a really terrific publication. Congratulations and happy listening.

Stan Watkins 7 Carlisle Road **Brondesbury** London NW6 6TL Tel: 0181-723 5781

We are pleased to announce the results of the Christmas competition.

The main prize of a Sangean ATS 818 portable short wave receiver kindly donated by Nevada Communications is winging its way to Martin Tiller of Bristol.

The three runners-up who receive a years subscription to SWM are, A. J. Budd of Southport, R. Bliss of Poole and D. Kirman of Greenford. Congratulations to the successful entrants.

If you want to try your luck again, don't miss the competition to win an AOR AR7030 starting in this issue.

# Send all details of your club's up-and-coming events to: Lorna Mower, Short Wave Magazine, Arrowsmith Court, Station Approach, Broadstone, Dorset BH18 8PW. Please tell us your County and keep the details as brief

#### rallies

\*March 31: The Magnum Radio & Computer Rally will be held at the Magnum Leisure Centre, Harbourside, Irvine, open to the public from 11am. Organised by Cunninghame & District Amateur Radio Club, this will be the 8th Magnum Rally, which attracts over 1000 people from all over the UK. For more information, contact Robbie Vennard GMOSEI on Tel/FAX: (01294) 215457.

March 31: Thames Valley Electronics Rally is to be held at Kempton Park Racecourse, Staines Road East, Sunbury On Thames, Middlesex. Doors open 10.30am to 4.30pm. There will be refreshments and a bar available. Admission is £1.50 for adults, OAPs £1 and children up to 14 years old free. The entire event is on one level. There will be retailers, accessory suppliers, antenna suppliers, a Bring & Buy stall, etc. More information can be obtained from HD Promotions on (01494) 450504.

April 5: The Bangor & District Amateur Radio Society will be hosting a talk by Rob Mannion G3XFD, Editor of Practical Wireless in the Winston Hotel, Bangor, Co. Down. It will commence at 8pm and all are welcome. The hotel lies along the seafront opposite the marina. Refreshments will be available and there is ample car parking available, opposite the venue. Further information from Terry Gl3USS on (01247) 473948.

April 7: The Feltham and Hounslow Sea Cadets are holding April 7 The retinal and nounsion Sea cades are nothing their Computer and Radio Rally at Feitham and Hourslow Sea Cadet Corps, 2 Popular Way, Feitham, Middlesex TW13 7AB. Doors open at 10am and entrance fee is £1, children under 14 accompanied by an adult go free. Refreshments will be available. Talk-in on S22. Allan on (01784) 456486.

April 14: The Cambridgeshire Repeater Group annual rally will take place again this year at the Philips Telecom Catering Centre, St Andrews Road, Cambridge. The event will feature an auction sale, trade stands, Bring & Buy and a car boot trading area. More information can be obtained from Paul Dyke GOLUC on (01920) 821536.

April 14: Bury Radio Society Annual Rally will be held at April 14: Bury Radio Society Annual Hally will be held at the Castle Leisure Centre, Bolton St, Bury, Doors open at 11am and 10.30am for disabled visitors. The Bring & Buy will be Irun by members of the Rochdale ARS. Refreshments and a licensed bar will be available. Facilities for the disabled. The Leisure Centre is next to East Lancs Railway (steam preservation line), so why not bring all the family and have an enjoyable day out. Laurence G4KLT on 0161-762 9308.

April 14: Lincolnshire AMS '96 - Computer & Electronics Show, Springfields Exhibition Centre, Springfields Gardens, Camelgate, Spalding, Lincolnshire. Entrance fee for adults is £2.50, QAPs £2.30 and children under 14 free. There will be a wide range of new and second user goods, accessories, electronic components, multimedia, CDs, software, upgrades, consumables, etc., there will also be a Bring & Buy. Sharward Promotions, Upland Centre, 2 Upland Road, Ipswich, Suffolk IP4 5BT. Tel: (01473) 741533.

April 14: The Swansea Amateur Radio Society are holding their Amateur Radio & Computer Show at the Swansea Leisure Centre. Doors open 10.30am to 5pm. Entrance fee is £1 for adults and 50p for children. There will be trade stands, Bring & Buy, local repeater groups, special interest groups, as operational h.f.yh.f. station, s.s.b. and packet. Talk-in on S22. There will be full catering and a licensed bar. The Leisure Centre is located near the City Centre on the A4067 Swansea - Mumbles coast road. Further details from Roger GW4HSH on (01792) 404422.

April 14: The Launceston 10th Amateur Radio Rally is being held at the Launceston College. There will be well-known traders, Bring & Buy, Morse test on demand (bring two passport photos) and hot snacks. Talk-in on S22. Ample parking. Roy GOIKC on (01409) 221624 or Paul GOUFV on (01566) 776108.

April 21: Lough Erne Amateur Radio Club will be holding their 15th rally at the Killyhelvin Hotel, Enniskillen at 12 noon. Attractions will include Icom & Alinco trade stands, the usual Bring & Buy, etc. Contact Kieran on (01365) 327133 (evenings) for more details.

April 21: The White Rose Amateur Radio Society (PO Box 73, Leeds LS1 5AR) are holding their 29th Annual Radio, Electronics & Computer Rally at the Leeds University Sports & Leisure Centre (new venue). Doors open at 11am (10.15am for disabled visitors). Free parking for over 1000 vehicles, usual reliable traders, bar/cafeteria, Bring & Buy stall, RSGB in attendance. Trader enquiries to **Allen G7ELS** on (0973) 189276.

If you're travelling a long distance to a rally, it could be worth 'phoning the contact number to check all is well, before setting off. The Editorial staff of SWM cannot be held responsible for information on Raffies, as this is supplied by the organisers and is published in good faith as a service to readers. If you have any queries about a particular event, please contact the organisers direct.

AVON

Bristol International RC: Tuesdays. 8pm. The Fighting Cocks Public House, Hengrove. All visitors are welcome. The club has been formed so that all radio enthusiasts, whether they be Licensed Amateurs, s.w.l.s or CBers can get together and have a good natter and do things that you do in radio clubs. PO Box 28, Bristol . BS99 1GL.

South Bristol ARC: Wednesdays, 7.30pm. Whitchurch Folkhouse Assoc.. Bridge Farm House, East Dundry Rd, Whitchurch. April 3 - 1-GHz activity evening, 10th - Computer activity, 17th - Club quiz night, 24th - History of WD & HO Wills (continued). For more information ring (012<sup>-5</sup>) 834282 on a Wednesday evening.

#### BUCKINGHAMSHIRE

Avlesbury Vale RS: Wednesday evenings. 8pm. Hardwick Village Hall, (Hardwick is situated off the A413 between Aylesbury and Buckingham). April 3 - Operating techniques by Ivan Eamus G3KLT. 17th -The PC in the shack by Alan Ralph G8XLH. Ivan Eamus G3KLT. (01296) 437720.

Conwy Valley ARC: 1st Wednesdays, The Studio, Penrhos Road, Colwyn Bay, Clwyd. April 3 - An evening of members past and present construction efforts. R. W. Evans GW6PMC (01745) 855068.

#### CORNWALL

St Austell ARC: 1st & 3rd Monday. Skywave, 47 Trevarthian Rd. St Austell or Poltair School, Trevarthian Rd (in term time). Reg G4TRV. (01726) 72951.

#### DEVON

Plymouth RC: Tuesdays, 7.30pm. The Royal Fleet Club, Devonport, Plymouth. April 4 - Committee meeting, F. P. Russell on (01752) 563222.

Torbay ARS: Fridays, 7.30pm. ECC Social Club, Highweek, Newton Abbot. April 19 -90/10 surplus equipment sale. Peter G4UTO, (01803) 864528.

#### FIFE

Dunfermline & DARC: Thursdays. '.30pm. The former RAF radio station. Outh Muir, located by the A823 Dunfermline to Crief Road, one mile from the Knockhill Racing Circuit. March 28 -Inter club quiz, April 4 - HF operating evening, 11 - Natter night, 18th - Visit by Tom Menzies GM1GEQ, RSGB Zone Gepresentative, 25th - HF operating evening. Adrian Donaldson GM0SRD on (01383) 735967.

#### GREATER LONDON

Southgate ARC: 2nd & 3rd Thursdays, 7.30pm. The Pavilion, Winchmore Hill Cricket Club, Firs Lane, Winchmore Hill, London N21 3ER. March 28 - Radio on the air, London Amateur Radio Show debrief. April 11 - The surplus equipment sale, 25th Radio on the air. M. E. Viney GOANN. (01707) 850146.

**HAMPSHIRE** 

Horndean & DARC: 1st & 4th Tuesdays. .30pm. Lovedean Village Hall, Lovedean Lane, Lovedean, Hants. April 2 - Natter night, 23rd - The history of public and domestic electricity supplies by Dr. Mike Pope. S. Swain (01705) 472846.

Club Secretaries:

Southampton ARC: Mondays, 7pm. This club is now up-and-running after some years of inactivity. New members welcome. Harold McIntyre on (01703) 737715.

#### Hereford & Worcester

Bromsgrove ARS: 2nd & 4th Tuesdays. Lickey End Social Club, Alcester Road, Burcot, Bromsgrove. April 9 - In practice from RadCom, 23rd - Talk on DX cluster. Barry Taylor. (01527) 542266.

Malvern Hills RAC: 2nd Tuesdays. Red Lion, St Annes Rd. Jim Davis GOOWS. (01684) 576538.

#### **HERTFORDSHIRE**

Harpenden ARC: 1st Thursday of the month from September to May, at Aldwickbury School, Harpenden. April 4-Satellite or ATV talk. Further details from Peter 2E1BDB on (01<sup>-2</sup>) 860631 or John G4JOV on (01582) <sup>-65821</sup>.

#### ISLE OF MAN

Isle of Man ARS: 1st Mondays, 8pm Transport House, Fort St. Douglas. Other Mondays, 8.30pm, Royal Naval Assoc, Regent St, Douglas. Every Thursday, The Manx Legion. Peel, 9pm for an informal get together. Chris Wood GD6TWF, 2 Lyndale Avenue. Peel. Isle of Man.

#### LANCASHIRE

Wigan Douglas Valley ARS: 1st & 3rd Thursdays. Wigan Sea Cadet HQ, Training Ship Sceptre, Brookhouse Terrace, off Warrington Lane, Wigan. D. Snape G4GWG on (01942) 21139".

Preston ARS: Thursdays, 8pm. The Lonsdale Sports & Social Club, Fulwood Hall Lane, Fulwood, Preston, March 28 General discussion evening, April 11 - Quiz night on radio topics, 25th - General discussion evening. Eric Eastwood G1WCQ. (01772) 686708.

#### Norfolk

Norfolk ARC: Wednesdays, 7.30pm. Formal and informal meetings at The Norman Centre, Bignold Road, Off Drayton Road between 'Asda' and Three Mile Cross Roundabout, Norwich, April 3 -AGM, 10th - Informal, night on the air/construction, 17th - Formal, surplus equipment sale, 24th - Informal, night on the air/construction. Mike G4EOL. (01603) 89792

#### Northants

Kettering & DARS: Tuesdays, 7.30pm for 8pm. The Isle Lodge Community Centre, St Vincents Avenue. L. J. L. Davies G0RDV on (01536) 514544.

#### NOTTINGHAMSHIRE

Mansfield ARS: 2nd Mondays, 7.30pm The Polish Catholic Club, off Windmill Lane. Woodhouse Road, Mansfield. April 1 Richard Hillier of AOR Ltd. will be demonstrating and talking about the new radio receivers. Mick GOUYQ, QTHR on (01623) 792243 or Howard G1JGY, QTHR. (01623) 423697.

South Notts ARC: Wednesdays, 7pm. Meetings held (in term time) at Fairham Community College, Farnborough Road. Clifton Estate. Nottingham. Julie Brown G0SOU. (01509) 6<sup>-2</sup>-34.

#### SHROPSHIRE

Salop ARS: Thursdays, 8pm. Oak Hotel, Shrewsbury, Thursdays, March 28 - Quiz night at Newtown with Powys & Dolgellau Clubs, an international event. April 11 -Construction competition, bring those projects along and prove it a lively club, 25th - Talk by Shrewsbury & District Model Society. Ian Davies G7SBD, QTHR. (01743)

#### SOMERSET

Yeovil ARC: Thursdays, 7.30pm. The Red Cross Centre, 72 Grove Avenue, Yeovil. April 4 - Adjudication of the annual constructors contest. 11th - HF DXing, 18th - 50th AGM, 25th - Club station on the air and committee meeting. Cedric White, OTHR. (01258) 473845.

#### **TAYSIDE**

Dundee ARC: Tuesdays, 7pm. Dundee College, Graham Street, Dundee. April 16 -Packet radio. 23rd - Construction eveing. Allan Martin GM7ONJ, 11 Langlee Place, Broughty Ferry, Dundee, Tayside DD5

#### Warwickshire

Stratford-upon-Avon & DRS: 2nd & 4th Mondays, 7.30pm. Home Guard Club, Main Street. Tiddington, Stratford-upon-Avon. April 8 - AGM, 22nd - The first century of sound recording by Brian Hayward G8VXQ. Martin Rhodes G3XZO. (01789) 740073.

#### West Yorkshire

Wakefield & DRS: Tuesdays, 8pm, The Ossett Community Centre, Prospect Road, Ossett. April 2 - Quiz, 9th - On the air, 16th - Vintage v.h.f. air communications, 23rd -Bob 0113-282 5519 G3WWF@GBWRG.

#### WILTSHIRE

Trowbridge & DARC: 1st & 3rd Wednesdays, 8pm. The Southwick Village Hall, Southwick, Trowbridge. April 3 -Whys and wherefores of the cubical quad antenna by Dave Buik GODAB, Ian GOGRI on (01225) 864698

# JUNIOR LISTENER



Elaine Richards, PO Box 1863, Ringwood, Hants BH24 3XD.



Have you ever fancied being a radio presenter? Well, I've heard of an unusual opportunity with a radio station called Splash FM. Between May 4 and 27, Splash FM will be on the air from the Bedford River Festival, with all proceeds going towards vital equipment for Hospital Radio Bedford. The frequency to keep an ear out on is 107MHz f.m. The station is looking for presenters, fund raisers and advertisers, so if you are interested contact: Splash FM, c/o Hospital Radio Bedford, Bedford Hospital South Wing, Kempston Road, Bedford MK42 9DJ. Tel: (01234) 792272. Let me know if you hear the station broadcasting.

#### **RCI Fights On**

Radio Canada International (or RCI) is a very popular station with newcomers. Usually easy to receive, they have a wide range of programmes on offer and have sent out many attractive QSL cards over the years. Like many large international broadcasters, they have been under threat of closure due to financial pressure from their government. RCI are still fighting to prevent the station closing and have said how helpful the response from listeners has been. With a new Heritage Minister, the 'Coalition to Restore Full RCI Funding' group hope that renewed pressure from listeners will aid their cause further. They want listeners to continue writing saying how much they enjoy RCI programmes, how effective their voice is internationally or how much you've learned about Canada from the programmes you've heard. If you would like to add your voice to those who've already written, then you can address your letter to either The Right Hon. Jean Chretien, Prime Minister of Canada or The Hon. Sheila Copps, Heritage Minister. The address for both is Ottawa, Canada, K1A 0A6. It would be a huge shame if such an

important international broadcaster were closed down just to save a government some money. Who knows how many other stations would follow?

#### Marine Radio Book

Listening to the radio traffic going on


around the coast of the UK is very popular with short wave listeners. If vou live near the coast, or have the opportunity to take your radio with vou when visiting the coast then you can listen to a whole range of different signals - if you know where to look I've been loaned a copy of Ship to Shore Radio Frequencies by Ken Davies to read and although it is written for the boating enthusiast as a radio guide book it has got possibilities for the listener too. Unless you are likely to take your boat out into the coastal waters, then knowing the Southampton telephone number for weather forecasts won't be of much use to the listener. But the v.h.f. channel numbers for the Portland and Solent Coastguard is, So. are the frequencies for Niton Radio -2.628MHz as its working channel, and the channel numbers for things like the Lymington Marina (Ch. 80M) There are tables at the end of the book that tell you the frequencies for the various channel numbers (Ch. 80

is 161.625MHz from the Marina and 157.825MHz from the ship). The coastline is divided up into sectors and each sector is dealt with separately with all the relevant information kept together. Despite all the extra information on things like Coastguard telephone numbers, telephone weather forecast services and 'phone numbers for the various harbours, the other bits of information could be useful if you make a habit of listening to the marine bands. You can waste a lot of valuable listening time if you are searching around trying to find out which channels you should be listening on and when that station is likely to be transmitting. The book costs £5.99, which compares well with the cost of many specialist frequency listening guides these days and is available from the SWM Book Store.

#### Newsletters

This seems to be Newsletter month, as I've received four different radio newsletters - some of which I haven't seen before. The first to arrive was Budapest International No. 2 1996, obviously from Radio Budapest in Hungary. The small eight-page newsletter had an article about the US Navy Construction Troops in the area of Kaposvar, details about the annual Budapest Spring Festival, Their February schedule and a request form. There was also something called the Butterfly effect. Imagine a butterfly in a forest. It flies a couple of centimetres to a nearby flower. Does it matter? Would the weather be any different in six months time if the butterfly had stayed where it was? A special branch of mathematics called chaos theory has been erected around this question, and the answer appears to be 'yes'. There is a programme about this on Radio Budapest in February, or you can see all about it on Internet. The Butterfly Effect Exhibition has a site at: http://www.datanet.hu/index.html You will find Radio Budapest broadcasting to Europe between 2000 and 2030 on 3.975, 5.970, 7.250 and 9.835MHz as well as 2200-2230 on 3.975, 5.935, 7.250 and 9.835MHz. Lawrence Mason passed on a copy of Contact, the Newsletter for the World DX Club, a club that caters entirely for the broadcast listener. Starting with Albania and ending with Zimbabwe it gave more than three A4 sides to snippets of information about the broadcasting in that country - where a station has changed frequency, which stations have reactivated and so on. Then came pages and pages of short wave station reported by members in the previous month. As it is a club newsletter, they don't have the lead times that international magazines like SWM have, so they can tell readers about changes in the broadcast world very quickly. The rest of the newsletter was taken up with medium wave listings, articles and news stories as well as the usual adverts. Excellent

reading for the broadcast listener. Wavelengths is a Shortwave Newsletter for Women, edited by Nina Allen, PO Box 381766, Cambridge, MA 02238-1766, USA The eight-pages contained details of broadcasts on subjects that involve the international plight of women. 'Also it contained a book review on Deep Sea 'Sparks': A Canadian Girl in the Norwegian Merchant Navy, several letters from members and an Editorial. Finally, I received the January copy of Monitor from the International Short Wave League. This contain the usual mix of amateur and broadcast band reports, award details, contest results and interesting articles. ISWL, 3 Bromyard Drive, Chellaston, Derby DE73 1PF. It's been a good month for reading material, something for just about everyone. But if you regularly receive a radio newsletter I haven't mentioned, drop me a line and let me known the ones I haven't read yet.





#### Solar Storms Linked To Disruptions On Earth

New findings, beneficial to the telecommunications and power industries in preparing for huge geomagnetic storms, were the topic of a press briefing held February 15, 1996, at NASA's Jet Propulsion Laboratory (JPL), Pasadena, CA. The briefing was carried live on NASA TV, with two-way question-and-answer capability from participating NASA Centres

The findings are the result of data from the Japan/U.S. Soft X-Ray Telescope on board the Yohkoh spacecraft and studies from the power industry. The findings presented at an international gathering of solar physicists, power and utilities representatives and members of the Department of Energy national laboratories, at JPL and sponsored by the American Geophysical Union and the National Science Foundation.

Participants in the briefing were Hugh Hudson, University of Hawaii; John Kappenman, Minnesota Power; Douglas Hamilton, University of Maryland. Bruce Tsurutani, JPL, moderated.

Among the significant results reported:

\* Scientists using data from the Yohkoh satellite have been able to draw a direct link between a dimming process occurring in the Sun's corona which results in huge flares causing electrified particles to wash over Earth. Scientists predict they can now provide as much as 50 to 70 hours advance warning of these solar storms. That warning can give industries time to prepare vulnerable systems for the solar storm.

\* The power industry has been able to directly link major geomagnetic storms with severe disruptions at power plants from Maine to California. This correlation could allow the industry to monitor the beginnings of storms on the Sun and prepare transmitters and power grids for the onset of these storms on Earth.

\* Ionised oxygen is the culprit in creating huge energised rings in Earth's ionosphere just before the onslaught of a geomagnetic storm. Knowing the composition of these highly energised rings is allowing scientists to better understand when they occur in the 11-year solar cycle and to anticipate periods of high energy activity.

\* Understanding the nature of very high energy electrons will allow engineers to safeguard future spacecraft in high radiation environments with better protective shielding.

NASA is also a participant in the International Solar-Terrestrial Physics (ISTP) programme, involving a number of satellites which will help scientists better understand the Sun, leading to the ability to predict and provide advance warning of solar storms affecting the Earth. A launch in the series is NASA's Polar spacecraft was scheduled for February 22.

Lincoln Road, Peterborough PE1

from Link Electronics, 216

2NE. Tel: (01733) 345731, FAX: (01733) 346770.



#### **PRO-60 Arrives**

The latest of many recent new models from Realistic. The receiver features triple conversion architecture in an attempt to eliminate i.f. image spurii problems. The frequency coverage is 30-512 and 760-999.9875MHz. Modes available are a.m., n.b.f.m. and w.b.f.m., switchable on and frequency. Scan and search rates are a healthy 25 and 50 steps per second respectively.

A battery concious power save mode is incorporated, and the scanner can be powered by dry cells, NiCads, an external 9V supply or from a 12V vehicle supply.

The PRO-60 is supplied with antenna, belt clip, and manual. Retailing at £269.99 it and the rest of the Realistic range are available

#### **Radio and TVDX News**

The French 'AB Channel 1' now downlinking on Eutelsat II F1 @ 13°E offers a family entertainment format and will during Spring 1996 enter the digital compression domain with at least ten more specialist channels intended for domestic reception (DTH). The Canal Satellite (Canal Plus) and TF1/France TV (HyperTV) programme packages will both be on-air during 1996 using Eutelsat capacity. Luxembourg's CLT have backed away from entering the French digital DTH market on their own behalf and are considering joining the Canal Satellite package.

MPEG compression is now used by Sweden's SVT-2 on the Tele X 5 East satellite, having now ceased analogue transmission - and the 0.6 West TV SAT blew two (out of five) of it's onboard transponders. TV+Norge moved to 12.055GHz left hand circular and Denmark's Kanal 6 has moved onto the more stable Intelsat 702 @ 1°W 11.678GHz horizontal.

The EU has loosened its grip on home produced TV material, previously 50% of channel content was European produced, now the directive has been rephrased to encourage use of home grown material wherever possible - enter more US made programmes!

America's ABC is linking with NBC and News Corporation (Rupert Murdoch) to launch their own 24 hour international news channel, based in New York and to rival the CNNI news channel. ABC argue that CNNI is moving to the left' where-as the new channel will be 'truly objective'. Rupert has recently gained permission to downlink his own satellite programming into mainland China. The ABC news group hope to be on-air late 1996 - the estimated running costs will be £65 million annually.

Cologne based RTL intends opening an unscrambled German language 24 hour news channel Summer 1996 in conjunction with other German national broadcasters, using RTL's own public affairs/ news unit.

Rupert Murdoch's Star TV operation via the new AsiaSat-2 bird reckon to be on-air with digital programming from early April onwards building up to a 36 digital channel package. Star also open a Philippino biased channel package - the first being Viva Cinema! A Japanese language Star programme opens April 1st (!) called Star Plus including music, sports and general entertainment. July sees a 24 hour Bahasa language movie channel open intended for Indonesia. Other regional channels to open are Star Chinese Taiwan (March) and a Hong Kong (Cantonese) channel (May), subject to local authority approval.

The Serbo-Croat transponder lease on Eutelsat II F4 @ 7°E (11.178Ghz Hor.) is being sublet to the UK's Global Access Telecommunications Services (GATS) for two years offering give GATS pan-European capacity for EBU contribution, news and outside broadcast feeds. GATS also book time on both PanAmSat and Orion, the former accessing the new PAS-4 68°E bird via the BTI Martlesham site into the GATS Singapore office.

The Malaysian MEASAT-1 is now testing from the 91°E slot having launched successfully January 9 via Ariane. A 20 channel package will open mid July including Star TV, HBO, Discovery, CNNI and several as yet un-named Malaysian channels - transmissions will be in C-Band via 12 transponders and five Ku-Band spot beams centred onto Malaysia for digital transmissions using 500mm dishes. The Ku beams can be reconfigured to focus into India and the Philippines. MeaSat-2 launches Autumn 1996 and will act as backup to MeaSat-1, loaded with six C-Band and ten Ku-Band spot beams transponders, these capable of alignment onto Vietnam, Indonesia and Queensland.

A new satellite pay-TV sports channel opens September 1, a partnership between Danish Radio (DR); the commercial channel TV-2 and Tele Danmark. Exclusive rights have been signed for national soccer and European Cup matches. Intelsat 1°W will downlink the service via Nordic Satellite Distribution (NSD) who also provide subscriber management services.

A new arrival to Eutelsat's 13°E Hotbird 1 is the Italian 3rd national channel RAI-3 transmitting full time in the clear at 11.530GHz vertical, joining the established RAI-1 and RAI-2 services.

A press release from Intelsat advises that the launch of Intelsat 708 failed seconds after lift-off from the China Great Wall Industry launch site February 14. The satellite, rocket and launch was fully insured. An investigation will attempt to discover the cause of failure - the first major failure for Intelsat in ten years. One report suggests that the Long March rocket launched sideways!





#### **Television Stations**

January 8 Tummel Bridge and Carie, Perthshire, two new television stations opened after a period of test transmissions.

Provided jointly by the BBC and NTL on behalf of the ITC, the relays are designed to bring good television including teletext to about 555 people in Tummel Bridge, Kinloch Rannoch and the eastern most part of Loch Rannoch.

The relay broadcasts with vertical polarisation towards Cheese Bay, but with Horizontal polarisation to other areas.

Station Details

Tummel Bridge Channels: BBC1 (Scotland) 39 BBC2 45 ITV (Grampian) Channel 4 Antenna Group: Polarisation: Vertical FRP 100W Carrie Channels: BBC1 (Scotland) 21 BBC2 ITV (Grampian) 24 Channel 4 Antenna Group: Polarisation:

Vertical 100W

December 21 Lochmaddy, North Uist, a new television station was open after a period of

Provided jointly by the BBC and NTL on behalf of the ITC, the relay is located on a mast about 1km north east of Lockportain. It is designed to bring good television and teletext to an additional 470 people in Lochmaddy, Lochportain, Blashaval and Cheese Bay on North Uist; and to Borve and Bays Loch areas of Berneray.

The relay broadcasts with vertical polarisation towards Cheese Bay, but with Horizontal polarisation to other areas

#### Station Details

Channels:	BBC1 (Scotland)	22
	BBC2	28
	ITV (Grampian)	25
	Channel 4	32
Polarisation:	Horizontal and Vertical	
Antenna Group:	A	
ERP:	40W H	
	4307.37	

November 28 Nantyglo, Gwent, a new television station was opened after a period of test transmissions.

The station has been built jointly by NTL on behalf of the ITC and the BBC, the relay is designed to bring the possibility of improved reception to an about 300 people in a small area around the recreation ground in Nantyglo.

To take advantage of the new station views will need good quality antennas directed towards the relay which is located close to Waun Ebbw Road. Existing antennas aligned on other stations may be the wrong group, if so they should not be used.

Views wishing to use this new relay should consult a local TV dealer. Reception advice is also available from Edward Trickett, Information Engineer Wales or ITC Engineering.

Engineering Information Officer Wales BBC Broadcasting House

Llandaff

Cardiff CF5 2YQ.

#### Station Details

Channels:	BBC1 (Wales on 1) BBC2 (Wales on 2)	57 63
	HTV Wales	60
	S4C	53
Polarisation:	Horizontal	
Antenna Group:	C/D	
ERP:	125mW	

#### Hoka Appoints New Distributor

Hoka Electronics, the leading European datamode decoder specialist, are pleased to announce that Multicom 2000 have been appointed as distributers for the

newly expanded range of decoders.

Hoka are expanding the sales network for their range due to the demand for the newly announced 'Code3 Gold' product - aimed at both the v.h.f. and h.f. datamode enthusiasts.

Multicom 2000 the St. Neots based

**December 6 Moss bank**, St. Helens, Merseyside, a new television station was opened. Provided jointly by the NTL on behalf of the ITC and the BBC, the relay is located on a

17m mast about 600m south west of the centre of Moss Bank. It is designed to bring good television, NICAM and teletext reception to an additional 1000 people in Moss Bank. This includes parts of Scafell Road, Moss Bank Road, Victoria Avenue, Queensway, Kingsway, Africander Road, Bassenthait Avenue, Lorton Avenue, Hillbrea Avenue, Sivverdale Grove, Devoke Avenue, Fell Grove, Buttermere Avenue, Windermere Place, Windermere Avenue, Rvdal Grove and Coniston Grove.

#### Station Details

Channels:	BBC1 (North West)	21
	BBC2	27
	ITV (Granada)	24
	Channel 4	31
Polarisation:	Vertical	
Antenna Group:	A	
EDD.	1.2519/	

January 12 Whaley Bridge, Derbyshire, a new television station was opened.

Provided jointly by the BBC and NTL on behalf of the ITC, the relay is located on a mast about 100m north of Whaley Bridge. It is designed to bring good television and teletext to an additional 250 people in Canal Street, Bingswood Road, Bridge Street, George Street and Woodbrook areas of Whaley Bridge.

#### Station Details

Channels:	BBC1 (North West)	39
	BBC2 (North West)	45
	ITV (Granada)	49
	Channel 4	52
Polarisation:	Vertical	
Antenna Group:	В	
ERP:	1W'	

January 18 Blackburn, Rotherham, a new television station was opened.

Provided jointly by the BBC and NTL on behalf of the ITC, the relay is located on a mast near Droppingwell Road, Blackburn, Rotherham. It is designed to bring good television and teletext to an additional 340 people in Blackburn, including Barber Wood Road, Kirkstead Road, Thundercliffe Road and Baring Road.

#### Station Details

Channels:	BBC1 (North West)	57
	BBC2 (North West)	63
	ITV (Granada)	60
	Channel 4	53
Polarisation:	Vertical	
Antenna Group:	C/D	
ERP:	2W	

February 15 Widecombe in the Moor, Devon, a new television station was opened. Provided jointly by NTL on behalf of the ITC and the BBC, the relay is located on a mast about one mile south east of the centre of Widecombe in the Moor. It is designed to bring good television and teletext to an additional 210 people in the village.

#### Station Details

Channels:	BBC1 (South West)	40
	BBC2	46
	ITV (Westcountry)	43
	Channel 4	50
Polarisation:	Horizontal	
Antenna Group:	В	
ERP:	10W	

#### **New BBC FM Transmitters**

February 15 Penaligon Downs, Cornwall, a new station now brings good f.m. radio reception including stereo, to an extra 5900 people in Bodmin, Wadebridge and surrounding area over a radius of about 8km

The station is located about 4km west of Bodmin, it entered full service after a period of

The antenna is vertically polarised and radiates 200W e.r.p. Frequencies are: Radio 1 98.4MHz, Radio 2 88.8MHz, Radio 3 91.0MHz and Radio 4 93.2MHz.

#### company commented, "we are very please to include the Hoka range in our portfolio. We see the introduction of the Code3 Gold as a very significant move in the high

performance decoder market.'

Multicom 2000 can be contacted at Radio House, 37 Cunningham

Way, Eaton Socon, St. Neots, Huntingdon, Cambridgeshire PE19 3NJ. Tel:/FAX: (01480) 406770.

# Lowe Elect

AOR BUSTERS!
You have never heard an AR8000 like the AR8000DX.

Exclusive performance and feature modifications

- Switchable narrow AM filter for DX performance
- Opto ready for instant Reaction Tune™
- Free Windows Control software worth £50.00!!
- Superior back-up and after sales service

All this for just £409.00 plus £10.00 carriage

Standard model £349



# **EXCLUSIVE**MODIFICATIONS

#### AR8000

Wideband multimode monitor

- Advanced memory features
- Multifunction display
- Optional computer control
- 1000 memory channels
- 20 search bands

SPECIAL PRICE

Just £349 + £10 Carr



#### **VT225**

Civil and Military

- Full VHF & UHF airband ranges
- Keypad entry
- 100 memories
- Monitor switch
- NBFM for marine use

Just £269 + £10 Carr



#### PRO44

Wideband scanner

- 40 memories
- Keypad
- Easy to operate
- AM/NBFM
- Airband, marine
- main pmr & phones

  Just £119 + £10 Carr



#### **AR2700**

Continuous coverage

- 500kHz-1600MHz
- AM/WFM/NFM
- Optional computer control
- 1000 memories
- Auto mode tuning

  Just £269 + £10 Carr



#### **MVT7000**

Wide range scanner

- AM/FM/WFM
- 200 memories
- Rotary tuner
- 10 search banks
- Priority channel

  Just £289 + £10 Carr



#### **MVT7100**

Multimode scanner

- AM/WFM/NBFM
- USB/LSB
- Rotary dial tuning
- Signal strength ind Just £349
- +£10 Carr



#### **SCANNER ANTENNAS**

Watson Regular Gainer	£12.95
Watson Super Gainer	
LoweScan resonant airband mobile	
antenna with mag mount base	£29.95
LSA700 Discone 70-700MHz	£39.95
LSA1300 Discone 25-1300MHz	£59.95
LSA1500 Vertical, 25-1500MHz	

#### **SCANNER BOOKS**

the state of the s	
UK Scanning Directory	.£17.50
Scanning Secrets	
Airband Radio Guide by G Duke	
Scanners 3	
Airwaves 95	£7.95
Understanding ACARS	
World Aeronautical Communication	
Directory	£19.95

#### OPTO SCOUT

Automatic tuner and memory caputre

- Records 400 frequencies
- 255 hits on each frequency
- 10MHz to 1.4GHz coverage
- Optional computer interface

£399 + £10 carr



# ONICS The Shortwave and Scanner Superstore!

# The Shortwave and





This month only. Price includes FREE infra-red commander & synch detector.

The Lowe HF-250 is set to become the new world standard for mid-priced receivers. Building on from the world-wide success of our HF-225 and HF-150 models, the new HF-250 combine's Lowe's traditional high standards of performance and quality of construction together with the advanced facilities and control features required by today's discerning listener.

\* Call or write for a brochure, or pop into your local Lowe shop for a demo \*

#### **FEATURES**

- \* Frequency range from 30kHz to 30MHz
- \* Tuning step size 8Hz
- \* Back-lit display
- \* Display resolution now 100Hz
- \* 255 memory channels
- \* Memory channels also store frequency, mode, filter selection and attenuator setting.
- \* Computer control is standard via built-in RS232 port.
- \* RS-232 reads to and from the radio for uploaddownload of memory data. Free software included.
- \* Clock with two independent timers.

- \* Fixed level output for decoding and tape recording.
- \* Tape recorder switching output.
- \* Fast tuning in 10kHz steps.
- \* 1MHz up/down tuning.
- \* Mode selector carousel

#### **OPTIONS**

- \* Infra-red remote commander .....£29.95 \* Synchronous detector with selectable sideband ..£49.95
- \* Whip amplifier .....£35.00
- \* DC lead .....£5.00
- \* RS232 control leads ......£10.00

Lowe in Yorkshire Crossgates Leeds Tel 0113-232 8400 Lowe in the South West 117 Beaumont Road St Judes Plymouth Tel 01752 257224

Lowe in the South High Street Handcross West Sussex Tel 01444 400786

> World-wide email info@lowe.co.uk orders@lowe.co.uk

...and on the World Wide Web URL


http://www.lowe.co.uk/

Lowe in the West & Wales 79 Gloucester Road Tel 0117-931 5263

Lowe in the South Midlands 4 Weavers Walk Northbrook Street Newbury, Berkshire Tel 01635 522122

Lowe in East Anglia 152 High Street Cambridge Tel 01223 311230

CHESTERFIELD ROAD, MATLOCK, DERBYSHIRE DE4 5LE TEL: 01629 580800 FAX: 01629 580020



ur old Mende receiver (a tuned radio frequency, model E38G), wasn't much of a radio. Even a new output valve, (RES164, 1.1W), and the separate, concert-type loudspeaker, where you adjusted the position of the cone and its magnet with a knurled brass knob, didn't help.

There must have been an antenna once, before my time. A painted over piece of wire between window and radio was all that was left - and that probably just wasn't enough.

My father did not think much of these new-fangled gadgets. Being a bank manager, he stuck to his newspaper and the pages of economics rather than maltreating his ears with feedback howls and whistles. However, we had a working telephone, which was used in the manner of those times, that

I loved to open our radio by flapping out the chromium-plated levers on both sides, then pulling up the top. Three bright radio valves dominated the scene. A coil in a large copper cylinder, a wire-wound dropping resistor for the filament and, above all, a penetrating Bakelite smell gave this model a particular aura.

is rarely, almost reluctantly and for brief messages only.

#### Humming & Snapping Noises

When the mains plug in the wall outlet - polarity marker on top (d.c. mains!) - and the hefty toggle switch on the front panel set in position 'EIN', very soon this apparatus would soon start humming and the speaker would make a snapping noise when the feedback control ('reaction') was turned up.

As for the hum, the local power system was responsible, my father had been told. As for me, I wanted the set to work properly and I was keen on receiving distant stations. Thus, I was always on the lookout for anything to do with radio.

box sized grey apparatus with a three position lever switch, a terminal for the connection to the radio's antenna input and a flimsy wire to be plugged into the power line output.

#### Deep Disappointment

Flushed with excitement, in no time I had the magic box connected up. Then, joyful expectation turned into deep disappointment. I only recall that: nearby Radio Hamburg was all I could hear - and that was weak. All my plugging and switching did not help.

Help came from Hähnchen, my school mate, whose parents owned fishponds with carp and kept chairs and tables in their

High cost miraculous cures are nothing new for antenna problems. Jürgen F. Hemme HB9ANR takes a look at a 1943 solution that cost him dearly.

I spotted an advertisement in my mother's Illustrated Journal: "Satisfied Radio Listeners rely on our Little Wonder Mains Aerial. Also, you can enjoy radio programmes from far away - without a costly outdoor aerial! Only RM 17.50 by mail order, W. Wunderlich, Berlin W.57. Patents pending."

A tiny parcel from Berlin on the kitchen table awaited me on my return home from school. Contents: a matchgarden for weekend excursionists on bicycles who loved the two-cottage village of Pieperhöfen.

"Why don't you ask
Dietrich G., he knows
everything", Hähnchen
advised. And this was how I
got to my first teacher. (But
that is another story).

An air-cored coil, scramble-wound and a shabby paper-capacitor was all that was to be found in my Little Wonder box. Dietrich, the expert, had carefully lifted the carton cover glued onto the rear, while murmuring about the pressed camel dung.

#### **Latest Creation**

Along the way I learned that a power line was neither antenna nor ground, nor both properly. He mentioned the term 'counter poise' and the hazard of fumbling with the mains' 'phase'. I listened to all his words with great respect.

Looking out of the window of his spacious study, a lofty pear tree stood out with an antenna wire tied to its uppermost branch and leading directly onto Dietrich's workbench. The master, now wearing a white laboratory coat, demonstrated his latest creation. A superheterodyne receiver using 'red' valves (1.26W filament power, Philips/Tungsram low-power design).

#### Came To Life

The set came to life suddenly, station after station tuned in like beads on a string after he had connected his antenna to the radio. With the 'Little Wonder' in my pocket, I cycled home deep in thought. I must have tried it again several times. Illusions die hard!

Even much later, spectacular antennas have never quite worked as well as expected. But, hope always revives, in spite of painful experiences with that mains antenna.



# News Extra

#### Two New HF Receivers from AKD

Filter and accessory manufacturer AKD have announced that they are developing two new h.f. communications receivers ready for an autumn launch.

The first of these is a fully synthesised receiver with a phase lock loop v.c.o. to give stable and accurate signal reception. The frequency coverage will be continuous over the range 30kHz to

30MHz with u.s.b., l.s.b. and a.m. modes. Two filters will be provided - 6kHz and 4kHz and a quasi synchronous demodulator will be used. The ex-works target price is \$160 including VAT.

The second set is aimed at the more discerning listener and, although based on the lower priced model, has some interesting extras. For a start it will be already to accept the optional AKD computer interface to enable the receiver to be controlled from a PC. Other extra features include 100 user programmable memories and a data output socket on the rear panel for

FAX, RTTY, etc. The ex-works target price for this version is £210 including VAT.

Short Wave Magazine is looking forward to reviewing both of these receivers just as soon as AKD can let us have samples.

In the meantime, further

information can be obtained from: AKD, Unit 5, Parsons Green Estate, Boulton Road, Stevenage, Herts SG1 4QG. Tel: (01438) 351710.



# COMING THIS YEAR

You can look forward to the following special themed issues with your favourite radio read.

#### Antennas

We would be stuck without them. Not everyone has space for them. What is the ultimate? Read this issue and discover more!

#### Airband

Godfrey Manning takes a looks at interesting matters airborne, airfield and Navaid.

#### **Broadcast**

In this issue we concentrate on the world's short wave entertainment and information media.

#### **Utilities**

Military comms, FAX and RTTY are the flavour of this special.

#### Numbers Stations

Spy station around the globe, who runs them, what function do they perform, how do they work? Find out more in SWM.

#### **WXSATs**

There are many WXSATs orbiting our blue planet. Lawrence Harris takes a look at the fascinating pictures available space.

#### **Projects and Kits**


Thought about building one yourself? It can be much more rewarding than just buying a ready made piece of kit. Look no further for inspiration and guidance.

The above is a bit of fortune telling and as we are not Mystic Meg it may well change.

# Next Month our May Issue brings you

- British Radio History revisited with The Colossus Rebuild Project
- George Wheatley take GPS further.
- John Wilson concludes his Filters in Receivers.
- The Scanning Alternative Ben Nock looks at an easy on the pocket option.
- Part 2 of the Audio Signal Processor Project by Robert Penfold
- Second part of our star competition -WIN an AR7030

Contents subject to change



. AND MUCH MUCH MORE!

# COMMUNICATIONS

#### OPTOELECTRONICS

#### **OPTO SCOUT**



Latest mini frequency finder from Optoelectronics. It will capture and memorise up to 400 frequencies that can be recalled directly into the AR-8000. Supplied with ant, nicads and

fast charger. This month we are giving away a free DB-32 ant and case worth £46 RRP **1399** 

BUY THE AR-8000 + OPTO SCOUT TOGETHER INCLUDING MODIFICATION & CONNECTING CABLE. RRP £848.

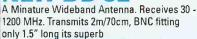
SPECIAL OFFER £719

#### NEW OPTO CUB

The Cub is ideal for communication, surveillance and recreational monitoring applications. From 10MHz-2.8GHz. The Cub has maximised sensitivity for detecting RF in the near field and displaying the

frequency detected. The cub features a digital filter that reduces false counts and random noise, digital auto capture that acts like an intelligent hold button allowing any frequency captured to remain displayed as long as needed.

#### RRP £139 JEW DB-32



RRP£29.95 P&P£1

#### OPTO-SCOUT VIDEO

SEE BEFORE YOU BUY. SEND US £10 + £2 P&P AND WE'LL SEND YOU A SIX MINUTE VIDEO OF THE SCOUT IN ACTION. RETURN THE VIDEO AND WE'LL RETURN YOUR £10 OR ORDER THE SCOUNT AND WE'LL DEDUCT £10 FROM THE PRICE

#### ANNING RECEIVERS

#### -2036



Wideband Desktop Scanner with rotary tuning and tone encoder £349 Limited Stock £249-95

#### **AOR AR-5000**

New wideband all mode base receiver. 10kHz-2600MHz. The Ultimate

machine. Why not part-ex your old receiver and move into the 21st century.

OUR PRICE £1599

#### HANDHELD SCANNERS

#### **AOR PRICES SLASHED** AR-8000

The ultimate handheld receiver. Inc. Nicads/Charger & antenna. RRP £449

OUR PRICE **£349.95** 



#### NETSET PRO-44

#### **WANT TO GET INTO SCANNING?** THEN THIS IS IDEAL FOR YOU

Listen to Aircraft, Ham, Marine and much more with this superb scanner. Covers 66-88/108-174/380-512MHz. £149.95.

OUR PRICE REALISTIC PRO 26 ......£299 £269 95

REALISTIC PRO 43......£249..... £169.95 PRO 44/43 CASE.....£15.99 £1 P&P

#### YUPITERU MVT-7100 Handheld scanner cover 100kHz-

1650MHz, All mode, RRP £420

OUR PRICE £289.95

MVT-7200 RRP £449 ......OUR PRICE £369.95 MVT-7000 RRP £349......OUR PRICE £269.95



#### A STAR BUY 合合 **REALISTIC PRO-25**

Listen to aircraft/ham, marine, mobile phones and much more **OUR PRICE** 



#### AOR 1500 EX

0.5 - 1300MHz handheld scanner. (All mode) AM, WFM, NFM, SSB. We have five pieces as new with 6 months warranty.

Nicads/Charger & Antenna

SPECIAL OFFER

#### SCANNING BOOKS

UK Scan Directory.....£17.50 Scanbusters .....

#### ACCESSORIES



#### **EP-300**

Deluxe over the ear earpiece. £9.95+£1 P&P



#### MA-339

Mobile holder for H/helds £9.99 QS-200 ......Air vent holder ...... £9.99

QS-300 ...... Desk Stand ......£19.95 P&P £2



#### TSA-6201

Superb quality ext speaker with volume control £14.99P&P £1

#### CLIP ON MINI SPEAKER



Ideal for portable scanners. Swivel clip attaches to collar or lapel whilst carrying your portable on a belt clip.

(3.5mm plug) **£9.99** P&P£1

#### SCANMASTER SP-55



#### ANTENNAS

#### AIR-33

Prof. quality airband

base antenna, Civil & Military. Just over 1m long, inc. Mounting brackets. £44.95 £4 P&P

#### **DB-770H**

Telescopic antenna with wideband RX 25 - 1300MHz RRP **£24.95** P & P £1

TSC-2602

Flexible Wideband Antenna 25 - 1300MHz 14" Long

£22.95 P&P £1

TSC-2605 An amazing wideband telescopic with 3 hinged adjustable telescopic ground radials. Ideal for any scanner/wideband Rcvr. or Tcvr. 120-1200MHz (BNC fitting)

Our price £24.95 P&P £1

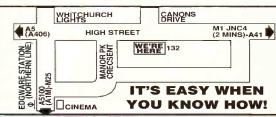


TSA-6671 New ultra small BNC magmount, Amazing, Allows you to use any existing BNC antenna from your

scanner to transceiver on your car without having to purchase a car antenna. (Supplied with 3m minature coax + BNC fitted).

Our price **£22.95** P&P £1

#### **DELIVERY (UK MAINLAND) 24HR £10**



T

¥

T

W

**NB: ALL PRICES INCLUDE VAT** ★ Outside office hours 0589 318777★ Mail Order: Same Day Despatch ★ SALES PHONE 0181-95

132 High Street, Edgware, Middlesex HAS 7EL Close to Edgware underground station (Northern Line). Close to M1, M25, A406.





Fax: 0181-951 5782 MON-FRI 10-6PM SAT 10-5PM

#### NEW SHOP IN THE WEST MIDLANDS OPENING SOON. SEND IN A S.A.E. FOR YOUR FREE PERSONAL INVITATION AND SPECIAL OFFER SHEET.

#### COMMUNICATION RECEIVERS



**YAESU** FRG-100

RRP £599

OUR PRICE **£449.00** 

#### KENWOOD R-5000



RRP £1059 **OUR PRICE** 

£929.95

#### OR AR-7030



RRP £799 **OUR PRICE** 

E749.95

#### DIGITAL AUDIO FILTERS



TIMEWAVE DSP-59+

As recently reviewed, this is far the best "DSP Audio Filter" available. We've sold hundreds and have had nothing but good reports. Isn't it about time you cleaned up your shack?

RRP £299	<b>OUR PRICE</b>	£2/:	b
DSP-9+ RRP £239.95	OUR PRIC	E £225.9	15
Datong FL-3	OUR PRIC	E £149.9	95
MFJ-784B	OUR PRIC	E £239.9	ł5

# COMPACT SW ANTENNAS

This is a superb self contained antenna system for inside the house/flat. for better results



you can even connect a longwire antenna to the rear. Don't miss out! Add one of these to your Rx (built in preselector) RRP **£79** 95 P&P £4

Sony AN-1 active antenna complete system ..

£64.95 P&P £6

#### PORTABLE SW RECEIVERS



This is the best portable SW receiver on the market. Every week we get phone calls from customers wishing to part-ex their old Grundig/Sony or Panasonic receiver. Isn't it about time you considered moving up to the best there is! RRP £399

OUR PRICE **£349.95** 



#### SONY SW-100E

Award winning minature SW receiver. RRP £219.95

OUR PRICE £189.95

SW-55 ......RRP £299 .....OUR PRICE £259.95 ICF-7600G....RRP £199.....OUR PRICE £169.95

#### SANGEAN ATS-803A

UK's Best Selling SW Receiver. All Modes Inc. **SSB OUR PRICE** 

£129.95



SRX-50

World wide digital radio with clock and 20 presets.

OUR PRICE **£34.95** P&P £3

**WE NEED YOUR USED EQUIPMENT TOP MONEY PAID** 

#### ACCESSORIES



#### **OWES CT-U9**

500kHz-30MHz ATU with built in balun. Ready built **£69.00** 

CT-8 Our price ..... £49.00 AT-2000 ATU with Q selector .......£95 P&P £5



#### SWA-30

Passive (non-powered) desk or wall mount shortwave antenna. (0-30MHz) with a built in magnetic balun. OUR PRICE **£44** 95

#### NEW SP-1 SPYWIRE

Ideal fo any receiver. Receives all short wave bands. All mode, no ATU required. Built in balun. SO239 connection.



OUR PRICE **£24.95** 



#### SONY AN-71

Pull out and clip on compact short wave antenna. Boost the performance of your portable

with one of these RRP F9 99 P&P £1

#### SW LONG WIRE KIT

DX end fed long wire kit, up to 150ft of copper wire. The Complete Package. £24.95 P&P £3

#### HF ACCESSORIES (P&P £1 50)

li di ,	-1.501
MLB Watson Wire Balun	£19.95
HD CW 50m hard drawn copper wire	£10.99
IS Nylon dog bone insulators	.99p ea
PL-259/5 5m Patch lead (259-259)	
	MLB Watson Wire Balun

#### SECONDHAR EX DEMO BOARD



**LOWE HF-150** Immaculate condition. £349.95

As new......£399.95 Immaculate.....£399.95 VGC .....£189.95 VGC .....£299.95 VGC .....£349.95

HF-225 FRG-100 FRG-7 FRG-7700 FRG-8800 R-600 VGC £249.95 R-1000 VGC .....£299.95 R-5000 As new......£799.95 R-71E VGC .....£599.95 R-2000 As new......£399.95



ICF-2001D SW receiver + airband. £219.95

YB-500 As new.....£149.95 SW-7600 Immaculate ..... £139.95 R-808 SW-7600E As new **£149 95** SW-55 Immaculate £229.95 SAT-700 As new.....£229.95 ATS-803A AR-3000A Immaculate ......£799.95 AR-2500 Scanner with SSB ...£349.95 PRO-2035 As new.....£299.95 PRO-2032 

OPTO-SCOUT 3.1 Mk2 Immaculate.

£299.95

MVT-7100 MVT-7000 AR-1500EX AR-1000 HP-200 DJ-X1 AIR-7 PRO-80 IC-R7000 PRO-32 VT-225

**SW-100E** 



As new.....£269.95 As new .....£229.95 VGC .....£249.95 As new......£199.95 VGC ......£199.95 As new......£199.95 VGC ......£179.95 VGC .....£199.95 Base station.....£749.95 VGC ..... ....£89.95 Airband Rx ......£199.95 SW portable.....£169.95



# Tape Aids For the DXer

e are living in an electronic age, which can be both a blessing or a curse. Our daily lives are governed by various types of timing devices which chime, beep or buzz at odd times of the day and night, dictating and controlling our progress throughout each 24 hours.

These digital clocks can be friendly when they turn on the coffee percolator or switch off you lights, or they can be terrorising when they go off at an unearthly hour on a cold winter's morning, as a reminder that another day at the office is imminent! There is, however, one friendly use which can be of great benefit to the s.w.l.

#### **Timing Devices**

Most VCRs have timing devices, which allow the recording or programs either in the early hours of the morning when you are in the land of dreams, or during periods away from home.

Kitchen stoves can be set to switch on or off at predetermined times, ensuring that the roast is cooked to perfection! However, the DX enthusiast generally does not have these facilities.

With a little ingenuity and no expertise, this problem can be easily overcome by the use of an ordinary domestic timing switch. The type which switches on and off the lights when you are out, plus a tape deck or portable tape recorder.

#### **Recording Material**

Short wave propagation conditions vary continuously. Fading is very common on the m.w. band and the tropical bands are frequently subject to snap, crackle and pop, particularly during the summer months.

There is also an immutable law which states that all-IDs, no matter when they are transmitted, must be accompanied by either fading or QRM. To overcome these little problem, many

DXers already use a tape recorder to record the material. By replacing the tape several times, it is often possible to defeat this evil law and decipher the the listeners favour. It is an unfortunate fact of DX life that most of the interesting and hard to catch stations are heard at their best during the early hours of the

A combination of a domestic timer plus a tape recorder can be a painless way of obtaining hard to get stations without straining marital relations. Dick Moon explains all.

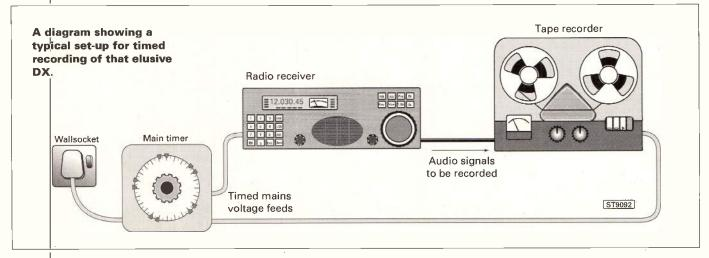
information required.

Recorders are often useful when two interesting programmes overlap. A simple solution being to record one while listening to the other. These methods, however, generally require the listener to be at the controls until the programme has finished.

#### **Early Hours**

Most DXers are well aware that too many hours spent in front of the receiver is a sure way of creating domestic disharmony and any way of preventing marital discord will be a great plus factor in morning and to make matters worse, only during the winter months.

It is an enthusiastic listener indeed who is prepared to emerge from under the blankets in the middle of a cold and frosty night to try and identify Radio 'Whatsit' transmitting with a power of 1kW between 2300 and 0300UTC. This is where the introduction of one of the 'friendly' timing devices comes to the rescue, enabling programmes to be recorded and played back automatically at more favourable times.





# The Barlow Wadley XCR-30 Receiver

lhe Barlow Wadley XCR-30 at first sight looks like a domestic transistorised portable. indeed, the Mk II version with its f.m. unit resembles one even more so. This first impression, though, belies the fact that the XCR-30 is quite a good communications receiver, small, light weight and even good enough so that it could be used with a transmitter for QRP operation for instance.

The XCR-30 tunes between 0 and 30MHz, though in practice, 1 - 30MHz is a better statement. The Mk II version has an added v.h.f. tuner, 87 to 108MHz, which sits on top of the set under the carrying handle.

The receiver has switched modes, u.s.b., a.m., l.s.b., has a 'clarifier' telescopic whip antenna is quite effective for most listening and it is quite surprising just how many signals can be heard on it. It is fully tilt and adjustable for f.m. use as well. Although there is provision for plugging in an external antenna to the set, this does degrade the performance on some frequencies due to excessively strong signals.

#### **Receiver Operation**

The receiver has the same sort of tuning as the Racal RA17 type receiver, in fact the basic operation of the set is the same as the RA17. Two tuning controls are provided, with one knob

The Barlow Wadley XCR-30 Mk II receiver, showing the set tuned to 14.300MHz. Note the f.m. unit on top with the frequency chart also being displayed.

amount of frequency covered for one turn of the tuning control, is the same for all frequencies. The more usual tuning methods usually have one band very sharp. No such problem with the Barlow Wadley.

The tuning is quite accurate and drift free. The main principal of operation was devised by Dr Trevor Wadley, a South African who during the war worked at the TRE Malvern (later known as RSRE and then DRA), the system being known as the Wadley Loop.

The principal of the Wadley Loop is complicated but a basic description is that a crystal oscillator is used to provide an accurate reference signal. This signal is used to produce harmonics. A free running

Ben Nock continues his look at some of the older receivers that you may well find at rallies and junk sales up and down the country. This month the rather different Barlow Wadley XCR-30 is the subject of his ramblings.

control and has an antenna peak control and a.f. gain control. A switch on the v.h.f. tuner connects to a.f. output of the v.h.f. tuner to the receiver audio stages whilst disconnecting the h.f. set.

The built-in 760mm

tuning in 1MHz steps, the other knob then providing the tuning between 0 and 1000kHz. In this way the entire spectrum between 0 and 30MHz is covered.

The nice thing with this form of tuning is that the tuning ratio, that's the

covering perhaps 1.5 to 4MHz, a coverage of 3.5MHz for the full tuning range and another band, say 14 to 30MHz, now some 16MHz for the full tuning range. This means that the tuning of the higher bands, 20, 18, 15 and 10 is usually

Continued on page 20

# Improve the Performance

#### PLUS - VER. 3.03E

- REDUCE NOISE AND INTERFERENCE Adaptive noise filter for SSB and AM
- ELIMINATE HETERODYNES Multiple automatic notch filters
- SHARP SPEECH AND CW FILTERS Linear phase FIR filters, 1.6, 2.0, & 2.4kHz Bandpass 100, 200Hz and 500Hz Bandpass
- RTTY, AMTOR, PACTOR, HF Packet, G-TOR
- NOISE REDUCTION The noise reduction functions of the DSP-9+ operate by examining a characteristic of signals & noise called correlation, & dynamically filtering out the undesired noise. The degree of correlation is relative. Random noise such as white noise or static is uncorrelated. Speech is moderately correlated. Pure tones such as heterodynes are highly correlated. The DSP9+ measures correlation & automatically filters out noise that is outside its correlation thresholds.
- BANDPASS FILTERS Data signals like CW, RTTY, AMTOR, PACTOR and HF Packet require bandpass filters with steep skirts and linear phase response. Linear phase response maximises the usable signaling rate for a given bandwidth, and minimises ringing often heard on other types of extremely sharp filters. The filter skirts on the data filters are so steep that a signal

literally falls off the edge of the passband as you tune

through a data signal. Both data and SSB signals often have a high signal-tonoise ratio but

have interference from other signals that overlap the desired signal. The steep skirts of the bandpass filters allow the **OF YOUR SHORTWAVE RADIO** OR TRANSCEIVER WITH A

# jital Audio Filter

- Reduce Noise
- Kill Heterodynes
- Filter Interference
- Connects to your **Speaker Socket**

• EASY OPERATION - Front panel pushbutton switches enable quick, independent selection of all the functions on the DSP-9+. In the voice mode, the operator can simultaneously select a bandpass filter, the tone notch filter and the random noise reduction filter. This means you can reduce QRN, filter adjacent channel QRM and eliminate heterodynes at the same time! In the CW mode, simultaneous selection of both the random noise reduction filter and a bandpass filter reduces background hiss as well as adjacent-channel signals. AGC (Automatic Gain Control) is selectable in all modes

MILLION TIMEWAVE IN THE

#### DSP-59 PLUS VFR 3.04

- DELUXE DIGITAL FILTER
- 555 FILTERS COMBINATIONS
- BUILT IN SELF TEST & AUDIO GENERATOR

ALL TIMEWAVE ARE OW ( F APPROVED

Now you can select precisely the best combination for your reception needs. With 555 filter

variations, the unique DSP-59 has filters for all operation modes the amateur may encounter including all the usual data modes such as RTTY, SSTV, AMTOR, PACTOR

and HF, SATELLITE, EME, SSB, CW, AM and weak signal VHF DX. The

interference to be eliminated with minimal impact on the desired signal.

easy turning filter control knobs allow continuous coverage of all combinations. Voice filters cover ranges from 200hz to 3.4khz, 13 CW centre frequencies and CW bandwidths from 25hz to 600hz, together with a CW marker to spot the centre of narrow filters. This filter is a must for any serious operator.



DSP-599zx ARRIVING SOON

The most powerful noise and QRM filter in amateur radio



- Enhances voice, data and CW
- Remodulates RTTY
- Wideband for AM and FM
- Continuous coverage
- Two selectable inputs
- Hyperspeed DSP 27 ns. fast!
- LCD alphanumeric display
- Front panel programming
- Visible Memories<sup>™</sup> instant recall
- 80 KB RAM on the DSP chip

We have so many new features with the DSP-599zx advanced hardware platform and LCD alphanumeric display, you'll need to call or visit to get all the details.





#### USED EQUIPMENT SELECTI

#### All Safety Tested & Guaranteed for 3 months

H.F. RECEIVERS		
DRAKE R8E	MINT CONDX	<b>£895</b>
DRAKE SW8E	H.F. + AIR BAND BOXED	£499
ICOM R-70 CLASSIC	RX FITTED FM	£399
ICOM R71E	NICE EXAMPLE	.£595
ICOM R72E - INC FM/FILTER	INT/BAT PACK	£755
ICOM R7000	ALWAYS IN DEMAND!!!.	£599
JRC-525 - INC/FILTERS	EXCELLENT RX	£725
JRC-515		
KENWOOD R-1000		
KENWOOD R-2000	+ VHF CHOICE FROM	.£425
KENWOOD R-5000	INC/FILTER(SSB)	£725
YAESU FRG-7	CHOICE FROM	£195
YAESU FRG7700	PLENTY IN STOCK FROM	1 £299
YAESU FRG-8800	+ VHF	£525

YAESU FRG-100	+ KEYPAD + I/FACE	£499
SCANNERS		
ALINCO DJ-X1	NICE CONDX BOXED	£275
AOR AR2700	EX/DEMO	£245
AOR ARI 000	BOXED	£175
AOR 1500EX	GOOD VALUE	£185
AOR AR3000	WIDE COVERAGE	£595
AOR AR3000A	NICE EXAMPLE	£655
AOR AR2002	MINT CONDX	£195
BEARCAT BC22OXLT	NEW MODEL	£159
BEARCAT 220	BASE - CHEAPIE	685
BEARCAT 580XLT	MOBILE	€125
BEARCAT 200XLT	200 MEMS	£135
BEARCAT 890XLT	BASE - AS NEW	£215
EAIDMATE UDIONE		6160

HP2000	GOOD COVERAGE	.£185
I	.WORKS WELL	.£135
PRO-37		.£125
PRO-2032	.BASE	£179
PRO-2006	.BASE	.£195
VT225	SUPER AIR BAND	£175
MVT-6000	.BASE	£195
MVT-7000	.FULL COVERAGE	£215
MVT-7100	.EX/DEMO	£275
MVT-8000	BASE EXCELLENT	£249
	PRO-37	HP2000 GOOD COVERAGE   WORKS WELL   PRO-37   PRO-2032 BASE   PRO-2006 BASE   VT22S   SUPER AIR BAND   MVT-6000 BASE   MVT-7000 FULL COVERAGE   MVT-7100 EX/DEMO   MVT-8000 BASE EXCELLENT

#### LATE ARRIVALS!!! SONY PRO-80 HANDIE 6175 CASE/BOXED AOR ARISOO. ..£195 SUPERB RECEIVER

NEVADA 189 London Road • Portsmouth • PO2 9AE



. . . IT COULDN'T BE SIMPLER!

**JUST CALL US NOW!** 





# 3 POST-DATED CHEQUES

ON ANY ITEM OVER £100 IN VALUE

Simply divide the price into 3 equal payments. Write 3 cheques dated in consecutive months starting with today's date. Write your telephone N°, cheque card N°& expiry date on the back of each cheque. Post them to us, enclosing your name & address & we will (subject to status), send your goods immediately.

Europe's Number Supplier

Continued from page 17




Fig 1: The cam and switches used in the r.f. stage

oscillator is mixed with the antenna signal to give a high (45MHz) first i.f. This free running v.f.o. is also mixed with the harmonics from the crystal oscillator, filtered and then mixed for the second time with the now high i.f.

This gives a much lower second i.f. A second v.f.o. now mixes yet again with the 2nd i.f. to give the final 3rd i.f. with is then demodulated and the audio recovered - I told you it was a complicated system.

The First v.f.o., the 1st and 2nd mixers, the crystal oscillator and harmonics, all go towards producing 1MHz slices of the spectrum. Those 1MHz slices are then tuned by the 2nd v.f.o. which produces the standard 455kHz i.f. for further processing.

The way the first v.f.o., running around 40 to 60MHz, is used means that it need not be super stable. In fact a high limit of plus or minus over 100kHz is acceptable and has no effect on the received signal stability.

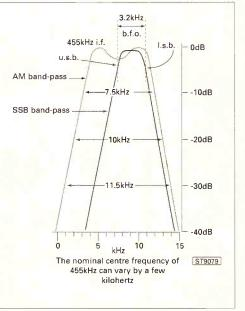
One note of interest from the 60s period is the story that Eddystone, along with other major receiver builders of the time, turned down the Barlow Wadley loop principal when offered it. The only company to pursue the design was Racal, and we all know the outcome of that wise decision.


The r.f. amplifier stage has the novel feature that as the tuning control is rotated, not only does this slide a core within the antenna coils using a pulley system but, at preset positions, it switches between the different coils, three in all, using a small cam operating on microswitches.

#### In the field

The set is powered by internal batteries, six 'D-cells', though an external supply can be used. As I mentioned, the set has a built-in whip and the case

Fig 2: The i.f. filter characteristics of the XCR-30 showing both a.m. and s.s.b. curves.





Inside the XCR-30, r.f. tuning on the right, v.f.o./mixer/i.f. tuning on the left, a.f. output bottom right. The batteries are carried in a holder on the back cover (lifted away in this shot).

houses a single round loudspeaker.

Tuning around the bands is quite easy. The large thumbwheel type tuning knobs are a bit different to the usual style but are no more difficult to operate. The preset u.s.b. and l.s.b. positions on the mode switch make for easy tuning of single sideband

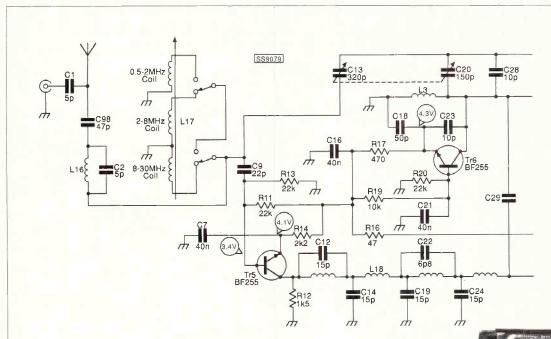


Fig 3: A portion of the circuit diagram showing the antenna switch details.

stations, always assuming you switch to the right one for the appropriate band that is!

The small 'S meter' is quite lively, and is useful for peaking the antenna tuning, though a small light, both in the meter and the main dial, would have been nice for late night tuning around.

#### Add-on f.m. for the Mk II

As stated earlier, the Mk II version of the XCR-30 has a built-in mono f.m. tuner. The tuner is self-contained

with the exception that the main battery p.s.u. is still used and that the a.f. output is passed to the XCR- 30 main output stage. Controls are a single push button on the f.m. unit switching between the h.f. set and the tuner and a separate tuning knob is also provided.

The single telescopic whip is also used to provide signal pick up for the f.m. unit and can be tilted and rotated to give best reception. An external f.m. dipole can be connected to the tuner to improve reception.

On top of the f.m. unit,

FAX

under the carrying handle, sits a chart detailing the various commercial short wave and amateur bands, their wavelengths and frequencies.

This is a useful aid memoir for those new to short wave listening. In all, this set is a very handy little receiver, ideal for taking on holiday to keep in touch with the bands. A small QRP transmitter

would make an ideal accessory, creating a very useful holiday station.

POST



# You can place a regular order with him, or contact us direct in the (01202 659950) (01202 659930) SHORT VVAVE JULY SAVE INTERVISACE INT Short Wave Magazine, Arrowsmith, Court, Station Approach, Braadstone, Dorset BH18 8PW

TEL

E-MAIL

# SOUTH MIDLANDS COMMUNICATIONS LTD

#### THIS MONTH'S SPECIALS

# YUPITERU MVT-7200 SCANNING RECEIVER

SAVEO

100kHz – 1300MHz. AM,FM, SSB,WFM.

**OUR PRICE** 

**ONLY £379** 



GC38B lower mast clamp for pole mounting

£25

Carr B clamp

#### SCANNING RECEIVERS

#### **AOR AR-2700**

500kHz-1300MHz AM, FM WFM, 500 memory channels.

OUR PRICE £239 SAVE £30



AOR AR-3000A 100kHz - 2036MHz.

100kHz – 2036MHz. SSB, CW, AM, FM, FM wide. 400 memory channels.



#### **AOR AR-8000**

500kHz – 1900MHz. AM, FM, FM wide, SSB, CW. 1000 memory channels.

OUR PRICE £369 SAVE £41



AOR AR-5000

10kHz-2600MHz. All mode, AM, FM, USB, LSB, CW. 100 memory channels.

#### PHONE FOR PRICE

#### **AOR AR-7030**

0–32MHz. AM(SYC), AM, USB, LSB, CW, DATA &

NBFM. 100 memory channels. Made in UK.

#### **PHONE FOR PRICE**

**CARR A = £2.50** 

#### HF RECEIVERS

Only limited stocks available

#### YAESU FRG-100

30kHz – 30MHz. AM, SAM, USB, LSB, CW, FAX, FM. 100 memory channels.

#### OUR PRICE £499 SAVE £100



ICR-7100DC

25MHz – 2GHz. AM, FM, WFM, SSB. 900 memory channels.

#### OUR PRICE £1249 SAVE £200

#### **ICOM ICR-1**

100kHz – 1300MHz. AM, FM, FM wide. 100 memory channels.

OUR PRICE £399 SAVE £70



#### KENWOOD R-5000

100kHz – 30MHz. SSB, CW, AM, FM. 100 memory channels.

#### OUR PRICE £939 SAVE £120

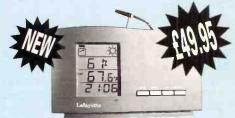
#### ICOM R-72DC

AM, SSB, CW, FM, RTTY (optional). 99 memory channels.



#### OUR PRICE £775 SAVE £120

#### **LAFAYETTE ELECTRIC BAROMETER BA213**



Carr B

- LCD digital display
- 12/24hr clock format
- Detatchable temp probe
- Selectable °F & °C
- Audio/Visual alarm

#### LAFAYETTE EW882 WORLD CLOCK



Carr E

CARR E = £16.50

- LCD dispaly
- 16 time zones
- Day, date, month
- 12/24hr format
- Temp in °C & °F

All discounts are based on recommended retail prices.

CARR B = £5 (Handi's) CARR C = £9.50 (Mobiles) CARR D = £13.50 (Base Stations)

Showroom/Mail Order 9.30-5pm, 9-1pm Sat Tel: (01703) 251549 Service Dept 9-5 Mon-Fri Tel: (01703) 255111 Email:smc@tcp.co.uk

SMC Ltd HQ Southampton: S M House, School Close Chandlers Ford Ind Estate, Eastleigh, Hants SO5 3BY. Tel: (01703) 255111 Fax: (01703) 263507

ARE Communications: 6 Royal Parade Hanger Lane, Ealing, London W5A 1ET. Tel. 0181-997 4476 9.30am – 5.30pm Monday-Friday 9.30am - 1.00pm Saturday

Reg Ward & Co: 1 Western Parade, West Street, Axminster, Devon EX13 5NY. Tel. (01297) 34918 9.00cm - 5.15pm Tues-Sat

SMC (Northern): Nowell Lane Ind. Estate, Nowell Lane Leeds. Tel. (0113) 235 0606 9.30am - 5.00pm Monday-Friday 9.00am - 1.00pm Saturday

# WINTER 1995/6 CATALOGU



#### The new winter '95/96 edition has 280 pages packed with over 4000 products.

- New editions to our computer section further extending our range of PC components and accessories at unbeatable prices
- Free competition with a chance of winning a Hameg 30MHz oscilloscope
- 100's of new products including; Books, Component Packs, Connectors, Switches, Test Equipment and Tools.
- New range of oscilloscopes from Hameg and extended range of mobile phone batteries and accessories
- Latest PIC Microcontroller IC's and programmer
- New 70cms mobile transceiver for the novice radio amateur enthusiast
- 280 pages, 26 sections and over 4000 products from some of the worlds finest suppliers
- Available at most newsagents or direct from Cirkit
- Out 26th October 1995
- Send for your copy today!



Park Lane · Broxbourne · Hertfordshire · EN10 7NQ Telephone: 01992 448899 · Fax: 01992 471314

# **MOMENTUM** COMMUNICATIONS **BRITISH BUILT QUALITY**

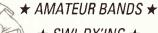
#### SHORTWAVE RECEIVERS

LOWE	RRP	MOMENTUM PRICE
HF-150	£419	£379.95
HF-225	£499	£469.95
HF-225 EUROPA	£699	£649.95
HF-250	£799	£744.95
AOR		
AR-7030	£799	£749.00

#### **DISCOUNTED PRICES**

#### COMPLETE ANTENNA STARTER KITS FOR

★ INTERNATIONAL BROADCAST BANDS ★



- ★ SWL DX'ING ★
- ★ AIRBAND ★
- **★ SCANNING ★**

From: DEECOMM - GAREX - LAKE - SHENZI

#### MCL 1100 DATA DECODER

LISTENER WITHOUT A COMPUTER

From £255

FOR THE SERIOUS LITILITY



**Optional Monitor** 

#### STANDARD FEATURES:

- SMARTLOCK system for easy tuning.
- Full screen of readable text with on-screen tuning indication.
- Automatic decoding of RTTY, CW, FEC (NAVTEX) and ARQ.
- Auto or manual selection of transmission speeds.
- Extremely rapid lock onto signal.
- Connection for a parallel type printer.

Now available for MCL-1100 and DM-1000's

**★ SYNOPTIC UPGRADE ★** 

Inc. SYNOP - TEMP - PILOT - AIREP



PHONE HOT LINE FOR DETAILS



6 & 7 Clarkson Place, Dudley Road, Lye, West Midlands DY9 8EL



# Suave Est Ex Magno Tollere Acervo

(It Is Pleasant To Take What You Want From a Great Heap)

# Filters in Receivers

make no apology for often referring to the early history of radio, because it is only by getting back to the source material that many misconceptions can be corrected, leading hopefully to a proper understanding of the subject.

That way we should see an end to such printed statements as "The discone aerial, originally from Japan..." Really?, or "Some radios have their sensitivity reduced in this part of the spectrum (Medium Wave) to help improve the blocking performance at higher frequencies" - total nonsense founded firmly on ignorance, quoted from a recent publication (not by Short Wave Magazine, I hasten to add). In the certain knowledge that I will also transgress, I mention from time to time the FOUL Club, which is an invention of my own consisting of an informal group of those like myself (Few Of Us Left) who derive as much

pleasure from reading and understanding circuit detail as we might from reading a good book. I rely on FOUL members to both keep me in line with the truth and provide snippets of information which I can include in future articles. There is no formal application procedure to join the Club, because those who



Crystal filters come in a variety of shapes and sizes.

qualify for membership know within themselves that they are kindred spirits and therefore self-qualifying.

A filter, by its very definition, is a means of separation: the classic school from doing so. A set of traffic lights with a filter arrow allows some vehicles to filter to where they want to go whilst restricting the flow of 'unwanted' traffic. In radio receiver terms, the spectrum

Here beginneth another of John Wilson's lessons, explaining, in simple terms to relative newcomers to the hobby of short wave listening, some of those topics which are commonly used, but often misunderstood.

chemistry separation of solids from muddy water is carried out by filter paper that is, something which will allow one constituent to pass whilst preventing another of signals spreading all the way from a few kilohertz to tens of megahertz (since my observations stop at 30MHz - my acronym for my own attitude is NATTY - Nothing

Above Thirty Thank You) can be compared to that mass of traffic approaching the lights, or for those of you who read my article on preselectors, the herd of buffalo approaching across the open plains. The object of filtering is to pick out the signal (or car, or buffalo) that you want and reject all the others, and in the earliest days of radio all the filtering was done at the frequency of the incoming signal.

The original crystal detector was wide open to anything which came down the antenna at any frequency, but since the only signal you were likely to hear was the local broadcast station it didn't much matter

about preselection (filtering). However, with the advent of the valve, which increased the sensitivity of the receiver and the increase in the number of stations broadcasting, some form of filtering one station from another became necessary, and this took the form of one or more tuned circuits between the antenna and the receiver.

As selectivity became more necessary and receivers became more complex, extra all the tuned circuits over the frequency ranges involved.

A second problem was that if you had a multi-stage receiver with lots of gain, you also had, potentially, a very good power oscillator, and the slightest hint of electrical feedback from output to input caused the whole receiver to go into fierce oscillation at the frequency to which it was tuned.

Incidentally, unwanted electrical coupling along the shaft of a multi-section

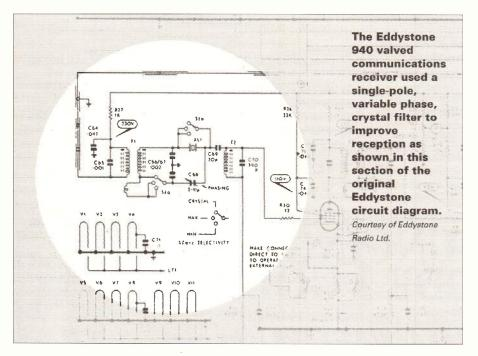
#### Supersonic - and not a Concorde in sight

The solution was the invention of the superhet (a contraction of supersonic heterodyne) principle by an American, Major E.H.
Armstrong. The term 'supersonic heterodyne' describes the method by which an incoming signal can be 'heterodyned' or mixed down (or up) to a fixed intermediate frequency (i.f.) at which all the selectivity can

zero frequency i.f.....makes your brain hurt doesn't it?

Intermediate frequency selectivity was initially obtained - and still can be by tuned circuits, usually also providing inter-stage d.c. isolation in the form of i.f. transformers. As a simple rule, the more tuned circuits used the better the selectivity, and the higher the Q of each tuned element, the sharper the 'nose' of the selectivity peak. For narrow bandwidths all tuned circuits had to be aligned at exactly the same frequency, whilst broadening the selectivity could be achieved by 'stagger' tuning each element to a slightly different frequency around the nominal i.f. centre.

Many ingenious methods have been used to achieve variable bandwidth ranging from the electrical, such as 'pulling' the resonant frequency of each tuned circuit or electrically varying the coupling between them, to the mechanical as best exemplified by the Eddystone variable coupling i.f. transformers used for years and years in their receivers. However, selectivity derived from the use of tuned circuits tended to be limited by the attainable Q of the tuned elements and as early as the 1930s, receiver users. particularly radio amateurs were seeking better and better selectivity for their receivers. A landmark in design technique came with the publication in 1932 of articles by James Lamb, the technical editor of QST magazine in which he described (amongst many other things) the use of a crystal filter to achieve 'single signal' characteristics in the i.f. stages of a superhet receiver.



amplifying stages were added to the simple one valve t.r.f. (tuned radio frequency) receiver, all tuned to the frequency of the station you wanted to hear, in attempts to increase both sensitivity and selectivity at the same time. The main difficulty of this approach was that in order to obtain best performance it was necessary to have all the resonant circuits involved tuned exactly to the same frequency which meant that the user had several tuning controls to peak up every time the listening frequency was changed, or a multisection variable capacitor had to be used which brought design problems in tracking

variable capacitor was often a prime cause of such instability, which is why such care was taken in providing multiple earthing 'fingers' along the shaft: go on, get a capacitor and take a look.

A third and more difficult problem was that tuning a receiver with a variable capacitor resulted in a change in the L/C ratio of the tuned circuits involved which meant that the actual selectivity of the receiver changed with frequency. This was serious enough when receivers were tuning lower frequencies in the medium and long wave bands, but was a major headache as wavelengths shortened, and a way had to be found to solve the problems.

be achieved at a single frequency. References in the early 1920s (Wireless Weekly, November 28th, 1923, for example) described this 'desirable' development and how it resolved the problems of providing selectivity between stations by having all the selective components operating at a fixed frequency. Members of the FOUL Club will be reminding each other that the superhet. whilst solving problems of selectivity also introduced other problems that still plague the receiver designer but these can be covered as a separate topic. Someone will surely mention the direct conversion receiver, which is effectively a superhet with a

#### "Worthy is the Lamb"

For you newer fellows, the crystal filter Lamb described, and which was incorporated into every serious communications receiver right up to the 1960s, was not



a little metal box containing multiple crystal elements labelled with a German or Japanese name, but a single quartz crystal effectively in series with the i.f. signal and made to have very narrow, but variable, passband characteristics by clever use of the pole and zero of the crystal in conjunction with a 'phasing' control sometimes brought out to the front panel - classically in the HRO receiver. This allowed a skilled operator to peak wanted signals (usually c.w.) whilst rejecting other unwanted signals alongside, and if you can watch such an expert at work, you will be astonished at how well the single crystal filter can make a signal stand out from all the noise and interference ...

but not everyone is an expert, and many people simply don't want to be bothered to learn the techniques. I am indebted to a correspondent member of FOUL from Northampton for reminding me of lost skills.

Many receivers which incorporated a 'Lamb' filter did not have the phasing controls brought out to the panel but, instead, had a series of fixed components giving different bandwidths selected by positions on the bandwidth switch. A receiver of this type considered contemporary to the HRO (although its design was considerably later than the HRO) was the AR-88 in which the two broader i.f. bandwidths were achieved by changes to transformer

coupling and the three narrowest bandwidths by inclusion of a single crystal filter. The operators of the AR-88, therefore, did not have to display the skills necessary to 'drive' the HRO, but neither did they achieve the ultimate performance from the filter. Perhaps the best late example of the

drop of performance out of the single crystal filter could not cope with the demands of an increasingly crowded spectrum, and the main failing of this type of filter was that although it could provide narrow bandwidths at the 'nose', its ability to reject adjacent signals was not outstanding. As an

#### As Sophie Tucker might have said "Shape ain't everythin' Baby"

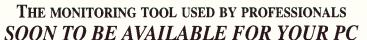
single crystal filter was in the Hammarlund SP-600 which combined preset bandwidths on a switch selection, but retained the operator adjustable crystal phasing control on the front panel.

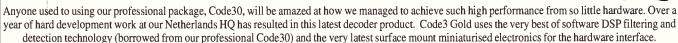
Even wringing the last

example, the SP-600 has an i.f. bandwidth (using the crystal filter) of 3kHz at the 6dB points of the i.f. response but at 60dB, if the published curves are correct, this widens to 18kHz. In today's terms, this is quite



#### ANNOUNCING HOKA CODE 3 GOLD





#### "The performance is stunning, the compactness remarkable and the price is simply unbelievable!"

We are unique in the decoder market because we put all the DSP software onto the PC. This makes it much easier to fully combine the DSP filters with the software signal detectors and the system decoders. This makes on-the-fly adjustments to the shift or baudspeed completely seamless to the decoding process. All decoding is optimised for every possible combination of keying speed and bandwidth. All of this DSP filtering means your receiver does not need to have expensive narrow filters for RTTY. Simply use your wideband SSB setting for SW monitoring and AM or FM for VHF.

Systems supplied as standard: ACARS, POCSAG, DTMF, PACKET, BAUDOT, ASCII, SITOR, NAVTEX, PACTOR, FAX, SSTV

#### **Short Wave Option**

This adds nearly every decodeable system there is on shortwave. Diplomatic stations, Customs, Police, Military & Weather Sations sending 5 figure groups, Decode "Annex 10" Aircraft selcals, Morse, Hellscreiber, ARQ-S, ARQ-E, ARQ-N, ARQ6-90/98, ARQ-E3, ARQ-SWE, ARTRAC, POL-ARQ, F7BBN Baudot, Twinplex, CCIR242 TDM, CCIR342-2 TDM, FEC-A, FEC-S, Autospec, Spread, HC-ARQ, TORG10/11, ROU-FEC, HNG-FEC, COQ8, COQ13, Piccolo Mk6, SYNOP (AAXX, BBXX with 10,000 stations).

#### **Upgrading from a previous version of Code3?**

If you have a previous version of Code3, then contact us for a very competitive upgrade path to Code3 Gold.

#### PRICES WILL BE:-

Code3 Gold £295.00, SW Option £125.00 (if ordered together deduct £20), Post and Packing £10.00 All prices include VAT at 17.5%.

#### UK SALES OFFICE: NTech Communications, 8 The Crescent, Willingdon, East Sussex, BN20 9RN Voice/Fax: (01323) 483966

Email: 100612.725@compuserve.com

Web Page: http://ourworld.compuserve.com/homepages/HokaElectronics

poor because there are many adjacent signals which could bounce through at the skirts of such a filter and cause serious interference to a wanted signal.

#### **Shape Factor**

The commonly used method of denoting a filter's performance is 'Shape Factor', which is simply the ratio between the bandwidth measured at the 60dB and 6dB points on a filter passband. Thus the SP-600 would have a shape factor of 18:3 or 6:1. By comparison a modern crystal filter could have a shape factor of 1.2:1 which tells you that its bandwidth at 60dB down on a 3kHz passband would be only 3.6kHz; quite a difference in the ability of a receiver to reject adjacent channel interference. Before you gallop off and choose a receiver by assuming that a lower shape factor is always better, just remember I've said before that every silver lining has a cloud, and simple quotation of shape factors may not make the receiver audio any more pleasant but that's a more advanced story and not yet for the telling, although I'll give you a little hint by asking you why the audio from the Drake R-8A sounds so nice even though not a crystal filter is in sight and the quoted shape factors are about 2.2:1?

Seemingly with the appearance of s.s.b. on the amateur radio scene in the 1950s, receiver users began to look for the 'ideal' rectangular i.f. bandwidth implying a shape factor of as close to 1:1 as possible, and the Collins company devoted great research efforts to laying down an 'ideal' specification for communications channels, finally settling on a bandwidth of 2.1kHz. This figure has since been treated as though engraved on stone tablets and carried down

from the mountain by Moses, but in fact Collins were only concerned with specifying a bandwidth for communications speech using s.s.b., and a 2.1kHz bandwidth corresponding to an audio bandwidth from 300Hz to 2400Hz proves quite unsatisfactory for other modes still in use today. Just try listening to Radio Nederland through a steep sided 2.1kHz filter and you will understand what I mean. It makes Jonathan Marks sound like he's talking from the inside of a very woolly teddy bear.

#### **Bit Removed**

As an historical aside, don't think that s.s.b. was new in the 1950s; J.R. Carson lodged a British Patent in 1915 for a method of eliminating the carrier and selecting one sideband of an a.m. signal (and remember that s.s.b. is actually a.m. with bits removed, rather like my favourite tomcat who vaguely remembers having both sidebands present), and s.s.b. came into regular commercial transatlantic use in 1927. Amateur radio s.s.b. tests were carried out between Britain and America in 1933 and 1934, so you can see that it didn't all start with Collins or Yaesu Musen!!

#### Ye tak' the high road, an I'll tak' the low

Be that as it may, the search for better, or should I say more closely defined filtering carried on and went down different paths. The original single crystal filter expanded to use two crystal elements in what became known as the 'Half Lattice' filter, and four crystal elements as the 'Full Lattice', and it is true to say that amateur radio experimenters played a significant part in the development of practical filters in the 1950s, although

the basic principles had been laid down in the mid 1930s. Further development of large multi-element crystal filters was carried out by well known commercial companies such as Marconi for use in their professional radio communication systems, and many commercial multi channel telephony systems which use 'stacked' s.s.b. channels employed crystal filters.

In the wider hobby field, the German company KVG began to produce low cost crystal filters with a variety of bandwidths, and these are still available today. Modern crystal filters are usually made using multiple quartz resonators or what is known as the 'monolithic' approach in which a single slab of quartz has several conductive elements deposited on to its surface producing multiple resonators within the slab, but the technique is limited in the number of elements that can be used, and the high performance quartz filters still use the separate resonator approach. This is one reason why there is such a price difference between the good performance 8.83MHz i.f. filters in some Kenwood equipment (monolithic construction) and the superb performance 455kHz filters in the same set (multi-element construction). It has become commonplace for h.f. receivers to incorporate crystal filters for i,f. selectivity, - but I said there were other paths.

Collins (again) developed in the late 1940s and early 1950s a new type of filter which used mechanical resonance of pieces of metal as the selective mechanism rather than the mechanical resonance of quartz crystals. In these filters, a series of metal elements resonant at the frequencies to be passed, are coupled together and driven by a transducer which converts the incoming electrical signal (the i.f.) into

mechanical movement. At the output end of the filter the movement is translated back to an electrical signal by a similar transducer.

#### **Byword**

I could devote pages of text to the mechanical filter, but there isn't space available and in any case the whole subject has been written up by people infinitely better qualified than I. Let's just say that the Collins mechanical filter became a byword for ease of use, guaranteed repeatable performance without alignment, and quite outstanding shape factor. The only major restriction on its application is that being dependent upon mechanical action, it is limited by production techniques to being used only at relatively low frequencies, whereas the multi element quartz filter can be produced for much higher frequencies - 9MHz being a common filter frequency in use. Although Collins protected the design by patents, the Japanese firm Kokusai began producing mechanical filters in the 1960s and I am told that the way in which the patent was circumvented was by use of a piezo electric transducer rather than the magnetostrictive driver used by Collins - but this may be utter rubbish, and I am relying on hearsay rather than original source information.

A further more redent development in i.f. filter technology employs piezo electric ceramic filter elements as an alternative to quartz, and the most often met name among manufacturers of this type of filter is Murata. Production techniques have been refined to the point where piezo electric ceramic filters (usually referred to as simply

CONTINUED ON PAGE 30

# aters & Stanton 01702 206835/204965 Fax 01702 205843

## UK's Leading Communications Supplier

Shops: 9 - 5.30pm Mon - Sat Mail Order: 24 or 48 Hour Delivery



£399 MVT-7200 Scanner 100kHz - 1300MHz

This is the latest model and includes a ferrite aerial for low frequency reception. Also included is a new narrow band SSB filter. AM reception has also been improved by the addition of a new narrower filter and a circuit revision has reduced total battery consumption.



£94.95

£9.95 MFJ-722 **Audio Filter** 

Simply connect to headphone socket or speaker output. Works on CW and SSB £94.95



£49.95

MBR-8 7 Band Radio

LW & MW Plus 2.2 - 22MHz & 108 - 174MHz AC Mains & battery.

300kHz to 30MHz. Sits on desk. Tuned Use PP3 or 12V £89.95



MFJ-1020B Active Aerial

SPECIAL OFFER

New AOR-7030

Send for full details.

£769.95

Superb new shoprt-wave receiver. See last month's review. 4 IF filters

included and FREE 2 year warranty.

**PRO-46** Scanner

Normally £199 149

Covers 66 174MHz and 406 to 956MHz. Includes AM airband. 100 memories and uses 4 x AA cells 12 month warranty

LIMITED STOCKS

#### "Police" Style Holster

**WSC-1 Self Adusting** Matches all Scanners

The perfect way to carry your scanner or handheld. It self adjusts and can be worn on the belt or attached to the quick release body holster. Never before offered in the UK, we are are now supplying this unit to some police



the plastic vent grill of

Scout counter Super Sniffer 10MHz - 1.4GHz

£139

The Scount counter will sniff out frequencies from more than 100ft. The easy way to check frequencies. As supplied to DTI etc. Includes nicad pack and chaerger.

DELECTRONICS SEGIÉ 25499

Latest version from USA.

WEP-300 Earpiece

We Supply Police Fitted 3.5mm plug. "K" version fit-

Send £2 - Cheque or stamps - or quote Credit Card

Phone or write today for Europe's biggest dedicate Ham Radio catalogue. 128 pages packed with information about hundreds of products and accessories. There's also articles covering various amateur radio topics together with kits and projects.

Complete Product Guide

Plus Topical Editorial

1996 Edition

Our famours short wave kit for all scanners.

Comprises long wire balun and MFJ-956. Attach our balun to a length of wire, feed coax from balun to MFJ-956 and the out put to your scanner. You'll be amazed at the difference. Kit price (balun plus MFJ-956) £69.50



#### SCANNING AERIALS

All supplied with coax and BNC plug Desktop

Mobile SS-Base SS-Desktop SS-Base Mobile This model is 0.9m high and covers 25-1 300MHz. If you want an indoor antenna beside the radio, this is the obvious choice. £49.95

For use in a loft or outside. It covers 25 - 1300MHz and will make a big difference to your receiver's reception. Height is 1.2m £49.95

SS-Mobile


The answer to those who need a wideband aerial for mobile use. Comprises a magnetic base and three element system approx 0.6m high. Covers 25 - 1300MHz £24.95

Full Range of Yaesu. and Sony Stocked

**Ultra Compact** Short Wave Aerial 1.8MHz - 30MHz A Most Amazing Performer

Height2m Weight SO-239 Socket **Impedance** 50 Ohms

Inc. mast bracket - 5.5cm max This antenna is a unique design that uses balun matching and in-ductive loading to achieve the most compact short wave antenna ever. It requires no power, just connect any length of 50 Ohm cable between the "Miller" and your receiver.



Latitude/Longitude, National Grid 49ft accuracy, Forward Speed, Beam headings, Height ASL Miles or Metres, 250 Waypoints Moving Map / Zoom, Compass Atomic Time, Route Program-ming, Arrival Alam, Backlitswitch Satellite Display, Signal Strengths, Uses 4 x AA cells Ext 12V DC socket, Built-in an-tenna, BNC for remote antenna 156 x 51 x 31mm. Latitude/Longitude, National Grid 156 x 51 x 31mm



#### YAESU FRG-100



#### Windows Software

Complete logging, packet and rig operation for Yaesu. Also includes PC interface ready wired for PC and Yaesu rig. £99.95

#### **NEW EDITION VHF-UHF SCANNING** FREQUENCY GUIDE

The VHF - UHF

Scanning

Frequency Guide

£12.95

Post £2 00

This new edition of our guide has been completely updated. Now in flip format and extending t from 410kHz to 105GHz! The most extensive guide ever pub-lished. As sup-plied to official organisations. containes a full

section on short-wave and very detailed listings on VHF and UHF frequencies. Also includes all the official frequency allocation bands

#### Available end of March

Add £2 postage for books		
Packet Radio Beginner Packet Radio Made easy Easy Up Antennas	£1.95 £2.95	
1996 World Radio & TV Handbook 1996 Passport to World Band Radio .		

#### Lowe Receivers



-		40.00
* 1		
HF-150	30kHz -30MHz	£419.00
AP-150	Speaker plus filter	£219.00
HF-226	30kHz -30MHz	£499.00
HF-250	30kHz - 30MHz	£799.00
WA-250	Active antenna	£35.00

#### Roberts RC-828 Receiver

Built-in tape re-corder plus FM broadcast. £219.95





#### KENWOOD R-5000



#### Why not trade up?

Give us a call for a deal on your old receiver. It may be worth more than you think when traded against a new model. We can arrange collection anywhere in the UK. Give us a call.

#### PRO-44 Scanner



68-88/108-174 380-512MHz FM/AM 50 Memories Maplin Ref AG98

#### \$£149.95

This is a great choice for those who want top performance within a budget. This receiver has been selected by us as value for money If you are new to scanning, this is a good model to start with.

#### MFJ-306 SW Car Converter

# your local Maplin Store.

£199

£299

150kHz - 30MHz USB LSB AM

76 - 108MHz FM 125 memories **SONY SW-100E** 150kHz - 30MHz SSB AM

76 - 108MHz FM

AOR-3030

Listen to world broadcasts on your car radio. Just connect to 12v DC, plug car antenna into box and output into car radio. Covers 19, 25, 31 and 49 metres. ncludes tuning control.

#### MFJ-462B Data Decoder

Just plug into audio jack of receiver and decodes and displays CW - RTTY and AMTOR. Keep in touch with all those data signals



#### MVT-7100UK

These scanners also

available from

MVT-7000UK

100kHz - 1300MHz

New

A great scanner if you don't

need SSB. This model gives great performance

on VHF & UHF. Phone fro

free brochure and details

of all our accessories.

Scanner Receiver

Pricel

WFM-NFM-AM Maplin Ref CM00

> 100kHz - 1300MHz Scanner Receiver WFM-NFM-AM-SSB Maplin Ref RU00

Only when you buy Yupiteru from ourselves or any Mapin store do vou get the full Yupiteru warranty card. It's your guarantee of aftersales service





10kHz - 2.6GHz. AM - FM - SSB This is the most advanced scanner yet. A real dream of a machine. Complete with full W&S warranty.

#### Second Hand

R-5000 R5000 + VHF	£699 £749	R-2000 FRG-7 FRG-770
SW-8 Drake AOR-3030	£499 £679	AOR-250
HF-150	£299	AOR-280
HF-225 HF-250	£399 £599	BC-700 AOR-200
DX-309	£99	RZ-1
DX-200	£79	FRG-960 AR-1000
ICF-7601 ICF-7600A	£69 £79	AR-1500
ICF-7600DA	£79	VT-225
ICF-2001D ICF-7601L	£159 £229	PRO-37 PRO-44
D 1000	6330	IC-B1

£229 IC-H L MVT-7000

£229

£149

£299

£149

£199 £129 £129 £199

#### A "Best Seller" Almost 300 Pages

The book that lets you into the secrets of successful monitoring. It is a "Best Seller" and one that should be on everybody's bookshelf.



Now in All Maplin Stores



#### SONY ICF-SW7600G Price Match



Scanning Aerials 25 - 1900MHz

A new range of scanning aerials designed to give you what others



#### These Antennas Available all MAPLIN STORES

Tele-Gainer:

41cm telescopic with knuckle joint BNC Maplin Ref BH82D ..... £14.95 Regular-Gainer:

21cm flexible whip BNC Maplin Ref BH81C ...... £12.95

Super-Gainer 40cm flexible whip BNC Maplin Ref BH83E ..

£699

15.31500

30kHz - 30MHz SSB AM FM Mail Order and Shop: 22, Main Road, Hockley, Essex. SS5 4QS Telt (01702) 206835/204965 Fax: 205843

VISA Branch Shop: 12, North Street, Hornchurch, Essex. RM11 1QX Tel: 01708 444765 ACCESS MAIL ORDER - 24 Hour Answerphone & Fax. Retail Open 6 Days 9am - 5.30pm


#### CONTINUED FROM PAGE 27

'ceramic') can be very cost effective and there is scarcely a receiver produced today which does not include one or more ceramic filters. Although shape factors do not approach those of the best mechanical filters, they are very close, and the ceramic filter has characteristics which often make it a better choice for the hobby listener than the apparently superior mechanical or quartz crystal filter. I'll explain in a follow up article.

#### And so to bed...

Let's try and summarise what I have written so far. The ability to select wanted and reject unwanted signals on nearby frequencies in a receiver is called selectivity. In the early days of radio, selectivity was obtained at the signal frequency itself, but with the invention of the superhet principle it was possible to concentrate the selective elements at a single frequency, commonly known as the Intermediate Frequency (i.f.). Originally the selective element was the tuned circuit, and a succession of tuned circuits could be used to provide high performance, albeit at a cost in complexity and component count. Later developments using quartz crystals, mechanical resonators and piezo electric resonators meant that the selectivity could be determined in what was in effect a single magic box, which led to overall simplification of i.f. section design.

Conveniently ignoring more recent developments in digital signal processing, we see today in most receivers likely to be used by readers of this magazine one or more of the four types of filtering mentioned above, and each has particular advantages



and disadvantages depending on the intended use of the receiver. When judging a receiver's published performance specification, always bear in mind that the designers have made the best compromises they could in making their pride and joy fit the widest possible market, and those with very special listening demands should realise that what may seem essential to them may make a receiver virtually unusable for someone else.

I had a friend in Pontefract (hello Brian) who was so devoted to 40m c.w. that he made his own receiver that only tuned the bottom 10kHz of the band and had an i.f. selectivity about 20Hz wide. Although perfect for his own use, that receiver would have been totally worthless to a general listener. In the same way, the selection of a particular type of i.f. filter will be affected by what you are going to do with the receiver in everyday use.

My next article will explain my cryptic comments about the selection of filter types for different requirements and also delve deeper into topics such as variable bandwidth systems and pass band tuning. Those of you who own a Kenwood R-820 will then appreciate why I consider that particular receiver to be one of the design landmarks of recent times actually not so recent now that I think of it!



Build an Audio Signal Processor
Part 1

n an ideal world l suppose that there would be no need to bother with audio signal processing. The built-in intermediate frequency filtering of communications receivers would provide the best possible audio output signal under the prevailing conditions, making any further filtering superfluous. Some modern receivers, plus a few 'golden oldies', have top quality built-in filtering which limits the possibilities of producing improved results using add-on external filtering. However, there are a great many receivers, ancient and modern. which do not quite 'shape-up'

to expectations. These days a wide range of audio processes can be used in an attempt to reduce various types of interference. These range from simple tone controls to complex digital signal processors (DSPs). Apart from digital processors, which attempt to reduce background 'hiss' while leaving everything else intact, the function of all these signal processors is to provide some form of frequency selective filtering. This form of filtering is intended to counteract various forms of QRM, and is not effective at reducing background 'hiss'.

This audio processor provides three types of frequency selective filtering. Firstly, a low-pass filter can be used to reduce the high frequency response, which helps to combat s.s.b. 'monkey-chatter' and general adjacent channel interference. Secondly, a high-pass filter can be used to reduce the low frequency

response. For s.s.b. reception this combats interference from signals close to the carrier frequency, where the i.f. filtering often provides a relatively limited amount of attenuation. This low frequency interference tends to be less noticeable than the high frequency variety, but you certainly notice it once it has gone! The third type of filtering is a tunable notch which can be used to attenuate a narrow band of frequencies. This is useful for reducing interference from carrier heterodynes, c.w. signals, RTTY signals, etc.

#### Adjustable Cut-off

Audio filters which provide high-pass and low-pass filtering often furnish a relatively limited improvement in performance. One reason for this is that simple audio filters offer attenuation rates which are quite modest in comparison to the effective rates of even mediocre i.f. filtering. The highpass filter used in this design provides an attenuation rate of 48dB per octave, and the lowpass filter has a roll-off rate of 60dB per octave. While these roll-off rates are something less than phenomenal, they are high enough to give a very worthwhile level of performance.

Performance is improved still further by having the cutoff frequencies of both filters adjustable. The bandwidth of normal filtering, whether audio or intermediate frequency, has to be something of a compromise. The frequencies in a voice signal cover a wide

range of frequencies, but the highest and lowest frequencies can be removed without significantly reducing intelligibility. Using a very narrow bandwidth at the receiver is obviously desirable, as it reduces problems with adjacent channel interference and general QRM. On the other hand, making the bandwidth too narrow will impair the

intelligibility of the signal. Although the impression is often given that there is an 'ideal' bandwidth that will always give optimum results, this is not really the case. The frequency content of individual voices varies considerably, as does the importance of each component to the overall intelligibility of the signal. In most voice communications systems frequencies below about 200Hz and above 3kHz are attenuated, although the modern trend seems to be to use a slightly narrower bandwidth than this. Whatever frequency limits are chosen, a fixed bandwidth will always be something of a compromise. The ideal limits depend on the particular voice being processed.

The ideal frequency limits also depend on the interference, if any, present on the input signal. Take the example of **Fig. 1.1(a)** where the solid lines represent the frequency components in a voice signal, and the broken lines represent the components of an interfering signal. The

signal will have had its bandwidth restricted at the transmitter, and in the normal way of things the receiver will provide a bandwidth that is just sufficient to accommodate all the frequencies in the signal. This leaves an audio output signal that contains strong high frequency components produced by the interfering signal.

Many receivers do not quite 'shapeup' to listeners' expectations. Robert

> Penfold has designed this homebuild audio signal processor to

performance. In part 1 he explains

sharpen up your receiver's

the operation of the unit.

With adjustable cut-off frequencies it is possible to reduce the high frequency response, as in Fig. 1.1(b), so that the interference is greatly reduced. Clearly this will also remove high frequency components from the voice signal, but this will not necessarily reduce intelligibility to a significant degree. The effectiveness of the reduced bandwidth obviously depends on factors such as the characteristics of the voice signal, and the strength of the interference. Practical experience with this audio processor suggests that in many cases the reduction in bandwidth will have only a marginal affect on intelligibility, while the reduction in interference will make the signal much easier to copy. Copying a signal through strong interference is often

Continued on page 33

# WINRADIO



## Your window to the world

Tune into the action-packed world of radio communications with your PC!

#### What is WiNRADiO!

WiNRADIO integrates advanced radio receiver technology and the power of your PC, to create a stunning new concept in communications technology. Using the keyboard or mouse, WiNRADiO can be operated exactly like a professional radio receiver with controls and displays you would only find on high quality



equipment. WiNRADiO is a 16-bit PC card which slots into your PC and uses powerful Windows software to control the receiver functions. comprehensive on-line help is always only a keystroke away.



#### Scanning For Fun

Try radio scanning once and you will understand why this in one of the fastest growing hobbies in the world today. In WiNRADiO we have included a rich variety of powerful scanning options, some of which can only be found on the highest-end receivers like those used by the military. WiNRADiO makes scanning easier than

ever. It can easily be the most amazing and entertaining PC add-on you have ever had.

#### System requirements

IBM PC compatible computer with 386 processor or higher, DOS 3.3 or higher, or Windows 3.1 or higher (including Windows 95) 640K RAM (4MB recommended for Windows). Vacant slot for 16 bit interface card Speaker or headphones with standard 3.5mm stereo plug.

#### Specification

Receiver type – PLL synthesised triple conversion superheterodyne

- Frequency range 50kHz to 1.3GHz.
- Tuning steps 1kHz to 1MHz
- Modes AM, FM-W, FM-N, USB, LSB
- Sensitivity 1uV (nominal)

You might think you've seen something like this before but you haven't!
WiNRADiO will be available in two versions, the first, WiNRADiO Multimedia will be available very shortly with WiNRADiO Professional following later in the year.

We expect WiNRADiO Multimedia to sell at £409 or thereabouts so this is a tremendous breakthrough in price!
Send us eight first class stamps for your demo disk and datasheet today.

TRADE ENQUIRIES WELCOME

#### Lowe Electronics Ltd

Chesterfield Road, Matlock Derbyshire DE4 5LE UK Tel: 01629 580800 Fax 01629 580020

E-mail info@lowe.co.uk
Website URL http://www.lowe.co.uk/





possible, but very fatiguing. Reduced bandwidth with a much lower level of interference seems to make it very much easier to copy signals for long periods.

The cut-off frequency of the high-pass filter is adjustable from approximately 200 to 550Hz, and that of the low-pass filter can be varied from about 1.25 to 3.5kHz. With the controls set for maximum bandwidth the filter behaves as a conventional audio band-pass filter, and it will then provide a worthwhile improvement in performance with many receivers. When the going gets tough the bandwidth can be reduced at high or low frequencies (or both), and the unit should then provide a significant improvement with any receiver. The notch filter is tunable from about just below 300Hz to a little over 2.8kHz, and it can be switched out when it is not required. A Q control permits the bandwidth of the notch filter to be varied. Normally a very narrow notch is best, as it has a minimal affect on the voice signal. A slightly wider notch can be better when combatting a signal that covers a small range of frequencies, rather than the single frequency of a simple heterodyne.

#### Switched Capacitor Filters

Achieving fairly high roll-off rates using conventional active filter circuits is not difficult, but only if a fixed cut-off frequency is required. An active CR filter having an adjustable cut-off frequency is by no means impossible, but it is impractical where high attenuation rates are involved. For example, a 60dB per octave roll-off rate would require the use of a tengang potentiometer. Using an integrated circuit switched capacitor filter is a more practical approach. This type of filter has similarities to a conventional CR filter, such as the basic low-pass type of Fig. 1.2(a). The resistor is replaced with a small capacitor and a switch, as in Fig. 1.2(b). In a practical filter the switch is invariably an electronic type which is controlled by a clock oscillator.

If we first consider the

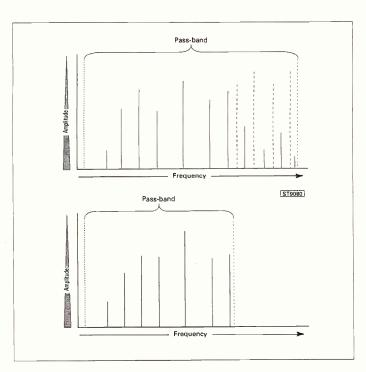


Fig. 1.1: The interference on the signal in (a) is removed by the reduced bandwidth in (b).

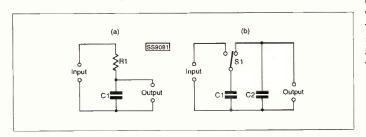


Fig. 1.2: (a) A conventional CR low-pass filter and (b) a switched capacitor low-pass filter.

operation of the CR filter, R1 limits the rate at which C1 can be charged and discharged by the input signal. At low frequencies the input voltage changes so slowly that the current flow through R1 is sufficient to maintain a charge on C1 that is virtually equal to the input voltage. If the input frequency is steadily increased, a point will be reached where C1 can no longer charge and discharge at a fast enough rate to accurately track the input signal. This results in a phase lag through the circuit, plus a drop in the signal level. The higher the input frequency is taken, the greater the losses through the circuit. The increase in attenuation is quite gradual at first, but the attenuation rate ultimately reaches 6dB per octave. In other words, every doubling of the input frequency results in the losses through the circuit being doubled.

In Fig. 1.2(b) C1 and S1

replace the resistor, and C1 is the normal filter capacitor. Like the resistor of Fig. 1.2(a), S1 and C1 provide a means of coupling the input signal through to the output. Remember that S1 is continuously switched from one position to the other at a high rate. If the input voltage increases, C1 first charges to this new voltage, and then discharges into C2. In this way C2 is charged up to virtually the same potential as the input signal, but as the value of C1 is low in comparison to that of C2, it takes several clock cycles for the circuit to respond to large changes at the input. A fall in the input level results in C1 charging from C2, and then discharging into the signal source. This gives a reduction in the output voltage, but again, it takes a number of cycles for the circuit to respond to large changes.

The output will accurately track the input signal provided

the input signal is at a very much lower frequency than the clock signal. With the input frequency at a higher frequency, but still well below the clock rate, the switch and capacitor will not provide a high enough current flow from the input to the output. As was the case for the *CR* filter, this results in a phase lag and losses through the circuit. Also like a *CR* filter, the initial roll-off is very gradual, with an ultimate rate of 6dB per octave.

The cut-off frequency of a CR filter is controlled by the values of R1 and C1. The cut-off frequency of a switched capacitor filter is governed by the values of C1 and C2, and the clock frequency. The higher the clock frequency, the faster a change in input voltage can be passed through to the output, and the higher the filter's cutoff frequency. It the ability to vary the cut-off frequency via the clock rate that makes switched capacitor filters an attractive proposition where a variable cut-off frequency is required. Varying the frequency of a clock signal is clearly much simpler than varying the values of numerous capacitive or resistive filter elements.

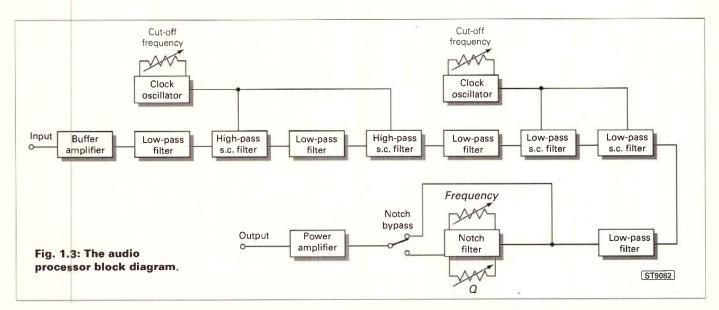
Practical switched capacitor filters are usually designed to have the cut-off frequency at one fiftieth or one hundredth of the clock frequency. 'Real world' switched capacitor filters almost invariably have several filter stages connected in an active filter configuration. This gives a much better response, with a more abrupt introduction of the roll-off, and a higher ultimate attenuation rate. Filters having a variable cut-off frequency and as many as ten stages are a practical proposition.

#### System Operation

The block diagram of **Fig. 1.3** shows the general arrangement used in this signal processor. A buffer stage at the input ensures that the subsequent stage, a low-pass filter, is fed from a suitably low source impedance. This filter improves the performance of the processor at higher audio frequencies, but this is not its



#### Continued from page 33



main purpose. It ensures that any high frequency components on the input signal are not allowed to pass through to the switched capacitor filters where they could heterodyne with the clock signal to produce audio tones at the output.

The output of this low-pass filter is coupled to the first of the two switched capacitor filters. The first filter provides the high pass filtering. This filter is a two-stage type in that it is based on two integrated circuits, but each device contains two filters, and each of these is a two-stage type having an attenuation rate of 12dB per octave. Overall this gives an 8 pole filter having an attenuation rate of 48dB per octave.

Originally the four filter blocks were simply wired in series, but there seemed to be an interaction between the filters that resulted in a rather low maximum attenuation. A low-pass filter between blocks two and three avoids this interaction, and ensures that a very high degree of attenuation is achieved on signals well below the cut-off frequency. All eight poles of the high-pass filter are controlled by a single variable frequency clock oscillator which is used to set the desired cut-off frequency.

Another low-pass filter is used at the output of the high-pass filter. One purpose of this filter is to remove any residual clock signal which manages to break through to the output of the filter. Another is to smooth

out the steps in the output waveform. The output does not vary continuously, but jumps to a new level each time an input sample is connected through to the output. This gives a sort of pseudodigitised output signal, which is modulated by the clock signal. The low-pass filter removes traces of the clock signal so that they can not produce problems with heterodynes in the second switched capacitor filter.

This second switched capacitor filter provides the low-pass filtering, and like the high-pass type it is based on two integrated circuits. Each of these contains a single filter block, but it is a five-pole type. Overall this gives ten stages of filtering, and a roll-off rate of 60dB per octave. Once again, all the filter stages are controlled by a single variable frequency clock oscillator which enables the cut-off frequency to be adjusted. An ordinary low-pass filter smooths the output signal and removes any clock breakthrough.

The notch filter is basically just a conventional state variable filter, but only the notch output is utilised in this case. The timing resistors are provided by a dual gang potentiometer which enables the filter to be tuned over the frequency range stated previously. A Q control enables the bandwidth of the notch to be varied, and a bypass switch enables the notch filtering to be switched out when it is not required. A power amplifier at

the output of the circuit enables any normal type of headphones or earphone to be driven at good volume. The circuit can easily be modified to drive an eight ohm loudspeaker if preferred.

#### **High-pass Filter**

The circuit diagram for the input buffer and high-pass filter stages of the processor is shown in Fig. 1.4. IC1 is used as the basis of the input buffer amplifier, It does actually have a small amount of voltage gain (about five times), which helps to give an improved signal-tonoise ratio by ensuring that the filter circuits are driven a suitably high level. Some receivers have relatively high audio output levels from their headphone sockets, and with receivers of this type it would probably be best to omit R4 and C3. This reduces IC1 to a straightforward non-inverting buffer stage. The input filter is a conventional three-stage type based on IC2, and having its cut-off frequency at approximately 4kHz.

The high-pass filter is based on two MF10CN switched capacitor filters (IC3 and IC6). These each contain a pair of two-stage filters, with each two pole filter connected into a form of state variable filter. Several state variable configurations can be used, but most of these do not provide the required high-pass action. All four filter blocks are used in what the MF10CN data sheet calls 'mode 3', which is the only one that provides the

required high-pass filter action without the aid of a discrete operational amplifier. One slight problem with this configuration is that it provides slight *Q* enhancement, which gives a small peak just above the cut-off frequency. Fortunately, this 'hump' in the response, even for all four filters in series, is not very great at about 2dB or so, and it does not significantly detract from results obtained using the filter.

Resistors R12, R13 and capacitor C7 provide a half supply voltage bias for IC3 and IC6. The MF10CN has several control inputs which must be connected to the positive supply, negative supply, or mid-supply bias voltage in order to set the appropriate internal connections. In this case the device is set for operation in 'mode 3' with a clock signal at CMOS signal voltages and for operation with the clock frequency at 100 times the cut-off frequency. The alternative clock to cut-off frequency ratio is 50 to 1, but with a 200Hz cut-off frequency this would bring the clock frequency down to just 10kHz, which is uncomfortably close to the maximum signal frequency.

The clock signal is provided by IC4 which is a CMOS 4046BE 'micro-power' phase locked loop. In this circuit only the voltage controlled oscillator is used, and no connections are made to the

Continued on page 37



# ILTICOMM

SALE SALE SALE SALE















#### **RECEIVERS**

















#### **AERIALS**

SHORTWAVE				
SWA 30 PORTABLE \$40.00				
SONY AN1 ACTIVE \$69.00				
G5RV DIPOLE 1/2\$25.00				
G5RV DIPOLE FULL\$28.00				
MILLER COMPACT \$65.00				
SW2 100K-1GHZ				
A FEW T				

ATUs	
GLOBAL 2000	€95.00
GLOBAL 1000	£79.00
HOWES CTU8	<b>£</b> 29.00
HOWES CTU9	£35.00
VECTRONICS	£79.00

VHF/UHF	
BSS 1300 NEST OF DIPOLES	£65.00
DSS 1300 DESK NEST	£41.00
MSS MOBILE NEST	£41.00
SKYSCAN V1300 DISCONE	£45.00
SKYSCAN DESK	£41.00
SKYSCAN MOBILE	£25.00
SCANMASTER BASE	.£39.00
SCANMASTER DOUBLE DISC.	£59.00
SCANMASTER SBA100 AIR	£65.00
WATSON REG GAINER	£12.95
WATSON SUPER GAINER	£19.95
WATSON TELE GAINER	. <b>£</b> 14.95
DIAMOND D707 AMPLIFIED	129.00



**USED EQUIPMENT** 

MOD'S \$725

ACCESSORIES	
AOR SDU 5000	\$699.00
CU8232	<del>\$</del> 95.00
8000 CASE	£17.00
HOWES AA2 S.W. ACTIVE ANT	£8.90
HOWES AA4 VHF ACTIVE ANT	\$19.90
HOWES AB118 AIRBAND ANT	£18.80
HOWES ASL5 AUDIO FILTER	\$29.90
HOWES CTU30 ATU	£39.90
ICOM SP3 SPEAKER	\$69.00
ICOM SP7 SPEAKER	\$35.00
ICOM SP12 SPEAKER	§POA
LOWE PR150 PRE SELECTOR	\$225.00
LOWE KEYPAD	\$49.00

#### **MULTICOMM 2000 USED EQUIPMENT**









ICOM ICR72E SW RECEIVER 1 ONLY EX DEMO \$659



JRC NRD525 NEW CONDITION WITH LOWE



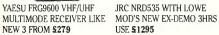
KENWOOD R5000 LIKE NEW CHOICE OF 5 FROM \$525

DRAKE SW8 PORTABLE C/W

AIRBAND BOXED AND







£110

£160

£199

£599

£139

£499



AOR AR950 **AOR AR 1000** AOR AR1500EX AOR AR2002 AOR AR3000A BEARCAT 200XLT DRAKE SW8 DRAKE R8E



AOR 3000 PLUS THE LATEST SPEC IN MINT CONDITION 2 £125 **£95** 

AT \$695 ERA MICROREADER ERA RS232 DISP FAIRMATE HP200E ICOM ICR1 £269 ICOM ICR100 £395 ICOM ICR71E \$595 ICOM ICR7000 £625

AOR 3000 RECEIVER 100KHZ- LOWE HF225 EUROPA WITH 2036 BOXED AS NEW FULL MULTIMODE \$565



LOWE HF225 IN MINT CONDITION BOXED GREAT

BEGINNERS RX \$295 ICOM ICR72E £550 KENWOOD R1000 £199 KENWOOD R2000 KENWOOD R5000 £525 LOWE 150 £245 LOWE AP150 S129 LOWE HF225 £325 \$699 LOWE HF 225 EUROPA \$499

ALL EXTRAS EX DEMO \$575



BRAND NEW 1 ONLY \$299 JIM SX200 LOWE PR150 OPTO R10 PANASONIC RB65G SANGEAN ATS803A SANGEAN ATS803A SONY ICF760 REALISTIC PRO43 WAVECOM 4010



HANDHELDS **§299** YAESU FRG100 £350 YAESU FRG101ZD YAESU FRG7700 £399 £359 YAESU FRA7700 YAESU FRT7700 £50 £50 YAESY FRC7700 YAESU FRG8800 \$50 \$379 YAESU FRG9600 YUPITERU MVT6000 **\$325** 

YAESU FRG7700 A REAL SW RECEIVER IN EXCELLENT CONDITION \$299

12 MONTHS WARRANTY ON OUR USED **EQUIPMENT** 

100's OF DISCOUNTED **BOOKS** 

ICOM ICR7000 £749 Let us sell your equipment 0% commission. Collection arranged

Radio House, 37 Cunningham Way, Eaton Socon. St. Neots, Huntingdon, Cambs. PE19 3NJ



£100

£195

£69

082

£50





248/250 TOTTENHAM COURT ROAD, LONDON, W1P 9AD • Tel: 0171-637 0353/0590 • Fax: 0171-637 2690

# YOUR SONY. SPECIALIST

All products covered by a total manufacturers guarantee

#### **NEW FROM SONY**

AN1 Active SW antenna

AN-100 Active antenna for

(without box) .....

AN-101 Active antenna for ICF-SW1E

ILLI I IIONI GOILI	
CRF-V21 satellite weather fax & HF	
receiver with printout. Last few remaini	ng
RRP £2099ASK price £12	
ICF-SW77150-29995kHz, usb/lsb cw, 160 mem-o	ries
& labelling facility, 5 event timer, world timer	
RRP £399.95ASK price £349	.95
ICF-SW55 RRP £299.95ASK price £255	.00
ICF-SW100E RRP £219.95ASK price £179	.95
ICF-SW100S KIT inc active antenna	
RRP £299.95ASK price £235	.95
ICF-SW1S KIT incl active antenna	
RRP £229.95ASK price £179	.95
ICF-SW7600G RRP £189.95ASK price £159	.95
ICF-PR080 150kHz-223MHz	
RRP £349.95ASK price £299	.95
ICF-PRO70 150kHz-29995kHz full HF coverage	

RRP £249.95 ......ASK price £179.95 ICF-SW30 RRP £149.95 .....ASK price £120.00

RRP £74.95.....ASK price **£59.95**ICF-SW33 RRP £149.95....ASK price **£135.00** 

ICF-SW10 RRP £54.95.....ASK price £49.95

AN-71 Wire antenna .....£4.99

ICF-SW100 pr ICF-SW7600G .....£49.95

AN-102 Compact active antenna .....£59.95

#### **ROBERTS**

RC-818	£184.95
R-817	£159.95
R-808	£94.95
R-617	£120.95
R-621	£59.95
R-101	£49.95
AS ADVERTISE	D IN SWM

MAIL ORDERS WELCOME ON THE ABOVE PHONE NUMBERS.
FAST-EFFICIENT-CONVENIENT
TO YOUR DOOR STEP!!

<b>GRUNDIG</b>	AT ASK
Satelit-700	
Yachtboy-500	£159.95
Yachtboy-400	£120.00
Yachtboy-207	£32.95
Yachtboy-217	£42.95
A A B B B B B B B B B B B B B B B B B B	

#### **GARMIN**

GPS 40	£255.00
GPS 45	£275.00

#### **MAGELLAN**

GPS	2000	 1777 - 174	£	199.	00
ui o	2000	 		- 100.	••

#### SONY

IPS 760 GPS receiver 8 channel ..£640.00

# We also have in stock a range of Frequency Scanning Guides and Books

UK Scanning Directory 4th Edition	£17.50
Monitoring the World Above 30MHz	
Shortwave International Frequency H/Book	
Ham Tool Kit - CD ROM	
Shortwave Maritime Communications	£16.50
QRZ Call Sign Data Base (CD ROM)	£19.95

£39.95

£645.00

# SW Receivers HF-150 £385.00 KEY PAD £39.95 PR-150 £205.00

How to INTERPRET FACSIMILE WEATHER MAPS & CHARTS £8.95

WEATHER
REPORTS
FROM RADIO
SOURCES
£6.00

#### **HANDHELD & BASE**

# SCANNERS

IF-150 interface.....

HF-225 Europa .....

## YAESU

# YUPITERU MVT-125II air band £169.95 MVT-150 FM marine £169.95 VT-225 civil & military airband £220.00 MVT-7000 100kHz-1300MHz (no gaps) £255.00 MVT-7100 500kHz-1650MHz £290.00

IVIV 1-7000 100	JKHZ-1300IVIHZ (no gaps)	£255.U
MVT-7100 500	0kHz-1650MHz	£290.00
MVT-8000 hor	me base 8MHz-1300MHz	£335.00
AOR	SPECIAL AOR AR-8000	£365.00

AR-2700 500kHz-1300MHz	£260.00
AR-8000 100kHz-1950MHz no gaps	£379.00
AR-3000A 100kHz-2038MHz home base	£840.00
AR-3030 30kHz-30MHz home base	£615.00
SDU-5000	£740.00
AOR SDU-5000	£740.00

TAX FREE FOR EXPORT.
MAIL ORDER IMMEDIATE

DESPATCH.

GOVERNMENT & LOCAL

AUTHORITY ORDERS

WELCOME

FRG-100		
50Hz-30MHz	 £509	.95
FRG-9600		
60MHz-905MHz	 £525	.00

# ALINCO ALINCO

200KHz-1300MHz .....£280.00

# ICR-1 ICOM

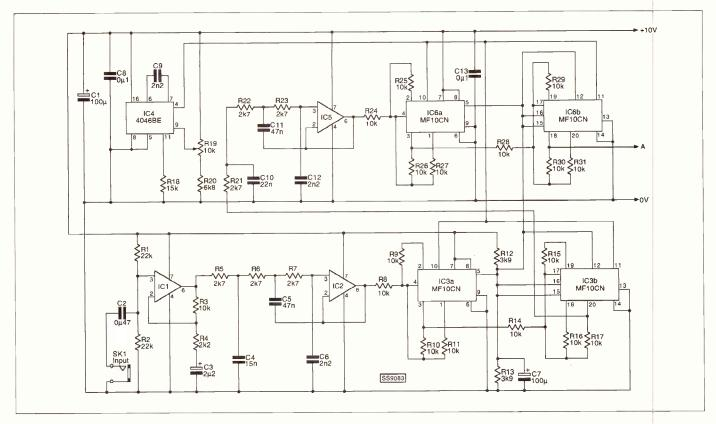
100KHz-1300MHz ......£380.00 (The smallest hand held scanner)
ICR-7100 homebase ....£1279.00

All products are subject to a posting & packaging charge

PLEASE MAKE ALL CHEQUES PAYABLE TO: ASK ELECTRONICS AT 248-250 TOTTENHAM COURT ROAD, LONDON W1P 9AD

For the best prices give us a call on: 0171-637 0353

#### Continued from page 34



other sections of IC4. Capacitor C9 and R18 are the timing components, and a variable control voltage is provided by R19 and R20. Resistor R19 provides an operating frequency range of about 20kHz to 55kHz. IC5 is used in a third order low-pass filter connected between stages two and three of the high-pass filter.

#### **Low-pass Filter**

Fig. 1.5 shows the circuit diagram for the low-pass filter, together with its input and

output filters. The latter are based on IC7 and IC10, and are three-stage filters that are identical to the filter used ahead of the high-pass filter. The filter between the two high-pass filters is essentially the same as the other three low-pass filters, but it has a slightly lower *Q*. This gives a slightly flatter overall frequency response.

The switched capacitor lowpass filter is based on IC8 and IC9, which are both LTC1063CN8 five pole filters. Unlike the MF10CN, this device is primarily designed for use as a low-pass filter, and can only be used for other types of filtering with the aid of external active circuitry. Of course, in this case it is low-pass filtering that is required, and few discrete components are therefore needed.

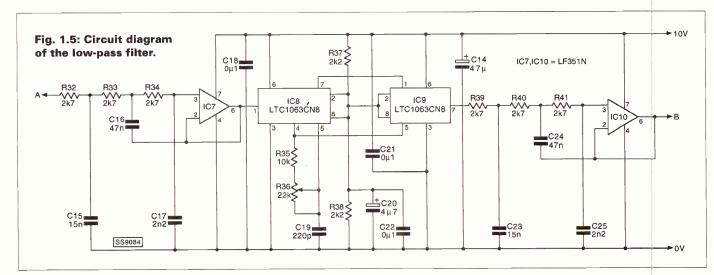
The response of each filter block is a close approximation to that of a five-stage Butterworth low-pass filter. This type of filter has low losses below the cut-off frequency, plus a rapid introduction of the full attenuation rate. This makes it possible to connect two filters

Fig. 1.4: Circuit of the input stages and high-pass filter.

in series without seriously compromising performance at frequencies just below the cutoff frequency.

Resistors R37, R38 together with capacitors C20, and C22 provide a half supply bias voltage for IC7 and IC8. The LT1063CN8 is primarily designed for use with dual

Continued on page 38





#### Continued from page 37

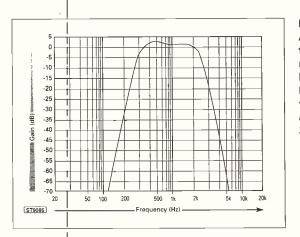


Fig. 1.6:
Approximate frequency response for the high-pass and low-pass filters with -6dB points at 300Hz and 2.5kHz.

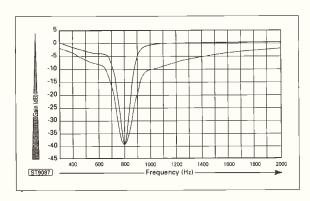


Fig. 1.8: The notch filter responses with high and low Q settings and an 800Hz centre frequency.

balanced supplies, but it works well with the ground terminal (pin 2) connected to a simple bias circuit. Pin 8 of LTC1063CN8 is also biased to mid-supply. This pin can be used to introduce an offset voltage at the output, or to trim out an unwanted offset voltage, but this facility is only needed in some d.c. applications, and is of no value in this case.

The LTC1063CN8 has a built-in clock oscillator which is usable where clock frequencies of no more than about 500kHz are required. The cut-off frequency is one hundredth of the clock frequency, which means that the clock frequency must be adjustable from 125 to 350kHz. This is comfortably within the 500kHz limit, and the built-in clock generator is therefore utilised in this circuit. The clock circuit in IC8 is used for both filters. Its timing components are R35, R36, and C19.

Fig. 1.6 shows the approximate frequency response for the high-pass and low-pass filters with the -6dB points at 300Hz and 2.5kHz respectively. Apart from the slight peak produced by the high-pass filter, the response is free from any irregularities, and the full attenuation rate of both filters is introduce quite rapidly.

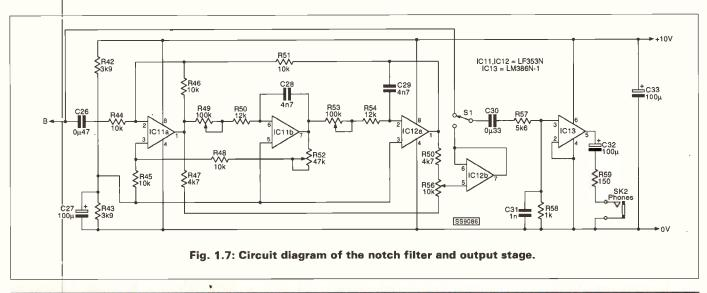
#### **Notch Filter**

The circuit diagram for the notch filter and output stage appears in **Fig. 1.7**. The notch filter is based on IC11 and IC12, which are used in a conventional state variable filter. In this case it is only the notch output at pin 7 of IC12 that is utilised. Ganged potentiometers R49 and R53 form the tuning control, and R56 is the balance control. The latter is adjusted to optimise the attenuation at the centre of

the notch, and around 40dB to 60dB of attenuation can be achieved.

The resistor R52 enables the Q of the filter to be varied. A high Q value gives a relatively narrow notch, with little attenuation well away from the notch frequency. This type of response is best for dealing with heterodyne tones, as it enables the tone to be dealt with effectively while leaving the wanted signal largely intact. A low Q gives a somewhat wider notch, and also tends to give significant losses well away from the notch frequency. This obviously has a more detrimental affect on the main signal, but it is more effective at combatting interference that covers a small range of frequencies (such as an RTTY signal with a shift of 170Hz). Fig. 1.8 shows example frequency responses with maximum and minimum Q at a centre frequency of 800Hz.

Switch S1 enables the notch filter to be bypassed when it is not required. From S1 the signal is coupled to an attenuator and then to the output amplifier. This amplifier is based on an LM386N-1, which requires few discrete components. In this case it is operated at minimum gain, and the only discrete components required are a d.c. blocking capacitor at the output (C32) and a supply decoupling capacitor (C33). Resistor R59 is used to reduce the maximum drive current to a level that suits most headphones. For sensitive headphones a higher value of about  $390\Omega$  will give better results. If the unit is used with insensitive headphones, or to drive a loudspeaker having an impedance of  $8\Omega$  or more, R59 should be replaced with a shorting link.





LSB, DSB or anything in between

✓ Passband tuning approx ± 5kHz

✓ Re-configurable receiver, switch between several favourite setups

✓ Clock & timer facility

✓ Supplied with full function infrared hand control, PSU & manual

✓ Very high dynamic range

4E East Mill, Bridgefoot, Belper, Derbyshire DE56 2UA. England

AOR MANUFACTURING LTD, AOR (UK) LTD,

✓ TCXO frequency standard fitted

✓ Advanced IP3 greater than +30dBm (+35dBm typical)

Synchronous AM, NFM, DATA



look through the Waters and Stanton catalogue will soon reveal that MFJ manufacture a very wide range of products designed to make life a little easier for the radio enthusiast.

One of their latest offerings is the MFJ-784B Tuneable DSP Filter. This is a very comprehensive audio filtering system that's been designed specifically for processing audio signals from communications receivers. As such, its operation is limited to the 300-3400Hz frequency band. However, within this narrow range of frequencies lies a vast range of signals from voice communications through to all manner of digital

and utility modes.

By employing sophisticated DSP technology, MFJ have been able to create a filter that is not only extremely versatile but is able to remember and recall up to ten filter settings. This makes the MFJ-784B a formidable tool in the hands of novice and experienced operators.

#### **DSP Outline**

Before I go on to describe the filter's features and performance, it might be useful to give an insight into Digital Signal Processing (DSP). In simplest terms all that happens is the incoming audio signal is converted into digital format, i.e. numbers these numbers are worked-on by a microprocessor and the output converted back into an audio signal.

Let's now look at each stage in a little more detail. The conversion of the audio signal in to a series of numbers is done by what's known as an analogue to digital converter (A-D) or Coder/Decoder (CODEC). This special device measures the signal voltage and converts the result to a number. In order to create a realistic representation of the signal, this measurement has to be taken at least twice as frequently as the highest

effectively opened-up a new branch of mathematics. As all this has to happen in real time, the processor has to run very quickly indeed.

The MFJ unit uses the ADSP-2105 specialist DSP microprocessor from Analog Devices. In addition to operating on 16-bit data at 12MHz this device has a specialised instruction set that simplifies the program code for DSP work. Once all the processing is complete, the resultant digital output is passed to a second A-D unit for conversion back to an audio signal. I suppose one of the most impressive aspects is that all this is

stone to very high rejection outside the pass-band. This type of performance is almost impossible from conventional filtering techniques. The MFJ-784B reviewed here is a classic example of how DSP technology can be adapted to our hobby.

#### Ins & Outs

To use the MFJ-784B with a receiver or transceiver it needs to intercept the audio signal. As to where you place the filter, this rather depends on the type of listening you do. For most, the easiest place to intercept the audio is via the external speaker jack. In most cases, inserting a jack in this socket automatically disconnects any internal speaker and passes the audio to the external unit. You then need a straightforward 3.5mm jack to phono lead to make the connection to the audio input of the MFJ filter.

To hear the filtered output (essential) you can connect an external speaker to the filter via a standard 3.5mm jack on the rear panel. The MFJ-784B's audio stages are able to deliver around 2.5W in a  $6\Omega$  load - plenty enough for most external speaker systems. There's a separate volume control on the front panel so once the main input level has been set, you can use the filter's volume adjustment to set the best listening levels. You can also monitor using headphones via the 6.3mm jack also on the rear panel.

A second option for connecting the filter would

When it comes to audio filtering, DSP technology represents the state-of-the-art. In this review, Mike Richards takes a close look at the top range filter from MFJ.

frequency you want to convert. So, if you want to convert a communications audio signal with a top frequency of 3kHz the A-D converter would have to take measurements 6000 times per second!

Having created our digital signal, a special microprocessor analyses the numbers and can work out all the important features of the signal. The software running on the microcomputer can then be set to pass or exclude certain ranges of frequencies. The routines to achieve all this are based on complex mathematical formula, in fact the DSP revolution has

completed with a time delay from input to output of just 23ms!

So, what's so special

about digital signal processing. There are two main advantages, flexibility and performance. Whereas conventional analogue filters require sophisticated circuitry that's hard to change and adapt, the DSP filter's parameters are completely controlled by the software. So by changing the programs or parameters, just about every type of filter can be produced. From a performance point of view, a good DSP filter has a very flat pass-band and the response plummets like a

be to use the line or tape output socket on your receiver. This feeds a fairly constant level signal that's unaffected by the receiver's volume control setting. The only limitation here is likely to be the lack of drive from the receiver. The MFJ-784B requires a fairly high output level of approximately 2.8V pp which is somewhat higher than some receivers can deliver.

One of the advantages of using the receiver's line output is that you can perform an easy comparison between filtered and unfiltered audio simply by turning-up the receiver's volume control. Getting the signal level right is helped by a simple dual colour l.e.d. arrangement on the front. This l.e.d. glows green when the input signal is within the range of the filter. If the level is too low it goes out, too high and it turns red. Very simple but extremely effective.

If you find that the output from your receiver is too high for the filter there's a pre-set adjustment on the rear panel that can be used to adjust the receiver's sensitivity. If you want to make recordings of received signals or maybe connect some decoding equipment, the MFJ-784B features a low level filtered audio output phono socket on the rear panel. This provides around 1.5V p-p into  $600\Omega$ so should suit just about every decoding system on the market. If the drive level is too high, there's an adjustment point available

via a hole in the rear panel.
Should you happen to be using one of the popular data controller's such as the PK-232, or MFJ range the 5-pin DIN sockets on the rear panel of the filter carry all the necessary interconnections

for full transceive operation. With all the audio sorted-out, the only thing left is the power connection which is made using a standard coaxial socket on the rear panel. The power requirements are just 10-16V d.c. at up to 500mA.

#### Operation

As you can see from the photos, the front panel of the MFJ-784B is extremely busy. There's no need to be daunted as all the controls are well marked. However, if you've not used an audio filter system before, you do need to approach with caution as it's very easy to over-filter and make the signal worse than with no filter at all! Whilst operating the filter you can check the amount of improvement

simply by

The frequency filters are the heart of the MFJ-784B and basically let the operator choose which band or bands of frequencies are to be passed. Selection of the type of filter to use is determined by the ten-way switch. Of the ten options the first five are tuneable filters whilst the remainder are specialist filters set-up for particular receive modes. The first manual mode is called LR/HR which means low reject and high reject. This lets you set the lowest and highest frequencies that the filter will pass. The two settings are independently adjustable using the two uncalibrated tuning knobs on the front

frequencies of the two filters. The bandwidth setting have been remembered from that last used by the band-pass filter - ingenious!

Next comes the first specialist filter, which in this case has been optimised for c.w. signals. This is much the same as the BP filter except the centre frequency range is restricted to 300 to 1kHz thus making adjustment of the centre frequency very much easier. Operation is further simplified by the inclusion of what MFJ call a c.w. spotting tone. This is activated by pressing and holding the PROGRAM button and injects an audio tone that matches the centre frequency of the

> band-pass filter. All you have to do is either adjust your receiver or the filter centre frequency for a zero beat and the filter is

accurately aligned. I thought this was a great idea and certainly made c.w. operation very easy. Single sideband (s.s.b.) was also very well catered for through a customised BP filter with a centre frequency range of 600 to 1700Hz and bandwidth adjustable between 1 and 2.5kHz. The settings are chosen so that the best starting point is likely to be with both controls centred.



panel. A typical example of where this filter would be useful is to reduce interference from an adjacent station. If, for example, you were suffering a lot of high frequency splatter you could gradually wind-in the high frequency rejection to get the best compromise between signal readability and interference rejection.

The next filter was a straightforward band-pass filter. In this case one of the tuning knobs was used the set the centre frequency whilst the other set the bandwidth. The adjustment range was extremely wide with bandwidths from 40Hz to 2.1kHz and a centre frequency from 300Hz through to 3.4kHz. This filter was further enhanced by a pair of band-pass filters that interacted with the single band-pass filter. To use this feature you first set the required bandwidth with the ordinary band-pass filter. Once set you then switch to 2BP and used the two tuning knobs to set the centre

#### **Pre-set Specialist Filters**

The next set of filters have pre-set characteristics optimised to suit specialist data modes. These filters were essentially band-pass filters with the pass-bands chosen for the following trans-missions and speeds. RTTY 45 baud 170Hz shift, h.f. packet 300 baud 170Hz shift, AMTOR 100 baud 170Hz shift and PACTOR 200 baud 170Hz shift. Each of these modes was also pre-set to use the

Continued on page 44

It was the Uniden Bearcat Range that introduced the world to scanners, back in the seventies. They've been making high grade scanners ever since, just take a look at their current product range:

#### UBC 3000XLT

If all scanners were manufactured to this level of build quality, life in our workshops would be a lot quieter!

- O 400 channels
- O 25-550MHz + 760-1300MHz
- O Modes: AM/NBFM/WBFM (both FM modes on upper bands only)
- O Auto search
- O Priority channel search
- O "Turbo" scan 300 steps per second
- O Switcheable delay up to 2 seconds
- O Backlit display
- O Offered complete with HD carry case, removable nicad & charger

#### BC 9000XLT

Recently supplied to a government department, the new base scanner from Uniden is a professional tool offering serious performance at an affordable price.

- O 500 memories
- O 25-1300MHz (550-760MHz TV video band blocked)
- O Keypad entry
- O VFO tuning knob for frequency control
- O "Turbo scan" 300 steps per second
- O 100 channels per second
- O Selectable modes: AM/NBFM/WBFM
- O Line output ideal for "off air" recording
- O Selectable attenuator
- O Alpha numeric display
- O CTCSS available as option

ONLY £319.95

#### UBC 220XLT

An ideal introduction to scanning, the new 22 is easy to use, covers all the

"interesting bits" and is supplied with case, nicads, charger and id very, very LOW in price!

- O 66-88, 108-174, 406-512, 806-956MHz
- O Scanning 100 channels per second
- O Backlit display



## Bearcat

QUALITY GOES THE DISTANCE



# Spotlight on Staff

Steve Jelly GOWSJ (ex G6URJ)

This months feature is on Steve Jelly, the person in charge of Data Comms. Steve joined me almost a vear ago and unlike Chris Taylor has far more hair. (In fact he's got more hair than all of us put together). The mind blowing world

of Data is expertly handled by Steve who offers free advice relating to Packet, PC's and most things that require the use of a computer. The RSGB are just publishing his first book entitled "My first packet station" which will be available soon. Want to set up a packet station? Call Steve now.

#### AR-8000 UK



The best scanner on the market. Don't argue. My scanner man Graeme said so. To find out why, give him a call. Even if he does spell his name rather strangely.

RRP: £410. ML PRICE: £399. Super low finance

#### Lowe HF-150



We sell as many to commercial users as we do to enthusiasts. The best built, best

performing receiver under £500.

RRP: £419. Deposit £59, 12 payments of only £30, ZERO APR. why not add a keypad for fast frequency access? only £44.95.

#### **AOR SDU 5000**



A spectrum display unit designed to work with the AR-3000A+, locating short burst transmissions" has never

been so easy. Displaying +/- 5MHz off the centre frequency, In addition you can measure signal strength as well.

RRP: £799. Deposit £99, twelve payments of only £58.33. ZERO APR.

#### Yaesu FRG-100



Retailing at £599, the new receiver from Yaesu takes some beating. At £499, its an even better buy!

RRP- £599

**NEW LOWER ML price CASH/SWITCH** £469. Super low cost finance available from only £36.66 p/m!

#### Drake R-8A



One of our best selling shortwave receivers and one that you do not have to

spend hundreds of pounds on additional filters. It has them all fitted!

RRP £1295. Deposit £296, 12 payments of £83.25, ZERO APR.

#### Global AT-2000



A superbly built SWL antenna tuner for improved receive performance, Built in Q selector, £95.

#### **ERA Microreader**



Decodes RTTY, Amtor, Sitor, FEC & CW, built in display and Morse tutor. All this for only £189.

#### MVT-7200



The alternative to the AR-8000. If you liked the old MVT-7100, this new enhanced version should fit the bill.

RRP: £449. ML PRICE: £399 and FREE FINANCE! deposit £99, 12 payments of only £25, ZERO APR.

#### Lowe PR-150



Matching the HF-150, a preselector can greatly enhance reception of weaker signals, that would

otherwise be lost in the noise caused by stronger signals. They really do work. Suitable for most other receiver. Ask for

**NEW LOW PRICE: £199.** 

#### The New AOR AR-7030



only available from MARTIN LYNCH. RRP: £799. Five year warranty: £84, Total: £883.

Deposit £83. 12 payments of only £66.66. ZERO APR.

#### **Opto Electronics Scout**

The most innovative product for scanners of 1995? Connect this little frequency counter up to your AR-8000 and see it make the scanner jump onto a frequency that its literally just "sniffed" out of the air! Termed "Reaction Tune", it has many

uses both for the hobbiest and commercial RRP: £449. ML Price: £369 Super low cost

finance available from only £27.50 p/m!

#### The New AOR AR-5000

For those who take the entire radio spectrum very seriously. The AR-5000 covers 10kHz through to a staggering



2600MHz! All mode base receiver, setting new standards in all band performance

RRP: £1749. Five year warranty: £114, Total £1863. Deposit £363.00. 12 payments of only £125.00 ZERO APR

#### **Noise reduction?**

Suffering from power line noise? Got a noisy street lamp or thermostat clicking away? Slip in line the ANC-4 and see it disappear. If not send it back and get a refund! RRP £195 incl. p&p.

#### **AOR AR-2700**



A great starter into the world of scanning. 500kHz-1300MHz, NBFM, WBFM & AM, no gaps, supplied with nicads & charger ready to go!

RRP: £269. Deposit £69. Six payments of only £33,33. ZERO APR.

#### Lowe HF-250



Beautifully built and obvious choice for the "premium arade" receiver user.

RRP £799. Deposit £99, 12 payments of only £58.33, ZERO APR.

#### Icom ICR-7100HF



The ONLY company who can offer you an ICOM ÚK approved HF

modification, enabling the receiver to cover 500kHz to 2GHz, with no gaps!

RRP: £1549. Deposit £349, 18 payments of £72.22, ZERO APR

#### **Timewave & MFJ DSP Filters**



DSP 9+ **DSP 59 \*** DSP 599zx \* MFJ-784B

Digital Signal Processing will enhance any receiver performance by removing one main ingredient - NOISE! If you haven't heard a DSP unit work, then call into the London Showroom for a demo. Alternatively, order by mail order and if it doesn't impress you, return it for a full refund of the purchase price. How's that for confidence?

MFJ-784B All mode Tunable DSP £229 DSP 9+ All mode DSP at only £219 DSP 59+ As above but more features £279 DSP 599zx NEW! Hyper speed processor, alpha display and more £349

#### Opto Electronics Cub



For those of you that do not require the reaction tune of the scout, the new CUB frequency counter is the ideal scanner companion.

in stock now at only £139.

#### **AOR AR-3000A**



Lots of different versions being offered, but make sure you are buying one sourced through the U.K.

distributor. We only sell this model supplied by AOR U.K. Ask before you buy elsewhere! RRP: £949. Deposit £149, twelve payments of only £66.66, ZERO APR. Also available the "PLUS" version. Please add £46.

#### **Yupiteru VT-225**



The only choice when it comes to serious Air Band civil/military monitoring. Offered with nicads and charger.

RRP £319. ML price: £249.

#### Kenwood R-5000



Still our top selling Shortwave receiver. Also the very best in "investment value". BUY DURING THIS ISSUE AND CLAIM YOUR FREE SSB NARROW FILTER WORTH £69! RRP: £1059. Deposit £159, twelve payments of only £75, ZERO APR.

#### BayGen "Freeplay" Wind-up Radio



No this is no wind-up! Invented by an Englishman, Trevor Baylis, this new AM/FM & SW receiver needs NO BATTERIES or External power! Wind the cranking handle and sit back and enjoy up to

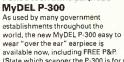
40 minutes of listening, without lining the pockets of your local battery provider! When its run out, simply wind the handle up again

#### **Exclusive to Martin Lynch** £79.95. p&p £10

#### Police look-alike Lapel speaker

Suitable for most scanners on the market.
Only £11.50 incl. delivery.

## Police look alike Earniece



(State which scanner the P-300 is for when ordering).

#### ONLY £9.95 p&p FREE!

#### **Garmin GPS-45**

Due to an overwhelming demand, we've decided to stock this important device. Locate your latitude/longitude national grid to within an amazing 49ft accuracy! Lots more besides, only £289.



# MARTIN LYNCH

#### THE AMATEUR RADIO EXCHANGE CENTRE

TEL: 0181 - 566 1120 F AX: 0181 - 566 1207 AFTER HOURS: 0973 339 339 B.B.S.: 0181 - 566 0000

OPENING HOURS MON-SAT 9.30 - 6.00 Late night Thursday by appointment

Please NOTE prices & monthly payments are based on 17.5% VAT & no more price increases! E&OE. £10 p&p on all major items.

Designed and built by Rosetta Labs in Germany, the WinRadio PC card is a

complete scanning receiver which actually fits inside your

- O Covering 500kHz 1300MHz
- O All-mode including SSB
- O Tuning steps 500Hz 1Mhz (fine tune with b.f.o.)
- O Supplied with Windows software, with impressive graphics and on-line help

System Requirements: PC with minimum 386 processor, DOS 3.3 or higher, Windows 3.1, 640k of RAM, (4MB for Windows).

#### ONLY £409.00 including VAT & Carriage

#### **MARTIN LYNCH WEB SITE**

http://www.martin-lynch.co.uk E-mail address: sales@martin-lynch.co.uk

#### MvDel Optima ACARS receiver

Designed exclusively for Martin Lynch, this new receiver releases your expensive scanner from monitoring1 frequency for reception of ACARS. All that is required is 12 volts DC input, and an external antenna. The Optima will then give you audio direct into either ACARS decoding software, or our Universal M-400/M-1200 decoder. It's that simple!

**Mydel Optima Receiver** £129.95 Universal M-400 decoder £429.95 Universal M-1200 PC decoder £429.95 **Lowe ACARS Software** £89.95 **PSU1 for Optima** £19.95

#### **AEA FAX 111**

#### Why wait for the weather reports?

AEA FAX 111 is a package containing a small demodulator & DOS computer software that lets you receive grey scale HF weather FAX images, (which you can later colour). It also decodes CW, RTTY & NavTex. All you need is an SSB receiver and an IBM compatible PC.

#### Look at these features:

256 WeFax colouring capability O Receives WeFax in 16 shades of grey O Receives WeFax, NavTex, RTTY & Morse Code O Includes a FAX database O On screen tuning O Unattended Auto fax receive O Slide show mode O Plus lots more! New low price: £119.95.

#### Datong Active antennas

AD-370/270 The pair of Active Aerials were originally designed for the Royal Navy several years ago and to date, no other manufacturer has been able to offer such performance from a compact design.

If you are stuck for space and need a good high performance SHORTWAVE ANTENNA then order your today!

Datong AD-270 (internal) £59.95 AD-370 (external) £79.95 p&p £10.





#### Continued from page 41

US high tone set of 2125-2295Hz. However, this could be changed through a special programming sequence that I'll cover later.

The final pre-set filter was marked SSTV/FAX/WEFAX which was a little surprising as the filter requirements of these modes are quite different. Despite the panel markings the filter was actually set-up for SSTV. The arrangement was two bandpass filters, the first of which passed 1050-1350Hz for the sync. tone and vertical interval signal (VIS) tones. The second filter passed the picture information between 1450-2350Hz.

Although the pre-set filters were well thought-out for radio amateurs the RTTY filter needs to be set for 50 or 75 baud at 400Hz shift for utility use. This could be done changing the factory defaults. This was a bit of an involved process but quite straightforward once you've read the manual a couple of times. To carry-out this programming you have to remove the filter's cover and utilise a number of miniature jumper settings. Instead of using the jumpers as the only setting they are used to communicate the desired options to the microprocessor's memory. A table of all the options is found in the manual. To reset a pre-set memory you just select that memory, move the jumper settings to the required option and press and hold the program button. As if all this wasn't enough the MFJ-784B can be set to relay the filter settings in c.w. through the speaker - you even have a choice of c.w. speed! If you're uncertain about the default programming sequence you could always asked the dealer to set it up for you.

#### **Noise Reduction**

In addition to noise reduction from good filtering the MFJ-

#### **Specification**

**Left Control Right Control** Attenuation 57dB @ 75Hz 1400-3400Hz LR/HR: 200-2200Hz bw 30-2100Hz 47dB @ 60Hz fc 300-3400Hz BP: 2BP: 300-3400Hz 300-3400Hz 47dB @ 60Hz CW: f<sub>C</sub> 300-1000Hz bw 30-700Hz 47dB @ 60Hz 57dB @75Hz bw 1000-2500Hz SSB: fc 600-1700Hz 45dB @ 95Hz 150-3400Hz Man notch: 150-3400Hz Man notch (c.w.): 300-1000Hz 300-1000Hz 40dB @105Hz Auto notch: up to 50dB rejection of four tones

Noise reduction: Power: Audio out: Speaker output:

784B incorporates a DSP

microprocessor to tackle

random or white noise. It

does this by analysing the

incoming signal to identify

coherent signals such as speech or data. It then creates

sets of constantly varying

designed to pass only the

provides rejection of the

the MFJ implementation a

provided to vary the degree

of reduction. Under ideal conditions the denoiser can

random noise reduction.

One of the most irritating

forms of interference are

whistles that are to be found on the h.f. bands. With the

MFJ-894B, up to four such

tones can be automatically

press! This automatic

this case tones are

programming the

removed with a single button

attenuation of multiple tones

and is extremely effective. In

automatically tracked and the

notch depth is an impressive

50dB. As part of the default

aggressiveness or response

speed of the auto notch can

automatic notch there was a

be adjusted through four

levels. To supplement the

manual notch facility. This

lets the operator place two

pass-band. This can be

notch filters anywhere in the

particularly useful for taking-

out an interfering data signal.

is a speciality of DSP filters

front panel control is

provide up to 20dB of

**Notch Filters** 

coherent components. This

narrow, specialised, filtering

random noise components. In

band-pass filters specifically

the power of the

denoiser. This is one of the

specialities of DSP and uses

10-16V d.c. at 500mA peak 1.5V p-p into  $600\Omega$ 2.5W into  $6\Omega$ 

up to 20dB

Programmable **Filters** 

Just to conclude an impressive array of features, the MFJ-784B has ten programmable filter memories. This is an extremely powerful feature that lets you store up to ten filters settings for later recall. You can, therefore, use the MFJ-784B's filter controls to build custom responses and store them in one of the ten memories for later use.

#### **Performance**

Quite simply this is one of the very best DSP unit I've encountered. MFJ have taken all the advantages of a conventional analogue filter unit and brought it right upto-date through the clever use of DSP technology. When first used it's very easy to get in a mess and you really do need to spend a little time to familiarise yourself with the filter's controls. To help with this the manual contained a very handy beginner's section that guided you through the basic settings for c.w. or s.s.b. reception.

One of the notable points about this DSP filter is the lack of audio distortion. Some of the earlier filters caused quite severe distortion of the filtered audio that made it sound rather like a cheap speech synthesiser. The MFJ filter exhibited no such problem, even with guite severe filter settings.

was impressed by the very steep sides of the filter responses. A check of the specification shows that the away from the filter edge that is really quite staggering performance. What's also impressive is the very flat response within the passband which was generally within 0.5dB! These sorts of performance figures were totally unattainable on the amateur market just a few years ago.

Other than the factory defaults using the US high tones I had a job to find any complaints. The golden rule, as with all filter systems, is not to over-filter

#### Summary

What more can I say - The MFJ-784B is a very capable audio filter with staggering technical performance. The filter responses were near theoretical perfection and the convenience features such as c.w. spot tone and filter memories just make the whole unit a pleasure to use.

Although not specifically designed for broadcast use, the filter will prove invaluable for broadcast DXers as you will be able to pull signals out from the mush. I can confidently recommend the MFJ-784B as an excellent state-of-the art filter. I wonder if I could persuade Santa to come early this year! The MFJ-784B costs £259.00 and is available from Waters & Stanton, 22 Main Road, Hockley, Essex SS5 4QS. Tel: (01702) 206835. Fax: (01702) 205843.

My thanks to Waters & Stanton for the loan of the review model.

Throughout my tests, I rejection was 47dB or at 60Hz

# WOOD WORTON RADIO WEEKEND

short wave magazine

e are giving you the chance to join like-minded readers for the inaugural fun-filled, short wave listeners' convention.

Short Wave Magazine, in conjunction with Lowe Electronics and BBC World Service will be organising a 'hands-on', action-packed, listeners' weekend this coming autumn.

There will be a full programme of lectures, presentations and the opportunity to use a wide variety of current receivers coupled to excellent antenna systems. See for yourself what your station could be like. Learn how to make a radio programme in a professional broadcast studio.

Leading experts from around the world will be on hand throughout the weekend to give advice and practical assistance to help you develop your listening skills.

The venue is the new and fully equipped BBC Wood
Norton Conference Centre, cer located in the idyllic Vale of Eves Wood Norton itself has been classociated with the BBC for alm years and offers a vast range of

BBC



You are already a serious listener you read Short Wave Magazine activities that your partner - who may not be interested in radio - can participate in while you enjoy yourself.

To register your interest and guarantee your place, please write, FAX, E-mail or 'phone and we will send you an information pack as soon as details are available.

It is expected that the all-inclusive cost of this residential weekend will be under £200. A limited number of non-residential places will also be available.

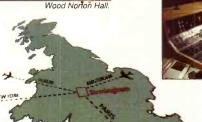
It will help us with organising the programme if you would indicate your main Jistening interests. Please write, E-mail, FAX or 'phone and we will send you an information pack just as soon as details are available.

#### Wood Norton Radio Weekend

Short Wave Magazine
Arrowsmith Court, Station Approach, Broadstone,
Dorset BH18 8PW.

Tel: (01202) 659910. FAX: (01202) 659950. E-mail: woodnorton@pwpub.demon.co.uk








The Listening Event of The Year

# REWORKED REGROUPED REDESIGNED

Now available in the UK!



The world's *number one* information source on long, medium and shortwave radio broadcasting is now in its 50th year and is even more complete, up-to-date and accurate than ever! With the 1996 schedules and all our new added features, it's clear why novices turn to the WRTH for advice, tips and recommended programmes and experienced radio listeners consider it indispensible.

The new 50th anniversary edition of the WRTH can be ordered directly by calling PW Publishing (0)1202 659930. The WRTH is also available at your bookstore—if they're out of stock ask them to order it from Windsor Books, tel/fax: (0)1865 792336.\*

£19.95 0-8230-5927-8

\*The WRTH can also be ordered through catalogues from BBC World Service Shop, Maplin, Lowe Electronics and Modern Book Company.

#### **New Features!**

☐ A fresh and modern look for the cover and interior.☐ New editorial features including...

- Articles commemorating 50 years of international broadcasting.
- Advice, tuning tips and recommended programs.
- Information on the Internet and Internet addresses of international broadcasters.
- ☐ Plus, all the standard information you've relied on for 50 years!
  - 300+ pages of radio stations listed by country.
  - 100+ pages of radio stations listed by frequency.
  - 1,000+ worldwide english broadcasts.

Get the Most Out of Your Radio





# Sony ICF-SW1000T World Band Receiver With Stereo Cassette Recorder

If you are a regular radio listener, then at one time or another you have probably wished that there was an audio equivalent of the video recorder to tape your favourite programmes. Help could be at hand with the launch of Sony's new ICF-SW1000T, a radio that thinks it's a cassette recorder. Or is it a cassette recorder that thinks it's a radio? Peter Shore has been trying to find out.

t first glance the ICF-SW1000T, the latest Sony digital short wave receiver, looks similar to the family of radio sets that has borne the name '7600' over the past few years. It is about the size of a small paperback book, has a loudspeaker on the left hand side of the front, and the liquid crystal display and most of the control buttons to the right.

Take a closer look, though, and you will find some controls that are not found on other Sony models. The giveaway is the switch marked MODE: RADIO/REC. Those clever people at Sony's design department have managed to combine a world band radio with a cassette recorder. But where on earth is the cassette? Turn over the set to where you might normally find the battery compartment and a stand, and you'll see a cassette window. Slide along a button above the window, and it opens to reveal the capstans and recording head, neatly attached to the base of the window.

#### Unique selling point?

If you have followed the short wave radio market for a number of years, you will know that attempts to incorporate cassette recorders into short wave radios have been few and far between. Sony have produced a couple, including the most recent WA-8000 (which can still be found in some retailers). Sangean still make a table-top radio



cassette - recently restyled marketed in Britain under the Roberts name, and in Germany as Siemens.

So what stops manufacturers producing radios that record? Nothing, it seems, except the public's reluctance to part with cash to buy such a beast. There are plenty of combination stereo systems that offer a cassette player along with a tuner, but few record directly from radio, and none have short wave bands worth anyone's while. Speak to keen radio listeners, and you'll find many people who want to record The Archers in order to listen at a more convenient time. Maybe the manufacturers need to be prodded.

#### Through its paces

Meanwhile, back at the new Sony product, let's look at what it can do. Essentially, it seems to be a hybrid of the ICF-7600G and the tiny ICF-SW100 (reviewed in the May '94 issue of SWM). The radio offers the standard continuous coverage from the very bottom of long wave, at 150kHz, to the top of the short wave, at 29.999MHz. There is also f.m., running from 76 to 108MHz. Tuning steps are 1kHz on long, medium and short wave, plus 9kHz on both long and medium wave and 5kHz on short wave. The

medium wave steps can be switched to 10kHz to take account of channel spacing in the Americas. Rather than hiding a tiny step control switch away in the battery compartment, step change is conveniently achieved using the keypad.

Stations can be tuned by entering the frequency. The set uses the standard Sony convention of a single press of the DIRECT key, followed by the frequency in kilohertz on the calculator-like keypad and then a single press of the ENTER key. Alternatively you can tune up and down the bands by means of the four up and down keys. The outer buttons change frequency in the larger steps, the inner in the 1kHz steps. The user can also step through the broadcast bands by holding the AM BAND button and simultaneously pressing either one of the up or down keys.

Like all radios with clocks, this set has a sleep function to turn it off automatically after a pre-determined time. You can choose a switch-off time in ten minute steps between 90 and ten minutes and the display shows the duration chosen. This sleep facility has been cunningly designed also to control part of the recording function.

Continued on page 49 IIII

### **Grundig Yacht Boy 500**

- 40 Memory channels with RDS
- 1.6 30MHz L Full s.s.b.
- Complete with with P.S.U. & carrying case

£189.95 This month P&P FREE







#### **PRO-26**

200 Channel Scanner with continuous 25MHz to 1.3GHz Coverage

£299.00



#### **PRO-44**

**INCLUDING A** FREE CARRY CASE WORTH

£15.00

£129.95

#### PRO-25

100 Channel Portable Scanner 68-88MHz 108-174MHz 406-512MHz

806-956MHz



#### **PRO-60**

RRP £269:99 Complete with charger and rechargeable batteries worth £20

**OUR PRICE** £249.99



#### **Grundig Yacht Boy 400**

- 40 Memory channels
- Signal meter & carrying case
- 1.6 30 MHz
- Full s.s.b

**INCLUDING:** 

Free S.W. Antenna worth £14.99, FREE Batteries, FREE Short Wave Frequency Book & FREE Headphones.



4th Edition Scanning Directory £17.50

**FREE P&P** 





#### YUPITERU MVT-7100

ALL MODE SCANNING RECEIVER 500KHZ - 1300MHZ AM, FM, SSB, WFM.

Very special part exchange deal or huge cash discount for straight purchase

RING FOR DETAILS

#### **PRO-2039 Base Scanner**



200 channels with Hyperscan system which lets you scan at 25 or 8 channels per second High speed search facility locates new and unlisted frequencies at a flash. Coverage: 68-88, 108-136.975 (AM), 137-174, 380-512, 806-960MHz.

Price £219.99 Save £20.

NOW £199.99 + £5 P&P

#### Telescopic scanner antenna

Extends portable scanner range. 9 sections, centre loaded. For 1- 1300MHz BNC connector £9.99 / £1 p&p

**Model Desk** 

+ £3.00 p&p

1300



#### Clip-on Mini Speaker

Ideal for portable scanners. Swivel clip attaches to collar or lapel for easy listening while you carry your portable on a belt-clip (3.5mm plug) £9.99 / £1 p&p



# SKY SCAN

DX V1300 Discone

**F49** 95

+£3.00 p&p



Magmount MKII Scanning Antenna

+£3.00 p&p



Mail Order: SRP Trading, Unit 20, Nash Works, Forge Lane Belbroughton, Nr. Stourbridge, Worcs, Tel: (01562) 730672. Fax: (01562) 731002



Shop: SRP Radio Centre, 1686 Bristol Road South, Rednall, Birmingham B45 9TZ. Tel: 0121-460 1581/0121-457 7788

# Synchronicity rules, OK?

The ICF-SW1000T provides standard a.m. reception, although disappointingly the bandwidth cannot be switched between wide and narrow. In addition, signals transmitted in single sideband can be resolved using the selectable upper and lower sideband control. The now ubiquitous synchronous detection mode is also included in this Sony digital. If the short wave broadcast you are listening to has another station on a neighbouring frequency causing interference, you can select the synchronous detector and the set will lock on to whichever of the two sideband components of the broadcast signal that carry the audio unaffected by the interfering station. Reception can often be greatly improved using this facility.

Synchronous detection can also help to counter the deep fading effects which can mar short wave reception. It does this by generating a pure carrier that is synchronised with the broadcast signal's carrier. This compensates for the distortion problems caused by fading of the original transmitted carrier signal as it travels through the ether.

#### What's on display?

The frequency that the receiver is tuned to is displayed in megahertz in the liquid crystal display; the figures are clear and easy to read. The display can be illuminated by pressing a button on the right hand edge of the front face. To save battery power, it switches itself off after around 20 seconds. On the test model, the light faded gently instead of switching off suddenly. In the top left of the display is a rudimentary signal strength meter - if the word TUNE is shown, the set believes that it is locked to a strong signal. If that part of the display is blank, the signal is very weak or non-

The other radio-related information in the display



concerns memory functions. Up to 30 frequencies can be stored in three pages of ten memories each.

Programming the memory is simple: call up the frequency and press ENTER and the number of the memory you want to assign that station to. Switching through the three pages is done using a simple toggle switch marked PAGE. To aid rapid selection of stations at home and abroad, you might want to save local f.m. stations in page one, favourite international broadcasters on page two and BBC World Service on page three. In addition to frequency, the memory presets also store reception mode (standard a.m., synchronous detection or one of the sidebands).

#### Recording

Let's flip the set over and see how the cassette recorder works. Slide the release key to open the cassette window, and slip in a cassette. Gently close the unit (bear in mind that the window itself houses part of the cassette mechanism - I wonder how robust this arrangement is?) and press the play button on the top of the set. The cassette motor comes on, and the display changes from clock or frequency to show the word PLAY, and an arrow provides information on the direction the tape is travelling as this is an autoreverse system. Tapping the play button again changes the direction of tape travel.

Recording a programme can be manual or automatic in operation. If you are listening to a radio station and want to record it, the procedure is identical to any other cassette machine: just slide the record button and the recorder starts to work. You can choose which side of the cassette you want to record using a combination of buttons.

If you want to set the machine to record at a later time, the procedure is more complicated, but can be mastered quite quickly, and it works on the same principle as setting the radio to wake you up. There are two 'standby memories' which can be programmed with a frequency and wake-up or start time in addition to the 30 conventional presets and either one or both of these can be chosen to start the record (or wake-up) function. The digital display confirms your choice with the word STANDBY followed by 'a' or 'b'. Once you have selected the time, it is necessary to choose the record duration using the sleep facility. A single press of the sleep button, immediately beneath the radio on/off switch, selects 60 minutes, then further presses switch through 10 minute intervals down to ten minutes, then back up to 90 minutes. This

seems confusing on first examination, but it has probably been chosen by the Sony engineers as a C-60 cassette is the preferred recording medium, and an hour is probably the length of programmes most often recorded by listeners.

The final step to ensure that record mode is selected is switching the MODE knob on the front panel from RADIO (use this for a radio alarm function) to REC. While the display indicates that the standby mode is selected, there is no visual confirmation that the recording function is set to operate except for a tiny little window alongside the MODE knob which changes to a red colour when RECORD is chosen.

Sony have included a tiny stereo microphone that can be clipped to clothing and this provides good audio for recording speech. Note, however, that the Sony microphone is 'phantom-powered' from the set's battery and therefore other microphones may not be suitable for connection to the ICF-SW1000T.

# How well does it work?

On short wave, the ICF-SW1000T is good, and in some cases better than other

Continued on page 50 IIII


receivers made by Sony. It seems to have consistently good sensitivity on all parts of the broadcast bands. On long wave and medium wave the sensitivity is only fair. Reception on f.m. is going to be most troublesome as the set overloads when presented with strong signals. There is a sensitivity control on the set and if you live in an area where there are a number of local high power f.m. transmitters you will need to switch this to LOCAL, but remember to change it back to DX when listening to a.m. signals. An external antenna can be connected for a.m. listening and the handbook suggests connecting Sony's AN-100A active antenna, but in practise I do not believe that this is needed for listening in Europe.

Selectivity on short wave is very good, and use of the synchronous detection facility makes listening on this receiver quite pleasurable except in the most extreme conditions. However, the filter has clearly been optimised for short wave reception, and is perhaps too narrow to allow good audio on medium and long wave stations.

On f.m. selectivity is, as in all Sony portables, too wide to cope with the large number of stations closely spaced in metropolitan - and increasingly in rural - areas. This is disappointing, especially in a set aimed at radio enthusiasts who may well want to DX the f.m. bands.

#### Conclusions

Overall, this new radio cassette recorder performs well on short wave, and offers reasonable reception on other bands. It is well designed, and once the comprehensive handbook has been digested (there are some interesting translations from the original Japanese into English), easy to operate. Incredibly, just three AA-size batteries are needed to run this machine, and just one of those powers the cassette section. In practice you can expect around 18 hours listening and up to five hours of cassette operation on one



set of batteries. An external 3V d.c. adapter (not supplied) can be connected to save battery consumption.

The audio quality is high

even though the loudspeaker is not enormous, and recording using the stereo microphone supplied is high quality. Stereo mini-

#### **Specifications**

#### **Radio Section**

Frequency range:

LW 150 - 529kHz MW 530 - 1620kHz SW 1.621 - 29.999MHz VHF 76 - 108MHz

Modes: a.m., s.s.b., c.w., f.m. stereo

**Audio output:** 

250mW (10% t.h.d.) mono.

#### **Cassette-Corder Section**

System: Compact cassette stereo

Frequency response:

Playback 20Hz - 18kHz

Record/Playback 70Hz - 8kHz

**Power:** 3 x AA batteries (two for radio, one for cassette)

3V d.c. external

**Size:** 176 x 105 x 40mm

Weight: 593g with batteries and a cassette

Sockets: Microphone, earphones, 3V d.c. power,

external antenna

#### Accessories:

Stereo lapel microphone Stereo mini-headphones 'Washing-line' antenna Carrying case and strap

Options: Mains adapter

Active antenna

headphones come with the set, and offer excellent reproduction. Surprisingly no noise reduction has been included in the cassette.


I had a minor niggle about the cassette window opening knob: it is very small and is located too close to the upper opening edge of the window. Consequently I found that my fingers prevented the window from swinging open. I am also doubtful about the concept of incorporating the expensive parts of the cassette recorder in the opening window. Some engineers I showed the set to expressed reservations about the ruggedness of the arrangement. The watchwords are: treat it gently!

Having said all that, I found the ICF-SW1000T a pleasure to use, and was impressed with its capability on short wave and the flexibility of its recorder. Audio quality is good, too.

#### Who's it for?

If you asked me who I think would be the prime customers for this set, I would say anyone who wants a convenient, pocket-sized receiver with built-in cassette function. And that means a huge number of people who enjoy radio but complain that there is no sensible radio equivalent to the video recorder. But I have to say that when I first learnt the retail price of this piece of kit, I was amazed. The UK retail price is £429.99, which is more than a wide range of sophisticated NICAM stereo video recorders. The advantage is clearly the size, and miniaturisation of components costs money. So does it offer good value for money? I'm not entirely certain, but if you have spare cash and are in the market for something that has this many functions, go for it! My thanks to Sony UK and Waters & Stanton **Electronics, 22 Main** Road, Hockley, Essex SS5 4QS. Tel: (01702) 206835 for supplying the sets for review.

# Off The Record



ell, Christmas has come and gone and fortunately so has the pirate radio silly season too. Reports regularly arrive here with suggestions new Radio Caroline ships are being prepared to do battle with the DTI. Another seemingly unlikely story was the equipping of a former lightship in Portsmouth harbour for use as a pirate station off Israel. The Israeli government have legislated against offshore stations and are establishing licensed commercial radio, the business potential of any offshore broadcaster would be seriously reduced. As light vessels don't have their own motive power I would suggest the towing charges would have exceeded the value of the entire project and the surrounding publicity an enticement to the DTI to do something.

#### Caroline Haunts Agency

Colin Clark kindly sent me a copy of DTI News, this is the in-house newspaper of the Department of Trade and Industry. The Radiocommunications Agency moved into their new offices at SouthQuay 3 during October to find Radio Caroline's Ross Revenge docked almost outside their front door. The director of the Radio Investigation Service, Barry Maxwell is pictured standing by the Ross after having exchanged memories with the crew. It was officers from his department that, in August 1989, were involved in raid on the Ross Revenge in which they systematically stripped the entire vessel of all its broadcasting equipment while in international waters. In a by-gone age pirates treated their adversaries of this magnitude to a delicately assisted invitation to walk the plank, perhaps some sort of atonement is in

As I write this on February 9, details of a terrorist bomb explosion at South Quay are dominating the evening news, for once words fail

#### East Coast Commercial

There will be few short wave pirate listeners that will have failed to notice the absence of East Coast Commercial. Sadly Norman Nelson the station operator died of a brain tumour on 22 November 1995, he was 49. He will be remembered for his popular first Sunday in the month DX Programmes and his enthusiastic efforts towards providing information and entertainment for minority tastes by small s.w. stations. It is by no small coincidence that the logs provided by the Free Radio

Monitoring Service are now a thing of the past.

#### Feedback

Horizon Sales have announced a change in name. For years John and Jenny Knight have sold Radio Caroline merchandise from their home near Ramsgate. Now, to establish a fresh corporate image and clearer indication of where their revenue goes, Horizon has become Radio Caroline Sales.

The radio trade magazine Playback has amalgamated with Marketing News. This merger has increased the size of the publication to include employment opportunities for broadcasting staff.

The anticipated surge of community radio licences, to replace the urban f.m. pirates, seems now to be on hold. Some proposed ministations have suggested using volunteers to staff their stations, at least at off peak hours. While others may pay token wages to part time employees so their salaries can be topped up by social security benefits. This could undermine the wages in the broadcasting industry and also give a new meaning to the words Free Radio!

Short Wave Radio Switzerland is now relaying former pirates over the 10kW transmitters of the Italian Radio Relay Service (IRRS) in Milan. The big attraction is that it is totally legal with Europe-wide coverage and a choice of two different frequencies. Charges are priced in US dollars and are approximately £50 per hour. A rate card can be obtained from SWR Switzerland, PO Box 35, CH-6027 Romerswil, Switzerland.

#### RPA AMSTERDAM

This actually stands for Rose Panter Amsterdam, which I presume, in English, is Pink Panther Amsterdam. This station started in December 1994 and broadcasts on occasional Sundays in the 48 metre band. Using just 25W RPA has regular listeners throughout Europe, identification is given in English. Operator Piet says he likes to experiment with homebuilt transmitters and commercial free programming. He also says that SWM is available in Amsterdam at the English Book Shop.

#### Britain Radio

Otherwise known as BRI, Britain Radio was first heard on air during June 1980, the normal format includes top forty, oldies and album tracks, mixed with radio news and special features. Their transmitters run at between 20 and 120W, depending on the operating circumstances, normally feeding an inverted vee antenna. A typical line up is Jayne, who doubles as station secretary, Roger Davis, who is station manager, Guest DJ, and Solid Gold Rock Sunday, Programmes have been curtailed a little due to the lack of sunspot activity.

#### Reception

I received two letters about pirate radio reception, which is clearly much the same as receiving any other station. Andrew Cooper of North Walsham, Norfolk says he uses a cheap s.w. receiver with an inaccurate dial. Tell me about it! I have a Sony ghetto blaster in my kitchen with a 24 metre wire antenna attached to a summer house at the bottom of the garden. I am able to listen to the stronger pirates while cooking Sunday lunch, you don't need an expensive radio to listen to s.w. pirates. However the better the radio the more you will hear, as you have more control over the incoming

**Graham Smith** of Ealing in London says he receives f.m. pirates well in his car but has difficulty at home even though he has a roof antenna. I would suspect the antenna to be of the wrong polarisation, or a directional Yagi that is facing the wrong way. Pirates and R\$Ls use vertical polarisation, so horizontal antennas are not very effective with these stations. Most larger transmitters have dual polarity to avoid this difficulty. A possible solution could be to try a vertical dipole and see if reception improves.

#### Underground Music

Living in Folkestone I frequently get asked about radio in the Channel Tunnel. Clearly reception is impossible underground, however, the Shuttle trains that carry cars and light vehicles are equipped with two on-board f.m. stations. One is in French, the other English, the frequencies are advertised in the carriages and programmes are recorded by a French company. Other information is provided on an illuminated moving message display in each compartment.

The UK terminal has an eight year RSL 'Channel Travel Radio' on 107.6MHz (mono) that comes from the Eurotunnel control building. The information includes departure times, currency exchange rates, duty free offers and both pop and classical music. Presentation is mostly live, running 24 hours a day with staff on air approximately eight hours each shift. Future plans include low power roadside relay stations along the M20 towards Maidstone. One does wonder about the vulnerability of these repeaters to vandalism or theft. The address for Channel Travel Radio is PO Box 2000, Folkestone, Kent CT18 8XY.

#### Angel Nicked?

A communique received from Angel FM says that they informed the Radio Investigation Service of their intended final broadcast on Sunday 14 January 1996. This last programme was interrupted halfway through by the RIS who decided to attended this final celebration, they triumphantly departed with almost £4000 worth of confiscated equipment. Angel hope to secure a community radio licence for the Portsmouth area, however, persons convicted of pirate broadcasting offences face an automatic five year ban on any involvement in legal radio. Short wave listeners will remember that the Angel Radio relays carried by WNKR and Radio Zodiac on Sundays.

Short Wave Station	Monitors	:	Panther (RPA) Subterranean Transatlantic	B,D A,D,E C
Brigitte Britain	A,B A,B,C,F		UK Radio	A,C,D,E,F
Crazy Wave	B,C		Weekend Music	A,F
Delta	В		Wonderful	D,E
Doctor Tim	A,B		WNKR (via JRR)	A,B,C
Dublin	A,E,F		Zodiac	A,E
Gemini	, A		Monitors	
Good Music	A,D,F		A: Bob Marsh, Bexl	eyheath,
IRRS (relays)	B,E,F		Kent.	_
Jolly Roger	C,E,F		<ul> <li>B: Bruno Pecolatto,</li> </ul>	
	C,D,E,F		Canavese, Italy	
London (RFL)	B,D	* .	C: David Williams,S	
Marabu Mariguita	B		Hampshire. D: Jack Djamond, F	olkostono
Mirage	A,D,F	:	Kent.	oikestorie,
	B		E: Rab O'Fokel, Sur	nderland
Ozone	D,E,F		Tyne & Wear.	,
Pamela	B,D,F		F. Sean Cooper We	ells-next-the-
Pandora	A,D,E,F		Sea, Norfolk.	

51

# Bandscan

# Europe

very state in Europe, from Portugal in the west to Russia in the east, and from Spain in the south to Norway in the north, has an international radio station and consequently the continent has the highest concentration of international broadcasters compared with any other region of the world. But European countries, like almost every other area of the world, are having to tighten their belts when it comes to public expenditure and the budgets of state-funded broadcasters are feeling the pinch.

#### **Budget** cuts

Britain's BBC World Service has been told by the government that it's budget is to be cut in the next three years by up to £20 million. Capital expenditure - that's the money spent on buildings, transmitters tape recorders and computers, for example - is to be reduced and the BBC will have to use the Public Finance Initiative to fund the rebuilding of its transmitting station in Oman. In addition, the revenue budget - the money that goes on staff salaries, travel, paper and recording tape is to be cut.

This news incensed many MPs across all parties and in January the Labour Opposition called a debate that protested against the planned cutbacks which, it said, could reduce the station's effectiveness globally. The debate caused the Foreign Office that administers the World Service budget to give an assurance that if actual programmes were affected by the cuts, it would re-examine the situation.

Meanwhile in February, BBC World Service announced that its audience had reached a new peak. 140 million people now tune to BBC World Service at least once a week in English or one of the other 41 languages that are broadcast from Bush House.

#### Deutche Welle

In order to trim costs, many stations are rationalising their use of energy-hungry short wave transmitters. Deutsche Welle has operated a relay station on the Mediterranean island of Malta for the past 20 years, but during January transmissions from Cyclops ended as DW's contract,

which ended at the end of December 1995, was not renewed

The reason? DW has overcapacity in terms of short wave transmitting at its own sites in Germany. The Jülich station near Cologne (where DW's headquarters are located) will close during 1997, and the Voice of America has stopped using the Wertachtal station. It will probably lease out spare time on its domestic short wave facilities, and investigate the hire of medium wave transmitters on the European mainland to distribute some of its programmes.

As if to prove the point, Radio Vilnius began relays from DW transmitters at the beginning of January, replacing the relay from Russian facilities. The North American service at 0000UTC is carried from Germany on 5.91MHz. The first 30 minutes is in Lithuanian, followed by English.

#### Global Expansion

The story across Europe is not entirely one of gloom, however. The budget of Radio France Internationale is being increased by the French media authorities, drawing on an increased portion of the domestic TV licence fee. And Italy is in the throes of a major global expansion of state broadcaster RAI in radio and television. A new short wave transmitting station is to be built to improve reception of international radio services around the world. Regular readers will recall that RAI is beaming Italian language programmes to South America from the BBC's Atlantic Relay Station on Ascension Island; that arrangement has now been supplemented by transmissions from the Far Eastern Relay Station in Singapore. You can tune to RAI in English at:

0425-0445 on 5.99 and 7.2750MHz 1935-1955 on 6.03 and 7.2350MHz 2025-2045 on 5.99, 7.110 and 9.710MHz

RAI still uses the old Radio Luxembourg medium wave transmitter (208 metres and 1440kHz) for Italian at 2000 daily.

Also in Italy is Nexus-International Broadcasting Association that relays programmes of a number of radio stations. The station is on the air from a 10kW transmitter: 0600-0830 on 3.985MHz (closes 0630 Monday to Friday) 0830-1430 on 7.125MHz 1430-2100 on 3.985MHz 2100-2300 on 3.98MHz (Friday, Saturday and Sunday)

Radio Portugal
International is on
the air from Lisbon
with English on
weekdays only:
1430-1500 on
21.515MHz to India
2000-2030 on 6.13,
9.78 and 9.815MHz to
Europe and
15.515MHz to Africa.
0230-0300 on 6.095 and 9.57MHz

Listeners in Europe who want to practise their Portuguese language skills can tune in Monday to Friday: 0600-1300 on 9.780MHz. 1700-2000 on 6.130, 9.780 and 9.815MHz.

#### Takeover Bid?

It could be said that Americans are trying to take over Europe. BBC World Service launched a coproduction, one hour long news programme in January with WGBH, the public radio station in Boston (which is also a TV station - you may have seen the call letters on the closing credits of TV programmes including many of the BBC's natural history productions).

The programme, called *The World*, is aired on a small number of public radio stations in the US at present, and will expand in the Spring.

It aims to bring a different perspective on global news to that usually heard in the US, even on the less tabloid public radio stations, and is produced by a team split between Bush House in London and the WGBH studios in Boston. Listeners in Europe have the chance to listen via the World Radio Network satellite channel on Astra.

And WRN is now carrying America One throughout the day on Astra's transponder 22 at the audio subcarrier on 7.740MHz. Programmes come from National





Public Radio (famous for All Things Considered, the drive-time equivalent to Radio 4's PM that could be heard on short wave via AFRTS until a few years ago) and Public Radio International. The launch of the new service means that WRN's schedule has altered a little (it's also on Astra transponder 22, but uses the audio subcarrier on 7.380MHz). NPR has moved from the 1900-2100 slot, replaced by the Voice of America, then YLE Radio Finland and Deutsche Welle.

For full information about America One, contact the station at Bernt-Notke-Weg 2, 81927 Munich, Germany. World Radio Network is at Wyvil Court, 10 Wyvil Road, London SW8 2TG, UK.

That's just about all for this time, except to note that it seems public service broadcasting still has a place in Europe. Rupert Murdoch put forward a bid for television coverage of the Olympic Games to the year 2008, but was beaten by a negotiating team from the European Broadcasting Union who offered less money but guaranteed more viewers, as EBU members are the national terrestrial broadcasters in each European country. Maybe that means there is hope for everyone who believes that commercially run stations are not the be all and end all of broadcasting.

### GAREX ELECTRONIC

WIDEBAND SCANNERS

All major brands available, with the all-important service back-up from a Company who pioneered the UK scanner market; we are completely independent so contact us for impartial advice.

WIDEBAND SCANNER AERIALS

"REVCONE" premium quality British VHF/UHF Discone 16 element for all-round coverage, SO239 connector £38.95 or N-Type connector for improved UHF performance £39.95. "REVCONE PLUS" with improved low frequency coverage £48.95. "REVCONE EXTRA" ready to go package; discone, 10m co-ax fitted PL259, mast clamps, BNC plug £49.95.

"RADAC" NEST OF DIPOLES

Imitated but not equalled. Receive 25-1300MHz, outperforms discones with guaranteed Tx performance on 2m and either 4m or 6m: £74.95.

Special VHF/UHF Airband RADAC: 108-136MHz and 220-400MHz £74.95.

"NOMAD" PORTABLE SCANNER AERIAL Lightweight design using ribbon cable elements: rolls into a small bundle for ease of transport, hang from any convenient point, ideal for travelling, with 4m co-ax and BNC plug. £16.95.

**NEW ACTIVE 'NOMAD"** 

With built-in wideband preamp complete with supply/splitter box (internal battery or external 9-15v supply) £29.95.

SCANNER AERIAL FILTER

Is your scanner useless due to breakthrough? Then this product could solve your problem: a specially designed tunable filter to be fitted in-line with the aerial feeder, reduces breakthrough from strong VHF signals, (e.g. Band II, pagers, police) also includes HPF to reduce SW & MW interference, BNC connectors £27.95.

VHF PREAMPLIFIERS

Miniature (only 34x9x15mm), any frequency in the range 40-300MHz, up to 25dB gain. Assembled, but unboxed pcb. Stock versions: 6m, 4m, 2m, 137MHz (W-Sat) £12.95. Airband (118-136MHz) (reduced gain due to frequency spread) £12.95. Other frequencies in the range 40-300MHz to order: £14.95.

VHF AIRBAND PREAMP 118-137MHz

16dB gain, boxed ready for use, powered by internal battery or external 9-15 volts DC, BNC connectors, £29.95.

VHF MARINE BAND PREAMP 156-162MHz

20dB gain (other details as Airband model) £29.95.

Top Value Receiving ATU

Helps reduce spurious signals

and interference in the receiver.

Kit (inc. hardware): £29.90

Factory Built: £49.90

CTU8

Antenna Tuning Unit 500kHz to 30MHz.

SO239 sockets.

PYE AERIAL RELAYS

12v operation, handles 50 watts up to 200MHz £2.00 5+ £1.60 each.

FLEXIBLE 1/4 WAVE AERIALS

Discover a whole new world of signals: full-length ¼ waves are several dB better than "rubber ducks". BNC plug. Available for VHF Airband, UHF Airband, 2m, 70cms also other VHF & UHF bands to order. VHF models: £11.95, UHF: £9.95.

Write, phone or fax for lists. Callers by appointment only, please. ALL PRICES INCLUDE UK CARRIAGE AND VAT AT 17.5%



#### GAREX ELECTRONICS

Unit 8, Sandpiper Court, Harrington Lane, Exeter EX4 8NS Phone: (01392) 466899 Fax: (01392) 466887



#### CDM-800 MULTISYSTEM DIGITAL CONVERTER

- Professional quality, full digital processing Accommodates input systems of NTSC 3.58, PAL and SECAM (optional 4.43 available)
- Output systems NTSC 3.58, NTSC 4.43 and
- 4M bit field memory, Static resolution 500 lines, dynamic resolution 300 lines
- Accomodates two inputs and two outputs
   Built-in time Base correction (T.B.C.) ■ Line conversion: 525 to 625 lines, 625 to 525
- Field conversion: 60 to 50 and 50 to 60 fields ■ AC mains

£449.00 inclusive of VAT.



#### RR-50 MANUALLY TUNED SATELLITE

Full communications facilities such as variable I.F. bandwidth from 26MHz down to a very narrow 12MHZ. Variable audio bandwidth 150-350kHz, Pos/Neg video vitching for C/Ku band, 14/18v LNB options, 5.5/6MHz modulation

£199.00 inclusive of VAT.

DELUXE MOOEL fitted with Threshold Assistance Device (TAD), lowers threshold to between 3-4dB, switchable and adjustable, a

£329.00 inclusive of VAT

'Worldwide covers 1fl Standards' AKAI VS X480 EGN MULTI-SYSTEM VCR Covers PAL 1: PAL B/G: PAL D: SECAM B/G: SECAM D/K; SECAM L (for FRANCE); NTSC 3.58MHz and NTSC 4.43MHz. VHF/UHF Hyperband Tuner, DX4 head with Long play. NTSC playback on a PAL TV. 8 Event, 1 year timer, Auto voltage selector for use worldwide. Complete with infra-red remote

control. £499.00 inclusive of VAT

GRUNDIG 9" PAL/SECAM/NTSC COLOUR TV P27-649/12 Multi-System (with infra-red remote control)



Covers VHF (bands 1, 2 and 3), UHF, plus in hetween cable channels, PAI System 1 (for UK); PAL Systems B/G (for Europe); PAL System D (for China); SECAM L (for France); SECAM D/K (Eastern Bloc); SECAM B/G. Also NTSC System M: NTSC 443-55MHz

- 9" (23cm) black matrix, flat AV inputs
- square picture tube \* Automatic standby \* Multi-system television \* Multi-voltage: 12v-24v DC \* Remote control AC mains operation: 86v-260v+ Headphone socket
  AC mains operation
  Scart socket
  Colour: black

£339.00 inclusive of VAT

(All above prices are inclusive of VAT, delivery by courier £9.00)



#### **NEW 1996 UPDATED CATALOGUE**

Features all the usual popular specialist products, together with many new items. Satellite, Multi-system TV's & VCR's, Converters, Decoders, Amplifiers and Aerials.

AVAILABLE BY RETURN OF POST FOR ONLY £1,

or ring with your credit card

11 Kent Road, Parkstone, Poole, Dorset BH12 2EH Tel: 01202-738232 Fax: 01202-716951

Mail Order to: Eydon, Daventry,

Receiving ATU with balun

Plus a balun for balanced feeders

Additional terminals for balanced

inputs, single wire and earth.

Kit (inc. hardware): £39.90

Factory Built: £69.90

All the features of the CTU8

Bypass switch for VLF etc.



### Receiving Antenna Selector

ASU8 Selects between 3 antennas. Switched attenuator in 5dB steps from 0 to 25dB. Case and all hardware included in the kit: £27.90 Factory Built: £49.50



#### Transmitting-ATUS

CTU30

30W RF handling, 1.8 to 60MHz. 4:1 Balun. Kit: £39.90 HA30R hardware: £17.90

CTU150

150W handling 1.8 to 30MHz. Kit: £49.90 HA150R hardware: £16.90



Northants. NN11 3PT **5** 01327 260178

#### Antenna Interface

CTU30 (see left) SWB30 SWR Bridge 1 to 200MHz. Kit: £13 90

ST2 Side-tone Oscillator. Key or RF operated. kit: £9.80 CA30M hardware: £34.90

#### The famous HOWES Active Antennas

CTU9

#### AA2 \_150kHz to 30MHz ACTIVE ANTENNA

The neat compact answer for those with limited space, holiday use, mobile operation etc. Two selectable gain settings, local or coax powering (12 to 14V). Good strong signal performance, IP3 +38dBm. Easy to build, and much liked by customers! AA2 Kit: £8.90 Assembled PCB Module: £13.90

#### AA4 ACTIVE ANTENNA FOR SCANNERS

Covers 25 to 1300MHz. Broad-band performance in a neat, compact package. Just 410mm (16") long. Excellent performance in a small space!

AA4 Kit: £19.90 Assembled PCB Modules: £27.90

#### **AB118 AIR-BAND ACTIVE ANTENNA**

Optimised for long distance reception on 118 to 137MHz air-band. Tuned antenna with pre-amp & band-pass filter. Hear ground stations you've never heard before!

AB118 Kit: £18.80 Assembled PCB modules: £25.90

#### MB156 MARINE BAND ACTIVE ANTENNA

156 to 162MHz marine band active antenna system. "Pulls in" those distant signals! MB156 Kit: £18.50 Assembled PCB modules: £25.60

#### WIDE-BAND PRE-AMP, 4 - 1300MHz.

Boost those signals with the HOWES SPA4! Low noise IC amp with 10dB switched attenuator. Over 15dB gain. Good dynaimc range, IP3 + 15dBm. 50 Ohm. Coax powered for shack or masthead use. Just the job for use with discones etc. in weak signal areas! SPA4 Kit: £15.90 Assembled PCBs: £22.90

#### **MULTI-BAND SSB/CW RECEIVER**

The DXR20 covers 20, 40 & 80M bands with optional extra band modules for 160M, 30M, 15M or 10M amateurs or 5.45MHz HF air. Many high performance features in this excellent direct conversion design!



DXR20 Kit: £39.90, DČS2 "S meter" Kit: £10.90, HA20R hardware pack: £28.90

Please add £4.00 P&P, or £1.50 P&P for electronics kits without hardware.

HOWES KITS contain good quality printed circuit boards with screen printed parts locations, full, clear instructions and all board mounted components. Sales, constructional and technical advice are available by phone during office hours. Please send an SAE for our free catalogue and specific product data sheets. Delivery is normally within seven days.

73 from Dave G4KQH, Technical Manager.

# DX Television

he long-awaited Quadrantids meteorshower activity in early January was masked by some Sporadic-E reception! Openings occurred on January 3 and 4 with signals from central and south-east Europe, notably from Germany on Channels E2 and E3, Slovenia E3, Serbia E3 and Croatia E4. On the 7th there were signals on Channel R2 from Hungary (MTV-1) and possibly Moldova, while on the 8th the Danish PM5534 test card made a brief appearance on Channel E3. Serbian TV was identified on the 9th and 14th on Channel E3. To round off the month, a short Sporadic-E opening from the east materialised on Channel R1 around midmorning on the 31st.

An unusual short-lived tropospheric opening also occurred on the 4th from the Netherlands at around 1740 with NED-1 on Channels E4, E6 and E7 and NED-3 on Channel E30. By 1815, the signals had completely disappeared!

#### Reception Reports

On January 4, Paul Logan (County Fermanagh) noted strong Sporadic-E signals from Eastern Europe between 1230 and 1315. A nature programme from TVP-1 (Poland) on Channel R2 was present with colour and sound being resolved for most of the time. At around 1330, ARD-1 (Germany) put in a brief appearance on Channel E2. TV Nova (Czech Republic) was present on Channel R1 with Married With Children and possibly Cheers. Paul comments, "I wonder what the Czech audience make of these programmes!" It seems that TV Nova shows mostly American programmes. They also have a Czech version of Spitting Image complete with a latex puppet of Vatslav Havel!

Stephen Michie (Bristol) logged different signals to Paul during the opening on the 4th. At 1340, RAIUNO (Italy) was present on Channel IA, while on E2 only weak line syncs were present; pictures could not be resolved. Text pages from Slovenia were seen on Channel E3, identified by the SLO-1 logo and Teletext page headers. By mid-afternoon, German widescreen programmes had appeared on Channels E2 and E4 and at 1513 an episode of Star Trek was seen via Austrian TV on E4 from the ORF-1 Patscherkofel transmitter.

Slovenia was later noticed superimposing their own SLO-1 logo over Austria's ORF-1 logo during a basketball game. Around 1525 HRT-1 programmes from Croatia were resolved on Channel E4 from the Psunj transmitter. Slovenia and Croatia were identified again on the 7th during a midday opening to the south-east.

Tom Crane (Hawkwell, Essex) used a scanner to monitor Sporadic-E signals late in the afternoon on the 7th. Channels R1, R2, E3 and E4 were particularly active between 1630 and 1750. Channel R2 signals came up to 'TV level' and at 1630, Tom noticed a logo in the top-left corner of the screen resembling the TV Moldova 'RM' logo. The scanner frequency read 59.239MHz.

Peter Barber (Coventry) has submitted an excellent log for January 4, 7 and 9 with entries resembling most DXers' summer logs! On the 4th, signals were received between 1512 and 2156, although the later reception was due to Nederland-1 signals from Lopik that are present for most of the time. Peter identified RAIUNO at around 1500 on Channel IA and German sound from ARD-1 on E2 at 1530. A Sporadic-E opening on the 7th between 1238 and 1615 brought in Slovenia on E3 with subtitled programmes. By 1320, the E3 signals were coming from Serbia, identified by the PTCb1 logo in the top-left of the screen (the shape of a satellite dish is part of the logo). German ARD-1 signals on Channel E2 were also identified. A late-morning opening on the 9th also produced Channel E3 signals from the south-east, notably

from Slovenia and Serbia; the latter was showing a dog listening to a choir.

Since retiring from work, Peter is into TV DXing in a big way and is able to devote plenty of time to monitoring signals with his TV sets and a scanner. Apart from keeping a traditional log, a graph of real-time (between 0500 and midnight) against days of the year is carefully plotted with a fine-tip pen to enable the incidents of reception and their duration to be seen at a glance. This type of useful information is difficult to deduce from a normal written log.


Examining a copy of the graph that Peter has submitted, it clearly shows that Sporadic-E openings suddenly increased in intensity and duration during the last few day of May 1995 with sustained activity throughout June and July but with a dropoff around mid-August. This type of chart also shows that several openings can occur on any particular day. Of course, channel details cannot easily be shown unless a separate chart is produced for each Band I channel.




Lionel Michelland (La Rochette, France) has supplied some information about the current TV scene in France. A possible merger between 'La Cinquieme' and 'Arte' may take place in three years' time,




The FuBK test card radiated by Dutch outlets incorporating the transmitter's location. Received by Tim Tebbs in New Romney, Kent.




Swedish clock caption for the 1st network showing the name of the following programme. Received on Channel E3 during a Sporadic-E opening.



Part of the identification graphics for Nederland-1. Received by Stephen Michie in Bristol on Channel E29 from



Nederland-1 clock caption at closedown.



Nederland-1 with part of the identification sequence.



A distinctive test card used until the early seventies by Canadian TV. The callsign and channel number were included in the centre. This example was radiated in the Edmonton area. The transmitter had an e.r.p. of 318kW.

producing a network called 'France 5'. At the moment 'La Cinquieme' is available from 1500-2300UTC in the Paris area (also Epinal and Cannes via cable) while 'Arte' broadcasts between 1800-0100UTC.

The regional TV service '8 Mont Blanc' that serves the Savoie Haute region, located to the east of Geneva, frequently exchanges programmes with the Swiss TSR network. There are also plans to launch a joint Swiss/French TV regional service in the Lac Leman/Geneva area, that includes the Swiss cities of Geneva and Lausanne and the French resort of Annecy. The station will be called 'Tala Leman' and may be based in Lvon. The decision has still to be made as to whether the French system L (SECAM) or the Swiss system B/G (PAL) will be adopted.

Digital terrestrial TV tests will take place in September 1996 in Nantes and an evaluation committee has suggested that a 7th terrestrial TV service may be feasible in some French cities, depending upon the availability of spare terrestrial channels.

A microwave-distributed TV service (MMDS) has commenced in the south of France with Taladiffusion de France (TDF) offering 12 programmes. Frequencies in the range 3.6 - 3.8GHz have been chosen for the transmissions rather than the more common 2.5 - 2.7GHz range used by MMDS in other countries.

The Pay-TV service 'Canal Plus' now has four million subscribers in France.
Meanwhile in New Caledonia the former 'Canal Caledonie' TV service has been renamed 'Canal Plus Caledonie'.
Similarly in Polynesia the 'Canal Polynesie' service is

now known as 'Canal Plus Polynesie'. Service name changes have also taken place in Quebec, Canada, where the Frenchlanguage network has changed from 'Radio Quebec' to 'Tala Quebec'.

#### Benelux Test Transmissions

Stephen Michie (Bristol) has noted the following about Belgian and Dutch TV channels:

Belgium: RTBF-1 (Frenchlanguage service) shows various text pages throughout the night plus programme schedules in the 16:9 widescreen format; programme trailers are frequently shown during the daytime.

BRTN-1 (Flemish language service) shows a widescreen PM5544 through the night with text pages after 0900. Last December, BRTN-2 were seen transmitting a widescreen PM5544 during the late afternoon on Channel E52.

Netherlands: During the transmission closedown sequence, Nederland-1 uses a blank clock and the standard PM5544 test card switching to the FuBK test card with the appropriate transmitter location name.

Nederland-2 radiates a clock caption with '2 Einde' superimposed. This is followed by the widescreen PM5544, then the FuBK test card with the transmitter name. A 'Pauze 2' caption is sometimes aired during the day.

Nederland-3 usually radiates sample pages of text throughout the night, but sometimes a stylised caption is transmitted

Stephen also advises that Breakfast TV is now shown via the Nederland-3 network and not Nederland-2.

#### **Keep Writing!**

Please send DX-TV reception reports, equipment news, off-screen photographs and general information as soon as possible to: Garry Smith, 17 Collingham Gardens, Derby DE22 4FS, England.

# Win an AOR AR7030

First of a three part competition with the star prize of the superb top flight AR7030 communications receiver.

This incredible new receiver from the AOR stable was reviewed by

John Wilson in last months SWM. AOR (UK) have kindly donated a brand new receiver, worth £799, for a lucky SWM reader to WIN.

To enter the competition you must correctly answer three

questions. The first can be found below, the second will be featured next month and the final question the month following.

You will need to complete the form below with the answers to all three questions, affix the competition corner flashes from the May and June issues and return your completed entry to AR7030 Competition, *Short Wave Magazine*. Arrowsmith Court, Station Approach. Broadstone, Dorset BH18 8PW.

Only fully completed entries on the form below can be accepted.

Closing date for this competition is 26 June 1996 and the draw will take place 27 June 1996 the winner will be announced in the August issue of *SWM*.

#### Question 1:

Does John tell us that the basic AR7030 comes with three, four, or five i.f. filters as standard?

Name
Address
Telephone
Answer 1:
Answer 2:
Answer 3
If you do not wish to receive further information regarding AOR products please tick this box
If you missed the March issue of SWM which contained the review, don't worry, you can get a back issue from the SWM Book Store, see page 78 for details.

#### Solid State Electronics (UK) OTHER RADIO USERS.

## HIGH QUALITY ACCESSORIES FOR SCANNING, MONITOR RECEIVERS. PMR. AMATEUR. MARINE CB ETC. DESIGNED AND MANUFACTURED IN THE UK BY RADIO USERS FOR

- Jim PSU-101A Mk5. UK manufactured regulated 230V AC power supply NOW with ADJUSTABLE radio base holder, combined. For use with most pocket scanners. (Please state radio type). Ideal for handheld frequency counters from Optoelectronics, etc. 2 DC output sockets, one for radio the other for accessories. 12 volt DC output. A 9 volt output version for Tandy, Comtel, Netset etc available. (PSU - 101ATA). PRICE £34.95.
- JIM PSU-101AC Mk5. As above but includes 12" fitted 50ohm coaxial cable assembly with BNC plug and socket for base antenna connection. PRICE £36.95.
- JIM BH-A3A. Universal base holder. Now with ADJUSTABLE radio base holder, combined. Convenient, safe support of radio. Adjustable front stop. Heavy duty chromed base. TWO models "If you don't need the cable why pay for it". PRICE ONLY £12.95.
- JIM BH-A3AC. As above includes 12" fitted 50ohm coaxial cable assembly with professional BNC plugs and sockets for base antenna connection TNC type plug available on request. Ideal Rx and Tx up to 4GHz. PRICE ONLY £16.95.
- 5. JIM CH-A4. Car mounting holder for hand-held scanners-transceivers with belt clip support. Safe and convenient use of scanner etc, in car, truck or boat. PRICE £8.95.
- 6. JIM SM-A1. High quality "S" meter for mobile/base scanners, CB etc, much copied but still No1. PRICE £25.00.
- JIM NF:943-2. Professional quality RF notch filter, helps to remove, paging tones, music etc. from your scanner. Notch range adjustable approx 85-170MHz. Minimum loss up to 1GHz. Rugged design in metal box. PRICE £24.75.
- "FLEXI" Antenna EC-A0608. Professionally designed and manufactured antenna for pocket scanners-tranceivers, hand-held frequency counters, surveillance equipment etc. 7.5" long. Main frequency bands: 350-500MHz and 800-970MHz. PRICE £7.50.
- JIM WIA. AB-SW2. Unique wire antenna for pocket scanners etc. HF, VHF, UHF. PRICE £16.95. (Info available on request)

Payment by postal order or cheque. Price includes postage (UK), for further information on SSE products, send A4 SAE to:



#### Solid State Electronics (UK)

6 The Orchard, Bassett Green Village, Southampton SO16 3NA Tel: (01703) 769598

The place logo is a registered trade mark of SSE (UK)



# Listen to Your World!

Subscribe to Monitoring Times and Satellite Times Magazines Monitoring

Do you own a radio, a shortwave receiver, a scanning receiver, or a ham radio? Then Monitoring Times is your magazine! Each monthly issue of MT offers 20 pages of worldwide, English language, shortwave broadcast schedules; departments on aero, military, government, public safety communications; broadcast band, satellite television, longwave coverage; reviews of new products and radio-related software; technical articles and projects for the hobbyist; feature articles, and much, much more.

If it's on the radio, it's in Monitoring Times!

Satellite Times is the world's first and only full-spectrum satellite monitoring magazine, exploring all aspects of satellite communications, including commercial, military, broadcasting, scientific, governmental and personal communications as well as private satellite systems. The satellite industry's most respected experts contribute to every bi-monthly issue of Satellite Times, addressing both amateurs and experts alike.

If it's in orbit, Satellite Times covers it!



MAIL THIS SUBSCRIPTION FORM TO: PW Publishing Ltd., FREEPOST, ARROWSMITH CT. STATION APPROACH, BROADSTONE, DORSET BHI88 PW. SUBSCRIPTION RATES INCLUDE SPEEDY AIR MAIL SERVICE! ☐ I YEAR MONITORING TIMES - £38 (12 ISSUES) ☐ I YEAR SATELLITE TIMES - £32 (6 ISSUES) ADDRESS \_\_\_\_ Postcode\_ TELEPHONE \_\_ I ENCLOSE CHEQUE/PO (PAYABLE TO PW PUBLISHING LTD.) £ \_\_ OR CHARGE TO MY ACCESS/VISA CARD THE AMOUNT OF £ \_\_\_\_ VALID FROM THRU Signature \_\_\_\_\_ CREDIT CARD ORDERS TAKEN ON (01202) 659930 FAX ORDERS TAKEN ON (01202) 659950

PLEASE VISIT OUR NEW SITE ON THE WORLD WIDE WEB: www.grove.net

# Satelite TV News

Heavenly Sightings.....

hursday February 15 saw the Sea Empress run onto rocks at St. Annes Head, Milford Haven in South Wales. One of the largest tugs in the world, a Chinese crewed vessel lay nearby in Milford Haven harbour. But having scoured the local Chinese restaurants for a Cantonese speaking interpreter to help with communications, refloating failed after several hours of radio talkthrough - the tug remained at rest!

The media, aware of the impending disaster, were soon on the cliffs at St. Annes Head. SNG van UKI-149 appeared February 18 with early morning live inserts into Sky News using the 12.536GHz vertical transponder on Eutelsat II F3 at 16°E. UKI-149 stayed atop the cliffs for several days reporting progress of the refloating attempts. Gale force winds seemed to move the uplink dish from correct boresight as sudden short-lived fades were apparent from time to time. Mid-afternoon of the 18th the ident 'TSG95' appeared and the 19th at 0745 both 'TSG95 and UKI 149 TANKER' were carried on colour bars (TSG95 ident is at the moment unknown).

ITN were intermittently using UKI 31 on a spot lease via Eutelsat 13°E for the early evening refloats (20th) on the high tides, BBC-Wales meanwhile were taking time on Orion Atlantic 37°W, the 21st both national inserts and for local BBC-Wales (including Welsh). The Sea Empress was eventually refloated evening of the 21st leaving oil slicks, an oil nightmare in local bird reserves and answers awaited on a disastrous shambles.

Canary Wharf will go into the history books as the day the IRA resumed their terror offensive in a most dramatic and devastating fashion. In the early evening of February 9, a large lorry bomb exploded, wrecking nearby buildings and killing two shop workers. By 1950hrs pictures were being fed via Eutelsat II F4 (10.965GHz hor at 7°E) showing the general scene of wreckage, later followed by the BBC's UKI 118 on Telecom 2C (12.606GHz hor at 3°E) using Sound in Syncs (SIS). In turn Walshy's (facility house) appeared with News at Ten inserts (II F4 11.003GHz hor) and more on Eutelsat II F3 at 16°E - 12.545GHz vert and 11.161GHz hor - and II F4 11.093GHz horizontal for live network inserts. These listings

thanks to **Roy Carmen** (Lake, Isle of Wight) using his recently installed tracking system.

Late Sunday night February 18 and another IRA bomb, this time on a double decker bus in Wellington Street, Strand, Central London. The nature and location of this later explosion meant that news teams were taking camera footage directly to nearby studio insert points for network playouts and no SNG feeds were seen.

Much more gentle, though with discomfort for some, were the snow feeds early February, when blizzards and heavy snow falls closed down whole chunks of the UK. The veteran UKI 49 was first seen in the evening of the 7th with an early evening news insert (Sky) from Powys 'on top of the Brecons' featuring snow blockaded villagers, snow drifts and more snow. The next morning UKI 49 was again busy for the 0800 Sky News from a layby in a pine forest, more snow and a camera zoom in to a caption propped on an engineer's feet '3 day old wet feet'!

Odd to see a card held up for a camera white balance in an area where 95% was virgin white untrodden snow! And UKI 49 on the 9th has motored North and appeared in a Dumfries street, snow piled up several feet and fears of flooding from thawing snows and a nearby river. Eutelsat II F3 12.536GHz vertical worked overtime during this period.

Good to hear from Alan Smith, our Thailand contact, who reports on AsiaSat-2 at 100°E and the new channels now available. RTP-Portugal runs at 3.98GHz and a scrambled Cantonese channel 3.76GHz. An Australian letter advises that a Russian satellite is also co-slotted at 100°E transmitting the Russian 1st programme that may cause interference problems once AsiaSat-2 is fully loaded. Alan is also receiving good signals (C Band) from PAS-4 at 68°E, two Indian channels (Doordarshan and Jain) and posibly CCTV-4 (or CETV-4) Taiwan (or China).

Unusual to hear from Brazil but **Paulo M Raymundo** (Bahia) lives 8 floors up in a shoreside high rise apartment block and still is able to satellite DX using a tracking 870mm dish (made by DH) for Ku band with an SWM 0.8dB noise KU LNB + 18K Drake LNB C Band LNB feeding Echostar LT-530 receivers. Paulo watches

Intelsat K 21°W with many programme/feed sources familiar to UK zappers, in C Band on the 870mm dish he views BrasilSat B1 and watches 16 unscrambled using threshold extension, in addition though invisible on B1 are 12 scrambled digital channels and five scrambled analogue channels. Previously Paulo had a 2 metre C Band dish but removed it from the balcony as it was becoming 'too crowded'!

(pictures by John Locker,

John Locker (Wirral) has now received signals from the recently launched PAS-3R slotted at 43°W (in position 18 days after launch) though as yet only S Band beacons have been monitored. Both John and myself have watched with interest the Russian Express satellite at 11°W that in recent times during early Ramadan has been downlinking Saudi TV at 11.525GHz circular. Ramadan has - as ever - been carried extensively by the Arabic stations, ART on Eutelsat 16°E featured live daily Saudi TV outside broadcasts with both English and Arabic commentaries.

Did anyone watch the later afternoon Ramadan 'programming'? Shots of the temple area showed the evening sky, yet within a matter of a few minutes the sun had set and the sky was completely black, a very rapid sunset which is (I'm told) a feature of those regions near to the Equator? Ramadan continues into February, ending typically mid-month.

Good to see the famous Eurovision logo recently when an ORF-Austrian outside broadcast unit covered Snowboarding at Leinz January 28, this the FIS World Cup. The Eurovision March music was played out and the programme ran with on-site commentary and links, this on Eutelsat II F3 11.638GHz horizontal at lunchtime. It was good once more seeing a traditional outside broadcast programme rather than the usual pictures with commentary fed into a broadcaster for packaging/presentation at a main studio base. TV as it used to be!



A gritty low level uplink signal from a Spanish outside broadcast site on Eutelsat II F2 at 10°E.



The AB-1 programme logo via the Hot Bird 1 at 13°E.



A sparklie free clean Identification signal ex Baghdad - Eutelsat 16°E.




Intelsat K 21°W carried a programme package recently from Haiti.



Intelsat K also carries computer seminars into Europe whilst the event is simulcast across the US on the SBS-6 domsat.



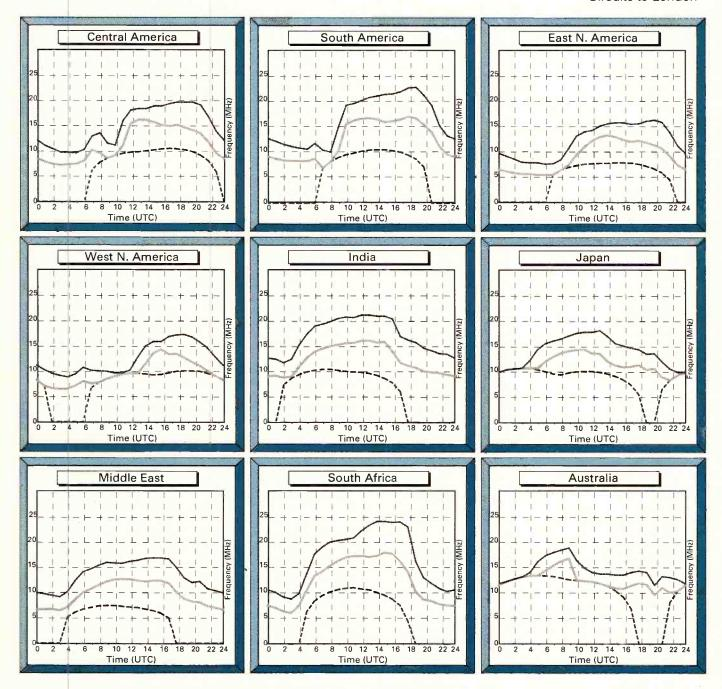
An Orion 1 Atlantic teleport identification slide (37°W).



Another of the varied offerings via Intelsat K.

# Propagation Forecasts April

Circuits to London



How to use the Propagation Charts.

The charts contain three plots. The lower dashed line represents the lowest usable frequency (LUF), or ALF (Absorption Limiting Frequency). The chances of

success below this frequency are very slim.

The middle line indicates the optimum working frequency (OWF) with a 90% probability of success for the particular path and time.

Lastly, the upper dashed line, represents the maximum usable frequency (MUF) a 50%

probability of success for the path and time.

To make use of the charts you must select the chart most closely located to the region containing the station that you wish to hear. By selecting the time chosen for listening on the horizontal axis, the best frequencies for listening can be

determined by the values of the intersections of the plots against frequency.

Good luck and happy listening

# Propagation Extra

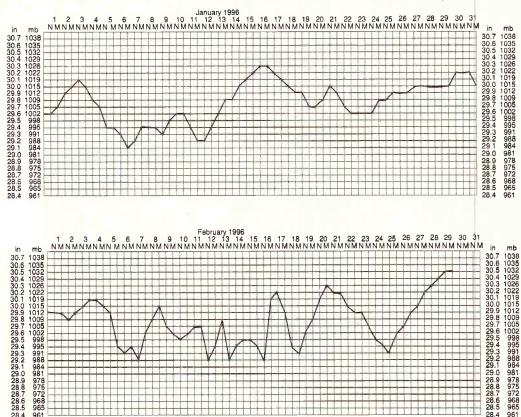
Fig. 1: Barometric pressure chart for December 1995 taken by Ron Ham at Storrington, E. Sussex.

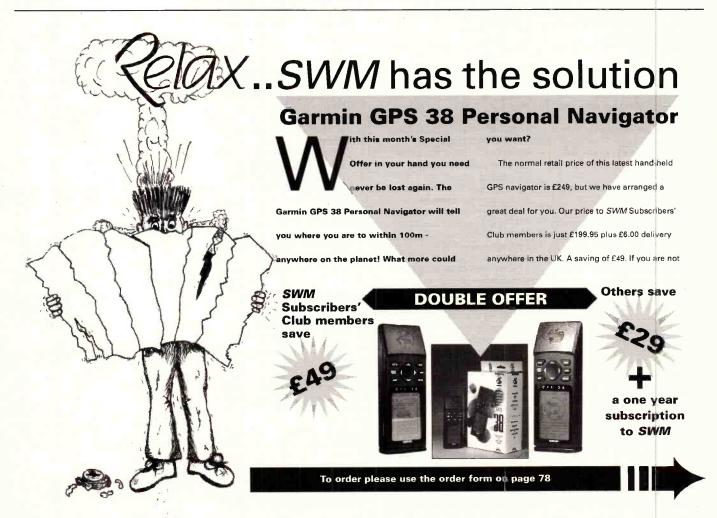
believe that it is still essential that those readers who have an ongoing interest in propagation still have access to the various pieces of information collated by Ron Ham. I have asked Ron to continue to provide his monthly barometric pressure charts in the same format as before. In the meantime I am trying to arrange for a regular supply of sunspot charts and other similar information. If there are any readers who would be prepared to provide such information on a regular basis, please get in touch with me at the Editorial Offices, Broadstone.

Ron has provided two barometric pressure charts for this issue, **Fig. 1** covers the month of January 1995, **Fig. 2** covers February 1996. In future each chart will cover one calendar month.

Fig. 2: Barometric pressure chart for January 1996 taken by Ron Ham at Storrington, E.

Sussex.





# Amateur Bands Round-up Listening to the Amateurs

copy of *Practical Wireless*, arrived a couple of days ago, and an article in it was remarking how much more sensitive a solid-state receiver was than a valved equivalent.

'So what?" İ ask. It was known as far back as the thirties that a receiver could be made more sensitive than could be justified, at least in the range between medium wave and around 20MHz. This was simply because the natural background noise level, due to such things as static, was far higher than the receiver sensitivity. That ignored manmade noise, of course; nowadays, man-made pollution is rampant up to 200MHz or more. An attenuator is more to the point, as any proper s.w.l. knows! Anyway, measured sensitivities haven't changed much since 1930 in the up-to-30MHz region. If you happen to live in a pad where your nearest neighbour is a mile away, your nearest electricity distribution line several miles away and not a thermostat or a computer in the place, maybe the noise picture might be different...and I would be envious!

#### Letters

An interesting point arises in the letter from Karl Drage who lives near Kettering. Karl remarks on how he can pick out DX on 7MHz even though the noise level is above S9. This is where we find that steadily winding down the r.f. gain (and so desensitising the receiver) will at some point cause the noise to drop considerably and leave many previously inaudible signals clearly readable! Karl notes four new countries on Top Band, 16 on 3.7MHz, 13 on 7MHz but alas none on 14MHz, and asks why he hasn't copied me. Apart from the PARC nets on Sundays at 1100 on around 3.795, and Top Band on Tuesdays 1900 around 1.937, most activity is either c.w. or on v.h.f. f.m. on the GB3PW. Mainly, of course, listening rather than operating. As to my own score, I've long since lost count. All current ones have been logged as

A strong silent chap is **Geoff Wallis** from Chippenham; a log but no letter. On 14MHz we find a lone VK7CW, but 7MHz seems to have been given a thorough goingover, to result in 9Y4GR, 3V8BI, VE8RCS, KP4AT, 8P6ER, PT7MBA, HR1CW, 4N7CCP, VK3AMR, ZS6GPW, VP9AN, KP2J, HC2BN, W9LMT, YV7TN, PT7WA, EA8TB,

9L1GG, a questionable YE2IN (could it have been an Indonesian 'special'?), KQ4AV, JAs, 7X4AN, ND6L, AD4AI, HL5OC, TA3D, W3AM, PJ9JT, KP4FU, AL7AN/4S7, 8P6ER, VK3APN, 9S1GP for a possible Zairean special prefix, HP7HOA, 4Z1JS, W2LAI, AP2MC, CO2HT, AC6KD, YV4DTV, HP7FK, KC3UE, KN4AL, HK7/SM5HV, ZB2FK, 4S7CF plus the Europeans. Just goes to show what a new world opens up when you learn to copy Morse well!

After struggling with the amateur bands for years, **Tom Parrotte** in Weston-super-Mare has lashed out on a FRG-100 receiver and at the time of writing had this buckled to around twenty metres of wire from the roof down to the gate. First trials showed 3.5MHz to contains SV1DP, YL1ANO, EI6AH; on 7MHz ZS6AW under a pile-up, and on 14MHz Z31FK, EA9IE, 1B1AD (another of the pirates on north Cyprus), OX5WBY, 4Z4UR and W3AFW in OSO, JA4KFA and a gaggle of Europeans.

#### Two Challenges!

Sixty years ago, Jim Baccus, founded the HAC (Hear All Continents) Company, says Ron Pearce in Bungay, and to commemorate this, Ron has built a modified version of the old HAC one-valve kit, just to show the press-button ops what can be done; the 'lost arts' of soldering, tin-bashing, drilling holes and winding coils. On completion of his replica, Ron had a spin round the dial over Christmas, and on 14MHz snagged 9K2ZD, 5Z4SS, VY2RO, 9H4CM, VO1FB and KV4FZ plus lots and lots of W, K, A, N, VE stations. The next lists will show how the HAC copes on the lower bands. In conclusion, Ron offers a challenge to readers; build yourself a one-valve receiver and report results. To me he adds a second challenge; provide a separate section for those reports. I'm game, given I receive enough input. Over to you, readers!

D. J. Miller lives in Dawlish where he has about 12 metres of wire buckled to his FRG-100 receiver through a balun and antenna tuner. Top Band produced IK4MTK, LA3PU, OH3ES, OZ1AXS, SM5EDX, SP3CB, T77C, UT0MY, 4X4DK and 9A2NY; for 3.5MHz the scalps include A41KD, A92BE, CM8JY, HH7PV, JY4MB, KP4VP, TA3BN, VK2EW, XE8VK, YB5QZ, ZL1IU, 3V8BB, 4X4JP, 9J2FR and

9V1XQ. Up again to 7MHz to find A71BY, DS5NM, FG5HR, FM5DP, HJ4TTF (probably a Colombian 'special'), LU5FAO, VK4FML, YV5IVI, ZP5ALI, 5N0T and 9J2HN. At 18MHz A22CT, PJ8JD, VK6WL ZS6RI and 9G5BG were netted, while on 21MHz we see ZS5XA, 5B4ES and 9G1YR. Next it's time to turn to **Colin** 

Dea in Barnsley, who stuck to the lower frequencies; Top Band produced SU2MT, while on Eighty the crop included A71DX, A92BE, A92FZ, C6AMP, EX0V, EY8AM, EZ6DK, RG5FU, HL7IUA, JX9ZP, J69MV, KG4MN, KP2AD, OD5SB, OY9JD, SU2MT, TA3BN, KB9FIG/AM over Iceland, TK5BF UK8GK, UN9LM, VP2VF, VP5/KV1Y, V21AK, V44NK, W6/7, WP4JTB, YB0CN, ZA7AJ, ZA5B, 3V8BB, 4F2BP (=DU), 4L4KK, 7J6CCU, 9K2MU and 9Y4NW. At 7MHz Colin logged FP4CJ, FS/DJ6YC, JA7IXL/7, TR8XX, UK9AA, ZS6P, 5A1A and 5N9LGP. Once upon a time. Jon Baker in Leatherhead had G1PGH but he let it lapse; this was because of losing interest while studies took their toll. Now, at 27, Jon is seriously thinking about his Morse test. On the listening side, Jon says he will only log a signal after he has heard the operator himself give his callsign - none too easy at times when a DX pile-up is going on and the chap is only giving his own call at infrequent intervals! On a different line, Jon wonders about the ex-USSR countries lying in Asia. UA9 and UA0 and the variants sporting 9 or 0; Azerbaijan was UD is now 4J4K; Georgia was UF is now 4L1; Kyrghzystan was UM is now EX2-6-7-8-0; Tadjikistan was UJ is now EY4-5-6-7-8-9; Turkmenistan was UH, now EZ3-4-5-6-7-8; Kazakhstan was UL, now seems to be UN2. That represents the state of play as I know it; I'm not entirely convinced it's all in tablets of stone!

Sheerness in the Isle of Sheppey is home to E. H. Trowell and his antenna farm. Ted got on Top band around 0600 for PI4CC. TK2C, TF3EJ, OY9JD, ZB2X, K1ZM, K3ANS, OH0MEP and EA6CC. Around the same time 3.5MHz produced KOARS, P40J, W4BQF, EA9PB and 8P9HT. 7MHz was worked over; at 0600 ZL4AU, PR7PO, 3V8AS, then around 1600 JA0KM and 4Z5BZ, and 1900 for VK6VZ, 3DA0NX, JH5FXP, VK2KM, EA9EU, TA4ZM, ZA1AJ. At 2000 Ted noted VU2PAI and VK3MR, at 2100 PY7XC, YA9XL, KP2J, and at 2200 the day was rounded off by

FG5GH and VS6WO. 14MHz was investigated around 1600 to find 9H4AC, W6THN, S79JD, D68SE, WA7DNB, EA9PY, TU/N7BG, FY5YE and W0IAK; around the same time 18MHz yielded CO1CL, N0TM, TR8DF, 6Y5AL, DL1GKO/HI3, DL2GGH/HI3, G3XAQ/6Y5, HK0/DL4MEH and 8P9HT. Finally 21MHz and here operations around noon put a few in the log, like:J28JA, P40W, SU2MT, ZS6NW, TA3D, 9Q5MRC, VP5FOC, PY0FF, 3DA0NX, TA4ZM, 7Z5OO, ZA1AJ; at 1500 LU5GPL, CO8LY, 4M5X, ZW5B, HK0/DL4MEH, VP9NND, EA8/ON5UM, W6XR, TI4SU/HI, ZF2RF and CO2DC. All on c.w.

#### Top Band

Our anonymous contributor popped up again, to ask about Top Band in suburbia. The gear, of course, is no problem; a receiver that covers the band. On the antenna side most of us just do the best we can. Some things we can do to help. First, if we are proposing a system involving a ground connection, bear in mind that 'earth' isn't a spike a couple of feet into the deck, and also that modern waterpipes have a nasty habit of being made from plastics!

Basically, you need either lots of buried radials and/or some quarter-wave above-ground radials. Buried ones, any length but lots of 'em; above-ground ones possibly bent around the property but resonant on the band. As for the part up above, bear in mind that the useful work is done by the high-current portions. Now, this portion is about a quarter-wave say forty metres - back from the far end; so now you know which bit of the wire should be up in the clear. Add whatever is needed to get the thing to your tuner; use the latter to bring to resonance as a system. Always remember that with these 'funny' antenna systems you are trying to reduce the losses. Finally, the 'noises off'; thermostats can usually be suppressed, and most of the line time-base noise seems to be amenable to mains lead.

Fine so far. Now remember that the DX on this band is, in the main, to be found late at night through until morning, implying a path that is all in darkness. Tune everything up in the daytime when it won't upset anyone, then use it at night. The majority of DX is on c.w. of course, around 1.825MHz.

# SSB Utility Listening



A Royal Navy 'Rescue' Sea King helicopter. It is painted grey and red with white lettering.

Photo Graham Tanner

t the end of January 1996, another part of the UK Search and Rescue (SAR) system passed into history. For many years, there has been two Rescue Control Centres (RCCs), one covering the northern half of the British Isles, and another for the southern half. These were at Mount Wise near Plymouth ('Plymouth Rescue'), and at Pitreavie Castle near Edinburgh ('Edinburgh Rescue').

With effect from midday on the 31st January 1996, the northern RCC moved to RAF Kinloss in Morayshire, and the old site was closed down. Some of you may have seen the TV news items regarding the closure (and subsequent 'for sale' signs) of RAF Pitreavie Castle.

The new site at Kinloss also has a new name to go with its new responsibility - Air Rescue Coordination Centre Kinloss (ARCCK), but they will answer on h.f. to the callsign 'Kinloss Rescue'.

To act as a reminder of what the 'Rescue' helicopters look like, on this page is a photograph of a Royal Navy Sea King from RNAS Culdrose; these use the callsigns in the range 'Rescue 190' to '197' when on SAR missions.

#### Twin Receivers

Another few letters have been received giving details of the various methods and equipment available to connect two receivers to a single antenna.

Guy Denman writes enclosing a copy of a price list and advertisement from the Shenzi company in North Yorkshire. They manufacture a 'HF antenna splitter/ combiner'. The advert mentions that their device can be used in either direction - running two receivers from a single antenna, or connecting one receiver to two antennas. Guy says that it is difficult to do a review on a small abs plastics box fitted with SO-239 sockets, but he does add that his unit works extremely well. Guy mentions that he asked for a small modification to the standard unit, so that it can be used with two receivers and two antennas, and says that Shenzi only added a few pounds to the standard price.

In a similar vein, **Caspar Hauser** writes from the
Netherlands about a device
manufactured by RF Systems.

Their 'SP-1 Antenna Splitter' offers more that 30dB of isolation between connected receivers, and the unit covers the range 50kHz to 35MHz. Caspar bought his unit on the continent, but says that he has seen that Lowe are the UK importers of equipment from 'RF Systems', so they should be able to get the SP-1. (We have checked and they are normally ex-stock from Lowe Electronics - KN).

#### CCF

Late last year I mentioned the Combined Cadet Force (CCF), and their 'Winter Wine' contest held in early December. Well, the competition was held on the dates I mentioned in the December issue of *SWM*, although it seemed to have a slow start, and the bad propagation meant that the signals were not too easy to hear.

The results of the contest were announced on Christmas Day at midday on 5.328MHz. On those occasion, this frequency was 'BA'. In fact, the Net Control Stations were chatting about general CCF matters for over 30 minutes.

The 'Winter Wine' contest was

won by station '29C', and one station commented that they had won all three contests in 1995, and maybe should be excluded from contests during 1996. I was only aware of two contests, but a while later one station mentioned their 'Sore Ears' contest to be held at Easter.

If this contest follows the pattern of the other contests, it will run from 15.00 on the Saturday, and finish 24 hours later. The objective is for each CCF station to 'work' as many other CCF stations as possible, on as many CCF frequencies as possible.

Since this issue of *SWM* is due out a few weeks before that date, maybe you can try to log some of the stations in this contest.

On Christmas day, station '88B' sent 'greetings to all listeners, from the snowy north' - if he ever gets to read this, somebody was listening!

#### Magic

The callsign 'Magic' is used by E-3 AWACS aircraft operated by NATO and the RAF. They are heard frequently on h.f., usually working their ground station (DHN66) at Geilenkirchen in Germany. What is not generally known, is that the aircraft use two callsigns - one for the pilots flying the aircraft, and another for the radar operators and other crew in the body of the aircraft. The 'NATO' callsign is used by the flight-crew, and the 'Magic' callsign is the radar operators.

**Brian Heath** reports hearing 'Magic 52' working 'DHN66' on 8.980MHz, requesting a weather forecast for various airfields; the data was transmitted by RTTY a few moments later. Another 'unlisted' frequency used regularly by 'Magic/NATO' aircraft is 6.754MHz. They usually contact station 'J4P', which sometimes answers as 'Magic Command', but they often pass messages in code. They always refer to airfields by their 4-letter ICAO codes (e.g., LGPZ is Preveza in Greece, and ETNG is Geilenkirchen), and they always refer to frequencies by 2letter codes. The most often quoted listing of frequencies and codes is as follows:

Code	Frequency (MHZ)
AA	6.700
AB	11.228
KD	6.760
KF	6.695
NC	3.225
NE	4.542
NF	4.720
NG	4.756
NH	4.758
NI	6.7625
NJ	8.965
NK	11.2705
NL	15.050
NM	17.9965

Brian reports hearing 'Magic 57' working 'Magic Command', requesting that they QSY to 'XE'. Does anyone know which frequency this is?

#### Questions

I have almost run out of readers questions, so now is the time to write-in if you have any burning questions that you want answered concerning h.f. s.s.b. comms.

The questions covered in the past few years have been very wide-ranging, so don't worry if you think that 'your' question is too simple or obscure. If I don't know the answer (which is most likely), one of the readers is bound to know!

Traffic Lo	g (all frequencies in MHz, u.s.b., all times in UTC)
5.3085	(25/12/95, 12.38) Two unknown French stations, C20 and C69, passing messages to each other in slow spoken French.
5.532	(22/12/95, 20.27) Aircraft 'GC' working Czech LDOC in Prague, including counts from 1 to 10 in Czech. This should be Czech Airlines Boeing 737 OK-XGC.
5.652	(2/12/95, 23.51) Niamey ATC (part of the AFI-2 network) working Springbok 235, Speedbird 56 & 57, and Nigerian 807. Also heard were Algiers ATC and N'Djamena ATC.
6.876	(2/1/96, 20.23) an unidentified German aircraft trying unsuccessfully to get a phone-patch through Stockholm LDOC.
	Stockholm requested that they try again later, and offered to call the aircraft back on selcall; the pilot said his selcall was AJ-BR (= Condor Boeing 757 D-ABNH).  (21/196, 20.41) Air Europa flight AE744 working Stockholm
	(2) 1/96, 20.41) Air Europa night AE /44 working Stockholm LDOC with a phone-patch to Italy. An odd frequency for Stockholm to use?
8.924	(14/12/95, 11.30) BWIA901 flight working an unknown LDOC in the Caribbean, passing their e.t.a. to Antigua as 18.05z, and asking for 'todays news headlines'. The ground station said they would get the data and call them back on selcall.
8.933	(4/12/95, 21.59) an unknown flight working Lufthansa LDOC in German, estimating EDDM (Munich) at 23.30. They said that they would call again at 23.00.
8.948	(14/12/95, 02.30) Indian domestic h.f. network, including Bombay and Bhopal ATC's, and aircraft 'VVE' requesting a weather report for Nagpur.
8.970	(14/12/95, 02.18) Kuwait Airlines flight KAC302 calling Kuwaiti Ops, but getting no reply.
9.003	(13/12/95, 22.53) Jordanian flight RJA053 working Amman, reporting that they had 40 tonnes of cargo on board; the rest was in Arabic.
17.977	(24/12/95, 12.24) Safair aircraft ZS-JJA calling Safair Ops in Johannesburg; 'JJA said they were 'on the ground at Las Palmas'. A few minutes earlier I caught the end of a phonepatch between the pilot of another Safair aircraft and his family.
	potent potential prior of another serior and are the mention.

# Airbana

still haven't discovered the routes flown by, and purposes of, the various military helicopters seen over Aylesbury (where Chris, our photographer, lives). There are often Chinooks that possibly originate at Odiham. The other weekend we saw a flight of Lynx east-to-west (prior to the airshow season). Who can tell us more?

One I do know is the new yellow-and-black helicopter jointly operated by Thames Valley, Bedfordshire and Hertfordshire Police. It will perform casualty evacuation as well as law enforcement duties, and is based at Luton. If I see it over Aylesbury, I'll tell you more. They previously had an MBB-105 of the Police Air Service, you can tell this company's fleet by the registrations in the G-PAS series.

## On the Air (and In It, Too!)

Tim Pilling (Ashton-under-Lyne) is one of many who are interested in ACARS data transmission between aircraft and ground. Certainly, 131.725 and 131.525 carry these short, noisy bursts of data but 131.55MHz might also (in some countries). Now, I don't have access to this data myself so I'll have to ask if someone working in this field can answer: do airports have their own identifiers on ACARS? If so, what form do they take?

What is the format of the data (bits, parity, baud rate, etc.)?

I.R. Burkinshaw (Basingstoke) can't find this in any publication. You could write direct to ARINC, 2551 Riva Road, Annapolis, MD 21401, USA, enclosing an international reply coupon - and tell us the result. IRB still uses a Sinclair QL and if he succeeds in writing ACARS software for it, perhaps others would like to obtain a copy? Let me know how you get on. All replies to readers' letters are via this column.

While flying by Caledonian Tristar, Tim had a look at the ACARS 40-column thermal printer on the centre console between the pilots. At that time, the crew did not have the facility to transmit but apparently have since started fuller use of the system. Tim hopes to hear the pilot and controller talking when flying by B.777 as one of the passengers' entertainment

channels is linked to the radio. But, which one? There are probably two v.h.f. and at least one h.f. set! Some earlier aircraft already offer this facility.

Anonymous (postmark Doncaster) saw a report in Newsweek (8/1/96 page 45) about the crash of American flight 965. I, too, was confused about 'releasing airbrakes' but I think they mean 'retracting the spoilers' because the Americans call them 'speed brakes'. The article shows that a navigational mistake is a plausible theory, and there's a clear diagram to back this up. Here's the theory. The aircraft passed abeam (instead of overflying) a radio beacon while descending along a valley between mountains. When trying to correct the error, the aircraft was turned back towards the beacon - the circumference of the turn being enough to bring the B.757 too close to the surrounding high terrain.

#### Receiver Hardware

A tip from Tim about the way scanners work. If you want to cycle through just a few frequencies repeatedly, you could place them in sequence throughout the memories. For example, Memory 1 = Frequency A, Memory 2 = Frequency B. Then you'd start again: Memory 3 = Frequency A, 4 = B, and soon. Some scanners delay when they jump from the highestnumbered memory back to the lowest. Tim's technique reduces the number of times the jump has to be made.

I'm not so sure about making antennas from coat-hanger wire, although it worked for Tim. If the material contains iron (can be attracted to a magnet) then radio-frequencies will be attenuated. Copper is best! How about varnishing some microbore central heating pipe?

#### You Fly

Mrs. B. (Isle of Man) tried to predict the route when a friend of hers visited South Africa. Although slightly too far east, it was a good guess. Her computer simulations helped, but now she hopes to try the real thing; let us know how you get on with the Private Pilot's Licence course in the USA.







In Port Elizabeth, RSA (now also famed for its cricket!) J.B. Chamen enjoyed the International Military Airshow at Waterkloof (10/95), celebrating 75 years of the country's Air Force. Also, one of JBC's neighbours is retired from the Army and has just celebrated 50 years of marriage to a lady who, during the War, was one of Winston Churchill's personal secretaries!

As you can see from the photos, taken by **Christine Mlynek**, I met **Roger Preston**, a reader from Rickmansworth. He proudly showed me his yellow 1944 Piper Cub G-HEWI (various previous identities prior to 1987). Having started life in the US Army, the aircraft is now owned by a consortium at Denham.

Roger recently spent a flying holiday in the French Alps. The 'altiport' was at 5600ft, circuits flown at just 400ft above this! Aircraft was again a Super Cub. Circuits are unconventional, taking off down-slope and landing up-slope (touching down on a short level threshold prior to running uphill). No brakes - skis! Having landed, a full-stop is enforced. The aircraft can't climb away steeply enough to get over the runway's slope!

Roger had difficulty on the radio. Chris and I are just beginning to understand French air-traffic control jargon, holidaying as we do in Brittany. This year I hope to attend the Air Meet at Quiberon, hopefully on one of the first two weekends of August. If any reader will also be there, write to me in advance.

#### Information Sources

Roger announces the continuing meeting programme for the London Society of Air-Britain. Doors open at 1900 on the second Wednesday of most months, at The Victory Club, 63-79 Seymour Street, London, W2 and there is a £4 entrance fee for non-members of the Society. For more details, send a stamped, addressed envelope to Charles Oman, Orchards, Mill Lane, Balcombe, West Sussex, RH17 6NP.

R. Frost (Felixstowe) wants a list of aircraft transiting Stansted, Heathrow, Gatwick... Sorry, not here! This would fill more space than I'm given each month. But, Air-Britain will tell you much of this. They have nationallypublished magazines and there are also local branches (including one at Stansted). You'll find the London Society address in the previous paragraph, so I suggest you start by writing to Charles Oman (enclose a stamped, addressed envelope) and see what he suggests.

In March I suggested that the map of the new COWLY and WELIN sectors (AIC 112/1995) would be clearer than my written description, so readers will be pleased that you can now obtain individual copies of AICs from: Aeronautical Information Services, NATS, Room 163, Control Tower Building, London Heathrow Airport, Hounslow, Middlesex TW6 1JJ. You must provide a stamped, addressed A4 envelope. Most AICs weigh less than 60g.

Also in March, I told you about a list of n.d.b.s from Robert

Connolly GI7IVX (21 Eleastan Park, Kilkeel, Co. Down, N. Ireland, BT34 4DA). Non Directional Beacons of Europe (Arctic to N. Africa) costs £3.50 plus 50p UK postage for the second edition, but a new edition is due and I don't yet know the price.

Thanks, Robert, for the review copy. Now, the introductory text was disappointing so I'll get the whinges out of the way before I cheer you up with the rest of the review. For a widely-available publication, the sub-editing is poor and this even reverses the intended sense in places (e.g. page 3 tells you that the book ..must be used for navigation... when it means must NOT be used for this purpose!). I also think that Robert should put his text through a spell-check program, as he clearly uses some form of software publishing. There's a correction that turns perfectly satisfactory lat/long co-ordinates into a mistake and I'm sorry to see the incorrect format used throughout the rest of the book. You also need three digits for longitude degrees, Robert,

There's a misconception about propagation. Robert talks about the effect of high pressure weather that does indeed enhance v.h.f., etc. wavelengths

but not the frequencies of the beacons in this book. In fact, time of day is the important factor as the absorbing ionospheric D-layer disappears at night, hence enhancing the propagation - but also the interfering signals!

Pleased to see that the 'LW Maritime Radio Beacons' column in this magazine gets a mention. The basic tables look sound, and that's really what you'd buy the book for, It's a shame that lat/long are missed altogether from the aero (but, fortunately, not the marine) beacons. Due to the size of the text, I can't check the tables for accuracy but our recent foray into identifying beacons shows that the book does seem to do its job. Like so many recent references, I recommend keeping this book for its primary purpose the beacon tables, in this case and don't worry about the introductory text. A database of flights to/from the UK is being compiled for IBM compatibles by Len Woolley and you can have the latest copy by sending £1, a formatted 3.5in 720Kb disk and a stamped/addressed envelope to him at 3 Furze Gardens, Morwenstow, Bude, Cornwall, EX23 9SX. Information on the disk includes flight numbers, day/time and some frequencies.

## Frequency and Operational News

The CAA publish some changes in GASIL 1 of 1996. Perth is operating its Approach again on 122.3MHz, limited service. Scampton has officially disappeared, its ATZ and Military ATZ having been withdrawn. Non-directional beacons, now; Glasgow (GLG, 350kHz) and Wick (WIK, 344kHz) have had their power reduced, should be a challenge to the propagation-

AIC

ATZ

CAA

ĞASIL

h.f.

kH<sub>7</sub>

MBB

MHz

NATS

n.d.b.

v.h.f.

ft

spotters amongst you. Stansted's SAN (359kHz) has been withdrawn altogether.

There's a new Royal Flight callsign: Leopard means that the Duke of York is at the controls, as AIC 7/1996 explains.

I haven't had room to answer all your letters, but will keep working on them in forthcoming issues. I've also held back the next 'In the Cockpit' feature. The next three deadlines (for topical

17 and June 14. Replies always appear in this column and it is regretted that no direct correspondence is possible. Genuinely urgent information/enquiries: 0181-958 5113 (before 2130 local please).

information) are April 12, May

### Abbreviations ACARS Aircraft Communic

Aircraft Communications Addressing And Reporting System Aeronautical Information. Circular Aerodrome Traffic Zone Boeing Civil Aviation Authority feet grams General Aviation Safety Information Leaflet high frequency kilohertz Messerschmitt-Bölkow-Blohm megahertz National Air Traffic Service non-directional beacon

very high frequency

# THE AVIATION HOBBY CENTRE

VISITORS CENTRE – MAIN TERMINAL BIRMINGHAM INTERNATIONAL AIRPORT B26 3QJ

Tel: 0121-782 2112 or Fax: 0121-782 6423

Why not come and pay us a visit at our prime site in the Visitors Centre here at Birmingham International Airport (50p Admission Fee is refundable from us) and see the planes at the same time. Or telephone/send your name and address for our FREE latest catalogue full of aviation goodies! Our mail order service is second to none – we despatch the same day order is received if items are in stock. As well as offering good advice, we stock Airband Radios, Scanners, Accessories, Antennas, over 700 Aviation Book Titles! Plus a large selection of Aviation Videos. From Intelligent TV & Video, Avion, Just Planes, Ikon to name a few. We accept Visa, Access, Amex, Diners, Switch, Cheques, Postal Orders and we are open 7 days a week 8am till 7pm. We hope to see or hear from you soon...

🗮 Always available for immediate delivery:-

The Pocket UK VHF/UHF

Airband Frequency Guide...

.....£4.45 post paid

Fully updated and includes 4 letter Airfield Codes and 2 & 3 Letter Airline Codings.

The Airband Jargon Book

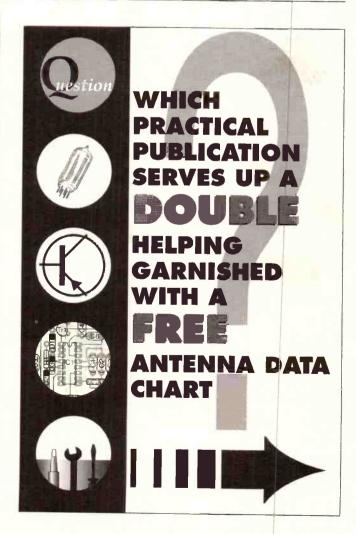
.£6.95 post free

Explains simply though thoroughly, everything you hear on your Airband Radio. Will appeal to everyone interested in aviation from beginner to advanced. You will be amazed at the information gained from just this one book — you'll be hooked!

On The Flightdeck Volume One – Video

....£15.95 post paid

5 varied flights giving nearly 2 hours of aviation video with full ATC chit-chat.



# Scanning

n a previous column I mentioned Mr David Savage and an organisation known as The Federation of Communication Services. Information now to hand reveals the gentleman in question is, in reality, the Chairman of this group. What's more, he is also Managing Director of Astec - a Vodaphone group cellular provider - and a well-known figure in the cellular world. Surprise, surprise! I can now see a motive behind the not very factual and certainly halfknowledgeable attack on scanner owners during the programme aired on BBC Radio 4 sometime back and mentioned in this column.

The type of equipment I think Mr Savage was after is a far more sophisticated piece of kit that makes even an all singin', all dancin' high tech radio scanner look like a baby's 'phone! The cloning scanner is connected to a computer system to obtain the off-air data that allows mobile phones to be cloned. This is a huge business and if Mr Savage had stated that it is this area he was interested in then fair enough However, he did launch a major attack on a group who i minor Wireless Telegraphy Act infringements aside - enjoy their sets and the hobby that it is. Fair enough. Cloning loses people like Astec money on a tremendous basis but this isn't through any fault of the average scanner owner. It's a bit like saying because one dog's bitten, all dogs should be put down. It's positively ludicrous.

However, I would just reiterate that this may well

cause some furore amongst our Lords and Masters - many of whom have an 'outside interest' in the private domain and therefore a vested interest in the debate - so be aware, be careful and stay low profile. I am indebted to **JM S-H** for the background to this issue.

#### Air to Air

Onto other matters! Oxford Ears - who does more monitoring than GCHQ! reports air to air heard on 242.5MHz, in this case Harriers on CAPS and using 'Brown' callsigns. Also, a three ship 'Mallard' formation of Hercules aircraft spotted over the Abingdon area and using Lyneham Approach on 359.5MHz. OE always informs me if anything interesting is in the area but, on this occasion, I was unable to catch the contacts he listed.

Further military news concerns the U-2s out of RAF Fairford - or rather the news that they will no longer be heard as the squadron rotated to France amidst great secrecy during the Christmas and New Year period. All three aircraft are now based on French soil, so this is a loss for those of us in this area who regularly monitored them. Fairford, it seems, will be host to the odd B-52 and the usual annual tattoo - and that's it. Have to look elsewhere for my catches now.

#### Good News

More good news for mil airband monitors. A letter from **Andy Chetwyn** of Derby informs me of a new attempt to

collate information for sharing has just taken off. With the loss of Intercept and Signet, and also Logbook - all journals of the BCAG and Intercept aviation groups - military and civil airband info got sucked into a big black hole. Andy has, with some of those responsible for putting together Logbook, begun a new venture entitled The Monitor for those interested in aviation communications. Having seen the issue I can report that it more than adequately fills in the loss of information and is well produced and informative. There is no membership subscription but and I stress this but - to join you must send in a log book sheet concerned with communications in this area plus a £1 remittance to cover costs and postage. This is an important point that needs to be stressed!

Information can only come from monitors and, by self-perpetuating, the journal could well prove to be a winner. It does need your help, though! If you are serious about airband and want to keep up with what's happening, then get a log and with the all important £1 off to:

#### Andy Chetwyn, 9 Gleadmoss Lane, Oakwood, Derby DE21 2BP.

If you are interested - and who isn't - then support this group and, by doing so, support your interest in the hobby likewise.

More Military news from



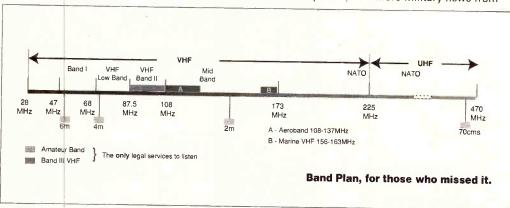
'Anonymous Scotland' now who sent in a TADS list from that area covering Buchan, Lechers, Boulder and Neatishead. However, I cannot publish the TADS list due to official infringements of military communications and can only say that it is comprehensive! Dilemma! How can I get around that one? Possibly by saying that I'll work on it for a future issue! Thanks to 'Anonymous Scotland' for the list and also the other gen regarding ENIGMA and my other passion of numbers stations.

#### Consternation

A frequency heard in Charlbury by Mike Dodds - 379.125MHz via Brize Radar - caused a bit of consternation here as no publication I had listed it. In this case, F-15s were being routed to a training area in Wales. The frequency was also noted by OE and myself, but with RAF aircraft. Perhaps this is a local TADS/STUD? Whatever, it shows up now and again and is usually very interesting. I believe it is a stand-by used when work is being carried out on the main Brize Radar frequency. Anyone else any ideas?

#### Antennas

**David Brigham** - and others - request information regarding the best type of antenna to use



for civ/mil airband monitoring. I use both a 'Scanmaster' base and an Air-33 for my sets here and can honestly say the 33 knocks the other into the proverbial cocked hat. Then again, it should do. The Scanmaster is a broadband antenna designed to perform anywhere between short wave at the lower end and u.h.f. to 1300MHz. The Air-33 is an airband antenna cut for optimum performance on the air bands. It follows that the 33 will be sharper and more tuned than the other. I can recommend this antenna by the way. It's not often that I will put my head on the block for a particular manufacturer but, in this case, I will. Go for it!

#### Help

Can anyone help me and the aforementioned OE on the identification of the two following frequencies that tend to lock in to our VT-225s now and again? They are 277.125 and 262.975MHz and appear to be satellite channels. Both of us have heard what sounds like soft porn on here and

wonder whether neighbours, dishes have anything to do with it. Any help would be appreciated - and no, neither OE or myself spend hours in our shacks trying to filter out the mush for better quality audio!

Craig Guthrie requires more pinpoint info on the following frequencies heard in the Glasgow area. 161.325,161.855,165.350,80.785 .81.075MHz. I have sent Craig a short list, but the IDs are general. Someone specific in Glasgow or surrounds may be able to pinpoint the users with more accuracy. Craig also asks if there are any clubs in the Glasgow/Prestwick/Cumbernau Id areas concerned with aviation radio listeners? All replies to here, please.

#### Internet

News for Tech Heads next. If you are wired to the Internet - and I am not - then the next bit could interest you. There is a page on the 'net concerned with bugging frequencies - yes, you heard that right - and I am indebted

G

to anonymous for the following gen. Apparently and I have a print out before me - this is of US origin. It covers such juicy areas of activity as 'Tactical Bugs' (e.g. 30-500MHz Tactical repeaters ) as Spread spectrum/hopping bugging frequencies (902-928MHz very popular ISM Band A). As Law Enforcement bugging frequencies (37-952MHz). Surveillance Satellites (e.g. 1.7-1.9GHz very active on 1.76 and 1.84GHz'). And so on. Those Tech Heads who would like to know more can point their browsers at:

http://www.tscm.com/bugf req.html and go.

Alternatively, you can E-Mail on **jmatk@tscm.com** Lesser mortals can write to: James M. Atkinson, TSCM.COM, 127 Eastern Avenue 291, Gloucester, MA 01931-8008, USA.

As for me....what can I say but that I'll stick to cheap and cheerful h.f. with all of its whistles and crackles and the magnetic voices of the likes of 'The Lincolnshire Poacher' and her mob!

#### Operating Standards

That about wraps it up for another month! I may get into the Jocal RAE in May if I can find the time - I'm on placement with college when the RAE comes up so it could prove difficult to get to an examination centre and I did want to have a bash - but am having second thoughts due to the childish standards effected by some 144MHz ops in this area and the use of the band as a sort of glorified CB. I can pick up a CB at Tandy for £60, a license from the PO in the village and be able to do the same as the majority of amateur ops in this area do. To think that there is a lobby protesting about lowering of standards as well! Takes all sorts, I suppose! Take care - be good and be aware! Catch you all again next month.

### PHOTAVIA PRESS



THE UK'S MOST COMPREHENSIVE AND UP TO DATE HF / VHF / UHF AVIATION FREQUENCY DIRECTORY

MF / V/HF / U/HF AVIATION FREQUENCY DIRECTORY

ATIS - RADAR - TOMER - VOLIMET - GROUND - APROACH - AR TO AIR - ARS

AREA RADAR - AIR REFUELING - AIR INE OPERATIONS - STUDS - RANGES

SSR SCULAWK CODES - GROUND OPERATIONS - AEROBATIC TEAMS

UX / EUROPEAN CIVIL, AND MULTARY AREA RADAR - AIR DEPINICE RADAR - ETC

ARMANYES SS HAS BEEN COMPLETELY UPDATED WITH OVER 700 NEW OR AMENICED

FREQUENCIES - NEW MAPS - SHOW UK. TRANSMITTER SITES AND FREOUENCIES,

MULTARY TACAN ROUTES, AIR REFUELING AREAS, UK. AREA RADAR SECTORS AND

FREQUENCIES - PLUS - AIR NEFUELING AREAS, UK. AREA RADAR SECTORS AND

FREQUENCIES - PLUS - AIR NEFUELING AREAS, UK. AREA RADAR SECTORS AND

FREQUENCIES - PLUS - AIR NEFUELING AREAS, UK. AREA RADAR SECTORS AND

FREQUENCIES - PLUS - AIR NEFUELING AREAS, UK. AREA RADAR SECTORS AND

FREQUENCIES - PLUS - AIR NEFUELING AREAS, UK. AREA RADAR SECTORS AND

FREQUENCIES - PLUS - AIR NEFUELING AREAS, UK. AREA RADAR SECTORS AND

FRECUENCIES - PLUS - AIR NEFUELING AREAS, UK. AREA RADAR SECTORS AND

FRECUENCIES - PLUS - AIR NEFUELING AREAS, UK. AREA RADAR SECTORS AND

FRECUENCIES - PLUS - AIR NEFUELING AREAS, UK. AREA RADAR SECTORS AND

FRECUENCIES - PLUS - AIR NEFUELING AREAS, UK. AREA RADAR SECTORS AND

TO THE TEXT AIR NEFUELING AREAS, UK. AREA RADAR SECTORS AND

TO THE TEXT AIR NEFUELING AREAS, UK. AREA RADAR SECTORS AND

TO THE TEXT AIR NEFUELING AREAS, UK. AREA RADAR SECTORS AND

TO THE TEXT AIR NEFUELING AREAS, UK. AREA RADAR SECTORS AND

TO THE TEXT AIR NEFUELING AREAS, UK. AREA RADAR SECTORS AND

TO THE TEXT AIR NEFUELING AREAS, UK. AREA RADAR SECTORS AND

TO THE TEXT AIR NEFUELING AREAS, UK. AREA RADAR SECTORS AND

TO THE TEXT AIR NEFUELING AREAS, UK. AREA RADAR SECTORS AND

TO THE TEXT AIR NEFUELING AREAS, UK. AREA RADAR SECTORS AND

TO THE TEXT AIR NEFUELING AIR NEFUELING AREAS, UK. AREA RADAR SECTORS AND

TO THE TEXT AIR NEFUELING AIR N

THE HE SECTION HAS BEEN EXPANDED AND UPDATED, INCLUDING THE ADDITION OF OVER 450 NEW CIVIL AND MULTURY FREQUENCIES. THIS NICLUDES THE NEWAY REALIGNED US MULTURY HE GLOBAL NETWORK AND THE NEW RAF FREQUENCIES.

8 93 IS SUPPLIED OBLY PROMINER, WITH ARE UPDATE SMEET OF THE LATEST FREQUENCY IN PORMATION.

UK PRICE £7 - 95 / EIRE & EEC £8 - 95 / INCLUDING P & P

NEW - NEW - PUBLISHED EARLY DECEMBER 95 - NEW - NEW

#### CALL SIGN 06 C

THE NEW SECOND EDITION OF OUR AMATION CALLSIGN DIRECTORY WITH OVER 1700 ADDITIONS AND CHANGES CALLSIGN 88, IS NOWWIRE SPIRAL BOUND AND HAS BEEN EXPANDED BY OVER 36%. THIS REPRESENTS MORE THAN 40 EXTRA PAGES OF INFORMATION, WHICH THIS YEAR IS NOW PRESENTED IN TWO EXTRA FORMATS.

INFORMATION, WHICH THIS YEAR IS NOW PRESENTED IN TWO ENTRY FORMATS.

THE MILITARY SECTION CONTIANS WELL OVER 5000 TACTICAL, CALLSIGNS, INFORMATION INCLUDES, CALLSIGN AIRCRAFT TYPE, AIRARM, CODE, LINIT OR SOLUDION, BASE, PLUS GENERAL REMARKS, THE MILITARY SECTION IS INCOVINITED FOR THE PRIETTIME IN BOTH CALLINGIN DUER AID ALIDO WITH SOLUDION ORDER.

THE CIVIL SECTION LISTS ALPHABETICALLY, OVER 2000 CALLSIGNS IN CURRENT USE WITH ARRINES AND OTHER OPERATORS FROM OVER 90 COUNTRIES. THE INFORMATION INCLUDES, CALLSIGN -3 LETTER ATC PRETIX - AIRLINE / OPERATOR AND COUNTRY OF ORIGIN, THIS INFORMATION IS GOWALISO LISTED BY ATC 3 LETTER PREPAY.



## AIRWAVES FUROPE

PUBLISHED SEPTEMBER SS, OUR LATEST ARBAND DIRECTORY IS PRINTED IN A SIMILAR FORMAT TO AIRAVAVES SS AND BY POPULAR REQUEST IS WIRE SARAL BOOMD, AIRAWYES EUROPE LISTS OVER 1900 PAT / LIAP CTVL, AND MULTARY ANATION PREQUENCIES FROM 38 COUNTRIES AND THAIR DEPENDENCIES IN EAST AND WEST EUROPE.

ALBANIA - AUSTRIA - BELGIUM - BELORUSSIA - BOSNIA - BULGARIA - CROATIA - CYPRUS CZECH REPUBLIC - DENIMARK - ESTONIA - RINLAND - FRANCE - GERMANY - GREECE HUNGARY - ICELAND - ITALY - LATVIA - LITHUANIA - LUXEMBOURG - MALTA - MOLDOVA NETHERLANDS - NORWAY - POLAND - PORTUGAL - ROMANIA - RUSSIAN FEDERATION SLOVANIA - SLOVENIA SPAIN - SWEDEN - SWITZERLAND - TURKEY - UKRAINE - YUGOSLAVIA (PLUS THE CIVIL AND MILITARY AREA RADAR FREQUENCIES OF THE UK )

UK PRICE £9 - 50 / EIRE & EEC £10 - 50 / INCLUDING P & P CHEQUES / EUROCHEQUES / POSTAL ORDERS / PAYABLE TO PHOTAVIA PRESS SORRY NO CREDIT CARDS

21 DOWNLANDS - PULBOROUGH - WEST SUSSEX - RH20 2DQ - UK TEL : 01798 - 872100 Email : airwaves@photav.demon.co.uk

# Wifeless

## FREE! ANTENNA DATA CHART TWO REVIEWS:

- ▼ The Alinco DJ-190 hand-held transceiver
- The Kenwood professional TRC-80 h.f. transceiver

#### **TWO COMPETITIONS**

- Win an Icom IC-706 donated by Martin Lynch
- Win an ADI AR-146 donated by Waters & Stanton Electronics

#### TWO PROJECTS:

- Mobile Control Box
- A Low-Cost Bi-Directional Wattmeter

#### CAN YOU AFFORD TO MISS IT? -ON SALE 11 APRIL 1996 -PLACE YOUR ORDER TODAY!

Plus all your regular monthly favourites!

NOVICE NATTER ☆ CLUB SPOTLIGHT

☆ ANTENNA WORKSHOP ☆ BITS &

BYTES ☆ VALVE & VINTAGE ☆

REGULAR REPORTS ON ALL BANDS ☆

NEWS & FEATURES ☆ COMPETITIONS

AND

LOTS MORE.....

# - THE VITAL COMPONENT





DATONG West Park
Leeds LS16 6QE ELECTRONICS LIMITED Tel: 0113 274 4822

Clayton Wood Close Fax: 0113 274 2872

# For products you can rely upon to give amazing results

For information on Active Antennas. RF Amplifiers. Converters, Audio Filters, the Morse Tutor and Speech **Processors** send or telephone for a free catalogue and selective data sheets as required.

All our products are designed and made in Britain. Orders can be despatched within 48 hours subject to availability.





— VISA AND ACCESS WELCOME





#### THE 1996 SUPER FREQUENCY LIST ON CD-ROM

now includes all inter-national broadcasting stations!

 8,400 entries with latest schedules of all worldwide broadcasters on short- 8,400 entries with latest schedules of all worldwide broadcasters on short-wave, compiled by top expert Michiel Schaay from the Netherlands \* 14,500 special SW frequencies from our inter-national bestseller 1995 Utility Radio Guide (see below) \* 1,000 abbrevia-tions \* 12,800 formerly active SW frequencies \* All on one CD-ROM for PCs with Windows\*\*. You can search for specific frequencies, countries, sta-tions, languages, call signs, and times tions, languages, call signs, and times, and browse through all that data in milliseconds. It can't get faster than this!



£ 29 or DM 60 (including airmail)

#### 1996 GUIDE TO UTILITY RADIO STATIONS

1996 GUIDE TO UTILITY RADIO STATIONS



The international reference book for the really fascinating radio services on SW: aero, diplo, maritime, meteo, military, police, press, and telecom. The conflicts on the Balkan and in Africa and Asia are perfectly covered. 14,500 up-to-date frequencies from 0 to 30 MHz are listed, including the very latest frequencies used now during the sunspot minimum. We are the world leader in advanced teleprinter systems monitoring and decoding! This unique reference book lists just everything: abbreviations, addresses, call signs, codes, explanations, frequency band plans, meteofax and NAVTEX and press schedules, modulation types, all Q and Z codes, and much more. Thus, it is the ideal companion to the 1996 Passport to World Band Radio for the "special" stations on SW!

includes latest Red Cross and UNO frequencies!

604 pages • £ 38 or DM 80 (including airmail)

Save with our package deals: Utility + CD-ROM = £ 57; 2,500 pages total information package with above + Weatherfax + Air/Meteo + Teletype Guides + Supplements + Passport to World Band Radio = £ 149. Double CD Recording of Modulation Types = £ 48 (cassette £ 29). Payment can be made by cheque or credit card - we accept American Express, Eurocard, Mastercard and Visa. Dealer discount rates on request. We have published our international radio books for 26 years. Please ask for our free catalogue with recommendations from all over the world! ⊖

Klingenfuss Publications

Hagenloher Str. 14 • D-72070 Tuebingen • Germany Fax 0049 7071 600849 • Phone 0049 7071 62830

## LAKE ELECTRONICS

#### CT400 ANTENNA COUPLING TRANSFORMER

The CT400 is a broadband transformer, providing inductive - i.e. magnetic - coupling between a long-wire antenna and a low impedance feeder. It works on all the HF bands with wire antennas of virtually any length and is suitable for reception of all modes.

Entirely weather-proof, the CT400 can be easily fitted into any convenient enclosure of your choice. Full instructions and suggested mounting arrangements are, of course, included. Price? A mere £6.75 for one or £13.00 for two. Please add £1.00 P&P.

#### **TU3 ANTENNA TUNING UNIT**

Designed expressly for the keen SWL, using a long wire antenna, the TU3 features a "mode switching" arrangement which makes it one of the most versatile ATU's on the market. Professional in appearance and performance, available ready to use or in kit form, the TU3 must be a first choice in tuners! £54.00 complete or £44.00 for a full kit containing ALL components AND hardware. P&P £4.00.



#### "CARLTON" 3 BAND RECEIVER

A Direct conversion Receiver covering the three most popular HF Amateur Bands, – 80m, 40m and 20m, the "carlton" receives USB, LSB and CW. Sensitive and selective, this easy-to-build little receiver will give you many fascinating hours of listening to stations from all over the world. It comes to you as a complete kit with no hidden extras to buy. ALL components, ALL the hardware, FULL instructions - all

supplied! All you will need to provide will be a small soldering iron, a few basic hand tools, a pair of headphones (or a small 'speaker), a battery and, of course, few enjoyable hours of your time. £69.50 plus £4.00 postage.



7 MIDDLETON CLOSE, NUTHALL, NOTTINGHAM NG 16 1BX

TEL: 0115-938 2509 (CALLERS BY APPOINTMENT ONLY)



#### SHORT WAVE MAGAZINE

Printed circuit boards for SWM constructional projects are available from the SWM PCB Service. The boards are made in 1.5mm glass-fibre and are fully tinned and drilled. For a list of boards see May '95 issue of Short Wave Magazine (p.48).

Orders and remittances should be sent to: Badger Boards, 80 Clarence Road, Erdington, Birmingham B23 6AR. Tel: 021-384 2473, marking your envelope SWM PCB Service. Cheques should be crossed and made payable to Badger Boards. When ordering please state the Article Title as well as the Board Number. Please print your name and address clearly in block capitals and do not enclose any other correspondence with your order.

> Please allow 28 days for delivery. Only the P.C.B.s listed are available.

BADGER BOARDS, 80 CLARENCE ROAD. **ERDINGTON, BIRMINGHAM B23 6AR** Telephone (0121) 384 2473



or people reading this column for the first time, it reflects events in the WXSAT world. Listening to the 137MHz band (see frequency list at end), we monitor American (NOAA) and Russian/CIS (METEOR) craft. It is welcome to see the enormous interest in WXSATs, the Shuttle and satellites in general, as reflected in my postbag. Doors continue to open ever wider into the world of the CIS WXSATs, as Russian scientists make available to the global community, data on the operations of their WXSATs. This edition of 'Info' includes more details about the OKEAN and SICH oceanographic satellites, as well as letters of general interest. For those unable to connect to the CIS GOMS satellite homepage address on the Internet, given last month, the correct address is:

#### Current WXSATs

m (not html).

The CIS satellite METEOR 2-21 was switched on for only a few weeks from February 1, while METEOR 3-5, which performs rather better, went through its own period of low solar illumination. The latter was re-activated on February 21. Satellites NOAAs-12 and 14 continued nominal operations on 137,50 and 137,62MHz respectively. OKEAN-4 and SICH-1 continue transmissions on 137.40MHz, following a schedule now available via this column - see later.

http://smis.iki.rssi.ru/goms\_2.ht

#### Satellite Instrument Status on the NOAAs

Although only NOAAs-12 and 14 are transmitting a.p.t., some of the other satellites in the group remain active. Here is the latest summary of the status of the constellation:

NOAA-9 was launched on 12 December 1984 and some of its instrumentation is still functioning the HIRS, SSU, DCS, and SARR - a previous edition gave further details of these instruments. Officially it is in semi-standby; consequently, we can sometimes receive TIP (Telemetry Information Processor) data from its 137.77MHz

NOAA-10 was launched on 17 September 1987; several of its systems continue to function, but there is no a.p.t. available, and I have not heard its beacon for some time. It is in standby mode.

NOAA-11 was launched on 24 September 1988 and, like NOAA-



10, its AVHRR is non-operational. It is also in standby mode; some subsystems function properly and the Control Centre takes one pass per week to check its health.

NOAA-12 was launched on 14 May 1991 and operates normally, providing us with a.p.t. (images) on 137.50MHz. Some on-board systems exhibit problems occasionally.

NOAA-14 is the most recently launched polar WXSAT, which celebrated its first birthday on 30 December 1995. Most of its systems operate normally.

#### NOAA-K Readiness

The next NOAA WXSAT in the series - NOAA-K - continues to be tested and modified. The flightworthiness of the stainless steel propulsion system fittings currently on NOAA-K has not yet been fully resolved, NASA Flight Safety has insisted on an additional test on at least one fitting from the same lot of material as used on NOAA-K. Flight Safety is concerned about the possibility of a catastrophic failure of these possibly suspect fittings. The impact of needing to change-out the system (again), now, would mean a delay of many months. My thanks to NÓAA for providing this update.

#### **OKEAN & SICH Secrets** Revealed!

Perhaps as a sign of the improving flow of information coming out of the Commonwealth of Independent States, much detailed information about the oceanographic satellites of the OKEAN and SICH series has been provided by Alex Ivanov via the Internet. As well as a detailed description of the satellites' onboard equipment, he now provides a weekly transmission schedule, as intimated in last month's column - see later.

I am grateful for the opportunity to publish more details about the craft, kindly provided by Alex, who works partly with RPA (Research and Production Association) PLANETA, a state institution responsible for planning the work of Russian weather and environmental satellites, processing and distribution of the satellites data - something like NOAA/NESDIS (the American equivalent). Alex is also involved with RD Center SCAN, basically a private firm producing a.p.t., h.r.p.t. and WEFAX ground stations.

In the last two years SCAN



and software for PLANETA, including a demodulator and digital terminal for an OKEAN f.m. receiver (operating at 465MHz). Alex participated in the work, and is involved in the primary data processing. Like me and a number of other people. Alex subscribes to the Internet's WXSAT mailing list, and was inspired to send his

information because of the recent discussions about OKEAN and SICH. PLANETA's departmental heads plan to put current information about accessible satellites like OKEAN, METEOR and GOMS on the net.

OKEAN and SICH are sister ships differing only with a flag on the hull (OKEAN - Russian, SICH -Ukranian). They carry the following sensors:

MSUM - a 4-channel (Multi-Spectral) scanning radiometer operating in portions of the 0.5 to 1.0 micron band. Resolution at 650km altitude is 1.0km, at the ground below the satellite. MSUM images are reduced in cross-track resolution to 1.5km for transmission on 137MHz.

SLR - an X-band, Side-Looking Radar, with carrier frequency of 9.52GHz, and physical spatial resolution - 1.3km (cross-track), and 2.5km (along-track), with swath width - 450km.

RM08 - a Microwave Radiometer operating at 36.5 -36.8GHz with physical spatial resolution - 25 to 25km, and swath width - 550 km.

#### Two Frequencies for Data

Satellite data can be transmitted in two formats:

- a.p.t.-like AM/FM, 240l.p.m., 137.40MHz (so-called metre-band, MB),


f.m. 465MHz (decimetre-band, DMB).

About a dozen modes (combinations of the sensors) are possible for each of the formats. Naturally, DMB carries more data. On 137 MHz, one of MSUM channels, or SLR, or RM, or any pair of them, or maximum - one of MSUM with SLR and RM, can be dropped down. In the latter case SLR and RM images are overlaid on the part of MSUM image. This is

generation.



Peter Bartlett's Shuttle Retransmissions QSL 'certificate' from WA3NAN.



NOAA 14 HRPT - Ch2 - Visible light, taken on 18 August 1995. Peter Schoen.



NOAA picture from Antonio Frattesi of Roma (Italy).



NOAA image taken on 19 April 1995, showing Britain under almost clear skies. George Newport.

#### Weather Satellite Book

By the time this column appears, I anticipate the publication of my first book - Satellite Projects Handbook - should have just occurred. Although mainly about WXSATs, it includes material about other satellites as well. The flood of new information on CIS satellites and the next generation of NOAA WXSATs, together with information on GOMS meant that two or three late modifications were made to incorporate the latest released data.

the effect that people monitoring OKEAN/SICH transmissions see when changes occur in the picture content.

#### OKEAN/SICH Transmission Schedules

A schedule for OKEAN transmissions is created in PLANETA, and for SICH - in Ukranian PLANETA's counterpart (ORBITA). Alex converts this to the transmission schedule that he now issues weekly. Typically, the latest one (February 22) includes those passes utilising 'live' data, and those when a playback of previously recorded data is planned. The format of the transmission to be expected is given; that is, what combination of radar, microwave or visible-light data, is scheduled for transmission.

This list is of great interest to many WXSAT monitors so I have been considering the best way for me to make it available for *SWM* readers. I shall produce a copy of the weekly list, containing not only the schedule but also a summary of the systems producing the various image components. This can be obtained by sending an s.a.e. plus one extra stamp (or 20p coin). Few readers are likely to want every week's schedule so I shall wait to see what the response is.

Short transmission intervals are due to system design features. He quotes: 'MSUS permanent operation time must not exceed 30 minutes, with the following pause not less than 70 minutes. SLR permanent operation time must not exceed 15 minutes, with the following pause not less than 30 minutes....' and so on.

# Applications for OKEAN/SICH Data

The satellites were designed for internal use in the USSR meteorological service (ice cover in polar regions being the main scope). Any Russian organisation may order a transmission and/or processed data via a certain bureaucratic procedure. PLANETA deputy director Dr. Zhupanov said that there were few transmissions over North America in a framework of demonstrative joint projects in the past and something like that may happen in the future - it will depend on NESDIS initiatives.

Except for OKEAN and METEOR there are no Russian satellites working on 137 or 1700MHz now. GOMS is being prepared now to transmit its own WEFAX and re-transmit that from METEOSAT. Some tests were made a couple of weeks ago.

My thanks to Alex for this valuable

information - a copy of this article is being forwarded to him. Much of the above forms extracts from his e-mails. Minor changes were made by me to reflect language translation.

#### Letters

Steve Reed G7DZX has returned to satellite reception after a gap of some years. He tells me that he set up a system back in 1969 while at school. That system was based on a Wireless World article, in which a modified v.h.f. receiver was used to feed a circuit that was coupled to an oscilloscope. By modulating the brightness level of the beam, a picture was slowly built up on the screen. In 1969 I was doing exactly the same thing, with colleagues at the Radio and Space Research Station in Slough! I did the v.h.f. mods and my colleague set up the antenna and oscilloscope. The real problem was knowing when the satellites were coming over. We had access to a mainframe computer, but no suitable predictions software was to hand for an ICL 1904! Ah - those were the days, Steven.

As a newcomer to the hobby of WXSAT monitoring Peter Best of Bognor Regis, like others in this position, has experienced the problem of updating Kepler elements for those satellites that he monitors. When joining my Kepler listings groups (see end) he asked about the variation between twoline elements and conventional Kepler listings. In fact, the lists contain the same data but in different formats. NASA's two-line elements consist of sequences of numbers that are the normal parameters - epoch, orbit, inclination, etc. - positioned in two separate lines. My printouts are obtained from a large file containing elements for over 4000 satellites, in two-line format, I obtained a program that strips out selections of these satellites, formats the numbers, then prints out the WXSAT group with the full parameter details for easy interpretation.

Robert Wyeth of Swanley is a retired Communications Officer studying for the RAE exams. He monitors WXSAT images via his h.f. receiver, from a network, apparently operated by Brian G3GSI, using 3.780MHz. Robert uses a Yaesu FRG-100 h.f. receiver fed by a long wire and noise blanker, and decoded on his 486SX using JVFAX. I understand that this

h.f. network is used for WXSAT image dissemination.
Shuttle Monitoring

Peter Bartlett of Pinner became interested in listening to satellite communications during Helen Sharman's mission on MIR, the manned Russian space station. He recorded most of her transmissions by using his Kenwood 5000 receiver and external 2m vertical antenna, tuned to 145.550MHz, fed by a 20m longwire and a.t.u. Tracking of MIR was done using an earlier version of PCTrack. Since then, Peter has monitored Shuttle retransmissions from WA3NAN, using mostly 14.295 and 21.395MHz, according to propagation conditions.

Peter kindly enclosed his QSL cards, one being a special certificate for monitoring the Tenth Anniversary Transmission Event from WA3NAN. Peter's latest venture involves monitoring MIR on 145.550MHz, using the packet receiving software PKTMON12. He has also heard the licensed cosmonauts speaking on the amateur radio frequency 145.550MHz, in English. I understand from Peter's information that QSL cards acknowledging WA3NAN monitoring can be obtained from the QSL manager at WA3NAN at Box 86, Greenbelt, Maryland, USA 20770.

The entire manifest schedule to 2003, together with the frequencies used for both direct and re-transmissions of Shuttle audio and telemetry is available as a 'Shuttle Pack'. A section about obtaining passes to watch launches is included amongst the eight sides of A4. Please enclose 50p and an s.a.e.

Peter Schoen sent several prints obtained from his setup in Germany. Peter has both a.p.t. and h.r.p.t. equipment and sent images of each type, from which I have included Fig. 3, a NOAA-14 high resolution image from channel 2 (visible-light), obtained last August. Detail is crisp and the ground shadows of individual clouds can be seen, amongst other features.

Antonio Frattesi of Roma (Italy) sent two images on disk, one from a METEOR, the other a NOAA picture - see Fig. 4. Antonio uses a 486 PC running a program called Fontana, to produce his pictures. His antennas include a quarterwave ground plane for 144MHz. Antonio also monitors METEOSAT.

George Newport of
Canterbury sent a set of very high
quality prints from his a.p.t.
station. Each print is quite
immaculate and has been
laminated as well. Spoilt
for choice, I selected Fig.
5, a NOAA image from
last April, showing Britain
under almost clear skies,
with shower clouds over
much of the northern
Atlantic.

Finally, I received a request from a student

#### **Next Month**

A special, illustrated feature on Russia's own weather satellite monitoring system is planned for next month's 'Info'.

attending Cork Regional Technical College and asking for addresses where information on Remote Earth Imaging could be obtained for use in course-work. There are several professional organisations involved in this field, so it is a case of contacting one and finding further relevant information. The Meteorological Office would probably be a good starting place; write to: The Met. Office, Data Licensing, Room 706, London Road, BRACKNELL, Berks RG12 2SZ.

Please remember to enclose an s.a.e. when sending me enquiries. I will donate the time, but I cannot afford the cost.

# STS-Plus New Version 9607

For those using the satellite tracking program STS-Plus, the new version has just been released and I have copies available; please enclose 50p and an s.a.e. together with your disk. This program is widely used by the American space industry, and does almost everything that one can imagine. Very attractive display options.

## Kepler Elements - MIR and Shuttle

Different options are available:

1: For a print-out of the latest WXSAT elements, the Shuttle and MIR, send an s.a.e. and 20p coin or separate, extra stamp. Transmission frequencies are given when operating. This data originates from NASA and is totally up-to-date.

2: I also send monthly Kepler print-outs to many people. To join the list please send a 'subscription' of £1 (plus four self-addressed, stamped envelopes) for four editions.

3: You can have a computer disk file containing recent elements for the WXSATs, and a large ASCII file holding elements for thousands of satellites. A print-out is included, identifying NASA catalogue numbers, ideal for automatic updating of your tracking software. Please enclose £1 with your PC-formatted disk and stamped envelope.

#### Frequencies

NOAA 14 a.p.t. on 137.62MHz; NOAA 12 a.p.t. on 137.50MHz; NOAA beacons on 136.77 and 137.77MHz; METEOR 3-5 uses 137.85MHz; OKEAN-4 and SICH-1 use 137.40MHz for scheduled transmissions and METEOSAT WEFAX is on 1691 and 1694.5MHz.

Timestep

PROsat II is used by most leading Weather Satellite enthusiasts. They have come to rely on the vastly superior features of PROsat II. Features such as 1,000 frame full screen full colour animate, 3D, direct temperature readout, latitude-longitude overlays and country outlines from NOAA, and Windows export make Timestep products preferred by most serious users. All satellites are catered for including the awkward Japanese GMS and the very infrequent Soviet Okean series. All current SVGA cards are supported. NOAA images contain full resolution visible and infrared data in a stunning 2.4Mb file!

If you really are serious about Weather Satellites, phone or write us now for a colour catalogue and find out why the world's experts including Arthur C. Clarke use and recommend our equipment.

Timestep



PO Box 2001 Newmarket CB8 8QA Tel: 01440 820040 Fax: 01440 820281

Advanced Weather Satellite users will by now have read about our new TRACK II prediction software. Full screen colour graphics and 6 simultaneous satellites are just some of the amazing features. For the ultimate in detail we offer HRPT digital systems with five 1.1km ground sensors, towns and rivers are clearly visible. For everyday use we also have the PDUS digital Meteosat system that takes 2.5km data every 30 minutes. Timestep PDUS colour animate is used several times a day by Anglia Television because of its very high resolution combined with spectacular colour. Forecasters will appreciate temperature calibrated 30 minute interval images.

A full range of separate Antennas, Preamplifiers, Cables, Receivers and accessories are held in stock.

**England** 

#### NEW! SCANCAT GOLD IMPROVED SINCE 1989, THE RECOGNIZED LEADER IN COMPUTER CONTROL

Once you use SCANCAT with YOUR radio, you'll NEVER use your radio again WITHOUT SCANCAT!

SCANCAT supports most radios by:

AOR, DRAKE, KENWOOD, ICOM, YAESU and JRC (NRD)



Plus PRO-2005,6 & 2035/OS456, Lowe HF-150, and Watkins-Johnson HF-1000

#### **SCANCAT 6.0 FEATURES**

- Search between any 2 frequencies.
- · Search by ANY increment.
- · Create Disk files.
- · Import from most text formats to a working SCANCAT file.
- · Log found frequencies to files while scanning.
- Scan Disk Files Frequencies
- · Spectrum Analysis to Screen OR Printer.

#### SCANCAT - GOLD FEATURES

- Link up to 15 frequency disk files.
- D-BASE IMPORT w/DUPLICATE filters. Scan HF & VHF Icom's simultaneously.
- PRINT to ANY printer, or Disk File.
- Automatic BIRDIE LOCKOUT.
- · Link up to 15 search banks.
- IMPORT virtually any database.
   Search by CTCSS & DCS TONES with
- PRO2005,6/2035 (& ICOM/DC440).
- · MULTIPLE search filters

#### PLUS - POWERFUL COMMERCIAL FEATURES SUCH AS:

- Demographic search for frequency co-ordination and 2-way Usage Analysis
   Detailed logging to ASCII type files with DATE, TIME, Sig Str, Air Time.
- UNLIMITED file sizes with our exclusive SCANCAT filing method.
- · Exclusive "MACRO" control by frequency of Dwell, Hang, Resume.
- · Sig. Treshhold and even 6 separate programmable, audible alarms.
- Command line options for TIMED ON/OFF (Unattended) logging/searches.
- \*\* SCANCAT is not copy protected use on as many computers as you need \*\* Plus, the included SCANPORT allows you to convert your favorite BBS. D Base or text files to a running SCANCAT file: 100+ page manual included. Requires a 640K MS-DOS computer.

W/KS-232C Serial port-hard disk recommended. Manc	ifacturer's interface not included.
SCANCAT GOLD £89.00 SCANCAT 6.0 £49.00 SOUELCH DETECT CABLES £19.00	OPTOScan 456 kit

#### COMPUTER AIDED TECHNOLOGIES P.O. Box 18285, Shreveport, LA 71138 Phone. 318-636 1234 (24 hrs) or FAX 318-686 0449(24 hours)

Also Available in the UK from your favourite dealer inc, LOWE ELECTRONICS & JAVIATION



# **SERVICE MANUALS** & TECHNICAL **BOOKS**

Available for most equipment, any make, age or model. Return the coupon for your free catalogue

#### **Mauritron Technical** Services (SWM)

8 Cherry Tree Road, Chinnor, Oxon OX9 4QY. Tel: 01844 351694 Fax: 01844 352554

Please forward your latest catalogue for which I enclose 2 x 1st class stamps or £3.50 for the complete service manuals index on PC disc plus catalogue.

NAME
ADDRESS
POSTCODE

Photocopy this coupon if you do not wish to cut the magazine

# Decode

# All the Data Modes

Please note that I now have a new Internet E-mail address. As you can see I've signed-up with Pipex to provide my service. The decision was based on their very good network reliability over the past year (Pipex provided the network for the BBC club) combined with a good deal for ex-BBC Networking Club members. Another attraction was the offer the keep my old E-mail address active until November '96 - so I shouldn't lose any messages.

#### High-Low Tones

Just recently I've had a number of letters asking what is meant by high tones and low tones when dealing with data decoders. The letters reminded me that this is an important topic that I've not covered for quite some time. So what's it all about? You will all, no doubt, be aware that to receive the data modes the transmission is first converted into an audio signal by the receiver.

Now most h.f. utility transmissions use either frequency shift keying or frequency modulation. Both systems are very similar for our purposes and mean that the transmitter changes frequency in line with the data it's transmitting. In the case of a RTTY press broadcast, the transmitter would alternate between two frequencies spaced just 400Hz apart. At the receiver, use of the s.s.b. mode would demodulate the signal as a pair of audio tones still spaced just 400Hz apart. The actual frequency of the tones will vary as you tune the receiver across the signal, depending on whether you start above or below, the tones will probably first be audible at around 300-400Hz and rise in frequency until they disappear at around 2.5-3.0kHz. If you want to try it, just set your receiver to s.s.b. and tune to 4.489MHz you should hear the Bracknell Met 75 baud RTTY transmission.

When it comes to connecting your decoder you will find it needs to see specific tones from the receiver and can't usually handle a very wide spread. This is why most decoders have some form of tuning indicator. This is to ensure the correct tones are presented to the decoder which,

in turn, can only be done with the correct receiver tuning. To help receiver and decoder designers make equipment that will work together successfully, some form of standard is required. Just to keep life interesting, there are two such standards for the decoding tones! In the UK and most of Europe it is common to use what have become known as low tones whilst the Americans and Japanese favour high tones. The exact tones used depends on the required shift but for the common 170Hz shift the respective tones are 1275 and 1445Hz for low tones and 2125 and 2295Hz for high tones.

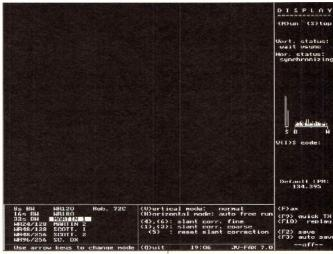
So why make a fuss? My personal preference is to use low tones simply because they sit more comfortably within the audio filtering of most communications receivers - they're kinder on the ears too! The low tones also gives plenty of scope for making good use of any built-in filtering options such as pass-band tuning or the narrow 2.1kHz filters that are available for s.s.b. on some receivers.

#### IRM Medical Rome

A few months ago I asked if anyone could explain the role played by the Rome Medical station IRM. Peter from Crewe sent me an E-mail explaining that the IRM is part of a network of services that are available to mariners. Their main role is to provide medical advice and support to ships at sea. A typical example would be where a crew member is taken ill and the ships master has to take emergency action. IRM would help him decide what to do and guide him through 'till the patient could be brought ashore. This is a clearly a vital role - thanks Peter.

#### SSTV Introduction

Although SSTV is essentially an amateur radio mode, so many listeners' have written asking how to receive SSTV, that it warrants some column space. One of the main reasons for the increased interest is the popularity of decoding systems such as JVFAX that include a good range of SSTV facilities. To make sure I cover most of the key points, I used a particularly



Sample JVFAX SSTV receive screen

comprehensive letter and series of questions from **John Meakin** of North Allerton Before I go roaring into the technicalities, let's have a look at the origins.

The early amateur work on sending TV images over the h.f. bands occurred back in 1958. As with most new systems, it was the availability of appropriate technology that spurred the development. For SSTV, the problem was to find a way to send a picture that would normally need several megahertz of bandwidth in the 3kHz or so available on h.f. The early solution centred around the use of long persistence radar display units. With these displays, a dot will remain on the screen for several seconds after the signal has been removed. By using this feature, it became possible to send enough information to create a 120 line picture using the limited bandwidth in just 8 seconds. The long persistence of the display tube meant that the image from the first line was still visible as the final line was sent -8 seconds later. Having just managed to receive a picture, it promptly disappeared as the display's persistence exhausted. The only way to keep a record of the transmission was to photograph the screen!

Sending the picture

information for this early SSTV system relied on the use of audio tones between 1500 and 2300Hz to represent black, white and the shades of grey in between. The picture was still sent in lines and a short 1200Hz tone was used to mark the start of each scan with a longer burst used to signal the beginning of a new picture. The next step was to experiment with colour transmission. This was initially done by sending a picture three times, each time cycling between red, blue and green filtered pictures. At the receiving end a long exposure photograph was made through the appropriate coloured filter to capture the colour picture.

Although it was possible to send a picture using this system, it was very cumbersome and time consuming. The real breakthrough for SSTV came with the development of solid state memory and affordable colour television. This meant that the three primary colour images could be stored and displayed on the colour TV as they're received. Although this made the system very much more usable, there were still lots of problems. Particularly troublesome was interference, that could ruin one of the colour frames and spoil the registration of the whole picture. To overcome this

Table 1 - JVFAX SSTV Modes

Name	Frame Time (sec)	Туре	Lines	Notes
8s 16s	8 16	b/w b/w	120 240	original system
WR24/128	24	rgb	128	
WR48/128	48	rgb	128	
WR48/256	48	rgb	256	
WR96/256	96	rgb	256	
WR120	120			
WR180	180			!
M1	114	rgb	256	Europe's most popular
M2	58	rgb	256	, , ,
Scott1	110	rgb	256	USA's most popular
Scott2	71	rgb	256	, ,
Scott DX	269	rgb .	256	
Rob72C	72	y+c	240	
		<i>'</i>		

shortcoming, the line sequential system was developed. With this system, instead of sending three primary colour pictures (known as frame sequential) each picture line is made up from three separately filtered scans carrying red, green and blue picture information. With this transmission system, pictures could be seen building-up in full colour - a great improvement on the earlier methods.

The main short coming of this method occurred when tuning-in to one of these SSTV signals. There was no way the receiving decoder could work out which of the colour scans was being received so the first image was likely to be corrupted. The next significant step came with the concept of separate chrominance (colour) and luminance (brightness) signals. In the early Robot systems, the first half of each scan line contained luminance information whilst the latter half carried the chrominance data. An important advantage with this system was the facility to receive a black & white picture by just gathering the luminance information and ignoring the end of each scan. This compatibility was particularly important in the early days when not everyone could afford expensive colour receiving equipment. Despite its undoubted popularity in the 70-80s, the quest for better image quality caused a return to the RGB encoding systems with a separate scan for each colour. The most common modern examples of full colour line sequential modes are the Martin and Scotties systems developed by Martin Emmerson G3OQD and Eddie Murphy GM3BSC respectively. One of the important features of the modern modes is the inclusion of vertical interval signalling codes (VIS). This is rather like automatic picture reception in FAX as this code is used by the receiver to select the appropriate receive

mode. The VIS code is sent during the vertical synchronisation pulse at the beginning of each complete frame and comprises eight bits of data. If this introduction has tempted you to have a go at receiving SSTV, here's a few practical tips to get you started. Before you can get going you need to find a suitable signal. One of the most reliable places to look is on the 14MHz amateur band at around 14.23MHz. By far the busiest time is Sunday morning, but you can find signals at just about any time of day or night. SSTV signals have a very characteristic musical sound that's very easy to spot in amongst the s.s.b. signals. It's also worth listening to a few of the s.s.b. signals around that frequency as amateurs often chat in between sending SSTV pictures.

need to do is run-up your SSTV program and select the appropriate mode. The best starting point is Martin M1 for listeners based in Europe or Scottie S1 in the USA. Both of these modes are very similar there's just a timing difference. The only other modes you may encounter are Robot 36 and 72, but these are mainly used by Japanese stations. If you're using JVFAX, select S for SSTV from the main menu and you will be presented with the SSTV main screen. This shows all the available modes and usually

The next thing you

# Frequency List

The frequency list for this month comes with thanks from a number of readers including Day Watson, Lee Williams and Geoff Allgood. Please keep those logs rolling in. Remember, they don't have to be full of rare DX - I'm particularly looking for reliable stations that can be received under the prevailing propagation conditions.

F	Mada	Cnood	Shift	Call	Time	Comments
	Mode FAX	120	576	DCF 54	-	OFFENBACH METEO
	ARQ-E	96	170	-	2242	UNID
	FAX	120	576	GYA	-	RN LONDON
	SITOR-A	100	170	GIA	0832	IRISH NAVY NET
	•	120	576	GFA 22	-	BRACKNELL METEO
	FAX FAX	90	576	RND77	1920	MOSCOW MET
	FAX	120	576	OXT	0943	COPENHAGEN METEO
	FAX	120	576	GYA	0230	RN LONDON
	FAX	120	576	ECA 7	0230	MADRID METEO
			576	VLM	-	CASEY METEO
7.470	FAX	120	850	3BT3	0018	VACOAS MET
7.6930	RTTY	75 120	576	DDK 3	-	HAMBURG METEO
7.880	FAX		400	DGG91L2	0643	PIAB BONN
	FEC-A FAX	96 120	576	GFA 23	-	BRACKNELL METEO
8.040	FAX	120	576	NAA	2025	USN CUTLER
8.0799	FAX	120	576	SVJ 4	0845	ATHENS RADIO
8.530 9.0819	TWINPLEX		-	-	0800	MFA OSLO
9.0819	FAX	90	- 576	RCH72	1623	TASHKENT MET
	FAX	120	576	BAF 4	-	BEIJING METEO
10.1178	COQ-8	13.3	5/0	DAI 4	2102	ALGERIAN EMB HAVANA
10.9937	RTTY	50	500	LZU2	0730	SOFIA MET
11.063	RTTY	50	1000	RDD77	1638	MOSCOW MET
11.450	FAX	120	576	AOK	0600	USN ROTA
11.4852	FAX	120	576	CFH	1418	CF HALIFAX
13.510 13.541	SITOR-A	100	170	NNOMDM		MARS
13.5974	FAX	120	576	IMB	-	ROME METEO
14.367	FAX	120	576	BAF 8	_	BEIJING METEO
14.575	FEC-A	192	400	RFGW	0918	MFA PARIS
16.332	FEC-ROU	164.5	400	V5G	1110	MFA BUCHAREST
18,1735	RTTY	50	400	STK	1415	KHARTOUM AIR
19.3629	FAX	120	576	NRR	1520	USN ROOSEVELT ROADS
13.5023	17/	120	3.0	. ••••		

manage to catch the start of a transmission, picture reception will start automatically otherwise you will have to press R to start the picture reception manually.

defaults to Martin 1. If you

Next comes that tuning indicator with two displays that confuses so many! If you recall earlier in this feature, I explained that the black through to white elements of the picture was carried by 1500-2300Hz tone whilst the sync. pulse was a 1200Hz tone. The JVFAX display has been separated to show these different frequency bands. To tune an already running SSTV signal just adjust your receiver so that the JVFAX display ranges equally from B through to W. There are a few other adjustments that can be used as you become more familiar with this mode. JVFAX has three vertical sync. modes. In the NORMAL setting the program will monitor the incoming signal and start receiving when a valid sync. pulse is received. On completion of the picture it will revert to its standby mode ready for the next sync. pulse. The auto stop modes is the same, except the program stops after the first picture has been received.

The final, free run, mode is exactly that and the program attempts to display all received signals valid or otherwise. This latter mode can be useful when tuning around or just to confirm that the system's doing something! The horizontal sync. modes are a little more subtle and can be used to improve reception quality. Although the initial pulses are required to get things going, the accurate timing in a modern PC means that the later sync. pulses can be ignored. This can be helpful if the picture is suffering fading or interference. The auto free-run mode attempts to do just that by evaluating the received signal and choosing to ignore the sync. pulses if they're sufficiently accurate. There is also a free run mode that can again be useful for testing. If you should have any timing errors, your picture will tend to slant just like a timing problem with a FAX image. Because the transmitting stations may not be using accurate timing themselves, JVFAX includes temporary slant correction through use of the numeric keys 4, 6, 1 and 3 with 5 used to restore the default timing. That just about concludes this quick run-through on SSTV. If I've missed anything significant just drop me a note or E-mail and I'll see what I can do in a later column.

# Readers' Special Offers

Here's the latest list of reader's special offers. Whilst I do my best to return orders promptly, please allow up to two weeks for delivery.

IBM PC Software(1.44Mb disks):

Disk A (Order Code DKA) - JVFAX 7.0, HAMCOMM 3.0 and WXFAX 3.2

Disk B (Order Code DKB) - DSP Starter plus Texas device selection software.

Disk C (Order Code DKC) - NuMorse 1.3

Disk D (Order Code DKD) - UltraPak 4.0 Disk E (Order Code DKE) - Mscan 1.3 2.0

# **Printed Literature:**

Beginners Utility Frequency List (Order Code BL) Complex Signals Utility Frequency List (Order Code AL) Decode Utility Frequency List (Order Code DL)

FactPack 1 Solving Computer Interference Problems (Order Code FP1)

FactPack 2 Decoding Accessories (Order Code FP2)

FactPack 3 Starting Utility Decoding (Order Code FP3).
FactPack 4 JVFAX and HAMCOMM Primer (Order CodeFP4).

FactPack 5 On the Air with JVFAX and HAMCOMM (Order Code FP5).

FactPack 6 Internet Starter (Order Code FP6).

For the printed literature just send a self addressed sticky label plus 50p per item (£1.50 for four, £2.50 for 7 and £3.00 for 9). For software send £1.00 per disk (£1.75 for 2, £2.50 for 3, £3.00 for 4 or £3.75 for all 5) and a self addressed sticky label (don't forget I provide the disk!).



# COMMUNICATIONS CENTRE



The Shortwave Shop is the Kenwood main dealer for the South Coast. We are also authorised dealers for Yaesu & Icom equipment, and we supply all major brands of new & used communications equipment.

Novice - Amateur - SWL - Airband - CB - Marine

# 18 FAIRMILE ROAD, CHRISTCHURCH, DORSET BH23 2LJ

PHONE/FAX 01202 490099 • MOBILE 0836-246955

G3XAS G0LOW G6DUN 2EICCB Inc. Southern Scanning & Shortwave and South Coast CB Supplies

2 MILES FROM BOURNEMOUTH INTERNATIONAL AIRPORT JUNCTION ON A338 FORECOURT PARKING FOR DISABLED

# .JV FAX – HAMCOMM – PC HF FAX PKTMON12 and DL4SAW SSTV

Read Mike Richards' review in 'SWM DECODE March '94'. Demodulator for these popular programmes - connect to audio output, plug the 25 way connector into your PC and monitor

Fax RTTY Morse Packet and SSTV at a REALISTIC price.

UK/Eire price £16.99 inc VAT and P&P - overseas £19.99. 25 way to 9 way Adaptor. UK/Eire £3.00 inc. overseas £5.00

All products carry full money back guarantee.

JVFAX7 + HAMCOMM3 + PKTMON12 on 3.5" HD £2.50 inc P&P. DL4SAW SSTV £2.50 for 386 or above with VESA compatible graphics (please check before ordering).

Pervisell Ltd, 8 Temple End, High Wycombe, Bucks HP13 5DR Tel: (01494) 443033 Fax: (01494) 448236













# Sales Staff Wanted

for our office and showroom. Experience in short wave, scanners, amateur radio and C.B. an advantage.

Mr S Plested SRP Radio Centre, 1686 Bristol Road South. Rednall, Birmingham B45 9TZ.

Tel: (01562) 730672 Fax: (01562) 731002

# THE VINTAGE WIRELESS LISTING

# **ESSENTIAL NEW BOOKS**

Janes Military Communications 12th edition 1991-1992, JUST ARRIVED!

A vast volume of 814pp, Large format. Wraps, Contains descriptions, photographs and basic details of the world's military communications equipment, Brand new, Published at over £100. SPECIAL PRICE E35 postage £5, Overseas postage extra. Eddystone Communications Receiver Data 1950-1970

A facsimile reprint of the circuit diagrams, general description and some service notes for sets from 1955-1970. 50 pages. 29.50 incl post.

Wanted for Cash

Valve communication receivers, working or not. Items of Govt. Surplus Wireless Equipment. Pre 1975 wireless and TV books and

Radar. P. S. Hall (et al.) An absorbing and informative study by authors from The Royal Military College of Science Covers the origin and development and operation of military radar from Chain Honoya Military Volume of the Military and the Covers the origin and development and operation of military radar from Chain Home to Patriot, etc. Numerous hand illustrations of equipment and its principles of operation. 170pp. Published by Brasseys Weapon Technology Series at £2.5. Dur price £12.60 pp £2.50.

Complete handbook, 56 pages, full circuits layout and alignment notes. Large format £7.95 including p+p.

Callers welcome to our vintage wireless room at the back of our bookshop. Vintage domestic sets and wireless components in stock. Also valve communication receivers and government surplus, by appointment up to easter, anytime afterwards



157 Dickson Road, BLACKPOOL FY1 2EU Tel: (01253) 751858. Fax: (01253) 302979. Telephone orders accepted



# JAVIATION

01274 732146

# Frequency & Callsign List — Together

Our most successful publication ever - updated December '95. Not only have we updated the contents but we have included an Index and improved the Ring Binding. The frequency section is up to our usual high standards and the military callsign section has nearly 7,000 entries which all add up to over 230 pages.

£12.50 including postage

# VHF/UHF List

Our VHF/UHF list has been updated. This is essentially exactly the same as the book above but without the extensive callsign section.

The price remains at £7.50 including postage.

Air Traffic Control Simulation

# Tower!

time" Tower Controller simulation - high quality graphics and sound. Requires 486. Windows 3.1 & CD ROM. **£49.95** 

# Uniden 9000XLT

Looking for something for the home? Interested in searching out those elusive UHF Air to Airs you can never find? The new 9000XLT those elusive OHF Air to Airs you can never must the new source. has full 25-550 & 760-1300MHz coverage, 500 memory channels of which 250 can have "alpha tags" but will scan/search 100 channels per second. Searching 350.00-400.00MHz in 25kHz steps takes 20 seconds, searching the entire UHF airband in one go takes a little over 60 seconds!! Use 50kHz steps and that time is halved. Good sensitivity and good looks. We also have the handheld equivalent UBC3000XLT which has all the same scan/search features as the desktop model but with 400 memory channels.

If you have Internet WWW access then surf along to our Web Site at:http://www.demon.co.uk/javiation/

# REALISTIC SCANNER SPECIALISTS★ LIST PRICE OUR PRICE LIST PRICE OUR PRICE PRO-25

£219.99 PRO-60 £149 £269.99 PRO-26 £299.99 £259 PRO-62 £229.99 £175 PRO-44 £169.99 £110 PRO-2037 £249.99 £229 PRO-50 £109.99 £89 PRO-2039 £219.99 £179 Plus £5 post and packing.

WE ARE NEVER KNOWINGLY UNDERSOLD





Link Electronics GEYTI GOCVZ 216 Lincoln Road, Millfield, Peterborough PE1 2NE Tel (01733) 345731 Fax (01733) 346770

# READ SHORT WAVE MAGAZINE ANYTIME, ANYWHERE



# Long, Medium and Short Waves

hen British Summer Time (BST) commences on March 31 clocks throughout the UK will be one hour ahead of Universal Time Co-ordinated (UTC), which is quoted in broadcast schedules and the data herein.

To compensate for seasonal changes in propagation some short wave broadcasters may alter their schedules soon after this issue is published.

# Long Wave Reports

Note: I.w. & m.w. frequencies in kHz; s.w. in MHz; Time in UTC (=GMT).

Unless otherwise stated, all logs were compiled during January.

The sky waves from the Radiotelevisione Italiana (RAI) 10kW outlet at Caltanisseta, Italy on 189kHz were rated SIO222 at night by Kenneth Buck (Edinburgh) in December but propagation from that area was less favourable in January. He did hear a transmission on 189 but at best it was SIO121 so he could not establish that it was Caltanisseta.

After dark, R.Mayak, Russia was heard under BBC R-4 on 198 by Paul Bowery in Burnham-on-Crouch. It was logged at 2102 by Eddie McKeown (Newry) as 21321 and by Simom Hockenhull (E.Bristol) as 33433 at

# Medium Wave Reports

The conditions at night during January were sometimes favourable for the reception of m.w. transmissions over transatlantic paths. During the early hours of the 6th Robert Connolly (Kilkeel, Co.Down) picked up the broadcasts from VOCM, CJYQ & CKVO in Newfoundland. Nothing was heard by Paul Bowery until the 10th, when CFRB in Toronto, ON on 1010 was logged as 14322 at 0244. On the 12th he heard for the first time CKNB in Campbellton, NB on 950. An interesting list was compiled by David Edwardson (Wallsend) during the nights of the 6/7, 7/8, 13/14, 19/20 & 24/25. Up in Shetland, John Slater (Scalloway) found the nights of January 3, 24 & 25 rewarding. The 25th proved exciting for Tony Stickells (Thornton Heath) because at 0105 he heard a m.w. transatlantic broadcast for the very first time! It came from WTOP in Washington, DC on 1500. Later, he picked up the broadcasts from three more stations - the clearest came from WNRB in Boston, MA on 1510. On the 28th he added four more stations to his list!

The broadcasts from some remarkably distant stations in other areas also reached our shores after dark. All India Radio via Nagpur

(1000kW) on 1566 was heard at 1730 by Gerry Haynes while in Talgarth and at 2340 by Richard Reynolds in Guildford. Potent sky waves from the BSKSA stations at Dammam on 1440 (1600kW) and Duba on 1521 (2000kW) were received around 0020 by Andrew Stokes in Leicester. The UAE Dubai 1500kW outlet on 1476 was heard at 1723 on the 19th by Paul Bowery. On the 21st Eddie McKeown logged Ahwaz, Iran on 1386 (400kW) as 25222 at 0111.

# Short Wave Reports

Due to the sunspot minimum just now the conditions in 25MHz (11m) band are unsuitable for broadcasting.

Although the conditions in the 21MHz (13m) band are very unreliable some broadcasters are still taking advantage of them! When favourable, it has been possible to receive R.Australia's broadcast to Asia via Darwin on 21.725 (Eng 0630-1100) in the UK. It was noted as 'just audible' at 0859 by Rhoderick Illman in Oxted; 33323 at 0935 by Bernard Curtis in Stalbridge; 33333 at 1015 by Thomas Williams in Truro; 35333 at 1030 in E.Bristol.

Some broadcasts from other areas have also been received here. The Voice of Russia 21.860 (Eng WS) was rated 34323 at 0940 by Sheila Hughes in Morden: DW via Julich 21,560 (Ger to Asia 1000-1200) 33333 at 1025 by George Tebbitts in Penmaenmawr; UAER, Dubai 21.605 (Eng to Eur 1030-1055) 44444 at 1047 by Ron Damp in E.Worthing; BSKSA Riyadh, Saudi Arabia 21.665 (Ind to S.E.Asia 1000-1200) 22222 at 1137 in Penmaenmawr: BBC via Limassol, Cyprus 21.470 (Eng to E.Africa 1300-1700) 25332 at 1340 by Eric Shaw in Chester; RFI via Montsinery, Fr.Guiana 21.645 (Sp, Fr to C.America 1400-1600) 23222 at 1400 in Kilkeel: RFI via Issoudun 21,620 (Fr to E.Africa 0700?-1555) 45243 at 1406 in Newry; HCJB Quito, Ecuador 21.455 (Eng, u.s.b. + p.c.) SIO222 at 1414 by John Eaton in Woking; R.Portugal via Sines 21.515 (Port, Eng to India, M.East 1400-1600 Mon-Fri) 35233 at 1440 in Newry; Monitor R.Int via WSHB 21.640 (Eng to E.Africa 1600-1800?) 34332 at 1605 by Stan Evans in Herstmonceux; BBC via Ascension Is 21.660 (Eng to W/E/S.Africa 1100-1700) 35232 at 1627 by Gerry Haynes in Bushey Heath; WYFR Okeechobee, USA 21.745 (Eng to Eur 1600-1700) 33333 at 1630 by Fred Pallant in Storrington.

The propagation conditions in the 17MHz (16m) band are also unreliable. Sometimes R.Australia's broadcast to Asia, Pacific via Carnarvon 17.715 (Eng. 0200-0900) has been received here. It was rated 35333 at 0722 in Bushey Heath. Also noted during the morning were China Nat.Radio 17.605 (Chin

# Long Wave Chart

Freq (kHz)	Station	Country	Power (kW)	Listner
153	Bechar	Algeria	1000	K*,p*
153	Donebach	Germany	500	A,B*,C,E,F,G,I*,J,K,N,O
153	Bod	Romania	1200	C
162	Allouis	France	2000	A,B*,C,E,G,H*,I*,J,K,M,N,O,P*
171	Nador Medi-1	Morocco	2000	A,J*,K*,0
171	B'shakovo etc	Russia	1200	A,C,E,G*,1*,J,K,M,N,O*
177	Oranienburg	Germany	750	A,B*,C,E,F*,G*,I,J,K,O*
183	Saarlouis	Germany	2000	A,B,C,E,G*,H*,I*,J,K,M,N,O,P*
189	Caltanissetta	Italy	10	C*
198	BBC R-4 via ?	UK	?	A,C,E,F*,G,H*,I*,J,N,O,P*
198	R.Mayak via?	Russia	?	- A*,F*,I*
207	Munich	Germany	500	A,B*,C*,E,F,G*,I*,J,K,N,O*
207	Kiev	Ukraine	500	J*
216	Roumoules RMC	S.France	1400	A,B*,C,E,F,G*,H*,1,J,K,M,N,O,P*
225	Raszvn Resv	Poland	?	A,C*,E,F*,G*,I*,J,K,M,N,O*,P*
234	Beidweiler	Luxembourg	2000	A,C,E,G*,H*,I*,J,K,N,O,P*
234	Grigoriopol	Moldova	1000	A*,H*
234	St Petersburg	Russia	1000	C
243	Kalundborg	Denmark	300	A,B,C,E,F,G*,I*,J,K,L*,N,O
252	Tipaza	Algeria	1500	A,G*,J*,K*,O*
252	Atlantic 252	S.Ireland	500	A,B,C,O*,E,G*,H*,I,J,K,M,N,O,P*
261	Burg(R.Ropa)	Germany	200	A,C,E,F*,J,K,N,O,P*
261	Taldom Moscow	Russia	2000	A*,B,C,G*,O*
270	Topolna	Czech Rep	1500	A,C,E,G*,I,J,K,O*,P*
279	Minsk	Belarus	500	A,C*,G*,I*,J*,K*,O*,P*

Note: Entries marked \* were logged during darkness. All other entries we logged during daylight or at dawn/dusk.

- (A) Paul Bowery, Burnham-on-Crouch.
- Vera Brindley, Woodhall Spa. Kenneth Buck, Edinburgh. Robert Frost, Felixstowe.
- (E) Ted Harris, Manchester (F) Simon Hockenhull. F Bristol
- Sheila Hughes, Morden. (H) Stephen Jones, Oswestry.
- Eddie McKeown, Newry. George Millmore,
- (K) Fred Pallant, Storrington. (L) Roy Patrick, Derby
- (M) Tom Smyth
- Co.Fermanagh.
- (N) Tony Stickells. Thornton Heath
- (O) Andrew Stokes, Leicester. (P) Norman Thompson, Oadby. Wootton IoW

[CNR-1] 0000-1230), rated 55544 at 0856 in Guildford; DW via Sri Lanka 17.820 (Eng to Australia, S.E.Asia 0900-0950) 14432 at 0936 by Ted Harris in Manchester; R.Pakistan via Karachi 17.895 (Ur to Eur 0900-1100) 33333 at 0940 in Stalbridge; BBC via Skelton, UK 17.705 (Eng to Eur 0900-1615) 35333 at 1023 in E.Worthing; Africa No.1, Gabon 17.630 (Fr to W.Africa 0700-1600) 33334 at 0952 by Charles Beanland in Gibraltar and 35544 at 1024 in Storrington; R.Vlaanderen Int, Belgium 17.595 (Eng to Africa 1000-1030) 24232 at 1020 in Oxted; AIR Delhi 17.387 (Eng to Pacific areas 1000-1100) 44333 at 1045 in Scalloway; R.Tunisia Int via Sfax 17.500 (Ar 0600-1700) 34533 at 1058 by Darren Beasley in Bridgwater; R.Pakistan via Karachi 17.895 (Eng to Eur 1100-1120) 54544 at 1115 in Herstmonceux; DW via Rwanda? 17.800 (Eng to W.Africa 1100-1150) 55444 at 1130 by Clare Pinder in Appleby.

After mid-day, Israel R, Jerusalem 17.545 (Heb [Home Sce rly] to W.Eur, N.America 0700-1425) was 45344 at 1300 in Newry; R. Prague, Czech Rep 17.485 (Eng to E.Africa 1400-1430) 32222 at 1400 by Chris Shorten in Norwich; RFI via Moyabi, Gabon 17.560 (Eng to M.East 1400-1500) 25443 at 1415 in Chester; RFI via Allouis? 17.620 (Fr to Africa 1000-1700) 34343 at 1443 in Woking; RCI via Sackville, Canada 17.820 (Fr to Eur, Africa 1500-1600) 45434 at 1520 by Tony Hall in Freshwater Bay, IoW; DW via Antigua, W.Indies 17.765 (Ger to S.America 1200-1700) 33333 at 1540 in Penmaenmawr; BBC via Antigua, W.Indies 17.840 (Eng to N/C.America 1400-1715) 25222 at 1549 in Burnham-on-Crouch; BBC via Ascension Is 17.830 (Eng to W/C.Africa 0730-2100) SIO343 at 1615 by Philip Rambaut in Macclesfield; WYFR Okeechobee 17.760 (Eng to Eur, Africa 1700-1945) SIO444 at 1700 by Tom Smyth in Co.Fermanagh.

Unreliable conditions have also been evident in the 15MHz (19m) band but the broadcasts from many areas have reached the UK. During the morning R.Australia via Darwin 15.245

(Eng to Asia, Pacific 0200-0727) was 15232 at 0724 in Bushey Heath; R.Africa 2, Eq. Guinea 15.190 (Eng to Africa 0800-1000 Mon-Fri) 43343 at 0800 in Scalloway; R.Pakistan, Islamabad 15.470 (Eng to Eur 0800-0848) 54444 at 0800 in Norwich; KTWR Agana, Guam 15.200 (Eng to Far East 0755-0915) 33333 at 0845 in Morden; AIR via Aligarh? 15.050 (Eng to N.E.Asia 1000-1100) 33333 at 0940 in Stalbridge; AWR via Slovakia 15.620 (Eng to Africa 0900-1000) 45344 at 0940 in Newry; Voice of Armenia, Yerevan 15.270 (Eng to Europe 0930-1000 Sun) 54444 at 0950 by Michael Griffin in Ross-on-Wve: BBC via Masirah Is, Oman 15.310 (Eng. to S.Asia 1000-1500) 24222 at 1018 in E.Worthing; UAER, Dubai 15.395 (Eng to Eur 1030-1055) 45544 at 1030 by Ross Lockley in Galashiels; R.Australia via Darwin 15.530 (Eng to Asia, Pacific 1100-1300) 43433 at 1115 by Stan Watkins in NW.London.

During the afternoon RFI via Allouis? 15.155 (Eng to Eur 1200-1300) was rated 24332 at 1209 by Tim Allison in Middlesbrough; R.Denmark via RNI 15.605 (Da [Eng 1st Sun of month] to Eur, Asia, E.USA 1330-1400) 34433 at 1344 in Bridgwater; VOA via Kavala? 15.205 (Eng to S.Asia, M.East 1400-1800) 44444 at 1415 in Kilkeel; WWCR Nashville, USA 15.685 (Eng to Eur 1100-2100) SIO222 at 1415 by Ted Walden-Vincent in Gt. Yarmouth: BBC via Limassol, Cyprus 15.575 (Eng to M.East, W.Asia 0930-1500) 32323 at 1427 in Penmaenmawr; BBC via Ascension Is 15.400 (Eng to Africa 1430-2100) 44233 at 1435 by Peter Pollard in Rugby; R.Nederlands via Madagascar 15.150 (Eng to S.Asia, M.East 1330-1625) 44333 at 1538 in Freshwater Bay: Channel Africa via Meverton 15.240 (Eng to C/W Africa 1600-1700) 43333 at 1610 in Herstmonceux; WRNO New Orleans, USA 15.420 (Eng to E.USA, Eur 1500-2300) 23333 at 1616 in Burnham-on-Crouch; WEWN Vandiver, USA 15.340 (Eng to Eur 1600-1800) SIO444 at 1623 in Macclesfield; BBC via Woofferton & Skelton, UK 15.070 (Eng to Eur, M.East, N/C.Africa 0500-2130) 44555 at 1645 in

# Madium Maya Chart

Freq (kHz)	Station	Country	Power (kW)	Listener	Freq (kHz)	Station	Country	Power (kW)	Listener	Freq (kHz)
520	Hof-Saale (BR)	Germany	0.2	K.	873	Frankfurt(AFN)	Germany	150A	BOFHKLORT	1287
31 31	Ain Beida Leipzig	Algeria Germany	600 100	B*,L*,Q*,R* A*B*,C*,E,J*,K*LR*	873 873	Zaragoza(SER) Enniskillen(R.UI)	Spain UK	20	B°,K°,L*,Q°,R°	1296 1296
31	RNE5 via ?	Spain	?	B*,K*	882	COPE via ?	Spain	?	B*,K*,L*,Q*,R*	1296
11 10	Beromunster Wavre	Switzerland Belgium	500 150/50	F,L B*,C,F,K*,L,Q,R,S*	882 891	Washford(BBCWales) Algiers	UK Algeria	100 6 <b>0</b> 0/3 <b>00</b>	C,F,L,Q,R B*,C*,J*,K*,L*,Q*,R*,S*	13 <b>0</b> 5 13 <b>0</b> 5
40	Solt	Hungary	2000	C*	891	Huisberg	Netherlands	20	C,K*,L*,Q*,R*	1314
40 40	Sidi Bennour Vitoria(EI)	Morocco Spain	600	B*,L*,R* B*,K*	900	Brno(CRo2) Milan	Czech Rep Italy	25 600	K*,L* B*,C*,K*,R*	1323 1332
9	Les Trembles	Algeria	600	B*,C*,K*,L*,Q*,R*	900	COPE via ?	Spain	?	B*,L*,R*	1341
19	Thurnau (DLF)	Germany	200	A*,B*,C,F,K*,L,Q,R	900	Qurayyat	Saudi Arabia	1000	C	1341
i8 i8	Espoo Rostock(NDR)	Finland Germany	100 20	B*,P,R*,S* K*	909 918	B'mans Pk(BBC5) Ptesivec(Stoven'nR)	UK Slovenia	140 600/100	C,F,J*,L,P,Q,R B*,L*,R* B*,K*,L*,R*	1341 1350
i8 i7	RNE5 via ?	Spain	?	B*,K*,L* K*,L*,R*	918 927	Madrid(R.Int)	Spain	20 300	B*,K*,L*,R* B*,C,F,K*,L,Q,R	1350
37 37	Berlin Tullamore(RTE1)	Germany Ireland (S)	100 500	B*,C,E*,F,H,L,P,Q,R,S*	936	Wolvertem Bremen	Belgium Germany	100	B*,C,F,K*,L,Q,R	1359 1368
67	RNE5 via ?	Spain	?	B*,R*	936	Venezia	Italy	20	B*,C,F,K*,L,Q,R C*,L*,Q*	1368
76 76	Vidin Muhlacker(SDR)	Bulgaria Germany	100 500	C* B*,C,F,K*,L*,Q,R*	936 936	RNE5 via ? Lvov	Spain Ukraine	? 500	B*,L*	1377 1386
76	Riga	Latvia	500	C,L*	945	Toulouse	France	300	C,K*,L,Q,R*	1386
76 85	Barcelona(RNE5) Paris(FIP)	Spain France	50 8	B*,K*,L*,R* B*,C,L,P,Q,R*	954 954	Brno (CRo2) Madrid(Ci)	Czech Rep. Spain	200	B*,C*,K*,Q B*,C,K*,L*,Q,R*	1395 1395
35	Madrid(RNE1)	Spain	200	B*,C,K*,L*,Q*,R*,S*	963	Pori	Finland	600	A°B°CHK'L°P'R°U°	1395
35 34	Dumfries(BBCScot)	UK	2	A,K°	963 963	Paris	France	8	f. C.	1404 1413
4	Frankfurt(HR) Ouida-1	Germany Morocco	1000/400 100	B*,C,F,K*,L,Q,R*,S* B*,R*	963	Tir Chonaill Tunis-Djedeida	Ireland (S) Tunisia	200	B*,L*	1413
4	Muge	Portugal	100	B*,K*,L*,R*	972	Hamburg(NDR)	Germany	300	B°,C,F,K°,L°,Q,R°	1422
3	Lyon Sevilla(RNE5)	France Spain	300 50	F,K*,L,Q*,S* B*,J*,K*,P,R*	972 981	RNE1 via ? Alger	Spain Algeria	? 600/300	B*,K* B*,C,F,I*,K*,L*,Q*,R*	1440 1440
2	Athlone(RTE2)	ireland (S)	100	B*,C,F,L,P,Q,R*,S*	990	Berlin	Germany	300	B*,C*,F,K*,L*,Q*,R*	1449
2	Sebaa Aioun RNE1 via ?	Merecco Spain	300 10	I*,L* B*.R*	990 999	R.Bilbao(SER) Schwerin (RIAS)	Spain Germany	10 20	B*,L*,R* K*	1449 1458
1	Wavre	Belgium	80	B*,C,F,K*,L,Q,R	999	Torino	Italy	20	B*,C*	1467
1	Barcelona(OCR)	Spain	50	B*,K*,L*,R*	999	Madnd(COPE)	Spain	50 10	B*,C,K*,Q*	1467
0	Dannenberg(NDR) Vigra	Germany Norway	100 100	B*,C,K*,L*,Q*,R*	1008 1008	Las Palmas(SER) Flevo(Hilv-5)	Gran Canaria Holiand	400	B*,L*,R* B*,C,F,K*,L,Q,R	1476 1485
0	Tunis-Djedeida	Tunisia	600	B*,C,K*,L*,O*,R* B*,C*,J*,K*,L*,O*,R*	1017	Rheinsender(SWF)	Germany	600	B*,C*,F*,K*,L*,Q*,R*	1485
9	Praha(Liblice) RNE1 via 7	Czech Spain	1500	B*,C,K*,L*,Q*,S* B*,K*,L*,Q*,R*	1017 1026	RNE5 via ? SER via ?	Spain Spain	?	B*,F,K*,L*,R*	1494 1494
8	RNE1 via?	Spain	10	B*,K*,L*	1035	Tallinn	Estonia	500	L*	1503
18 57	Orfordness(BBC) Neubrandenburg(NDR)	UK Germany	500 250	C,F,L*,Q,R* K*	1035 1035	RAI via ? Lisbon(Prog3)	Italy Portugal	120	C*,R* B*,K*	1503 1512
7	Napoli	Italy	120	B*,C,L*,R*	1033	Dresden	Germany	250	B*,C*,F*,K*,L*,R*	1512
57	Madrid(RNE5)	Spain	20	B*,L*,Q*,R*	1044	Sebaa-Aloun	Morocco	300	B*	1521
7 6	Wrexham(BBCWales) MesskirchRohrd(SWF)	UK Germany	300/180	C,F,J*,K*,R B*,F*,K*,R*	1044 1044	SER via ? S.Sebastian(SER)	Spain Spain	7	K* B*,L*,R*	1521 1521
6	Sitkunai(R.Vilnius)	Lithuania	500	C*,F*,K*	1053	Zarogoza(COPE)	Spain	10	B*,K*,R*	1530
5	Lisboa Marseille	Portugal France	135 600	B*,C*,K*,L*,R B*,I*,K*,L*,R*,S*	1053 1053	Talk R.UK via ? Droitwich(Talk)	UK UK	100	C,F,J*,L,P,Q,R H	1539 1539
5	Lopic(R10 Gold)	Holland	120	A"B",CFHI",K"LQR	1062	Kalundborg	Denmark	250	B*,C.F.K*,L*,M*,Q*,R*	1539
34	Sevilta(RNE1)	Spain	500 2000	B*,C,I*,K*,L*,Q*,R*	1062 1071	R.Uno via ? Brest	Italy	? 20	B*,R*	1539
34 33	Avala(Beograd-1) Potenza	Yugoslavia Italy	2000	B*,C,I*,K*,L*,Q,R*,S* C*	1071	France-Inter via ?	France France	?	K*,Q	1557 1566
33	Tortosa(RNE1)	Spain	2	K*	1071	Lille	France	40	B*,C	1566
93 02	Droitwich(BBC5) Flensburg(NDR)	UK Germany	150 5	C,F,L,P,Q,R,S* B*,C,F,I*,K*,L*,R*	1071 1071	Riga Bilbao(EI)	Latvia Spain	50 5	L* B*,Q*,R*	1566 1575
02	Monte Carlo	Monaco	40	C,I*	1071	Talk Radio UK via?	UK	?	F,Q,R	1575
02	Banska Slovensko 1 via ?	Slovak Rep. Slovak Rep.	200	0* C•	1080 1080	Katowice SER via ?	Poland Spain	1500	B*,C*,L*,Q*,R* B*,K*,L*,R*	1584 1593
02	Zamora(RNE1)	Spain	10	B*,K*,L*,Q*,R*	1089	Durres	Albania	150	C*	1593
11 11	Rennes 1 Heidelberg	France Germany	300	C,F,H,K*,L*,Q,R B*,C*,F,K*,R*	1089 1089	Krasnodar Talk Radio UK via ?	Russia	300	K*,R* C,F,H,L,P,Q,R	1602 1602
11	Laayoune	Morocco	600	B*,L*	1098	Nitra(Jarok)	Słovakia	1500	B°,C,K°,L°,Q°,R°	1611
11 20	Murcia(COPE)	Spain	5 200	B* C,F	1098 1107	RNE5 via ? AFN via ?	Spain Germany	7 10	B*,K*,R* B*,C,H*,K*,Q*,R*	Note: I
20	Langenberg Lisnagarvey(BBC4)	Germany Ireland (N)	10	L*,P	1107	RNE5 via ?	Spain	?	B*,R*	during
20	Norte	Portugal	100	B*,C*,K*,L*	1107	Talk R.UK via ?	UK	?	C,F,L,P,Q,R	logged
20 29	Lots Rd,Ldn(BBC4) Cork(RTE1)	UK Ireland (S)	0.5	C,F,J*,L,Q,R B*,E*,F,K*,Ł,P,R	1116 1116	Bari Pontevedra(SER)	Spain Spain	150 5	B*,C*,L*,Q* R*	Listen
29	RNE1 via ?	Spain	?	B*,K*,L*,Q*,R*	1125	La Louviere	Belgium	20	B*,C,K*,L	(A)
38 38	Paris Poznan	France Poland	300	B*,C,L B* C* K* O* B*	1125 1125	Deanovec RNE5 via ?	Croatia Spain	100	C* B*,K*,L*,R*	(B) (C)
38	Barcelona(RNE1)	Spain	500	B*,C*,K*,Q*,R* B*,K*,L*,Q*,R* B*,C,D*,F,K*,L,Q,R	1134	COPE via?	Spain	2	B*,K*,L*,Q*,R*	
17 17	Flevo(Hilv2) Cadiz(RNE5)	Holland Spain	400 10	B*,C,D*,F,K*,L,Q,R B*	1134 1143	Zadar(Croatian R) AFN via ?	Yugoslavia Germany	600/1200	B*,K*,L*,Q*,R* B*,C*,K*,L*,R* A*,Q*	(O) (E)
56	Braunschweig(DLF)	Germany	800/200	B*,C,D,F,K*,L*,Q,R*,S*	1143	Stuttgart(AFN)	Germany	10	B*,C,K*,L*,R*,T* C*,Q*	(F)
56	Bilbao(EI) Redruth(BBC)	Spain UK	5 2	B*,L*,R* K*,L,P	1143 1143	Bolshakovo(Mayak) COPE via ?	Russia	150	C*,Q*	(G)
56 65	Sottens	Switzerland	500	B*,F*,K*,L*,R*	1152	RNE5 via ?	Spain Spain	10	B*,K*,Q*,R* B*	(H)
74	Sofia	Bulgaria	50	B*	1161	Strasbourg(FInt)	France	200	B*,C*,K*,L*,P*,R*	1.4
74 74	Enniskillen(BBC) RNE1 via ?	Ireland (N) Spain	1	F,G,P B*,K*,L*,Q*,R*	1170	Vila Real Beli Kriz	Portugal Slovenia	10 300	C.	Cil
83	Burg	Germany	1000	B°,C,D°F,K°,L°,R°,S°	1179	SER via?	Spain	?	B*,R*	Gibr
83 83	Miramar(R.Porto) Dammam	Portugal Saudi Arabia	100	B* L*,R*	1179	Solvesborg	Sweden	600	B*_C,F,H,J*,K*,L*,N*, P*,Q, R*,U*	1600
83	Zagreb-Buje	Yugoslavia	10	ō."	1188	Kuurne	Belgium	5	B*,C,K*,L*,R*	1000
92	Prague(Zbrasiav)	Czech Rep.	40	G°	1188	Reichenbach(MDR)	Germany	5	B*,R*	1630
92 92	Limoges Lingen(NDR)	France Germany	300	C,K*,Q,S* B*,D,L*	1188 1197	Szolnok Munich(VOA)	Hungary Germany	135 300	C*,K*,L*,Q*	Brazi
92	Sevilla(SER)	Spain	20	B*.K*.L*.Q*	1197	Virgin via ?	UK	?	C,F,L,P,Q,R	by <b>T</b>
01 01	Munchen-Ismaning NRNE1 via ?	Germany Spain	300	B*,C*,F,K*,L*,Q,R*,S* B*,K*,L*,Q*,R*	1206 1206	Bordeaux Wroclaw	France Poland	100	B*,C*,F,H*,K*,R* C*,K*,L*,Q*	15.3°
10	Madrid(SER)	Spain	20	B*,K*,L*,Q*,R*	1215	Virgin via ?	UK	?	C,F,L,P,Q,R	Ches It, Fr,
10 19	Westerglen(BBCScot) Batra	UK Egypt	100 450	C,F,H*,L,P,Q,R B* C* 1 * S*	1215 1224	Washford(V) Vidin	UK Bulgaria	50 500	H.	Stor
19	Toulouse	France	50	B*,K*,L*,Q*,R* C,F,H*,L,P,Q,R B*,C*,L*,S* K*,LR	1224	Lelystad	Holland	25	B°,C,K°,Q,R	1600
19 19	Trieste Warsaw	Italy Poland	25 300	B*,C* B*,C*,K*,R*	1224 1233	Manningtree(V)	UK Relaium	0.5	K.	Aires
28	Hannover(NDR)	Germany	190/5	B*,K*,R*	1233	Liege Virgin via ?	Belgium UK	5 7	C,Q,R	in W
28	Rotterdam	Holland	5	C,R	1233	Swindon(V)	UK	0.16	Н	III VV
28 28	Oujda-2 Barcelona(SER)	Morocco Spain	100 50	B*,K*	1242 1242	Marseille Virgin via ?	France UK	150	B*,C*,K*,P*,Q*,R* F,Q*,R	
37	Nancy	France	200	B*,K*,L,P*,Q	1251	Marcali	Hungary	500	B*,C,K*,Q*,R*	hear
37	Shiraz	Iran	400	C	1251	Huisberg	Netherlands	10	B* K* I * B*	Were
37 46	CDPE via ? Rome	Spain Italy	? 540	B*,K*,L* B*,C,K*,L*,Q*,R*	1260 1260	SER via ? Guildford (V)	Spain UK	? 0.5	B*,K* C,L,Q,R*	Aust
55	Berlin	Germany	100	K*,L*	1269	Neumunster(DLF)	Germany	600	A*,B*,C,D*,FK*,L,Q,R*	Co.F
55	RNE1 via ? Santah	Spain Egypt	? 500	B*,I,K*,L*,P,Q*,R* L*,S*	1269 1278	COPE via ? Strasbourg	Spain France	? 300	B*	ls 13 at 09
	Junion	rgypt								מנ טא
364 364 364	Paris Socuellamos(RNE1)	France Spain	300	B*,C,F,K*,L,Q,R B*,L*	1278 1287	Dublin/Cork(RTE2) RFE via ?	freiand (S) Czech Rep.	10 400	A*,B*,C*,F,L*,P,Q,R* B*,C,F,K*,L*,Q,R*	Eur '

Vitoria(EI) Vatican R 10 15 A\*,B\*,L\*,Q\*,R\* R\* lote: Entries marked \* were logged uring darkness. All other entries were Sheila Hughes, Morden gged during daylight or at dawn/dusk. Stephen Jones, Oswestry, Eddie McKeown, Newry. George Millmore, Wootton loW. steners:-Tim Allison, Middlesbrough (L) (M) Roy Patrick, Derby, Darren Beasley, Bridgwater. Paul Bowery, Burnham-on-Clare Pinder, while in Appleby. Richard Reynolds, Guildford. (N) (O) (P) (Q) (R) Crouch Tom Smyth, Co.Fermanagh Tony Stickells, Thornton Heath. Vera Brindley, Woodhall Spa Robert Frost, Felixstowe. Andrew Stokes, Leicester. Ted Harris Manchester (S) Norman Thompson, Oadby, Gerry Haynes, while in Talgarth, (T) Ted Walden-Vincent, Gt. Yarmouth. Powys. Simon Hockenhull, E.Bristol. (1) Thomas Williams, Truro.

Station

Lerida(SER) Kardzali

Rzeszow RNE5 via ?

Valencia(COPE) Orfordness(BBC)

Kvitsoy W'brunn (V.Russia)

Lakihegy Lisnagarvey(BBC) Tarrasa(SER)

Cesvaine/Kuldiga Arganda (RNE-FS) Foxdale(Manx R)

R.Ned via B'shakovo Lushnie(Tirana)

TWR via Lushnje

Heusweiter(DLF)
Valmiera
Marnach(RTL)

Squinzano Redmoss(BBC) Lushnje(Tirana)

Monte Carlo(TWR)

Clermont-Ferrand St.Petersburg

Wolvertem Jeddah Kosice(Cizatice)

Kazan (R.Moscow)

R.Elche-Elx(SER) Valladolid(SER)

Lopic? Brest RNE5 via ?

Damman

AFN via ? SER via ?

Stargard RNE5 via ?

Duba

Cesvaine SER via ?

Nice Mjadzel

Nagpur Sfax Genova

SFR via SER via ? Holzkirchen(VOA) Miercurea, Ciuc

SER via?

Nancy/Nice

Krakow

tille

Country

Bulgaria

Spain UK Poland

Spain

Italy

Norway Germany

Hungary Ireland (N)

Spain France

Latvia Spain I.O.M.

Poland

France Iran Russia

Albania

Albania

Netherlands France Spain

Germany Latvia Luxembourg

Saudi Arabia

Italy UK Albania Moldova

Monaco UAE Germany

Spain

France Russia Poland

Spain

Russia Italy Latvia

Spain

Spain Spain France

Belarus

India Tunisia Italy

Spain

Spain Germany

Romania

Spain

Belgium Saudi Arabia Slovakia

Saudi Arabia

Power (kW)

150

10 500 100

1200 1000/150

300

300 100

300

1500

1000 300

600 1000

2000

300

10

150

Listener

B\*,K\*,Q\* R\* B\*,C\*,K\*,L\*,R\*

K\*,L" B\*,C,F,K\*,L,Q\*,R,U A,B\*,C,F,K\*,Q,R B\*,C\*,K\*,L\* B\*,Q\*,R\* C,F,L\*,P,Q,R R\*

B\*,C\*,F,K\*,L\*,Q,R\*

C,L\*

B\*,L\*,Q\*,R\*

A\*,B\*,F,L\*,P,R\*

C\*

C,F,K\*,L,Q,R

A\*,B\*,C,K\*,L\*,Q

B\*,Q\*,R\* C,F,Q,R B\*,C\*,F,H\*,K\*,L\*,Q\* B\*

A\*B\*CFI\*K\*L\*PQU\* B\*,R\* B\*,K\*,L\* B\*,C\*,L\*,R\*

20 G° 150/450 B\*,C\*,K\*,L\*,P,Q\*,R\*,S 7 G\*

ibraltar; WYFR via Okeechobee 15.566 (Eng to Eur 600-1855) 44333 at 1649 in Oxted.

Later, VOA via Botswana 15.445 (Eng to Africa 630-1800) was SIO323 at 1700 in Co.Fermanagh; RNB razil 15.265 (Eng, Ger to Eur 1800-2020) heard at 1800 Tom Hambly in Hove; R.Nederlands via Bonaire 5.315 (Eng to S/E/W.Africa 1830-2025) 35433 at 1930 in hester; RAE Buenos Aires, Argentina 15.345 (Sp, Eng, Fr, Ger to Eur, Africa 1800-2300) 24333 at 1955 in torrington; VOA via Morocco 15.410 (Eng to Africa 600-2200) SIO433 at 2019 in Woking; RAE Buenos ires 15.345 (Sp to S.America 0000-0100) 34543 at 0025 Wallsend.

Broadcasts from several continents can usually be eard in the 13MHz (22m) band. Noted before noon ere SRI via Sottens? 13.685 (lt, Eng, Fr, Ger, Port to ustralia, S.Pacific 0830-1100), rated SIO333 at 0900 in o.Fermanagh; Monitor R via KHBI Saipan, N.Mariana 13.615 (Eng to Oceania 0800-1000 Tue-Sun) SIO222 0926 in Macclesfield; UAER, Dubai 13.675 (Eng to ur 1030-1055) 54433 at 1035 in Herstmonceux; R.Austria Int via Moosbrunn 13.730 (Ger, Eng, Fr, Sp to

# Local Radio Chart

Freq (kHz)	Station	ILR BBC	e.m.r.p (kW)	Listener	Freq (kHz)	Station	ILR BBC	e.mr.p (kW)	Listener
558	Spectrum, London	1	0.80	A.B,C,D,G,I	1161	Southern Counties R	В	1.00	B,D,G,I,J
585	R.Solway	В	2.00	A.C.D	1161	Tay AM, Dundee	1	1.40	D
603	Boss 603, Cheltenham	Ī	0.10	D.G.J	1170	Amber SGR, Ipswich	l i	0.28	B,D*
603	InvictaSG,Litt'brne	i	0.10	B,D*,G,I	1170	GNR, Stockton		0.32	D*
630	R Bedfordshire(3CR)	B	0.10	A.B.C.D.E*.G.I.J	1170				
630		В				SCR, Portsmouth		0.12	DG
	R.Cornwall		2.00	D,G	1170	Signal G,Stoke-on-T		0.20	CDJ
657	R.Clwyd	В	2.00	C,D,G,I	1170	Swansea Snd, Swansea		0.58	D
657	R.Cornwall	В	0.50	D,G	1170	1170AM, High Wycombe	1	0.25	D,E,I
666	Gemini AM, Exeter	1	0.34	D,G,I	1242	InvictaSG,Maidstone	1	0.32	B.D.I
666	R.York	В	0.80	C.D	1242	loW Radio, Wootton	11	0.50	D.G
729	BBC Essex	В	0.20	B.C.D.E.G.I.J	1251	Amber SGR, Bury StEd		0.76	B.D.1
738	Hereford/Worcester	В	0.037	D.E.G.I.J	1260	Brunel CG. Bristol		1.60	DG
756	R.Cumbria	В	1.00	D,E,G,E,S	1260	Marcher G, Wrexham		0.64	D
756	R.Maldwyn, Powys	1	0.63	C,D,G	1260	SabrasSnd,Leicester		0.29	DY
765	BBC Essex	В	0.50	B,C,D,E,G,I,J	1260	R.York	В	0.50	D
774	R.Kent	B	0.70	B,D,G,I	1278	Gt.Yks G, Bradford		0.43	D.I
774	R.Leeds	В	0.50	CDJ	1296	Radio XL, Birmingham		5.00	A* B.C.D.G.J
774	3 Counties SG, Glos		0.14	D.G.J	1305	Gt Yks G, Barnsley		0.15	C.D*
792	Chiltern SG, Bedford	di Los	0.27	BDGIJ	1305	Premier via?	di.	0.50	B,D,G,I
792		В					1		
	R.Foyle		1.00	D,H	1305	Touch AM, Newport	1	0.20	D,G
801	R.Devon & Darset	В	2.00	D,G,I	1323	S.Coast R. Brighton	1 1 1 1	0.50	B,G,1
828	Chiltern SG, Luton	1	0.20	B,D,I,J	1332	Premier, Battersea	1	1.00	B,D,1
828	Magic 828, Leeds	1	0.12	D	1332	WGMS CG, Peterboro'		0.60	B,0,J
828	R.WM	В	0.20	D	1332	Wiltshire Sound	В	0.30	D.G
828	2CR CG, Bournemouth	Ī	0.27	D.G.I	1359	BreezeAM,Chelmsford	1	0.28	B.D.E.J
837	R.Cumbria/Furness	В	1.50	A.D	1359	Mercia CG, Coventry	i	0.27	CDJ
837	R.Leicester	В	0.45				В	0.85	D.G
				B,C,D,E,G,I,J	1359	R.Solent			
855	R Devon & Darset	В	1,00	D,G	1359	Touch AM, Cardiff	1	0.20	D
855	R.Lancashire	В	1.50	A,D	1368	R.Lincolnshire	В	2.00	A,C,D,J
855	R.Norfolk	В	1,50	B,D,E,I	1368	Southern Counties R	В	0.50	B,D,G,I
855	Sunshine 855, Ludlow	1	0.15	B.D.G.I.J	1368	Wiltshire Sound	В	0.10	D.G
873	R.Norfolk	8	0.30	B.D.G.I.J	1413	Premier via ?	1	0.50	B.D.G.I
936	Brunel CG, W.Wilts	1	0.18	D.G.I	1431	Breeze AM, Southend	i	0.35	A*.B.D.E.I
945									
	Derby (Gem AM)		0.20	B,C,D,G,1,J	1431	210 CG, Reading		0.14	D,E,161
954	Gemini AM, Torquay		0.32	D,G	1449	R.Peterboro/Cambs	В	0.15	B,C,D,J
954	Wyvern, Hereford		0.16	DH	1458	R.Cumbria	B	0.50	D
963	Viva, Southall	1	1.00	B.D.G.I.J	1458	R.Devon & Dorset	В	2.00	D.G
990	R.Aberdeen	В	1.00	0	1458	Fortune, Manchester		5.00	D
990	R.Devon & Dorset	В	1.00	D.G	1458	R.Newcastle	В	2.00	D
990	Gt.Yks G. Doncaster	Ĭ	0.25	C.D.J	1458	Sunrise, London	ı	50.00	B.D.G.I.J
990	WABC, Wolverhampton	!	0.09	DJ	1458	Radio WM	В	5.00	CD
999	Gem AM, Nottingham		0.25	B,C,D,I,J	1476	CountySnd,Guildford	1	0.50	A* B.C.D.G.I.
999	Red Rose G, Preston	11	0.80	A,D '	1485	R. Humberside (Hult)	В	1.00	A,B*,C,D
999	R.Solent	В	1.00	8*,D,G,I	1485	R.Mersevside	В	1.20	B*,D,H,J
1017	WABC, Shrewsbury	1	0.70	C.D.F*.G	1485	Southern Counties R	В	1.00	B.D.G.I
1026	R.Cambridgeshire	В	0.50	B,C,D,E,J	1503	R.Stoke-on-Trent	8	1.00	B*,C.D.E.G*,J
1026	Downtown, Belfast	1	1.70	D.H	1521	MercuryXtra,Reigate	1	0.64	B,C,D*,G,I
		В							
1026	R.Jersey		1.00	B*,0,6	1530	R.Essex	В	0.15	B.D.E.GJ
1035	Country 1035,London		1.00	B,D,G,I,H	1530	Gt.Yks G Huddersf'd	1	0.74	D
1035	R.Sheffield	В	1.00	C,D,J	1530	Wyvem, Worcester	1	0.52	D,G,J
1035	N.Sound, Aberdeen	1	0.78	A,D	1548	R,Bristol	В	5.00	D,G
1035	W.Sound, Avr		0.32	D	1548	Capital G, London	Ī	97.50	B.D* G.I.J
1107	Moray Fth, Inverness	1	1.50	C.D.H	1548	City G. Liverpool		4.40	B* D.H
1116	R.Derby	В	1.20	CDIJ	1548	Gt.Yks G, Sheffield		0.74	C.D
1116	R.Guernsey	В	0.50	B*,D,G,I	1548	Max AM, Edinburgh	1	2.20	D*
1152	Amber, Norwich		0.83	B,D*	1557	R.Lancashire	В	0.25	D*
1152	Clyde 2, Glasgow	1	3.06	D	1557	Mellow, Clacton	1	0.125	B,D*,I
1152	GNR, Newcastle	1	1.80	C.D	1557	Northants SG	1	0.76	D*.J
1152	Lon,Newstalk,London	1	23.50	B.D*.G.I	1557	Sth Coast R. So'ton	1	0.50	A*,D*,G,I
1152	Pic'ly G,Manchester		1.50	D D	1584	KCBC, Kettering	1	0.04	D,J
				D				7	
1152	PlymSnd AM,Plymouth		0.32	D	1584	London Turkish R			B,D*,G,I
1152	Xtra-AM, Birmingham	1	3.00	D,J	1584	R.Nottingham	В	1.00	C,D,J
1161	R.Bedfordshire(3CR)	В	0,10	B,C,D,I,J	1584	R.Shropshire	В	0.50	D
1161	Brunel CG, Swindon	- 1	0.16	D,G	1584	Tay, Perth	1	0.21	D
1161	Gt.Yks, Hull	1	0.35	D	1602	R Kent	В	0.25	B.D.G.I

Note: Entries marked \* were logged during darkness. All other entries were logged during daylight or at dawn/dusk.

- (A) Tim Allison, Middlesbrough
- (B) Paul Bowery, Burnham-on-Crouch. (C) Noel Carrington, Sutton-in-Ashfield.

(D) Gerry Haynes, while in Talgarth,

- Powys. Sheila Hughes, Morden.
- Stephen Jones, Oswestry. George Millmore, Wootton, IoW. Tom Smyth, Co.Fermanagh.
- Tony Stickells, Thornton Heath.

# Transatlantic DX Chart

Freq kHz	Station	Location	Time (UTC)	DXer
660 770 880 1010 1130 1500 1510 1520 1560	WFAN WABC WCBS WINS WBBR WTOP WNRB WWKB	USA New York, NY New York, NY New York, NY New York, NY New York Washington, D.C. Boston, MA Buffalo, NY New York	2359 0031 0058 0233 0830 2332 0128 2345 0038	C C C F E C.E.F A.C.E.F C,E
590 650 710 920 930 940 950 1010	VOCM CKGA CKVO CJCH CJYQ CBM CKNB CFRB CFDA	CANADA St.John's, NF Gander,NF Clarenville, NF Halifax, NS St.John's, NF Montreal, PQ Cambellton, NB Toronto, ON Victoriaville, PQ	0210 2100 0220 0141 0122 0101 0130 0244 0152	B.C.D.E C B E.F A.B.C.E.F A.F A

Dxers:-

Paul Bowery, Burnham-on Crouch, Robert Connolly, Kilkeel. David Edwardson, Wallsend.

Richard Reynolds, Guildford, John Slater, Scalloway. Tony Stickells, Thornton Heath

Eur 0400-1800) 45444 at 1030 in Truro; Israel R, Jerusalem 13.755 (Heb [Home Sce relay] to W.Eur, N.America 0700-1425) 34333 at 1035 in Oxted; R.Kuwait via Kabd 13.620 (Ar to Eur. N.America 0930-1605) 43333 at 1050 in Penmaenmawr; R.Australia via Darwin on 13.605 (Eng, Chin to Asia 0900-1200) 23322 at 1121 in E.Worthing.

Later, WYFR via Okeechobee 13.695 (Eng. to N.America 1300-1400) was 45344 at 1304 in Newry; Croatian R, Zargreb 13.830 (Cr, Eng to Eur 24hrs) 55555 at 1304 in Bridgwater; R.Prague, Czech Rep 13.580 (Eng to E.Africa, N.America 1400-1427) 55555 at 1420 in Norwich; WWCR Nashville 13.845 (Eng to E.USA 1400-0100) 34323 at 1430 in Burnhamon-Crouch; WHRI South Bend, USA 13.760 (Eng to E.USA, Eur 1500-2200) 44333 at 1540 in Freshwater Bay; UAER, Dubai 13.675 (Eng to Eur 1600-1640) 44444 at 1614 in Rugby; WJCR via Millerstown, USA 13.595 (Eng 12hrs, Chin 12hrs) 25232 at 1625 in Bushey Heath; VOA via Botswana 13.710 (Eng to Africa 1630-2200) 44444 at 1845 in Kilkeel; RCI via Sackville 13.650 (Fr, Eng to Eur, Africa 1945-2200) 24232 at 1955 in Chester.

An increasing number of broadcasters are using the 11MHz (25m) band. During the morning R.Japan via Yamata 11.850 (Eng, Jap to Oceania 0700-0900) was 43333 at 0730 in Bushey Heath; Slovak R.Int, via Velke

Kostolany 11.990 (Eng to Australia 0830-0857) SIO444 at 0846 by Francis Hearne in N.Bristol; KTWR (TWR) Agana, Guam 11.830 (Eng to S.Pacific 0855-1000) 43333 at 0900 in Morden; Voice of Turkey, Ankara 11.925 (Tur to Asia 0500-1000) 34232 at 0934 in Oxted; R.Finland via Pori 11.755 (Fin, Sw, Russ, Fr, Ger to Eur 0700-2030?) 33333 at 1130 in Truro; HCJB Quito 12.005 (Eng to Caribbean 1100-1500) 43434 at 1200 in Penmaenmawr.

In the afternoon China R.Int, Beijing 11.445 (Fil/Eng to E.Asia 1200-1227) was rated 33543 at 1225 by John Parry in Larnaca, Cyprus; VOIRI Tehran 11.930 (Eng to M.East, Asia 1130-1230) 22222 at 1228 in Rugby; R.Bulgaria via Plovdiv 11.605 (Eng to Asia 1230-1330) 54444 at 1320 in Norwich; Voice of Vietnam, Hanoi 12.020 (Eng to F.East 1330-1400) 32432 at 1333 in Newry; R. Japan via Sri Lanka 11.895 (Eng to S. Asia 1400-1500) 35333 at 1400 by **Roy Patrick** in Derby; WWCR Nashville 12.160 (Eng to Eur 1400-2300) 33333 at 1400 in Stalbridge; RS Makedonias, Thessaloniki 11.595 (Gr to Eur 0600-2255) SIO332 at 1412 in Gt.Yarmouth; BBC via Skelton, UK 12.095 (Eng to Eur, N/W.Africa 0400-2215) 44454 at 1419 in Woking; R.Australia via Carnarvon 11.660 (Eng to S.Asia 1430-2057) 45444 at 1500 in Galashiels; FEBC Bocaue, Philippines 11.995 (Eng to India, S.E.Asia 1300-1600) 32342 at 1555 in Bridgwater.

Later, R.Japan via Sri Lanka 11.930 (Eng to M.East, N.Africa 1700-1800) SIO322 at 1700 in Co.Fermanagh and 33333 at 1712 in Gibraltar; R.Kuwait via Kabd 11.990 (Eng to Eur, N.America 1800-2100) SIO333 at 1834 in Macclesfield; HCJB Quito 11.960 (Eng to Eur 1900-2200) 45444 at 1945 in Ross-on-Wye; BBC via Ascension Is 11.835 (Eng to W.Africa 2000-2315) 34344 at 2000 by Bill Griffith in SW.London; BBC via Ascension Is 11.750 (Eng to S.America 2000-0200) 25443 at 2005 in Chester; R.Globo, Rio de Janeiro, Brazil 11.805 (Port 0900-0330) 34533 at 2049 in Guildford; AIR via Bangalore 11.620 (Eng, Hi to Eur 1745-2230) 22222 at 2100 by Norman Thompson in Oadby; R.Australia via Carnarvon 11.855 (Eng to Asia, Pacific 2200?-0000) 25333 at 2355 in Burnham-on-Crouch; R.Bandeirantes, Sao Paulo, Brazil 11.925 (Port 24hrs) 35553 at 0135 in Wallsend.

Good reception from many areas has been noted in the 9MHz (31m) band. During the morning R.New Zealand Int 9.700 (Eng to Pacific 0715-1206) was 34332 at 0820 in E.Bristol and 32222 at 0900 in Appleby; SRI via Fr. Guiana 9.885 (It, Eng, Fr, Ger, Port to Australia. S.Pacific 0830-1100) 44434 at 0929 in Rugby; VOA via Greenville, USA 9.590 (Eng to Caribbean 1000-1200) 32222 at 1026 by Martin Dale in Stockport; R.Australia via Darwin 9.615 (Eng to Pacific 1100-1755) 33323 at 1100 in Morden; AWR (KSDA) Agat, Guam 9.370 (Chin to China 1100?-1200) SIO111 at 1145 in Macclesfield.

After mid-day the Voice of Vietnam, Hanoi 9.840 (Eng to Far East 1330-1400) was heard at 1330 in Hove; BBC via Kranji, Singapore 9.740 (Eng to Far East 0500-1615) SIO222 at 1339 in Gt.Yarmouth; Channel Africa, Meyerton 9.530 (Eng to Africa 1600-1700) 34443 at 1625 in Wallsend; Monitor R via WSHB 9.370 (Eng to Eur 1800?-1958) 43333 at 1800 in Stalbridge; BBC via Skelton, UK 9.410 (Eng to Eur, N/C.Africa 0300-2300) SIO444 at 1800 in Co.Fermanagh; R.Nederlands via Madagascar 9.605 (Eng to Africa 1730-2025) 44333 at 1845 in Ross-on-Wye; R. Vilnius, Lithuania 9.710 (Eng to Eur 2000-2029) 44433 at 2000 in Manchester; Voice of Indonesia 9.525 (Eng to Eur 2000-2030) 33333 at 2020 in Truro; VOA via Botswana? 9.815 (Fr to Africa 1830-2030) 34333 at 2028 in Middlesbrough; VOA via Gloria, Portugal 9.760 (Eng to M.East 1700?-2200) SIO222 at 2048 in N.Bristol; RCI via Sackville 9.805 (Eng to Eur, Africa 2100-2230) 33233 at 2110 in NW.London; R.Record, Sao Paulo, Brazil 9.505 (Port 0900-0000) 33533 at 2106 in Guildford; Africa No.1, Gabon 9.580 (Fr to C.Africa 0500-2300) 45444 at 2141 in Storrington; R.Bulgaria, Sofia 9.700 (Eng to Eur 2200-2300) 44343 at 2200 in Oadby; AIR via Delhi? 9.950 (Eng to W.Eur 2045-2230) 43333 at 2211 in Norwich; R.Thailand via Udon Thani 9.680 (Eng to S.Africa, Asia 0000-0030) 44444 at 0010 in Galashiels.

In the congested 7MHz (41m) band R.Japan via Skelton, UK 7.230 (Eng to E.Eur 0700-0800) was 43443 at 0750 in Herstmonceux; Monitor R.Int via WSHB 7.535 (Eng (Various Sat/Sun] to Eur 0400-0955) 43333 at 0805 in NW.London; RFPI Costa Rica 7.385 (Eng 24hrs) 23222 at 0928 in E. Worthing; WEWN Vandiver 7.465 (Eng to Eur 1000-1200) 44444 at 1005 in Rugby; Sudwestfunk via Rohrdorf 7.265 (Ger to Eur 24hrs) 54444 at 1047 in Manchester; Polish R, Warsaw 7.285 (Eng to Eur 1800-1855) SIO222 at 1800 in Co.Fermanagh, AIR via Aligarh? 7.410 (Hi, Eng to Eur 1745-2230) 43443 at 1900 in Chester; R.Thailand via Udon Thani 7.295 (Eng to Eur 1900-2000) 53443 at 1911 in Bushey Heath; R.Nederlands via Flevo 7.300 (Eng to Africa 1830-2125) 21421 at 1930 in Oxted; R.Budapest, Hungary 7.250 (Eng to Eur 2000-2030) 44444 at

# **Tropical Bands Chart**

	Station	Country	UTC	DXer	Freq (MHz)	Station	Country	UTC	DXer
310	ABC Alice Springs	Australia	2035	EH	4.840	Heitongjiang, Harbin	China	2321	D,E,H,R,T
	ABC Tennant Creek	Australia	1927	FH,M	4.840	AIR Bombay	India	1546	F,K,L,M,R,T
48 <b>5</b> 850	ABC Katherine KCBS Pyongyang	Australia N.Korea	1927 2016	F,H,M E,T	4.840 4.845	R.Andahuaylas RTM Kuala Lumpur	Peru Malaysia	0015 1526	C F,H,T
	V of the Strait 2	China	1440	T	4.845	ORTM Nouakchott	Mauritania	2105	C.H.L.M.R.T.V
	TWR Manzini	Swaziland	1713	F	4.850	AIR Kohima	India	0500	LT
	CPBS 1, Beijing	China	1405	F,R,T	4.850	Ulan Bator 1	Mongolia	1527	H,T,V
	R.HCJB Quito	Ecuador	2250	C	4.860	AIR Kingsway(Feeder)	India	1859	B,F,H,K,M,O,R,
	R.Kara, Lome	Togo	2143	C,F,H,M,R,T	4.865	R.Alvorada, Londrina	Brazil	0008	0.500
	AIR Simla	India	1730	F,H,R	4.865	PBS Lanzhou	China	1455	C,E,F,H,J,L,R,T
	RRI Tanjung Pinang R.Sol de Los Andes	Indonesia Peru	2245 0235	C	4.865 4.870	R.Mozambique R.Cotonou	Mozambique Benin	0633 2057	R H,M,R,T
	SABC Meyerton	S.Africa	1903	C,F,H,L,R,T	4.870	Voz del Upano	Ecuador	2340	C
	AIR Guwahati	India	1520	Ţ	4.875	R.La Cruz del Sur	Bolivia	0112	Н
	TWR Shona	Swaziland	1759	F,H	4.875	R.Roraima, Boa Vista	Brazil	0910	T
	AIR Lucknow	India	1731	F,H	4.879	R.Bangladesh	Bangladesh	1507	F,H,R
	R.Pyongyang	N. Korea	1633	F,T	4.880	R. Difusora Acreana	Brazil	2335	C
	BBC via Maseru	Lesotho	2124	F,G,H,L,M,R,T	4.880	AIR Lucknow	India	1602	H,T
	RRI Bengkulu SWABC 1, Namibia	Indonesia	1536 2124	C,F,H,I,L,M,R,T	4.885 4.885	R.Clube do Para KBC East Sce Nairobi	Brazil	2330 1655	C.D.H.T F.H.L.R.T
	AIR Srinagar	S.W.Africa India	1539	H	4.890	RFI Paris	Kenya via Gabon	0358	r,n,c,n,1
	Namibian BC, Windhoek	S.W.Africa	1808	C,F,H,I,K,L,R,T	4.890	R.Port Moresby	New Guinea	2012	F,M
	R.Cultural	Guatemala	0052	L,R	4.890	ORTS Dakar	Senegal	1818	H,T
	ZBC Prog 2	Zimbabwe	2124	E.F.H.L.M.R.T	4.895	Voz del Rio Arauca	Colombia	0010	C,H,I,T,V
310	Jilin PBS, Changchun	China	2239	R	4.895	AiR Kurseong	India	0110	F,H,R
	AIR Bhopal	India	1701	F,H,M,T,V	4.895	Pakistan BC	Pakistan	1716	E,F,H,M,R,T
316	SLBS Goderich	Sierra Leone	2143	F,M,O,Q,R,T,W	4.900	V. of the Strait 2	China	1543	E,F,H,M,R,T
	Pyongyang	N.Korea S.Africa	1634	E,H,T	4.900	SLBC Colombo	Sri Lanka	1717	C,F,H,M
	R.S.Afrika SABC Meyerton	S.Africa S.Africa	1912	M C,F,H,R	4.905 4.905	R.Relogio, Rio R.Nat.N'djamena	Brazil Chad	0109 2154	H B,E,H,M,R,T
325	RRI Tanjung Pinang	Indonesia	2245	C,r,n,n	4.905	CPBS 1, Beijing	China	2207	R R
	FRCN Lagos	Nigeria	2144	C,L,M,P,R,T	4.910	RTG Conakry	Guinea	2315	C
335	CBS Taipei	Taiwan	2117	F,H,M,R,T	4.910	AIR Jaipur	India	1332	ET
345	AIR Jaipur	India	0056	R,V	4,910	RRI Bukittinggi	Indonesia	1707	H
	AiR Jammu	India	1701	F,H,M	4.910	R.Zambia, Lusaka	Zambia	1903	H,T
	Channel Africa	S.Africa	1859	FH,L	4.915	R.Anhanguera	Brazil	0755	CEUT
356 365	R.Botswana GBC R-2	Gabarone Ghana	1933 2145	F,H,L,M,R,T C,H,I,L,M,R,T	4.915 4.915	PBS Guangxi, Nanning GBC-1, Accra	China Ghana	1403 2153	C,F,H,T C,H,I,J,L,M,R,
365	AlR Delhi	India	1723	F,H,T	4.915	KBC Cent Sce Niarobi	Kenya	1916	H,M
375	R.Nacional S.Gabriel	Brazil	2345	C	4,920	R.Quito	Ecuador	0800	E,H,R,T
377	R.Nacional, Mulenvos	Angola	1856	F,M,V	4.920	AIR Madras	India	1706	F,H,L,M,O,R,T
380	NBC Blantyre	Malawi	2300	H,L	4.925	R.Difusora, Taubate	Brazil	0915	T
	R.Candip Bunia	Zaire	2049	T	4.927	RRI Jambi	Indonesia	1348	F,T
	RRI Tanjung Karang	Indonesia	2250	C	4.935	R, Difusora, Jatai	Brazil	0005	C
	Hulunbei'er, Hailar	China	1510	T C	4.935 4.940	KBC Gen Sce Nairobi	Kenya	1935 2340	F,H,L,M,R,T
	RRI Merauke BBC via Kranji	Indonesia Singapore	1703	B,C,F,H,L,M,R,Y	4.940	V of Strait, Fuzhou AIR Guwahati	China India	1355	H,R F,R,T
925	NSB (R.Tampa)	Japan	2305	C,T	4.940	R.Abidjan	Ivory Coast	2325	C
930	KBS Seoul	Korea	2310	C	4.945	R.Illimani, La Paz	Bolivia	0105	H
940	PBS Hubei Wuhan	China	1415	C,E,F,H,R,T	4.945	R.Difusora	Brazil	2306	D
	AIR Gorakhpur	India	1537	F,H,T	4.950	R.Nacional, Mulenvos	Angola	1816	F,R,T
950	Qinghai PBS, Xining	China	2300	C,D,E,F,I,T,V	4.950	V. of Pujiang	China	1210	1
955	BBC via Skelton	England	2300	A,C,J,L,U	4.950	AIR Jammu	India	1720	F,H
955	R.Budapest	Hungary	2210 1410	L	4.950 4.955	R.Madre de Dios	Peru Brazil	0050 0244	R L
960 965	Xinjiang P8S, Urumqi RFI Paris	China France	2301	F,T A.C.J,K,L,V	4.955	R Marajoara, Betem R.Nac. de Colombia	Colombia	0107	H,T
970	R.Korea via Skelton	England	2134	H,L	4.960	Mulenvos	Angola	2110	M
970	RFE Biblis	Germany	0121	į	4.960	AIR Dethi	India	1525	T
975	R.Budapest	Hungary	2200	H,J,K,L,P,S	4.960	Hanoi 2	Vietnam	1436	F
985	IRRS	Italy	1530	H,J,K,L	4.965	R.Alvorada	Brazil	2141	H,T
985	China R via SRI	Switzerland	2200	L,P,S,U,W,X	4.965	Christian Voice	Zambia	1937	F,H,L,M,N,R,T
985	SRI Beromunster	Switzerland	1825	C	4.970	PBS Xinjiang	China	1343	E,F,H,L,T
990	Xinjiang BS, Urumqi	China	1425	F,H,T	4.970	R.Rumbos, Caracas	Venezuela	0037 0106	V H
990 995	BBC via Limassol DW via Julich	Cyprus Germany	1604 2300	K A.C,J,K,L,V,W	4.975 4.975	R.Timbre, Sao Luiz Fujian 1, Fuzhou	Brazil China	1438	F
003	RRI Padang	Indonesia	1603	F. C.J.K.L.V.VV	4.975	R.Uganda, Kampala	Uganda	2036	B,F,H,L,M,R,T
012	R.Frecuencia Rioja	Peru	0032	V	4.980	PBS Xinjiang, Urumqi	China	1348	B,C,F,H,T
	Xizang PBS, Lhasa	Tibet	1517	C,F,O,T	4.980	Ecos del Torbes	Venezuela	2154	CDEHILMOR
190	CPBS Minority Sce	China	1549	F	4.985	R.Brazil Central	Brazil	0005	C,R,T
330	Xinjiang 8S, Urumqi	China	1342	F,H,T	4.990	Hunan 1, Changsha	China	1449	C,F,R,T
460	CPBS 1, Beijing	China	1334	F,T	4.990	AIR Ext. Service	India	0043	L,T
500	Xinjiang BS, Urumqi	China	1337	E,F,H,L,T T	4.990 4.990	FRCN Lagos R.Ancash, Huaraz	Nigeria Peru	2101 2332	C,H,L,R,T H,R
725 735	R.Myanmar, Yangon Xinjiang, Urumqi	Burma China	1426	E,F,H,L,T,V	4.990	R.Andina, Huancayo	Peru	0102	H,H
750	Xizang BS, Lhasa	Tibet	1344	C,F,H,L,R	5,005	R.Nacional, Bata	Eq.Guinea	2118	F,M,R,T
755	R.Educ CP Grande	Brazil	0109	R,T	5.005	R.Nepal, Kathmandu	Nepal	1443	B,F,H,T
760	Yunnan PBS, Kunming	China	2315	C,D,E,F,J,T	5.009	R.TV Malagasy	Madagascar	1800	H,T
760	AIR Port Blair	India	1535	F,H,T	5.010	R.Garoua	Cameroon	1942	F,M,R,T
760	ELWA Monrovia	Liberia	2104	FH,L,M,PR,T,V	5.010	Guangxi 2, Nanning	China	2340	C
765	R.Integracao	Brazil	2335	C	5.010	AIR Thiru puram	India	0108	L,R
765	R.Rural, Santarem	Brazil	0117	H	5.014	R.Pioneira, Teresina	Brazil China	0826	R
765 765	Brazzaville RRI Medan	Pep.Rep.Congo Indonesia	2305 1627	L,R H	5.020 5.020	PBS-Jiangxi Nanchang La V du Sahel, Niamey	China Niger	1543 2040	C,D,F,H,J,M,R F,H,M,R,T
770	Centinela del Sur	Ecuador	2320	C,H	5.020	SLBC Tamit Home Sce.	Sri-Lanka	1604	F, T, IVI, N, I
	FRCN Kaduna	Nigeria	1928	G,H,L,M,R,T	5.025	R.Parakou	Benin	2025	H,M,R,T
775	AIR Guwahati	India	1411	F,H,R,T	5.025	R.d Transamazonica	Brazil	2302	0
783	RTM Bamako	Mali	1933	C,H,L,M,R,T	5.025	R.Rebelde, Habana	Cuba	0100	Н
790	Azad Kashmir R.	Pakistan	1529	F,H,R,T	5.025	R.Uganda, Kampala	Uganda	2046	F,H,M,R,T
795	R.Douala	Cameroon	0034	V	5.030	AWR Latin America	Costa Rica	2320	D,H,O,R
900	CPBS 2 Beijing	China	1406	F,H,R,T	5.035	R.Aparecida	Brazil C Africa	2345	C,T
300 300	AIR Hyderabad LNBS Lesotho	India Maseru	1734 1933	F,H,R,T F,H,L,M,R,T	5.035 5.040	R.Bangui PBS Fujian, Fuzhou	C.Africa China	0435 1435	T E,H,T
905	R.Nac.Amazonas	Brazil	2321	C,R	5.040	L.V. de Yopal	Colombia	2227	D,L,T
315	R.Difusora, Londrina	Brazil	0115	H.	5.040	Voz del Upano, Macas	Ecuador	0058	H
315	R.diff TV Burkina	Ouagadougou	2150	C,L,M,R,T	5.045	R.Cultura do Para	Brazil	0010	C,H
815	R.Pakistan Karachi	Pakistan	1524	H	5.047	R.Togo, Lome	Togo	2107	C,G,H,L,M,Q,
B20	La Voz Evangelica	Honduras	0037	V	5.050	Guangxi FBS, Nanning	China	1401	C,F,T
	AIR Calcutta	India	1435	F,H,R	5.050	Haixia 1	China	2158	B,C,D,H,M
	Xizang, Lhasa	Tibet	1519	F.H.R.T	5.050	R.Tanzania	Tanzania	1906	E,H,L,Q,R,T
B20	R Cancao Nova	Brazil	0115	H,T	5.055	RFO Cayenne(Matoury)	French Guiana	0745	H,R,T
820 825	ZBC R-4	Zimbabwe	2103	F,H,M,R,T	5.055	TWR Manzini	Swaziland	1915	H
820 825 828	Hillstoness Cabanasa	Botswana	1936	L,M,R	5.060	PBS Xinjiang, Urumqi	China	1349	B,E,F,H,T
820 825 828 830	R.Botswana, Gaborone	Thailand	1418	F,T C,E,H	5.060	Sist d'Em Progreso	Ecuador	0038	L,V
820 825 828 830 830	.R.Bangkok			CER	5.065	R.Candip, Bunia	Zaire	1820	EH
820 825 828 830 830 830	R.Bangkok R.Tachira	Venezuela	2335				Coloration		CCIOD
820 820 825 828 830 830 830	R.Bangkok R.Tachira R.Reloj	Venezuela Costa Rica	0114	H,T	5.075	Caracol Bogata	Colombia	2355	C,G,L,O,R
820 825 828 830 830 830 832 833	R.Bangkok R.Tachira R.Reloj R.Buenaventura	Venezuela Costa Rica Colombia	0114	H,T R	<b>5.07</b> 5 <b>5.09</b> 0	Taiwan 2 Sce, Beijing	China	2355 1200	T
820 825 828 830 830 830 832	R.Bangkok R.Tachira R.Reloj	Venezuela Costa Rica	0114	H,T	5.075			2355	

Charles Beanland, Gibraltan Chailes Beanland, Globaldal, Paul Bowery, Burmham-on-Crouch, Robert Connolly, Kilkeel, John Eaton, Woking, David Edwardson, Wallsend, P.Gordon Smith, Kingston, Moray. (H) Gerry Haynes, Bushey Heauu. (I) Simon Hockenhull, E.Bristol. (J) Sheila Hughes, Morden. (K) Rhoderick Illman, Oxted. (L) Eddie McKeown, Newry. (M) Fred Pallant, Storrington.

(N) John Patry, Lamidad, Cyprus.
(O) Roy Patrick, Derby.
(P) Clare Pinder, while in Appleby.
(O) Peter Pollard, Rugby.
(R) Richard Reynolds, Guildford.
(S) Chris Shonen, Norwich.
(T) John Slater, Scalloway.

Andrew Stokes, Leice (W) Ted Walden-Vincent, Gt. Yarmouth (X) Stan Watkins, N.W.London(Y) Thomas Williams, Truro.

Quarterly List of Equipment Used LM&S for \$ February, \$ March, \* April '96 Tim Allison, Middlesborought, Lowe HF225 + r.w.

Richard Bealey, Exeter, Tiro R2000 + r.w.

Charles Beanland, Gibrattar, Sangean ATS803 + a.t.u. + 6m wire or AA2.

Darnen Beasley, Bridgwater, Yassu, FRG100 + a.t.u. + 15m wire.

Paul Bowery, Burmarn-on-Croust. Sangean ATS803 + a 4m wire.

Vera Brindley, Woodhall Spa. Sangean ATS803A, Saisho SW3000 + r.w.

Kenneth Bück, Edinburgh Lowe HF225 + loop or r.w. Panasonic portable.

Neel Camington, Sutton-in-Ashfeld Lowe HF225 + r.w.

Robert Connolly, Kilksel: JRC NRDS25 + Datong AD370.

Bemard Curtis, Stalbridge, Tatung TMR7802 + r.w. or rod or loop.

Martin Dale, Stockport: Sangean ATS803A + Howes a.t.u. + 23m wire.

Ron Damp, Worthing Racal RA17 + Mag Balun + 14m wire or two band.

Windown, Stardrews. Lowe HF150 + a.t.u. + 60m wire or 1m so loop.

John Eaton, Woking: Lowe HF225 + Datong AD270 or a.t.u. + t.w.

Jim Edwards, Wigar-JRC NRDS35 + 30m wire.

Bavid Edwardson, Wallsend, Tiro R600 + Balun + invert V trap dipole or spiral loop.

Stan Evans, Heistmoncoux. Kenwood R2000 + Balun + 11m wire in loft. David Edwardson, Wallsend, Tina RR00 + Balun + invert V trao dipole or spire Shan Evans, Herstmonceux, Enwood R2000 + Balun + 11m wire in loft. Robert Frost, Feliostowe: Not stated. Peter Gordon-Smith, Kingston, Moray, Icom R72 + a.t.u. + inverted V dipole. Michael Griffin, Ross-on-Wye I wow HFZ25 + a.t.u. + 45m wire. Bill Griffith, SW London: JRC NRDS35 + 25m wire. Tony Hall, Freshwater Bay, IoW. Yaesu FRG-7+ r.w. or RF,B45 Tom Hamiby, Hove: Not stated Ton Hamiby, Hove: Not stated Ted Hams, Manchester Roberts RC818 Ted Hams, Manchester Roberts R0318
Gerry Hames, Sushey Heath: Kenwood R5000 + Mag Balun + 40m wire,
Gerry Haynes, while in Talgarth. Kenwood R5000 + Kiwa Ioop.
Francis Hearne, N. Bristol: Sharp W01370 + r.w.
Francis Hearne, while in SW Hondoru: Uni-com multiband portable.
Simon Hockenhull, E. Bristol: Roberts R817 or Bush TR130
Sheila Hughes, Mortens Sony IC776000S; Panasonic DR48 + 15m invert L.
Broderick Illman, Dated: Kenwood R5000 + AN-1 or Mag Balun + r.w.
Stephen Jones, Oswestry, Sanya DDX W7 Hi-fi + r.w. Stephen Jones, Uswestry, Sanyo DUX, WY Hi-Hi + r.w. Tim Joy, Weston-super-Mare: Not Stated. Ross Lockley, Galashiels Realistic DX-300 + a.t.u. + 20m wire or Sangean AT S803A. Laurence Mason, Hassacks: Roberts 801 or Grundig Yacht Boy 400 + 4m wire. Eddie McKeown, Newny, Tatung TiMR 7602. George Millmore, Wootton, LOW Racal RAT7L or Sangean AT S803A + loop. Denis Mulkeen, Co. Mayo. Sangean AT S803A + 10m wire. Fred Pallant. Storrington: Tifo R2001 + Howes CTUB at.u. + r.w. John Pam Langea. Corusis Replaistic DX 400 + r.w. Fred Pallant, Stormogton: Tion FX/2004 - Howes CTUB at tu + r.w.
John Pamy, Lamace, Cyprus Realistic DX 400 + r.w.
Roy Patrick, Derby: Lowe HF 125 + 22m wire.
Clair Prinder, while In Applety, JRC NRID525 + Yaesu FRT 7700 + 16m wire.
Clare Pinder, Gaspoy, Somy ICF20010 + r.w.
Peter Pollard, Rugby, Somy ICF20010 + r.w.
Philip Rambaut, Macclesfield: Int. Marine Radio R. 700M + r.w.
Richard Reynolds, Guildford: Sangean ATS9034 + a.t.u. + 10m T.,
Harm Richards, Barton-an-Humber, Grundig Satellit 700 + AD270 or r.w. or Grundig
Yasher Boy or Marss in MRAIDOR. Yacht Boy or Matsui MR4099. Yacht Boy or Matsu MR4099.

Alan Roberts, Ouebec, Canada Lowe Europa + 11m wire or vertical dipole.

Eric Shaw, Chester Lowe HF225 - 7m wire.

John Stater, Scalloway, Shetland Lowe HF150 + at.u. + 20m wire.

John Stater, Scalloway, Shetland Lowe HF150 + at.u. + 20m wire.

Tom Smyth, Co Fermanaph, Sangean ATS803A or Morphy Richards R191.

John Stevens, Larger Hammarlund H0180 or Loran R70 + r.w.

Tony Shidells, Thornton Health, Yaseu, PRG7700 + 25m wire.

Anterous Sheeper Leisenter Large HS1670, 1 5 Fayering or Smy MV4/Iman. Andrew Stokes, Leicester, Lowe HF150 + 15m wire or Sony Walkman. Redge Tebbits, Penmaenmawr, Lowe HF225 + r.w. Norman Thompson, Oadby, Matsui MR4099 + 20m wire in loft. Phil Townsend, London; Lowe HF225 + preselector or a.t.u. + r.w. or loop, Peter Utring, Lowestoft: Tris 98-29 Teaf Walden-Vincent, Gt. Yarmouth: Sangean ATS803A Stam Wattins, W.W.London: Sangean ATS803A + 30m wire. Stan Wattins, while in S.W.London: Sangean ATS803A + built-in whip.

2000 in Morden; Israel R, Jerusalem 7.415 (Eng to Eur, N.America 2000-2030) SIO333 at 2025 in N.Bristol; R.Australia via Carnarvon 7.260 (Eng to S.Asia 1430-2100) 32222 at 2030 in Truro; R.Romania Int, Bucharest 7.195 (Eng to Europe 2100-2156) 32222 at 2100 in Appleby; CPBS China 7.504 (Chin [CNR-1] 2000-1735) heard at 2138 in Guildford; WEWN Vandiver 7.425 (Eng to N.America 2000-1400) 32532 at 2144 in Bridgwater; R.Africa, Eq.Guinea 7.190 (Eng 1650-2300) SIO333 at 2222 in Gt. Yarmouth; Croatian R via Deanovec 7.370 (Eng [News] to USA 2300-2305) 45333 at 2303 in Ross-on-Wye; Monitor R via WSHB 7.510 (Eng to Eur, Africa 2000-0000) 55434 at 2320 in Freshwater Bay; R.Prague, Czech Rep 7.345 (Eng to N.America 0000-0027) 33333 at 0015 in Kilkeel; R.Yugoslavia, Belgrade 7.115 (Eng to E.USA 0100-0130) 55545 at 0100 in E.Bristol.

Thomas Williams, Truro: Sharp 5454 or Gundig Yacht Boy 206.

In the 6MHz (49m) band R.Nigeria, Ibadan 6.050 (Eng, Yor, Edo, Iga, Urh 0430-2305) was 32222 at 0600 in Scalloway; WHRI South Bend 5.760 (Eng to USA? 0400-1000) 44333 at 0645 in Morden; HCJB Quito 6.050 (Eng. to Eur 0700-0830) 33333 at 0740 in NW.London; HCJB Quito 5.900 (Eng to S.Pacific 0700-1130) 43333 at 0750 in Norwich; R.Cancao Nova, Brazil 6.105 (Port 24hrs) 54433 at 0818 in Guildford; WEWN Vandiver 5.825 (Eng to Eur 2100-1000) SIO433 at 0937 in Macclesfield; R.Australia via Shepparton 6.090 (Eng to Asia 1430-1900) 12431 at 1739 in Manchester; R.Pyongyang, Korea 6.576 (Eng, Fr to Eur, M.East, Africa 2000-2150) 33322 at 2037 in Bridgwater; VOFC Taiwan via WYFR Okeechobee, USA 5.810 (Eng to Eur 2200-2300) 33333 at 2200 in Appleby; WEWN Vandiver 5.825 (Eng to Eur 2100-1000) 44334 at 2215 in Rugby; BBC via Antigua 5.975 (Eng to C/S.America 2100-0600) 32432 at 2254 in Woking; WHRI Noblesville 5.745 (Eng to E.USA 2200-1500) 45334 at 2300 in Freshwater Bay; XEQM Merida, Mexico 6.105 (Sp 1200-0600) SIO223 at 0411 in Gt. Yarmouth.

# TRADING POST

Please write dearly in BLOCK CAPITALS - up to a maximum of 30 words plus 12 words for your address, and send it tagether with your payment of £6.00 (£4.00 subscribers), to Zoë Shortland, Trading Post, Short Wove Magazine, Arrowsmith Court, Studion Approach, Broadstone, Darset BH18 8PW.

If an order form is not provided due to space constraints, a form from a previous issue can be used as long as the cornerflash or Subscriber Number is attached as proof of purchase of the magazine.

Adverts appear on a first-come-first-served book. If there is not enough space to feature a Trading Post ad in the issue you request it is automatically entered into the next one. All queries to Zoë Shortland on (01202) 659910.

We cannot accept advertisements from traders, or for equipment which is illegal to posses, use or which cannot be licensed in the UK.

### For Sale

Alinco DJ-X1 hand-held receiver 2-900MHz, a.m.f.m./w.f.m., 100 memories, search, scan, manual tune, usual features, very sensitive, clean condition, fully working, two flexi aerials, manual, £95. Mail order only. Peter, Essex. Tel: (01268) 287176 answermachine at times.

AOR AR2002, very good condition, manual, p.s.u., car lead a/e, regret box destroyed, loft a/e 18m 5DFB, 20m RG58 cable, never used, consider exchange for s.w. receiver or sell, £220. Tel: Herts (01488) 356923 anytime.

AOR AR8000, mint condition, little used, NiCads, charger, case, manuals, boxed and two BNC extra aerials, postage included. No offers, £235 for quick sale. Tel: Plymouth (01752) 407664 mornings or evenings.

AOR AR8000, £275. ICF SW100E, £150. Optronics mini counter 3300, £90. Realistic PRO-2035, £200. Timewave DSP-9, £125. All as new and boxed. Chris, Southampton. Tel: (01703) 282366.

AOR AR2700, mint condition, seldom used, NiCads, charger, telescopic whip, power lead with cigar lighter, plug, manual, boxed, £210 o.n.o. Tel: W. Midlands 0121-745 9849.

Classics, B40, Eddystone 680, BC348, Drake 28, all working, 'phone for details. HRO collection, seven sets, five power packs, tons of coils, two speakers, valves and spares, make an offer. Tel: W. Midlands (01543) 378513

Complete Timestep weather satellite receiving system. Proscan receiver, Prosata decoding card, Turnstile antenna, preamplifier, power supply, speaker, coax, leads, requires 286PC or better. Also PCTrack prediction software, £250 complete. Peter, Saundersfoot. Tel: (01834) 811761 before 9pm.

Computer disk, ABC world airways flight guide on disk, microsoft windows, single user version, ready to use, world-wide access to airlines, airports, airlines, etc., latest March edition, £40. Tel: Oxford (01865) 749374.

Dewsbury Electronics Morse Tutor, £25. Tel: Cambs (01799) 584223.

Drake R8E receiver, immaculate with manual, £875. ERA Microreader (version 4.1), £80. Tel: Northampton (01604) 34504.

Eddystone receivers, 870A, EB35, 750, 770U, 770R, all nice condition as I already have these. Still seeking 960, 930, 890, can you help? Peter, Surrey. Tel: (0374) 128170 anytime.

ERA Microreader MkII, Rev 4.1T, £90. G4JP0, Elmswell. Tel: (01359) 242161.

FRG-7, like new, £180. ATS-803A boxed, £80. Both with instructions. Vintage Murphy type A122, beautiful and Ultra R786 mains/batt., offers invited. Reed, Malton. Tel: (01653) 693028

Icom IC-7000 all mode communication receiver, 25-2000MHz, perfect condition and working order, complete with full service and owners manuals, box, mobile mount and d.c. adapter lead, £620. Tel: (01494) 439217.

Icom IC-R7000 h.f. receiver, 25/2000MHz, excellent condition with manual and original packing, £500. Tel: Salisbury area (01722) 718266.

Icom IC-R71E base receiver, 100kHz to 30MHz

and Yaesu FRT-7700 antenna tuner, both excellent condition with manuals and original packing, £525. Tel: Salisbury area (01722) 718266.

Icom IC-R71E receiver, v.g.c., £500 o.n.o. Also Trio TS-830S RX-TX, v.g.c., £500 o.n.o. Both excellent performers. Rik, Manchester. Tel: 0161-436 7224

Icom R-7000 with remote control, CI-V interface, cables, air ranger colour notebook PC, 25MHz (ungradable), 200MB HD with Scanstar professional software, Windows for Workgroups, complete computer scanning package, £1600. Tim, Bucks. Tel: (01494) 677773/672281.

Inmarsat A. communication satellite receive system, as new, £80. Datong FL3 audio filter, £70. Scanmaster discone aerial, unused, £25. G. Denman, 24 Ascot Road, Portsmouth, Hants PO3 6EY, Tei: (01705) 787693.

Kenwood R-1000, £275. VT-225, NiCads, charger, leather case, boxed, £185. Signal R-532, NiCads, leather case, £100. Wanted AR8000, part swap? John, Norfolk. Tel: {01379} 652043 evenings and weekends.

Kenwood R-5000 with YK88SN filter and 12V kit, mint and boxed with manuals, £570. Simon, Bristol. Tel: 0117-963 7108.

Lowe HF-225 Europa with keypad, whip active antenna and handbook, immaculate condition, £550 o.n.o. Tel: Essex (01702) 523000.

**Lowe HF-225 Europa**, one year old, pristine condition, £450 o.n.o. Cash only please and buyer to inspect and collect. Tel: Glos (01242) 519281.

Lowe PR-150 pre-selector, £125. Lowe SP150 speaker, £125. Both include manuals, leads, etc., both mint condition or exchange for Yaesu FRG-7700 receiver. Tel: Liverpool 0151-259 2456

Magazines: Short Wave Magazine 1991, 1992, 1995. Practical Wireless 1992, 1993, 1994, 72 copies, £60 the lot. Buyer collects. Tel: Leeds 0113-286 2296 mornings.

Mapsat 2 Maplin weather satellite receiver, NOAA and Meteosat, brand new, not used, reason new flat, no antenna space, cost, £400, will sell for, £275. John Henry, Leeds. Tel: 0113-261 1052

Nevada Scan Master aerial, 25-1500MHz in fibreglass tube, 1.1m, v.g.c., little used, £22 inc. postage. Tel: Lincs (01406) 424215.

NRD-525, matching speaker, u.h.f./v.h.f. converters, £500 o.v.n.o. AR8000 leather case, boxed, £245. John Trevett G4GKX, Wimborne. Tel: (01202) 690599.

Owner up-dating, have Sony ICF-SW77, 29.995MHz, u.s.b./1.8.b. 160 mems and labelling, ear 'phones, original pack, p.s.u., £220 and ERA Microreader, p.s.u., both items four months old, £90. J. Bonfils, 47 Forest Park, Lexlip, Co. Kildare. Tei: (01624) 4871.

PK232MBX, £185. ICS Synop weather plotting programme for PK232, £60. ICS PC Pakratt II, £25. Hoka Electronics code 3, V, 4.14 1994 oscilloscope, auto calssification, synop, pactor, special FEC systems (4) ASCII save to disk storage, cost, £599, bargain at, £385. Timewave DSP 94 digital filter, £150. Tel: (01492) 515240.

PRO-2035, immaculate condition, very little used (owing to owners eyesight trouble) 25-1300MHz, instruction book, aerial, wide range

coverage with 1000 channels, £260 o.n.o. Mac, Northampton, Tel: (01327) 842285 anytime.

PRO-44 scanner, £100 o.n.o. JIM M-75 preamplifier, £30 o.n.o. Both mint, boxed with instructions. Tel: Essex (01702) 555395.

Racal RA117 A1, not working, free on collection. A. P. Howell, 18 Ashendone Road, Bayford, Nr. Hertford SG13 8PX.

Racal RA17 in v.g.c., £125. Realistic DX302 in v.g.c., £80. Tom Burke, 42 Albert Road, Cleethorpes. Tel: (01472) 602335.

Racal RA17L communications receiver, 1-30MHz, very good, clean condition, handbook and circuits, £145 o.n.o. Signal R-532 airband receiver, vh.f., 110-140MHz, rechargeable batteries, a.c. charger, handbook, £95 o.n.o. Peter Kay on 0151-481 0662 (work) or (0370) 264559 (mobile).

Rediffussion R500 professional h.f. receiver, standard frequency, memories, direct entry, cost thousands of pounds, £550 o.n.o.
Exchange PRO RX Racal RA1772, excellent receiver, manual, £700. Eddystone 1837/2 digital receiver, manual, £350. Racal RA1217, £300. Eddystone 1650 RX, £1150. NRD505 classic RX, like new, offers. Sony ICP2001D Airf.m./a.m./s.w., y.g.c., £150. Panasonic B600, excellent radio, £200. Tel: London 0181-813

Roberts RC818 radio/cass. in unmarked condition, boxed, complete with all bits and pieces, p.s.u., etc., £125. Tel: Merseyside (01704) 877234.

**RSGB Callbook '96**, £6. Howes a.t.u., new, £25. Tel: Warwick (01295) 670749.

Sangean ATS-803A with mains adapter and instruction book, boxed, perfect, half price bargain, £60. Tel: Portishead (01275) 847834.

Sony CRF-320, best of Sony, 32 bands, digital, m.w., l.w., f.m., 1-30MHz, £375. Sony 2001 D. Air, f.m., excellent, £160. Eddystone 1837/2 digital, £350. Racal 1217 solid state, £250. 17L, £120. JRC NR5055, mint condition, offer. Panasonic DR3100, excellent radio, f.m., m.w., l.w., 1.6-30MHz, like new, £180. Tel: London 0181-813 9193.

**Sony PR080** a.m./f.m./s.s.b., case, very good, £160. AIR-7 150-2194kHz+p.s.b./AIR, excellent, £170. Tel: Malvern (01684) 540984.

**Tatung TMR7602**, £70. Grundig Yacht Boy 230, £40. Tel; London 0181-671 8945.

Versa Tower mobile mast, 10m high, four sections including head unit, winches and detachable base plate, £850. 4m torr AKD4001, £100. Datong r.f. speech processor, model RSP, £55. Yaesu microphone MM-188, £12. Steve G8FAK, Bucks. Tel: (01286) 720161.

Yaesu FRG-100 receiver with keypad, as new, boxed with manual, still under guarantee, £380. Richard, Cheltenham. Tel: (01242) 239196.

Yaesu FRG-7 receiver, excellent condition With manual and extra narrow s.s.b./c.w. filter, sell for, £120. Will deliver for small extra charge. Paul, Aylesbury, Tel: (01296) 612643 or mobile on (0385) 392401.

Yaesu FRG-8800 h.f. receiver, mint condition, £325 o.n.o. May part exchange with AOR2002 scanner or similar. Yoko multiband TV u.h.f. v.h.f. tuner, 5in screen, £20. Tel: Luton (01582)

Yaesu FRG-8800 with FRV-8800 v.h.f. converter, £410. FRT-7700 a.t.u., £40. FIF0232C interface, £50. Receiver just realigned at factory and in g.w.o., immaculate condition with manual and boxes. Harry Martin, Aldershot. Tel: (01252)

Yaesu FRG-9600 MkII, 60-950MHz, all-mode, manual, power supply, original box, packing, mint, £270. Hamgear PMX long wire preselector a.t.u., 1-7-34MHz, built-in power supply, as new, £40. Tel: E. Yorks (01377) 257621 evenings 6-9pm.

Yaesu FRG100 receiver, boxed, mint condition, £320. Racal RA1218 receiver, large electronic freq. read-out, 0-30MHz, v.g.c., large manual with circuits, £350. Tel: Derby (01332) 739440.

Yaesu FT-480R 2m tscvr with p.s.u., Trio TS-520S h.f. trscvr, s.w.r. meters, a.t.u., tubular mast with rotator, Altai dip meter, Britcomm safetune. Station closing. Offers. G4PWY, Tel: (01332) 519281.

Yupiteru MVT-8000 base and mobile scanner, 8 to 1300MHz, complete, no gaps, manual and aerial, charger, etc., only, £195 o.n.o. Global AT1000 a.t., antenna matcher, only, £25. Andy, Suffolk. Tel: (01449) 775395.

Yupiteru MVT7100 scanner, boxed with all accessories, including manual and charger/mains unit, also case and Scanning Directory. All excellent condition, very little used, £225. Tel: Cornwall (01726) 63574.

Yupiteru VT125 MkII hand-held airband receiver (scanner), memories, signal meter, NICads, charger, backlight priority, delay search, mains, 12V, boxed, case, only, £110 includes post. Tel: Warwick (01295) 670749.

# Wanted

A 'nice' pair of headphones 2/4K $\Omega$  to complete a crystal set. I will exchange for an equally 'nice' radio component. Please write first and I will telephone back. D. Allen, 67 Medoc Close, Cheltenham, Glouce stershire GL50 4SP.

AOR AR8000 UK receiver, in mint condition, cash waiting. Excellent price paid. Cannot travel far to collect. Adam, E. London area. Tel: 0181-553 3171 evenings.

Crystal sets, early 1920s valve radios wanted in any condition, good prices paid by private collector. Tel: London (answerphone) 0181-993

Eddystone EC10, EB35, EB36, EB37, 960, 930, 890, 870A, Mimco cabin feeder, EC958, etc. Also scrap sets for spares. A few doubles for sale. Lepino, Surrey. tel: (01374) 128170 anytime.

Icom IC-R100, good condition, boxed with manuals, etc., w.h.y.? D. Fraser, Aberdeenshire. Tel: (01467) 625038 evenings.

Lowe HF-150 receiver in good condition, collection possible. Tel: Dorset (01202) 886617 anytime.

Newnes Butterworth Book of Transistor Parameters, Data Publications, Television Servicing, complete volumes of PW 1960-1969, complete volumes of PE 1965-1969 and Model Boat Radio Control depicting the Northern Star. Peter Vlietinck, Woodside House, St Lukes Hospital, Woodside Avenue, London.

Signal R-537S or similar early signal airband receiver prior to the R-532 model. Tel: Surrey (01483) 861293.

Signal R535 in very good condition, preferably with manual, prepared to collect (within reason!). Mark, Essex. Tel: (01708) 222986

Sinclar memorabilia for my collection. Looking especially for: micro amplifier, slimline radio and watch calculator. Enrico Tedeschi, 54 Easthill Drive, Portslade, Brighton BN41 2FD. Tel/FAX: (01273) 410749 anytime.

# Exchange

Collins 75S-3C wanted, p/x NRD535 ECSS + BWC + 1.8kHz filter or sell, £1300. Drake 2C c/w Sp-Q + new 15W 5W (R4-C), v.g.c., £120. Bill. Glasgow, Tel: 0141-562 4571.

Kenwood TS-530SP transceiver 1.8 to 30MHz, mint condition plus manual, for general coverage receiver of equal quality. Paul, Hants. Tel: (01705) 352707.

Lowe HF-225 and Easy Reader DM1000 for

good base scanner. Tel: Edinburgh 0131-339 5761.

SWM APRIL 96 TP

# SUBSCRIPTION RATES enquire **SHORT WAVE MAGAZINE - 6 MONTHS** for FOR ALL MAIL ORDER PURCHASES IN ☐ £13.15 (UK) ☐ **£15.00** (Europe) airmail ☐ £16.00 (Rest of World) rates SHORT WAVE MAGAZINE **SHORT WAVE MAGAZINE - 1 YEAR** ☐ £25.00 (UK) ☐ £28.00 (Europe) ☐ £30.00 (Rest of World) **SPECIAL JOINT SUBSCRIPTION WITH PRACTICAL WIRELESS (1 YEAR)** □ £45.00 (UK) □ £54.00 (Europe) □ £58.00 (Rest of World Airsaver) Please start my subscription with the .....issue. SPECIAL OFFER page 59 CREDIT CARD ORDERS TAKEN ON (01202) 659930 ☐ Please send me..... Garmin GPS 38 Personal Navigator(s) between the hours of 8.30am - 4.30pm. Outside these hours with 1 year's subscription @ £219.95 + £6.00 P&P your order will be recorded on an answerphone SUBS CLUB page 59 ☐ Please send me..... Garmin GPS 38 Personal Navigator(s) @ £199.95 each + £6.00 P&P £ **FAX ORDERS TAKEN ON (01202) 659950** Or please fill in the details ticking the relevant boxes, a photocopy will be (overseas readers please enquire). acceptable to save you cutting your beloved copy! **BINDERS** To: PW Publishing Ltd., FREEPOST, Arrowsmith Court, ☐ Please send me .... SWM Binder(s) Station Approach, Broadstone, Dorset BH18 8PW. @ £5.50 each. Postal charges: £1 for one, £2 for two or more **PAYMENT DETAILS** (UK & overseas surface) Name..... ☐ Please send me the following books .....Postcode ...... Telephone No..... I enclose cheque/PO (Payable to PW Publishing Ltd.) £ Charge to my Access/Visa Card the amount of Card No. Postal charges. Valid from. UK: £1 for one, £2 for two or more. £ Overseas: £1.75 for one, £3.50 for two or more. **NEW FASTER NEXT DAY SERVICE (UK)** Orders are normally despatched by return of post but please allow 28 days for delivery. Prices (For orders received am) £3.75 £ correct at time of going to press. Please note: all payments must be made in Sterling **GRAND TOTAL** £ CREDIT CARD ORDERS TAKEN ON (01202) 659930 **FAX ORDERS TAKEN ON (01202) 659950** TRADING POST FOR SALE/WANTED/EXCHANGE maximum 30 words PLEASE WRITE IN BLOCK CAPITALS I enclose Cheque/P.O. for £.....(£3.00) Made payable to PW Publishing Ltd. Name . Credit Card Details Post Code (30) Card Number VISA (ApproCure) CONTACT DETAILS maximum 12 words PLEASE INSERT THIS ADVERTISEMENT IN THE NEXT AVAILABLE

78

ISSUE OF SHORT WAVE MAGAZINE

# 







TO ORDER: PLEASE USE THE ORDER FORM ON PAGE 78 OR TELEPHONE THE CREDIT CARD HOTLINE ON (01202) 659930 (24 HOURS)

The books listed have been selected as being of special interest to our readers. They are supplied direct to your door. Many titles are overseas in origin.

# LISTENING GUIDES

# Airband (

### AIR BAND RADIO HANDBOOK 5th Edition

David J. Smith Air band radio listening enables you to listen-in on the conversations between and salor harders are the ground who control them, and is an increasingly popular and fascinating hobby. A new chapter on military air band has been added. The author, an air traffic controller, explains more about this listening hobby. 192 pages. £9.99

### AIR & METED CODE MANUAL 14th Edition

Joerg Klingenfuss
Detailed descriptions of the World Meteorological Organisation Global Telecommunication System operating FAX and RTTY meteo stations, and its message format with decoding examples. Also detailed description of the Aeronautical Fixed Telecommunication Network amongst others. 358 pages, £20.00

# AIRWAVES 96

The Complete HF/NHF/UHF Aviation Frequency Directory Much of the more obscure (especially military) information is made accessible in this volume. Not only are facilities/activities listed, giving their frequencies, but also there are reverse lists - when the frequency is known, the allocated user can be

Airways sectors are listed so much more clearly than in the Supplements. The main transponder code groups are included. In fact, the book covers all the way from h.f. up to u.h.f. 100 pages £8.95

# AIRWAVES EUROPE

This spirally bound book is published in a similar format to *Aliwaves* 95 and contains over 5000 aviation frequencies. There are v.h.f./u.h.f. civil and military airband frequencies given for 38 countries and their dependencies in east and west Europe. A must for airband enthusiasts both in the UK and Europe. 124 pages. £9 50

### CALLSIGN 96

The Civil & Milliary Aviation Callsign Directory Intended for the aircraft and radio enthusiast to use as a stand alone reference, or as a partner to Airwaves 95. Over 5300 military and 3000 civil callsigns are covered in

# FLIGHT ROUTINGS 1995

Compiled by T.T. & S.J. Williams
This guide was produced with the sole aim of assisting airband listeners to quickly find details of a flight, once they have identified an aircraft's callsign. Identifies the flights of airlines, schedule, charter, cargo and mail, to and from the UK and Erre and overflights between Europe and America.

140 pages £6.50

# HIGH IN THE SKY

Davis Barker & McKenzie
This new edition comprises ten sections. The first seven sections are an introduction of radios, antenna and radio communications, information about airways, sections covering wth, fand th, aeronautical communications, and a brief look at ACARS. The majority of the book is taken-up by section eight, which lists all known Selcatils in three different sequences (by artinle/operator, by selcall and by registration). The 9th section is devoted to Selcalls used by executive jets, these are separate, since these Selcalls are not always lixed. Mostly re-written this volume contains the all-important frequency listings for the aeronautical networks airlines, the military and the commercial networks.

# THE AIRBAND JARGON BOOK

Designed to give the newcomer some guidance on what to expect from Airband and

Designed to give the newcomer some gludance on what to expect from altratio and how to extract the most from listening to it.

This guide is essential reading for those not involved in the aviation industry. It gives a valuable insight to many aspects of aviation. Explained are the principles of Ariband recognion, aircraft instrumentation, radio services, weather navigation, etc. and air traffic control, to list but a few. Read this book and you could well be

72 pages. £6.95

# UNDERSTANDING ACARS 2nd Edition

Aircraft Communications Addressing and Reporting System Ed Flynn

Here is the information you need to understand and decode the Aircraft Communications Addressing and Reporting System, otherwise known as ACARS beals with the equipment needed as well as message format and type. 80 pages. £9.95

# WORLDWIDE AERONAUTICAL COMMUNICATIONS FREQUENCY DIRECTORY 2nd Edition

Robert E. Evans

rought c tyans. This book covers aeronautical radio communications, voice and digital, within the range of h.i. and vh.f./u.h.f. frequency bands. Commercial, military and paramilitary operations are included. Divided into logical sections, it provides useful information and frequencies on almost anything and everything airband. 260 pages. £19.95

# WORLDWIDE AERONAUTICAL HF RADIO HANDBOOK

Wallyin. Cooke This book lists high frequencies used by aircraft and aeronautical ground stations. It's divided into sections, Military, Civil, etc. and is designed for use by those who have previous little knowledge of h.f. communications as well as those who are already 'hooked'. 124 pages. £6.95

# Broadcast

# A GUIDE TO THE WORLD'S RADIO STATIONS BP355

Peter Shore
As in 'Broadcast Round-up', his column in P/W, Peter Shore has laid this book out in world areas, providing the listener with a reference work designed to guide around the ever-more complex radio bands. There are sections covering English language transmissions, programmes for Dixes and sw lls. Along with sections on European medium wave and UK f.m. stations 266 pages. £5.95

### POP WENT THE PIRATES

Keith Skues
A very comprensensive history of Pirate Radio. Thanks to Pop Went The Pirates
the whole era of people seeking to provide a popular alternative radio service,
under quite considerable opposition, will be remembered. I don't suppose we will
ever see or hear the like of it again. £15.95

### RADIO LISTENERS GUIDE 1996

Clive Woodyear
This is the eighth edition of this radio listener's guide. Simple-to-use maps and charts show the frequencies for radio stations in the UK. Organized so that the various station types are listed separately, the maps are useful for the travelling listener. Articles included in the guide discuss v.h.f. aerials, RDS, the Radio Authority and developments from Blaupunkt. 81 pages. £3.95

### Datamodes

### GUIDE TO FAX RADIO STATIONS

15th Edition

Joer Klingerfluss
The new edition of this super reference book covers the world's facsimile stations, their frequencies and methods of working. There is a section covering the equipment needed to receive FAX over the radio. To give you an idea of what is available there are many pages of off-air received FAX pictures. 392 pages, £20.00

# **GUIDE TO UTILITY STATIONS**

His believe the complete short wave range from 3 to 30MHz together with the adjacent frequency barids from 0 to 150kHz and from 1.6 to 3MHz. It includes details on all types of utility stations including FAX and RITY. There are 19549 entries in the frequency list and 3590 in the planbetical callsign list plus press services and meteorological stations. Included are RITY & FAX press and meteo schedules. There are 11800 changes since the 10th edition. 604 pages, 825 00

# POCKET GUIDE TO RTTY AND FAX STATIONS

Bill Laver
A handy reference book listing RTTY and FAX stations, together with modes and other essential information. The listing is in ascending frequency order, from 1.6 to 26.8MHz. 57 pages. £3.95

# RADIOTELETYPE CODE MANUAL 13th Edition

Joerg Klingenfuss
This book gives detailed descriptions of the characteristics of telegraph transmission on short waves, with all commercial modulation types including voice frequency telegraphy and comprehensive information on all RTTY systems and c.w. alphabets. 96 pages. £14.00.

# Frequency Guides

# 1996 Super Frequency List

Joerg Kingentuss
This new CO-ROM has been designed for use with IBM PCs or clones running Windows 3.1. The CD-ROM comes complete with its own viewing software and includes 14000 frequencies that have been extracted from the Klingentuss Guide to Utility Stations. This frequency listing is supplemented by 1000 abbreviations and 1200 formerly active frequencies. As this list was last updated in January '95 it's supplemented by 1000 abbreviations.

# PASSPORT TO WORLD BAND RADIO 1996

This book gives you the information to explore and enjoy the world of broadcast band listening. It includes features on different international radio stations, receiver reviews and advice as well as the hours and language of broadcast stations by frequency. The 'blue pages' provide a channel-to-channel guide to world band schedules. 528 pages. £14.50

# SHORT WAVE INTERNATIONAL FREQUENCY HANDBOOK

This book contains a comprehensive frequency listing covering 400kHz - 30MHz and is packed with everything from the basics of short wave listening to explaining FAX and RTY. In this updated version there are many new broadcast and utility stations listed. 188 pages. £12.95

# UK SCANNING DIRECTORY 4th Edition

This spiral bound book lists over 20000 UK spot frequencies from 25MHz to 1.6GHz. Articles on scanning in the UK. 335 pages. £17.50

# **SWM BOOK STORE** Access VSA MasterCard EXPRESS (01202) 659930 (24 HOURS)

Internet orders: bookstore@pwpub.demon.co.uk

# WORLD RADIO TV HANDBOOK 1996 (50th Anniversary Issue)

Country-by-country listing of Lw., m.w. & s.w. broadcast and TV stations. Receiver test reports, English language broadcasts. The s.w.l.'s 'bible'. 608 pages. £17.95

# EAVESDROPPING ON THE BRITISH MILITARY

Michael Cannon

For the very first time a book has been published showing how to monitor British Military communications. All you needs a short wave receiver, lots of lime and patience, and this secret world will open up to you, providing many hours of enjoyment. Also included is the largest British military callsign list ever to be published 166 pages. £1750

# THE COMPLETE SHORT WAVE LISTENER'S HANDBOOK 4th Edition

Hank Bennett Harry Helms & David Hardy
This book is a comprehensive guide to the basics of short wave listening.
Everything you need to get started sa an s w.l. is explained in a clear and easily
understood manner. Receivers, anlennas, frequencies, propagation, O-codes, etc.
are all covered. 321 pages. £18.95

# SHORT WAVE COMMUNICATIONS

Peter Rouse GUTOKD

Covers a very wide area and so provides an ideal introduction to the hobby of radio comms. International frequency listings for aviation, marine, military, space launches, search and rescue, etc. Chapters on basic radio propagation, how to work your radio and what the controls do, antennas and band plans. 187 pages. £4.50

### SHORTWAVE MARITIME COMMUNICATIONS

B. E. Richardson Laid out with both the beginner and well-seasoned maritime radio enthusiast in mind this book provides the most accurate and detailed information in an easy-to-use format. In addition to the two substantial frequency lists provided there is information on all the various communication modes used by ships today 195 pages. £16.50.

## Satellite

# AN INTRODUCTION TO AMATEUR COMMUNICATIONS SATELLITES

BP290. A Pickard

This book describes several currently available systems, their connection to an appropriate computer and how they can be operated with suitable software. The results of decoding signals containing such information as telemetry data and weather pictures are demonstrated. 102 pages. £3.95

# AN INTRODUCTION TO SATELLITE COMMUNICATIONS BP326

F. A. Wilson

A simple, (with the minimum of mathematics) beginner's book covering satellite communications in a practical way. It provides a handy basic reference source on this complex subject and is aimed at up-dating someone who is familiar with radio communications. 230 pages. £5.95

# **NEWNES GUIDE TO SATELLITE TV**

Derek Stephenson
This book, the 3rd edition, is a hard bound volume, printed on high quality paper.
The author is a satellite repair and installation engineer and the book covers all information needed by the installation engineer, the hobbyist and the service engineer to understand the theoretical and practical aspects of satellite reception with dish excellations and bound trouble, broth who problems quality is not unit. with dish installation and how to trouble-shoot when picture quality is not up to anticipated reception. Mathematics has been kept to a minimum 371 pages £18.95

# SATELLITE BOOK - A Complete Guide to Satellite TV Theory and Practice

John Breeds
This book deals almost exclusively with television broadcast satellites
and is a comprehensive collection of chapters on topics, each written by a expert in
that field. It appears to be aimed at the professional satellite system installer, for
whom it is invaluable, but if will be appreciated by a much wider audience – anyone
interested in satellite technology, 280 pages, £32

# SATELLITE EXPERIMENTER'S HANDBOOK 2nd Edition

Martin Davidoff K2UBC

Martin Davidoin R2080.
The book is divided into four main sections - History, Getting Started, Technical Topics and Appendices. It provides information on spacecraft built by, and for, radio amateurs. In addition, it discusses weather, TV-broadcast and other satellites of interest to amateurs. 313 pages. £14.50

# SATELLITE TELEVISION

A layman's guide Peter Pearson

Pictures from space, that's what satellite television is all about. Orbiting satellites. Procurse from space, traits what satelline elevision is an about. Orbling satellines, 35000km high, receive TV signals from stations on the earth and re-transmit them back again. This book explains all you need to know to set up your own satellite TV terminal at home, dish and accessories, cable and tuner 73 pages. £1.00

# SATELLITE TELEVISION INSTALLATION GUIDE

5th Edition

A practical guide to satellite television. Detailed guide-lines on installing and aligning dishes based on practical experience. 76 pages. £15.00

# WEATHER SATELLITE HANDBOOK

5th Edition Dr Ralph E. Taggart WB8DQT

This book explains all about weather satellites, how they work and how you can

receive and decode their signals to provide the fascinating pictures of the world's veather. Plenty of circuit diagrams and satellite predicting programs 192 pages. £15 50

# WRTH SATELLITE BROADCASTING GUIDE

This brand new publication, written by one of the experts from the respected World Radio TV Handbook, will be a great help to everyone interested in the world of satellite radio and television. Featuring over 300 pictures and graphics. All the information you need to know about installing your own satellite system. 366 pages. £17.95

## Scanning

# AN INTR DDUCTION TO SCANNERS AND SCANNING BP311

I. D. Poole

This book is ideal for anyone wanting to know what scanning is, and how it works. There are also chapters on radio in general, covering antennas, radio waves and how they travel, types of transmissions, broadcasting and amateur radio. All in all a superb starter book. 152 pages £4.95

### SCANNER BUSTERS

D.C. Poole
This guide to the methodology of beating the electronic ban on Scanning, deals
with the subject of scrambling and encryption systems. The author explains in
simple terms how p.m.r. works, the new digital cellular radio telephone systems,
spread spectrum, frequency hopping and emergency services communication. How
to get more from your scanner and a list of frequencies to listen to are also covered. It is a great reference for both new scanner owners and veterans allike 64 pages. £4.95

### SCANNERS 2 INTERNATIONAL

Peter Rouse GU10KD

The companion book to the best selling Scanners provides even more information on the use of v.h.f. and u.h.f. communications bands It gives details on how to construct accessories to improve the performance of scanning equipment. The book is international in its scope and contains frequency allocations for all three ITU regions, including country-by-country variations 261 pages. £9.95

# SCANNERS 3 PUTTING SCANNERS INTO PRACTICE. New Edition 4th Revision

Peter Rouse
This is the fourth revised and completely updated edition of Scanners, the complete vh.l./u.h.l. radio listeners' guide and contains everything you need to know to put your scanner to better use. There is vastly more information than ever before on frequency listing, in particular actual frequencies used by coastal stations, arifields and emergency services. Also for the first time h.f. (short wave) bands, as many nners now cover these frequencies 271 pages. £9.95

### SCANNING SECRETS

mark Francis
The mysteries of monitoring explained. Advice on buying and operating your statem. Where to listen and how to gather obscure frequencies. The myths and folk ore exposed. All the information need to unlock the potential of your scanner 280 pages.  $\mathfrak{L}16.95$ 

# **AMATEUR RADIO**

# Antennas & Transmission Lines

25 SIMPLE AMATEUR BAND AERIALS BP125

63 pages. £1.95

25 SIMPLE INDOOR AND WINDOW AERIALS BP136

50 pages, £1,75

25 SIMPLE SHORT WAVE BROADCAST BAND AERIALS BP132

63 pages. £1.95

25 SIMPLE TROPICAL AND MW BAND AERIALS BP145.

54 pages. £1.75

AERIAL PROJECTS BP105

Practical designs including active, loop and ferrite antennas plus accessory units 96 pages.  $\mathfrak{L}2\,50$ 

# ALL ABOUT VERTCAL ANTENNAS

W.I. Orr WSSAI & S.D. Cowan W2LX
Covers the theory, design and construction operation of vertical antennas. How to
use your tower as a vertical antenna and compact vertical designs for restricted
locations. All about loading coils and a tus. 192 pages. £8.50

# ANTENNA IMPEDANCE MATCHING (ARRL)

Wilfred N. Caron matching of an antenna to a transmission line is of concern to Proper impedance matching of an antenna to a transmission line is of concern to antenna engineers and to every radio amateur. A properly matched antenna as the termination for a line minimisse feed-line losses. Power can be led to such a line without the need for a matching network at the line input. There is no mystique involved in designing even the most complex multi-element networks for broadband coverage. 195 pages. £14.50

# ANTENNAS AND TECHNIQUES FOR LDW-BAND DXING (ARRL) John Devoldere ON4UN


This unusual book will be of particular interest to 1.8, 3.5 and 7MHz operators as it's packed with information on antennas and operating tips for 'Top Band to Forty' lans. There are chapters on low band propagation, operating techniques, equipment and for the computer minded there's a chapter on newly-available low band software. 393 pages. £14.50

# ANTENNAS FDR VHF AND UHF BP301

1. D. Poole Antlennas are a very important part of any receiver or transmitter and in this book the author gives a general background to antenna operation as well as describing antennas that are suitable for vh.f. and u.h.f. operation. Chapters include Basic Concepts, Feeders, The Dipole, Aerial Measurements and Practical Aspects. There is something of use for everyone with an interest in antennas in this book. 104 pages, £4.95

# ARRL ANTENNA BOOK 17th Edition

This volume now in its 17th edition contains essential information regarding



propagation and constructional details of just about every type of antenna known to man. Included is a 3.5° diskette contain in PC programs for Yagi analysis, propagation forcesting, transmission line analysis and other. A definite must.

### ARRL ANTENNA COMPENDIUM Volume One

Fascinating and hitherto unpublished material. Among the topics discussed are quads and loops, log periodic arrays, beam and multi-band antennas, verticals and reduced size antennas. 175 pages. £10.00

# ARRL ANTENNA COMPENDIUM Volume Two

Because antennas are a topic of great interest among radio amateurs, ARRL HQ continues to receive many more papers on the subject than can possibly be published in QST Those papers are collected in this volume. 208 pages, £10.00

# ARRL ANTENNA COMPENDIUM Volume Three

ARABLE HISTORY Hall KTD
As the title suggests, this book is the third in the continuing series on practical
antennas, theory and accessories produced by the ARRL. The book reflects the
tremendous interest and activity in antenna work and provides a further selection of
antennas and related projects you can build. 236 pages. £12.50

# ARRL ANTENNA COMPENDIUM Volume Four

The fourth volume in the ever popular series contains 38 previously unpublished articles, covering a wide range of antenna related topics - all the way from the maths intensive, heavyweight discussions to fun antennas for specific purposes, such as a bailloon supported Field Day loop. For the first time in the series there is a disk included with the book, which contains source data used to model many of the antennas. In short, there's something for virtually every antenna enthusiast .204 pages .\$15.50

### BEAM ANTENNA HANDBOOK

W | Orr W6SAI & S. D. Cowan W2LX
Design, construction, adjustment and installation of h.f. beam antennas. The information this book contains has been complied from the data obtained in experiments conducted by the authors, and from information provided by scientists and engineers working on commercial and military antenna ranges. 268 pages £8.50

# BUILD YOUR OWN SHORTWAVE ANTENNAS 2nd Edition

Andrew Yoder

Andrew Yoder

This practical handbook puts at your fingertips the information you need to build
your own short wave antennas. Clear diagrams and photographs show how to
construct a variety of inexpensive antennas and masts. 208 pages. £14.95

# CUBICAL QUAD ANTENNAS 3rd Edition

William Drr W6SAI and Stuart Cowan W2LX Sub-titled 'How To Build And Adjust Quads this book has been rewritten and brought up to date again. The theory of how quad antennas work in easy digestable form. See how to make quad antennas for bands between 10 and 50MHz. £11.50

# EXPERIMENTAL ANTENNA TOPICS BP278

H. C. Winght Experimenting with antennas is a great way to learn. With this author's approach it's also informative and enjoyable. 70 pages. £3.50

# G-ORP CLUB ANTENNA HANDBOOK

Compiled and ediled by P Linsey (3PDL & T Nicholson KA9WRI/GW0I NO This book is a collection of antenna and related circuits taken from Sprat, the GORP Clubs journal. Although most of the circuits are aimed at the low-power fraiently, many of the interesting projects are also useful for general use. Not intended as a text book, but offers practical and proven circuits. 155 pages. £6.99

# HF ANTENNA COLLECTION (RSGB)

Edited by Erwin David G4LQI

Lotted by Erwin David G4LQI. This book contains a collection of useful, and interesting h.f. antenna articles, first published in the RSGBs *Ratho Communication* magazine, between 1988 and 1989, along with other useful information on ancillary topics such as feeders, tuners, ballurs, testing and mechanics for the antenna builder 233 pages. £10.99

# HF ANTENNAS FOR ALL LOCATIONS (RSGB)

Les Moxon G6XN
This book provides a reference source for all h.f. antenna work, whether it be for fixed, mobile or using test equipment. In effect it is a manual on antenna work, with useful tips, projects and ideas 322 pages. £13.99

Out of Thin Air

# MORE OUT OF THIN AIR (PWP)

More Out of Thin Air has been revised, rewritten and updated from the original Out of Thin Air. This new edition is a compendium of antenna theory, design and construction and contains plenty for the antenna enthusiast to enjoy. Articles included are: Slim Jim Vertical Antenna for 144MHz, A five-element Beam Antenna for 70MHz, Antenna Ideas for the Nov G2BCX 16-element Beam Antenna to name a few 112 pages. £6.95

# INTRODUCTION TO ANTENNA THEORY BP198

C. Wright

This book deals with the basic concepts relevant to receiving and transmitting antennas, with emphasis on the mechanics and minimal use of mathematics. Lots of diagrams help with the understanding of the subjects dealt with. Chapters include Information on efficiency, impedance, parasitic elements and a variety of 86 pages, £2.95

# PRACTICAL ANTENNAS FOR NOVICES

PHALTICAL ANTENNAS FUR NOVICES
John Heys G38B00
In this guide, writen especially for newly qualified holders of the UK novice
Licence, John Heys describes in detail how to build simple but efficient antennas
for each of the Novice bands up to 434MHz, as well as useful ancillary equipment
to ensure that they are working correctly. A complete chapter is devoted to the safety
and common-sense aspects of installing and using a transmitting antenna.
This book will be invaluable not only to Novices, but also to any beginning amateur
looking for easy-to-build antenna systems that really work.
52 pages: £5.99

# PRACTICAL ANTENNA HANDBOOK 2nd Edition

Joseph J. Carr

As the name suggests, this book offers a practical guide at everything to do with antennas, from h.f. to microwaves. It also has sections on propagation, transmission lines, antenna fundamentals and a helpful introduction to add broadcasting and communication. The book neatly balances a practical approach with the minimum of mathematics, good diagrams and a lively text. 437 pages, £23.95

### PRACTICAL WIRE ANTENNAS RSGB

John Heys 53BDQ
Many radio enthusiasts have to be content with wire antennas. John Heys' practical approach to wire antennas provides plenty of ideas and projects to help get the best out of a simple system. A helpful book, and good reference source. 100 pages. £8.50

### RADIO AMATEUR ANTENNA HANDBOOK

Yu. I. orr w6Sal & S. D. Coken W2LX
Yagi, Quad, Quagi and LPY beam antennas as well as vertical, horizontal and sloper
antennas are covered in this useful book. How to judge the best location, DX
antenna height, ground loss and radials.

188 pages. £8.50

### RECEIVING ANTENNA HANDBOOK

Joe Carr Your receiver is only as good as your antenna. This book is a complete guide to high performance receiving antennas. It is a comprehensive examination of antennas intended specifically for receiving purposes. An essential addition to your technical library, the listeners' antenna bible 189 Pages. £17.50

# SIMPLE, LOW-COST WIRE ANTENNAS FOR RADIO AMATEURS

W.I. Drr W6SAI & S. D. Cowan W2LX
Efficient antennas for Top Band to 2m, including 'invisible' antennas for difficult station locations. Clear explanations of resonance, radiation resistance, impedance, s.w.r., balanced and unbalanced antennas are also included. 188 pages. £8.50

# W1FB'S ANTENNA NOTEBOOK (ARRL)

Doug DeMaw W1FB
This book provides lots of designs, in simple and easy to read terms, for simple wire and tubing antennas. All drawings are large and clear making construction much easier. There is no high-level mathematics in this book, just simple equations only when necessary to calculate the length of an antenna element or its matching section.

123 pages. £7.50

# YAGI ANTENNA DESIGN

Dr James L. Lawson W2PV
This book is a polished and expanded version of a series of articles first published in Ham Radio following on from a series of lectures by the author, who was well-known as the expert on Yagi design. Chapters include simple Yagi antennas, eloop antennas, effect of ground, stacking and practical antenna design.
210 pages £10.95

# Beginners (inc RAE)

# AMATEUR RADIO FOR BEGINNERS (RSGB)

Victor Brand G3JNB An ideal book for the absolute beginner to the amateur radio hobby. Well illustrated and an interesting read. 65 Pages. £3.50

# AN INTRODUCTION TO AMATEUR RADIO BP257

I. D. Poole
This book gives the newcomer a comprehensive and easy to understand guide through amaleur radio. Topics include operating procedures, jargon, propagation and setting-up a station 150 pages. £3 50

# AN INTRODUCTION TO THE ELECTROMAGNETIC WAVE BP315

F.A. Wilson
This little book deals effectively with a difficult abstract subject – the invisible electromagnetic wave. Airmed at the beginner, the book with its basic approach to electromagnetics, antennas, waves, propagation and constraints s a good starting point, combilete very simple but clear diagrams and the minimum of mathematics 122 pages. £4.95.

# THE BEGINNER'S HANDBOOK OF AMATEUR RADIO 3rd Edition

Clay Laster WSZPV

This book is a good practical introduction to amateur radio. A variety of constructional projects are included to give the beginner experience in designing and building an amateur radio station. Even includes valves, 398 pages. £17.95

# ELECTRONICS SIMPLIFIED - CRYSTAL SET CONSTRUCTION BP92

E.A. Wilson

Especially written for those who wish to take part in basic radio building. All the sets in the book are old designs updated with modern components. It is designed for all ages upwards from the day when one can read intelligently and handle simple trade. 72 pages £1.75

# ETI BOOK OF ELECTRONICS

Published in association with Flectronics Today International magazine, this book Published in association with Electronics Today International magazine, this book is both a theoretical and practical introduction to electronics. It learly explains the theory and principals of electronics and each chapter includes a project for the beginer to make. The projects a Toudspeaker divider, continuity tester, brown-out alarm, frezing alarm, mini-amplifier and burglar alarm. 208 pages £10.95

# HOW TO PASS THE RADIO AMATEURS' EXAMINATIDN (RSGB)

Clive Smith G4FZH and George Benbow G3HB
The background to multiple choice exams and how to study for them with sample
RAE paper for practice plus maths revision and how to study for the exam. The majority of this book is given to sample examination papers so that candidates ca familiarise themselves with the examination and assess

88 pages. £7.99

# THE NOVICE RADID AMATEURS EXAMINATION HANDBOOK (BP375)

lan Poole G3YWX
Respected author lan Poole G3YWX has written this book for the new Movice licensees. However, Movices are not the only ones that will benefit from reading it, as the 16 sections of the book deal with all aspects of running a radio station 150 pages. £4.95

0

# THE RADIO AMATEURS' QUESTION & ANSWER REFERENCE MANUAL Fifth Edition.

Ray Petri GODAT

This book has proved itself over four editions and now appears with many up-dates and innovations in its long awaited fifth edition. Ideal for the class or independent RAE student, it has over 1240 examples of the multiple choice examination questions, an excellent data reference section and an important and useful guide on using electronic calculators. £13.95

### RAE MANUAL (RSGB)

G.L.Benbow G3HB
The latest edition of the standard aid to studying for the Radio Amateurs' Examination. Updated to cover the latest revisions to the syllabus. Taxes the candidate step-by-step through the course. 127 pages. £7.99

### RAE REVISION NOTES (RSGB)

G L Benbow G3HB
If you're studying for the Radio Amateur's Examination, this book could be useful.
It's a summary of the satient points of the Radio Amateurs' Examination Manual, the standard textbook for the exam. It's A5 size, and therefore can be carried with you wherever you go. Easy-to-read, it's divided into 13 chapters with topics like receivers, power supplies, measurements, operating procedures, licence conditions and a summary of the formulae all dealt with. 92 pages £4.99

# REVISION QUESTIONS FOR THE NOVICE RAE (RSGB)

oct Esde Tyler's book could be considered as being a training manual for the are supplied and the book provides a useful reference source 60 pages. £5.00

## THE NOVICE LICENCE STUDENT'S NOTEBOOK

John Case GW4HWF

This is the recommended course book for anyone taking the Novice Licence Covering all aspects of amateur radio and electronics it would be useful to anyone starting out in amateur radio. Every left hand page is for your own notes of explanation. 124 pages. £5.99

### SHORTWAVE RADIO LISTENING FOR BEGINNERS

Anita Louise McCormick KA8KGI
This book provides all the hands-on information you need to get off to a quick start In short wave listening. An excellent introductory guide, it describes in easy-to-understand non-technical terms how short wave radio works, available equipment and where to find it, what stations can be heard and how to become a licensed radio amateur. 176 pages. £9.95

# TRAINING FOR THE NOVICE LICENCE A MANUAL FOR THE INSTRUCTOR (RSGB)

John Case GW4HWR

Airned at the Novice licence instructor this manual provides the syllabus and a excellent framework textbook to help novice, in excellent basic reference work. 101 pages. £6.50 instructor and beginner alike. An

## W1FB'S HELP FOR NEW HAMS (ARRL)

Doug DeMaw W1FB
This book covers everything from getting acquainted with new equipment to constructing antennas, station layout, interference and operating problems to on-the-air conduct and procedures. 155 pages. £8.95

### Callbooks

# AMATEUR RADIO CALL BOOK AND INFORMATION OIRECTORY (RSGB)

UNELTUM: (Indus)
1996 Edition
This year's Call Book covers callsigns up to GOWJF, G7VOT and 2E0AMO and
2E1EIZ. Following the introduction in the 1995 Call Book of a surname and town
index the RSGB have continued to widen its appeal by introducing a WAB square
listing and IARU locator for most entries. As well as this you can expect to find all
the usual information on Band plans, Contests. Licensing, Morse, Propagation,
RAYNET and much more. 529 pages. £11.23

# RADIO AMATEUR CALLBOOK INTERNATIONAL LISTINGS 1996

74th Edition

The only publication listing licensed radio amateurs throughout the world. Also ncludes DXCC Countries list, standard time chart, beacon lists and much more Over 1400 pages. £20.95

# RADIO AMATEUR CALLBOOK NORTH AMERICAN LISTINGS 1996

74th Edition
Listings of US amateurs (Including Hawaii). Also contains standard time chart, census of amaleur licences of the world, world-wide QSL bureau, etc. Over 1400 pages £20.95

# RADIO AMATEUR CALLBOOK INTERNATIONAL & NORTH AMERICAN LISTINGS 1996 - CD-ROM

Both volumes of these already popular books are now available as a combined volume on one CD-ROM. £35

# Computing

# AN INTRODUCTION TO COMPUTER COMMUNICATIONS BP177

R. A. Penfold

Details of various types of modem and their applications, plus how to interconnect computers, modems and the telephone system. Also networking systems and RTTY. 72 pages. £2.95

# ELECTRONIC PROJECTS FOR YOUR PC BP320

R. A. Penfold. 102 pages. £3.95

# HOW TO EXPAND, MODERNISE AND REPAIR PCs AND COMPATIBLES BP271.

COMPATIBLES OF 271.

R. A. Penfold
Recently revised, this book has seven chapters dealing with IBM PC/ATs or 'clones'.
Starting with an overview of PCs and hardware, before describing upgrading disks,
video and memory. Three chapters cover regards, building a PC from bits, and
recent developments. A good grounding in PCs. 166 pages £ 5.95.

# INTERFACING PCs AND COMPATIBLES BP272

Penfold, 86 pages, £3.9

# MS-DEFICE ONE STEP AT A TIME (RP402)

MS-OFFICE is a suit of programs that looks so vast it is intimidating. This book lakes you gently through Word processing, spreadsheet and database manipulation before showing you how to make a presentation in Powerpoint 177 pages. £5.95

# NEWNES COMPUTER ENGINEER'S POCKET BOOK Third Edition

Michael Tooley

An invaluable compendium of facts, figures, circuits and data which is

indispensible to the designer, student service engineer and all those interested in computer and microcomputer systems. This enlarged third edition covers a vast range of subjects at a practical level, with the appropriate explanatory text. 256 pages, £12.95

### PCs MADE EASY. Second Edition

James L. Turley
A friendly, comprehensive introduction to every personal computer - including Macs!
This book is packed with valuable tips on every aspect of computer technology
available today and will help you to get comfortable with your computer - fast
438 pages. £15.95

# WINDOWS 95 EXPLAINED (BP400)

New operating system, new problems, your new PC has Windows 95 pre-loaded, but with inadequate documentation. This book takes you through all the stages of using the new system, from beginner to 'old hand'. 175 pages, £5.95

### INTERFERENCE HANDBOOK

William R. Nelson WA6FQG
How to locate & cure r.f.i. for radio amateurs, CBers, TV & stereo owners. Types of Interference covered are spark discharge, electrostatic, power suggested, 250 pages, £9.50

### THE RADIO AMATEUR'S GUIDE TO EMC (RSGB)

Robin Page-Jones G3JWI

Nobin Page-Jones GSJMI
This paperback book provides essential information and reading for anyone who has an EMC (interference) problem. With the help of the well-illustrated text and techniques, much of the mystery from the troublesome world of electromagnetic compatibility is removed. 117 pages. £7.99

# Historical

# 1934 OFFICIAL SHORT WAVE RADIO MANUAL

Edited by Hugo Gernsback
A fascinating reprint from a bygone age with a directory of all the 1934 s.w.
receivers, servining information, constructional projects, circuits and ideas on
building vintage radio sets with modern parts. 260 pages. £11.60

### WORLD AT THEIR FINGERTIPS (RSGB)

This book comprehensively covers the fascinating history, techniques, equipment used and personalities behind amateur radio from the very beginnings of the hobby to the late 1960s. John Clarricoals GGCL. 307 pages. £6.00

# Maps and Log Books

# AMATEUR RADIO LOGBOOK (RSGB)

This standard spirally bound amateur radio log book has 100 pages and is marked out with the format required in the UK. There are columns for date, time (UTC), frequency, power (in dBW), station worked/called, reports, QSL information and remarks, £3.00

# NORTH ATLANTIC ROUTE CHART

This is a five-colour chart designed for the ATC in monitoring transatlantic flights Supplied folded. 740  $\times\,520\text{mm}$ : £6.50

# OTH LOCATOR MAP OF EUROPE

This comprehensive map of the European callsign area has now been updated and enhanced. This well thought out, coloured map covers from N. Africa to loeland and from Portugal in the west to Iran in the east. Folds to fit into the 145  $\times$  240mm clear envelope 1080 x 680mm. £5.95

# RADIO AMATEURS MAP OF THE WORLD

This a brightly coloured map clearly showing callsign prefixes for the world and is up-to-date with recent European boundary changes. Supplied folded in a clear 980 x 680mm, £5.95

# RECEIVING STATION LOG BOOK (RSGB)

# Microwaves

# AN INTRODUCTION TO MICROWAVES (BP312)

F.A. Wilson Microwaves is a subject that many do not understand. This pocket sized book goes a long way to removing the mystique that surrounds the subject. Seven chapters deal with generating, guiding and explaining what you can do with microwaves. 134 pages. £3.95

# ARRL UHF/MICROWAVE EXPERIMENTER'S MANUAL

Various Authors A truly excellent manual for the keen microwave enthusiast and for the budding 'microwaver', With contributions from over 20 specialist authors. Chapters covering techniques, theory, projects, methods and mathematics. 446 pages. £14.50

# Morse

# INTRODUCING MORSE

Collected Articles from PW 1982-1985 48 pages. £1.25

# Operating and Handbooks

# AMATEUR RADID OPERATING MANUAL (RSGB)

Ray Eckersley G4FTJ

nay ECRETSIBY G4F IJ
This book is now in its fourth edition and is designed to cover
the essential operating techniques required for most aspects of
amateur radio. It takes the reader through procedures such as
setting-up a station, DXing, contests, data communications
and special event stations to name a few Both newly licensed
and experience operators should find this book invaluable.
249 pages, £11.65.

# AMATEUR RADIO TECHNIQUES RSGB

Pat Hawker G3VA

Pat Hawker G3VA
Anyone who enjoys Pat Hawker's 'Technical Topics' in Radio Communications will
enjoy this book. An amateur radio manual itself, this paperback book, the 7th edition, can only be bettered by a new edition. A truly excellent reference source with a practical bias, 368 pages, £9.50

# ARRL HANDBOOK FOR RADIO AMATEURS 1996 (ARRL)

Now in its 73rd Edition this 1200 page book is packed with information on everything from What Is Amateur Radio? through Practical Design to Construction

Techniques and Operating Practices.

For the first time the ARRL Handbook includes a disk of software which should prove useful and practical to all amateurs. The disk contains a Windows dalabase, TISFIND which is a list of parts suppliers and addresses Also included on the disk are software applications for Pi Network Design, SSTV, active filter design and a shortened dipole design, etc. 1200 pages £25

### ARRL OPERATING MANUAL

Another very useful ARRL book Although written for the American amateur, this book will also be of use and interest to the UK amateur. Topics covered range from short wave listening through operating awards to repeaters, operating and safellites 684 pages £14.50

# THE ATV COMPENDIUM

Mike Wooding 66I0M

Amateur television (ATV) has a small but dedicated following
within amateur radio. This makes information about ATV hard
to come by Mike Wooding's book will help show you that ATV
can be cheaper and easier than you thought. 104 pages £3.50



# COMPLETE DX'ER

Bob Locher
This book covers equipment and operating techniques for the DX chaser, from beginner to advanced. Every significant aspect of DXing is covered, from learning how to really listen, how to snatch the rare out of the pile-ups and how to secure that elusive QSL card. 204 pages £8.95

### HINTS AND KINKS FOR THE RADIO AMATEUR

Edited by Charles L. Hutchinson and David Newkirk
A collection of practical ideas gleaned from the pages of *OST* magazine. Plenty of
projects to build, hints and tips on interference, c.w. and operating and snippets of
information from amateurs who ve tried and tested the idea. 129 pages. £9.50

### MARINE SSB OPERATION

J. Michael Gale

How do you stay in touch when you sail off over the horizon and into the blue?

What you need is a single sideband radio, a marine s.s.b. This book explains how
the system works, how to choose and install your set and how to get the best ord

it. There is also a chapter on amateur radio with the emphasis on the increasingly
important maritime mobile nets. 96 pages: £11.95

# MARINE VHF OPERATION

J. Michael Gale

A.h.l. radiotelephone is essential equipment for any sea-going boat, but what can
you do with it? Who can you call, and how do you make contact? Which channel do
you use, and why? What is the procedure for calling another boat, calling the family rough the telephone system, or making a distress call? This book will tell you. 48 pages. £7.95

# RADIO COMMUNICATION HANDBOOK (RSGB)

Dick Biddulph G8PDS

Dick Biddulph GBPUS

This long awaited new edition has been extensively up-dated and is full of diagrams and photographs. This book is a complete handbook/reference work and project book all rolled into one. The final innovation is that the necessary p.c.b. templates for the featured projects are provided at the end of the book making them much easier to work from when making your own p.c.b.s. 750 pages. £20.00.

# SETTING UP AN AMATEUR RADIO STATION BP300

lan Poole G3YWX provides a helpful quide for anyone setting up an amateur radio ian route district prices a replict grade to adjude setting up a maketor adulta-station and covers: station design, construction, antenna, equipment, lay-out and the construction and use of basic lest equipment, and helpful on the air operating hints, 81 pages, £3.95

# **Packet**

# PRACTICAL GUIDE TO PACKET OPERATION IN THE UK

Mike Mansfield G6AWD NEW EDITION Introduces the concept of packet radio to the beginner. Problem areas are discussed and suggestions made for solutions to minimise them. Deals with the technical aspects of packet taking the reader through setting up and provides a comprehensive guide to essential reference material, 220 pages, £10.50

# PACKET: SPEED, MORE SPEED AND APPLICATIONS (ARRL)

There is a lot to see, learn and do with packet. You don't need to be a 'guru' to join in the fun. This collection of articles and updates from ARRI. Computer Networking Conference Proceedings, TAPR's Packet Status Register, QEX, QST and the ARRI. Handbook promises an exciting ride for both packeteers and future packeteers. Hang onto your seat and start-up your modem! 144 pages. £12.95

# YOUR GATEWAY TO PACKET RADIO

Stan Horzea WATLOU
What is packet radio good for and what uses does it have for the 'average' amateur?
What are protocols' where, why, when? Lots of the most asked questions are answered in this useful book. It included details of networking and space communications using packet. 278 pages. £8.95

# YOUR PACKET COMPANION

Steve Ford WBBIMY
This American book goes to considerable lengths to explain in simple terms how the radio amateur can get going on packet, how it works and what the various systems are. There are chapters dealing with assembling a packet station, sending and receiving packet mail and exploring advanced networking systems. Your Packet Companion goes a long way to explain some of the mysteries of packet radio. 170 pages. £5.95

# **Propagation**

# AN INTRODUCTION TO RADIO WAVE PROPAGATION BP293

NEV

OPERATING

MANUAL

3.6. Lee
How does the sun and sunspots affect the propagation of the radio waves which are
the basis of our hobby? They affect the ionosphere, but differing frequencies are
treated differently. Find out how to use charts to predict frequencies that will be the
most profitable. What effect will noise have on the signal? Find out with this book.



# LOW PROFILE AMATEUR RADIO - OPERATING A HAM STATION FROM ALMOST ANYWHERE (ARRL)

Jim Kearman KR1S

Julin Agarman KHTS
This book delves into to the techniques of being a 'hidden Ham'. There are chapters on specialised equipment, operating techniques and antennas to name but a few If you have a lascination for spy type radio equipment or like the idea of having a complete h.f. or v.h.f. rig built in a suitcase, then this little American book is for you. 124 pages. \$7.50

# QRP

### G-ORP CLUB CIRCUIT HANDROOK

Edited by Rev. G. Dobbs G3RJV This paperback book has been compiled from circuits published in the G-QRP Club iournal Sprat from the years 1974 to 1982. Essentially it's a collection of circuits and projects covering everything from receivers, transmitters, antennas and accessories together with sed ORP test equipment. This book is aimed at the keen constructor and provides all the information required to build the host of projects described. 96 pages £8.50

# QRP CLASSICS (ARRL)

Edited by Bob Schetgen
Operating QRP is fun. The equipment is generally simple and easy to build, but often performs like more sophisticated commercial equipment. Some QRP Field Day stations operate a full 27 hours on a car battery - its the perfect equipment for emergency communication when the power fails. Extracts from QST and the ARRL Handbook. 274 pages. £10.50

### W1FB's QRP NOTEBOOK (ARRL)

2nd Edition. Doug De Maw WIFB
The new improved and updated 2nd edition of this book, covers the introduction to
GRP, construction methods, receivers and transmitters for GRP. This workshopnolebook style publication, which is packed with new designs for the keen GRP
operator, also covers techniques, accessories and has a small technical reference

175 pages. £7.95

# GETTING THE MOST FROM YOUR MULTIMETER BP239

R. A. Penfold
This book is primarily aimed at beginners. It covers both analogue and digital multi-melters and their respective limitations. All kinds of testing is explained too. No previous knowledge is required or assumed. 102 pages. £2.95

### HANDS-ON GUIDE TO OSCILLOSCOPES

Barry Ross
Covers all aspects of oscilloscope use. This book is aimed at the novice and assumes a minimum of previous knowledge and should be of use to engineers, scientists and electronic enthusiasts alike. If you have an oscilloscope this book is a must. 228 pages. £17.95

# HOW TO USE OSCILLOSCOPES & OTHER TEST EQUIPMENT BP267

R. A Penfold
Hints and ideas on how to use the test equipment you have, to check out, or fault
Hints and ideas on how to use the test equipment you have, to check out, or fault
including descriptions of what waveform to expect with particular faults, or
distortion in audio amplifiers. 104 pages, £3.50

# MORE ADVANCED TEST EQUIPMENT CONSTRUCTION BP249

A follow on from Test Equipment Construction (BP248) this book looks at digital methods of measuring resistance, voltage, current, capacitance and frequency. Also covered is testing semi-conductors, along with test gear for general radio related topics. 102 pages. £3.50

# MORE ADVANCED USES OF THE MULTIMETER BP265

R. A. Penfold

This book is primarily intended as a follow-up to BP239, Getting the most from Inis book is primary interlete as a now-rup to pre-zsy Setting the intest train your Multi-meter. By using the techniques described in this book you can test and analyse the performance of a range of components with just a multi-meter (plus a very few inexpensive components in some cases). The simple add-ons described extend the capabilities of a multi-meter to make it even more useful. 96 pages £2.95

# PRACTICAL TRANSMITTERS FOR NOVICES

John Case GW4HWR

This book condains a selection of 'easy to build' transmitter designs which are suitable for the UK Novice bands (including microwaves). Although the book is primarily aimed at Novices it should also interest any amateur who is building transmitters for the first time. Chapters include. Methods of construction, Amplifiers and Filters, Tools and how to use them and Suppliers of components and many more. 126 pages. £9.00

# TEST EQUIPMENT FOR THE RADIO AMATEUR

Clive Smith G4FZH n its 3rd edition, this book provides many up-dated test equipment project designs for the radio amateur, complete with p.c.b. template (in the rear of the book). Areas covered include: current and voltage measurements, oscilloscopes, frequency, r.f., antenna and transmission line measurements. 170 pages £9.00

# VHF

# ALL ABOUT VHF AMATEUR RADIO

W. I. Orr W6SAI
Written in non-technical language, this book provides information covering
important aspects of v.h.f. radio and tells you where you can find additional data. If
you have a scanner, you'll find a lot of interesting signals in the huge span of
frequencies covered, 100-300MHz & 50, 420, 902 & 1250MHz bands

# AN INTRODUCTION TO VHF/UHF FOR RADIO AMATEURS BP281

I.D. Poole

An excellent book to go with the new Novice or full callsign. Nine chapters and an appendix deal with all aspects and frequencies from 50 to 1300MHz. Topics include propagation, descriptions of the bands, antennas, receivers, transmitters and a special chapter on scanners.

# **ELECTRONICS**

# 50 (FET) FIELD EFFECT TRANSISTOR PROJECTS BP39

FG Rayer 50 circuits for the s.w.l., radio amateur, experimenter or audio enthusiast using f.e.t.s. Projects include rf. amplifiers and converters, test equipment and receiver aids, tuners, receivers, mixers and tone controls. 104 pages. £2.95

# A REFERENCE GUIDE TO BASIC ELECTRONICS TERMS BP286

A. Wilson

As its title suggests, this book covers the basic terms involved in electronics and with its short, clear and precise explanations is a helpful guide and useful textbook for the beginner and anyone preparing for an examination. 472 pages. £5.95

# A REFERENCE GUIDE TO PRACTICAL ELECTRONICS TERMS BP287

A. Wilson

A reference guide laid out in alphabetic order with an index, this book provides a useful source for the experienced and beginner alike, 431 pages, £5.95

### AUDIO ELEMENTS OF ELECTRONICS - ROOK 6 RP111

This book studies sound and hearing, and examines the operation of microphones loudspeakers, amplifiers, oscillators, and both disk and magnetic recording, Intended to give the reader a good understanding of the subject without getting involved in the more complicated theory and mathematics. 308 pages. £3.95

# BEGINNERS GUIDE TO MODERN ELECTRONIC COMPONENTS BP285.

R. A. Penfold

This book covers a wide range of modern components. The basic functions of the components are described, but this is not a book on electronic theory and does not assume the reader has an in-depth knowledge of electronics. It is concerned with practicalities such as colour codes, deciphering code numbers and suitability.

### CIRCUIT SOURCE BOOK 1 - BP321

R A Penfold

Written to help you create and experiment with your own electronic designs by combining and using the various standard 'building block' circuits provided. Deals with filters, amplifiers, voltage comparitors, etc. 182 pages. £4.95

### CIRCUIT SOURCE BOOK 2 - BP322

Complimentary to Circuit Source Book 1, helps you create and experiment with your own electronic designs by combining and using the various standard building block' circuits provided. Covers signal generation, power supplies and digital electronics, etc. 214 pages. £4.95

# NEWNES AUDIO AND HI-FI ENGINEER'S POCKET BOOK

Vivian Canel

A consise collection of practical and relevant data for anyone working on sound A contrase condition of plactural and relevant used in anytime withing of south systems. The topics covered include microphones, gramophones, compact clises, tape recording, high quality radio, amplifiers, loudspeakers and public address. 210 pages. £12.95

# NEWNES ELECTRONICS ENGINEER'S POCKET BOOK

This convenient sized volume is packed with information which everyone involved in electronics will find indispendable. This book is an invaluable compendium of facts, figures and formulae. Managers, designers, students and service personel will find it useful at all stages in electronics processes. 306 pages. £12.95

# POWER SUPPLY PROJECTS BP76

R. A Penfold This book gives a number of power supply designs including simple unstabilised types. Tixed voltage regulated types and variable voltage stabilised designs. 89 pages. £2.50

# PRACTICAL ELECTRONIC FILTERS BP299

A useful introduction to the complex world of filters and their design where the author avoids the mathematical approach. The theory of filters, their design and a information on dozen or so practical projects are provided. 189 pages £4 95

# PRACTICAL ELECTRONICS HANDBOOK

Ian Sinclair

"The best value handbook on electronics you can buy", so claims the sleeve notes of the 4th edition. They're not far of the mark either. The volume covers a wide range of disciplines. These include passive and active discrete components, i.e.s both analogue and digital including A/D and D/A. Microprocessor and systems. Much reference data is also included. A book worthy of space in your library. 439 pages. £13.95

# TEST EQUIPMENT CONSTRUCTION BP248, R.A. Penfold

Describes, in detail, how to construct some simple and inexpensive, but extremely useful, pieces of test equipment. Stripboard layouts are provided for all designs, together with wiring diagrams where appropriate, plus notes on their construction

104 pages. £2.95

# W1FB's DESIGN NOTEBOOK (ARRL)

Doug DeMAW W1FB
This book is aimed at the non-technical amateur who wants to build simple projects and obtain a basic understanding of amateur sectronics. Your workshop does not need to be equipped like an engineening lab to be successful as an experimenter. Don't let a lack of test equipment keep you from enjoying the thrills of experimentation. 195 pages. £8.50

# Data

# ARRL ELECTRONICS DATA BOOK

Doug DeMaw W1FB
Back by popular demand, completely revised and expanded, this is a handy
reterence book for the rf. designer, technician, amateur and experimenter. Topics
include components and materials, inductors and transformers, networks & filters, digital basics and antennas and transmission lines, 260 pages, £8 95

# **ELECTRON TUBE LOCATOR**

George H. Fathauer

Published by Antique Electronic Supply (Arizona)

A spirally bound (opening flat) style book, this should prove to be of great interest A spirally bound (opening half style book, finis should prove to be or great indirests to valve collectors, historians and anyone trying to identify particular valves. The author provides a comprehensive list of American and British Service valves and civilian' equivalents and the valve base details are provided, with description of valve type and although there's no comprehensive valve characteristic information, the filiament voltages and currents are given in a clear and precise style ideal for the earcher and collector. 350 pages £19.95.

# **ESSENTIAL CHARACTERISTICS**

(TUBES & TRANSISTORS)

(TUBES & TRANSISTORS)
(Original Publishers General Electric)
Re-published by Antique Electronic Supply (Arizona)
This stiff covered, novel-sized paperback (asscrimile book is printed on good paper
and is packed throughout with information, and connection details (base pin charts)
on receiving valves, special purpose valves, cathode ray tubes, thyratrons, vidicons
and many others (including semiconductors). Highly recommended as a valve
reference book. 475 pages. £9 95.

# FURTHER PRACTICAL FLECTRONICS CALCULATIONS & FORMULAE BP144

F. A. Wilson.450 pages. £4.95

### PRACTICAL ELECTRONICS CALCULATIONS AND FORMULAE BP53

F. A. Wilson Written as a workshop manual for the electronics enthusiast, there is a strong practical bias and higher mathematics have been avoided where possible. 249 pages, £3.95

### PRACTICAL ELECTRONIC DESIGN DATA BP316

Owen Bishop In essence this book is a helpful collection of designers 'building block' circuits, information, connection data and back-up information complete with an index. 327 pages £4.95

# RADIO AMATEUR AND LISTENER'S DATA HANDBOOK

Steve Money

Server wrunny
This is a unique collection of useful and intriguing data for both the traditional and
modern radio amateur as well as the high-tech listener Familiar radio topics are
covered - abbreviations and codes, symbols, formulae and frequencies - while
newer features of the hobby radio world - decoding, airband, maritime, packet, slow scan TV, etc. are also dealt with, 240 pages, O/S

### RCA RECEIVING TUBE MANUAL

(Original Publishers Radio Corporation Of America)
Re-published by Antique Electronic Supply (Arizona)
This novel-sized stiff covered paperback book is absolutely fascinating for anyone interested in valves! In reality it's a designer's handbook with potted details, characteristic curves, information and descriptions of typical applications for each valve listed. It's even got a section showing receiver circuits and applications Excellent reading and reference. 384 pages. £10.50

### RCA TRANSMITTING TUBES

(Original Publisher Radio Corporation of America) Re-published by Antique Electronic Supply (Arizona)

This is a stiff covered paperbacked novel-sized book. And If you've got an interest in transmitting with valves, this is a useful reference source for valves up to 4kW Input. The RCA authors have included some interesting practical circuits using their valves, including some for s.s.b., v.h.f. and others. Highly recommended reference valves, including some fo source. 318 pages. £9.95.

# TRANSISTOR DATA TABLES (BP401)

This book gives data on over 50 transistors or page of this 170+ page book Data is organised by device number, physical and electrical parameters and manufacturer. A useful point is an additional cross referencing of many of the types. 178 pages: £5.95

# **Projects**

COIL DESIGN AND CONSTRUCTION MANUAL BP160 B.B. Babani. 106 pages. £3.95

# HOW TO DESIGN AND MAKE YOUR OWN PCBs BP121

n. A. Pariodo The purpose of this book is to familiarise the reader with both simple and more sophisticated methods of producing p.c.b.s. The emphasis of the book is very much on the practical aspects of p.c.b. design and construction. 66 pages, £2.50

# MORE ADVANCED POWER SUPPLY PROJECTS BP192

The practical and theoretical aspects of the circuits are covered in some detail Topics include switched mode power supplies, precision regulators, dual regulators and computer controlled power supplies, etc. 92 pages. £2.95

# PROJECTS FOR RADIO AMATEURS AND SWLS BP304

R. A. Penfold

This small book covers the construction and use of radio frequency and Inis small book covers the construction and use of radio frequency projects, and audio frequency projects. Under the first heading ideas include a crystal calibrator, an antenna tuning unit, a wave trap, a b.1.o. and other useful projects. On the audio side projects include a bandpass filter, a by-pass switch, a c w.RTTY decoder and many other practical ideas and suggestions for the home constructor. 92 pages. £3.95.

# SHORT WAVE SUPERHET RECEIVER CONSTRUCTION BP276

A general purpose receiver to build, from antenna to audio, described in understandable English. 80 pages. £2 95


# SIMPLE SHORT WAVE RECEIVER CONSTRUCTION BP275

BR A Penfold
Before discussing projects and techniques, the author provides essential information on theory, propagation, receiver designs and techniques. Finally, the author provides design for and describes the construction of practical receivers.

# ORDER NOW ON (01202) 659930

OR PLEASE USE THE ORDER FORM ON **PAGE 78.** 

(24 HOURS)



# Past Reviews PART 1

If you are thinking about buying an item of second-hand equpment from 'Trading Post' or from one of the dealers advertising in *SWM*, this page is for you. This month we provide you with the first half of the directory, next month's *SWM* will include the second part. The list catalogues the various reviews that we have featured over the past decade or so. If you would like a copy of any of the reviews then follow the instructions at the the bottomof the page.

Datong FL-3 Audio Filter Datong FL2 Audio Filter Datong Model MK Morse Keyboard Datong Model MK Morse Keyboard Datong Molti-mode Filter Model FL3 Datong SRB2 Auto woodpecker blanker Datong SRB2 Auto woodpecker blanker DeeComm SWL Antena Tuning Unit Dewsbury Easy Reader DM1000 Drake R4C Receiver Part 1 Drake R4C Receiver Part 2 Drake R8E Communications Receiver Drake R8E Communications Receiver Drake SW8 Portable Communications Receiver Dec 95 Drake R8E Communications Receiver Drake SW8 Portable Communications Receiver Drake SW8 Portable Communications Receiver Dec 95 Drake R8E Communications Receiver May 89 Drake R8E Communications Receiver May 94 Dressler ARA 2000 Active Antenna Sept 94 May 89 Feb 90 May 89 Feb 90 May 89 Feb 90 May 89 Grundig Satellit 500 Receiver May 94 May 94 May 94 Grundig Satellit 500 Receiver Apr 89 Grundig Satellit 700 Receiver Dec 92 Grundig Satellit 1700 Receiver Dec 92 Grundig Satellit International 400 Receiver Dec 92 Grundig Yacht Boy 215 Receiver Jan 89 Grundig Yacht Boy 220 Receiver Jun 94	AEA FAXIII AEA PK232MBX Data Controller Alinco DJ-X1 Scanning Receiver Altron OM1 Aerial Mounting Altron SM30 Aerial Mast Ambit International FETDIP Oscillator Kit AOR AR1500EX AOR AR2700 AOR AR3000 Scanning Receiver AOR AR3030 Receiver Preview AOR AR3030 Full Review AOR AR3000 Wide Band Receiver AOR AR3000 Wide Band Receiver AOR LA320 Active Antenna AOR SDU5000 Spectrum Display Unit AOR WX2000 FAX Decoder Bearcat 800XLT Scanner Bearcat 800XLT Scanner Black Jaguar BJ200-MkIV Pocket Scanner Black Jaguar BJ200-MkIV Pocket Scanner Black Star Meteor 600 Digital Freq. Counter BNOS Electronics LPM70/10/100 linear amp BOSCAD Morse Master v1.0 C M Howes ASL5 Audio Filter Kit CapCo Magnetic Loop Cirkit Satellite Receiver Kit Cirkit Weather Satellite System Cobra SR-925 Scanning Receiver Code3 Data Decoder CSC Mini Max Counter CT30 ATU Kit D270 Active Antenna Datong DC144/28 144MHz Converter	Jul 95 Feb 95 Oct 92 May 82 May 82 Aug 82 Aug 82 Aug 82 Aug 85 Jan 90 Jan 94 Sep 94 Sep 94 Sep 94 Oct 93 Jan 95 Jul 92 Mar 89 July 89 Nov 93 Nov 93 Nov 83 Jan 86 Jul 91 Apr 87 Jul 90 May 89 Apr 87 Sep 92 Aug 87 Nov 81
	Datong FL2 Audio Filter Datong Model MK Morse Keyboard Datong Multi-mode Filter Model FL3 Datong PC1 General Coverage Converter Datong SRB2 Auto woodpecker blanker DeeComm SWL Antena Tuning Unit Dewsbury Easy Reader DM1000 Drake R4C Receiver Part 1 Drake R4C Receiver Part 2 Drake R8E Communications Receiver Drake R8E Communications Receiver Drake SW8 Portable Communications Receiver Drake SW8 Portable Communications Receiver Drassler ARA 2000 Active Antenna ERA Microreader Fairmate HP-100E Hand-Held Scanning Receiver Fox Security Wireless Home Burglar Alarm Garex Tunable Aerial Filter Garex V.h.f. Airband Pre-Amplifier Grundig Cosmopolit Receiver Grundig Satellit 500 Receiver Grundig Satellit 500 Receiver Grundig Satellit 1700 Receiver Grundig Satellit International 400 Receiver Grundig Satellit International 400 Receiver Grundig Yacht Boy 215 Receiver Grundig Yacht Boy 220 Receiver	Oct 80 Apr 82 Det 82 Nov 81 Sep 83 Jun 93 Apr 92 Apr 89 May 89 Dec 95 Feb 92 May 94 Sept 94 May 89 Feb 90 Sep 94 May 94 Jun 91 Mar 90 Apr 89 Dec 92 Feb 89 Oct 91 Jan 89 Aug 90

HS Publications D-400 TVDX Tuner Ju	un 93
ICD ANT-1 Active Antenna Icom IC R71E Communications Receiver Icom IC-730 Transceiver Icom IC-730 Transceiver Icom IC-R72 Communications Receiver Icom ICR-7000 HF Scanner Icom R-9000 Receiver ICS FAX Software ICS FAX-1 ICS FAX-1 ICS FAX-2 FAX Decoder ICS Synop III ICS-FAX Software ITC R-610 World Receiver Jandek Direct Conversion Receiver Kit 1 Jandek Direct Conversion Receiver Kit 2 JPS ANC-4 JPS ANC-4 MM JRC NRD-535 Communications Receiver KDK FM-2030 2m Transceiver Kent Key Kenwood R-5000 Receiver Kenwood R-5000 Receiver Kenwood R-5000 Receiver Kiwa Medium Wave Loop Antenna Lake Electronics Carlton Receiver Kit Lake Electronics T11 Mk2 ATU Kit NLake TU3 Antenna Tuning Unit Lar Antenna Noise Bridge Lar Modules HF Omni-match Lar Modules SWL OMNI-Match Liniplex Loop Antenna Loewe ART-21 Multi-Standard TV	lar 89 an 92 eb 82 lay 93 ep 89 lar 91 lar 91 lar 91 lar 91 lar 91 lar 95 lay 95 lot 89 lot 89 lot 89 lot 89 lot 88 lov 91 lot 89 eb 85 lov 91 lot 88 lov 95 lot 82 eb 87 lov 91 lot 82 eb 85 lov 91 lot 82 eb 85 lov 93 lov 90 un 82 eb 84 lov 90 un 93
Lowe HF-225 HF Receiver Ju	ep 94 une 89
	ep 95
	lov 93 lug 94
Lowe SRX-50 4-Band World Receiver Martelec JVF1 Maruhama RT-618 Wide Band Scanning Receiver Matsui MR-4099 Receiver Met 144-6x crossed Yagi 2M antenna Meteosat Receiving System MFJ-8400K 144MHz Receiver Kit Micowave Modules 50MHz MMC50/28-S Microwave Modules 50MHz MMC50/28-S Microwave Modules 144MHz lin Amps MML144/30ls Microwave Modules HMS-1 Morse Talker MLB Antenna Mk-1 Momentum MCL-1100 Easyreader MUTEK SLNA 144S Pre-Amp Netset PRO-46 Nevada MS-1000 Scanner NIR-10 Nordmende Galaxy 25 Multi-Band Colour TV	eb 93 eb 93 ebc 94 elov 94 ep 87 lot 83 eb 85 Aar 85 Aar 85 Aar 82 Aay 94 Aay 94 Aay 91 ep 94 uul 94

Please note that copies of all the reviews listed here are available from PW Publishing Ltd., Post Sales Dept., Arrowsmith Court, Station Approach, Broadstone, Dorset BH18 8PW.

Reviews published before 1991 are available as photocopies, reviews published after 1991 are available as back issues all priced at £2.60 each including P&P.

# short wave magazine



# **ELECTRONICS VALVES & SEMICONDUCTORS**

Phone for a most courteous quotation

0181-743 0899 Fax: 0181-749 3934

We are one of the largest stockists of valves etc, in the U.K.

COLOMOR (ELECTRONICS) LTD.

170 GOLDHAWK ROAD LONDON W12 8HJ

# NORTHERN SHORTWAVE CENTRE

BLACKDYKE RD, KINGSTOWN IND EST., CARLISLE, CUMBRIA CA3 0PJ

Phone/Fax: 01228 590011

David Brown G4KFN

New and used short wave receivers, scanning radios, amateur radio equipment and accessories plus books and magazines.



Catalogue £1.00 from Dept. SW, 192 Wilmslow Rd, Heald Green Cheadle, Ches. SK8 3BH. Tel: 0161-499 9350 Fax: 0161-499 9349 Open: 9.30am -5.30pm Mon to Sat. Closed Wednesdays

# YAESU, ICOM, AOR etc.

SALES & SERVICE Holdings of Blackburn Ltd. Inc., 1952, Yaesu Agents ince 1972, G3LLL 40+years in electronics. Best prices for callers (try us with cheque or 'real money' if you want to bargain) only xyl and self to pay so we can offord to give good prices - valves and Cyfllers for old Yaesu eg. Phone, normally open Tues, Wed, Fri and Sat. Lunch 12.00-1.30 but phone first we enjoy a few holidays!

G3LL HOLDINGS, AMATEUR ELECTRONICS
45 JOHNSTON STREET, BLACKBURN, BB2 1EF (01254) 59595

# JAYCEE ELECTRONICS LTD

20 Woodside Way, Glenrothes, Fife, Scotland KY7 5DF Tel: 01592 756962 (Day or Night) • Fax No. (01592) 610451 Open: Tuesday-Friday 9-5; Saturday 9-4

# KENWOOD. YAESU & ICOM APPROVED DEALERS

A good stock of new and secondhand equipment always in stock

# PC SCIENTIFIC & TECHNICAL PROGRAM LIBRARY

Low cost specialist software and GOOD QUALITY PROGRAMS THAT WORK are our forte. We have the largest scientific and technical software library as well as the best mainstream programs available anywhere. Software supplied on CD ROM or Floppy. Discover the true gems of shareware with our 300,000 word hypertext book "The Encyclopedia of Shareware". Over 4000 programs listed, and described in 178 different categories. For your copy send £2.50 or phone / fax your order. Major credit cards accepted. You also receive a money saving special offer voucher. PDSL, Winscombe House, Beacon Road, Crowborough, Sussex TN6 1UL. Tel 01892 663298 Fax 01892 667473

# VALVES WANTED

KT88, £48, PX4, £50, PX25, £85, KT66, £35, KT77, £15

Must be W. European manufacture to achieve price. Any audio valve considered. Top prices paid, prompt decision and payment. \*We will always equal any genuine rival offer on the above valves\*. Please ask for our new Wanted List. Visitors strictly by appointment only please

Billington Export Ltd., Billingshurst, West Sussex RH14 9EZ. Tel: (01403) 784961 Fax: (01403) 783519

# **ADVERTISERS INDEX**

Holdings Amateur Electronics84
Howes,CM53
ICOM UKcover iii
Javiation72
Jaycee Electronics84
Klingenfuss66
Lake Electronics66
Link Electronics72
Lowe Electronics10/11,
32,cover iv
Martin Lynch42/43
Mauritron Technology69
Momentum Comms23
Monitoring Times56
Multicomm 200035

Nevada Commscover ii/1, 18/19
Northern SWC84
Optoelectronics2
<i>PCB Service</i> 66
PDSL84
Pervisell72
PhotAvia Press65
Practical Wireless63, 65
Shortwave Shop72
SMC Ltd22
Solid State Electronics56
SRP Trading48,72
Waters & Stanton28/29
WRTH46

PUBLISHED on the fourth Thursday of each month by PW Publishing Ltd., Arrowsmith Court, Station Approach, Broadstone, Dorset BH18 8PW. Printed in England by Southernprint (Web Offset), Factory Road, Upton Industrial Estate, Poole, Dorset BH16 5SN. Tel: (01202) 622226. Distributed by Seymour, Windsor House, 1270 London Road, Norbury, London SW16 4DH. Tel: 081-679 1899, Fax: 0181-679 8907, Telex: 881245. Sole Agents It of Australia and New Zealand – Gordon and Gotch (Asia) Ltd.; South Africa – Central News Agency Ltd. Subscriptions INLAND £25, EUROPE £28, OVERSEAS (by ASP) £23, payable to SHORT WAVE MAGAZINE, Subscription Department, PW Publishing Ltd., Arrowsmith Court, Station Approach, Broadstone, Oorset BH18 8PW. SHORT WAVE MAGAZINE is sold subject to the following conditions, namely that it shall not without the written consent of the publishers first having been given, be lent, re-sold, hired out or otherwise disposed of by way of trade at more than the recommended selling price shown on the cover and that it shall not be lent, re-sold, hired out or otherwise disposed of in a mutilated condition or in any unauthorised cover by way of Trade, or affixed to or as part of any publication or advertising, literary or pictorial matter whatsoever.



# C-R/ (Eapproved)

# EMC Approved Rx PLUS All-Mode Window Scan!

The IC-R7100 takes you straight into the new information era with latest VHF and UHF communications technology, plus the potential of continuous high-sensitivity coverage from 25MHz to 2GHz. Features include: • Window Scan watches for 2 signals alternately • Superior CPU with 5 basic scans • 900 Memories in 9 memory banks including; programmed, selected mode, selected number and auto-memory write • SSB (USB/LSB), AM (normal/wide), FM (normal/narrow) and wide-FM • Keyboard Frequency Entry • 24-hour clock with ON/OFF timer • Optional TV/FM adaptor.

# IC-R72E

As Above But Covering HF Bands



As you know, ICOM manufacture a top range of base-stations, mobiles and handheld transceivers and receivers covering all popular Ham frequencies. You can contact us any way you choose, we're even on the Internet now, so surf along to: http://www.worldserver.pipex.com/nc/icom/sw.htm - Icom (UK) Ltd. Sea Street Herne Bay Kent CT6 8LD

Call: 01227 741741 (24hr). Fax: 01227 741742

# the world over The Lowe receiver rang

- HF-150
  - Your first 'real' receiver
- HF-150M
  - Marine version of the HF150
- SP-150
  - Matching speaker/filter for the HF150
- PR-150
  - RF preselector for the HF150
- RK-150
  - Stack and rack system
- HF-225
  - Higher specification h.f. receiver
- HF-225E
  - Super high performance model
- HF-250E
  - New top line receiver



Distributors and dealers in most countries

**Contact Lowe** your nearest dealer

Tel: (01629) 580800 Fax: (01629) 580020



Manufactured by: Lowe Electronics,

Chesterfield Road,

Matlock, Derbyshire, DE4 5LE, UK