You're Just Not A Serious Listener Without SWM

WORLD EXCLUSIVE REVIEW

LOWE HF-250 Communications Receiver



September 1995 £ SSN 0037 - 4261

lus

- Waterfall Plots from Baldock Monitoring Station
- Receiver Tuning with the Scout





Things That Go Bump In Things That Go Bump In

Uth reulipolu

Prittel estell men

Build The Raimbow Loop

Antenna Rigging



Europe's Leading Distributor



THE NEW FORGER a powerful new range of Scanning receivers from The Scanner Specialists.

TRIDE-NT TR-1200

Top of the range with ultra wide frequency coverage and all mode reception including SSB. Easy to use direct keyboard control.

- 100KHz 2060MHz
- 1000 memory channels (including 10 search banks)
- All mode reception (SSB, CW, AM, NFM, WFM)
- Rotary or keypad frequency control
- User programmable step sizes
- (1KHz 999KHz) Fast Scan Speed
- (20 Channel per Second)
- Priority Channel Monitoring Supplied with NiCads & Charger, DC
- Cigar Lead, Earpiece, Carry Strap Special Price£349

A fully programmable scanning receiver, with wide coverage & a sensitive receiver. Supplied with a complete range of accessories ready to use.

- 500KHz-600MHz & 800MHz-1300MHz
- 1000 memory channels
- (including 10 search banks) Reception of AM, FM & WFM modes
- Rotary or keypad frequency control
- User programmable step sizes (5KHz - 995 KHz)
- Fast Scan Speed
- (20 Channel per Second)

 Priority Channel Monitoring
- Supplied with NiCads & Charger, DC

FREDE-ALT TRISO

A compact and pocket sized handheld offering continuous frequency coverage that's simple to programme and has a triple conversion sensitive receiver.

- 5 1300MHz
- 125 channel memory storage
- Reception of AM, FM & WFM modes
- Direct keyboard/ rotary control
- Five independent search steps (5, 10, 12.5, 25, 30 KHz)
- Delay/Hold Function
- Priority Channel Monitoring
- Recommended!!

Special Price . £199.95 (less Nicads/Charger-takes 4AA Batteries) Special Price £209.95 (inc. Nicads/Charger)

NEVADA COM

Retail Sales & Enquires Sales:- (01705) 662145 Fax:- (01705) 690626 A-B-A

Europe's Leading Distributor

Uniden Bearcat

Scanners Are Back!

UBC 5 KLT

Our new 10-channel model offers outstanding value for money, giving clear reception of Marine, Rescu Services, Amateur, PMR, and Public Service Bands. House, in a rugged case it will give wars of reliable service.

Freq. 66-512 MHz (with gaps)
Recei to mode: NFM
Supplied with NiCad Batteries
and Curger F90

IBU 2500XI7

turb san facility, this 400 chained model incorporates auromatic memory store and sy use direct keypad for control and finished with a leatherette carry case.

of-1300 MHz (with gaps)
mode: NFM & AM
ed with NiCad Pack and
f200

UB 62 TOXIT

Easy to use with 200 memory charmels, this model covers 10 banks from VHF to UHF. The new styled case has large clear keypad controls and high quality and 3 output. Already our most popular nodel.

Free: 6.956 MHz (with gaps)
Receive mode: NFM & AM
Sup blied with NiCad Pack and
Charger
£199



1UNICATIONS

Trade & Export Enquires

Trade:- (01705) 698113 Fax:- (01705) 690626



The SCOUT™ Has Taken Tuning **Your Receiver** To a New Dimension

Featuring Automatic Tuning of your AR8000 and AR2700 with the Optoelectronics Exclusive, Reaction Tune (Pat.Pend). Any frequency captured by the Scout will instantly tune the receiver. Imagine the possibilities! End the frustration of seeing two-way communications without being able to pick up the frequency on your portable scanner. Attach the Scout and AR8000/2700 to your belt and capture up to 400 frequencies and 255 hits per frequency. Or mount the Scout and AR8000/2700 in your car and cruise your way into the future of scanning. A simple interface cable will connect you to a whole new dimension of scanning.

The Scout's unique Memory Tune (Pat.Pend.) feature allows you to capture frequencies, log into memory and tune your AR8000/2700 at a later time. A distinctive double beep will inform you when the Scout has captured a new frequency, while a single beep indicates a frequency that has already been recorded. For discreet monitoring, a pager style vibrator will inform you of any hits the Scout captures.

The Scout will also Reaction Tune and Memory Tune Icom CI-V receivers: (R7000, R7100, and R9000) and Pro 2005/6 equipped with OS456, Pro 2035 equipped with OS535 (which gives them the needed CI-V port to interface the Scout). Download the Scout frequencies to a PC. with the Scout Utility Disk and CX-12AR (optional) for reference and building your frequency database.

Act Now!! Let the Scout Reaction Tune you into The World of Scanning

You Won't

Miss a Thing With

SCOUTTM



*Scanner not included

Features

- Automatically tunes these receivers with Reaction Tune (Pat.Pend.) CI-V receivers (ICOM's R7000, R7100, and R9000), (Pro 2005/2006 equipped with OS456, Pro 2035 equipped with OS535) or AOR models (AR2700 and
- Records and saves 400 unique frequencies Records 255 hits on each frequency in memory
- Digital Filter and AutoCapture (Pat Pend.)
 10MHz-1.4GHz single frequency range
- View frequencies in RECALL mode
- 10 digit LCD with EL Backlight 16 Segment RF signal strength bargraph
- CX-12AR Computer Interface for Scout & AOR (optional)
 PC Utility Disk for downloading memory to PC included
- Rapid charge NiCads with 10 hour discharge time
- DB 32 VHF/UHF mini-antenna shown with Scout (optional)
- Distinctive Beeper/Vibrator indicate frequency hits

At right: Scout shown with CLIPMATE™. A handy windshield mount for Scout, for quick access and visibility.



5821 NE 14th Avenue • Ft. Lauderdale, FL 33334 • Tel: 305/771-2050 • Fax: 305/771-2052

NEVADA COMMUNICATIONS

189 London Rd • North End • Portsmouth • Hampshire PO2 9AE Tel: (01705) 662145 • Fax: (01705) 690626

WATERS & STANTON

22 • Main Road • Hocklev • Essex • SS5 4OS Tel: (01702) 206835 • Fax: (01702) 205843

short wave magazine Features

Vol. 53 ISSUE 9 SEPTEMBER 1995

ON SALE AUGUST 24

Next issue on sale September 28

EDITOR: Dick Ganderton, C. Eng., MIEE, G8VFH ASSISTANT EDITOR: Kevin Nice, BRS95787, G7TZC **EDITORIAL ASSISTANT:** Zoë Shortland ART EDITOR: Steve Hunt LAYOUTS: Marcus Hall

EDITORIAL

Arrowsmith Court, Station Approach, Broadstone, Dorset BH18 8PW

Telephone: (01202) 659910 Facsimile: (01202) 659950

then our Internet domain name is: pwpub.demon.co.uk Simply add the forename of the person you wish to contact. For example: dick@pwpub.demon.co.uk

If you wish to send E-mail to anyone at SWM

BOOK SERVICE, SUBSCRIPTIONS, BACK ISSUES ETC.:

CREDIT CARD ORDERS: (01202) 659930 (Out-of-hours service by answering machine)

ADVERTISEMENT DEPARTMENT ADVERTISEMENT MANAGER Roger Hall G4TNT

Telephone: 0171-731 6222 Facsimile: 0171-384 1031 Mobile: (0585) 851385

ADVERTISEMENT DEPARTMENT(Broadstone)

Lynn Smith (Advertisement Sales) Ailsa Turbett G7TJC (Advertisement Production)

Telephone: (01202) 659920 Facsimile: (01202) 659950

© PW PUBLISHING LTD. 1995.

Copyright all drawings, photographs and articles published in Short Wave Magazine is fully protected and reproduction or imitation in whole or in part is expressly forbidden. All reasonable precautions are taken by Short Wave Magazine to ensure that the advice and data given to our readers is reliable. We cannot, however, guarantee it and we cannot accept legal responsibility however, guarantee it and we cannot accept legal responsibility for it. Prices are those current as we go to press. Short Wave Magazine, USPS No. 006996, is published monthly for £30 (overseas) per year by PW Publishing Ltd., Arrowsmith Court, Station Approach, Broadstone, Dorset BH18 8PW. Second Class Postage paid at South Hackensack. Postmaster: Send USA address changes to Royal Mail International, c/o Yellowstone International, 2375 Pratt Boulevard, Elk Grove Village, IL 60007-5937.

Cover Subject

The latest communications receiver from Lowe Electronics, the HF-250 gets a world's first review in this issue. Photo: Craig Dyball.



DISCLAIMER. Short Wave Magazine wishes in no way to eit condone, or encourage, listeners to monitor frequencies and services which are prohibited by law. We respectfully refer you all to both the Wireless Telegraphy Act 1949, and the Interception of Communications Act 1985. Some of the products offered for sale in advertisements in this magazine may have been obtained from abroad or from unauthorised sources. Short Wave

abroad or from unauthorised sources. Short Wave Magazine advises readers contemplating mail order to enquire whether the products are suitable for use in the UK and have full after-sales back-up available. The Publishers of Short Wave Magazine wish to point out that it is the reponsibility of readers to ascertain the legality or otherwise of items offered for sale by advertisers in this



The Rainbow Loop Bill Wilson

A Low-noise Vertical Antenna Tim Wright

A Modifed Joymatch ATU C.M. Lindars

Antenna Rigging Terry Brown GONSA

ATUs, Pre-selectors & Things That Go Bump In The Night John Wilson G3PCY

Boost It! Andrew Howlett

Review -Lowe HF-250 Mike Richards G4WNC



Scouting Around Alan Gardner



Because of space constraints, the second part of Brian Adkinson's Simple 2-valve SW Radio has had to be held over.

Reaular Columns

| 0 | | | |
|------------------------|----|-------------------------|---|
| Airband | 60 | Rallies | 6 |
| Amateur Bands Round-up | 58 | Reflections 5 | 1 |
| Bandscan Australia | 59 | Satellite TV News 5 | 4 |
| Book Store | 79 | Scanning 6 | 2 |
| Decode | 68 | SSB Utility Listening 5 | 7 |
| Editorial | 4 | Trading Post 7 | 8 |
| Grassroots | 6 | | |
| Info in Orbit | 65 | | |
| Junior Listener | 7 | Special Offer 4 | 6 |
| Letters | 4 | Subscribers' Club 4 | 6 |
| LM&S | 71 | | |
| Maritime Beacons | 77 | | |
| News | 8 | Coodlistonia | |
| Propagation Forecast | 55 | Good Listening | 9 |
| | | | |

grassroots

Club Secretaries:

Send all details of your club's up-and-coming events to: Lorna Mower, Short Wave Magazine, Arrowsmith Court, Station Approach, Broadstone, Dorset BH18 8PW. Please tell us your County and keep the details as brief as possible.

rallies

August 26: A computer/rally/games fair is being held at Manchester University. Rectory Hall, Oxford Road, Manchester, next to Manchester museum and junction with Dover Street. Admission is £2 for adults and £1 for children/DAPs. Doors open 10am to 3pm. Free mag/CD and posters and free technical advice. 0161-627 2502.

August 27: The Coleraine & District Amateur Radio Society are holding their annual rally at the Lodge Hotel, Coleraine. Doors open at 12 noon and admission is £1.50, which includes a draw. There will be a large rumber of traders in attendance and refreshments will be available. Brian GISLTB on (01265) 58664.

August 27: The Galashiels Club are holding their Open Day at the Focus Centre, Livingstone Place, Galashiels, Doors open at 11am till 4.30pm. There will be many traders, a Bring & Buy, club stalls, a raffle and refreshments will be available. John Campbell GM0AMB. and refreshments will I Tel/FAX: (01835) 822686.

August 27: The East Coast Amateur Radio & Computer Rally is to be held at the Clacton Leisure Centre, Vista Road, Clacton-on-Sea, Essex, Doors open at 10.30am to 4pm. There will be major suppliers and manufacturers of radio equipment, computers and computer software, accessories, antennas and second-hand gear. There will also be a Bring & Buy, plus a bar and cafetaria available from 11am. Free car park and talk-in on S22 and SU22 (GB1ECR). Further information can be obtained from Sharward Promotions on (01473) 272002 or FAX:

August 27: The Torbay Rally is being held at the Clenon Valley Leisure Centre, Paignton, Devon - where there's room to stop and chat! Doors open at 10am. There will be trade stands, a Bring & Buy, special interest displays, the use of leisure facilities, a restaurant and bar. For the family, only a four minute walk away, there is a beach, boating lake, steam railway and a flume water park. Further details can be obtained from **John G3YCH**, **QTHR**. **(01803) 842178**.

August 28: The Huntingdonshire Amateur Radio Society are holding their Radio Rally at St. Peter's School, St. Peter's Road, Huntingdon, Cambridgeshire. Doors open at 10am and admission is £1. Refreshments available. There will be two halls and a car boot sale. Talk-in on S22. David Leech G7DIU. (01480) 431333.

September 3: The 18th Telford Radio Rally is being held at the usual venue, Telford Exhibition Centre, Telford, Free parking and easy access from M54. Flea market, Bring & Buy, trade stands, Novice feature, special interest groups and RSGB Morse tests. John (01743) 249943 or Dave (01952) 588878.

*September 3: The Bristol Radio Rally is being held at Brunel Centre. Temple Meads Station, Bristol. Doors open at 10.30am to 4pm (disabled 10.15am). Admission is £1 (accompanied children under 12 free). There is ample under cover parking, refreshments, large Bring & Buy and talk-in on S22, Further information from **Muriel Baker G4YZR**, **62 Court Farm Road**, **Whitchurch**, **Bristol BS14 0EG** or (01275) 834282 (24hr answerphone)

September 10: The BARTG Rally is being held at Sandown Exhibition Centre, Sandown Racecourse, Esher, Surrey. Doors open 10.30am to 5pm. Admission fee for adults is £2, 0APs £1.50 and under 14s free, if accompanied by an adult. Peter Nichol on 0121-680 5963.

*September 10: The 14th Lincoln Hamfest will be held on the Lincolnshire Showground. Entry is £1.50. Morse tests available plus all the usual attractions. **Sue Middleton** (XYL G8VGF, QTHR). (01522)

September 12: The Mid-Warwickshire Amateur Radio Society are holding their Open Day from 6-9pm at the club's rooms in the St. John Ambulance HQ Building, 61 Emscote Road, Warwick. There will be amateur stations on the air together with displays of packet radio, home-brew, kit construction and lots more. All are welcome to come and see the club in action, ask questions and learn about amateur radio. **Don** on **(01926) 424465**.

September 17: Peterborough Radio & Electronics Society East of England Rally is to be held at the Peterborough Showground, easy access from A1, A605, A47. There will be trade stands, radio car boot and other local attractions. Full catering and bar. Acres of free parking. Doors open at 10,30am, 10am for disabled visitors. Admission is £1. Talk-in on S22 via G3DQW. General enquiries to **Ted G0REM** on **(01733) 66471**, QTHR.

September 17: The Central Lancaster Radio Rally is to be held at the Central Lancaster High School, Craig Road, Lancaster (five minutes from Jcn 34 M6). Doors open at 10.30am and the entrance fee is £1. There will be the usual traders, special interest groups, a Bring & Buy There will be the usual traders, special interest groups, a Bring & Bt and refreshments. Susan Griffin on (01524) 64239/(01384) 896199.

September 23: A Radio Amateur Table Top Sale is to be held at St Mary's Hall, Reddish, Stockport. More details from John G4ILA on 0161-477 6702

September 24: The Droitwich Amateur Radio Club are holding their Three Counties Radio Rally at The Three Counties Showground, Malvern. For further details you can contact Eddie G4PQZ on (01905)

If you're travelling a long distance to a rally, it could be worth 'phoning the contact number to check all is well, before setting off. The Editorial staff of SYMM cannot be held responsible for information on Rallies, as this is supplied by the organisers and is published in good faith as a service to readers. If you have any queries about a particular event, please contact the organisers direct.

Bristol International RC: Tuesdays, 8pm. The Fighting Cocks Public House, Hengrove. All visitors are welcome. The club has been formed so that all radio enthusiasts, whether they be Licensed Amateurs, s.w.l.s or CBers can get together and have a good natter and do things that you do in radio clubs. PO Box 28, Bristol BS99 1GL.

RSGB City of Bristol Group: last Tuesdays, 7pm. New Friends Hall, Purdown, Bell Hill, Stapleton, Bristol BS16 1BG. August 29 - Video, September 27 - 'On location' by G3UHK. Dave Bailey G4NKT. 0117-967

South Bristol ARC: Wednesdays, 7.30pm. Whitchurch Folkhouse Ássoc., Bridge Farm House, East Dundry Rd, Whitchurch. August 30 - Preparation for Bristol Radio & Computer Rally, September 3 - Bristol Radio/Computer Rally, 6th - 2m challenge - work all Bristol, 13th - Review of Bristol Rally, 20th - Learn to play bridge - committee meeting, 27th - Bring & Buy - car boot sale. For more information ring (01275) 834282 on a Wednesday evening.

BUCKINGHAMSHIRE

Aylesbury Vale RS: Wednesday evenings, 8pm. Hardwick Village Hall, (Hardwick is situated off the A413 between Aylesbury and Buckingham). September 20 - Mini construction evening. Ivan Eamus G3KLT. (01296)

CLWYD

Conwy Valley ARC: 1st Wednesdays, The Studio, Penrhos Road, Colwyn Bay, Clwvd. September 6 - Microwave techniques by Dr. Miles Capstick GW4RCE. R. W. Evans GW6PMC (01745) 855068.

DERBYSHIRE

Derby & DARS. Wednesdays, 7.30pm. 119 Green Lane, Derby. August 30 - The International Short Wave League illustrated stalk by the ISWL Publicity Officer, Chris Carrington GOIYZ, September 4 - Amateur TV group meeting, 6th - Junk sale. Richard Buckby G3VGW, 20 Eden Bank, Ambergate, Belper, Derbyshire DE56 2GG. (01773) 852475.

DEVON

Appledore & DARC: 3rd Mondays, 7.30pm. Appledore Football Clubroom. Dave Brierley G3YGJ. (01237) 476124.

GREATER LONDON

Edgeware & DRS: Thursdays, 8pm. Watling Community Centre, 145 Orange Hill Road, Burnt Oak. August 24 - SSB Field Day briefing, September 2/3 - SSB Field Day, 14th - Station on the air, plus c.w. practice, 28th - Practical Wireless, a personal history by Rob Mannion G3XFD. Rod Bishop. 0181-204 1868.

Southgate ARC: 2nd & 3rd Thursdays, 7.30pm. The Pavilion, Winchmore Hill Cricket Club, Firs Lane, Winchmore Hill, London N21 3ER. August 24 - DF equipment check out and ROTA, September 14 - Computer simulated c.w. contest by Mr Ron Lindsay G3KTZ, 28th - ROTA. M. E. Viney GOANN. (01707) 850146.

Wimbledon & DARS: 2nd & last Fridays, 7.30pm. St Andrews Church Hall, Herbert Road SW19. August 25 -On air activity. (01737) 351313.

HAMPSHIRE

Horndean & DARC: 1st & 4th Tuesdays, 7.30pm. Lovedean Village Hall, Lovedean Lane, Lovedean, Hants. September 5 - Natter night, 26th - HM Coastguard by Toby Stone. S. Swain (01705) 472846.

Winchester ARC: 3rd Fridays, Red Cross Centre, Durngate House, North Walls, Winchester. 7.30pm. September 15 - Mike Homer G6AIQ - Wildcard! P. Simpkins G3MCL. (01962) 865814.

HEREFORD & WORCESTER

Bromsgrove ARS: 2nd & 4th Tuesdays, Lickey End Social Club Alcester Road, Burcot, Bromsgrove September 12 - Talk, 26th - Night on the air (packet). Barry Taylor. (01527) 542266.

HERTFORDSHIRE

Hoddesdon RC: Alternate Thursdays, 8pm. Conservative Club, Rye Road, Hoddesdon. September 14 - The Schneider Trophy by Rex G3NQT, 16th -Sausage sizzle and activating TL32, 28th - Natter night. Dave G1CAY on (01992) 460841

KENT

Bromley & DARS: 3rd Tuesdays, 7.30pm. The Victory Social Club, Kechill Gardens, Hayes. September 19 -Equipment test evening by Ian Daniels GÁVTD. A Messenger Ğ0TLK. 0181-777 0420

NORFOLK

Norfolk ARC: Wednesdays, 7.30pm, Formal and informal meetings at The Norman Centre, Bignold Road, Off Drayton Road between 'Asda' and Three Mile Cross Roundabout, Norwich. August 30 - Night on the air/construction QRP/Morse practice, September 6 - PW and my former years by Rob Mannion G3XFD, 13th - Night on the air/construction QRP/Morse practice, 20th - Building an 813 linear by Chris G4ILR, 27th - Night on the air/construction QRP/Morse practice Mike G4EOL. (01603) 789792.

OXFORD

Oxford & DARS: 2nd and 4th Thursdays, 7.30pm. The Grove House Club, Grove Street, off Banbury Road, Summertown, Oxford. D.A. Walker G3BLS on (01865) 247311.

Vale of White Horse: 1st Tuesday of each month. 8pm at The Fox, Steventon. lan White. (01235) 531559.

SOMERSET

Yeovil ARC: Thursdays, 7.30pm. The Red Cross Centre, 72 Grove Avenue, Yeovil. August 31 - Committee meeting and club station GX3CMH & GX8YEO on the air. Cedric White, QTHR. (01258) 473845.

SUFFOLK

Bury St. Edmunds ARS: 3rd Tuesdays, 7.30 for 8pm. Culford School. September 19 - Tesla and a.c. power by George Woods G3LPT. Kevin Waterson G1VGI, 20 Cadogan Road, Bury St. Edmunds, Suffolk IP33 3QJ. (01284)

TAYSIDE

Dundee ARC: Tuesdays, 7pm. Dundee

College, Graham Street, Dundee. September 12 - Enrolment eveing, 19th - Construction evening, 26th - AGM. Allan Martin GM70NJ, 11 Langlee Place, Broughty Ferry, Dundee, Tayside

WARWICKSHIRE

Mid Warwickshire ARS: 2nd & 4th Tuesdays, 8pm. Sy Johns HQ, Warwick Div., 61 Emscote Road, Warwick. September 12 - Open day. The event starts at 6pm and runs until 9pm. During the event, there will be on-air demonstrations, packet radio, homebrew and kit construction and much more. Don on (01926) 424465.

WEST MIDLANDS

Sandwell ARC: The Broadway, Warley. RAE class on Monday nights, Morse class on Wednesday nights and RAE Novice class on Thursday nights. Three operating shacks, h.f./v.h.f./u.h.f., Phone, c.w., RTTY, AMTOR, Packet, all bands. Talks, outings, contest and demonstrations September 7 - Enrolment evening, 7.30pm, light refreshments and introduction to course and club. For further information please ring 0121-552 4619/0121-552 4902.

WEST SUSSEX
Worthing & DARC: Wednesdays, 7.30 for 8pm. The Parish Hall, South Street, Lancing. September 6 -Discussion evening, 20th - 'Stateside' by G3LQI, 27th - Early Sinclair products by Enrico Tedeschi. Roy G4GPX. (01903) 753893.

WEST YORKSHIRE

Denby Dale ARS: Wednesdays, 8.30pm. Pie Hall, Wakefield Road, Denby Dale, West Yorkshire. Denby Dale ARS also provides RAE, Morse and Novice RAE classes and is a registered City & Guilds examinations centre for both the RAE and Novice RAE exams. September 6 - 'Alarm update' by Malcom GOISX, 13th - Fox hunt - start Pie Hall, Denby Dale, 20th -'Sailing - Part 2' by Ken Whortley. Further details from the examinations secretary Brenda G40TE on (01484) 424776 or secretary Malcom McKenzie G8RWN, 9 Broomhouse Close, Denby Dale, Huddersfield, W. Yorkshire HD8 8UX on (01484) 861782 for club

Keighley ARS: The Ingrow Cricket Club, Ingrow, Keighley. Thursdays, 8pm. August 31 - Treasure hunt, September 7 Natter night, 14th - Ideas for 1996?. 21st - Natter night, 28th - Quiz v Northern Heights (pie/peas). Kathy GORLO. (01274) 496222.

Wakefield & DRS: Tuesdays, 8pm. The Ossett Community Centre, Prospect Road, Ossett. September 2/3 - 144MHz Contest, 5th - On the air, 10th - Jodrell bank trip, 12th - Blakey Ridge - the video, 19th - Modifying PMRs by G4IZH, 26th - On the air. Bob 0113-282 5519 or G3WWF@GB7WRG.

WILTSHIRE

Trowbridge & DARC: 1st & 3rd Wednesdays, 8pm. The Southwick Village Hall, Southwick, Trowbridge September 6 - The why and wherefores of the cubical quad antenna, talk by Dave Buik GODAB. Ian GOGRI on (01225) 864698.

Elaine Richards PO Box 1863, Ringwood, Hants BH24 3XD.

junior listener

Car Boot Sales

Usually when you start off in a hobby you haven't got that much money to spend - at least not until you are sure you like it! This is especially true if you are a 'junior' or 'senior' listener. So what do you do?

There are several ways you can save money when buying a radio, but is it really a bargain? Recently, We've been to a couple of car boot sales and we were fortunate enough to see a later model of our Tandy lap-top computer going for a really good price. As it is battery powered we were able to check it worked and so decided to risk parting with the cash. Since getting it home we've been pleased with it and it seems to work fine, so that was a bargain. I did see several scanners and short wave radios, in fact I think I saw several CB sets and an amateur radio set as well. But how do you know if you are getting a bargain?

I would say that if you don't know what you are looking for, don't risk it. Make sure you can check the scanner or whatever works. If you don't know how to drive one because you are just starting out, try and take someone with you who does know. Ask why they

are selling it. The answer will probably be that either they've bought a newer one or that they tried the hobby and have given up.

Finally, remember that if it goes wrong next week that's your problem and it could be expensive getting it repaired. So your bargain may not be a bargain after all!

Other Shops

Nowadays it seems as though you can buy a scanner or short wave radio in the strangest of places. Camera shops, television shops even discount centres seem to have scanners available, if not short wave radios. Often they have unusual brand names for sale although they are cheap, but it's difficult to find out how good they are until you have got it home and used it for a while. It's worth asking what kind of guarantees go with the purchase, just in case. Usually they will just replace it with another one, but you won't get any other kind of after-sales service.

Radio Dealers

Of course, you can buy from a recognised dealer and buy a well-known make of radio. For your money you will get an after-sales service, they'll help you get the hang of the controls and advise you how to get the best from your radio. If

anything should go wrong, then you'll get the technical support needed.

So, 'you pays your money and takes your chance'. Personally, what do I think. Well, my first radio was bought brand new from a main dealer as have been the 'major' purchases ever since. I have bought second-hand and from car boot sales, although these purchases have been the more minor elements to the station. I'm not a great risk taker and prefer to have the back up in case things go wrong, but I am always on the look out for a bargain.

Radio Rallies

I am reminded by a recent fax from Frank Elliot, the organiser of the longstanding Leicester Amateur Radio Show, that rallies are a very good place to buy. Not only do you get lots of radio dealers in one venue, there are often some good 'show special' deals to be had. Most shows also have a bring and buy stall where many a

Second-hand Adverts

Another way to save money is to buy second-hand through adverts in your local free paper or in places like Short Wave Magazine. Obviously, prices will be higher than at a car boot sale, but you should get a better chance to try before you buy.

Again, if it goes wrong you have to get it fixed at your expense.

good bargain - and some junk - can be obtained. Don't forget, though, that my warnings about car boot sales and second-hand adverts apply. The Leicester Amateur Radio Show, will be held as usual at the Granby Halls on the 20 and 21 October. Details from Frank G4PDZ, Tel: 0116-287 1086.

On the Air

I've heard that a new radio station has finally gone on the air with some test broadcasts. WVTG (possibly WGTG) is transmitting on 7.355MHz from McCaysville, GA in the USA. They have a power output of 50kW and their antenna is 275m long suspended 27m above the ground. Their test transmissions are aired between 1300-2200 each day. Their address is Box 1131, Copper Hill TN 37517, USA. They will QSL all reports sent to them.

This station has been listed in the WRTH this year, but they have only just got onto the air. It could be worth trying to hear them and get their nice new QSL card.

Novel Idea

As everyone else seems to be talking about Internet and 'information super highways', etc., I thought I would stay fashionable and mention something too! This has got to be the strangest way to listen to a 'radio' broadcast. The station WRN now broadcasts live onto the Internet! If you want to see/listen to this for yourself you should check the WRN Homepage at

http://www.wrn.org

I think this takes first prize and the strangest way to listen - unless you know different.

New Realistic Scanner

Link Electronics have sent me a press release on the PRO-62 scanner. This is a new Realistic scanner that covers 68-88, 118-174, 380-512 and 806-960MHz. It has 200 memories and you can select a.m. or f.m. on any of the programmed frequencies. It costs £199.99 and is available from Link Electronics, 216 Lincoln Road, Peterborough PE1 2NE. Tel: (01733) 345731.



Broadcast Bands Award

Here are a few details for the ISWL Short Wave Broadcast Band DX Award.

This is available to all broadcast band listeners for verified reception of short wave broadcast stations in all six continents. The number of countries that must be verified in each continent when applying for any of the four classes of award are shown in the table.

| No. countries in | Europe | Africa | Asia | N.Am | S.Am | Oceania | Total |
|------------------|--------|--------|------|------|------|---------|-------|
| Class 1 | 35 | 40 | 35 | 12 | 10 | 8 | 140 |
| Class 2 | 30 | 30 | 27 | . 10 | 7 | 6 | 110 |
| Class 3 | 25 | 22 | 18 | 7 | 5 | 3 | 80 |
| Class 4 | 17 | 15 | 10 | 4 | 3 | 1 | 50 |

The cost of the award to non-members is £2.00 and to obtain a claim form you need to send the return postage to: Herbert Yeldham, Awards & Contests Manager, ISWL, Belle Fleurs, Wade Reach, Walton on the Naze, Essex CO14 8RG.

Pen Pals

I wonder how many newcomers feel that they are the only people in the world struggling to understand this complex hobby of ours. Would you like to correspond with other newcomers? If so drop me a line with your name and address and we'll put together a list of people wanting to write. Tell us a little about your hobby and let's see if we can put people together.

news

For the latest in the World of Listening

Fab Feba

Feba Radio have produced a booklet - Organising a Feba Event. This little booklet is packed with creative ideas, recipes, hints, tips and much more. Just what every hard-pressed, looking-for-inspiration, church meetings secretary always wanted.

The booklet has been brought out during Feba's 25th anniversary of broadcasting from their Seychelles station to help people organise an anniversary event. Whether it's making an event at church special or a social event with a missions emphasis, this little booklet has it all.

Although written from the standpoint of Christian radio and offering resources available from Feba, Feba hopes the new booklet will be widely used by those wanting to increase awareness of Christian mission.

Copes of this smashing booklet can be obtained from Mrs Jennie Ring at Feba, Ivy Arch Road, Worthing, West Sussex BN14 8BX.

Summer Schedules

The International Short Wave League's Guide to English Language Short Wave Broadcasts to Europe (Summer Schedules) has recently arrived on the SWM Newsdesk. The information is presented in time order (GMT/UTC) with aligning programme time periods, country and station names, frequencies, programme details, news, features, sport and world service transmission, etc.

The guide costs £1.50 (IRCs or postage stamps to the value of £1.50 are also acceptable) and the guide will be available form ISWL rally stands. For more information, contact The International Short Wave League, 10 Clyde Crescent, Wharton, Winsford, Cheshire CW7 3LA.

Challenge Time

The idea of the 1995
October s.w.l. challenge is to
log as many countries as
possible in the 48 hours
from 0000 on October 28 to
2359 on October 30 1995.
The challenge takes places
at the same time as the SSB
Leg of the CQ WorldWide
DX Contest.

Interim Station

The BBC has opened an interim f.m. transmitting station at Crystal Palace to improve reception for some two million people in South London from Crystal Palace in the east to Richmond in the west and in the Epsom and Leatherhead areas. Improved reception is also available for those people travelling into London.

Interim tests of all the BBC national services began on 6 March 1995 and are liable to interruption. The new transmission frequencies are:

 Radio 1
 98.5MHz

 Radio 2
 88.8MHz

 Radio 3
 91.0MHz

 Radio 4
 93.2MHz

On some radios, the f.m. band may be marked as v.h.f. Please note that as this transmitter broadcasts only with vertical polarisation, any external or loft-mounted aerials must be mounted so that their rods are vertical.

Listeners with self-tuning RDS (Radio Data System) radios need take no action, except to ensure the RDS function on the radio is selected. Such radios will then automatically tune to the appropriate frequencies.

Further information on f.m. reception including advice on fitting an external f.m. antenna is available from: BBC Engineering Information, Villiers House, The Broadway, Ealing, London W5 2PA. Tel: (0345) 010313 (local call rate).

National Transmitter News

Television Relay Stations

May 15, Catrine, Ayrshire, a new television relay station opened, provided jointly by the BBC and the ITC. The station is located on a mast in the Shawwood area of Catrine, about 18km east of Prestwick. It is designed to bring good television and teletext reception to about 240 people in the Ballochmyle Street, Mill Street, Chapel Brae and St. Cuthbert's Street areas of Catrine.

Viewers wishing to use the new Catrine relay should consult a local television dealer or aerial contractor, but reception advice is also available from ITC Engineering Information and BBC Engineering Information at the addresses below.

Station Details

 Channels:
 BBC1 (Scotland)
 55

 BBC2 (Scotland)
 62

 ITV (Scottish TV)
 59

 Channel 4
 65

Antenna Group: C/D
Polarisation: Vertical
Effective Radiated Power: 5W

Reception advice is available from either:

ITC Engineering Kings Worthy Court Kings Worthy Winchester Hants SO23 70A

Hants SO23 7QA Tel: (01962) 848647 BBC Engineering Information Villiers House The Broadway

Ealing

London W5 2PA Tel: 0181-231 9191

RULES

- 1. A s.w.l. may listen at any time during the 48 hours.
- 2. Only one station from each DXCC country may be logged on each of the main amateur bands (28, 21, 14, 7, 3.5 and 1.8MHz).
- 3. Points will be as follows:
- a) countries in the s.w.l.s own continent score 1 point on each band. Countries outside the s.w.l.s own continent score 5 points on each band.

b) The final score shall be the total of the countries heard on the six bands multiplied by the total number of points from each of the six bands.

- 4. Entries must show:
 - a) date
 - b) time (UTC)

c) callsign of station heard.
 The callsign of the station being worked in not required

d) RS of station heard at s.w.l.s QTH. No station may be logged whose RS is less than 4x4.

- 5. A country multiplier check sheet **must** be provided.
- Computer generated logs will be welcomed.
- 7. Logs should be sent to: Bob Treacher BRS32525, 93 Elibank Road, Eltham, London SE9 1QJ.
- 8. Logs **must** be postmarked no later than 27 November 1995.
- Certificates will be awarded.
 Entrants wishing to receive a copy of the results booklet must include at least £1, \$1 or two IRCs.

Response to VHF/UHF Threat

The RSGB has recently published its response to the CEPT Detailed Spectrum Investigation Phase 2 Report. In an article in the July edition of RadioCommunication, summarising the Society's formal reply to the RadioCommunications Agency (RA), each frequency band is dealt with in turn, detailing the original input by the IARU and the RSGB's reaction to the CEPT recommendations.

The RSGB Licensing
Advisory Committee states:
"There are very severe and
growing pressures on our
allocations at present, it is in
all our interests to defend
them as vigorously as possible
at every opportunity. The
Society will be opposing these
losses vigorously in its input to
the RA."

Non-members of the RSGB are urged to read this article and to join the national society in order to strengthen its hand in tackling threats to the current frequency allocations. Copies of the July RadCom are available to non-members who send an A4-sized self-addressed envelope with 43p worth of stamps to: John Davies, July RadCom, RSGB, Lambda House, Cranborne Road, Potters Bar, Herts EN6 3JE.

Refurbishment & Extension

As part of its continuing programme of transmitter refurbishment, the BBC will be fitting new transmitters to the BBC channels at the Moel-y-Parc, Angus and Stockland Hill television transmitter sites. This new equipment will also bring the additional benefit of Nicam stereo sound to the two BBC television channels at each of these sites.

The Moel-y-Parc transmitter serves viewers in north east Wales and also provides coverage to some viewers in Cheshire, Greater Manchester and Merseyside. The Angus transmitter serves viewers around the Tay estaury and parts of Lothian and Perthshire.

The Stockland Hill transmitter covers east Devon, west Dorset and parts of Somerset. In addition, over fifty low power relay stations will receive the Nicam stereo service when their parent station begins tranmission.

Both the Moel-y-Parc and Angus transmitters are expected to begin Nicam transmission in the winter of 1995/6, with Stockland Hill following in the Spring on 1996.

BBC Television began its Nicam stereo service back in August 1991. With the addition of these three transmitters, the total number of main stations broadcasting the Nicam service will be twenty seven, corresponding to over 90% of the population.

Tropical Bands Survey & Clandestine Stations List

Now available is the 23rd edition of *Tropical Bands Survey*, (28 pages) issued by The Danish Short Wave Clubs International (DSWCI) and compiled by Anker Petersen. The survey lists all active broadcasting stations in the 2.00-5.900kHz range, by frequency, power, location and transmission time.

Again this year, the survey is based upon monitoring information from DXers all over the world. Each station is classified by a code describing its credit audibility. The Tropical Bands Survey is available for 10 IRCs or 50 Danish Crowns, marked airmail delivery or £5.75.

Also available is the Clandestime Stations List. This listing contains all the latest available data on all active Clandestine stations broadcasting on short wave, including transmission schedule, political organisation, language, addresses and verification policy.

The stations are listed in frequency order, as well as in time order and country by country. You'll also find much background information on the Clandestine stations, which it is claimed can not be found anywhere else!

The Clandestine List is available for 10 IRCs or 50 Danish Crowns airmail delivery or £5.95. Reduced rates for bulk order can be obtained for both publications. Send your order with payment to:

DSWCI, c/o Bent Nielsen, Egekrogen 14, DK-3500 Vaerloese, Denmark.

news

Database DAVE

Major new computer developments were launched back in July by the BBC World Service, hence making programme makers around the building have faster, better, access to sound in a variety of languages. Computers are being used for the first time to move sound from a central actuality database to programme departments. News stories are now archived electronically and the BBC's only comprehensive anniversaries database goes live during the month.

The new actualty database now means that staff in the 41 language services of BBC World Service, the world's leading international broadcaster, can now access sound material 24 hours a day through a newly developed distribution network. Called DAVE 2000 (Digital Audio Voice Editor), the network consists of computers each connected to its own speaker and tape deck. Users can go to any of the work stations and key in the code of the soundbite they want, preview, edit and dub the material onto tape using the linked tape deck.

Up to 40 hours of material can be held on DAVE ranging from popular sound effects and the current Top Ten chart singles to famous speeches.

Material is held on the database for up to a month before being archived onto disc.

Also back in July, World Service launched the BBC's Anniversaries Information Service, a database of over 25 000 anniversaries. General or specialist lists will be made available for use throughout the BBC and searched can be made by name, date, subject or country.

The BBC World Service has a regular global audience of more than 130 million listeners and a world-wide reputation for accurate news. Until now, cross checking for accuracy and consistency has been done manually, but in future will be made easier with the introduction of a new database, which can automatically archive all news and current affairs material. Scripts, talks and correspondents' despatches will all be stored in the database. For instance, a user wanting to call up a previously archived material to check how a story was reported, can now do so by making a simple telephone call. The computer finds the material, which is then electronically delivered to the user requesting it via the newsroom's computer system.

New President

Back on July 8, the Council of the RSGB elected Peter R. Sheppard G4EJP as the Society's President for 1996. He is currently Zonal Member for Zone A, the north of England. Any enquiries regarding the RSGB should be sent to: The Radio Society of Great Britain, Lambda House, Cranborne Road, Potters Bar, Herts EN6 3JE or alternatively, ring them on (01707) 659015.

Old Timers Net

Many s.w.l.s all over the country regularly tune into 3.680MHz between 8 and 9am every morning to listen to the sometimes rather heated debates on this popular 'Old Timers' net. Sometimes

referred to as the 'Voice Recognition Net', as the dozen or more taking part all seem to recognise each other's voices and seldom bother to use callsigns (only to comply with the regulations of course!).

Recently, members met in the wireless museum at Bletchley Park during the recent rally, several for the very first time, and tried to put a 'face to the voice'-very difficult!



Members of the 3680 Old Timers'
Net, (L to R) Gren G3WYU, Les
G2FQP, Chris (s.w.l. son of G8CK),
Bill G8CK, Douglas G3KPO, Jim
G4PZB, Ron G4UAC, Mavis (XYL of
G4MJN), Roy G3REZ and
Bob G3BAC.

-LISTENING TO

Just send four first class stamps for a receiver information pack plus a free copy of our **NEW LISTENERS GUIDE.**

IN STOCK NOW

Watson wide band scanning aerials W801 Regular £12.95 W881 Super £19.95

LOWE are UK distributors for all RF SYSTEMS products. CALL US NOW FOR AN INFORMATION PACK

OVERSEAS MAIL ORDER WELCOME. **FAX OR E-MAIL US** FOR THE BEST EXPORT PRICES IN THE UK.

* * NEW * * Wavemaster control software for your AOR AR8000, Runs under windows.

£49.00.

CALL US FOR DETAILS.

BERKSHIRE NORTH EAST

3 Weavers Walk Mitford House Northbrook Street Newbury Tel: (01635) 522122

WALES & WEST

CALL US FOR BEST

PRICES ON ALL YUPITERU

SCANNERS.

MODEMASTER 2

DECODING SOFTWARE.

Runs on your PC and

decodes Weather Fax,

Morse, RTTY, FEC and

ALL FOR £139.00

NAVTEX.

Newcastle Int. Airport Newcastle Upon Tyne Tel: (01661) 860418

AIRMASTER

Consists of a small demodulator and software that displays ACARS messages on your PC from airliners in flight. Only £89.95

"Automated Registration Collecting"

Banish noise and local interference. JPS ANC4 antenna noise canceller. £189.00. IT REALLY WORKS!

KIWA MEDIUM **WAVE LOOP**

As reviewed last month, for the real DXer.

£349.00

UNDERSTANDING ACARS

New 3rd edition Now in stock at £9.95 + £2 post and packing.

SPECIAL OFFER PASSPORT TO WORLD BAND RADIO 1995

NORMALLY £14.99 + Postage OFFER PRICE ONLY £10.00 Post Free

KEEN ON AIRBAND?

We are specialists in this field. Send four first class stamps and ask for our Airband pack plus a free copy of our Airband Guide.

★ ★ ★ NEW SCANCAT GOLD ★ ★ ★ Control software for most receivers including AOR.

Only £89.95 IN STOCK NOW.

BACK IN STOCK -

WEP300 Police style earpiece. Fits round your ear not in it.

Only £9.95.

79/81 Gloucester Rd

Patchway

Bristol

Tel: 0117-931 5263

Call us for a leaflet

CALL US FOR FREE UNBIASED ADVICE ON ANY ASPECT OF SHORT WAVE OR SCANNING, WE WILL HELP YOU - EVEN IF WE DON'T SELL YOU **ANYTHING!**

EUROPE

Lowe Europe BV PO Box 474 NL7900 AL Hoogeveen The Netherlands Tel: +31 5280 68816

Call or fax us for details of our overseas dealers





THE WORLD

ANNOUNCING THE NEW LOWE HF-250



The Lowe HF-250 is set to become the new world standard for mid-priced receivers. Building on from the worldwide success of out HF-225 and HF-150 models, the new HF-250 combine's Lowe's traditional high standards of performance and quality of construction together with the advanced facilities and control features required by today's discerning listener.

* Call or write for a brochure, or pop into your local Lowe shop for a demo *

FEATURES

- * Frequency range from 30kHz to 30MHz
- * Tuning step size 8Hz
- * Back-lit display
- * Display resolution now 100Hz
- * 255 memory channels
- * Memory channels also store frequency, mode, filter selection and attenuator setting.
- * Computer control is standard via built-in RS232 port.
- * RS-232 reads to and from the radio for upload-download of memory data. Free software included.
- * Clock with two independent timers.

- * Fixed level output for decoding and tape recording.
- * Tape recorder switching output.
- * Fast tuning in 10kHz steps.
- * 1MHz up/down tuning.
- * Mode selector carousel.

OPTIONS

- * Infa-red remote commander
- * Synchronous detector with selectable sideband.
- * Whip amplifier.
- * DC lead.
- * RS232 control leads.

YORKSHIRE

12 Station Road Crossgates Leeds

Tel: 0113-232 8400

SOUTH WEST

117 Beaumont Road St. Judes Plymouth Tel: (01752) 257224

EAST ANGLIA

152 High Street Chesterton Cambridge

Tel: (01223) 311230

SEE US ON THE WEB!



orders@lowe.demon.co.uk info@lowe.demon.co.uk http://www.demon.co.uk/ lowe/index.html

Derbyshire DE4 5LE Tel: (01629) 580800 Fax: (01629) 580020

Not Another M

Bill Wilson sadly died after this article had been accepted and scheduled for publication in this issue. His family have kindly agreed to its publication.

espite the obvious advantages of using a loop antenna for medium wave DXing, - see the 'quarterly list of equipment used' that appears in the 'LM&S' column of this magazine for proof! many listeners must be put off the idea of using a loop in a domestic environment. This is because of the, usually, grotty appearance of a homeconstructed loop and its user hostility - rather like living with an overgrown cactus plant or spider's web waiting to ensnare the nomadic domestic gerbil/moggie or any wandering budgie or grannie...

The Rainbow Loop, like John Tweeker's version in January 1991 *SWM*, is an attempt to civilise the beast, being clean and uncluttered. It is practically indestructible and is highly reproduceable. It is particularly useful when used with any of the modern

broadband input receivers, which are hard put to make any sense of medium wave when used near a medium wave transmitter - I can see the rigging on the local medium wave mast (radiating 14kW) from his QTH!

Of course, all these receivers are excellent when preceded by even a single turned circuit to clean up the plethora of signals barging into the front-end and zapping the poor old mixer. How strangely different from the old-fashioned track-tuned receivers with ganged tuning capacitors, which admitted only the signal you wanted to listen to!

There is perhaps one exception among non-professional receivers, the NRD-515, which employs automatic two-stage ganged tuning pre-selection on the medium wave band. Even the Lowe HF-125/225, which has

been
beautifully
designed for
excellent r.f.
performance
under difficult
conditions
comes to grief
when
confronted
with massive
local signals.

Easy to Null

Because the loop assembly in this design is a plug-in unit, experiments with different sizes and configurations

of loop or ferrite rods are very easy and quick to try out. In addition, the use of a marine band loop is useful to the s.w.l. to take bearings on transmissions, whether broadcast stations, ships, amateurs or even those mysterious 'numbers' stations. And don't forget the use of a

loop for helping to null out r.f. radiation from local digital counters, timebases and unfriendly computers, provided of course, that the noise is not mains-borne.

In my locality, when conditions are good, it is a simple matter to select either Germany or Eire, both on 567kHz, simply by rotating the loop! The Rainbow Loop is not really suitable for receivers that do not have a low impedance antenna input of around 50Ω or 50.


Two versions of the 'active' section of the 'Rainbow' are shown, Fig. 1 is the basic assembly, while Fig. 2 uses an extra tuned stage, which does make a real difference to the overall r.f. selectivity. In this version, unpluging the loop assembly automatically converts the unit into a two-stage pre-selector (with an optional low-Z input) for your end-fed or random wire antenna.

The Circuits

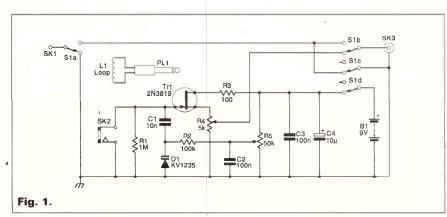
This consists of a simple varicap tuned f.e.t. source-follower to convert the high impedance of the loop to a low impedance suitable for the 50Ω input of the receiver. One could use the f.e.t. as an amplifier, but the last thing that most present-day receivers need is extra gain, they are usually more than adequate in this respect.

A gain control, R4, is included, together with the On/Off switch, which also bypasses the loop and automatically connects the normal antenna straight to the receiver so that instant comparisons may be made. Varicap tuning was chosen for a few reasons, 270° rotation of the tuning control is achieved as opposed to the 180° of a tuning capacitor. The Varicap can be 'trimmed' easily with the tuning voltage to give the required swing and there's simply a lot less physical work to do in the construction stage!

S1 has three functions.



edium Wave Loop!



When switched 'On', the loop or bandpass filter is enabled (depending on whether or not the loop is plugged in), the wire antenna at SK1 is earthed to avoid spurious pick-up, and power is applied to the circuit. When 'Off', S1a and S1b connected the wire antenna straight through to the receiver and disables the loop/bandpass filter.

A 9V battery supplies both the f.e.t. and the tuning voltage for the varicap, however, I use an optional built-in NiCad battery and charger, the l.e.d. acting as a front panel indicator that the charging process is taking place. This means, varicaps being what they are, that when the battery voltage begins to drop, it will be impossible to tune the loop to the h.f. end of the band. There is the consolation that it's a battery condition indicator for free.


SK4 is the d.c. charging

socket, 12V d.c. is needed here to recharge the PP3 NiCad, 15-20V d.c. for a 12V pack. I use a 12V pack of eight AA NiCads to provide a long lasting steady 9V via a zener diode. If you decide to use a PP3 NiCad, the value of Rx is $1 k\Omega$ for a 12V pack of 1.5V AA cells, this value becomes 18Ω .

The integral charger saves the trouble of opening the case whenever the battery begins to go flat. I use this method in practically all my battery operated equipment and it does save a great deal of hassle. The one exception is my digital watch (but I'm working on it.....).

Construction

First, visit your local d.i.y. store and get a length of pvc 'U' section extrusion 19 x 7mm, the type used for edging 15mm chipboard. You'll require 1.5m of this channel together with



some flat, selfadhesive, sponge draught excluder strip. This latter is not

essential, but will provide a tidier job on completion.

The small abs box is first prepared by cutting two openings for the extrusion to fit through. Drill two holes to start each opening and then, using a sharp craft knife, these pilot holes are enlarged to 19 x 7mm to accommodate the 'U' channel. Next, a small block of wood is shaped to enable the ends of the channel to be fixed to the inside of the box using 20mm or so screws and nuts or woodscrews.

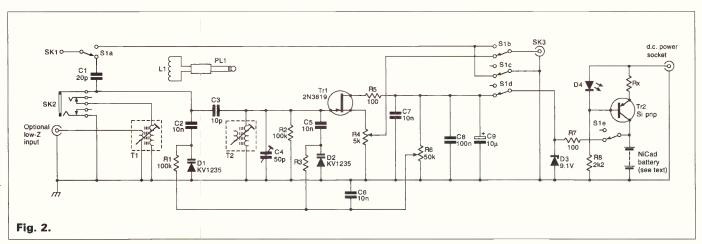
The jack plug is next fitted to the bottom of the box. The precise method will depend on the type of plug and the size of the box used. A side-entry type is preferable, but in any event, any internal p.c.b. slots moulded inside this part of the box will need to be removed, very easily done using a sharp woodworking chisel, especially if the box is first warmed slightly to make it less brittle.

If a straight barrel plug is used, the easiest way to arrange for the thickness of the wall to the box to be held between the plug and its cover when they are screwed together, but remember to fit the two leads first. **Fig. 3** shows the method I used.

The sponge strip is now stuck down around the whole length of the channel, this is simply to give some tension to the windings when they are fitted. Finally, a small scrap of stripboard is screwed to the wooden block to enable the connections to the ribbon cable to be made.

The 10-way ribbon cable can now be laid round the channel with the ends going into the box and a wooden wedge inserted into one slot from the inside to firmly secure that end of the ribbon to the case. The cable is now pulled tightly round, compressing the sponge, and the other end secured in the same fashion, this will enable the ribbon to be held firmly in the channel without putting any tension on the soldered connections.

Next, nine pairs of cable ends are trimmed to a suitable length and soldered to the



HAYDON COMMUNICATIONS

A.O.R. & OPTOELECTRONICS



AR-2700

A new generation receiver combining a wide frequency coverage with advanced features and facilities. Covers 500kHz-1300MHz without gaps. £299 OUR PRICE

269.95

ALSO STOCKED

| AR-8000 | £449 | £389.95 |
|-----------------------|----------------|------------|
| Optional voice | e recorder for | 2700£39.95 |
| Soft case for 8 | 3000/2700 | £17.95 |
| CU-823 Comp | I/Face | £99.95 |
| SW-8000 S/W | are for 8000. | £49.95 |
| AR-3000A | £999 | £899.95 |
| | | £999.95 |
| AR-SDU5000. | £799 | £719.95 |
| ABF-125 Airba | and filter | £28.50 |
| | | |

SPECIAL OFFER AR-3000A

We are selling our display model at trade

price. 12 months warranty ONE ONLY

2099

£849.95



BUY THE AR-8000 &

OPTO SCOUT

TOGETHER

RRP £848

SPECIAL

Scout **Reaction Tune**

Now In Stock

Never before available! Connect the Scout to the AR-8000/2700 and the scanner will tune to any signal received on the scout. A simple interface cable will connect you to a whole new dimension of scanning. For further advise please call 0181-951 5782.

Smallest wide band

scanning ant in the world.

Covers 25-1300MHz

OPTO SCOUT VERSION 3.1

Latest mini frequency finder from Optoelectronics. The Scout will capture & memorise up to 400 frequencies that can be recalled directly into the AR-8000. Supplied with Ant. Nicads & Charger.

OUR PRICE **£399**



OPT-3300

A minature H/held counter. Covers 1MHz-2.8GHz. Supplied with Ant, Nicads & Charger.

OUR PRICE



OPTO R-20

Near field A.M. receiver & R.F. signal strength meter. Covers 500kHz-2.5GHz.



NEW OPTO-SCOUT VERS 3.1. SEE BEFORE YOU BUY!!

We have a VHS Video demo tape showing the Opto-Scout being used to its full potential. This video is available on FREE LOAN, all we require is $\mathfrak{L}10$ deposit (refundable) + $\mathfrak{L}2$ P&P and we'll send you a copy. You return the tape when you've watched it and we'll refund your $\mathfrak{L}10$. (Provided the tape is returned undamaged). Alternatively – order a Scout from us and we'll dedtict the $\mathfrak{L}10$ and you can have the video on us. NB:- it is an **offence** to copy this tape for any reason.



NETSET PRO-44

Listen to Aircraft, Ham, Marine and much more with this superb scanner. Covers 66-88/108-174/380-512MHz. 2149.95.

> OUR PRICE £114.95



PRO-2036

Wideband Desktop Scanner with rotary tuning and tone encode £349 Limited Stock \$ £249.95



YUPITERU MVT-7100 £419:95 EPHONE

MVT-7000 £549 £Phone MVT-8000 £469.....£Phone OP-51 case for 7100 ...£17.95

OP-50 case for 7000 ...£17.95

BEST SELLERS 4th edition UK scan

directory

17.50 FREE P&P



SCANBUSTERS

How to tune into more frequencies

£4.95 + £1 P&P



QS-300

Desk mount for H/helds

£19,99 P&P£3

MA-339

Mobile holder for H/helds £9.99 P&P £2



TSA-6201

Superb quality ext speaker with volume control

£14.99 P&P£1



WATSON **WEP-300**

High quality earphone with 3.5mm mono jack fitted £9,99 P&P£1



quality airband base antenna · Çivil & Military

included.

- · Just over 1m long Mounting brackts
 - £44.95 £4 P&P



BSS-1300

The ultimate base antenna receives 10-1300MHz. Supplied with 10m coax and BNC plug. Mounting brackets included.

£69.95 P&P £7

DSS-1300

Wideband desk top antenna. Covers 10-1300MHz.

£44.95 P&P £3

NB: ALL PRICES INCLUDE VAT
★ Outside office hours 0850 586313,★ Mail Order: Same Day Despatch ★

SALES PHONE - 0181-951 57

132 High Street, Edgware, Middlesex HA8 7EL Close to Edgware underground station (Northern Line). Close to M1, M25, A406.



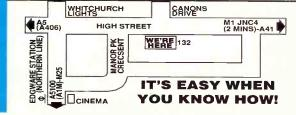
Fax: 0181-951 5782 (1)



★ OPEN:- ★
MON-FRI 10-6PM SAT 10-5PM



DELIVERY (UK MAINLAND) 24HR £10 / 48hr £7.50



WILL BEAT ANY GENUINE ADVERTISED PRICE!

BY UP TO £25
PHONE FOR DETAILS

EX-DEMO AND USED EQUIPMENT



YUPITERU MVT-7100

Immaculate condition.

| As | new. |
|----|------|
| | |

£299,95 AR-1000 VGC £179,95

| | 999 1 OO | |
|--------------|------------------|---------|
| HP-2 | 000As new | £209.95 |
| PRO-46 | 66-950 with gaps | £149.95 |
| | 141-170MHz | |
| IC-R1 | As new | £299.95 |
| DJ-X1 | VGC | £229.95 |
| PRO-43 | Immaculate | £179.95 |
| AR-1500ex | VGC | £269.95 |
| | VGC | |
| | VGC | |
| | VGC | |
| Signal R-517 | Air receiver | £59 95 |

SONY ICF-2001D



Classic receiver. Excellent condition.

£219.95

| | Grundig YB-400.lmmaculate | £109.95 |
|----------|---------------------------|---------|
| | SW-7600 As new | £139.95 |
| | SW-7600DSVGC | £109.95 |
| R-808 | As new | .£89.95 |
| Panasoni | c RFB-45As new | £109.95 |
| ATS-803A | VGC | £89.95 |

AR-3030



With airband converter.
Mint condition.

£629.95

| VGC | £699.95 |
|------------|--|
| + HF conv | £349.95 |
| 0.5-2GHz | £749.95 |
| VGC | £699.95 |
| As new | £189.95 |
| VGC | £179.95 |
| Ex-demo | £199.95 |
| | |
| | |
| | |
| | |
| As new | £359.95 |
| IY MORE-PI | HONE |
| | VGC+ HF conv 0.5-2GHz VGCAs newVGCEx-demoPre-selectorEx-demoMicroreader dispCom decode sysAs new |

KENWOOD R-5000



We still have some of these at old price.

OUR PRICE EPHONE

| Yaesu FRG-100 | £ 599 | £449.95 |
|---------------|------------------|---------|
| Drake R-8E | | |
| Drake SW-8 | £649 | £599.00 |
| AR-3030 | £699 | £629.95 |

DIGITAL AUDIO FILTERS

TIMEWAVE DSP-9 PLUS V-3



Previously reviewed with top rating. £239.

OUR PRICE £225

| DSP-59 V-3 | Our price | £289.00 |
|-------------|-----------|---------|
| Datong FL-3 | Our price | £139.95 |
| MFJ-784B | Our price | £239.95 |

HOWES CTU-8

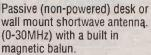


Ready built! Ready to go! 0.5-30MHz. Improve your S.W. receiver with this little beauty.

OUR PRICE **£49.95** P&P £2

| AT-2000Our price£95.00 P&P £5 |
|-------------------------------|
| AT-100Active antenna |
| + preselector£79.95 |

SWA-30



OUR PRICE

£44.95 P&P 54

THE SONY SPECIALISTS

SW-77



Probably the best portable S.W. receiver in the world. 160 memories and labelling facility.

£399.95.

OUR PRICE **£349.95**

| SW-55 | £299 | Our price | £249.95 |
|-------------|----------|-----------|---------|
| SW-7600G | .£189.95 | Our price | £159.95 |
| SW-100E | .£219.95 | Our price | £179.95 |
| Sony PRO-80 | | | |

SANGEAN ATS-803A



Our best selling S.W. receiver.
All modes including

£129.00.

OUR PRICE **£119-95** P&P £5

MAINS P.S.U. FOR ABOVE £9.99



Superb short wave broadcast receiver. Also receives air & marine band etc. Main or battery

£44.95

P&P £5

P-2512

An incredible power supply! 25-30 amp cont. P.S.U., variable volts (3-15) Dual meters (Vs and amps) Over voltage protected



£89.95

NEW PRODUCTS NEW PRODUCTS



SRX-30

World wide digital radio with clock and 20 pre-sets

£34.95

P&P £3



LC-626

World time clock plus AM/FM radio with alarm & calculator.

£24.95

P&P £3

amen's

Steepletone SAB-12

Just look at these features

★ Receives MW/LW/FM/AIR/Marine band

★ Squelch control
 ★ Super sensitivity
 ★ Airband coverage
 108-137MHz
 ★ Marine band coverage
 137-

INTRO £24.95
OFFER

F 23

stripboard so that each conductor is in series with the next, the two free ends being then taken to the plug tags. One complete end conductor of the ribbon is left unconnected, this can just be left floating to provide a coupling loop for experimental purposes.

The 'active' part of the unit is next constructed, a weighty diecast metal box is ideal as it provides both screening and mechanical stability. The main components are mounted on a section of stripboard. Apart from ensuring that the lead to the gate of the f.e.t. is reasonably short, there is nothing critical about the construction.

The output of the device should be coupled to the receiver by means of a length of coaxial cable terminated with an appropriate coaxial plug. Don't forget that this low impedance connection will allow the loop to be situated some distance away from the RX - even in another room if this is electrically less noisy. Quite a good place for the 'Rainbow' is screwed to the ceiling of the shack, leaving the operating position clear, if you do inadvertently try to garrott yourself on it, the loop will simply flex itself out of the way. Makes a perch for the budgie as well....but make sure he hasn't eaten any of the ferrite beads lying about on your bench, this could seriously upset the inductance of the loop!

Alignment

No alignment is required for the basic version, but you can try the effect of disconnecting either one, two or three turns of the loop to give enhanced coverage to marine/160m amateur band frequencies but at the expense of the l.f. end of the medium wave performance.

The advanced version (Fig. 2.) is aligned as follows. Attach your random/long wire, plug in the loop and tune the receiver to a weak station, around 550-600kHz. Tune the loop (with the R6) for maximum signal and then adjust the core of T2 for maximum signal. Now find a weak signal around 1500kHz, peak it with R5 again, then adjust C4 for maximum signal. Repeat these steps until tracking between the loop and T2 is optimum. Now remove the loop and with the RX and loop tuned to a weak 550-600kHz signal, peak up the signal with the core of T1. Don't forget that T1 is not in circuit when the loop is in use, being brought into use by the switched jack socket only when the loop is unplugged. The value of C1 should be chosen to suit the particular long/random wire in use, the smaller the value, the better, as this will have minimum damping effect on the receiving set-up.

Now it's ready to go, and you can enjoy the many benefits of the Rainbow Loop.

| 0 | | | |
|-------------------------------------|---|----------------|---|
| | | | |
| | | | |
| | | | |
| g. 2. | | | |
| You Will Need | | | |
| Simple Version | | Ħ | |
| Resistors Carbon Film 0.25W, 5% | | | |
| Ω000 | 1 | R3 | Miscellaneous |
| 100kΩ 1ΜΩ | 1 | R2 R1 | 4-pole 2-way switch, |
| 114177 | | n i | S1; 0.25in mono jack socket, SK1; 4mm |
| Potentiometers 0.25in shaft | | | socket, SK2; Coaxial |
| ikΩ lin. | 1 | R4 | socket, SK3; 0.25in |
| 50kΩ lin. | 1 | R5 | angled mono jack plug, PL1; PP3 |
| Capacitors | | | Battery, B1; Battery |
| Ceramic film | | | connector - PP3 |
| 0.01µF 50V | 1 | C1 | type; Veroboard; |
| 0.1µF 50V Electolytic | 2 | C2, C3 | metal box; 10-way Ribbon cable, 1.5m, |
| 10μF 10V | 1 | C4 | for L1; pvc edging |
| Pamala and a state | | | strip. |
| Semiconductors Transistors | | | |
| 2N3819 | 1 | Tr1 | |
| | | | , |
| Diodes (V1235 | 1 | D1 | |
| (V 1235 | | DI | |
| Advanced Version | | | |
| Resistors | | | |
| Carbon Film 0.25W, 5% | | | |
| 100kΩ | 1 | R1, R2, R3 | Miscellaneous 4-pole 2-way |
| 1MΩ 100Ω | 1 | R1 R7 | switch, S1; 0.25in |
| 2.2kΩ | 1 | R8 | switched stereo jack |
| Potentiometers 0.25in shaft | | | socket, SK1; 4mm |
| 5kΩ lin. 50kΩ lin. | 1 | R4 R6 | socket, SK2; Coaxial socket, SK3; 0.25in |
| JORGE IIII) | | 110 | angled stereo jack |
| Capacitors | | | plug, PL1; Nicad |
| Ceramic film | 1 | C1 | battery (see text), B1; Battery |
| 20pF 50V 10pF 50V | 1 | C1 C3 | connector; |
| 0.01µF 50V | 1 | C2, C5, C6, C7 | Veroboard; plastics |
| 0.1µF 50V | 2 | C8 | box; metal box; 10- |
| Variable 50pF air spaced trimmer | 1 | C4 | way Ribbon cable, 1.5m, for L1; p.v.c. |
| Electolytic | | | edging strip. |
| 10μF 10V | 1 | C9 | |
| Semiconductors | | | |
| Transistors | | | |
| 2N3819 | 1 | Tr1 | |
| Diodes | | | |
| CV1235 | 1 | D1,D2 | |
| BZY88C91 LED 5mm | 1 | D3 D4 | |
| LD SHRII | | D4 | |
| Inductors | | | |
| YMRS80046N (Toko) | 2 | T1, T2 | |

A Low-noise Vertical Antenna

Tim Wright has been working on the design of a low-noise vertical antenna for general receiving purposes. He has been using one of his designs at his noisy QTH at Pagham with very good results. Dick Ganderton has also been trying one.

The antenna is manufactured by

Communications Aerials
Ltd., Unit 1A, Woodland Industrial Estate, Eden
Vale Road, Westbury, Wiltshire BA13 3QS.
Tel: (01373) 822835.
It is understood that retail sales will be handled by

Garex Electronics, Unit 8
Sandpiper Court, Harrington Lane, Exeter EX4 8NS.
Tel: (01392) 466899.

arge antennas are often used to produce a narrow beam transmission, or to drag in a minute signal from a distant source. The general purpose receiving antenna tends to be overlooked, even though there is a great deal that can be done to optimise medium and high frequency reception.

The strongest possible signal into the receiver does not always yield the best results. Even when the wanted signal is weak, too large an antenna will bring in strong adjacent channel signals so powerfully that they may cause blocking or intermodulation problems. A good receiver gives its best performance when the unwanted background noise below the signal is slightly greater than the unwanted noise generated in the receiver.

Use of too large an antenna will mean greater levels of signal and unwanted noise with the attendent risk of overloading the receiver.

Use of too small an antenna means very weak signals will be hidden by the receiver's internal poise

The sky is a source of noise that we cannot eliminate

without also losing the desired signal. The new design of antenna is sized so as to receive unavoidable sky noise at a level a little above the receiver's noise.

The size of a resonant antenna varies inversely with frequency, while its capture area varies directly with its size. The amount of noise received depends directly on the capture area. A larger antenna receives more sky noise, so we would like to keep the antenna at its ideal size, but use it to receive all frequencies. At lower frequencies the antenna is too small to be resonant, so we have included broad band matching to maintain a reasonable impedance match at the receiver over the frequency range.

The matching circuitry gives some additional advantages.

1. The feeder between the antenna and receiver will have low losses. This enables the antenna to be sited well away from sources of man-made noise such as computers, fluorescent lights, TV sets, etc. The receiver can be sited for the operator's convenience, even if longer feeds are

required.

- 2. The antenna signal path is isolated from the receiver power source. This eliminates earth loops and noise pick-up, prevents galvanic action in marine environments and improves safety in land-based systems no problems with earth leakage trip circuitry. Modern wiring practice using PME makes such isolation desirable as a fault current in the building can flow to ground via the antenna and create a fire hazard.
- 3. No active matching components are used, so there is no need for power to the antenna and cross modulation and overload problems are avoided. The system is unlikely to be damaged by intense r.f. fields and static discharges.

An antenna that works superbly at first, but deteriorates with time is highly undesirable. This one is made to the highest marine specifications and has been extensively tested for over two years in land use and for six months at sea, with no electrical or mechanical problems.



Tim Wright suggested that I might like to try out the new design of low-noise vertical antenna after he had demonstrated how it dramatically reduced the noise level into his measuring receiver at his Pagham QTH.

I returned home with a 3m long marine grade whip antenna fitted with 10m of Twinax feeder cable and a prototype version of the special balun needed to convert from the Twinax feeder to a conventional 75Ω coaxial feeder. The only other antenna available at short notice at my QTH was a Lowe Electronics Long Wire Magnetic Balun, which has a low-noise performance anyway.

The new whip was mounted at the top of my Tennamast so that it was at a height of around 5m. A suitable earth spike was made from a length of copper tube and knocked into the ground as near to the base of the mast as possible. The earth connection from the balun was connected to this spike and the Twinax and 75Ω coaxial feeder plugged into to the balun.

Unlike Tim, I do not have a measuring receiver, so all I could do was compare the results from the two different antennas by using a changeover switch. I used my trusty Eddystone 940 as well as a Lowe HF-150 Stack and found that the noise level on the new vertical was at least two 'S' points lower than the Magnetic Balun Long Wire.

The whip is a phosphor bronze rod 3m long with an epoxy encapsulated matching unit all designed to withstand exposure to a marine environment. The base is made from marine grade cast aluminium and either 10 or 20m of Twinax feeder cable is factory fitted.

AOR Scanners

We carry the largest stock of AOR Scanners & Receivers and as such are able to offer you very competitive prices!

AR 8000 Plus OPTO Scout

Let the OPTO Scout tune your AR 8000 to the captured frequency instantly! The Scout will capture & memorise up to 400 frequencies that can be recalled directly into the AR 8000 Special Offer



AR8000 + Modification + Scout

RRP £923..... Our Price £795

AR8000

Why not Part Exchange your old handheld or pay by 3 post dated cheques for this new handheld that features

- 500 kHz 1900 MHz
- Computer Control
- Data Clone
- 1000 memories
- Price

£449 £389

CU 8232 Computer interface for AR8000/AR2700 (software required)....£99 PC Manager PC Based DOS management for the AR8000. £49

AR2700 - New

- Voice Recording
- Computer Control
- Data Clone

£299 £289 Price . AR2700 - Voice Rec. Chip......

AR3000A

Base scanner covers 100 KHz - 2036 MHz receives AM/FM/SSB plus many more features including



computer control£992...(Special) £899

AR3000A (Plus)

Customised AR3000A with switchable narrow AM & SAT filters, tape relay, SDU ready £7099 £995 & discrimination output...


AR3000/3000A- Computer Control

SCS software gives computer control & logging. (Demo disk £1.50) £59.95 Searchlight for windows on IBM PC gives full computer control plus more. £99.95

Nevada MS1000

Base scanner

- •500 KHz 1300 MHz (with gaps)
- 1000 Memories
- Auto Tape Switch
- •Audio Squelch Price.







Decodes CW.AMTOR, RTTY, SITOR, Special Offer : Microreader w/leads, instructions plus free post & packing £199 £189 Save £10

Yupiteru

As Yupiteru's authorised distributor in the UK, we stock their full range including accessories and spares. Full Yupiteru range in stock and ready for immediate despatch. Call us now -

MVT-7100

This is still the Number 1 Handheld Scanning Receiver, with wide frequency coverage and SSB mode you have to go a long way to beat it! Price



£owest In The UK

MVT-7000

A great handheld, easy to use and covering all the bands continuously to 1300 Mhz.

£owest In The UK Price.

MVT-8000

Base station version of the MVT-7000. Designed in an all-metal casing for improved ... £owest In The UK

Free This Month

With every MVT-8000 Base Scanner purchased this month we are giving away FREE:-



Scanmaster Base Antenna. Worth£39.95 240V AC Mains Adaptor...Worth£12.95

All for £325

Stand/Charger

A combined desk stand and PSU/ Charger for Hand Held scanners. Fully adjustable tilt, suitable for most popular models....£34.95



| Realistic Sca | inners | |
|---------------|--------|---------|
| Pro 2039 | Base | £189.95 |
| Pro 2035 | Base | £349.99 |
| Pro 44 | H/Held | £114.95 |
| Trident Scar | ners | |

| TR 980 LN | Less Nicads/Ch. | £199.95 |
|-------------|-----------------|---------|
| TR 980 | Inc. Nicads/Ch | £209.95 |
| TR1200 | H/Held | £279.00 |
| TR2400 | H/Held | £349.00 |
| Uniden Scan | ners | |
| UBC 65 XLT | H/Held | £99.00 |
| UBC 220 XLT | H/Held | £199.00 |
| UBC 890 XLT | Base | £299.00 |

Yaesu FRG100

Our Shortwave Beginner's Pack



500KHz -30MHz SSB/CW/AM, (opt.FM) Comes Complete with Free:

S/Wave Conf. Freq Listing .Worth...£12.95 240V AC Mains Adaptor ... Worth...£12.95 £549.95 (inc. p&p) All For .

Two Way Antenna Switches Switch your receiver between 2

ant, with this high quality switch. CX201 PL259 Sockets CX201 'N' Type Sockers



£26 95

Scanmaster Base Ant New high quality wide band receiving antenna uses fibre glass/stainless steel, with 4 smoll radials.

'N' type connector. Length 1.1 mtr.

Scanmaster Discone

A Quality wideband stainless steel discone. Range 25-1300 MHz with 'N'Type connector



Scanmaster Double Discone A high performance wideband antenna offering gain over a conventional discone. Stainless steel construction with mounting kit & short pole



•Wide TX range £59 95

Scanmaster Mobile

A Complete, ready-to-go magnetic mount wideband antenna

- 100-1000MHz • Fitted cable & BNC Connector ...
- Scanmaster On Glass


Discreet but effective wide band

mobile antenna 25-1300 MHz C/W cable/BNC connector.

£29.95 + £2.75p&p Price ...

Scanmaster Mobile Mount

Mounts on air vent grills on the car dashbaard. Allows easy and safe operation of most handhelds...



Nomad Portable Receiving Antenna

Fully portable receiving anten-Covering both VHF & UHF. Simply suspend it with the cord supplied.

- Optimised for airband
- 4M Coaxial Cable Fitted BNC
- Price

SBA 100 Airband Base Antenna

- Professional quality • 108 to 136 MHz
- 1.05mtrs long
- Tx & Rx

£59,95 + £4.75p&p

Sangean ATS 818

A world of listening at your finger tips



One of the best beginners portable receivers available! With SSB reception it receives S/waves (150KHz - 30MHz), + FM Stereo.

Free This Month - World Band Radio Guide 240V AC Mains Adaptor

£159.95 (p&p £4.75)

Scanmaster® - High Quality Accessories

Scanmaster SP-55 A low noise pre-amplifier with even better performance, improved circuit design & selectable band pass filters to optimise the receiving range of your choice. 25-1500, variable gain & attenuation. Powered from



batteries or 12V DC Scanmaster GW-2

£39.95

£49.95

1

£29.95

E

£19.95

Low noise GaAs FET pre-amp covering 1-1400MHz with variable gain of -3 to +20dB (requires PP3 battery) £59.95


Scanmaster Base Stand A fully adjustable desktop stand for use with all hand-

helds, fitted BNC and Coaxial fly lead Price ...



Scanmaster Notch Filter

A variable 30dB notch covers 85 to 170 MHz to eliminate music, tones, & voices that



listening to. Also helps reduce interference from s/wave broadcasts £29.90+£2.75p&p

Airband Flexi Whip

Will give optimum performance on Civil Airband, Length: 2ft with BNC £13 95

Sky Scan Desk Top

A wide band antenna for use at home. Covers 25 - 1300 MHz c/w base, coax & BNC connector. Height 36". Can be used on your car when static 610 Price



Digital Audio Filters

From Timewave USA

Hear weak signals, reduce noise, eliminate heterodynes & interference with these new Digital



£299

£239

Audio filters from Timewaye DSP-59 PlusAll modes DSP-9 PlusAll modes ...

DSP-9 SSB/CW £189 Send SAE for full details of these filters.

Wire Antennas

EFW - Shortwave Antenna

The EFW is a complete 20mtr long short wave receive end fed wire ant. Balun fed, uses high quality "Flex Weave" copper wire. 1 - 30 MHz £59.95

DLB Longwire Balun

Matches end fed long wires to 50 ohm coaxial cable, helps on receive to reduce noise and interference & allows transmit up to 100Watts. Fully moulded for full weather protection. £39.95 G5RV.....Full size(80 = 10 mtrs) ..£45.00

G5RVHalf size ...(40 - 10 mtrs) £35.00



USE YOUR CREDIT CARDS FOR SAME DAY DESPATCH



ORDER HOTLINES:

TEL: (01705) 662145 FAX: (01705) 690626

Pay By Three Post-Dated Cheques

On Any Item Over £100 In Value

Simply divide the price into 3 equal payments. Write 3 cheques dated in consecutive months starting with today's date. Write your telephone no., cheque card no. & expiry date on the back of each cheque. Post them to us, enclosing your name and address & we will (subject to status), send your goods immediately.



Introducing The New Drake R8A

- ◆ 100KHz 30MHz wide coverage
- Passband tuning
- ◆ Built-in Pre-Amp & Selectable AGC
- ◆ Twin VFO's & Timer Functions
- ◆ Dual Noise Blanker
- ◆ AM, LSB, USB, CW, RTTY & FM



The new R8A with its full compliment of filters as standard now boasts -

- Improved ergonomicsSingle key press will select your mode & bandwidth as well as a programmable auto selection of the bandwidth when changing mode.
- · More memory -440 memory positions
- Faster scanning Memory channels are scanned at about 40 channels per sec. Alpha numeric display Program names can be displayed on the front panel. The
- seven character display is user programmable. Expanded RS232 control - Allows customised reports of frequency, mode, memory,
- channel, name and signal strength.
- Improved AGC -The AGC has a smoother attack for improved SSB listening. Tone control -Expanded control of the high frequency range
- Improved FM reception A highpass audio filter has been added in the FM mode to reduce sub audible tone squelch signals.

The R8A's performance is truly staggering, it has a full compliment of filters; synchronous AM detector; multiple scan facilities, 440 memory channels; plus all mode coverage. Why not part exchange your old receiver for this latest model from the USA, we offer excellent PX deals - call our hotline now! .

Receivers

Lowe HF250

A superb new receiver from Lowe built in the UK to high standords. Covers 30 KHz to 30



| MHz with a host of features | £799 |
|------------------------------|---------|
| HF-225Receiver | £499 |
| D-225Synchronous DET | £45.95 |
| HF-150Receiver | £399.00 |
| PR150 Pre Selector | £205.00 |
| SP150Spkr c/w filter+meter . | £189.00 |
| Roberts | |
| RC827Multi band radio | £159.99 |
| RC818Multi band w/cass | £199.99 |
| Sony | |
| SW 7600G Save £20 | £159.99 |
| SW100E Save £20 | £179.00 |
| SW55 Save £30 | £249.00 |
| SW77 Save £50 | £349.00 |
| AN1Act. Ant.(150-30MHz) | £59.95 |
| AN3General Purpose Ant . | £59.95 |

Sangean ATS803A Still the most popular

shortwave receiver under £120.



| & Shortwave with SSB reception. With Free |
|---|
| P&P & World band radio guide!£119.9. |
| Yaesu |
| FRG-100 Shortwave RX £599.00 |
| FRG-9600 VHF RX£575.00 |
| AOR |
| AR3030 Shortwave RX £659.00 |
| |

| AUK | |
|----------------------|---------------|
| AR3030 Shortwave F | £659.00 |
| Kenwood | |
| R5000 Competition | Class £945.00 |
| Icom | |
| IC-P72 DC HE PY 12 V | S746 00 |

IC-R7100 DC..25-2000 MHz

£1225.00

Data Comms **Synop Weather Plotting**

Receive and decode RTTY Signals on Shortwave to produce live on screen weather pictures. A save file and print facility is included in this very easy to set up and use software package.

Skyview Fax III

Receive the very latest news & weather Fax's from around the globe. PC based package with on screen help & manuals£139.95

Skycall Callbook

Complete UK Amateur call book on disk including BBS Callsign with full Sysop details and QRA. Runs within Windows.£19.95

Skyview ICRX

Control your Icom via your PC with this software package. Requires minimum 286 + Colour monitor £44.95

Global AT2000 SWL ATU with Q Selector

to prevent interference. (100KHz - 30MHz)

Summer Madness



- Short Wave Coverage 500KHz-30MHz
- VHF Airband (116-136MHz)
- VHF FM (87-108MHz)
- AM/FM/SSB
- 240 V AC adaptor inc.

A top class portable Short Wave Receiver with VHF airband & FM coverage

The Drake SW8 - Now Only £599

New From OPTOELECTRONICS

OPTO Scout V3.1

Use the Opto Scout to reac tion tune your AR8000/ AR2700 - call for details

- 10 MHz 2.8 GHz
- 400 Memories
- Digital Filter & Auto Capture
- 16 Segment Bargraph for Signal Level
- Software Supplied For PC Upload/Down
- Supplied c/w Ant, NiCads & Charger Special Offer... £449.95 £399.95

OPTO 3300

A miniature H/Held counter

- 1 MHz 2.8 GHz
- 10 Digit LCD Display
- Hold Switch Locks Display
- Supplied c/w Ant, NiCads & Chargers

Special Offer \$169.95.



A new decoder that displays DTMF, CTCSS + DCS tone frequencies. Computer part for logging/control £269.95

CX12AR

Computer controlled interface for Aor & Icom radios & Opto, ie Scout/M1£79.95

OPTO Scan 456

Computer controlled interface for Realistic Pro 2005/6 series scanner£249.95

OPTO Scan 535

Computer controlled interface for Realistic Pro 2035

OPTO Interceptors

These clever units instantly lock on to any close strong signal, allowing instant monitoring. Ideal for use at airports, sporting events, on cruise ships or anywhere two way communicators are in use!

R10 - FM

- Receives FM from 30-2000 MHz in less than 1 second!
- · Deviation Check facility
- · Fully Automatic
- Earphone supplied
- Signal strength bargraph display
- C/w antenna, NiCads+Chargei

Price



- Interceptor/Bug detector
- 500 KHz 3000 MHz
- AM monitoring w/earphone
- FM detection
- · Field strength indicator

 9V. battery operation Price.





H/held counter 10 Hz - 2.8 GHz Data port for interface to PC

with optional CX12AR

OPTO 3000A Plus

H/Held counter 10 Hz - 3 GHz

RS232 interface plus many other features...



£369.95

Two New Hot Sellers!

UK Scanning Directory

THE UK

Now in its 4th edition this scanning directory is a MUST for all scanning enthusiasts. Over 325 pages packed full of hot & interesting frequency listings both for mobile & Base frequencies, and transmission modes.

Every Scanner Should have one!....£17.50

Eavesdropping On The British Military

A fascinating book that tells you how to tune into British Military Communications with ease. With this book

and Short Wave or Scanning receiver a

secret world will open up providing hours of enjoyment. £17.50



Ouality Used Equipment

naina Docaivar

| ocanning keceiv | vers | |
|------------------|---------------|------|
| AOR AR1500 | Boxed | £249 |
| AOR AR2002 | Base | £199 |
| AOR AR3000A | Super W/Band | £725 |
| Bearcat 580XLT | Mobile/base | £120 |
| Bearcat 142 XLT | Basic model | £99 |
| Bearcat 200 XLT | as new | £150 |
| Commtel 204 | H/Held | £165 |
| | A | |
| Realistic Pro-32 | Handie | £110 |
| Realistic Pro 39 | Average Cond. | £150 |
| Realistic Pro-50 | Clean | £75 |
| Trident TR-2400 | | £275 |
| Yupiteru MVT310 | 00H/held | £185 |
| Yupiteru MVT710 | 00 | £265 |
| Yupiteru VT-225 | Boxed | £195 |
| | | |

Shortwave Receivers

| Drake R8E | Boxed | £725 |
|------------------|------------------|------|
| Drake SW8 | Portable RX | £549 |
| HF 225 | | £365 |
| Kenwood R2000 | Gen.Cov | £375 |
| Sangean ATS 803 | Portable RX | £95 |
| Sony SW1S | Pocket Receiver | £130 |
| Steepletone MBR7 | **************** | £45 |
| Yaesu FRA7700 | Active antenna. | £45 |
| Yaesu FRG7700 | Gen Cov+VHF. | £450 |


Wanted For Cash

Your good quality used Amateur & Shortwave equipment. Call Lloyd GIJAR now on our hotline.

(01705) 662145

SHOWROOMS:- 1A MUNSTER ROAD, PORTSMOUTH PO2 9BS

MAIL ORDER:- 189 LONDON ROAD, PORTSMOUTH PO2 9AE



A Modified Joymatch ATU

The Partridge VFA
(Variable Frequency
Antenna) together with
the Joymatch antenna
tuning unit from the
same stable has been
a useful system for
many years. C.M.
Lindars obtained his
second-hand about 25
years ago and offers
some useful
modifications to
improve the usefulness
of the combination.

y Partridge VFA was the De Luxe model consisting of two copper pipes with a loading coil approximately in the centre. Unfortunately, it had been mistreated at some time, fracturing it. It needed to be dismantled and the wooden portion repaired with a strong wood-working adhesive. During this operation, opportunity was taken to inspect the coil and general construction.

In use, it seems to be preferable to mount the VFA vertically, as high up as possible, although it works in almost any position. For best results, the down lead needs to be at least 2.5m long and an a.t.u. is essential.

Several different models of the Joymatch a.t.u. were available. Mine is a simple 'L' match consisting of a tapped coil and a variable capacitor of 365pF. In use, tuning is sharp

on most bands and there is no doubt that it raises signals at least three 'S' points. The coverage of the original a.t.u. was 1.2 to 32MHz.

My particular version of the Joymatch, known as a "Triple Purpose 'L' Match", started life as a kit, including full instructions to enable a neat job to be made. The original owner who had assembled it was, unfortunately, over generous with the solder and had managed to short consecutive turns of the coil together in several places.

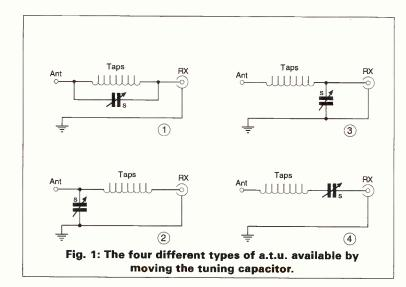
To cure this problem, the coil was removed from the case and the tapping points gently lifted with a small hook. This has the effect of tightening the turns of the coil and raising the tapping points clear of the other turns. After re-tinning, the various connections were remade and all was well again.

Better Peak

Recently, whilst using the a.t.u. on a 12m long wire and downlead, there seemed to be a tendency for the variable capacitor to always need to be at minimum capacity. It was then discovered that if the capacitor was transferred to the RX end of the coil a better peak could be obtained.

This gave me the idea of installing a simple toggle switch at the back of the case so that the capacitor could be tried in either position 'at the flick of the switch'. I remembered that some years ago, July 1977 to be precise, a Dr. Squance had described a very comprehensive a.t.u. in Short Wave Magazine.

Realising that there was insufficient space for all the options included in his design, the decision was made to mount a 3-pole, 4-way rotary switch at the back of the case of



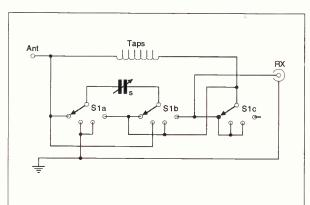


Fig. 2: Circuit diagram of the modifications needed to switch the four types of a.t.u.

Note that the switch for the taps has not been shown.

the a.t.u. and wire it so that all four options shown in **Fig. 1** would be available at the twist of a knob. A suitable switch would be Maplin

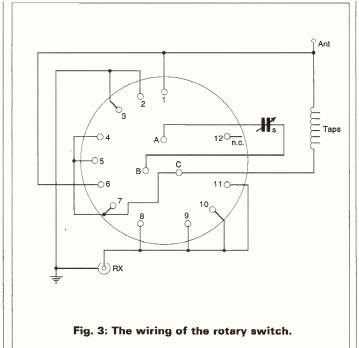
- Capacitor C in parallel with the coil.
- 2. Capacitor C from coil to Earth at the antenna end.
- 3. Capacitor C from coil to Earth at the RX end.
- Capacitor C in series with the coil.

This greatly increases the usefulness of the a.t.u. and allows it to be used with a variety of antennas, other than the Partridge VFA.

Circuit

The circuit diagram of the modified a.t.u. is shown in Fig. 2 and the wiring detail in

Fig. 3. A 10mm dia. hole needs



to be made in the back of the case to mount the switch, care being taken not to damage either the coil or the original 12-way tapping switch and its wiring. Wire the new switch with all connecting leads before mounting it on the back panel. Then 'dress' the new wires to give short, neat connections.

In use it is helpful to keep a record of the optimum position of the three controls for the various bands and a simple self-adhesive paper label on the back panel assists here. The modified a.t.u. is very satisfactory in use and the absence of a second capacitor, which would allow a Π configuration to be set up, is not noticeable. With the simple addition described, a good piece of gear becomes even better.

SHORT WAVE ACCESSORIES FOR THE LISTENER

MAGNETIC LONGWIRE BALUN

Transform (that's a pun) your short wave listening with the MLB. Described in the trade press as "the most revolutionary development for short wave listeners in the last 25 years" You have to believe that with a modest length of wire fed via the MLB, your reception will improve substantially, and the noise will go down.

For the lowest noise antenna system possible, use an MLB Isolator (same size, same price) as well.



Price £45.00 inc VAT



Price £235.00 inc VAT

PR-150 PRE-SELECTOR

Designed mainly to complement our very own HF150 receiver, the PR150 can also enhance the performance of any receiver by helping to eliminate the effects of out of band signals and noise before they even get into the receiver. Its seven bandpass ranges are fully tunable allowing you to peak the wanted signals and an attenuator and pre-amp are built in for added flexibility. You'll be amazed at the difference it can make to a tired, old receiver! Try one on your MVT—7100 or AR—3000 and unleash the scope of even a scanner on the HF bands.



SMC, ARE & REG WARD

Treases assid stall Altrosoloes

THIS MONTHS SPECIAL

Yaesu FRG-100
General coverage HF receiver 50kHz – 30MHz. 50 memory channels







+ free PA11C mains power unit worth £39
*Offer only available while stocks last

Scanning Receivers

AR-3000A

100kHz - 2036MHz, SSB, CW, AM, FM, FM wide. 400 memory channels.





IVT-7100 500kHz - 1650MHz. AM, FM,

SSB, WFM. 100 memory channels.



CR-7100DC

25MHz - 2GHz. AM, FM, WFM, SSB. 900 memory channels.



CARR A = £2.50





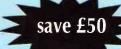
FRG-9600

£529 60 - 905MHz. AM, FM, WFM, SSB, CW. 100 memory

channels.

AR-8000

500kHz - 1900MHz. AM, FM, FM wide, SSB, CW. 1000 memory channels.





100kHz - 1300MHz. AM, FM,

FM wide. 100 memory channels.





500kHz - 1300MHz. AM, FM, WFM. 500 memory channels.





HF Receivers

£589

100kHz - 1856MHz. AM, FM, FM wide. 100 memory channels.



save £80

AM, SSB, CW, FM, RTTY (optional). 99 memory channels.





100kHz - 30MHz. AM, SSB, CW, RTTY, FM (optional). 32 memory channels.



save £160

AR-3030

30kHz - 30MHz. AM, SAM, USB, LSB, CW, FAX, FM. 100 memory channels.





100kHz - 30MHz. SSB, CW, AM, FM. 100 memory channels.



All discounts are based on recommended retail prices.

CARR B = £5 (Handi's)

CARR C = £9.50 (Mobiles)

CARR D = £13.50 (Base Stations)

CARR E = £16.50

SOUTHAMPTON 01703 251549

LEEDS 0113-235 0606



PK12 - A new VHF TNC that offers superb performance and simplicity of operation.

ONLY £119.00 INC Carr B

PK12/100K – 100k Mail Drop Memory Upgrade £47.00 Carr A

PK232/MBx - An old favourite that still offers state of the art performance. BETTER VALUE THAN EVER AT ONLY £299.00 INC Carr C

PK900 - Deluxe multimode data terminal ONLY £459.00 INC Carr C

PK96 – 9600 Baud packet TNC with 14K of mail drop memory. £189.00 INC Carr B

PAK WIN - Windows based packet software programme
ONLY £79.00 INC Carr A



MANSON EP920 20A

3-15V DC adjustable 18A continuously 20A max.

Built-in Volt and Ammeter thermostatically controlled fan.

ONLY **79.95**



COAX SWITCHES

CX401 SO239 Sockets £37.50 CX401/N 'N' Sockets

£39.95 4-way 0-500MHz 1kW CW 2.5kW PEP

(built in lightning protection) CX201 S0239 Sockets £18.50

CX201/N 'N' Sockets £19.95 2 way 0.1GHz 2.5W PEP 0.5dB



Short Wave Magazine, September 1995





0181-997 4476

LONDON

BIRMINGHAM 0121-327 1497

DAIWA

| PSU 3-15V 9/12A | £69.00 |
|-------------------------------|------------------|
| PSU 13.8V 12/14A | £72.00 |
| PSU 1-15V 24/30A | £129.00 |
| PSU 1-15V 32/40A | £169.00 |
| 1.8-150MHZ | |
| 15/150/1500W | £59.50 |
| 150-525MHZ | |
| 20/200W 'N' | £68.00 |
| 2 Way Switch S0239 1KW | £17.50 |
| 2 Way Switch 'N' 1KW PEP | £23.50 |
| 2M L/AMP 1.5-5W IN | |
| 30-80W OUT | .£136.00 |
| 2M/70CM Dual Band Amp | |
| 0.5-25W IN 80-60W | |
| Out Pre Amps | £345.00 |
| 2m/70cm Duplexer UHF/N | £22,50 |
| Cigar plug lead for FT530,etc | £6.50 |
| | PSU 13.8V 12/14A |



MANSON ME-923

DC to AC inverter

| • Input voltage | 110 10 150 |
|--|-----------------------------|
| Output Voltage | 230V AC |
| Ouput power | 125 watts, 200 watts (2 mir |
| Output Freq | 50Hz |
| Output wave | Modified Sine Wave |
| Efficiency | >80% |
| No load current | 120mA |
| Low battery alarm | ~10.7V DC |
| Low battery shutdown | ~10V DC |
| Dimensions | 130 x 132 x 57 mm |
| • Input Connection | Car type cigar plug |



Output connection



13 amp type mains

ns)

AXMINSTER 01297 34918

CHESTERFIELD 01246 453340

SHORTWAVE RECEIVERS

ICF-SW100E ... our price £189.00 save £30

ICF-SW7600G our price £175.00 save £25

ICF-SW55our price £269.00 save £30



ICF-SW77our price £359.00 save £40

ICF-PRO80our price £315.00 save £34

AIR 7our price £269.00 save £30

ICF-SW1Eour price £149.00 save £20

ANTENNA ROTATI





| G-400 | Medium duty rotator | £199.00 |
|-----------|--------------------------------|---------|
| G-400RC | R/C version of G-400 | £239.00 |
| G-600RC | H/D version of G-400RC | |
| G-450XL | New medium duty model | £269.00 |
| G-650XL | New H/D version of G-450XL | £369.00 |
| G-800SDX | 450° deluxe model | £419.00 |
| G-1000SDX | H/D version of G-800SDX | |
| | H/D rotator 450° | 2899.00 |
| G-500A | Elevation rotatorAZ/EL rotator | £279.00 |
| G-5400B | AZ/EL rotator | £519.00 |
| G-5600B | AZ/EL rotator H/D | £599.00 |
| RC5-1 | Medium duty create | |
| RC5-3 | Medium duty + preset | |
| RC5A-3 | H/D v/speed + preset | |
| RC5B-3 | V H/D v/speed + preset | |
| GS038b | Lowes clamp G-400, 800, 100 | |
| GS038G | Lowes clamp G-600 | £25.00 |
| MC½ | Lowes clamp create | £49.95 |
| GS-050 | Rotary bearing up to 1% mast. | |
| GS-065 | Rotary bearing 2" mast | |
| CK46 | Create rotary bearing 2" mast | £57.00 |
| | Rotators carr D. | |

Accessories carr B

Showroom/Mail Order 9.30-5pm, 9-1pm Sat Tel: (01703) 251549 Service Dept 9-5 Mon-Fri Tel: (01703) 254247

SMC Ltd HQ Southampton: S M House, School Close Chandlers Ford Ind Estate, Eastleigh, Hants SO5 3BY. Tel: (01703) 255111 Fax: (01703) 263507

ARE Communications: 6 Royal Parade Hanger Lane, Ealing, London W5A 1ET. Tel. 0181-997 4476 9.30am – 5.30pm Monday-Friday 9.30am - 1.00pm Saturday

Reg Ward & Co: 1 Western Parade, West Street, Axminster, Devon EX13 5NY. Tel. (01297) 34918 9.00cm - 5.15pm Tues-Sat

SMC (Northern): Nowell Lane Ind. Estate, Nowell Lane Leeds. Tel. (0113) 235 0606 9.30am - 5.00pm Monday-Friday 9.00am - 1.00pm Saturday

SMC (Midlands): 102 High Street, New Whittington, Chesterfield. Tel. (01246) 453340 9.30cm - 5.30pm Tuesday - Saturday

SMC Birmingham: 504 Alum Rock Road, Alum Rock, Birmingham B8 3HX. Tel. 0121-327 1497 9.00cm - 5.00pm Tuesday - Friday 9.00cm - 4.00pm Saturday

Our bumper mailbag this month requires a third page of readers' letters!

To: dick@pwpub.demon.co.uk

Subject: Medium Wave Coverage in August SWM

I was very pleased to see such extensive coverage given to m.w. listening (Medium Wave DXing and Kiwa Loop review) and related topics. This is most timely as we are approaching the autumn and the start of the traditional m.w. DXing season. This year, in particular, is significant since we are virtually at the minimum of the 11 year sunspot cycle and this is usually a time of enhanced m.w. propagation.

There are couple of points I'd like to raise in Tom Crosbie's article that need some clarification, lest they raise the expectations of newcomers to m.w. listening. I refer to Tables 1 & 2 on pages 17 and 20 which clearly give the newcomer/beginner the impression that they will hear the stations listed.

I won't criticise the contents of the lists point by point, but both lists include stations that have been off the air for at least eight months (hint: Austria 1476kHz and CKLM 1570kHz). Both lists also include a significant number of stations that have never been heard in UK and others that are considered by DXers to be top rate catches. Most new listeners attempting to hear these stations will almost certainly be disappointed and may well give up trying. Sadly, Table 2 omits ALL of the Top Ten North American stations heard in the UK in the last two years, which I have listed below:

| 590 | VOCM St Johns NF | 1400 | CBG Gander NF |
|------|---------------------|------|-------------------------|
| 710 | CKVO Clarenville NF | 1410 | WPOP Hartford CT |
| 930 | CJYQ St Johns NF | 1410 | CIGO Port Hawksebury NS |
| 1010 | WINS New York NY | 1500 | WTOP Washington DC |
| 1130 | WBBR New York NY | 1510 | WNRB Boston MA |

The above list is based on reports by listeners published regularly in Medium Wave News and other UK magazines, but I have omitted stations that recently have become very much harder to hear since Talk Radio UK appeared on air.

Just for interest I have compiled my own version of 'Your First 60 Countries' which I include below. But it is worth stressing that 60 countries is not a beginner's target from the UK. In fact, hearing over 40 countries from the UK is a good achievement. For this reason I've confined the list to 30 countries that most listeners, irrespective of their

location in the UK, should be able to hear if they choose their listening time with care. Also note that every frequency is used by more than one country, so you may have to tune in at different times/days to hear a particular country, as described by Tom in his article.

| Country | Best Frequencies (kHz) | Country | Best Frequencies (kHz) | Country | Best Frequencies (kHz) |
|-----------|---------------------------|-----------|---------------------------|-------------|---------------------------|
| Albania | 1395 | Italy | 846, 900 | Sweden | 1179 |
| Algeria | 891, 981 | L'bourg | 1440 | Switzerland | 765 |
| Belgium | 927, 1512 etc | Monaco | 1467 | Tunisia | 1566, 630 |
| Canada | 930, 590 | Morocco | 1044, 612 | USA | 1510, 1010 |
| Croatia | 1134, 1125 | N'lands | 1008, 747 | Vatican | 1530, 1611 |
| Czech Rep | 639, 1287 | Norway | 1314 | Venezuela | 1470, 1500 |
| Denmark | 1062 | Poland | 1080 | | |
| Finland | 963, 558 | Russia | 1386, 1494 | | |
| France 1 | 350, 1377, 1071 | S. Arabia | 1521, 1440 | | |
| Germany | 594, 1422 + many | Serbia | 684 | | |
| Greece | 1386 | Slovakia | 1098 | | |
| Ireland | 567, 612 | Spain | 585, 738 + many | | |

I wholeheartedly agree with Tom Crosbie's comment "Joining the Medium Wave Circle is also a good idea.."! But, since Tom omits details of how to contact the Circle, could I use your letters column to fill in the facts? The Circle can be contacted by writing to the Secretary at 137A Hampton Road, Southport Lancs PR8 5DY, England, or you can E-mail the Circle at steve.whitt@zoo.bt.co.uk for more information.

I do hope you can find some space in your mailbag to include at least the above two lists if not all of my comments.

Keep up the good work

Steve Whitt

Editor Medium Wave News

Thank you for your comments on Tom's article. With regard to the listings of stations being out of date the stations were checked out when Tom first wrote the article - using all the current reference books. As I have pointed out in my Editorial this month, I would never state that any station could not be heard in the UK. It may be improbable, but impossible - no. Further, a lone listener may have heard a station that no one else has heard, but he just hasn't told the rest of the world.

I am only too pleased to be able to let readers know how to contact the Medium Wave Circle - I hope that you get some new members as a result - Ed.



Mail Order to: Eydon, Daventry, Northants. NN11 3PT **T** 01327 260178









There are lots more kits in our free catalogue!

Please send an SAE for your copy

The famous HOWES Active Antennas

AA2 150kHz to 30MHz ACTIVE ANTENNA

The neat compact answer for those with limited space, holiday use, mobile operation etc. Two selectable gain settings, local or coax powering (12 to 14V). Good strong signal performance, IP3 +38dBm. Easy to build, and much liked by customers! AA2 Kit: £8.90 Assembled PCB Module: £13.90

AA4 ACTIVE ANTENNA FOR SCANNERS

Covers 25 to 1300MHz. Broad-band performance in a neat, compact package. Just over 16 inches long. Excellent performance in a small space!
AA4 Kit: £19.90 Assembled PCB Mo

Assembled PCB Modules: £27.90

AB118 AIR-BAND ACTIVE ANTENNA

Optimised for long distance reception on 118 to 137MHz air-band. Tuned antenna with pre-amp & band-pass filter. Hear ground stations you've never heard before!

AB118 Kit: £18.80 Assembled PCB modules: £25.90

MB156 MARINE ACTIVE ANTENNA

A super new VHF marine band antenna based on the same concept as the very popular AB118 airband version. Optimised for long range reception on 156 to 162MHz with low noise pre-amp, end fed half wave antenna, switched attenuator and band-pass filter. Don't

miss out on the action on your summer holidays!

MB156 Kit: £18.50 Assembled PCB modules: £25.60

HOWES KITS - Great Holiday Projects!



MW & SW Listener **ATU**

The HOWES CTU8 SWL ATU covers 500kHz to 30MHz. Increases wanted signals by

providing impedance matching, and at the same time reduces spurious signals and interference with "front end" selectivity for the receiver. Kit contains case with smart printed front panel and all parts. Reviewed in the December issue of SWM. It only weighs about 350gms so it's great for portable and holiday use as well as the home station. Great performance and value!

Factory Built: £49.90 Kit: £29.90

RECEIVER KITS

MULTI-BAND SSB/CW RECEIVER



The DXR20 covers 20, 40 & 80M bands with optional extra band modules for 160M, 30M, 15M or 10M amateurs or 5.45MHz HF air, Many high performance features! DXR20 Kit: £39.90, DCS2 "S meter" Kit: £10.90, HAZOR hardware pack: £28.90



MW1 Medium wave + 160M Beginners' Receiver Kit. Easy to build, complete kit package with hardware only £29.90! (plus P&P)

PLEASE ADD £4.00 P&P, or £1.50 P&P for electronics only kits.

HOWES KITS contain good quality printed circuit boards with screen printed parts locations, full, clear instructions and all board mounted components. Sales, constructional and technical advice are available by phone during office hours. Please send an SAE for our free catalogue and specific product data sheets. Delivery is normally within seven days.

73 from Dave G4KQH, Technical Manager.

Antenna Rigging

Essential reading for all mast or tower owners. Some sound advice from Terry Brown GONSA.

only choice for mast guys was wire rope. Not only is this material inflexible and hard to handle, but it requires to be broken up into non-resonant sections to avoid problems on h.f. with the antenna tuning. With the advent of readily available Nylon ropes, the task of

providing guys has

become much

ot so long ago, the

easier.

But to be He
effective, the guys
need to be attached
correctly. For instance, Nylon
rope is smooth and very few
knots will hold for long without
slipping.

Knots will also reduce the strength of the rope leading to premature failure of the system. What is needed is to fasten the guys without knots in such a way that your mast will stay in the air.

Master The Art

I have tried to master the art of rope splicing, but always end up with a joint so untidy that I would be ashamed to put it aloft! Now I use

whipping twine to form all my joints and find it a much easier way to get the job done.

Where the rope is attached to the mast or anchor points, it is essential that the correct

hardware is used to protect the rope from wear. 'D' shackles and thimbles of various sizes are obtainable from hardware stores or ships chandlers to suit the size of rope you are using.


At each end of a guy line the rope is passed around the channel in a thimble and the cut end of the rope is laid against the guy rope for several inches, whipping twine is then used to finish off the job. Having formed what is known as a hard eye, the guy can be attached at each end by using a 'D' shackle.

By using the thimble, the rope is protected from wear and strain is avoided by spreading the load through a

gentler turn. All ropes will stretch with time and to save having to undo all your hard work to take up the slack, it is a good idea to insert rigging screws when the guys are being assembled.



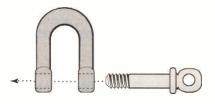
a solid body with a screw thread in each end arranged so that turning the body causes a threaded rod at each end to tighten or loosen the guy rope, depending on which way the body is turned.



Hard eye.

Two Purposes

A point to bear in mind is that with wind vibration, both the 'D' shackle and rigging screw are liable to unscrew themselves. The hole in the bar of the 'D' shackle serves two purposes. One is to allow the



'D' shackle.

screw to be tightened by means of a tapered bar (not pliers). The other use is to pass a wire through the hole and round the body to stop it undoing

The rigging screw should be secured by means of a figure of eight piece of wire passed through the eye at each end. A coating of grease will help to keep the screw threads from seizing up.

All the hardware needed is available in galvanised or stainless steel at prices that are not too prohibitive. It must be remembered that you only get what you pay for and whilst more expensive the stainless steel will last a lot longer.

The use of the correct hardware will not only mean your guys will last longer but they will look better and more professional - besides which, the system will be easier to check and maintain.

Now that the winter has ended and the warmer weather

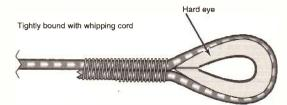
D) The use of a harness could save you a nasty fall.

E) Never work on a tower in its wound up state.

F) If you drop a spanner, it could make you very unpopular if it hits anyone or goes through the conservatory roof. A piece of string from the harness to the spanner will avoid this and save you having to climb down to retrieve it.

Safe & Secure

Having made sure you and any helpers are as safe as possible, its time to stand back and take stock of what needs doing. A simple support pole should be checked to ensure that all fastenings are secure and not corroded, any joints should be tight and free from rust. Pulleys



Fitting the hard eye.

is upon us, let us not forget those days of ice and wind and the toll it has taken on the metalwork we amateurs put up in the air. From the modest support pole to the largest tower, our aim should be to keep it up in the air at all times.

A little time spent now will keep it in a safe condition and avoid costly accidents. The first consideration should always be your safety and the wellbeing of those around you, a few simple rules just to get us in the mood.

 Wear good strong shoes with non slip soles.
 Gloves are also advisable.

C) If your maintenance involves any kind of work above ground, fix the bottom of the ladder to a stout ground post to stop it moving, also tie off the top of the ladder.

benefit from an application of grease and ropes should be checked for cuts or wear.

A more robust type of support is the wind-up mast or tower, and although they vary in heights, the workings are basically similar. As they are wound up and down, an arrangement of cables and pulleys hoists the beast into the air, with the sections sliding inside each other.

Over a period of time the cable (usually steel strands) will stretch and may well suffer broken strands. The cable should be inspected and replaced at once if found to have any breaks. A repair is not possible and the cable has reached the end of its useful life.

The liberal application of grease to the cables and pulleys will inhibit rust and keep things moving smoothly.

The winch is the key to movement for any tower and deserves to be treated with respect. If greased and used properly it will give years of service

A brake of some sort will operate to stop the winch slipping and allowing the whole lot to come crashing down and usually consists of a spring loaded cam that engages a toothed wheel. Only a fool will rely on this arrangement alone to hold things aloft. If a locking mechanism is not provided to stop the winch from moving, then make one or change the winch.

On some winches the brake only works on the upward movement of the tower.
Coming down, you are on your own. Letting go of the handle when lowering the tower is not a good idea nor is trying to

stop the handle as it spins out of control when you have let it go, serious injury will be caused, as will damage to whatever is on top of the tower.

Top Condition

Nearly all supports will require some sort of guying to stop excessive movement at the top of the structure, how many will depend on how high or heavy your set-up is. As you rely on these guys to hold things steady during the worst our climate throws at us, it makes sense to ensure that they are in top condition.

Pay close attention to all cables and fixings and use the best quality you can afford. Check that however the guys are anchored, it is in good condition. Short cuts here will put the whole structure at risk.

If you have a Boy Scout handy all well and good, if not, buy a good book on how to splice and join ropes.

If a rotator is in use then now is the time for a look to see if the rain has got into the works and to replace grease. Nuts and bolts will also be easier to undo if you remembered to grease them before you did them up, if not, do it now.

The final link in the chain is the stub mast between the mast itself and the antenna. Most of the flexing in the system is done by the stub and it must be in good condition and strong enough to do the job. One good idea I saw recently is to push fit a wooden dowel inside the metal stub.

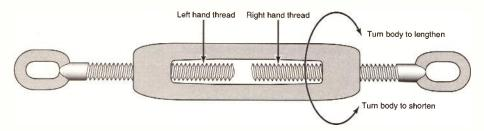
I also ran a Nylon rope up the inside of my stub with the dowel, as moisture caused the dowel to swell and fill the pole, the rope was securely trapped. Now, should the pole fail, the rope will stop the antenna falling too far and doing too much damage.

Final Check

When the antenna itself was assembled and prior to its erection it should have been protected from the elements by the application of grease to all fixings and joints. While you are checking that all is well with the antenna, it will only take a moment to wipe off the old and replace with new grease.

A final check that all cables are sound with no leaks and the whole system should be ready to spend another year on the air. On paper it all sounds like hard work but should only take a few hours - a small price to pay when you think of what would be involved should the whole lot come crashing down.

Should the worst happen, and despite your best efforts it all comes down, then at least when the insurance assessor arrives he will see that you took every care of your equipment. It is all insured, of course?



Radio Amateurs Examination Courses

Audley & Halmerend Adult Centre, Audley, Stoke-on-Trent, Staffs.

RAE course, Tuesdays, 6.30 - 9.30pm, starts 19 September. Enrolment at Audley Adult Centre on September 12 at 7pm or at Sir Thomas Boughey School, Halmerend on September 14 at 7pm. Contact **Doug G8BAA** (not QTHR) on (01782) 723444.

Blackpool and the Fylde College, Fleetwood Nautical Campas, Broadwater, Fleetwood, Lancashire FY7 8JZ.

RAE course, 30 weeks, **starts 12 September**. Tutor - G3VDO. Fees - under 19, £3, over 19, £55. Contact **(01253) 352352 E. 4021**.

Glenrothes & District Amateur Radio Club, Balwearie High School, Kirkcaldy.

RAE courses, Mondays, 7 - 9pm, starts late September.
Contact Ken Horne GM3YBQ on (01592) 265789 (evenings) or T. McGill at Balwearie High School on (01592) 640335 (mid September).

Morse class, Tuesdays, 7 - 9pm, starts late September. Contact Ken Horne GM3YBQ on (01592) 265789 (evenings) or T. McGill at Balwearie High School on (01592) 640335 (mid September).

Newbury Technical College.

RAE course, Wednesdays, 7 - 9pm, starts September 13. Tutor - G3NDS. Contact Newbury College on (01635) 35353 or Ray Oliver G3NDS on (01672) 870892.

Morse class, Fridays, 6 - 7.30pm, starts September 15. Contact

Newbury College on (01635) 35353 or Ray Oliver G3NDS on (01672) 870892.

North Trafford College, Talbot Road, Stretford, Manchester M32 0XH.

RAE Theory course, Monday evenings or Wednesday mornings. **Electronics Servicing/Construction** course, Tuesdays afternoons.

Computing course, Tuesday mornings.

Morse class, beginners, Wednesday afternoons.

Enrolment 4 September 4, 5th & 6th. Contact John Beaumont

G3NGD on 0161-872 3731 Ext. 347.

Swindon Technical College.

RAE course, Mondays 7 - 9pm, starts September 18. Contact Swindon College on (01793) 498300 or Ray Oliver G3NDS on (01672) 870892.

Wombourne Adult Education Centre, Youth & Community Centre, Church Road, Wombourne, Wolverhampton WV5 9EZ.

RAE course, Mondays, 7 - 9pm, starts September 18. Contact Brian Fereday on (01902) 820826.

Morse class, Thursdays, 7 - 9pm, starts September 21. Contact Brian Fereday on (01902) 820826.

Enrolment is on September 11 & 12th at Wombourne Youth & Community Centre, Church Road, Wombourne or by post.



MULTICOMM 2000 LTD



MULTICOMM 2000 LTD IS A SISTER COMPANY TO SATELLITE & SOUND 2000.



AOR 8000 £375.00















R8E £995.00 SW8

£639.00



COM ICR-1 £350.00

ICR-100 £560.00

ICR-7100 £1245.00 ICR-71

£799.00 ICR-72E £750.00 ICR-9000



RECEIVERS

KENWOOD

R5000 £859.00



LOWE

HF-150 £385.00



HF-225 Europa £680 (1 only)

JRC NRD-535 £1540.00

REALISTIC

PRO 2039 £199.00 PRO 2036 £325.00 PRO 2035 £310.00

PRO 44 £125.00 **PRO 43** £225.00





YUPITERU

MVT-8000 £335.00

MVT-7100 £325.00

MVT-7000 £265.00

MVT-225 £225.00



YAESU

FRG-100 \$499



AOR 4:0 W

AR-3030 G5RV aerial bows CT8 ATU VHF converter \$679.00



AR-3000+ SDU5000 purchased \$1499.00



ICR-72 G5RV dipole Howes CTU8 ATU 2yr. G'tee \$779.00

ICOM

Scan Directory \$575 00

150 ICR-100 CTE discone, 4th

LOWE

HF-150 SWI antenna. Howes CTU8 ATU, SW listerners guide \$399.99

SPECIAL OFFERS LOWE

HF-225 G5RV dipole. Howes CTU8 A \$499.99

REALISTIC YUPITERU

PRO-2036 discone ant. 4th Scan Directory. Airband amp

MVT-7100

4th Dir active antenna £369.00

£169

YUPITERU case.

active antenna £295.00

SCANNER MVT-7000 SHORTWAVE KIT case Howes CTU8 4th Dir

ATU Watson bauln G5RV antenna \$65.00 or £128.00 Global 2000 ATU

ACCESSORIES



CU8232 \$80.00 SDU5000 £649.00 £17.00 8000 Case



DRAKE

Speaker £49.95 VHF Converter

£225.00 £59.95 Software

HOWES

AA2 SW active £8.90 ant AA4 VHF active £19.90 ant

£29.20 ASI 5 filter CTU8 ATU £49.00 CTU30 ATU £39.90

DXR29 80/40/20 receiver metres.

SSB with HF airband \$49.00

REVEX

HX800 £19.95 HX9000 \$29.95

ICOM SP3 £69.00 SP7 £35.00

Various £25.00 Software from

JPS

NTR-1 £199.00 NRF-7 £279.00 NR-10 £399.00

KENWOOD

VC20, HS-6, HS-5

LOWE

SP150 £210.00 PR150 £235.00 RK150 \$55.00 IF150 £39.00 Keypad £39.00

GLOBAL

2000 ATU \$95.00



AVAILABLE

SCANMASTER

Mobile mount \$9.95 Desk Stand SP55 Pre-amp **\$69.95** GW2 Pre-amp \$59.95 \$29.90 Notch filter

TIMEWAVE



DSP 9 VER2 \$189.00 DSP 9 plus \$225.00 DSP 59 plus \$289.00

VECTRONICS

Active ATU \$75.00 Preselector 2 way antenna £18.00 switch

CABLE

RG58 \$0.50 5DF8 £0.85 £1.95 Per metre

Skyscan 1300 £49.00

Skyscan Desk £49.00



Scanmaster Base **£38.00**

Scanmaster Discone **\$49.00**

Scanmaster SBA100 **£59.00**

Scanmaster Double Disc \$69.00



AERIALS

BSS1300 Base station £65.00

DSS1300 Desk top \$41.00

MSS1300 Mobile

£41.00 SWA30 Shortwave

with Bauln £40.00

½ size G5RV Dipole \$24.00

Full size G5RV Dipole \$28.00 (half-size 51' – full size 122'/50kHz - 30MHz)

Diamond D707 active VHF/UHF antenna 20dB amp \$129.00

Watson Bauln \$18.00

AOR 2001 £149.00 £220.00 AOR 3030 £569.00 £169.00 AOR 1000 AOR 1500EX £189.00 AOR 3000A £695.00 IC-71F \$699.00 ICR-100 Yupiteru 7000 Yupiteru 7100 £175.00

£99.00

Yacht Boy 400

SECONDHAND

WE NEED YOUR **USED EQUIPMENT BEST PRICES PAID** BEST PX OFFERS, **PHONE NOW**

ERA Microreader Mkll.. £125.00 PRO-2032 Signal 535 Daiwa filter

Sony SW55 £159 Sony ICF 7600 HF 150 \$289 HF 225 \$389 Netset PRO-44 £150 Netset PRO-46

| \$285.00 | Realistic PRO-2 | 006 £185.00 |
|----------------------|-----------------|--------------------|
| \$169.00 | Alinco DJ-580 | <u>\$</u> 340.00 |
| £ 159.00 | Yaesu FT-7B | \$269.00 |
| £125.00 | JRC-535 | \$799.00 |
| \$289.00 \$389.00 | Muztu ATU | \$69.00 |
| £150.00 | ICR-7100 | £925.00 |
| £179.00 | Sony SW-77 | \$225.00 |

Showroom: Unit 1, **86 Cambridge Street** St. Neots. Cambridgeshire PE19 1P.J



01702 206835

Waters & Stanton

"SCANNING SECRETS" £16.95

Short Wave International £12.95 Frequency Handbook At Last The Truth!




vailable

Order today

Over 280 pages and 30 chapters crammed with information. Gives you advice on buying and operating your scanner. Explains all the mysteries of monitoring. What's the best aerial, how do you improve your reception? Secrets and hints on all those topics not covered by other publications. New frequency modes, encryption, methods of finding obscure frequencies. You get all the information you need to unlock the power of your scanner. Hunt those elusive signals down. Nothing's secret

any more! We expose all the myths and folk lore. This book gives you the truth. If you own a scanner you can't afford to miss this valuable reference book.

It's UNIQUE Add £2 post to total order



Completely Revised

- 10,000 entires 500kHz 30MHz
- Marine, Aviation, Military, Press etc
- Every entry monitored and checked
- * All old information removed
- * 192 A4 size pages beautifully bound.
- * Frequency, callsign and mode
- Location and times etc.

Both Books £25! **UK Scanning Directory**

£17.50

Purchase a copy of the UK Scanning Directory (£17.50) together with a copy of Short Wave International Frequency Handbook and pay only £25 plus £2 post.





01702 206835

Huge Discounts **Optoelectronics**

10Hz - 3GHz

Look at the frequency range. Compare the value! No other counter offers this frequency range and sensitivity. Supplied complete with aerial, ni-cads and charger. Don't pay more until you have called us! Carr. £5 extra. Ring us for SCOUT DEAL!

MBR-8 7 Band Receiver

- LW & MW
- * 2.2 22MHz
- * 108 174MHz
- Mains or Battery **Directional Antenna**
- * Slow Motion Dial
- Analogue S-meter
- 12 Months Warranty
- * FREE Short Wave Handbook

This Month!

New Short Wave "Miller"

Aerial 1.5 - 30MHz.

Unique receiving aerial Now available to the hobbvist

- * Totally passive
- * Balun Matched
- * Direct 50 Ohm feed

This new short wave receiving aerial provides excellent reception over the range 1.5 - 30MHz. Just 6ft tall, it mounts easily on a short mast or in the loft space. Totally passive, there is no risk of receiver overload. Simply connect to your receiver using any length of 50 Ohm cable.



Bracket included Police Style Lapel Speaker

Mobile Bracket



Ideal for scanner owners. Clips on lapel belt. Gives clear crisp speech. Similar to that used by Police. Fitted with curly cord and standard 3.5mm plug. Matches all scanning receivers. Postage £1.50



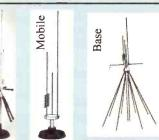
The QS-200 lets you mount any scanner on you car dash board using the plastic grill.

Wideband Scanning Aerials All cover 25 - 1300MHz

SS-Mobile - Magnetic £24.95 Height 60cm £19 95 SS- Desktop -

Height 90cm £39.95 SS - Base Discone Height 120cm £49.95

£39.95



WATSON

Long Wire Balun your scanner's short wave performary

transforms

Package Deal Balun & ATU £67.50 Post free



The most amazing improvement in short wave scanner reception (1.5 - 30MHz). Just add the long wire balun to the end of a wire, add the MFJ-956 passive preselector and hear signals literally jump out of the noise! Makes reception as clear as many base station receivers. Lets you realise the full potential of your scanner. Full 10 day money back gurantee - now that's confidence for you!

Everything For The Listener

The products below are also available from all 32 MAPLIN STORES

WATSON

25 - 1900MHz

A new range of scanning aerials designed to give you what others promise

Tele-Gainer: 41cm telescopic with knuckle joint BNC . £14.95 Regular-Gainer: 21cm flexible whip BNC Super-Gainer 40cm flexible whip BNC £19.95

Hear the difference Pocket the difference!

These antennas are specially made by Watson to enhance your scanner's performance. They are of extremely high quality and the first true dedicated 25 - 1900MHz scanning aerials to be offered in Europe. Don't be fooled by the low prices - these really are great performers. YUPITERU



New



FREE Extended Warranty on many Items.

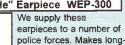
FREE 10 Days approval mail order

WANT THE BEST PRICE & BACKUP?

Just look at our competitors' adverts. Check their prices and extended warranty charges on any product. Then give us a call and see what kind of deal you get from the biggest company in the business with more stock on offer than

any other ham store. 73's Peter Waters G3OJV/G0PEP

"Police Style" Earpiece WEP-300



term listening so easy. Tailored response for communications.





HF-150 Short Wave





Kenwood R-5000

MVT-7000UK 100kHz - 1300MHz

Scanner Receiver WFM-NFM-AM Maplin Ref CM00

* Free Warranty Extension

WSE Service backup

MVT-7100UK

WFM-NFM-AM-SSB

Only when you buy

Maplin Ref RU00

get the following:

100kHz - 1300MHz

Scanner Receiver



M III II

PRO-44 68-88/108-174 380-512MHz FM/AM 50 Memories Maplin Ref AG98

PRO-46 66-88/108-174 406--512/806-960MHz FM/AM 100 Memories

Maplin Ref AG97 **PRO-46**



Second Hand

Phone for copy of our latest lists. And remember - we offer good Part Exchange deals.

New AT-2000 Rx ATU

Hear the difference! Unique "O" Selector

ne Best Receiver ATU - Amazingi 100kHz - 30MHz £99.95





Built-in antenna

BNC for remote

156 x 51 x 31mm

antenna

Aeronautical Accuracy In Your Car

This Global Positioning System unit is offered at a special price. It measures your position to within 49ft anywhere in the world. Key in local towns and it will show these on its map display together with your progress on route. Zoom in to 200 metres or zoom out in steps to 320km! It even works on the car dash (use our QS-200 bracket £9.95) mapping your exact route. We can also offer Windows software for down loading and uploading into your PC. 24 hour carriage £8 extra

Coax Seal A

Enough for 8 plugs. Totally waterproof and stays flexible.

£4.95

Per pack





Scanner

Make sure you get the NEW version. Check for the UK warranty inside!

AM - NFM - WFM 200kHz - 1300MHz

- * No gaps * 100 Memories
- * Battery Saver
- * Ni-cads & Charger
- Fully programmable
- Helical whip * LCD readout
- Rotary tuning knob
- Tough case

Maplin Code CM84



Shop and Mail Order; 22, Main Rd., Hockley, Essex. SS5 4QS Tel: (01702) 206835 Fax: 205843 VISA Branch Shop: 12, North Street, Hornchurch, Essex. RM11 1QX Tel: 01708 444765 ACCESS MAIL ORDER To Hockley - 24 Hour Answerphone and Fax. Open 6 Days 9am - 5.30pm

ATUS, Pre-selectors, Bump In



. . THE ONLY WHITE BUFFALO ...

K, you have a receiver and you have an antenna; join one to the other and you can hear signals, so why do you need anything else between them? The listeners who may have experience of transmitting equipment will say that matching between a transmitter and an antenna ensures maximum transfer of power, and the same ought to be true in matching an antenna to a receiver, but the two arguments are not complementary in practice since the transmitter case involves matching at a few frequencies only and between relatively constant impedances.

For a receiver which is covering the range from 100kHz to 30MHz, it's unlikely that its input impedance is anything like constant over the range, and for an antenna operating over the same frequency range, its impedance can change dramatically as can its reactive components. It would take a very complex tuning system to match the average short wave receiver to the average antenna over the full l.f./m.f./h.f. range, and I haven't seen such a system on the market yet - at least, not outside full blown professional installations which cost as much as the family

Passive Pre-selector

And yet I hear the cries from afar "I've got an a.t.u. with my receiver and I can peak signals with it". Probably true, O Master of the Universe, but the peak you hear is probably nothing to do with impedance matching and more to do with the additional front-end selectivity given by inserting a tuned circuit between the antenna and the receiver, meaning that the a.t.u. is acting as a passive pre-selector. Although it is true that at some frequencies the wildly swinging impedance of the antenna will approach values which the a.t.u. can accommodate, for most of the time the so-called 'matching' does not and cannot

However, before I get sent the Black Spot by makers of antenna tuning units, let me say that any additional frontend selectivity is a bonus, and an a.t.u. performs a useful function in this respect.

Many a.t.u.s on sale utilise the Π network which has an input (antenna) tuning capacitor, an output (receiver) tuning capacitor, and a series coil which usually has coil taps selected by a rotary switch. To give some idea of the range of component values required for a Π network, let me quote from

published data for a network operating at about 4MHz at an antenna impedance of $1.5k\Omega$ and a receiver input at a nominal 50Ω . The antenna capacitor has to be around

360pF, the receiver capacitor around 1.8nF, and the coil around 6.5µH. If the antenna impedance happens to be nearer $5k\Omega$, the network values change quite dramatically to 120pF, 760pF and 18µH. For lower antenna impedances the capacitor values would be enormous and the coil remarkably small, and none of the IT network a.t.u.s with which I am familiar have anything like the range of component values to accommodate the impedance changes in a short wave receiving setup.

Dr. Ulrich Rohde has published figures for the impedance of a horizontal wire antenna at h.f. which show that (in the case of his example) at 5MHz the antenna exhibits an impedance of some $2k\Omega$ resistive and 3 to $4k\Omega$ inductive reactance, whilst at 6MHz the impedance has swung to 100Ω resistive with $3k\Omega$ capacitive reactance. It takes a mighty matching network to cope with that

Low-pass Filter

The final thing to remember is that the Π network acts as a low-pass filter; in other words it passes all frequencies lower than the one in use. In transmitting this is an

advantage because the network helps reduction of higher harmonic outputs from the transmitter, but in a receiver there is no advantage at all because what you really want is something which passes only the frequency of interest and reduces all others, whether above or below that frequency. This means that if you are using a simple a.t.u. and trying to listen to a weak station on the international distress and safety frequency on 8.291MHz. your receiver will still be suffering from the welter of strong broadcast stations about 1MHz lower which may well be producing unwanted interference to the stations on 8.291MHz.

However, there are certainly some receiver tuners on the market which do not use the Π configuration, and these would be more effective (See the review of the Howes CTU8 in December 1994 SWM). Unfortunately, it is sometimes difficult to find out from dealers' catalogues exactly what configuration their tuners employ, so be sure to ask some questions before buying. Manufacturers MFJ offer a wide range of commercially made receiver tuners, and I feel sure that they must have something suitable.

Herd of Buffalo

I said earlier that any selectivity ahead of a receiver is worth having: let's consider why. Imagine that a solitary Apache Indian is standing in the middle of a prairie and coming towards him at full tilt is a herd of buffalo. His job is to isolate the only white buffalo from the herd and take it back to the camp. If he simply stands there and tries to catch this sole buffalo, he is going to be trampled to death! If you now consider that poor chap as your receiver, and the herd of

And Things That Go The Night

buffalo as the entire h.f. spectrum of signals galloping down the antenna, you may gather what your receiver has to cope with - or get trampled to death.

Now imagine that the tribal medicine man has conjured up a very strong fence all the way across the prairie and in that fence is a gate which is wide enough to pass just one buffalo. The buffalo catcher has also been given magic powers to move the gate to any position along the fence so as to catch the white buffalo. Once through the gate the catcher can deal with the solitary buffalo quite easily whilst the rest of the herd is stopped by the fence. That fence is a selective filter, and the moving gate the tuning control. If you have such a filter between your antenna and receiver, you can select the signal you want to hear and substantially reject the unwanted spectrum. That's front-end selectivity, and is probably the main benefit of an a.t.u., not its ability to match impedances.

Pre-selectors

Unlike an a.t.u., a pre-selector makes no attempt to match impedances because its function is to pre-select; that is to select wanted signals from a spectrum and reject all the others. Some pre-selectors do it well, others not so well, but all selectivity is welcome, particularly with today's generation of receivers which tend to have broad band input circuitry. Between the antenna socket and the first mixer of a typical modern receiver lies a bank of band pass filters, often arranged to cover frequency octaves, i.e. 1 to 2MHz, 2 to 4MHz, 4 to 8MHz, 8 to 16MHz, and 16 to 32MHz. The frequency range below 1MHz is covered by a low pass filter which could have a response

right down to 100 or 30kHz depending on the particular receiver.

Let's assume that you are trying to listen to weak US Airforce s.s.b. traffic on 8.050MHz but all you can hear is strong broadcast garbage. After a while you realise that out of the garbage you can hear German so you think "I'll bet it's Deutsche Welle", and after much head scratching you

realise that what you are hearing is a 3rd order intermodulation product caused by Deutsche Welle on 7.140MHz and Monaco on 6.230MHz both running powers of 500kW (*That's half a million watts, Fred*). There's nothing

mysterious about 3rd order products; they are calculated as either (2f1 - f2) or (2f2 - f1), and in this case if you use ((2 x 7140) - 6230) you find, as if by magic, that the 3rd order product is bang on 8.050MHz.

Because your receiver's bandpass input filter covers 4 to 8MHz, there is no rejection of either 7.140 or 6.230MHz, allowing both those 500kW signals to get into the receiver at the same time as your poor struggling wanted signal on 8.050MHz, Enter the preselector, riding over the hill like the 7th Cavalry to rescue you. A half-decent pre-selector peaked on 8.050MHz will reject or at least severely attenuate both of the unwanted signals, allowing you to listen in peace. Note at this point that a Π network type a.t.u. will certainly not help because it has a low pass characteristic and would therefore pass both unwanted signals without attenuation....get the picture? Remember though that some

a.t.u.s do not use the Π network and they would almost certainly help in this situation.

Pre-selectors With Built-in Pre-amplifiers

Oh Boy! Having taken all that care to minimise high level interfering signals, the last thing you need is a 20dB amplifier in line to restore them to their original level and

John Wilson

G3PCY, offers

the fruits of

decades of

short wave

listening.

hammer the living daylights out of your receiver. The only gain you might need in a very selective preselector is about 6dB to make up for the losses within the selective networks. In

my experience, most short wave receivers have more than enough gain built in already, and you will turn a silk purse into a sow's ear by stuffing 20dB of further gain ahead of it. If you simply cannot live without gain, (as they said to the Chairman of British Gas) make sure that it is at least controllable so that you can turn down the wick for most of the time. If you really suffer from high intermodulation levels, a 10dB attenuator will do more for you than extra gain.

It's a strange fact that with the advent of synthesised general coverage receivers for the amateur listener (the professional has different requirements such as fast frequency hopping), many problems which had long been of no consequence with older receivers utilising mechanical tuning, re-appeared with a vengeance. If one looks inside a classic general coverage receiver, the most obvious

component is a multi-section variable capacitor driven from the main tuning control. One section of this capacitor will tune the receiver local oscillator, but all the other sections will be tracking the tuned circuits at the front end of the receiver to provide a 'magic gateway' of selectivity to select the 'white buffalo' and reject the herd. Receivers of this type did not need preselectors; the preselection was inherent in the design.

Even in receivers of the 'Collins' design using fixed down-conversion to a tuneable i.f., the r.f. amplifier and first mixer still had track tuned circuits to provide that all important front end selectivity. In receivers such as the Collins 51J series, the front-end tracking was done mechanically by an elegant gearbox and cam drive system, whilst in other receivers such as the Eddystone EA-12 the front end tuning control was brought to the front panel labelled 'RF Tuning' and you simply turned this control to peak the incoming signal; preselection built-in as a normal feature.

To summarise then; for the average listener with a length of wire for an antenna, it is unlikely that any 'Antenna Tuner' will be capable of tuning the wire to resonance except on a few frequencies, but the a.t.u. will, nevertheless, give some front-end selectivity, even though it may not help to reduce intermodulation products from interfering signals lower in frequency than the one being received. A properly designed pre-selector will provide real assistance for most receivers built since the late 1970s, and will definitely improve some recent short wave receivers with no built-in r.f. selectivity at all.....you will have to discover for yourselves which receiver(s) I mean.

>33



A retail facility of AOR (UK) LTD, please phone for prices and information. Prices correct at time of going to press E&OE

WORLD RADIO CENTRE

ADAM BEDE HIGH TECH CENTRE, DERBY ROAD, WIRKSWORTH, DERBYS. DE4 4BG TEL: 01629 825926 FAX: 01629 825927

REACTION TUNE ensures that you hear it FIRST!

NEW OPTOELECTRONICS Scout & AOR AR2700 / AR8000 receiver

If portability is of prime concern and "hand carry" is the only possibility then the Scout may help you locate those elusive transmissions when visiting airshows, motorsport events etc.



The **Scout** is similar to a conventional frequency counter in that it measures the frequency of any transmission from 10MHz to 1.4GHz which is 10dB to 15dB higher than the ambient RF background level. However, the **Scout** distinguishes itself from a traditional frequency counter by being able to differentiate between random noise and coherent RF transmissions. This exclusive feature developed by OPTOELECTRONICS is called DIGITAL FILTER & AUDIO CAPTURE Its this feature which enables the Scout to record the frequency of transmissions automatically as an embedded microprocessor evaluates each measurement to determine when and which RF frequency is dominant.

Of particular interest to operators of the AR2700 & AR8000 is the ability to connect the **Scout** directly to the receiver (small modification required) so that active frequencies are automatically fed to the AOR receiver which immediately jumps to the active frequency reported by the **Scout**, this feature is called **REACTION TUNE**. Previously the **Scout** would only connect with the ICOM R7000, R7100, R9000 and Pro-2005/6 ALL OF WHICH ARE BASE STATION UNITS. OPTOELECTRONICS have acknowledged AOR's innovation of computer control in hand held receivers (CURRENTLY ONLY OFFERED BY AOR) and have added support to the Scout making it possible to take the system portable so the full potential may be exploited. Another strong plus for the AOR is the AUTOMODE BANDPLAN DATA programmed into the AOR receivers, this ensures that when an active frequency is reported by the **Scout**, the AOR receiver will automatically change to the correct mode - again, not available on other

Specific applications include compact "go anywhere" use where previously unreported frequencies may be in use at airshows, motorsport events etc. As the Scout effectively reviews a tremendous frequency range "in one go", that elusive transmission may be easily located and REACTION TUNE ensures that you hear it FIRST!

Due to the high popularity of the new Scout, the price has reduced to £399 (Modification to AR2700 / AR8000 £25 plus carriage) Special package of AR8000 + Scout £820

* FREE UK carriage on all main items *

Sorry, no space for "tip of the month" this issue. Remember we carry other models in new stock too by AOR, Yupiteru, Ícom, Lowe, Drake, Opto Scout etc. Usually there is a selection of good clean used equipment available too. Please call or send a S.A.E. for full details and prices... "packages" are also available from time to time. We offer free UK carriage on most main items.

Please note our e-mail address, ves we are now on-line to answer your questions and take your orders!!! wrc@aoruk.demon.co.uk



AR8000 receiver - hand held all mode receiver with twin frequency display, alphanumeric text comments and optional computer control. £425



AR2700 receiver - hand held receiver with optional voice record module and computer control. £285 AR3000A receiver - base / mobile all mode true base station. £955

AR3000A PLUS receiver - enhanced version of the AR3000A with WEFAX, narrow AM filter, SDU "ready" etc. £1039

AR3030 receiver - all mode short wave receiver. £665

Many accessories available from stock. * New aerial booklet available, please phone or send a SAE for details and prices.

YUPITERU

ICOM ICR1 £375, ICR7100DC £1375, YUPITERU MVT7100 £349, VT225 £239, VT125 £185, LOWE HF150 £399, HF225 £479, HF225E £675, PR150 £229, DRAKE SW8 £625, R8E £1149. OPTOELECTRONICS Scout £399 & more...

CONTROL SOFTWARE for AOR receivers

AR8000 (& AR2700) - PC-MANAGER is an optional DOS utility for memory & search bank management. The software (which works in conjunction with the optional CU8232 interface) permits upload, download, editing, renumbering, saving of data, editing of auto-mode bandplan data plus a built-in terminal driver. It is planned to add support for the AR2700 during the summer (the AR2700 may also require the optional IF-ADP lead). A WINDOWS based package is also under development and should become available during the summer months. Full features will be provided including scanning, searching, spectrum display, recording to disk etc. CU8232 interface £99 + £3 P&P PC-MANAGER £49 + £3 P&P

AR3000A & AR3000 SEARCHLIGHT is a PC WINDOWS based software package enabling control of frequency, mode, attenuator, scanning, searching, upload, download, spectrum analysis, recording to disk . **AORSC** is a PC DOS based control package with bandplan data and integrated logbook. SEARCHLIGHT £99 + £3 P&P AORSC £75 + £3 P&P

AR3030 CONCERTO is a PC WINDOWS based software package adding further versatility. Duplex frequencies may be held in software memories along with text comments for easy identification. Control of frequency, mode, attenuator, filter selection etc are available along with a spectrum display. CONCERTO £49 + £3 P&P

SPECIAL PACKAGE DEALS

PACKAGE AOR/01 The New Concept AR8000 UK receiver bundled with the CU8232 computer control / clone interface, PC-MANAGER IBM-PC DOS based software management package and RS232 serial cable... FREE CARRIAGE £549 (saving over £60)

PACKAGE AOR/02. The New Concept AR8000 UK receiver bundled with the SC8000 leatherette soft case, TW500 telescopic whip (in addition to the standard RA8000 helical aerial), WA1500 wire aerial with BNC plug... FREE CARRIAGE £455 (saving over £32)

PACKAGE AOR/03 The New Scar AR2700 UK receiver bundled with the SC2700 leatherette soft case, RU2700 voice record module (workshop fitted), DA900 flexible whip (in addition to the standard TW500 telescopic whip aerial)... FREE CARRIAGE £349 (saving over £25)

PACKAGE AOR/04 The New Star AR2700 UK receiver bundled with the RU2700 voice record module (workshop fitted)... FREE CARRIAGE £325



∕■ 01629 825926





≥31 Baluns

Things that go bump in the night' are usually things dangling from your wire antenna hitting the rain gutter or the bedroom window, and the most popular of the 'bumpers' in recent times has been the so-called long wire balun. Firstly, they are not baluns. 'Balun' is a contraction of 'Balance to Unbalance', and since these devices are intended to go between an unbalanced coaxial cable and an equally unbalanced long wire antenna, they should be called 'Ununs'. Secondly, although hailed as new, the design goes back to the days of steam radio in the late 1920s when receivers were insensitive, long wire antennas were used, and electrical interference was a real problem. Today's 'Ununs' are still not as elegantly conceived as those original 1920/30 designs, (nor indeed as elegantly named) but there is no doubt that they transform the performance of a long wire/receiver combination.

Critical

I used the word 'transform' deliberately, because that is what these devices consist of; an r.f. transformer to convert the low impedance of a coaxial feeder to the much higher impedance found at the end of a wire antenna. Before you go dashing off to raid the junk box for a core and some wire. however, the design of these things is not straightforward because you have to get the right turns ratio to cater for most situations and the choice of core material is critical for good performance across the spectrum. You also have to find the right compromise between the number of turns needed for good l.f. characteristics, whilst at the same time ensuring that distributed capacitance is not going to ruin the h.f. end.

The long wire 'Unun' is the easiest way I know of making a long wire work, giving genuine signal level increases because of the better matching, whilst at the same time affording reduction of locally generated electrical interference. Prices currently range from a reasonable £19.95 from Barton Communications, to a startling

£45 for imported units, which frankly seems rather high. I note that Waters and Stanton are currently offering a package deal of a Balun and an MFJ passive pre-selector for £67.50, thereby giving the best of all worlds for not much more than the cost of the imported Balun alone.

Some of you may have knowledge of the amateur radio scene, where antenna baluns are often used and widely advertised for sale. Unlike the listener's 'Unun', the amateur radio balun is correctly named because it is normally used at the centre of a balanced dipole antenna to give a correct match to low impedance unbalanced coaxial cable. Such a balun is virtually useless to the general short wave listener, because it is intended to work between matched impedances and simply do a balanced to unbalanced transformation, usually with an impedance ratio of 1:1, or sometimes 4:1. Used at the centre of a dipole intended for use across the whole h.f. range, where the antenna impedance will be swinging all over the place, this type of balun will just not work, and you are wasting money if you buy one. Don't do it unless you are only interested in listening to a single frequency, i.e. the resonant frequency of the dipole (or three times the resonant frequency of the

Active Antennas

If because of local circumstances you really cannot erect a length of wire for an antenna, then the active antenna may seem to be the only way of solving the problem. An antenna of this type is 'active' because it incorporates a wide band r.f. amplifier with sufficient gain to make up for the limited length of the actual antenna, which may be no more than a metre long whip or a short, very fat dipole.

There are good active antennas; there are bad active antennas, and I can only tell you of my own experiences with some of them. A professional would probably go straight to Rohde & Schwarz and take a look at the HE010. This covers 10kHz to 80MHz so

would suit the short wave listener perfectly, if he could take out a small mortgage to buy it - this quality is never cheap. In the realms of the hobby market there are the antennas from Dressler which perform extremely well, or the DX-1 from RF Systems in Holland, but neither of these have been advertised for some time so the current prices are not known. I do recall that they are in the 'hundreds of pounds' category. Best value for money have always been the AD-270 and AD-370 from Datong which offer good performance at modest (£60 to £80) prices. Things to definitely avoid are those active antennas which are no more than a whip antenna with a high gain preamplifier at the base. They simply don't work, because the preamplifier generates the most dreadful series of intermodulation products from the entire h.f. and v.h.f. spectrum that it is possible to imagine, and all you get in your h.f. receiver is a meter-pinning noise level overlaid by mixtures of Radio 1 FM and the local Fire Brigade.

Good receiver designers sweat blood developing linear front-ends and bomb-proof mixers for receivers in order to get good intermodulation performance. Having achieved it, the unsuspecting user then puts up a cheap active antenna which has such a poor intermod performance that it totally negates all the designer's good work, and the receiver can do nothing about the shambolic mess of signals being generated at the top of the antenna mast inside the active antenna. For an active antenna to be any good at all it ought to have better intermodulation figures than the receiver which it feeds, and this is what costs the money in a good antenna. The simple whip with an f.e.t. buffer at the bottom will just not cope with the situation and will be worse than useless - and I do mean worse than useless.

Lightning Protection

The best protection against lightning damage is to live in a cave where there are no storms. But next to that you can unplug your antenna feeder from the equipment

during a storm and connect it to a good earth well away from the radio.

There are devices on the market which consist of a spark gap inside a coaxial back-toback connector, but if there is sufficient voltage on the antenna feeder to jump an air gap, it has probably already finished off your receiver. The situation is rather like that of a safety match; the only way to test it is to strike it, after which you throw it away. As a note of caution, an electrical storm many miles away can generate huge static voltages on a long wire antenna, so it pays to always disconnect the antennas when the radio is not in use.

Another device which is claimed to offer high voltage protection is the 'Transi-Trap', which contains a gas filled glass element with precise breakdown characteristics, or the 'Receiver Guard 2000' from Design Electronics Ohio, which uses high-speed diode switching. Both these are available from Universal Radio in the United States, who are happy to deal directly with you.

Unexpurgated Views

Those are my unexpurgated views on just a few of the accessory units available to the short wave listener, and I hope that they lead you to raise a quizzical evebrow when you read some of the more fanciful claims made by various people. Of course you are free to disbelieve me as well, but I began in radio communications at the tender age of 12, was pirating with my home built equipment on Top Band at 14, and have been professionally involved ever since, including 30 years as a founder and director of what became the best known hobby radio company in the UK and Europe. Now retired (sort of), I am pleased to pass on my honest opinions of equipment, techniques, people and personalities in the business, and I hope you enjoy what I say, or at least pause to consider.....

Correspondence c/o Short Wave Magazine is welcomed, and I wish you as many happy years in the hobby as I have enjoyed myself.

Boost It!

If you are looking to improve the DX potential of your portable receiver, Andrew Howlett G1HBE may have the answer with his medium wave booster.

wave performance of modern midpriced portables is surprisingly good, but where some of these sets fall down is on medium wave, making DX ing on this band difficult if not impossible. A loop aerial can make a dramatic difference, but because of their size they can be rather awkward to operate. For the last couple of years, I've been using the gadget described here to 'winkle out' those

he short

distant stations. The Circuit

The circuit is shown in **Fig. 1**, and it could hardly be simpler, m.w. signals are picked up by L1 (on the ferrite rod) in the usual way, and tuned by C1. The use of a dual gate f.e.t. as the active element makes the circuit tolerant of strong local signals, and the second gate provides a convenient method

Coupling coil

From booster amplifier

Fig. 2: How to couple the booster to your radio.

signal appears at the drain of Tr1 and exits via the d.c. blocking capacitor C4 to make its way via a length of screened cable to the coupling coil L3. This couples the amplified signal to your radio's ferrite aerial by transformer action; more on this later. The extra 'boost' is provided by components C3 and L2, which introduce positive feedback around the whole circuit, and as the feedback loop includes the main tuned circuit L1/C1, a 'Q-multiplier' effect takes place,

reducing the bandwidth and

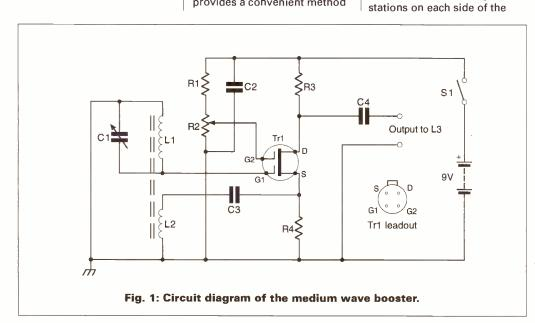
cutting down the strength of

of gain control. The amplified

tuned frequency whilst boosting the wanted signal.

Construction

The bigger the antenna the better, and this is as true of ferrite rods as it is of any other type. I used a 200 x 12mm one from J. Birkett of Lincoln, and it came complete with a medium wave winding of about 40 turns on a sliding former. There was also a secondary winding of about 8 turns on the same former, but as this was not required it was removed, taking care not to damage the 40 turn winding, as I used it for the main tuned circuit. If the rod you have does not have a suitable coil, one can be wound quite easily from enamelled copper wire of about 30s.w.g. Wind the turns neatly with one wire diameter spacing between each turn, onto a former made from plastics tube or rolled paper. Fig. 4 shows the arrangement including the extra feedback winding L2, which can be made using the same method. The electronics can be built-up very easily on a small piece of Veroboard, and the circuit is so simple that no layout is given; the only critical part of the circuit being the correct orientation of the f.e.t., Tr1. The connections for this are shown in Fig. 1. The tuning capacitor can be an air-spaced type taken from an old radio, or





Experience the World of Listening

The AR3000A has established itself as a high performance base mobile receiver offering an extremely wide frequency coverage of 100 kHz - 2036 MHz and all mode receive. The introduction of the AR3000A PLUS provides even greater performance and capabilities.

AR3000A receiver £999 UK carriage free AR3000A-PLUS receiver £1099 UK carriage free SEARCHLIGHT Windows PC software £99 + £3 P&P AORSC DOS PC software £75 + £3 P&P CR400 tape lead (also for AR3030) £16.95 + £1.50 P&P MM1 mobile mount £16.95 + £2 P&P WA7000 base aerial HF/VHF/UHF £149 UK carriage free



The **SDU5000** is a spectrum display unit designed with the AR3000A in mind. Locating brief transmissions has never been so easy, by using the MAX facility any transmission within ± 5 MHz may be identified and signal strength measured in dBm. A small modification is required to the standard AR3000A to provide compatibility but the AR3000A PLUS is ready to go. The SDU5000 will also operate in conjunction with the ICOM receivers R7000, R7100 & R9000 (optional CT-17 required). SDU5000 £799 UK carriage free

The AR3030 is The New Classic of short wave receivers. Coverage is from 30 kHz - 30 MHz and all mode receive. The legendary 6 kHz mechanical AM filter is fitted as standard along with a 2.4 kHz Murata filter for SSB and an additional filter for NFM. Stability is excellent due to the standard fitting of a TCXO. AR3030 £699 UK carriage free

Optional VHF converter (air or marine) £109 + £3 P&P Optional Collins SSB, CW or 4.0kHz AM filters £89.29 each + £2 P&P Concerto Windows PC software £49 + £3 P&P





The AR8000 UK receiver is without doubt the most full featured wide band hand held receiver on the market today. Frequency coverage is from 500 kHz - 1900 MHz without gaps with all mode reception... twin frequency display, alphanumeric text comments. AR8000 £449 UK carriage free SC8000 case £17.95 + £1.50 P&P CU8232 interface £99 + £3 P&P PC-MANAGER DOS software £49 + £3 P&P

* Windows software to be released soon... TW500 telescopic whip £14.95 + £1.50 P&P DA900 high performance whip

245mm in length £12.95 + £1.50 P&P

EP2000 earphone £1.90

+ £1.50 P&P

ABF125 airband filter £28.50

+ £1.50 P&P

All prices include VAT. Please request the full list of accessories and prices.

The AR2700 UK is the very latest high-tech hand held receiver from AOR. Frequency coverage is 500 kHz -1300 MHz with receive modes of NFM, WFM & AM. An optional **VOICE RECORD** chip RU2700 permits an instant 20s digital recording off air which may be replayed over and over again. Computer control is also possible by using the optional IF-ADP and CU8232 adaptor and interface.

> AR2700 £299 UK carriage free SC2700 case £17.95 + £1.50 P&P RU2700 record module £44.90 + £2 P&P

e-mail and WWW now at AOR

It is now possible to e-mail us here at AOR. The following addresses are available:

info@aor.co.uk sales@aor.co.uk service@aor.co.uk spares@aor.co.uk

for general communications to place orders (leaflets etc) for technical support for spare parts information

A WEB site is "currently under construction" and the URL is:

http://www.demon.co.uk/aor

O% APR MADNESS TAKE 12, 18 OR 24 MONTHS INTEREST FREE

SUMMER PACKAGE DEALS 0% APR

WRITTEN QUOTATIONS AVAILABLE ON REQUEST, WEEKLY PRICES ARE APPROXIMATE

AOR 3000A

Plus with SDU 5000

RRP £1,898.00 deposit £189.20 24 × £71.20

ONLY £16.43 A WEEK!

AOR 8000

with Opto Scout

RRP £898.95 deposit £90.15 24 × £33.70

ONLY £7.77 A WEEK!

HAND-HELD SCANNER 0% APR MADNESS

| TRIDENT | TRIDENT | UNIDEN | YUPITERU | YUPITERU | AOR | AOR |
|-----------------|----------------|--------------------|-----------------|--------------------|----------------|----------------|
| TR 2400 | TR 1200 | UBC250XLT | MVT 7000 | MVT 7100 | AR2700 | AR8000 |
| RRP £349 | RRP £279 | RRP £299 | | RRP £419.95 | RRP £299 | RRP £449 |
| All mode | 500kHz-1300MHz | 68-1300MHz | 200kHz-1300MHz | All mode | 500kHz-1300MHz | All mode |
| IkHz-999MHz | J | Deposit | Deposit | IkHz-1650MHz | Deposit | 500kHz-2036MHz |
| Deposit £37 | Deposit £27 | £29 | £37.95 | Deposit £41.95 | £29 | Deposit £44 |
| $12 \times £26$ | 12 × £21 | $12 \times £22.50$ | $12 \times £26$ | $12 \times £31.50$ | 12 × £22.50 | 12×£33.75 |
| ONLY | ONLY | ONLY | ONLY | ONLY | ONLY | ONLY |
| £6.00 | £4.84 | £5.19 | £6.00 | £7.27 | £5.19 | £7.78 |
| A WEEK! | A WEEK! | A WEEK! | A WEEK! | A WEEK! | A WEEK! | A WEEK! |

BASE SCANNER RECEIVERS: 0% APR

ICOM ICR7100 DC

25MHz-2000MHz RRP £1449 Deposit £153 24 × £54

ONLY £12.46 A WEEK!

NVT 8000

100kHz-1300MHz RRP £469 Deposit £46 12 × £35.25 ONLY £8.13

£8.13 A WEEK!

PRO 2035

RRP £349.95
Deposit
£37.95
12 × £26
ONLY
£6
A WEEK!

PRO 2036

RRP £349.95
Deposit
£37.95
12 × £26
ONLY
£6
A WEEK!

SHORTWAVE - WORLDWIDE - DX RECEIVERS

KENWOOD LOWE LOWE **ICOM YAESU R5000 HF250 HF150** R72DC **FRG100** 500kHz-30MHz 30kHz-30MHz 30kHz-30MHz 100kHz-30MHz 500kHz-30MHz RRP £1059.95 RRP £799 RRP £419 **RRP £895** RRP £559 Deposit £105 Deposit £79 Deposit £41 Deposit £89.50 Deposit £55 $24 \times £39.75$ $18 \times £40$ $12 \times £31.50$ $18 \times £44.75$ $18 \times f28$ ONLY£9.17 ONLY£9.23 ONLY£7.27 **ONLY£10.32** ONLY£6.46 A WEEK! A WEEK! A WEEK! A WEEK! A WEEK!

COASTAL COMMUNICATIONS

– MEETING YOUR DEMANDS!! –

19 Cambridge Road · Clacton-on-Sea · Essex CO15 3OJ

Monday – Saturday 9am – 5pm Wednesday 9am – 2pm Tel: (01255) 474292 Fax: (01255) 476524

Fig. 4: General arrangement of windings on the ferrite rod.

a miniature 'Polyvaricon' example (where do they get their names from?) available from Maplin or Cirkit, the only trouble with these is finding a knob to fit them! Keep the wires between L1 and C1 short, likewise the wires from C1 to the Veroboard. The design of the coupling coil L3 may have to be changed according to the layout of your radio, but generally the ferrite rod runs horizontally across the top of the set, end to end. The best way of introducing the amplified signals into the set is by way of a coil attached to one end of the radio, with its axis in line with that of the rod; Fig. 2

potted in epoxy resin to form a neat block. The only nondamaging way of attaching the coil assembly to your radio is Blu-tak, not very elegant but effective.

Setting-Up

Complete the wiring of the electronics, but leave L2 off the ferrite rod for now. If the f.e.t. you used came with a static protection wire around the pins, remove it now. After checking for wiring errors and short circuits, attach L3 to the end of your radio as shown in Fig 2. Tune into a weak station in the middle of the medium

functioning unit. Assuming all is well, carefully push L2 onto the end of the rod, listening to the signal all the time. If you're lucky and you've got the 'sense' of L2 right, there will be a point where the station becomes much stronger, and if you go beyond this point the booster will burst into oscillation. If none of this happens remove L2, turn it around and try again. Position L2 so that oscillation starts at about three-quarters rotation of R2, then tune to the bottom and top ends of the band to make sure the booster has enough gain to work properly at the extremes of its tuning range. If the circuit will not oscillate at one end of the band, a small adjustment of L2 towards the main winding will put matters right. Once you are satisfied that your booster is working, seal L2 in position as it should require no further movement. The size of the ferrite rod will dictate the size of box into which the booster is built. Needless to say the box must be a plastics one, or no signals will penetrate it!

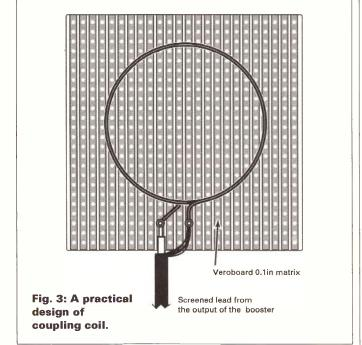
voltages for a correctly

In Use

There is a knack to using the booster, but once mastered it can make a dramatic difference to weak signal reception. For best effect, the trick is to operate the booster in its 'not quite oscillating' mode. Careful tuning and control of R2 can narrow the bandwidth to such an extent that 'sideband cutting' is possible, much reducing interference from adjacent stations. When used like this the tuning becomes extremely sharp, so be patient. Finally, if the booster has little or no effect, although all the voltages are correct and it can be made to oscillate, the fault is almost certain to be poor coupling of L3 to your radio's antenna Try different positions for L3. Happy twiddling!

Table 1

| _ | |
|------------|--------|
| Supply | 9V |
| Tr1 drain | 6V |
| Tr1 source | 0.7V |
| Tr1 gate 1 | 0V |
| Tr1 gate 2 | 0-0.8V |
| Top R2 | 0.8V |
| | |



shows how. Probably the most practical design of coil is that shown in **Fig. 3**. The coil consists of about ten turns of enamelled copper wire (30s.w.g. will do again) supported on a 40 x 40mm piece of Veroboard. The screened lead feeding this coil need not be 'proper' coaxial cable, microphone lead being perfectly good enough and more flexible. The coil can be glued to the board, or if you have the facilities it could be

wave-band and connect the battery and switch on. Set the gain control R2 to about two-thirds clockwise rotation and then tune the booster's tuning capacitor C1 until you hear the station peak up. Rotate the booster's ferrite rod for best possible reception, and then turn R2 up and down to check that the strength of the signal can be altered. If R2 does not seem to have the right effect, switch off and re-check your wiring; **Table 1** lists the

| You Will Need | | | |
|-----------------------------|------------|--------------------|---------------|
| Resistors | | | |
| Carbon Film 0.25W, 5% | | | |
| 560Ω | 1 | R4 | |
| 2.2kΩ | 1 | R3 | |
| 100kΩ | 1 | R1 | |
| Potentiometers 0.25in sha | ıft | | |
| 10kΩ lin. with switch | 1 | R2 | |
| Capacitors | | | |
| Ceramic film | | | |
| 0.1µF 50V | 3 | C2, C3, C3 | |
| Semiconductors | | | |
| Transistors | | | |
| 40673 | 1 | Tr1 | |
| Miscellaneous | | | |
| Ferrite rod; PP3 Battery; B | attery con | nector - PP3 type: | |
| Veroboard; 30s.w.g. enam | | | tics |
| box. | | | Maria Company |

Lowe HE-250 Receiver

Brand new and hot off the production line is the all new Lowe HF-250. Mike Richards is the first reviewer in the world to get his hands on this latest offering from this British receiver manufacturer.

PHONES VOLUME TONE MEMORY ATTN FILTER & MILE & DOOR

he Lowe HF-250 is the latest in a fine breed of receivers from this famous manufacturer and is bound to cause quite a stir. Over recent years Lowe's have established themselves as a champion of British design and achieved wide success through a range of well built high performance products. The HF-250 represents a change in so much that it is now in direct price competition with many of the Japanese mainstream receivers. One of the most significant changes in this model is the styling. As can be seen from the photographs, the new model boasts very sleek curving lines that should increase its appeal considerably. These improved looks have been achieved without losing the individual style for which Lowe Electronics have become famous. In addition to the obvious aesthetic changes, the HF-250 boasts a wide range of enhanced features that make it a formidable contender in this very competitive market.

Layout

One of the striking features of the new design is the sleek black anodised brushed aluminium front panel and the clarity of the panel markings. The simple use of white on black is very effective both in terms of styling and practicality. When using the HF-250 for late night DXing the clear panel markings are a great boon. The main display

illumination was also very well balanced for all lighting conditions. Besides the main display, the front panel was dominated by the main tuning knob. This knob had a wonderfully silky feel and was very free moving. The remaining operational functions were set using press buttons. These all had a very positive feel with a click to confirm operation. In addition to the main display, there was a bank of I.e.d.s used to show the mode and memory status. On the HF-250's top panel was an ingenious cut-away handle that I hope you can see from the photographs. Not only was this a good carrying handle but also provided the vent for the internal speaker. Moving on to the rear panel, there was a good selection of antenna connection options. Antennas catered for are 600Ω wire, 50Ω coaxial feeders and a whip for portable operation. Each option was selected using a three-way slide switch on the rear panel. The WA-250 whip option was particularly useful for portable operation as it includes a builtin antenna pre-amp to provide the correct high impedance match for a whip antenna. In addition to the versatile antenna connections, the HF-250 featured the now standard record and external speaker outputs. These both used 3.5mm jacks and the speaker jack included switching to disable the internal speaker. The output level from the record jack was around 350-400mV from a $5k\Omega$ source

impedance so should prove fine for most ancillary equipment such as data decoders and external d.s.p. filters. The speaker output boasted a healthy 1.6W into an 8Ω load but you could also use 4Ω speakers without any problems. Power was supplied via a standard coaxial socket also on the rear panel and the HF-250 needed a nominal 12V at 500mA. This is normally provided by the supplied 240V a.c. external power unit but could of course also be met using any other 12V d.c. source. If you wanted to use the HF-250 as part of a transmitting set-up there was a mute connection adjacent to the antenna sockets. This mute used the normal convention, i.e. ground to mute. The only remaining connection on the rear panel was 9-pin D-type connector for the remote control link to a computer. This serial port featured standard RS-232 levels, so can be connected directly to your computer's serial port without having to buy an expensive level converter.

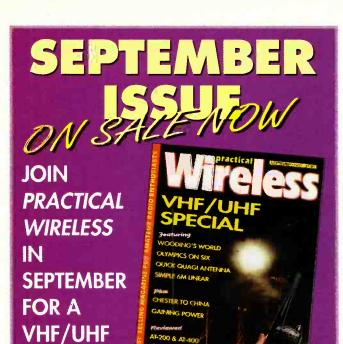
Remote Control

One of the very new features of the HF-250 is the provision of an optional full function remote control unit. The controller looks just like any other TV/hi-fi remote control, but gives access to virtually all the HF-250's features and adds a couple more. The only irritating omission was the lack of a volume adjustment. The

handset included the usual up and down buttons for frequency and mode adjustment and this was supplemented by a MHz button. This increased the frequency in 1MHz steps with a loop around at 30MHz. To help with the quick selection of a band, the MHz button included an auto repeat so you could hold the button depressed and just release when the required frequency is reached. The new features added with the remote control were mute and standby and most importantly, direct frequency entry. The mute did just that and suppressed the audio output with a toggle action. The direct frequency entry was a very welcome addition. Pressing the numbers on the keypad caused the display to build-up the required frequency. For frequencies above 3MHz the receiver switched to the entered frequency as soon as the final digit was entered. When entering lower frequencies you has to press the Enter button to let the receiver know you had finished entry. One point to note with this operation is that you could only enter frequencies in kHz despite the display indicating frequency to 100Hz. Power for the remote control unit was via two AAA cells mounted in the rear of the handset.

Smart Tuning

Lowe have put a lot of development effort into making the manual tuning feel right.



REVIEWED:

SPECIAL.

- The Alinco DJ-G5 Hand-Held Transceiver.
- Newly Licensed Donna Vincent G7TZB Reviews The ADI AT-200/400 144/430MHz Hand-helds.

FEATURES:

- Guest contributor Mike Wooding G6IQM writes on microwave operating.
- Pye Olympic Modifications.
- PW Goes 'Dutch' And Visits Radio
 Amateur Friends In Holland.

BUILD:

- A Simple 50MHz (6m) Linear.
- A Quick Quagi Antenna

REGULARS EACH MONTH -EVERYTHING OR THE RADIO AMATEUR ON THE RADIO AMATEUR NOVICE NATIER! CLUB SPOTUSHT ANTENNA WORKSHOP & BITS & BYTES - Computing in Radio ANTENNA WORKSHOP & BITS & BYTES - Computing in Radio VALVE & VINTAGE & REGULAR REPORTS ON ALL BANDLOTS MORE NEWS & FEATURES! COMPETITIONS AND LOTS MORE

MAKE SURE YOU RECEIVE PRACTICAL WIRELESS IN OCTOBER

Don't miss our Receiving Special issue, packed with projects, design ideas and techniques aimed at helping you to get the best received signal.

Build: The PW Daventry Receiver, designed by Dave Howes.

Ian Poole G3WYX looks at the aspects of receiver design.

Classic Receiver - The AR-88D Communications Receiver.

Reviewed - The IC-Z1E and IC-W31E hand-held transceivers.

Broadcast Round-Up: Peter Shore tells you where to tune to receive all your favourite broadcast stations.


ON SALE SEPTEMBER 14 - PLACE YOUR ORDER TODAY!

DON'T MISS 17!

GRUNDIG

made for you

YACHT BOY® 500



World receiver with continuous shortwave range, ROM chart and RDS.

• FM Stereo operation via headphones • Sideband mode: USB/LSB • PLL frequency synthesizer tuning; auto search of manual tuning • 40 Station Memory and Last Station Memory • Tone Control (Music/Voice) and switchable Sound Booster • Timer: With the 24 hour quartz clock 2 switch-on and switch-off times can be programmed • Timer Control of compatible cassette recorder • Dimensions: 11.3 x 18.6 x 4.1cm • Weight: 560g (excl. batteries) • Includes carry case



The result is a simple but very effective tuning algorithm that appears to cope very well with all the listening modes. The secret lies in allocating the correct tuning steps for the rotary control combined with well judged rate switching as you move the knob faster. In practice the switching was hardly noticeable, but the end result was the ability to search around the band very quickly but with a minimum 8Hz per step fine tuning to home in on the required signal. The actual frequency steps used also varied with the selected receive mode. The beauty of this implementation was that it felt so right. This great feel was further boosted by the heavy tuning knob. Its action was very smooth and free running and could easily be spun for very rapid frequency changes. Any readers who've used the classic Eddystone dials will know what I mean. A more conventional feature for fast tuning was the provision of Up and Down MHz buttons. As you would expect, these altered the displayed frequency in 1MHz steps and included a fast auto repeat and automatic loop around at 30MHz. An additional extra was the provision of a FAST button next to the main tuning dial. Holding this depressed whilst tuning caused the tuning rate to increase to 1kHz per step. Once you had found the required frequency you could operate the control lock facility to prevent inadvertent operation of the controls. This lock was particularly comprehensive and completely disabled the remote control and front panel functions.

Mode Roundabout

Selection of the required receive mode used a novel carousel technique. Whilst the selected mode was indicated with a group of six l.e.d.s to the left of the main display changing modes was done by first pressing the Mode button and then using the Up and Down buttons to highlight the required mode. This same technique was used for the remote control unit. Once the required mode has been selected, it is activated by a single press of the mode button. This may sound complicated, but I found it



quick and easy once past the initial familiarisation. If you have the optional synchronous a.m. option fitted, selection of the appropriate receive sideband is shown by illuminating the AMS I.e.d. plus either u.s.b. or I.s.b.

Versatile Filtering

One of the hall marks of the Lowe receivers has been the inclusion of a wide range of i.f. filters. The HF-250 included four i.f. filters, namely 2.2, 4, 7, and 10kHz. These filters are automatically allocated according to the mode selected as follows: a.m. = 7kHz, a.m.s. = 7kHz, a.m.s. (l.s.b./u.s.b.) = 4kHz, s.s.b./c.w = 2.2kHz. The automatic allocation will suit most occasions but the filter can be changed at any time by pressing the Filter button and cycling through the available choices. This lets you quickly adjust the filtering to give the best results. Those interested in c.w. work will find the HF-250 particularly good as it now has a user selectable 200Hz audio filter. When this mode is selected, pressing the Filter button gives the option of the standard 2.2kHz filter or the additional 200Hz audio filter. When the narrow band f.m. option is fitted the filter buttons is used to switch the squelch on or off. In this case the i.f. filtering is fixed at 12kHz.

Memory

The HF-250 features 255 userprogrammable memories in which to store all your favourite frequencies. Although there was no formalised grouping, as found in scanning receivers, there were some good memory review features that can be used to help make sure things

are kept in order. Storing frequencies in the memories was very simple - you just tune the required frequency, select a free memory using the Up/Down buttons and simultaneously press the two store buttons. The memories can be reviewed in two ways. You can either select memory mode and have the display just show the stored parameters or you can select channel mode. In this mode the receiver will tune to each stored frequency as soon as the memory is selected. There were no memory move or delete functions so management has to be by re-writing and overwriting the memory channels. As with most modern receivers. the HF250's memories retained the mode and attenuator settings as well as the frequency. The storage medium for the memory information was an electrically erasable programmable read only memory or eeprom. The great advantage of these devices is that they don't require back-up batteries and each memory will be retained for a minimum of ten years. Closely associated with the memory and general tuning options was the provision of a background tuning store. This was similar to having two v.f.o.s and could prove useful particularly when monitoring a duplex signal. Using this system you could pre- set the receiver so that it was tuned to two frequencies and then switch between the two at the touch of a button.

Computer Control

One of the ways to really make receivers like the HF-250 sing is combine their excellent r.f. performance with the sophisticated facilities offered

by computerised control. The HF-250 is well set-up for this with a full set of commands. A significant improvement over the HF-150 is full two-way communication. This means that as well as the computer being able to set modes and frequencies, it can also interrogate the receiver to check the current status. This effectively closes the control loop and opens up potential for comprehensive control. One of the important extras was the ability to read the S-meter data. This combined with the accurate setting of frequency means that you could fairly easily use computer control to build-up a display of activity within a defined band. At the time of writing the only computer control program available was Lowe's own Basic package. Whilst this provides very useful on-screen control of the receiver it only scratches the surface of what could be done. I would expect that most of the main stream computer control programs will very quickly be enhanced to cater for the HF-250 command set.

Timer Control

Just to complete the main features, the HF-250 includes a clock and a pair of programmable timers. The clock is fairly conventional and provides a read-out in hours, minutes and seconds. The two timers could be set-up with on and off times along with a preset memory number. This was a very versatile feature particularly if you want to record stations that transmit at an unsociable hour! My only criticism of this mode was the lack of panel markings showing the timer functions on the buttons. Mind you, if they had

marked the panel I probably would have complained that the panel was too cluttered!

Operating Manuals

Lowe have addressed the problem of combining help for newcomers with detailed operating instructions by providing two books - an operating manual and a listeners guide. The main operating manual sticks very much to the point and sequentially describes the receiver's functions and how best to operate them. This was supplemented by detailed, but very small circuit diagrams, and a basic circuit description. I was a little disappointed with the overall quality of the manual and would like to have seen better print and binding quality with a few more illustrations to explain some of the operations. The Lowe Listeners Guide is very well known and provides a useful introduction to all aspects of listening.

Using The HF-250

For the review I tried the HF-250 in a number of different locations with a wide variety of signal types. For the base stations tests Lused the receiver with a random wire antenna fitted with a MLB and coaxial feeder. For portable operation I used active antennas and simple wire systems. The manual tuning ergonomics were really excellent with well chosen and seamless rate changes on all bands and modes. I found that the Fast Tune button next to the tuning knob took some getting used to and was only really suitable for right-handed operators. This was not too serious a problem as the other tuning options covered most requirements. The mode selection system also took a little practice but was soon mastered. Most of these idiosyncrasies were more a feature of the individual design than real operational problems. Perhaps most important of all was the HF-250's on-air performance. This proved to be extremely good. I've found with many Lowe receivers that the disappointment from the apparent lack of buttons and gizmos is very soon

Frequency range: Reception Modes: IF frequencies: Display: **Manual Tuning**

30kHz to 30MHz continuous a.m., s.s.b., c.w., (n.b.f.m + sync a.m. with the DU250 option) 1st - 44.999 to 45MHz, 2nd 455kHz6-digit backlit l.c.d.

c.w., s.s.b. & sync a.m. a.m. f.m.

Keypad entry: 1kHz resolution Memories: 255 total - 10 years retention **Functions:** store, recall, preview and channel two A & B

Tunable frequency stores:

IF Filters:

8Hz steps/1.8kHz per rev. 50Hz steps/11kHz per rev. 125Hz steps/11kHz per rev.

2.2, 4, 7 and 10kHz s.s.b., a.m. & svnc a.m. 2.2kHz + switchable 200Hz audio peak c.w.

centred on 800Hz 12kHz

f.m. **RF Attenuator:** 20dB

Antenna Inputs: 50Ω via SO-239 socket 600Ω wire on sprung terminals

High impedance active antenna on SO-239 socket

Audio Outputs:

350mV from 5kΩ Record 1.6W into 8Ω or 2.0W into 4Ω at 5% t.h.d. Speaker Headphones 4V from 220Ω

Frequency Response:

s.s.b. 2.2kHz filter 370Hz to 2.5kHz (-6dB) 2.2kHz filter 40Hz to 1.1kH 4kHz filter 40Hz to 3.1kHz 7kHz filter 40Hz to 4.3kHz 10kHz filter 40Hz to 5.2kHz

Tone Control:

330Hz to 4.4kHz (-6dB) **High Pass** Flat 40Hz to 4.3kHz (-6dB) Low Pass 40Hz to 1.4kHz (-6dB)

Sensitivity:

10dB s:n for a.m. and s.s.b. 12dB SINAD for n.b.f.m. 60kHz-2MHz a.m. 0.7, f.m. 0.6, s.s.b. 0.3µV

a.m. 0.5, f.m. 0.6, s.s.b. 0.15µV 2-30MHz

Filter Bandwidth

2.2kHz 2.3kHz at -6dB, 3.4 at -60dB 5.9kHz at -6dB, 9.8 at -60dB 8.8kHz at -6dB, 12.9 at -60dB 4kHz 7kHz 10kHz 10.5kHz at -6dB, at -60dB

Intermodulation Effects: 2.2kHz filter

3rd Order Intercept >+4dBm at 10kHz separation >+13dBm at 50kHz separation

Frequency Stability: 10Hz/hr drift at 20°C (typical) Distortion: a.m. s.s.b.

1% t.h.d.or 0.6% with synchronous detector 0.2% t.h.d.

overshadowed by pure good performance. The HF-250 is no exception and produced top quality results in all modes. The s.s.b. quality was really very good indeed due to the use of a well designed product detector. Equally the a.m. performance provided very low distortion through the use of a full wave detector. Another example of the way in which Lowe have sought to help the listener through good design is the inclusion of an automatic noise blanker. This operates from the a.m. detector and causes a momentary blanking of the audio signal whenever high level a.m. noise peaks are detected. Whereas some of the flashier receivers would have a switch or two for this, Lowe have sought to simplify the operation by making the feature completely automatic. The r.f. performance was also very good and with no gain before the first mixer, was able to produce a 3rd order intercept point of greater than +4dBm at 10kHz signal separation. This increased to +13dBm with a 50kHz signal

separation. I was particularly pleased with the ability to select different i.f. filters. Not only could this be used to minimise interference from adjacent signals, but you could also open-up the filters for better quality audio when working on a clear band. I suppose the clumsiest part of the whole operation was the clock and timer settings as you had to refer to the manual to remember all the functions. With a small internal speaker mounted inside the top panel,

users would be well advised to use an external speaker for best quality. I tried the HF-250 through a Bose bookshelf speaker and was impressed with the results. You will note that the HF-250 features something of a rarity with a tone control on the front panel. Even this has been very carefully thought-out and gives a flat response when set at its mid point, with low and high pass characteristics respectively at each and of the control travel.

I certainly liked the HF-250 and found it a refreshing change rom many of the receivers in this price range. The HF-250 is eminently suitable for the listener who demands high performance but doesn't want the distraction of an array of switches and knobs for every function. Lowe have also managed to produce a receiver that looks good whilst still keeping that individual design flare that has become a trademark of this manufacturer. Although there were one or two niggles with the HF-250, these were all fairly minor and didn't compromise the overall result. The all important r.f. performance was excellent for all types of listening from utilities through to broadcast. The Lowe HF-250 costs £799 and is available from Lowe Electronics, Chesterfield Road, Matlock, Derbyshire. Tel: (01629) 580800. My thanks to Lowe Electronics for the loan of the review model.

MARTEN CYNCH Huge -
Gall me

to your trusture
don't were adirected by the permanently!

Call me
todor.

ICOM IC-R72E

The new IC-72E/DC is now selling better than ever, since its competitors have pushed all their prices up!

Only £89 deposit & 12 payments of £63.33, ZERO APR. Total Price £849.00



AOR AR-3030

Superbly engineered by the most innovative RF engineering company in the world - AOR, which actually stands for 'Authority on Radio". The AR-3030 is a

delight to use and is neat enough to take on holiday! £75 Deposit & 12 payments of only £52.00, ZERO APR. £699.00

Kenwood R-5000

The worlds best selling shortwave receiver. Beautifully built, stable, sensitive and always a strong investment.

£111 Deposit & 12 payments of only £79.00, ZERO APR. £1059.00

Yaesu FRG-100

Yaesu's answer to the Lowe HF-225. A good performance ShortWave receiver. Easy to use, nicely made and with the MyDEL KP-100 keypad even easier!

£73 Deposit & 12 payments of only £47.50, ZERO APR. including MyDEL Keypad. £643.00

Icom ICR-7100HF GT

Supplied to Government Establishments and real enthusiasts, the new ICR-7100HF GT covers 50KHz to 2GHz, continuous with no gaps, all mode.

£599 Deposit & 12 payments of only £82.50, ZERO APR. £1549.00

Sony ICF SW100E

Small pocket all wave all mode (incl ssb) receiver.....£219.99

Sony ICF SW7600G

All mode 22 presents, Synchronous detector receiver.....£179.99

SONY ICF SW55

All mode 125 presents, AC adapter incl. receiver.....£299.99



WATKINS-JOHNSON HF-1000 As brand new in original manufacturers'

carton with fitted Pre-selector. List £5,000....Only £3,699

ANY irritating fatiguing back ground mush, then buy a Digital Filter and say goodbye to the asprin - forever!

Timewave DSP-9+ Favourite of the RadCom team and easy to use. £239.00

Timewave DSP-59 The very

best DSP, all modes, variable

BW ++ £299.00

AERIAL SYSTE

DATONG

AD-370/270 The pair of Active Aerials were originally designed for the Royal Navy several years ago and to date, no other manufacturer has been able to offer such performance from a compact design.

If you are stuck for space and need a good high performance SHORTWAVE ANTENNA then

Datong AD-270 (internal) £59.95 AD-370 (external) £79.95 p&p £10.

MyDEL MINIMAG PROSCAN - Mini Magnetic antenna 100-1GHz. £29.95

MyDEL HELICONE - Specifically designed for AR8000/AR3000 and all the handheld/base scanners. Can be mounted indoors or outside.

Long Wire Balun - MyDEL MLWB

Manufactured especially for us, the MLWB is a special long wire balun that offers you similar performance for those advertised at a whopping

ONLY £19.95 p&p £1.00

VCI Vectronics AT-100

Active antenna and preserve, 300kHz-30MHz supplied with own whip antenna. Ideal for bedsit listening!





All that is needed to decode Weather FAX, RTTY, ASCII, FEC, (Sitor/Amtor/Navtex) and CW using your computer is a FAX 111. The new improved version has a built in database, oscilloscope

SPECIAL DEAL -OFFER EXTENDED FOR SEPTEMBER -£99.95 + p&p £3.00

SKYCOM ICR-X

Allows full control of the main ICOM receivers including ICR-7100, ICR-7000 and ICR-9000. Supplied with the interface to connect directly to

Only £44.95 incl VAT, p&p £3.00

SKYCOM SYNOP

Decodes Synoptic data from rtty signals transmitted and builds up weather maps on your own PC. Only £149.00 incl. VAT, p&p £3.00

COUNTERS/SNIFFERS



Opto Electronics

Opto 3300 The smallest neatest most sensitive counter/sniffer to come out of the USA. 1MHz-2.8GHz, Nicads/Charger+Ant incl! £139.00

FOURTH EDITION SCANNING DIRECTORY

See listings of prohibited frequence listed in order!!

£17.50

EARPHONE

MyDEL P-300 (POLICE STYLE)

As used by many government establishments throughout the world, the new MyDEL P-300 easy to wear "over the ear" earniece is available now, including FREE P&P. (State which scanner the P-300 is for

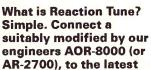
when ordering)

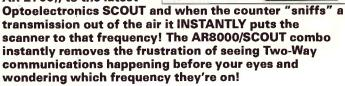
ONLY £9.95 p&p FREE!



m writing this in the sweltering summer heat. It seems that everybody wants a NEW SCANNER to listen in on the action whilst lying on the beach or sipping Pina Coladas in the garden. The AR-8000 plus Scout has taken off very well. No more searching for frequencies - the Scout AR-8000 combo does it for you!

SCANNER





The SCOUT will also allow you to capture up to 400 frequencies and 255 hits per frequency. The SCOUT's Memory Tune captures frequencies, will then log into memory and tune your AR-8000 at a later time. In addition, the SCOUT frequencies can be downloaded to a PC with the Scout Utility Disk for reference and building your own database.

The SCOUT will also REACTION TUNE the ICR7100, ICR9000, ICR7000, AR2700 & PRO2005/6.

This months package deals - ALL AT ZERO APR Package 1 New AR-8000 Scanner + Scout + Interface =

Deposit £93.95 and 12 payments of only £65.00

Package 2 New AR-2700 Scanner + Scout + Interface =


Deposit £72.95 and 12 payments of only £54.25

Package 3 Your existing AR8000 + New Scout + I/F = £424.95

Deposit £44.95 and 12 payments of only £31.66

Package 4 A new Scout complete with Nicads Charger & Antenna £399.95

Deposit £39.95 and 12 payments of only £30.00



AOR AR-8000

After six months, the AR-8000 now outsells every other scanner at MARTIN LYNCH. Add the new "SCOUT" and you have an unbeatable package!

£49 deposit and 12 payments of only £33.33, ZERO APR. £449.00

Yupiteru MVT-7100

It has won every award available for scanner design. The "Yoo-pit-eh-roo" is the scanner for you! Nicads+Charger

£39 deposit and 12 payments of only £27.50, ZERO APR. £369.00

AOR AR-3000A Plus FREE Accessories!

We are offering the most popular base scanner on free finance. Add to it the SDU5000 and you have full panoramic display of the frequency spectrum in front of your very eyes!

Package 1. A new AR3000A + SDU5000 + Modification = £1837.00 £337 deposit and 12 payments of only £125.00, ZERO APR. PLUS FREE MYDEL HELICONE ANTENNA & SCANNING **DIRECTORY!**

Package 2. A new AR3000A complete with PSU, antenna = £999.00. £99 deposit and 12 payments of only £75.00, ZERO

AOR AR-2700

This compact handie scanner has taken over from the old MVT-7000 in our eyes. The only scanner to employ digital voice recording as an option!

£35 deposit and 12 payments of only £22.00, ZERO APR. (£299.00)or with VOICE RECORDING MODULE, £35 deposit, 12 * £25.75. (£344.00)

Yupiteru VT-125mk11

The only dedicated civil Airband scanner worth considering. See our super LOW price and offered with FREE set of spare NiCads! RRP: £229.95, our price held at £189.95 + free extra NiCad set!

Yupiteru VT-225

The very best for air shows and monitoring the civil and military air traffic. Still available at the old price and in INTEREST FREE!

£29 deposit and 12 payments of only £20.00, ZERO APR. (£269)

Bearcat 220XLT

The best selling "under £200" scanner, the 220XLT is easy to use has 200 memory channels, 66-956MHz (a few gaps), clear display. £199.00 including accessories and FREE CARRIAGE.

Yupiteru MVT-7000

If you like the MVT-7100 but don't want SSB VES...I WOULD RATHER BUY FROM MARTIN LYNCH! facility, the MVT 7000 is the one to choose.

IF YOU DON'T WANT TO TAKE ADVANTAGE OF MY FREE FINANCE AND WOULD RATHER PAY CASH, CHEQUE, CREDIT CARD OR TRADE-IN, THEN CALL 0181 - 566

1120 TODAY FOR EXPERT ADVICE. i promise you the best overall deal in the U.K. Get ringing, or

you'll miss the bargains!

*Please NOTE prices & monthly payments are based on 17.5% VAT & no more price increases!

E&OE, £10 p&p on all major items.

Martin Lynch is a licensed credit broker. Full written details are available on request,









TEL: 0181 - 566 1120 FAX: 0181 - 566 1207 **AFTER HOURS: 0973 339 339** B.B.S.: 0181 - 566 0000

OPENING HOURS **MON-SAT** 9.30 - 6.00 Late night Thursday by appointment

5 YEAR UK WARRANTY FOR AMATEUR RADIO AVAILABLE



Scouting Around

OPIDELECTRONICS SCOUT

f you have ever attended an air display or special event with a scanner you will know that it can be very frustrating to see radio communications taking place all around you whilst being unable to find the frequencies in use.

There are several ways of improving this situation including using the automatic search and store function on your scanner - if it has one. However, this does take some time and you need to make a fairly educated guess at the range of frequencies in use to improve your chances of detecting what may be very brief transmissions. A slightly better method is to use more sophisticated equipment such as a spectrum analyser or frequency counter.

A spectrum analyser allows you to see a large portion of the radio spectrum on a screen and each time a transmission is made a vertical line appears on the display indicating the frequency and received signal strength. This does allow you to detect quite weak and very short duration transmissions but the equipment is very expensive, quite large and you have to keep your eyes glued to the screen. Not very practical if you want to walk around.

The second option is to use a frequency counter. This can work quite well providing you understand the limitations of such a device. A normal frequency counter is designed as a piece of test equipment for the purpose of accurately measuring radio frequencies, If you attach an antenna to it and the counter is sensitive enough, you should be able to measure the frequency of any transmitter within a limited distance from the counter. The problem is that a normal counter will continue to give a random display even if no signals are present. You have to be able to see someone using a transmitter before you can look at the display to see if it is showing a steady value.

I modified a hand-held counter a few years ago so that it would only update the display if a signal was present, the last reading being frozen once the signal ceased. In order to tell when a signal was presenti also added a small audio bleeper to alert me when the display was being undated. This worked

very well and I was able to find lots of frequencies very quickly just by keeping the counter in my pocket and walking close to people if they were using a transmitter; as I could then leave reading the display until later. The only problem with this arrangement was that the battery would only last for a few hours and that the counter had an I.e.d. display, which I was unable to read in bright sunlight. The next improvement was a counter -with an I.c.d. display and built-in memory. This was a lot more sensitive but I missed the facility of an audio bleep when a signal was present, and although it had a built-in computer interface I still needed to manually programme the displayed frequencies into my scanner.

Had To Try One

So when I heard about the Optoelectronics 'Scout' frequency recorder, which had an I.c.d. display, digital filtering and capture, 400 memories, computer port and radio interface, audio bleeper and 'Vibrate' mode - I knew I must try one!

When the unit first arrived I was surprised at just how small it was - measuring only 65x30x95mm (without the belt clip) it is about the size of a cigarette packet, making it very easy to carry around. The front panel has a 20x50mm I.c.d. display providing a function, frequency and signal strength

indication, a red 'gate' I.e.d., three small slide switches for power, filter and capture functions and a square pushbutton to select the 'gate' time. The top panel has a d.c. power socket, red

I.e.d. charge indicator, BNC antenna connector and a 2.5mm audio jack which is used as the computer port. Also supplied was a small mains charger, antenna, PC software disk and instruction book.

The next question was - how can such a small unit having so many functions be operated with only four controls? On switching the unit on I was greeted with a loud Morse greeting spelling out the word 'SCOUT' and the display showing initially all the segments displayed followed by the software version 3.1 and the computer interface selected, in this case AR8000. By playing with various switch combinations I found I could select different options but, I must admit that I had to refer to the manual before I could make much sense of what I had actually achieved.

A Good Command of Things

The commands are easy once you know what you are doing. This depends on the switch positions when the power is initially switched on. In its normal state the unit just acts as a frequency counter. Different gate times can be selected by momentarily pressing the square pushbutton on the front panel. This toggles the unit through four different gate times of 800µs, 8ms, 80ms and 800ms giving display resolutions of 10kHz, 1kHz, 100Hz and 10Hz

respectively.

Operating the filter switch causes a digital filter to be selected which prevents the unit constantly displaying a random count. This is very useful if you wish to use a fast gate time but don't wish to see the last digits of the display constantly flickering.

With the filter selected, operating the capture switch changes the operation from that of a normal frequency counter to what Optoelectronics call a frequency recorder. In this mode the unit will detect and store any signals strong enough to overcome the background level of radio signals. The unit can record up to 400 different frequencies and in addition log up to 255 occurrences of a particular frequency. A clever software filter prevents any signals within 10kHz of previously measured frequencies from being stored. This very effectively overcomes the problem of memories filling with adjacent frequencies when the count is not absolutely stable. Frequency resolution is fixed at 1kHz in the capture mode and it takes under a second to effectively lock onto a signal and perform the necessary digital filtering.

Switching the filter function off with the capture switch still on permits you to toggle through all the frequencies stored in memory by pressing the gate push button. This displays the memory number and measured frequency with the number of 'hits' appearing alternately on the I.c.d. screen.

Clearing all the memory contents is achieved by switching the unit off, unless you press and hold down the gate button for longer than a second. This puts the unit into a 'sleep' mode which dramatically reduces the battery drain and additionally permits you to switch the unit off without erasing the memory contents - although I must admit that I sometimes forgot to do this before flicking the power switch. The internal NiCad batteries gave over six

hours continuous use with the 'sleep' mode automatically operating when the batteries go flat - so you don't lose the memory contents. In addition the built-in charge circuit permits a full recharge within one hour from a suitable 12V supply.

Powering the unit with the filter selected initiates the auto back-light function. In this mode the back-light illuminates and stays lit for ten seconds if a signal is detected. If the capture switch is on when the power is switched on an audio 'bleep' is activated when a signal is detected. One 'bleep' for a known signal, two 'bleeps' for a new one. Flicking the capture switch during power up selects either AOR AR8000 or Icom CI-V signalling protocols via the computer port - but more of this later.

A final mode is selected by pressing the push button during power up enabling the 'Vibrate' function. Instead of the 'bleeper' sounding when a signal is detected a 'Vibrator' rattles the case, so if the unit is being operated in a jacket pocket the user is silently alerted to the fact that a signal has been detected. The only outward sign of anything unusual being the smile on the operators face! I found it most amusing to watch the unit move across a table each time a local paging transmitter operated.

By this stage you are probably wondering how well it works in practice and what sort of measurement distances can be obtained. Connecting a small multi-band scanner antenna to the BNC socket immediately produced a reading with the capture mode selected and during the next few minutes several different transmissions were recorded. I was most impressed by this and connected up a signal generator to check the level of signal required to produce a stable reading on the display. This turned out to be very good over the range 50-500MHz with a level of 1mV producing a reading. Maximum sensitivity was at around 200MHz with the response dropping slightly below 20MHz and above 900MHz, although readings could still be easily obtained outside these limits.

The actual distance from which transmissions can be

Alan Gardner, ever interested in anything to make his scanning exploits easier, tests the reaction tuning capabilities of the new Optoelectronics Scout 400.

detected is very dependent on the transmitter power, antenna, location and background signal level. It is actually determined by a very clever algorithim, which looks for the strongest signal which is at least 10-20dB above the general noise floor. However, as a guide with a $\lambda/4$ wave antenna connected to the Scout, a 1W v.h.f. hand-held transmitter could be detected at 30m, a 1W u.h.f. hand-held transmitter could be detected at 20m and a 25W v.h.f. base station detected at 0.5Km. With a \(\lambda/4\) wave v.h.f. airband antenna connected several signals from aircraft on the local airport approach frequency were measured. With a v.h.f. low band antenna connected to the Scout very good ranges were achieved. I believe this was partially due to the fact that signals at lower frequencies generate a higher voltage at the output of a resonant antenna by virtue of the element capture area. In fact Packet Data transmissions from AA patrol vehicles operating at around 72MHz were being recorded almost constantly.

Variety of Conditions

During the review period I was able to try the unit out under a variety of conditions. One of the most interesting tests was to visit a local p.m.r. radio site. The site has eight masts within a radius of 0.5km and has various services operating from it including a Band II f.m. broadcast transmitter, v.h.f. paging services, v.h.f. and u.h.f. links and other general p.m.r. services. I thought that if the Scout could make sense of that lot it would be a miracle - well it almost managed it!

The main problem was the 1kW f.m. broadcast station which operated continuously and produced a much higher signal level than any of the other services on the site. Fortunately I had remembered to take a home-made Band II notch filter with me and inserting this in line with the antenna made a vast

difference. I found that I was able to walk around the site with the telescopic antenna collapsed and by watching the I.c.d. signal bargraph display I was able to null out some of the stronger signals which I had already captured and so I was then able to detect some of the less obvious transmissions.

Once I returned home the next test was to try out the computer interface. I used this with the supplied software and a home built level converter to download the contents of the Scout to a PC text file. I was then able to import the data into a database and compare the measurements against previous loggings I had made. This made the identification of unknown transmissions very easy and helped to confirm the source of some of the known ones.

Another interesting aspect is the ability to tune a receiver to the frequency being captured by the Scout. I was able to try this with both an Icom IC-R7000 and an AOR AR8000 hand-held and it worked very well, with the radio usually locking to a signal in less than a second. The Icom does not have the automatic mode selection which is available on the AR8000 so some button pressing is necessary at times to switch between a.m. and f.m. With the AR8000 some manual changes were still required because of the mixture of modes in the lower v.h.f. bands, however most of the time the automatic selection made monitoring a pleasure. Enabling the band scope function whilst in using the Scout to tune the AR8000 was most interesting as you are almost immediately able to determine if the receiver is exactly tuned to the incoming signal.

As a final test I decided to try the Scout/AR8000 combination on a car journey to London as I thought this would provide plenty of opportunities to capture different transmissions. I used an external antenna on the car to feed the Scout and just the

antenna supplied with the AR8000 attached to the receiver. I assumed that this would give the strongest signal to the Scout and that the AR8000 would be sensitive enough to receive signals with the antenna inside the car.

The first thing I noticed during the journey was the large number of times the Scout captured paging transmissions. This became very annoying as the receiver remained tuned to the paging frequency until the next signal was detected. Turning the squelch control up, switching in the attenuator and placing the receiver in the passenger footwell helped to reduce the reception range so that it was comparable to the detection range of the Scout. This made monitoring much more comfortable and I could safely assume that if I could hear a transmission I was reasonably close to its source. The second problem was that for the majority of the time the signals heard were those from mobile stations, this meant that it was often necessary to look up the frequency offsets in order to determine what frequency the base station was likely to be operating on and hence the user. If the use of Scout / receiver combinations proves to be popular perhaps AOR will consider incorporating an automatic duplex tuning option in to the next generation of receivers - or even better have a built-in 'frequency recorder' mode of operation.

Time to Smile

I had a great deal of fun using the Scout - so much so that I have now bought one! Providing you are aware of the limitations of using a frequency counter to try and capture transmissions off-air you should not be disappointed. I can't wait to try mine out at various shows during the summer months. So if you see a spectator suddenly start smiling for no apparent reason - It's probably me with the 'Vibrate' mode selected.

Thanks to Waters and Stanton Electronics, 22 Main Road, Hockley, Essex SS5 4QS, Tel: (01702) 206835, Fax: (01702) 204965, for the loan of the Scout and the modified AR8000.

SUBS CLUE

This month an extremely good offer on **the** reference guide to utility FAX stations. If you don't mind being a year out of date then you can save a small fortune on the Kingenfuss *GUIDE TO FAX STATIONS Fourteenth Edition*.

Here's what our resident Decode expert Mike Richards has to say about this essential volume. "Like many of the other publications in the Klingenfuss range, this is a well established favourite. The book comprises 400 pages of specialist information for the FAX monitor. The frequency list of FAX stations is supplemented by full transmission schedules for every station. This book also contains a very large selection of sample FAX charts from all around the world. Not only do these charts cover original clean images but there are plenty of off-air examples. These are very useful in the identification of the various chart types. The charts also give a good idea of the quality of reception you can expect under different operating conditions. If you've often wondered what those odd codes included in FAX chart titles mean, this book has the answer. The schedules section includes a full breakdown of the chart identification system. There's also a section devoted to the various weather satellite systems."

Very Special Price for limited stocks - hurry or you'll be disappointed. £6.00 (the new 15th edition is £20.00)

Klingenfuss

GUIDE TO FAX RADIO STATIONS

Fourteenth Edition



SUBS CLUB PRICE ONLY £6.00

P&P £1.00 (UK),

£1.75 (overseas surface)

Please use the form on page 83 of this issue to order this item and don't forget to write your subscription number on the order.



SHORT WAVE COMMUNICATIONS By Peter Rouse GU1DKD

The 'SSB Utility Listening' column is a product of the fertile mind of the late Peter Rouse.

Peter had the knack of being able to write books and articles in such a way as to make them very readable and understandable. Short Wave Communications is such a book.

With the help of this book you should easily learn how to get the best out of your h.f. receiver. Complicated technological explanations have been purposely avoided and everything has been explained in layman's terms. Just enough information to let you listen in to what you want to hear and understand what you are listening to is provided.

Chapters cover such topics as in introduction to radio communications, operating your radio, antennas, international band plans, marine bands, civil aviation, military operations, amateur and Citizens Band radio, international callsigns, receivers past and present, accessories and supplies of equipment.

Postage and packing on the above £1.00 UK for one book £2.00 for two or more, £1.75 overseas for one £3.50 for two or more.

To order, use the form on page 83 of this issue, send it via the internet to bookstore@pwpub.demon.co.uk or call Michael on our Credit Card Hotline on (01202) 659930.

HALF PRICE RECOMMENDED FOR YOUR BOOKCASE

THIS BOOK IS HIGHLY

LOWE ELECTRONICS



For the beginner who wants to try out the fascination of short wave listening;

For the experienced short wave enthusiast who needs a Go-Anywhere portable;

For anyone who just wants to keep in touch, the SRX-50 is an amazing receiver.

Just look at the features:-

- Quartz controlled PLL synthesised for accuracy.
- Clear digital LCD frequency readout.
- Coverage of :-Long wave (153-281kHz AM), Medium wave (531-1602kHz AM), Short wave (5.9-15.5MHz AM) and even stereo FM broadcast (87.5-108MHz).

- Direct preset, manual or AUTO scan tuning.
- Supplied with stereo earphones.
- 20 memories (5 on each band) for storage and recall of favourite frequencies.
- 24 hour digital clock with alarm and timer function.

The Constant Companion

Now you have your SRX-50 the perfect accessory has to be the "Passport to World Band Radio".

Almost 400 pages of the latest information on short wave stations will help you to find the sevice you need in an instant. All listed by frequency, language, time of day; the "Passport" is your constant guide.

SPECIAL OFFER 1995 EDITION £10.00 POST FREE

RETAILED IN THE UK BY LOWE ELECTRONICS LIMITED

Chesterfield Road, Matlock, Derbyshire DE4 5LE Tel: (01629) 580800 Fax: (01629) 580020

BULITER ALLS AT

The Radiocommunic ations Agency operates the UK's monitoring input to the International Monitoring System of the ITU at Baldock Radio Station. Dick Ganderton and Kevin Nice recently visited the station and were both taken with the 'waterfall' charts.

aldock Radio Station is located in an electrically quiet location around 60km north of London.

Operated 24 hours a day throughout the year, the station specialises in offering assistance to those suffering from interference as well as monitoring segments of the radio spectrum. There is also the International Satellite Monitoring Station located adjacent to the Radio Station.

Waterfall Plots

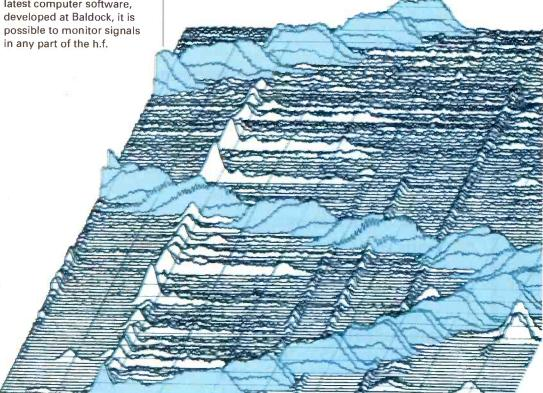
To help seek out interference problems, Baldock can monitor, automatically, any portion of the radio spectrum up to 30MHz. Using the latest computer software, developed at Baldock, it is possible to monitor signals in any part of the h.f.

spectrum and to plot these out in a striking format.

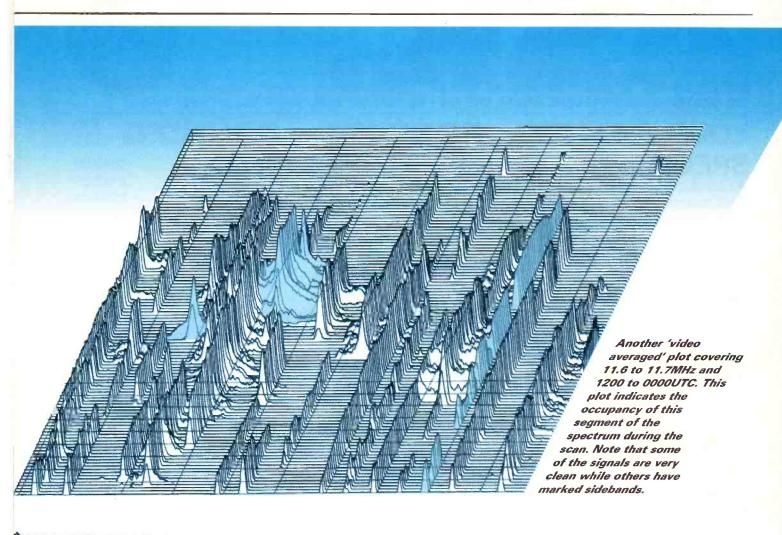
Known as 'waterfall' plots the technique involves sweeping the desired segment with a computer controlled spectrum analyser. The resultant plot forms the first line of the 'waterfall'. At pre-determined time intervals the sweep is repeated with the new plot drawn behind the first one, but displaced to the right. This is continued throughout the total period allocated to the survey, producing the striking 'waterfall' charts, samples of which are reproduced here. The computer program works out how to displace the

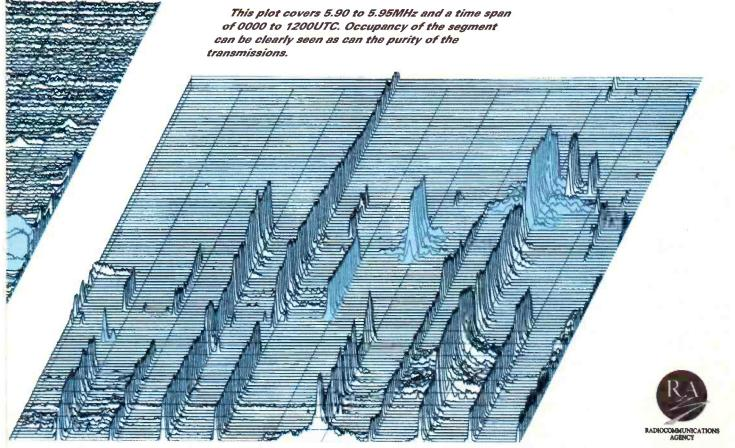
sweeps and hide the appropriate bits behind the previous sweeps to give the 3-D 'waterfall' effect.

The signals can be displayed in two different ways. The 'max hold' mode shows all signals occuring during the scan and this emphasises short-term events. The other mode is 'video averaged' - used to show long-term signals and is particularly useful in showing the carrier on a.m. signals.



This very striking plot shows a transmitter drifting across the portion of the spectrum being monitored. This information can be used by the Radiocommunications Authority to identify rogue stations and get something done about them. This is a 'video averaged' plot. The drifting signal has been coloured by SWM to make it stand out better. The time scale of the complete plot is six hours, while the frequency span is 2.18 to 2.19MHz.







/250 TOTTENHAM COURT ROAD, LONDON, WIP 9AD • Tel: 0171-637 0353/0590 • Fax: 0171-637 2690

YOUR SONY **SPECIALIST**

All products covered by a total manufacturers guarantee

| NEW | ~== | 00 | B 11 3/ |
|-------|-----|----|---------|
| N P W | | - | W W |

| IPS-760 4.5in screen, 8 channel GPS receiver |
|--|
| RRP £749ASK price £640.00 |
| CRF-V21 satellite weather fax & HF receiver with |
| printout. Last few remaining |
| RRP £2099ASK price £1500 |
| ICF-SW77150-29995kHz, usb/lsb cw, 160 mem- |
| ories & labelling facility, 5 event timer, world timer |
| RRP £399.95ASK price £349.95 |
| ICF-SW55 RRP £299.95ASK price £249.95 |
| ICF-SW100E RRP £219.95ASK price £175.00 |
| ICF-SW100S KIT inc active antenna |
| RRP £299.95ASK price £235.95 |
| ICF-SW1E RRP £159.95ASK price £129.95 |
| ICF-SW1S KIT incl active antenna |
| RRP £229.95ASK price £179.95 |
| ICF-SW7600G RRP £189.95 ASK price £159.95 |
| ICF-PRO80 150kHz-223MHz |
| RRP £349.95ASK price £299.95 |
| ICF-PRO70 150kHz-29995kHz full HF coverage |
| BBP £249 95 ASK price £179.95 |

RRP £74.95ASK price £59.95 Panasonic

ICF-SW30 RRP £149.95.....ASK price £120.00

RF-B65D

AN1 Active SW antenna

digital SW receiver & ssb £165.00

ROBERTS

| RC-818 | £184.95 |
|--------|---------|
| R-817 | £159.95 |
| R-808 | £94.95 |
| R-617 | £120.95 |
| R-621 | £59.95 |
| R-101 | £49.95 |
| | |

AS ADVERTISED IN SW MAGAZINE

GRUNDIG

| Satelit-700 | £349.00 |
|----------------|---------|
| Yachtboy-500 | |
| Yachtboy-400 | |
| Yachtboy-230 | |
| Yachtboy-222 | |
| Yachtboy-206 | |
| Yachtboy-205 | |
| Concertboy-230 | £35.95 |

MAIL ORDERS WELCOME ON THE ABOVE PHONE NUMBERS. FAST-EFFICIENT-CONVENIENT TO YOUR DOOR STEP!!

We also have in stock a range of Frequency Scanning Guides

| UK Scanning Directory 4th Edition | £17.50 |
|--|--------|
| The VHF/UHF Scanning Guide | £12.95 |
| Monitoring the World Above 30MHz | £19.95 |
| Shortwave International Frequency H/Book | £14.95 |

| SW Red | eivers |
|-------------------|---------|
| / X HF-150 | £355.00 |
| HF-150 KEY PAD | £39.95 |
| PR-150 | £205.00 |
| IF-150 interface | £39.95 |

How to INTERPRET FACSIMILE WEATHER MAPS & CHARTS £8.95

WEATHER REPORTS FROM **RADIO** SOURCES £6.00

HANDHELD & BASE SCANNERS

YUPITERU

| MVT-125II air band | £169.95 |
|-----------------------------------|---------|
| MVT-150 FM marine | £169.95 |
| VT-225 civil & military airband | £220.00 |
| MVT-7000 100kHz-1300MHz (no gaps) | £255.00 |
| MVT-7100 500kHz-1650MHz | £315.00 |
| MVT-8000 home base 8MHz-1300MHz | £335.00 |

AOR

| AR-1500EX 500kHz-1300MHz | £290.00 |
|---------------------------------|---------|
| AR-2700 500kHz-1300MHz | £260.00 |
| AR-2000 500kHz-1300MHz | £245.00 |
| AR-8000 100kHz-1950MHz no gaps | £379.00 |
| AR-3000A 100kHz-2038MHz | |
| home base | £840.00 |
| AR-3030 30kHz-30MHz home base . | £615.00 |

TAX FREE FOR EXPORT. MAIL ORDER IMMEDIATE DESPATCH. GOVERNMENT & LOCAL AUTHORITY **ORDERS WELCOME**

YAESU

| FRG-100 | |
|--------------|---------|
| 50Hz-30MHz | £509.95 |
| FRG-9600 | |
| 60MHz-905MHz | £525.00 |

ALINCO

| D0-V1D | |
|----------------|-------------|
| 200KHz-1300MHz | £295.00 |

| ICH-I | |
|----------------------------------|----------|
| 100KHz-1300MHz | £380.00 |
| (The smallest hand held scanner) | |
| ICR-7100 homebase | £1279.00 |
| | |

All products are subject to a posting & packaging charge

PLEASE MAKE ALL CHEQUES PAYABLE TO: ASK ELECTRONICS AT 248-250 TOTTENHAM COURT ROAD, LONDON W1P 9AD

For the best prices give us a call on: 0171-637 035

Reflections

Prior to the advent of the R1155 communications receiver, bombers of the Royal Air Force were fitted with the R1082. Such sets, now about 53 years old, are not often seen. However, thanks to **Robert Willington G7PUM** (Tunbridge Wells) I can show you one and, what's more, it's sitting in its own dedicated transit case, **Fig. 1**.

The 1082 set uses a pair of plugin tuning coils for each given range. These are coloured green and red and are inserted, as required, by the wireless operator in the appropriate sockets. Green at top centre Fig. 1 and red at the bottom. There are 28 coils, 14 of each colour, and those not in use are kept in a specially designed carrying case, Fig. 2. Incidently, the bright emitter valve of the 1920s seen in the lid is part of Robert's vintage wireless collection.

The majority of the RAF's wartime sets and accessories were packed in these robust wooden cases. Note the metal reinforcing on the corners, the strong carrying handle and the stencilled contents label on the side, Fig. 2. The centre right of Fig. 1 shows the A 'crown' M (Air Ministry) logo inside the lid of the equipment case. This logo, sometimes called 'Arthur Mitchell' can also be seen on many valves and components along with a 10A/ or 10E/ RAF reference number.

Muirhead Dials

I cannot tell you much about the R1082 because many years have gone by since I have taken one to bits. However, the on/off switch is at the upper left immediately above the 4-pin power input socket, Fig. 1, and the main tuning controls are the two Muirhead slow-motion dials on the right-hand side of the panel. Some versions of these dials have an illuminated cursor fitted above the outer scale that holds a festoon type bulb. The front cover, secured by a central screw, has been removed in Fig. 3 to give you a closer view of its gearing. Muirhead dial mechanisms were also used by the RAF on their RF26 and RF27 tuning units and the R1224A receiver. The one shown in Fig. 3 is on the front panel of the battery operated R1224A communications receiver built in the mid-1930s.

Observations

As usual my thanks are due to the people mentioned here for placing their observations on record for us all to see

Solar

During his daily solar observations, **Ron Livesey** (Edinburgh), using a 2.5in refractor telescope with a 4.0in projection screen, located one active area on the sun's disc on May 8-12 and 15 and two on days 13, 14, 18 and 19.

From his observatory in Selsey **Patrick Moore** kindly sent a drawing, **Fig. 4**, of the sunspot group that appeared on his projection screen during his morning solar observation on May 14. Patrick also reported 'no spots' from the 25th to 30th inclusive.

Aurora

Ron Livesey, the auroral co-ordinator for the British Astronomical Association received reports of aurora described as 'glow or patch' for the overnight periods on May 4/5 and 5/6, 'homogeneous arc' on 15/16 and 23/24 and 'ray bundles', 'active pulsating' and 'corona structures' on 2/3, from observers in Fair Isle, Scotland and The Shetland Isles.

Magnetic

The magnetometers used by Karl Lewis (Saltash), Ron Livesey, David Pettitt (Carlisle), Tom Rackham (Goostrey) and Tony Rickwood (Gillingham), between them, recorded strong disturbances to the earth's magnetic field on May 2, 3, 5, 16, 30 and 31 and lesser events on days 4, 6, 7, 8, 17, 23, 24 and 25.

Sporadic-E

On eight days between May 20 and 31 inclusive, David Glenday (Argyll) logged pictures in Band I (48-68MHz) because of disturbances in the E region of the earth's ionosphere. He received pictures from Norway (NRK) on Chs. E2 (48.25MHz) and E4 (62.25MHz) on the 20th, France on Ch. L2 (49.25MHz) and Spain (TVE1) on Chs. E2, E3 (55.25MHz) and E4 on the 21st, Czechoslovakia on Ch. R1 (49.75MHz) and Spain on the 22nd, Norway, Spain and Sweden (SVT1) on the 23rd, Switzerland (DRS) with a lozenge-shaped on-screen logo on Ch. E2 and possibly Italy (RAI-UNO) on Ch. Ia (53.75MHz) on the 27th, France and Spain on the 30th and Spain on the 31st.

In Basingstoke, **John Woodcock** identified pictures in Band I from Croatia and Italy on the 12th, Portugal on the 18th and Spain on days 11, 13, 16 and 17. On each of these days John also saw many pictures in Band I




Fig. 1.



Fig. 2.




Fig. 3.

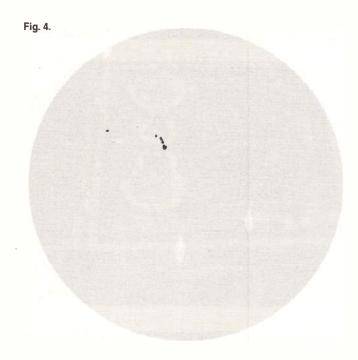
from unidentifiable sources. During the event on the 12th he heard a German amateur in Berlin on his recently constructed 56MHz converter.

Band II

At midday on June 2, **Howard Smith** (Merseyside) was on the Isle of Wight and heard three Arabic stations and a lot of Spanish stations while tuning through Band II (87-107MHz). Later, while returning to Yarmouth and the

ferry, he found that "the band was full of Italian stations, such as Radio Milan and many commercials. Then I received a loud signal from Radio Zagreb".

"Lots of DX this month with a couple of large Sporadic-E disturbances," wrote **Arthur Grainger** from Carstairs Junction. As expected all the bigger stations that he normally hears were much stronger and, in addition to logging such stations, in Band II, as Horizon Radio (103.3MHz) from Milton



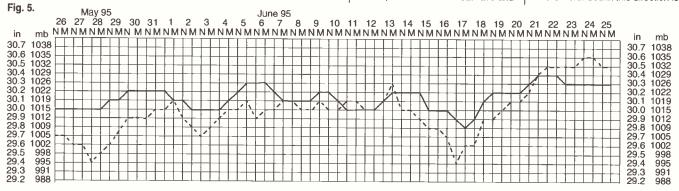
Keynes, Radio Leeds (103.9MHz), Radio Humberside (95.9MHz), Radio Northampton (103.6MHz) and Wear FM (103.4) from Sunderland, he received many transmissions from abroad. Among those he identified, by their RDS and Radiotext idents, was Croatia (HRT-HR1 & HRT-HR2 on 96.1 & 105.2MHz respectively), France (Inter & Musique on 97.1 & 105.5MHz respectively) and, like Howard Smith, a good number from Italy. Arthur also heard a relay of N.P.R., from Washington DC, on 107.0MHz but he is not sure where this signal came from. He told me that there were dozens of signals coming through but many were not strong enough for an RDS identity. Typical Sporadic-E Arthur.


The Troposphere

"June has been a peculiar month for the weather. At the beginning it was cold and wet with little sign of summer approaching", wrote Arthur Grainger at the end of the month. He added, "now there is a heatwave and three months. Six inches less than the total for the same three months of 1994

The daily variations in atmospheric pressure from May 26 to June 25, Fig. 5, were taken at noon and midnight from Arthur Grainger's barometer in Scotland (dotted trace) and from my own barograph (solid trace) down here is Sussex.

When George Garden (Edinburgh) noted a high pressure area over Europe on May 30, he drove his pickup-truck, equipped with a multistandard Grundig TV receiver and a u.h.f. beam antenna, Fig. 6, to Cairn O' Mounth for a spot of TVDXing. Around 1903 he received pictures, in colour, from Denmark's TV2 on Ch.35. He returned to the site early in the evening of the 31st and caught a French film from Denmark (TV2) and a games show from Holland (NED. 2), on Chs.30 and 47 respectively. At 1851 George watched an international news bulletin on TV2 and said that the colour was the strongest of all stations reported. "The view out to the North Sea in this direction is





from what I see on the weather forecasts, Scotland and the Western half of Britain are getting the best of it". Also at the end of June, John Scott GM7UIK (Glasgow) remarked, "as I sit here and tap out this letter, we have glorious weather and my handy fan is cooling the 144MHz band set when I am using it and also me". You have the priority right John, hi!

In June I measured just 0.82in of rain compared to 1.18in for the same period last year. There was some rain on days 3, 4, 11 and 17 but the rest of the month was mainly warm and dry with daytime temperatures above 70°F from the 20th to 25th, well above 80°F from the 26th to 29th and reaching 92°F on the 30th. It's not surprising that the South is very dry with only 2.23in of rain in the past

unobstructed and conditions were very hazy", said George.

While in Dorset during the last week of May, Howard Smith logged Europe 1, France Culture, France Info, France Inter, France Musique, Radio France Normandie and RTL2 in Band II, all at a distance of about 130km. To Howard's surprise he heard a very strong signal from Radio Frequence Nord on 94.7MHz, over 480km away, near the Belgian Border.

SSTV

In June, John Scott found the h.f. bands busy at times around 14.230MHz with the familiar sound of slow-scan television picture pulses. Between May 28 and June 26, John copied a variety of captions from stations in France, Fig. 7, Holland, Hungary, Fig. 8, Italy, Russia, Sicily and Spain and exchanged pictures with local GM stations around 144.5MHz. John tells me that GM0NAF, using a Spectrum computer and G1FTU software, had contacts with stations in Fngland and Morocco and that GMOVRP had one of his first slow-scan contacts with KH6AT in Hawaii. For the benefit of those readers unfamiliar with SSTV techniques, the dotted traces across the top of the 'CQ' line and the HA call-sign in Fig. 8 were caused by some form of electrical interference on top of an otherwise very good signal.




Fig. 7.




Fig. 8.

200 Channel Portable Scanner

68-88MHz 118-174MHz 380-512MHz 806-960MHz



200 Channel Scanner with continuous 25MHz to 1.3GHz Coverage



PRO-25

100 Channel Portable Scanner 68-88MHz 108-174MHz 406-512MHz 806-956MHz



£219.00

£299.00

£179.95

RY WORTH £17.50 WITH THESE THREE RADIOS

Yupiteru MVT 7100 SPECIFICATIONS

New Carry Case for

PRO-39 COM 202 £14.99 +£1 p&p

COM 204

COM 203

PRO-44

PRO-43

- FM/WFM/AM/LSB/USB
- 530kHz 1650 MHz
- 1000 memory channels
- 500 search pass frequencies
- 10 search bands

inc. NiCads

and charger

- 30 channels per sec, scan speed
- 12v d.c. or 4 x AA power supply
- Back lit l.c.d. & buttons

RING FOR SPECIAL PRICE



- 40 Memory channels
- Signal meter & carrying case
- 1.6 30 MHz
- Full s.s.b

STOCK £129.95+£5 p&p

INCLUDING: FREE S.W. Antenna worth £14.99, FREE Batteries, FREE Short Wave Frequency Book & FREE Headphones.



66-88,

108-136,975(AM), 137-174, 380-512MHz

£129.95 £5 p&p



Telescopic scanner antenna

Extends portable scanner range, 9 sections, centre loaded. For 1- 1300MHz BNC connector £9.99 / £1 p&p

Clip-on Mini Speaker

Ideal for portable scanners. Swivel clip attaches to collar or lapel for easy listening while you carry your portable on a belt-clip (3.5mm plug) £9.99 / £1 p&p



PRO-43

Scanner 10 Monitor Channels

Desk Top Antenna Model

200 Channel inc. NiCads and charger worth £20

£229.95 + £5 p&p

DX V1300 Discone

Most discones only have horizontal elelments and this is the reason that they are not ideal for use with a scanner. Most of the transmissions that you are likely to receive on your scanner are transmitted from vertically mounted antennas. The Sky Scan V1300 discone has both vertical and horizontal elements for maximum reception. The V1300 is constructed from best

comes complete with mountying pole. Designed and built for use with scanners.

£49.95 + £3.00 p&p

KY SCAN-

Magmount MKII

For improved performance, wide band reception, 25 to 1300MHz. Comes complete with protective rubber base, 4m RG.58 coax cable and BNC connector. Built and designed for use with scanners

+£3.00 p&p

Desk 1300 Built and designed for use with scanners. Coverage: 25 to 1300 mhz. Total height -36ins - 9ins at wides point.

Comes complete with 4 metres of RG58 coax cable and BNC connector fitted. Ideal indoor - high perormance antenna and can also be used as a car antenna when your car is static. REMEMBER OUR SCANNER IS ONLY AS GOOD AS YOUR ANTENNA SYSTEM!



£49.00+ £3.00 p&p



quality stainless steel

and aluminium and

Mail Order: SRP Trading, Unit 20, Nash Works, Forge Lane Belbroughton, Nr. Stourbridge, Worcs, Tel: (01562) 730672. Fax: (01562) 731002 Shop: SRP Radio Centre, 1686 Bristol Road South, Rednall, Birmingham B45 9TZ. Tel: 0121-460 1581/0121-457 788





Satellite TV News

The Latest from the Clarke Belt

ate June through into July proved rather less active that earlier months - the ongoing fighting in former Yugoslavia continues and with regular news feeds inbound for CBS, NBC, Sky and others. Main satellite carriers seen here usually are in the Telecom band (12.5-12.7GHz) on both Eutelsats' 13 and 16°E, the 34°W Intelsat 603 that traditionally carried the Sarajevo feed hasn't been seen. for a considerable time. Sarajevo is certainly still uplinking as the EBU leased transponders often carry an SIS (sound in syncs) distribution feed originating from Sarajevo, I wonder if anyone has seen the main uplink and can advise...

Roy Carman (Reigate) comments that the Sarajevo 16°E feed continues on 12.546GHz vertical in clear PAL - 'CBS UKI 83 SARAJEVO' and he has also received the 34°W feed via Intelsat 603 using 'STI SUI-4 EBU SARAJEVO' at 10.964GHz vertical in SIS PAL. On a personal note, trees immediately to my south-east and perhaps 21m high have grown even more feet over the last 12 months and Eutelsat II F3 at 16°E is a very weak and sparklie offering now using my 1.5m dish and Chaparral 0.7dB noise LNB beyond 16°E no signals can be received thus confirming that satellite signals will not travel through deciduous foliage! I am so concerned over the loss of signals beyond Astra - particularly the popular UK news carrier Éutelsat I F4@ 25°E - that I'm considering putting up somewhere a dedicated 1m dish.

Fortunately there are others that are more favourably placed. Martin Peters (Reading) is one such enthusiast with a variety of home dishes, for domestic Astra he uses an old BSB 350mm dish and FSS bullet LNB from a car boot sale and provides good Astra signals even using a Global 1D extender module. For general sat-zapping he uses an 800mm dish and tracks the Clarke Belt manually. A former BSB 'Squarial' has been modified to right-hand circular and gives noise free Hispasat (30°W) offerings. Dish down-feeders use normal u.h.f. TV coaxial cable (shudder) and switch selected into the TV via a 50 pence TV/games selector switches (more shudders) - Martin comments 'breaks all the rules but works fine'!

Martin's main reason for his letter relates to several queries over Morse (c.w.) identifications heard on Intelsat birds by readers recently. From the World Satellite Almanac by

Mark Long, Martin sends details the FCC require that all uplinks out of the US carry a Morse code identification, this to assist other users by providing an identification in case of interference, queries, etc. The 'Automatic Transmitter Identification System' (ATIS) is usually carried at 25w.p.m. on the 7.10 or 8.30MHz subcarrier and details callsign (usually starting with E), an identity code, telephone number and other information. There are now several Morse decoders on the market that will provide a readout of the c.w. information. Thanks, Martin.

Orion 1 Atlantic enthusiast Colin Paton (way up north in Greenock, Scotland) advises that 6 new Scandinavian satellite channels will be on air at 1°W early 1996 and Telenor may be ordering another new satellite to provide up to 30 analogue TV channels. Intelsat 7A when orbital early 1996 will replace the existing Intelsat 702 at 1°W bird and improve Scandinavian capacity from 18 to 24 TV channels. Back to Orion and Colin logs the 37°W bird with down-links observed at 12.585GHz vertical (Starbird): 12.667 and 12.617GHz vertical; 12.645GHz horizontal all with occasional TV news feeds and other programme offerings. Also on the same bird but FSS can be found VH-1 German (clear) 11.469GHz; TV-10 Gold (inverted video) 11.4915GHz and 11.6858GHz carrying Asianet (clear) out of New York. Orion often provides useful backlinks into the UK from UK mainland sites and well worth checking out for OBs (outside broadcasts) during the day not forgetting the early morning breakfast shows. Recently on consecutive days Intelsat K at 21°W were carrying in FSS band (10.9-11.7GHz) live weather forecasts, etc., for GMTV from seaside resorts such as Bournemouth. Again its worth a quick scan before racing off to work.

In another monthly I aired the query of the outside broadcast coverage July 2. What was happening at the 'Questra' prison near Brescia in Italy? During the afternoon and into the late evening coverage was of the buildings, close ups of windows with folk inside and the to-ing and fro-ing of police and other security types. Intelsat 515 at 18°W maintain coverage via the Iveco SNG uplink 'ITA 30' at 11.135GHz vertical. The event was of some importance but perhaps not to the UK as no mention was heard on 'our news'.

Mid-June several readers reported the arrival on Eutelsat II F3 at 16°E 'ART' - the Arab Radio and Television - on test at 11.095GHz using Y (vertical) polarisation, with audio at 6.65MHz with a Central European spot signal level at 47dBW - so says the scrolling caption. As of mid-July the captions were still 'testing' and no programming had yet been seen. I'm advised by David Thorpe (*Transponder Bulletin*) that ART carry several programmes in C Band via the Arabsat 1D at 20°E.

July 7 and the media circus arrived near to my workplace in Southampton for coverage of an alleged corrupt footballer scandal/Malayasian gambling interests, etc. I noticed an Intelsat K offering early morning live reports into a breakfast TV show and when passing the Civic Centre employment bound perhaps 40 minutes later found two SNG vans, one from ITN with an inverted (flat) offset dish on the van's roof, and another unmarked unit with a conventional prime focus dish emerging from the rear of the van on an hydraulic arm - neither dishes were spotted towards the southwest seemingly more to a 13 or

Roy Carman is another of our regular sat-zappers and usually finds something unusual in the Clarke Belt each month. Kopernikus DFS-2 at 28°E is an often overlooked satellite that is rapidly filling with regular programming channels and occasional news feeds. He comments about a 'unique' type of encryption seen on the 'Top TV' Hungarian channel via DFS-2 at 12.589GHz - the screen was split into 4 horizontal sections with the extreme top and bottom sections 'in the clear'. Some of the picture segments are encrypted, others upside down and the 'clear' video information segments in mono. Roy comments it's all quite watchable when music videos are playing!! Another June sighting, following on from the Yugoslavian comments earlier, Roy tells of a Eutelsat 16°E feed showing the UN fire brigade in Sarajevo at a fire scene, the brigade members were all armed and were all American. They came under fire from enemy positions and immediately returned fire, suggesting to Roy that the Americans at that time were more involved in former Yugoslavia than is generally realised.

For followers of BBC TV in Arabic that has been carried into Rome for the Orbit TV International



The ART caption radiated via Eutelsat II F3 at 16°E.





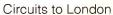
Two SNG (satellite news gathering) uplink vehicle idents seen via Orion 1 (37°W) and Eutelsat II F1 (13°E).

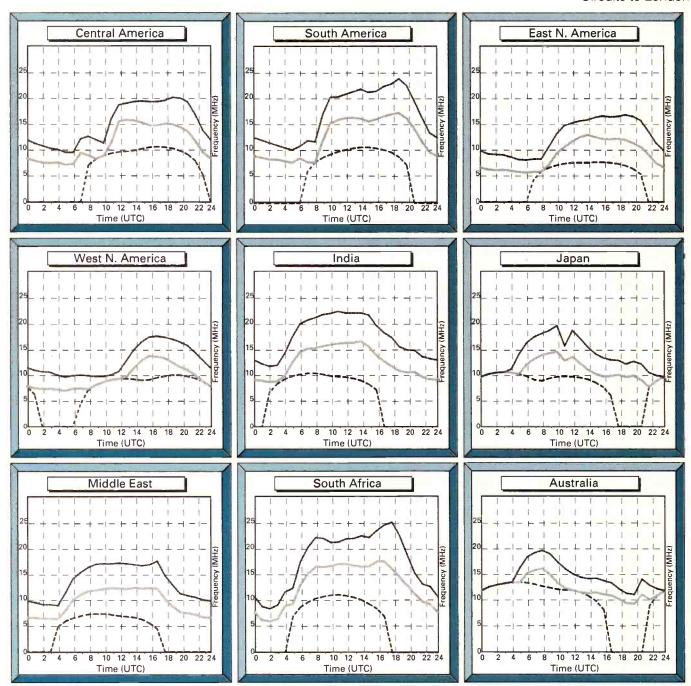


Adam Boulton adjusts his head prior to a Sky News report from the Cannes promenade during the recent political talks - actually Adam is fitting a deaf-aid earpiece for reverse studio sound comms. Eutelsat II F1 (13°E).

channel package across the Middle East recently (mid-June) were disappointed when the evening signals disappeared. For reasons unknown the BBC moved their Arabic feed onto Intelsat 603 at 34°W using 11.006GHz vertical in clear B-MAC. After a short period the BBC Arabic/Orbit feed resumed on Telecom 1C at 3°E. John Locker (Wirral) and lan Waller (Lincoln) were considering the source of the NBC UK feed out of New York seen at about 34°W- though not quite. Eventually the 11.133GHz vertical signals were decided by committee to be via the inclined Intelsat 506 at 32°W. The signal varies during the day caused by its inclined orbit characteristics and more recently signals have been 'peaking' early afternoon and again some 12 hours later. Check out 11.133GHz vertical for this itinerant signal. News from Transponder Bulletin ex David Thorpe, Chester.

Propagation Forecasts September





How to use the Propagation Charts.

The charts contain three plots. The lower dashed line represents the lowest usable frequency (LUF), or ALF (Absorption Limiting Frequency). The chances of

success below this frequency are very slim.

The middle line indicates the optimum working frequency (OWF) with a 90% probability of success for the particular path and time.

Lastly, the upper dashed line, represents the maximum usable frequency (MUF) a 50% probability of success for the path and time.

To make use of the charts you must select the chart most closely located to the region containing the station that you wish to hear. By selecting the time chosen for listening on the horizontal axis, the best frequencies for listening can be

determined by the values of the intersections of the plots against frequency.

Good luck and happy listening.

NEW PRODUCTS

PROFESSIONAL MULTISYSTEM DIGITAL VIDEO CONVERTER



- Digital Conversion from input signals of NTSC 3.58, PAL, SECAM
- Output signal NTSC 3.58/4.43 & PAL ■ Digital line conversion, 525 to 625 lines, 625 to 525 lines. Digital field conversion, 50 to 60 fields, 60 to 50 fields. 4M bit field memory Static resolution: 500 lines
- Dynamic resolution: 300 lines Built-in Time Base Correction (TBC).
- Accommodates two inputs and two outputs at the same time
- Video inputs and outputs via RCA phono sockets £499.00
- AC mains powered.

- 000000

receiver. Built-in bandwidth filter. C/Ku band switching, 14/18v I NB ontions low threshold, eight front panel user controls, ideal for weak signal work (SAE for details)

NEW! Fully manually controlled satellite

■ Cable Tuner

(All prices are inclusive of VAT, Carriage & Insurance delivery £9.00 on large items).

Full range items).
Full range of satellite equipment supplied.
Our CATALOGUE at £1 samples some but not all that we can supply, send for your copy today. UK & overseas despatch normally ex stock within 24 hours, we'll accept the usual credit cards, cash, cheques, POs – as convenient. Ring daytime with your query or late on our 24 hr 'phone or send in your fax and we'll get back to you shortly

11 Kent Road, Parkstone, Poole, Dorset BH12 2EH Tel: 01202 738232 Fax: 01202 716951



Sandal RC4021 21"

Multi-system Colour TV Flat square screen with full remote, on

screen display and teletext. "Personal Preference" memory

- function (Volume, Colour, Brightness, Contrast and Hue)
- 5-System: PAL-B/G, PAL-D/K, PAL-I, SECAM B/G, SECAM D/K and NTSC 3.58/4.43 (AV in).
- Infrared Remote Control
- 90 Preset Channels
- Automatic Tuning
- On Screen Display Volume, Colour, Brightness, Contrast, Hue and Channel
- EURO-AV (SCART) Socket Sound Muting Function
- Presettable Off Timer (15-120 minutes)
- Automatic Power Off Function when no broadcasting signal is received within 10 minutes
- Full VHF/UHF Coverage
- Single or Dual Digital Control

£299.00



GAREX ELECTRONICS

WIDEBAND SCANNERS

All major brands available, with the all-important service back-up from a Company who pioneered the UK scanner market; we are completely independent so contact us for impartial advice.

WIDEBAND SCANNER AERIALS
"REVCONE" premium quality British VHF/UHF Discone 16 element for all-round coverage,
\$0239 connector £38.95 or N-Type connector for improved UHF performance £39.95.
"REVCONE PLUS" with improved low frequency coverage £48.95. "REVCONE EXTRA" ready
to go package; discone, 10m co-ax fitted PL259, mast clamps, BNC plug £49.95.

"RADAC" NEST OF DIPOLES

Imitated but not equalled. Receive 25-1300MHz, outperforms discones with guaranteed Tx performance on 2m and either 4m or 6m; £69.95.

Special VHF/UHF Airband RADAC: 108-136MHz and 220-400MHz £69.95.

Custom versions with Tx capability on 6 customer-specified bands in the range 27-470MHz £87.50. Top quality cable and connectors also available.

"NOMAD" PORTABLE SCANNER AERIAL
Lightweight design using ribbon cable elements: rolls into a small bundle for ease of transport, hang from any convenient point, ideal for travelling, with 4m co-ax and BNC plug. £16.95.

SCANNER AERIAL FILTER Is your scanner useless due to breakthrough? Then this product could solve your problem: a specially designed tunable filter to be fitted in-line with the aerial feeder, reduces breakthrough from strong VHF signals, (e.g. Band II, pagers, police) also includes HPF to reduce SW & MW interference, BNC connectors £27,95.

VHF PREAMPLIFIERS

Miniature (only 34x9x15mm), any frequency in the range 40-300MHz, up to 25dB gain. Assembled, but unboxed pcb. Stock versions: 6m, 4m, 2m, 137MHz (W-Sat) £12.95. Airband (118-136MHz) (reduced gain due to frequency spread) £12.95. Other frequencies in the range 40-300MHz to order: £14.95.

VHF AIRBAND PREAMP 118-137MHz

16dB gain, boxed ready for use, powered by internal battery or external 9-15 volts DC, BNC connectors, £29.95.

VHF MARINE BAND PREAMP 156-162MHz

20dB gain (other details as Airband model) £29.95

PYE AERIAL RELAYS

12v operation, handles 50 watts up to 200MHz £2.00 5+ £1.60 each.

FLEXIBLE ¼ WAVE AERIALS

Discover a whole new world of signals: full-length ¼ waves are several dB better than "rubber ducks". BNC plug. Available for VHF Airband, UHF Airband, 2m, 70cms also other VHF & UHF bands to order. VHF models: £11.95, UHF: £9.95.

Write, phone or fax for lists. Callers by appointment only, please.

ALL PRICES INCLUDE UK CARRIAGE AND VAT AT 17.5%



GAREX ELECTRONICS

Unit 8, Sandpiper Court, Harrington Lane, Exeter EX4 8NS Phone: (01392) 466899 Fax: (01392) 466887



VIATIO

CARLTON WORKS, CARLTON STREET, BRADFORD, WEST YORKSHIRE BD7 1DA TELEPHONE: (01274) 732146

Computer Control Software

We now distribute two packages from the USA. Between them Scan*Star a Scancat support the majority of computer compatible receivers on the market today from AOR (including the AR?????), Icom, Yaesu & others. Full demonstration disks are available for £3 each.

LEATHER CARRY CASES

AR-8000 VERSIONS AVAILABLE NOW - £15 OTHERS AVAILABLE FOR MYT-5000/MYT-7100. AR-1000/2000 & FAIRMATES, PRO-39/43/33 & COMMTEL SECONDHAND/EX DEMOS

WE HAVE A SMALL BUT STEADY STREAM OF S/H EQUIPMENT TOGETHER WITH THE ODD EX DEMO. AVAILABLE AT THE TIME OF WRITING INCLUDE IC-R7000, AR-8000, AR-2515, AR-950, AR-1500, MVT-7100, VT-225, ATS-803, PRO-43, HSC-050/TR-2400, HF-150

£425 The New Concept AR8000 Including the Official AOR Carry Case FREEEEE

How about part exchanging your current receiver?

Military Callsigns

Over 5,000 military aircraft callsigns listed with aircraft type & unit.

£6.50 inc p&p

VHF/UHF Airband Guide

New edition out May '95 £7.50 inc p&p

If you would like further information please feel free to telephone, write or e-Mail, it would be nice to speak with you. If you would like a catalogue would you please send a large SAE – Thanks.

CompuServe: 100117,535

Internet: info@javiaton.demon.co.uk (please note spelling of Javiation when sending e-Mail!) If you have a WWW browser go "http://www.demon.co.uk/javiation" for an on-line catalogue

SSB Utility Listening



A Wessex HCC4 of 32 (The Royal) Squadron, as sometimes flown by HRH Prince Charles.

SAM

Last month, in the 'Traffic Log', I asked if anyone had heard any 'SAM' callsigns with a particular set of flight numbers; those numbers were 676, 677, 787 and 125. I said that I had a theory about what they were, and now I am 100% certain.

In the early 1970s the US Government decided to buy four Boeing 747 'Jumbo Jets', and to fit them out as emergency command posts, so that they could continue to govern the USA in the event of a war or other disaster. The USAF decided to give them the official designation of E-4. One of the aircraft was always on standby close to The President, so that he could be quickly in control of any situation should the need arise. These four aircraft acquired the nick-name of 'Knee-Cap', which was close to their official title of NEACP -National Emergency Airborne Command Post. The four aircraft are officially based at Offutt Air Force Base in Nebraska, but there is usually one at Washington DC, or following close-by when The President is using 'Air Force 1'

Following the 'collapse' of the Iron Curtain, there has been little need for a specialised Command Post aircraft, particularly since The President now has his own personal Boeing 747. Therefore, the NEACP aircraft have been used in recent years for normal SAM missions - if a SAM mission can be called 'normal'! The four aircraft concerned have tail-numbers 31676, 31677, 40787 and 50125, and in the usual SAM fashion they use the 'last three' to make-up their full callsign. Each of these aircraft has been heard on SAM flights in the last 18 months.

These aircraft still provide backup for Air Force 1, and are often heard using their normal 'Gordo' callsigns on v.h.f. and u.h.f. In recent times when Mr. Bush and Mr. Clinton have visited Europe or the USSR, one of these aircraft has been on stand-by at RAF Mildenhall in Suffolk.

They are also used extensively in the USA, where they use the callsign NIGHTWATCH. This is a network of stations which are involved in the command and control of the USA's nuclear forces. Not all the Nightwatch callsigns are Boeing E-4 aircraft, but many of them are; I have heard them a few times late at night, but I have not seen any logs from readers reporting these callsigns.

Kittyhawk

A lot of people send in logs containing entries for the various RAF

Architect frequencies. One of the more common callsigns heard is that of 'Kitty' or 'Kittyhawk'. I was quite surprised to receive a letter recently from **Colin L** in Essex asking who used this callsign - and I thought that this was one of the most 'knownabout' callsigns around; how wrong can you be!

There has also been some major changes to the Kitty/ Kittyhawk callsign users in recent months, so it would appear to be a suitable moment to remind everybody of the new setup.

The callsigns 'Kitty' and 'Kittyhawk' used to be used by 'The Queen's Flight' based at RAF Benson in Oxfordshire. In the past 15 years they have operated a fleet of Wessex helicopters and Andover turbo-prop aircraft; however the Andovers have been replaced by three British Aerospace 146 four-engine jets. The callsigns were always suffixed with a single digit number. The callsign 'Kittyhawk' signifies that the VVIP is on board, and 'Kitty' is used for all other flights (i.e., positioning flights).

I believe that the number used indicated which pilot was flying the aircraft, but I have seen reports which claimed that it represented which VVIP was on board... even when there was no VVIP on board!

In March 1995, 'The Queen's Flight' ceased to exist, and was combined with 32 Squadron based at RAF Northolt in West London, which is used for transporting VIPs. The new unit was renamed as '32 (The Royal) Squadron', and now comprises the fleet of Wessex helicopters and BAe146 jets from Benson, with the Gazelle helicopter and BAe125 executive jets of the former 32 Squadron. In conjunction with this merger, the callsigns used by VIP and VVIP flights has been changed. When you hear a 'Kitty' or 'Kittyhawk' flight working Architect you cannot easily tell if it is a BAe146 or a BAe125 jet, unless they say so. The number suffix used to be fairly standard, in that '1' to '5' were BAe146 aircraft and '6' and '7' were the Wessex helicopters. Now, they use a 4-digit number between 1000 and 1999, or use the old single-digit system, but you cannot tell what type of aircraft you are hearing! They also use an 'R' suffix when the VVIP is onboard (maybe it stands for Royalty?), so you may hear callsigns such as 'Kittyhawk 1261R' or 'Kitty 7R'. The Wessex and Gazelle helicopters do not have any h.f. comms equipment, so you will not hear them working Architect

The BAe146s have retained their old Selcalls, and all the BAe125s have

Selcalls, so here is a list to help you identify which aircraft you are hearing:

| XX507 | BAe125 | AH-CK |
|--------------|--------|-------|
| XX508 | BAe125 | AH-CL |
| ZD620 | BAe125 | DJ-FH |
| ZD621 | BAe125 | DJ-FK |
| ZD703 | BAe125 | DJ-FM |
| ZD704 | BAe125 | DJ-FL |
| ZE395 | BAe125 | AH-DF |
| ZE396 | BAe125 | AH-DJ |
| ZE700 | BAe146 | LM-BD |
| ZE701 | BAe146 | LM-BE |
| ZE702 | BAe146 | EM-BQ |

The first column lists the individual aircraft serial number; look out for these on the TV news when they show VVIPs arriving at an airport.

I have also seen logs where people have reported hearing the callsign 'Britannia' on 4.742MHz calling for various 'Kitty' flights. This is actually the Royal Yacht HMY Britannia. Other callsigns associated with the Royal Family are 'Rainbow', 'Leopard' and 'Unicorn', but I have not seen these reported since the start of April when the two squadrons combined.

The photograph on this page shows one of the Wessex

helicopters of 32 (The Royal) Squadron; it is bright red with a blue horizontal band across the middle. Although the picture was taken a few years ago, they still look exactly the same today.

Bosnia

Dave B. from Merseyside writes to say that he has found another very active frequency being used by the UN forces in the blockade of the former Yugoslavia. The frequency of 7.9025MHz is being used extensively for blockade operations in the Adriatic Sea, with station 'MS' being the Net Control Station. There is a lot of communications between units (presumably ships) with 'trigraph' callsigns, and frequent mentions of 'Ponies' (helicopters). There are also reports of ships being boarded and searched, with details of their journey being passed back to 'MS'. Dave also mentions a few other frequencies which are connected with Bosnia; he says to try the following: 14.4925 (daytime spare frequency), 5.4315 (main Naval blockade net).

Traffic Log
(all frequencies in MHz, all times UTC)

| (all nequence | C3 11 141 12, all liftes 010) |
|---------------|--|
| 4.9735 | (24/6, 15.50 onwards; 25/6, 09.00 onwards) Z30B calling 'any station on this net', and was answered by 22C; they QSY'ed to frequency 'TJ'. Z30B and 22C appeared on 5.343MHz where they joined stations Z52 (Net Control Station), 14B, Z24, 89A, 80A and Z74. At one point, several stations QSY'ed to frequency 'YT' (which was 4.478MHz), and several to 'OB' (which was not found). This was the annual Combined Cadet Force radio competition known as 'Summer Wine'. |
| 4.9735 | On the 25th, 80A was Net Control Station, working Z72B and 89A. They QSY'ed to 'HK' in AM mode, and appeared on 5.331MHz. This frequency was unusable so they QSY'ed to 'DT' (which was not found); they later appeared on 5.343 and tried to QSY to 'DT' again (so 5.343 is not DT). |
| 5.448 | (6/7, 09.10) FYY42 and FYY44 passing practice messages to station BT9P, and then requesting weather forecasts for several airlields in northern England. The 'FYY nn' callsigns are used by navigator training aircraft based at RAF Finingley in S.Yorkshire. |
| 8.122 | (7/7, 05.00) 'Navigator' calling 'Barry Anne', but getting no reply. This frequency is used by the Australian Navy, who refer to it as channel 'A4'. I suspect that these are callsigns for ships, but I have no idea which ones. |
| 8.764 | (5/7, 22.33) NMN/Coast Guard Portsmouth with an electronic voice reading lat/long co-ordinates for the Gulf Stream in the Gulf of Mexico. It was followed by an announcement about a new free-phone number for reporting problems with the NMN service. |
| 10.194 | (15/6, 20.13) Sentry 03 working Trenton Military for a phone patch. There was no answer, so 03 said they would try again in 10 minutes. Another Canadian Forces discrete frequency? |
| 10.780 | (22/6, 22.03) Ascension working USS John Hancock, which was on stand-by for the Shuttle launch on 23/6 (which was cancelled). John Hancock wanted to know the SAR Monitoring frequency for the launch, and was told 5.711MHz. |
| 11.059 | (28/6, 07.10) SAM 677 working Andrews VIP on F365, just establishing contact, with no traffic to pass at the time. |
| 11.175 | (28/6, 07.06) SAM 677 (A USAF Boeing E-4, see item on this page) working Croughton on a SAM mission, requesting some discrete frequencies from Andrews VIP. Andrews suggested F365 as primary and F461 as secondary. |
| 11.175 | (6/7, 19.40) 'Tailpipe Deita' calling Incirlik 'on 15.502MHz', but getting no response. In the following 5 minutes he also called for Incirlik 'on 8.967', 'on 6.750', and 'on 15.015', but always transmitting on 11.175MHz. Maybe 15.502MHz is a discrete frequency of some sort, but I don't know who 'Tailpipe Delta' is. |
| 11.232 | (15/6, 20.11) Sentry 03 working Trenton Military, requesting a phone- patch. Trenton asked them to QSY to 10.194MHz. |

Amateur Bands Round-up

Listening to the Amateurs

ello again! My anonymous correspondent - I'm working on him to let me give his name - is in a tizzy about s.w.r. (standing wave ratio) and its implications for the short wave listener.

If we imagine a perfect length of feeder attached to an antenna such as to create a high s.w.r., then all we would have to do is to transform whatever impedance the bottom end of the feeder presented, using an a.t.u. into 50Ω resistive, and our losses would be minimal - unnoticeable.

However, a practical length of feeder isn't perfect, it is lossy. Let's imagine a practical case, of a 28MHz 300Ω antenna, fed with RG174 coaxial feeder. The specification of the feeder is: characteristic impedance 50Ω , velocity factor 66% and attenuation 6.2dB per 100 feet. We'll stay with Imperial units to make it easier, and assume 16 feet of the feeder. Clearly the s.w.r. at the antenna feed-point is 300/50 or 6:1, but we find the s.w.r. seen at the bottom is only 3.6:1. Our feeder loss then, is seen to be about 1dB, if it is perfectly matched, plus another 2dB that results from the mismatch at the antenna end. Thus, even with a perfect a.t.u. we have lost 3dB, whereas with a non-lossy feeder almost all the signal would have reached the tuner and so the receiver.

Most modern antennas use coaxial cable, which is the lossiest. Why? Backalong, most amateurs used open-wire feeders, which are far less lossy but need to be homemade. Anyone on the M1 near Rugby will see it preferred there. An alternative is ribbon feeder that can be low-loss, but which develops high losses and changes of characteristic impedance whenever it rains! Both types need to be carefully kept away from lossy materials like brick walls.

Coaxial feeder, on the other hand, can be run anywhere within reason and the losses are tolerable given the s.w.r. at the antenna end is better than, say, 2:1. The only proviso is that the coaxial cable must be proofed against moisture or 'tolerable losses' will quickly turn into 'horrendous losses' particularly if the feed-point s.w.r. is high.

With any cable, the inherent loss in dB per 100 feet rises with increasing frequency; RG174 shows 6.2dB at 30MHz as quoted, but the same piece at Top Band shows under 2dB loss, while at 145MHz it would offer around 15dB loss!

Letters

Now to **D. L. McLean** in Yeovil. Don has been chasing DX for more years than I can remember, and he notes this time the amount of short-skip stuff heard on the 14-28MHz area. In the day there has been little DX about but the best times have been late afternoons into evenings on 14 and 18MHz and a few South Americans on 21MHz at the same times

An oddity was the strange conditions sometimes on 18MHz around 2300, with signals from Europe, W6, W7, VE7, JA and VK. 14MHz gave A92MM, NU2L,VO2 (IOTA NA 044) KF6XC/KL7 (IOTA NA 197), NL7TB/KL7 (NA 197), VP2E/N4BWS, TI2CC, YO3YX/D2, ZD8ASI and 4U0ITU; on 18MHz the tally was A22BW, FS5PL, FY5FY, HR3/KC5MLL, J3/KB0QNS, J3/N3SIY, N7QXQ/HR6, P49T, PJ0/KB5DZP, S92SS, V31RD, VP2E/N4BWS, VP2MES, VP2MR, YIOEB, 4U/KC0PA, 8R1Z, 7W5J (a disguissed 7X) and 9Y4NW. On 24MHz HC1JQ, IS0ZCV, KA1DWX were brought to book.

Now we turn to **Wayne Griffin** of Halesowen; Wayne has an IC-R70 fed from a half-sized G5RV arrangement up in the loft. Wayne wanted to do the Set Listening Period, but a sister-in- law's wedding rather upset the programme. However, in one hour Wayne logged Z31FK, K3DRP, RK9JWD, N2RIZ, UU7JF, YU1BD, WA2AB, W1KSZ, 9A1YA, YO3AFO, W3GOH, W2IY, SV1QN, SP4AWE, UT5UQH, LY2CC, KS4BF, UA2FO, LU7AZ, DAOWCY - a 'special' - RA6HVC, 4X6TT, YU1BD and 4N1KT. Wayne also notes that he listens to the 3.5MHz nattering as well.

Memories!

Nearly thirty years ago, a regular correspondent was Norman Henbrey in Northiam, Rye; how nice then to get a letter and an entry from him. Norman still has, operational, the KW77 receiver he used in those days, but he now runs either an NRD-525 or FRG-7700M as the mood demands, driven by a 3.5MHz endfed half- wave. The NRD-525 was used for the first part of the period, to yield IK4UTT, LY3BKL, IK1LOC, GOONH, CT1HB, EA3TT, ISOZCV UA3BZ, IK2RZQ, EI2GO, JH4HBB, LA7QHA, RW1ZZ/3, RA9FLF, SP7VCK, UU1JA, SP8GMU, SV9/G0NJZ/M, IV3XNF, OE1OOG, IK8VRQ, CN8LR, OH2BGD and UE1QDX in a couple of hours.

Question

A first letter from **Phil Townsend** in London E17, queries whether the period chosen for the Set Listening Period was a good choice. The morning period is probably the best time for DX chasing, simply because so many people in our time zone are not active! Turning to the list on 14.136MHz Phil noted TM5 and PG3GRI nattering with the TM5 claiming to be United Nations. Blatant piracy at both ends. SM5EBP, LA9ED, GOCXJ working G0TNA and HF0POL working G3JKU were also logged. **John Collins** in Birmingham

John Collins in Birmingham heard RN1HC, 7Q7JL with c.w. interference, CQ5B for IOTA EU-040, EU3FT (cards only direct to W3HCW) VP9IH calling CQ Europe, UG7ITU, 6X8BR and JW0C. This one will have closed down by the time you read this, but cards go to Box 9178 Svalbard.

Mark Malone next, from Great Harwood and Mark notes that at his listening times 21MHz is usually dead, though on one morning a quick spin round the band located VQ9LW, YI0EB and 9K2KO. At 18MHz CN8NY, CP8XA, JA4OND, TI5CGG, VP2MR, YV6QD, Z21CS, CU3YY, PJ8AD, TI7DBS, 4X6TT, 5T5BN, 7K2PMJ went in the book For 14MHz the list was longer: A71A, A92Q, BV7GA, CN8LI, EA9AU, ET3AA, WB2LBF/FS, FY5FJ. HS0VBJ, HZ1AB, JA7AKH, KC0NA (Minnesota), NM3B in Pennsylvania, PP7GAG, XX9AS, ZF1UK, ZP6LA, 3V8BB, IK2BHX/4J0, 5N0QC 5Z4PL, 7X2DB, 9K2YA, 9L1PG and 9Y4LR. Another sheet notes A61AN, A92MM, AP2AMM, BV7GA, CU3AG. CX7BV, EA9KS, JA1WCR, K6VX, K9DT, KH6AT, LU8ADX, OD5ZZ, PT2AZ, PY2ELV, R1FJZ (Franz Josef Land), SORASD, S92YL, TU5CE, TZ6VV, VK3QI, ZC4RAF, 5Z4BJ, 7Q7LA, 9G1NS, 9J2AE, 9K2ZM, 9L1PG and 9M8DJ.

Ted Trowell notes that things haven't been too good on the bands this time around, but he did log, on c.w. only, on 7MHz CO2LT, OH0/DL7CF, ZL2AGY, TK/F8EL TI2KWN, KE6CVH, PJ2AM, VK3RP, 8P6DY, AA6JZ/MM in the Caribbean and bound for Barbados, PZ1DV, W1CW/MM/R2, ZL3ABV and N2NU. At 10MHz 4U0ITU dropped into the bag while on 14MHz we see ZS95RWE, YI9CW, W7GWD, JAODAI, EA6RA, ZB2FK, JA1NUT, JA9CWJ and OK1EE/OD5, 18MHz produced JA2SGH, 9K2MU, TA2ZW, 9M8FC, JR5XPG, 7N2PTB, EA6/DL1KBQ, PY2OW, WA7URE (Oregon),9Q2L, SV5/SM7DAY

(Kalymnos Is), A71AN and ET3YU. At 21MHz we see CE6BCR, 7Q7LA, 9X/ON4WW, PU2MH, J28JA, ZP5XF, XX9MM, ZY2TN, PY2CJ, PY2OU, LU1EWL, YI9CW, 9Q2L and EA8BWP. On 24MHz the haul was YL2GP, YO4PX and SV8/DJ2GM/P, leaving 28MHz for DF5AC, 9A2SY, EA2ANG, LT1A, LV1V, OZ5DX, S51WD, N3RS and EA8AUP.

Mark Borthwick lives in Hawick where he found the bands pretty poor, with his only DX logged being between 0100 and 0700. 3.5MHz was used for GR8VE, GR4VEU, GR4SBL, GR5RR, GR0LAN GB125BRC, GB0PSG, GB4CWR, GB4PAX, GX4CES, GC4RAF, PI45ZWN, Z22JE, ZS5J, CX2B, W1TRC, W2HTI and W2QN. Turning to 7MHz Mark mentions LU1RAZ, LU1PAW, LU2FYU, LU2ANN, LU2VD, LU5FHM, LU8VCC, LU9MBI, LU9FEC, LU9FIM, ZP1DW, ZP1ES, ZP1HTW, ZP1CM, ZP5UG, ZP5WYV, ZP5MGR, ZP6HW, PP2VB, PY2OCG, PY3JZ, PP5UA, YV4GD, YV5NKV, CX2TL, CX8BR, CE1RQB, CP6DA, 8R1Z, CO2VM, CO2DC, CM2YS, CO3BN, CM5EA, CO6ZG, CM6EL, CO7PF, HH2JO, XE1EPA, YN4CBL, HR2AES, TG8TA, VE2AUU, VE2MCZ, VE2QR and VK3BCY

Denis Sheppard in Earl Shilton uses a KW-2000 that picked up Top band signals from GM4NQT, LY2ZZ, ON6IZ and SM6EOR; at 3.5MHz the take included CE8EIO, CG7H (a special for the G7 conference, Halifax, Nova Scotia), CO0OTA HC1OT, HK4DHR, KP2AD, LU2SN, LU5ONX, LU8EEM, PY3CEJ, UA9CDC, VE3YJ, VK3EW, VK6APZ, V31RD, XO5FG, ZL3LB, 4U/KC0PA (Western Sahara), 9K2MU and 9J2GA. At 7MHz there were FS5PL, LU5EUC, PT7ASR, VE2RP, VK2ABN, and on 14MHz BV2FG and A92FZ. At 28MHz plenty of Europeans were noted, mostly by way of v.h.f.-type propagation modes.

SLP

No prizes, alas, for the last one as there weren't enough entries; but we'll set another one. A bit more flexibility; listen for any six consecutive hours over the weekend October 28/29.

That's the lot for another month. Thanks to all who wrote in to DX News Sheet under its new Editor, G4BUE, to The DX Bulletin and The DX Magazine. As ever, please let's have your letters reach me at the latest by the beginning of the month, to allow me time to put things together. Remember, I can always use more input!

Bandscan

I welcome any news and comments. In particular I am interested in any s.w.l. information on Australian stations heard by SWM readers so I can chase up more details and interesting snippets from this end.

ews this time covers a wide range including news of troubles at Australia Television and possible effects on Radio Australia, a new Australian commercial radio and communications magazine and digital television. And although pay television courtesy of operator Galaxy is up and running with a massive print media advertising campaign I think it is about time I gave readers a rest from

that saga and looked at other things.

Weather Halts Tower Project

Hobart's notorious Mount Wellington has claimed another victim. The National Transmission Agency (NTA) has been building a new 131m transmission tower atop this Tasmanian mountain to replace the 1960 vintage tower that is giving up its struggle with gales, ice, rain and snow. The new tower will be a 67m high concrete shaft supporting a 64m array of broadcasting antennas shielded by a fibreglass radome.

Although scheduled to be completed in April this year the weather at the construction site has been so bad that construction has been halted until warmer weather in October or November. In one 33 day period, the workforce was only able to manage five full days work and eight part days. To date, about 93m has been built and this will be secured until construction can recommence.

Australia Television

Having failed to attract significant sponsorship and run up cumulative losses of \$A8 million (£3.7 million) Australian Television (ATV) has been bailed out with an interim \$A2.5 million (£1.1 million) injection of funds from the Australian Broadcasting Corporation (ABC). This money will allow ATV to continue until June 1996, during which time the ABC hopes to make the service viable in one form or another. Annual operating costs of ATV are estimated at \$A6 million (£2.8 million) that is twice the original estimates and annual losses are in the range of \$A4 - 5 million (£1.8 - 2.3 million).

There have been a number of suggestions for clawing back this shortfall. One has been for ATV to trim its operating costs including persuading the government-owned and -operated NTA to waive its \$A1 million (£460,000) annual transmission charge. Others more serious to the s.w.l. community have been to suggest have been to cut into Radio

Australia (RA) funding by amalgamating the two overseas services. This proposal has the danger not only of reducing its already tight funding but of commercialisation of RA. Some commentators have suggested that the government could help by directing its own advertising effort including bodies such as the Australian trade promotion organisation Austrade - towards ATV.

The pressure is on from other quarters too as the Indonesian satellite transmitting the ATV signal -Palapa B - is nearing the end of its working life. The Indonesians are reported to be keen to hear whether ATV will require a transponder on Palapa C.

Australian Television Content

The Australian Broadcasting Authority (ABA) has put forward a proposal to lift the minimum Australian programming content from 50% to 55% in the time period 0600 to midnight and to double first-run children's drama to 32 hours per year. The idea of Australian content is to prevent the swamping of Australian culture with foreign - particularly US imported material. The aim according to ABA chairman is to confirm Australia's identity, character and cultural diversity. Networks will be allowed eight hours of repeats and be required to produce ten hours of documentaries. There are also rules for lead actors, supporting cast and production facilities and personnel.

Radio and Communications Magazine

Australia's two commercial communications magazines - Amateur Radio Action (ARA) and CB Action (CBA) - have merged to form the new and larger monthly Radio and Communications (R&C) magazine. According to the Editor, Len Shaw, there is and has been a strong overlap in the interests of CB and amateur radio aficionados and that large numbers of amateurs were introduced to the hobby via CB radio. As examples he cites shared interests in scanners, antennas, DX and communications software. He also points out that a 60% increase in printing paper prices would have meant large increases in cover prices for ARA and CBA that would have made their separate production less viable

Writing in the first issue of R&C

Len also makes a strong plea to allow no code amateur licences. He says that we are 'excluding hundreds, probably thousands, of potential amateurs by requiring them to pass a test that has no practical place in today's world'. That should stir a few people up!

The first issue of R&C runs to 100 pages and includes a number of feature articles - speech processing, v.s.w.r., number stations, the ultrasecret SPAM B2 in the first issue - and construction projects and a range of

equipment reviews.

Regular features include 'Baudwalking' on the Internet and E-mail, 'WEFAX' on satellite communications, 'In Flight' on aviation monitoring, 'Packet Racket' on packet, Online 1995 on computers and radio, 'Hot Frequencies' for scanning enthusiasts, 'Gone Troppo' on amateur v.h.f. and u.h.f., 'DX and Band Report' on amateur activities, 'Shortwave Listening' on SWL, 'Here and There in Amateur Radio' on some amateur radio issues, talking points and trends in amateur radio, DXinternational' on CB DX, 'Propagation IPS charts' and DX Update on Amateur DX. The price is \$A3.95 that translates to about £1.80 an issue. I have no subscription information but Len Shaw is at shawlen@werple.mira.net.au for those who want to chase it up.

Digital Television

The ABA has released an expert report on the next generation of television broadcast technology in Australia. Digital terrestrial television broadcasting (DTTB) is billed as providing Australian audiences with cinema quality picture and sound and interference free reception.

Because there would need to be a phase in period for DTTB the report notes that frequency space will need to be found for the new services in the u.h.f. spectrum to run in parallel with existing PAL services. The report also examines the possibility that some urban services may be allocated to v.h.f. Band III frequencies. Other issues include the difficulties and expense of using Australia's existing 7MHz channel separations in face of US and European systems designed for 8MHz separations. My feeling is that it would pay Australian authorities to watch for convergence between US and European technologies and go for the winner in the technological tussle. Fortunately, dates for the introduction of DTTB and phasing out of PAL transmissions have yet to be determined.

Other News & Information

Australia's Special Broadcasting Services (SBS) - the network specialising in foreign language programming - has its Internet World Wide Web home page at http://acslink.net.au/~tomw/sbs. html. At this stage it is fairly basic but does provide a mission statement, a definition of a multicultural society and details of SBS radio and television and answers the question What is SBS? The SBS home page has links to the home page for Michael Lee, the Minister for Communications and the Arts and into other Australian government services. Lee's Internet address is minister@dca.gov.au.

Another Internet home page is Australia's Ionospheric Prediction Service (IPS) with home page at http://www.ips.gov.au/. Through this page web surfers can access the current IPS solar terrestrial report. other reports and summaries and a series of images. Some parts of the site are under construction but the report from the IPS Sydney Regional Warning Centre brings a range of data including the Australian region ionospheric summary and forecast, Australian foF2 ionospheric values, a geomagnetic summary and forecast, Learmonth magnetometer data, Learmonth K-indices, solar summary and forecast and a current Learmonth solar image.

I can't claim to understand all of the numbers but it is certainly comprehensive. The IPS page leads into a myriad of other relevant Australian and overseas services. Interested users can also subscribe to mailing lists to receive up to date solar and geophysical data. Comments and suggestions to

www@ips.gov.au.
The ABC is working through overseas news gathering arrangements with the BBC and the Canadian Broadcasting Corporation. The aim according to the ABC managing director is to improve services by sharing facilities. Unions are justifiably concerned that it will lead to staff losses in the long run and are concerned that the move may have some connection with the diversion of large slabs of ABC funds to prop up ATV.

My address is PO Box 208, Braidwood, NSW 2622, Australia. For personal replies please send 2 IRCs. Those with an Internet connection can now get me at the address at the head of the page.

Airband

Grob 109B.
Christine Mlynek.

id any of you take up the SWM reader's offer of piloting the flight simulator (see last month)? If so, you could write in and share the experience! Ge off re y S wa ffield (Wallington) tried it, finding it a bit different to the light aircraft with which he is more familiar. But, it was good fun!

Mayday

When an emergency arises that is serious enough to threaten life, a Mayday call should be transmitted to the air traffic unit that is currently being worked. However, many aircraft are outside regulated airspace and might not be in touch with a suitable unit. In this case, a call on the international distress frequency 121.5MHz is advised (aircraft crossing the North Atlantic also monitor this frequency so it's still worth a call in this area).

mention that some of the elevated terrain in the more northerly areas is not well served by this system.

If all else fails, D&D controllers can ask the pilot for details of the surrounding area and then work out the position from

the topographical maps. Sometimes, a little local knowledge helps too!

These days, many light aircraft are equipped with secondary surveillance radar transponders (I'll tell you more later in the colunm) and dialling up a code of 7700 will get the alarm bells ringing at D&D. In this case, position fixing is immediate as the controller simply looks on the radar screen. The advantage is that some places with

involving a United B.767. Robert found more details in an American newspaper. When one engine failed, cabin pressure could no longer be maintained and it was necessary to descend. This further compounded the problem since communications became difficult from low altitude over the distance involved. The flight arrived safely at Bermuda, unable to apply reverse thrust as the asymmetric power would have pushed the aircraft off the side of the

runway.

ZH 268 0

There must be some interesting lessons that extended-range twinengine operators could learn here. I know that a single engine failure doesn't mean that the aircraft drops out of the sky, but another justification for extra power plants is the services that they provide. Part of the compressed air flowing through the engine is diverted into the cabin so as to maintain pressure. This represents a power loss, as thrust is sacrificed. Other services such as anti-icing have the same effect. The remaining engine is now struggling to cope with all these demands on its own. The necessary height loss seems to have made things worse in this case.



So, asks Brian Taylor (Woking), just how is your position pin-pointed on 121.5? Various relay stations around the country pick up the signal and send it by land-line to either the Scottish or London Area and Terminal Control Centres. The Distress and Diversion cell (D&D, affectionately known as 'Death & Destruction') at each centre receives the message. Whereas it helps to know the nearest centre, in practice it's acceptable to put out your call and see which one answers. Coverage below 3000ft altitude is unreliable.

If more than one relay station receives the call, auto-triangulation comes into effect. The receiver is equipped with a direction finder and so a line can be drawn on a map to show which way the aircraft is lying in relation to the relay station. A second station can draw another line that will intersect the first, giving a position estimate. Further bearings from other stations are sometimes available to increase accuracy. This all happens automatically on a wall-chart display, although I should

poor radio communications cover can still be seen on radar.

Information and Equipment Sources

Peter Goodchild (Basingstoke) notes that *Pilot Magazine* (available at newsagents) sometimes carries articles that describe the application of aeronautical radio. This publication will appeal to readers who are more deeply involved with actual flight.

A quantity of headphones and spares is for sale by **Robert Wright** (247 Sandy Lane, Hindley, Wigan, Lancashire WN2 4ER, Tel: (01942) 255948). Included are ANB-H-1, CQF-49456, PDR-8, R-14 and R-30-E. Some of these have historical value but might still be good for listening (especially on c.w. in some cases).

Follow-Ups

In the July issue (page 68, 'You Write'), Robert Hall (South Africa) asked about a possible emergency

Frequency and Operational News

As previously explained here, 612 Volunteer Gliding School is moving its Grob 109s from Halton to Abingdon (although other Grobs will remain). According to *GASIL* 3 of 1995 (from the CAA) Abingdon Radio will be on 129.975MHz which, looking at my information, was not one of the original frequencies when the airfield was last active. Also from the CAA, in *AIC* 56/1995, the TACAN at Wick (WIZ, 113.6MHz) has been withdrawn.

Following up from last month, 118.25MHz at Cranfield still has direction-finding (VDF) facilities but is not monitored as an initial contact frequency. Initial calls (with VDF available too) should be on 122.85MHz.

In the Cockpit

Last month I introduced Secondary Surveillance Radar (SSR). An airborne transmitter sends a signal to the ground-based radar, enabling a strong, clear image to paint on the controller's screen. Alongside the target symbol (representing the aircraft) there appears a 'squawk' code as transmitted by the aircraft. The four-digit code is dialled up by the pilot, in accordance with the controller's instructions. Last month's photo showed an SSR transponder control panel with the code 7000 set on it

Now I'll explain what the codes mean. 7000 is the conspicuity code as set by aircraft that aren't under radar control. They might be flying within the coverage of a controller's radar and yet remain outside controlled airspace. Code 7000 says to any controller who sees it: 'I'm here, I'm not coming into your airspace, and you can see me clearly so as to confirm my movements'. The code is not in any way highlighted on the radar screen despite being called 'conspicuity'. With the vast number of light aircraft displaying this code, it is often the most frequently seen squawk. Even some balloons carry a transponder.

Another non-radar code is 2000. This is where the aircraft is not expected to be within radar cover, but is under control. In this case, the technique is known as procedural control with the aircraft reporting its position to the controller over the radio. This often happens in Greece, for instance. However, there might be some nearby radars in use (e.g. in adjacent countries, or for military purposes). Pilots squawking 2000 while under Greek procedural control will tell you that their transponders are occasionally interrogated by radar. Each time the transponder replies, a light flashes on the control panel. In last month's photo you could see the light. Under each number-window is a black knob. The (green) light is between the knobs.

Never forget the emergency

codes! I explained 7700 above (see 'Mayday'); 7600 means that the communications radio has failed and 7500 signifies 'unlawful interference' i.e. hijack. There's another way to warn of radio failure. An aircraft seen on radar to fly clockwise in a triangle is indicating transmitter failure, the opposite direction means total radio failure.

Some special-purpose codes. If dropping parachutists, 0033 is set; for free-falls commencing above FL100 this is mandatory.

Observation flights operating under the 'open skies' treaty squawk 7007. In the London area, 0020 is squawked by the G-HEMS medevac helicopter.

In general, each air traffic service unit in a given area has its own block of codes that it will allocate in turn to each aircraft that comes under its control. Trying to keep track of loads of 4-digit codes all over the radar screen isn't easy. The

radar equipment incorporates a computer that is loaded with a lookup table. When the squawk is known, the aircraft's flight number, callsign or registration can be looked up. It is this information that is displayed on the screen. Remember that the aircraft only sends a 4-digit code; it's the groundbased computer that translates the code into a flight number and this process is called 'code-callsign conversion'. It's also possible to tag the flight number with the aircraft's destination, usually as the last two letters of the ICAO aerodrome locator. For example, LL will show up if the flight is going to Heathrow (as the ICAO designator is EGLL).

As well as the basic squawk code, the transponder is also able to transmit flight level. This is the altitude reading that would be obtained with the altimeter's subscale set to 1013mb. If the actual setting is different, the transmitted

level and the altimeter indication won't be the same. If it appears that the transponder is misreading then the controller will ask the pilot to squawk 0000, indicating that the radar image is now unreliable.

Some history.

SSR first began in the second world war as IFF (Identification Friend or Foe). The allies had the advantage of more highly-developed radar, and introduced a method of signalling to ground stations that the received image was of a friendly aircraft. This was later developed into the SSR system we know today. Some continental pilots still call it IFF! It was vital that the enemy was never able to fool our radar by sending out the 'friend' signal; so it was hoped that no IFF units would fall into enemy hands. In case an aircraft carrying IFF equipment crashed behind enemy lines, all IFF sets were fitted with self-destruct explosives. If

Abbreviations

Boeing

feet

flight level

Leaflet

millibars

megahertz

Organisation

AIC

CAA

C.W.

GASIL

ICAO

mb

MHz

TACAN

FL

you are ever offered such a piece of equipment, make sure it's safe before handling it! Next time, I'll develop this subject further by explaining the three main transmission modes of modern airborne SSR.

The next three deadlines (for topical information) are September 15, October 13 and November 10. Replies always appear in this column and it is regretted that no direct correspondence is possible. Genuinely urgent information/enquiries: 0181-958 5113 (before 2130 local please).



IN STOCK FOR IMMEDIATE DESPATCH

EDITION 5 OF OUR POCKET UK VHF/UHF AIRBAND FREQUENCY GUIDE

Issue 5 of our best selling truly pocket sized frequency book. Fully updated and this year includes 4 letter Airfield Codes and 2 & 3 letter Airline Codings.

PRICE HELD FOR THIS YEAR: §4.45 POST PAID

STILL AVAILABLE:-

THE AIRBAND JARGON BOOK – PRICE: \$6.95 POST FREE

This book offers in one publication, a very down to earth guide of Air Traffic Control and the fundamentals of Airband Radios, and in the process the reader learns a lot about an aircrafts instruments. It will not only appeal to the complete beginner, we are sure even the most avid aviation enthusiast will find it a most interesting and informative read, as some subject matter is unique and not covered in other Airband and ATC Guides. If you still can't fathom out what is being said on your airband, this is THE book for you.

ON THE FLIGHT DECK VOL 1 – VIDEO – £15.95 POST PAID

 $5\ varied$ flights giving nearly $2\ hours$ of aviation video with full ATC chit-chat.

We also stock Airband Radios, Scanners, Accessories, Antennas and have over 700 Aviation Book titles in stock, plus good advice always available. Now in our 9th year. If you can't visit send for our latest catalogue. For immediate despatch order direct, we accept VISA, ACCESS, Am-Ex, Diners etc.

Or call in, we are open 7 till 7, 7 days a week.

THE AVIATION HOBBY CENTRE

1ST FLOOR MAIN TERMINAL BIRMINGHAM INTERNATIONAL AIRPORT B26 3QJ TEL: 0121–782 2112 FAX: 0121-782 6423

SKY-NEWS

Aeronautical Information Circular

continuous wave (Morse code)

General Aviation Safety Information

Civil Aviation Authority

International Civil Aviation

TACtical Air Navigation

SYNOP now available for most PC decoders

SkyComm have released a new version of the popular Skyview Systems SYNOP program aimed at users of third party decoders.

The 5 figure groups that many people decode from a RTTY signal can now be turned into impressive weather maps by using "Weather Chart", developed from their present SYNOP product.

So if you can decode RTTY and save it to disk using your PC, then you can now have ability to convert those 5 figure groups to intelligent data.

Skyview WeatherChart Only £49.95

Icom Control Software with New Interface

Computer aided control of lcom receivers will now be a lot more affordable thanks to the latest version of ICRX from Skyview Systems.

The latest version is supplied complete with RS232 interface known as the IF-ICOM, which is contained within a 25 pin D-Type connector.

ICRX provides a host of features including signal meter, frequency control, large frequency display, squelch and a data base memory management system.

ICRX£44.95

Skyview Communications

Skyview House, Alresford, Essex CO7 8BZ Tel: 01206 823185 Fax: 01206 825328

Scanning

irst, an apology. If you've written to me recently and have not seen your name in print, don't despair! In between ending college, finding temporary accommodation between terms in June - September, and starting work during the vacation plus running the car to various shows, I've mislaid some of the letters I tend to use to fill the column with. I'll get them....once I've organised my filing system again! Once September comes and I'm back to square one and better organised, of course - we should be back on track. Meanwhile, keep the letters coming!

There's some interesting mail this month, covering the usual wide variety of topics associated with scanning. One interesting postcard came to me via Quiberon and Godfrey Manning who writes the 'Airband' column in the magazine. Godfrey had just come from a bridge visit aboard the ferry Acadie and reports some facts about the equipment carried. The vessel's callsign is FV 7722, that she would use in communications with other vessels and shore stations on h.f. (m.f.). For example, if calling coast radio stations. For v.h.f. comms she would use her name. Built in 1971. she maintains a watch on the international distress frequency of 2.182MHz and v.h.f. Channel 16. Her port ops are carried out on Channel 9 and the company ship-toship channel is 15. She trades between Quiberon and Belle-Ile, in Brittany, with a sister ship. My thank's to Godfrey for that and no, it wasn't me at Wendover Canal Festival with my Clubman! I was at Coombe Abbey, however, at the Mini Owners Club first National!

A letter from W. B. Atkinson of Denton, in Manchester, included a press clipping concerned with the story of how a rogue EPIRB sparked off a full-scale air sea rescue search. The EPIRB in question - one of many false alarms that go on at the rate of 96% according to the Radiocommunication Agency - was just one of many incidents discussed at a conference in Manchester in May of this year. It was found in a bag at the airport after being pinpointed by investigators. Other discussions told of High Frequency industrial drying ovens and illegally modified CBs causing interference to Greater Manchester's Fire Services and also the sad case of a watchkeeper on a berthed ship at Barrow who left the handset switched on - blocking out Channel 16 and imperilling the lives of many users by this action. This

time, I'm glad to report that no scanner users were mentioned showing that the RA also hassle service users - but illustrating quite clearly that even qualified users can make mistakes. Mr. Atkinson questions the ease of purchase of equipment such as this - perhaps second hand or even stolen - and wonders if it is not time such equipment carried a warning regarding its capabilities? EPIRBS do not 'sound off', and you have no indication from the set that it is working - until a rescue helio appears. overhead! However, many people would not know what it looks like and therefore would not have a clue about the capabilities of the set. It brings to mind the true story of an offshore worker - from one of the rigs - who pinched a beacon,'for fun' whilst offshore and, on arrival home, threw it on top of his wardrobe

....to be woken, during the early hours of the next morning, by a Coastguard helicopter hovering above the house! Yes, a prosecution followed - and rightly so. Word of advice, be careful when buying at boot sales if you're unsure of the equipment being offered.

R. Dalton of Ashford, in Kent, writes in asking where he can hear the UNPROFOR Bosnia ops. Not on v.h.f., I'm afraid! This operation is mostly h.f. work, and you'd need a high frequency receiver to be able to monitor any Bosnian ops. There are many frequencies available but I would point you in the direction of Graham Tanner who edits the 'SSB Utility Listening' column in the magazine. This is where any s.s.b. utility workings would be. Scanning ranges are mainly UK based! Again, Interproducts carry a title concerned solely with this sort of listening and I'd advise you to search out their ad on page 75 and get a copy of their

John Hepburn writes, again, with some interesting aircraft frequencies gleaned from a sortie at Newcastle airport. Using a PRO-50, John allied this to his existing PRO-30, and set out to monitor as much as possible. I've reproduced them here, with the additional gen that most are ground services.

John goes on to say that you don't need an a.m. radio to stay busy at airports and I agree with him! Monitoring is not just about flights - and extra activity only adds to the sense of knowing what's going on. Many thanks for those, John.

A letter from **Paul Dexter** of Shipston-on-Stour asks if anyone is

NEWCASTLE AIRPORT GROUND SERVICES

| | 119.700 | Tower. a.m. | 456.975 | Brittania Airways. |
|---|---------|-------------------|---------|-----------------------------|
| | 124.375 | Approach. a.m. | 458.375 | Internal Paging. |
| | 455.650 | Grass Cutting. | 459.125 | Brittania Airways Cleaners. |
| | 455.750 | Tower. | 459.325 | Passenger Control. |
| i | 455.812 | Baggage Handling. | 459.400 | British Airways. |
| | 456.137 | Stores. | 460.112 | Passenger Info. |
| | 456.450 | Airport Security. | 460.925 | Airport Mobiles. |
| | 456.450 | Engine Fitters. | 461.100 | Tower. f.m and following. |
| | 456.612 | Tower. | 461.112 | Luggage Control. |
| | 456.662 | Stands Services. | 461.162 | Baggage Loading. |
| | 456.900 | Refuelling. | | |
| | | | | |

interested in monitoring Fire Brigade transmissions? Paul wonders if whether anyone would like to correspond with him on this aspect of utility monitoring and, if so, to contact him at: 6 Gerrards Road, Shipston-on-Stour, Warwickshire CV36 4HH.

Paul also mentions the letter from a reader experiencing interference by a data signal - possibly from a mobile data unit - to airband comms. He suggests that the signal could well be from this source. His answer? When the interference starts, look for a fire engine! If one leaves the station shortly after the data burst, then this is the problem. If not, then it isn't. So simple as to be obvious, really!

Again, Paul mentions that I'm reluctant to publish Police frequencies, but have no qualms about doing the same for other users. I agree that this is a bit of a grey area but the publication of Police frequencies seems to me to be courting trouble. Ambulance frequencies are put in as a 'maybe' you may find them there or you may not. However, by using the word 'police', I feel I'm opening myself to prosecution simply as I'm suggesting they are there. Does that make sense? I believe that the day publish one frequency and tie in it with a particular force is the day I'll have a visit or receive a summons. In my position I have to be very careful about this and while I'm not backing down, I don't believe in courting trouble either! Best left as it is, I think!

Whilst in this area, it's time I very briefly outlined MASC - Marconi Advanced SCrambler - which is slowly but surely coming in on 'sensitive' frequencies. In its most simplistic form MASC is a circuit board that can be fitted to radio sets to block off reception by

unauthorised users. It uses analogue methods - known as spectral rotation - that changes the audio frequency of voice. It mixes, if you like, the frequencies in the human voice with a higher audio frequency and results in the 'Donald Duck' copy you may hear on the air. You may be able to ID the odd word here and there but otherwise it's unintelligable - and therefore secure.

Key numbers are programmed into the circuit board - there are about 100 000 000 000 different combinations available! This allows keys to be changed should the set fall into the wrong hands, thus making it useless at a stroke to the 'new owner'. MASC transmissions are recognised by small data bursts at the start and end of every transmission. These bursts give the ID to a control room operator of the officer calling in, and are useful in making a 'silent ID' if there is trouble - if attacked, for example, the officer does not need to do anymore than press the p.t.t. switch.

MASC is recognised by the Home Office and ACPO -Association of Chief Police Officers as being a system that will ensure 100% secure transmissions in the future although many police forces and special units already have MASC capability. Some examples are the Philips PRP74 u.h.f. hand held, the Icom IC-H10SR v.h.f. hand-held and the Racal Cougar PRM 4515 - known in the military as PRC 394 series. PRC 394 = personal. 395 = base. 396 = vehicle. 397 = manpack. These secure sets mean that interception of frequencies is impossible for the average scanner owner and should a descrambler become available for systems like MASC, then I would envisage severe retaliation by the Home Office, the RA and Police

Authorities. The future of interception of such transmissions grows less and less as many military trained communications system experts freelance for work outside of the dwindling defence market. Even if some of those experts build a descrambler, the marketing of it would be instantly banned. Rightly so, given the sensitive nature of police work.

Paul Wey, who edits and produces *The Scanning Report* has sent me a list update and, whilst looking through it, I've noticed many frequencies marked as 'Unid' - radio shorthand for unidentified. Can any readers place positive IDs on the following frequencies? All are in the Birmingham / West Midlands area.

441.925 / 453.925 443.025 / 456.525 453.050 / 453.125 453.700 / 441.150 456.800 / 453.175 461.3375 / 164.975 461.3375.

My own listings show these to be in various areas - but I hesitate to use them as I feel certain they're wrong. I'd be grateful if any readers could possibly ID them. If they are

STEEPLE MONITOR VHF/UHF AIRBAND

| Frequency | ID | Comments |
|-----------|------------------|---|
| 119.000 | Juliet Romeo | Brize Radar. |
| 123.200 | UNID | UNID - ID Req. |
| 123.300 | Benson. | |
| 126.550 | Wycombe Air Park | ID needed. |
| 128.600 | VOLMET | LONDON South. |
| 129.550 | 'X-Ray 2' | Luton. |
| 315.750 | Uniform 71 | Possibly Bulldog of UAS TXing to Lyneham / Abingdon |
| | | SRE or Benson. Note - was heard asking for 'VMC on SRE' |

'sensitive', then I'll communicate with Paul direct. Please send in all lists to the column.

Plug now for a club I'm a member of. Numbers monitors will know about ENIGMA - the European Numbers Information Gathering and Monitoring Association - and I have written a piece which will shortly appear in the magazine entitled 'Counting by Numbers'. Very briefly, if you are caught up in wondering what numbers stations are about, what single letter beacons do and

who on earth 'The Lincolnshire Poacher' is, why not write for further information to:

BRC Enigma Newsletter, 17-21 Chapel Street, Bradford, West Yorkshire BD1 5DT. ENIGMA can be E-mailed on the following: mikec @ praxis. co. uk

That's All

To round off this month, I'm enclosing a list of airband frequencies heard here at my

temporary location in Steeple Claydon, Bucks. It should illustrate how lucky I am being 'dah'n sarf' - and on top of lots of action! The following were heard on the VT-225 and AoR AR-2000, on whips. I've yet to get my antennas up for h.f. and v.h.f./u.h.f.

In the meantime, good listening - and keep on writing!

ARTG RALLY

Sunday 10th September 1995

Sandown Exhibition Centre, Esher, Surrey

For all interested in:

Amateur Radio,
Datacommunications,
Computing and Electronics.

FREE PARKING
BRING AND BUY
CATERING AND
LICENCED BAR
OVER 250 TABLES

All for only £Z

(OAPs £1.50 under 14 s free if accompanied by an adult)

Further details from:

Peter Nicol, 38 Mitten Avenue, Rubery, Birmingham B45 0JB Tel: 0121 680 5963 Mobile 0374 921531

1995/96 GUIDE TO FAX RADIO STATIONS

15th edition • 452 pages • £ 29 or DM 60

This manual is the international reference book for the fascinating worldwide meteofax services: 76 radiofax stations on 283 frequencies, 20 telefax services and 41 weather satellites are described in full detail, including the latest transmission schedules of Bracknell Radiofax and Telefax, Royal Navy HQ and METEO-SAT. Additional chapters cover abbreviations, call signs, equipment, regulations, standards, technique, and test charts. Here are that special charts for aeronautical and maritime navigation, the agriculture and the military, barographic soundings, climatological analyses, and long-term forecasts, which are available nowhere else: the most comprehensive international survey of the "products" of weather satelites and meteofax services from all over the world now covers 439 sample charts and pictures

Klingenfuss
1995 / 1996
GUIDE TO FAX RADIO STATIONS

Fifteenth Edition



Further publications available are the famous *Guide to Utility Radio Stations, Air and Meteo Code Manual, Radioteletype Code Manual, CD* or *MC Recordings of Modulation Types* and our unique new *Super Frequency List on CD-ROM.* We have published our international radio books for 26 years. Please ask for our free catalogue with recommendations from all over the world. For a recent book review see *SW Magazine* August 1994 page 60. All manuals are published in the handy 17 × 24 cm format.

Do you want to get the *total information* immediately? For the special price of £ 135 / DM 290 (you save £ 29 / DM 60) you will receive all our manuals and supplements (altogether more than 1900 pages!) and our *Modulation Types Cassette*.

Our prices include airmail postage within Europe and surface mail postage elsewhere. Payment can be made by cheque or credit card - we accept American Express, Eurocard, Mastercard and Visa. Dealer discount rates on request. Please fax or mail your order to ⊜

Klingenfuss Publications

Hagenloher Str. 14 • D-72070 Tuebingen • Germany Fax 01049 7071 600849 • Phone 01049 7071 62830



DATONG ELECTRONICS LIMITED Tel: 0532 744822

Clayton Wood Close West Park Leeds LS16 60E Fax: 0532 742872

For products you can rely upon to give amazing results

For information on Active Antennas, RF Amplifiers. Converters, Audio Filters, the Morse Tutor and Speech **Processors** send or telephone for a free catalogue and selective data sheets as required.

All our products are designed and made in Britain. Orders can be despatched

within 48 hours subject to availability.



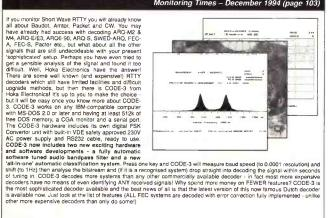


— VISA AND ACCESS WELCOME —



HOKA CODE-3 UK Version

...the standard against which all future decoders will be compared... Monitoring Times - December 1994 (page 103)



GMDSSiDSC, Latest mantime system
SPECIALS: Procolo, Coquelet 8 & 13.
TORG10/11, ROU-FEC (alsa RUM-FEC)
HC-ARO, HNG-FEC
SYNOP: Decodes AAXX & BBXX meter.

SYSTEMS

- YYSTEMS:

 More Murralatura speed follow. On screen WPM indicators in More Murralatura speed follow. On screen WPM indicators ITTV/Baudot/Murray/TR2/CDITT2 plus all bit inversions AVX52 Pacture with secentive callegin mortoning, 300 Baud Factors, all Filmed Pactures, at 1024/266 parels | Factors, at 1024/266 parels | Factors, at 1024/266 parels | AVX00pc. Ms. 1 and I with all inversion intendeduces (also SPIC ACCESS | AVX00pc. Ms. 1 and I with all inversions at 1024/266 parels | AVX00pc. Ms. 1 and I with all inversions | AVX00pc. Ms. 1 and I with all inversions | AVX00pc. Ms. 1 and I with all inversions | AVX00pc. Ms. 1 and I with all inversions | AVX00pc. Ms. 1 and I with all inversions | AVX00pc. Ms. 1 and I with all inversions | AVX00pc. Ms. 1 and I with all inversions | AVX00pc. Ms. 1 and I with all inversions | AVX00pc. Ms. 1 and I with all inversions | AVX00pc. Ms. 1 and I with all inversions | AVX00pc. Ms. 1 and I with all inversions | AVX00pc. Ms. 1 and I with all inversions | AVX00pc. Ms. 1 and I with all inversions | AVX00pc. Ms. 1 and I with all inversions | AVX00pc. Ms. 1 and I with all inversions | AVX00pc. Ms. 1 and I with all inversions | AVX00pc. Ms. 1 and I with all inversions | AVX00pc. Ms. 1 and I with all inversions | AVX00pc. Ms. 1 and I with all inversions | AVX00pc. Ms. 1 and I with all inversions | AVX00pc. Ms. 1 and I with all inversions | AVX00pc. Ms. 1 and I with all inversions | AVX00pc. Ms. 1 and I with all inversions | AVX00pc. Ms. 1 and I with all inversions | AVX00pc. Ms. 1 and I with all inversions | AVX00pc. Ms. 1 and I with all inversions | AVX00pc. Ms. 1 and I with all inversions | AVX00pc. Ms. 1 and I with all inversions | AVX00pc. Ms. 1 and I with all inversions | AVX00pc. Ms. 1 and I with all inversions | AVX00pc. Ms. 1 and I with all inversions | AVX00pc. Ms. 1 and I with all inversions | AVX00pc. Ms. 1 and I with all inversions | AVX00pc. Ms. 1 and I with all inversions | AVX00pc. Ms. 1 and I with all inversions | AVX00pc. Ms. 1 and I with all inversions | AVX00pc.

- ARO-N ARO1000 Duples variant
 ARO-ES COPR 515 variant
 Proc. ARO 100 Dead Duples ARO
 Do TUNAZQARO-102 COIR 242 with 1/24 channel
 TUNAZQARO-1024 COIR 242 with 1/24 channel
 FEG. A FEG. DAM-ES-101
 FEG. S FEG. 1000 Simples
 Helscreiber Sprint-Asymch
 Siter RAW (Normal Siter but
 without synchronization)
 ARO-0-70
 Baudot F78bit
 Baudot F78bit

All systems are preset with most commonly seen setting but all can be changed at will. Baud speed to any value between 25-500 Baud, shift from 20 to 1000 Hz. Multi channel systems display ALL channels on screen at the same time. Split screen with one window continually displaying channel control signal status e.g. kille Alphas BetainCis etc., along with all system parameter settings e.g. Unshift on space. Shift on Space, (great for meleos), multiple carnage returns inhibit, auto receiver criti compensation, printer on, system such mode

PRICES (all include VAT at 17.5%): Standard CODE-3 (now includes 'Scope', 'ASCII Save to Disc' and 'Auto Classify') £499 (was £519!) Option 'Specials' '£150 (was £205!), Option 'SYNOP'' £65, Option GMDSS £ 75, Modifications to existing LF3 interface and upgrade of software to v5.0 £125.

Royal Mali 1st Class Post and packing (including full transit insurance) £10.

NTech Communications
8 The Crescent, Wilingdon, Eastbourne, BN20 9RN
Tel/Fax: (01323) 483966 Mobile (0850) 545871

Amateur ARC Radio **Communications** Ltd

TUE TO SAT 10AM-5PM

NO PRICES LISTED THIS MONTH! BECAUSE WE WILL MATCH ANY GENUINE ADVERTISED PRICE. BUT AS OUR REGULAR CUSTOMERS WILL TELL YOU. WE CAN OFTEN DO AN

TEL:01925 229881 Fax: 01925 229882

EVEN BETTER DEAL. WHY NOT PHONE US NOW?

AR-8000

A new breed of radio receiver which combines full computer compatability with advanced wideband receiver technology. I is the ONLY scanner SAVE to cover 500kHz-1.9GHz. Our best selling scanner to date.

RRP £419 95

RRP £449 ARC Price £399

AR-2700

500kHz - 1300MHz Full coverage with f.m. & a.m., optional 20 second voice recording module

RRP £299 ARC Price £269

AR 3000A

100MHz-2036MHz

> with lots of extra features including an RS-232 interface for computer control. Remember the saying "all good things come in small packages" well the AOR-3000

proves it's true. RRP £999 ARC PRICE £?

A superb receiver, very sensitive with a coverage of 500kHz-1650 MHz. One of the most popular scanners we have ever

ARC Price £SPECIAL Kenwood R-5000



The best selling top range communications receiver. Covers 100kHz - 30MHz. s.s.b.,c.w.,a.m. & f.m.

PHONE FOR PRICE

ICOM IC-R7100DC



The ultimate UHF/VHF receiver covers everything from 25MHz-2GHz. 2 year guarantee

RRP £1449 ARC PRICE £1229 Cash/Cheque

UK Scanning Directory

£17.50

Scanner Busters £4.95 Scanmaster QS-200

Mobile Holder £9.95

Scanmaster QS300 Adjustable Desk Holder £19.95

SECONDHAND BARGAINS

| R-2000 + VHF Convertor | £? |
|------------------------|------|
| R-6000 v.g.c | £225 |
| HP-2000 | £199 |
| R-1000 | £275 |
| Bearcat BC-200XLT | |
| SONY AIR-7 | £160 |
| AR-2002 | |
| Realistic PRO-2006 | £175 |
| AR-2800 | £299 |
| FRG-9600 g.c. | £325 |
| Plus Lots More | |

INSTANT FINANCE AVAILABLE at low APR rates

ACCESS ★ VISA ★ SWITCH - ALWAYS WELCOME FREE PARKING AVAILABLE

38 Bridge Street, Earlestown, Newton-le-Willows. Merseyside WA12 9BA

Info In Orbit

Fig. 1: OKEAN-4 image. 1 July 1995.

Those who received the Kepler elements printout at the beginning of July may have been surprised by my written addition that METEOR 3-5 was going to be switched off from 6th!

The mailing list for Kepler elements is now split into two groups - those receiving printouts at the beginning of the month and those receiving them around the middle. Where information on future METEOR/NOAA operations becomes available, it can be included.

Fig. 2: NOAA picture of Britain. June 1994 from Cedric Roberts.

Current WXSATs

As intimated above, METEOR 3-5 ended its long run of sunlight operations late on July 5. This WXSAT was approaching the terminator where illumination is poor, so was a candidate for a rest period. This was the first time that I have been able to find out in advance, what was planned. METEOR 2-21 continued to transmit telemetry in sunlight only, and continues to suffer from an anterna problem, resulting in poor signal strength during parts of most passes.

The WXSAT NOAA-9 came back on earlier than one might have anticipated, following its period of pass co-incidence with NOAA-14. While NOAA-14 is travelling north-bound during early afternoons, NOAA-9 is simultaneously travelling south-bound. Periodically they overlap, and during this period, the resulting mutual interference causes noisy pictures.

NOAAs 10 and 11 are no longer fully operational, but both WXSATs are activated by NOAA (The National Oceanic and Atmospheric Administration) controllers once per day to monitor the onboard systems. OKEAN, the CIS oceanographic satellite, continues to amaze with its multi-spectral pictures - on some occasions nearly all the way down Britain - finally switching off around Bristol! For several days we experienced the south-bound satellite transmitting radar, visible and microwave images during passes that were almost overhead in some instances. Steven Rake, Jim and Hilda Richardson and I recorded a selection of passes, and no doubt others did as well. Steve,

Jim and Hilda sent pictures on disk identical to mine. My favourite of the sequence is this one down across the UK.

OKEAN transmissions do not normally contain just one spectral image. For comparison, METEOR WXSAT transmissions contain either visiblelight images or infrared, and for a long time, they have only transmitted during the sunlight portion of their orbits. NOAA telemetry almost invariably includes both infra-red and visible images, and during the night-time part of their orbits, this

changes to two infra-red channels in slightly different sections of the spectrum, of which one is described as water-vapour infra-red.

Contrastingly, OKEAN carries a microwave sounder and a radar imager, as well as a visible-light scanner. You can see all three images in Fig. 1. the first is the sounder, the second is the radar image, and the larger section contains the visible-light image. As can be seen from this transmission, the radar section is short-presumably due to power constraints.

The number sequence shown on the right edge of the image, represents the status of the onboard hardware. One number can be seen to increment each minute this is the elapsed time since Moscow mid-night.

Letters

It is gratifying to see the interest shown in WXSAT monitoring, and many letters, pictures and disks have been received. There is a feature on readers' pictures in a future Special Edition later this year. Meanwhile, amongst a colourful batch of prints from **Cedric Roberts** of Halesowen, came **Fig. 2**, a NOAA picture of Britain from June last year. Cedric uses a Dartcom system and colour printer.

Roger Ray of Telford now uses a laptop computer running JVFAX version 7, fed by the Martelec interface unit. Roger monitors a number of WXSATs and sent a variety of NOAA and METEOSAT pictures, from which I have selected the NOAA-14 north-bound pass taken on April 2. This shows Spain, Europe, Italy and the UK almost devoid of cloud - a weather situation that has typified spring/summer 1995.

Roger comments that his laptop computer generates less r.f. noise than his desktop machine, producing better overall coverage.

Remember That SAE


I occasionally receive letters requesting considerable amounts of information. One asked for circuit diagrams, lists of addresses of people who might do construction kits, advice on receivers, decoders, image processing, and what else was needed as well as a computer! The correspondent failed to even enclose an s.a.e. As many readers know, I do respond to every letter when a stamped, addressed envelope is included. If you write from 'abroad', please enclose an IRC - international reply coupon.

Geostationary wxsat News

The ending of METEOSAT-3 WEFAX telemetry means that westerly counties of the UK can now receive almost uninterrupted, direct 1691.0MHz WEFAX from GOES-8, currently positioned over the eastern coast of America. From Plymouth, this WXSAT is about 3° above the western horizon.

An improvement in the quality of GOES-8 WEFAX pictures can now be seen. Until July 10 at 1500UTC, the WEFAX images, and other products, were generated using pixels having 4-bits width, that is 0000 - 1111. This corresponds to 16 grey shades. From that time on July 10, the sensor pixel width was increased to 8-bits, that is 00000000 to 111111111, resulting in an increase to 256 grey shades, and a marked improvement in contrast.

Another significant change in GOES-8 operations started the same day with the dropping of the tropical east and tropical west sectors. The



GOES-8 provides a superb collection of images, including some obtained by NOAA-14 during its passages over the poles. During future editions of 'Info' I hope to slot in the occasional image, by way of illustration.

GOES-9 remains in testing mode for some weeks, and is scheduled to finally replace GOES-7, which then becomes a stand-by WXSAT.

GOMS (ELEKTRO) - Scoop?


I have been making enquiries through a very helpful scientist who has contacts within the Russian Air Force section that deals with the GOMS (ELEKTRO) satellite. He called the Mission Control Center, who replied "No, it is in very bad state". Soon after, RSA released information that ELEKTRO was quite good, apparently contradicting his comments. My friend wrote to me saying "in fact, it is simple - there are real facts and there are official releases. But, since I have no deal with GOMS, I do not want to explain something that concerns ELEKTRO. Between us, this satellite was ten years in dock and was launched as fast as an A-bomb missile should be launched!"

Australian Amateur Rocketry

A slight deviation from our normal coverage of space matters but I am sure many readers may be interested in hearing about the latest exploits of the Australian amateur rocket group. Australia has its own space programme, funded by the Australian Space Office (ASO), with a budget, so I understand, of A\$9M in this financial year.

The amateur rocket group receive some funding from the ASO, as part of its educational programme, as well as support from other industry and government organisations (mainly in equipment and supplies) and from annual membership subscription fees.

Ausroc II-2 is an amateur rocket built by the Australian Space Research Institute (ASRI). It was launched on 26 May 1995 from the Woomera Instrumented Range and reached an altitude of just over 2km and a range of about 6km.



want to know what extra equipment is required 'to decode the signal'. Unfortunately, the answer is far from straight forward, because of two separate problems that are not obvious to the beginner.

Make Your Own?

The rocket had 13 sensors on it. including those for monitoring static and dynamic pressure. The apogee searching program used static pressure and a timer to determine when to deploy the parachute. However, the program did not start since it did not detect that the rocket had launched. The engine chamber pressure was used as one of the criteria for detecting launch, but the threshold was set at 2MPa, the normal operating pressure of the engine. The actual maximum pressure reached was 1.3 MPa. The cause of the under-performance is still under investigation but is concentrating on the LOX tank not maintaining its expected pressure. The LOX valve has been ruled out as the cause of the failure. Ausroc II was designed by Mark Blair, while he was an undergraduate. My thanks to Steven Pietrobon of the Satellite Communications Research Centre, University of South Australia.

Beginners - Getting a Good Quality WXSAT Signal

Last month I mentioned that receiving a signal from a WXSAT is not difficult; between two and four operational polar orbiting WXSATs pass over the UK several times each day, so a general purpose scanner, fitted with a length of wire - even indoors - can pick up a signal. The average power transmitted by the WXSATs varies between 3 and 5W; ample for most antennas.

So, if your interest in monitoring WXSATs is limited to getting some sort of signal into your scanner, you need use no more than any conventional antenna; discones, v.h.f. antenna, dipole, Yāgi, Lindenblad, or random-length wire.

Of these antennas, the discone is likely to be the least sensitive, having an extremely wide frequency band for general reception. Most discone users fit a wide-band pre-amp at the discone end, and can expect to receive signals over an extremely wide range of frequencies. Using such a discone and pre-amp, feeding my wide-band scanner, I have easily picked up the 400MHz transmissions from navigation and military satellites of the COSMOS series.

Many of the letters that I receive from beginners comment that they can already hear the WXSATs on their general purpose scanners, and To tune to the 137MHz carrier coming from the WXSAT, we have to use an antenna that is both tuned and properly designed. Several types are possible; the most common being the dipole. It is not difficult to make your own dipole at little cost:

First estimate the length:

wavelength = speed/frequency i.e. approx 300 million miles per second/137 500 000Hz

The result: wavelength = 2.18m.

This is the true wavelength - but a rather unwieldy length. It is easier to cut a dipole to a fraction of this dimension: half-wavelength = 1.09m quarter wavelength = 0.55m

We must allow for the change of velocity of the wave within the dipole - it is about 5% slower than in free space:

actual total length across half-wave dipole = 1.145m.

This is a convenient length, corresponding to half a complete wavelength, therefore called a halfwave dipole. There is no mystery about using a 'half-wave' instead of a 'full-wave' dipole. The generation of 'resonant' signals in a length of wire is a complex subject, but for a specific wavelength, multiples and sub-multiples (we call them harmonics) of this wavelength are all generated by the passing WXSAT (or pager!). We can therefore use shorter lengths of wire than seem suitable at first sight, using these calculations

Signal Polarisation

A properly cut dipole can receive the 137MHz (a.p.t.) signals, but the received strength will only be about one-half of that available. WXSATs of the present generation scan the earth by rotation about their own axis. This rotation affects the nature of the f.m. signal, that contains the picture data in the telemetry transmitted by the satellite. Its spin imparts a circular polarisation to this downlink 137MHz band signal, that means that any antenna to be used for receiving this signal, must be circularly polarised. A number of types of antenna can fulfil this requirement, so the potential user does have a choice, although the frequency band limits this choice somewhat!

Most WXSAT monitors use the

conventional crossed-dipole, phased for right-circularly polarised signals. Phasing is normally done by fitting a phasing-harness; this is an accurately cut length of 75Ω cable, connecting each of the dipole pairs together, so that their signals add constructively to produce the final signal. If the cable length is wrong, or if it is fitted wrongly (connections reversed), the resultant signal will vary wildly, producing unsatisfactory results. Testing a new antenna should be done at ground level before final installation!

Next time we shall look at what the receiver has to do to get a good quality signal out of the 137MHz carrier received from the antenna.

Bulletin Boards

If you have a modem fitted to your computer, you can contact a few BBS that may provide information on WXSAT matters to a varying extent. The following are the main ones - in alphabetical order - that carry relevant information.

Dartcom on (01822) 88249 (protocol 8 bit, 0 parity, 1 stop bit).

This board is mainly for Dartcom customers but can be accessed by anyone, and includes some useful files. Caution should be exercised before downloading large Kepler files that may contain ancient data.

RIG (Remote Imaging Group) on (01945) 440666 (protocol as above)

A very useful board, mainly for members, that provides current Kepler element files and an assortment of useful utility software.

Starbase1 0171-703-3593 and 0171-701-6914 (protocol as above)

This is mainly an astronomy BBS but includes recent Kepler elements and thousands of files and pictures for free downloading. Free messaging facility. Highly recommended.

Timestep (01440) 820002 (protocol as above)

Mainly for their customers but general access is permitted. Maintains recent Kepler elements and a status report.

Future Launches

Shuttle flight STS-73 is scheduled for September 21; the next MIR/Shuttle linkup) is with STS-74 on October 26.

Shuttle Pack

My compiled Shuttle Listing has been in demand, with many requests for additional information. I have therefore put together a Shuttle Pack, that includes the list of Shuttle flights for the next several years (that may change as months go by), and other associated information, including transmission and re-transmission frequencies.

This pack consists of

several A4 sheets and is available by sending 50p with an s.a.e. The data is always the latest available from NASA, and is usually updated several times per week. The basic manifest remains available if you send 20p with s.a.e. As previously mentioned, this is being done as an essentially non-profit making service for SWM readers.

Kepler Elements

Different options are available:
1: For a print-out of the latest WXSAT elements and MIR, send an s.a.e. and 20p coin (or separate stamp). Transmission frequencies are given when operating. This data originates from NASA.

2: I also send monthly Kepler printouts to many people. To join the list please send a 'subscription' of £1 (plus four self-addressed, stamped envelopes) for four editions. 3: You can have a computer disk file containing recent elements for the WXSATs, and a large ASCII file holding current elements for thousands of satellites. A print-out is included, identifying NASA catalogue numbers (for the WXSATs, Amateur Radio satellites, and others of general interest), ideal for computer searches. Please enclose £2 with your PC-formatted disk and s.a.e.

Frequencies

NOAAS 9, 14 a.p.t. on 137.62MHz; NOAA 12 on 137.50MHz; NOAA beacons on 136.77 and 137.77MHz; METEORs use 137.30 and 137.85MHz.; OKEAN-4 uses 137.40MHz for short periods and METEOSAT-5/GOES-8 use 1691.0MHz for WEFAX.



Timestep

PROsat II is used by most leading Weather Satellite enthusiasts. They have come to rely on the vastly superior features of PROsat II. Features such as 1,000 frame full screen full colour animate, 3D, direct temperature readout, latitude-longitude overlays and country outlines from NOAA, and Windows export make Timestep products preferred by most serious users. All satellites are catered for including the awkward Japanese GMS and the very infrequent Soviet Okean series. All current SVGA cards are supported. NOAA images contain full resolution visible and infrared data in a stunning 2.4Mb file!

If you really are serious about Weather Satellites, phone or write us now for a colour catalogue and find out why the world's experts including Arthur C. Clarke use and recommend our equipment.

Timestep



PO Box 2001 Newmarket CB8 8QA Tel: 01440 820040 Fax: 01440 820281

Advanced Weather Satellite users will by now have read about our new TRACK II prediction software. Full screen colour graphics and 6 simultaneous satellites are just some of the amazing features. For the ultimate in detail we offer HRPT digital systems with five 1.1km ground sensors, towns and rivers are clearly visible. For everyday use we also have the PDUS digital Meteosat system that takes 2.5km data every 30 minutes. Timestep PDUS colour animate is used several times a day by Anglia Television because of its very high resolution combined with spectacular colour. Forecasters will appreciate temperature calibrated 30 minute interval images.

A full range of separate Antennas, Preamplifiers, Cables, Receivers and accessories are held in stock.

England



13 STATION ROAD, HORSHAM, WEST SUSSEX RH13 5EZ

Telephone: (01403) 251302 Fax: (01403) 270339

Test Equipment • Components • Accessories Electromechanical • Mechanical • Engineering

VALVES WANTED

TOP PRICES PAID FOR NEW BOXED VALVES SEE LIST BELOW:-

| Px25 MARCONI OR OSRAM GLOBE SHAPE£90 ea | DA30/DA60 G.E.C £80 ea |
|---|-------------------------------|
| | KT66 G.E.C£35 ea |
| | KT88 G.E.C. £50 ea |
| 805/845/211 U.S.A. ORIGINALS£25 ea | EL34 MULLARD£12 ea |
| STC 4212E UK£100 ea | 300B U.S.A. or S.T.C£150 ea |
| | EL37 MULLARD£10 ea |

ALSO WANTED USED VALVES AND OLD VALVE AMP EQUIPMENT

LEAK, QUAD RADFORD, ETC. SEND, PHONE, FAX, LIST, INSTANT DECISION

Decode

All the Data Modes


ne of the problems experienced by many readers is the difficulty in getting JVFAX to work with slower PCs. Having asked for your experiences in a recent Decode I now have enough information to put a few ideas down on paper. Judging by the replies I received, the most common problem is trying to run JVFAX with a 286 based computer whilst using the simple comparator interface. The basic problem here is that the 286 processor is not fast enough to carry out all the tasks set-up by JVFAX. By far the most demanding is the simple comparator interface. Although this is by far the cheapest and most popular type of interface the penalty comes in increased demands on the processor. With this interface, the audio signal is simply amplified to RS-232 levels and applied directly to the computer. The JVFAX software then examines the signal by noting every time the signal crosses OV and then measuring the time between each crossing. This simple, but effective, technique enables the software to work out the frequency of the incoming signal. This information can then be used to decide whether to print a white, black or grey dot on the screen. Whilst all this is going on the computer also has to look after the screen display, look out for keyboard commands and show the spectrum analyser tuning display. So you can see the processor is kept very busy indeed.

One of the most effective ways to improve FAX reception on a slow PC is to invest in one of the specialist JVFAX interfaces that include on-board processing to take the strain of the computer's processor. One of the most popular examples of this is the one produced by Marteleo. For more information see the review in the December 1994 Short Wave Magazine or contact Marteleo Communications Systems, The Acorns, Wyck Lane, East Worldham, Alton, Hants GU34 3AW. Tel: (01420) 82752.

If you want to stick with the simple interface there are a few things you can do to improve the performance.

The first is to alter the maximum interrupt frequency on the main configuration screen. I've shown a sample screen dump to help you find the right field. The standard setting for this field is 7.5kHz but you will probably find a figure of around 3.62kHz will give more consistent results with a 286 based machine. If you're still having problems you can drop the interrupt frequency further if you wish. The next trick is to alter the bits setting shown against the comparator interface in the configuration screen. The normal setting is 8 but this can be changed to 6 or even 4 to improve results. To help make sure you alter the correct field I've highlighted it on the screen. Another very important consideration for users of the comparator interface relates to the use of Microsoft's EMM386 memory manager. On some machines this can adversely effect JVFAX timing resulting in garbage on the screen. The answer is to try disabling the memory manager. One of the best ways to do this and also eliminate any other programs that may cause problems is to create a basic boot disk. You can do this by using the DOS Format command with /S suffix. This formats a new disk and copies over the basic system files. To use the boot disk you need to reset your computer with the boot disk in drive A.

Another problem often facing 286 users is a small hard disk drive. If space is of a premium you can change a couple parameters to minimise JVFAX's usage of disk space. The first is to limit the number of grey levels of your FAX charts. Whilst the maximum is 255 levels you can reduce this in stages to minimise the disk space usage. The minimum is 2 levels which can in itself be useful for FAX charts as the incoming



| C. SETTINGS | STREET, STREET |
|------------------------|--|
| | |
| | |
| | |
| | |
| | Trons |
| | 124 4 6 |
| | 1000 |
| | |
| | -0 Au |
| | 04-0 |
| | 11 17 1 3 |
| 2210.ng2.fwn. | |
| | |
| | UT LOSS |
| | -11 |
| | |
| | |
| Use EMS Instead of XMS | no |
| | Ctrl strings for R/C demodul Nrm |

signal is forced to pure black or white. Another tip is to turn off the quick save option from the miscellaneous settings sub menu, via the configuration screen.

Finally it's well worth getting an up-to-date version of MSDOS as the modern versions come with memory management routines that can be used to free-up memory and so improve the general operation of JVFAX. One of the cheapest ways to do this is to avoid buying the very latest version but go for the previous version. You will usually find that this is available at a much discounted price from the larger dealers or at computer shows and rallies. As the latest DOS is version 6.2 it's probably

worth looking out for version 6.0 [you will find version 5.0 a little less bug filled though - Ed].

That's about it so far but if you have any other handy tips please drop me a line

MCL-1100 Update

Bob Taylor from Momentum Ltd. has just sent me details of a new enhancement available to all MCL-1100 and the earlier DM-1000 data decoders. The enhancement comes in the form of an expansion board that fits inside the decoder. The intention is to use this board to support a whole range of additional features. However, the initial release contains software for synoptic decoding. With this facility you can tune-in to one of the many synoptic RTTY stations such as Bracknell Met on 4.489MHz and automatically decode the five digit groups into plain text weather reports. This opens-up a fascinating new world of weather information that can be invaluable to those with a general interest in weather.

The Momentum implementation supports all the main synoptic modes including: TEMP, TEMP DROP, TEMP MOBIL, TEMP SHIP, SYNOP, AIREP, PILOT, PILOT MOBIL and PILOT SHIP. If you've previously used a decoder with

Decode Special Offers

Here's a summary of the special offers currently available to Decode readers.

IBM PC Software:

JVFAX 7: A full featured FAX and SSTV transceive program with fully automated reception of weather pictures.

HAMCOMM 3: Provides RTTY, ASCII and AMTOR transceive facilities with a built-in translator for decoding SYNOP and SHIP weather reports.

DSP Starter Disk: A selection of digital signal processing programs as described in this month's Decode.

Literature:

Day Watson Beginners List: A chronological listing of reliable signals - essential reading for those new to decoding.

Decode List: Straightforward listing of frequencies logged by Decode readers over recent months.

Complex Modes List: A comprehensive listing by signal type of the

more complex transmission types.

FactPack 1 - Interference: Provides step-by-step guidance for clearing-up common interference problems.

FactPack 2 - Decoding Accessories: Guidance on how to choose those vital accessories from a.t.u.s to speakers.

FactPack 3 - Starting-Out: Advice for those contemplating utility decoding

FactPack 4 - HAMCOMM/JVFAX Primer: Step-by-step instruction to receive your first RTTY and FAX signals.

FactPack 6 - Internet Starter: A selection of tips and explanations to help you cut through the hype.

To receive any of these offers just send a self addressed sticky label plus 50p per item or £1.50 for 4, £2.50 for 6 or £3.00 for 8 items, £4.00 for 9 or more items. If you're ordering JVFAX or HAMCOMM you will also need to send a blank formatted 720Kb disk for each program or just one 1.4Mb disk. For the new DSP starter you will need to send one 1.4Mb formatted disk.

SYNOP facilities you will have discovered that, with so many stations using 75 baud RTTY the decoded text can flash up on the screen too quickly. Momentum have handled this problem with a display buffer and a user selectable scroll speed. This means you can adjust the display speed to render the text readable. This was a great advantage though you will occasionally run into problems with busy stations as the buffer will eventually fill-up and you will start to lose data. However, I think the advantages easily outweigh this occasional problem.

I've yet to see an example of the expansion board, but from the manual it looks very easy to use.

Like many expansion systems, this one has to be factory fitted and the total cost is £129 inclusive of VAT and next day return delivery.

Cheap Internet!

Those of you who've tried the Internet will have discovered that the major disadvantage is 'phone charges. For many this has been because you have to dial a long distance call to make the initial connection to your

Internet supplier

There is help at hand thanks to modern digital switching techniques. Using this technology many Internet suppliers are now able to offer their customers access via virtual Points of Presence or v-PoPs. Using this system, the customer just dials a special local number and the telephone switching system automatically routes the call to a free modem at a distant site. From the customer's point of view you just have to pay for a local call, while the Internet supplier is able to reduce the number of sites he has to maintain so saving on accommodation and maintenance costs. You will find that many suppliers are now offering this service and from my own experience I can recommend the BBC Networking Club that operates through the Pipex network. If you want more information two of the most popular suppliers are: BBC Networking Club, Sulgrave House, Woodger Road, London W12 8QT or Demon Internet Limited, 42 Hendon lane, London N3 1TT. Tel: 0181-349 0063

New Interface

Interfaces for JVFAX and HAMCOMM always attract readers . The latest to come my way is the RSD 116 from CommSlab Ltd. Like many other HAMCOMM/JVFAX interfaces they have managed to fit all the electronics inside a standard 25-way D-type connector. However, in addition to providing the usual receive facilities, the RSD116 includes transmit/receive switching and a filter to tidy-up the transmit tones. The RSD116 is supplied with three unterminated leads for connection to your transmitter or receiver. These were colour coded to facilitate easy identification.

For those with an interest in

transmission there was a miniature potentiometer accessible via a small hole in the D-type connector that could be used to adjust the modulation level.

With all the necessary connections made, the RSD116 performed very well giving good definition on received FAX charts. A look inside the D-type connector showed that the traditional 741 opamp had been replaced by a more modern LF071 amplifier. One of the features that separates this interface from all the others is the level of help provided. The review model was supplied with a draft copy of a manual designed to guide the new user through all the common difficulties with HAMCOMM, JVFAX and PKTMON. This manual included a selection of annotated screen dumps showing very clearly the parameters that have to be adjusted. There is even a frequency listing showing a selection of easy to find stations. As if all this wasn't enough, CommSlab also provide a telephone help-line so you can discuss any problems with someone in the know. For more information contact CommSlab at PO Box 19, Erith, Kent DA8 1LH. Tel: (01322) 330830. My thanks to CommSlab for the loan of the review model.

DSP Update

My DSP coverage to date has generated lots of feedback from readers that is very gratifying. Many have asked if the programs on my DSP disk are available direct from the Internet. You'll be glad to hear that they are and the key files and sites to watch are:

ftp.tapr.org and directory /tapr/SIG/hfsig/upload

files to retrieve = PSATOR23, DSPSND5, FFTSCOP

ftp.ucsd.edu and directory /hamradio/dsp

file to retrieve = dskmodem
Probably the best site to watch for
the latest info is **ftp.tapr.org /tapr/SIG/hfsig/upload**. This is where
Johan Ferrer uploads all his new
programs. As far as I'm aware the
next to look out for is a Windows
based decoding system that uses a
PSA sound card.

The next hot DSP news comes from Mike Kerry G4BMK from Grosvenor Software. Mike has written explaining that he can supply code to adapt the Texas DSK for use with the Grosvenor software transceive programs. As this range of programs are very popular with amateurs, the DSP software should prove very useful. Mike also reports that support software supplied with the DSK is rather crude and can be open to errors. In an attempt to overcome some of the problems. Mike has written his own assembler for use with the TMS320C26 DSK. The really good news is that Mike has made the cross assembler available as shareware. Mike has also very kindly let me include his software in my DSP starter disk. As a result all future orders for this disk will automatically include this new range of software.

Klingenfuss Guide to Facsimile Stations

Joerg Klingenfuss has recently sent me the latest, fifteenth edition of his essential guide for the FAX enthusiast. One of the most obvious changes with the new edition is the inclusion of the year on the front cover. In this case the latest issue is shown as 1995/1996. This may seem a minor point, but if have bought several over the years you have to put them all together to work out which is the latest! This latest version is 48 pages longer than last year's and contains lots of updated information.

The first few sections contain a wealth of reference and equipment information. This is followed by a substantial section covering meteorological satellites. As well as providing basic details of each satellite there were separate sections dealing with APT Predict and FANAS orbital data systems.

For many the main section of this guide is the h.f. frequency list and

schedules. The schedules are particularly valuable with full details of all the transmissions including time and the range of frequencies used. There was also a similar range of detail available for satellite based systems.


The final 300 page section gave examples of the types of charts that can be received. This can be useful not only to decide the type of chart you want to receive, but also to let you see the results you can expect from good quality amateur gear.

The Klingenfuss Guide to Facsimile Stations 15th Edition is an invaluable, if not essential, guide to anyone seriously interested in FAX reception. The guide is available from the SWM Book Store price £20.00 plus P&P My thanks to Joerg Klingenfuss for supplying the review copy.

New Complex List

Thanks to some great work by Day Watson, my complex list has been completely revised. As one of the most experienced listeners Day has got the list off to great start by supplying a complete listing of all his complex loggings. The range of modes spans just about everything that can be decoded using equipment that's available on the amateur market. The new list should be ready for despatch by the time this column gets to print.

Fax from Northwood received using JVFAX on an IBM PS/2 286 PC.



| | | Fre | equen | cy List | | |
|--------------|------------|-------|-------|---------|------|------------------|
| (all in MHz) | | | | | | |
| 6.838 | ALIS | 228.7 | - | | 2210 | Coded Messages |
| 7.520 | Piccolo 12 | 40 | _ | | 1030 | Coded |
| 7.716 | MFSK | 100 | | | 2100 | NATO Military |
| 7.801 | RTTY | 50 | 400 | 9BC22 | 1655 | Tehran press |
| 7.959 | RTTY | 50 | 400 | 9BC23 | 1640 | Tehran press |
| 10.7199 | FAX | 120 | 576 | LRB72 | | Buenos Aires met |
| 10.980 | FAX | 90 | 576 | RDD79 | 1645 | Moscow Met |
| 11.125 | RTTY | 100 | 800 | HZN | 1550 | Jeddah Met |
| 11,133 | RTTY | 50 | 400 | BZG41 | 1653 | XNA Beijing |
| 12.212 | RTTY | 50 | 400 | YZ1234 | 1707 | TANJUG Belgrade |
| 12.806 | FAX | 120 | 576 | NKW | 1452 | USN Diego Garcia |
| 13.3656 | RTTY | 50 | 170 | 5YD | - | Nairobi Met |
| 14.367 | RTTY | 75 | 400 | BZP54 | | Xinhua Beijing |
| 14.502 | SITOR A | 100 | 170 | | 1727 | Cairo Egypt |
| 14.597 | Piccolo 12 | 40 | - | - | 0815 | Coded |
| 14.982 | FAX | 60 | 576 | RBV76 | 1625 | Tashkent Met |
| 19.011 | Twinplex | 100 | - | di- | 1245 | MFA The Hague |
| 20.734 | PACTOR2 | 100 | 170 | | 1215 | UNID |

MOMENTUM COMMUNICATIONS

FOR THE SERIOUS UTILITY LISTENER WITHOUT A COMPUTER



STANDARD FEATURES:

- SMARTLOCK system for easy tuning.
- Full screen of readable text with on-screen tuning indication.
- Automatic decoding of RTTY, CW, FEC (NAVTEX) and ARQ.
- Auto or manual selection of transmission speeds
- Extremely rapid lock onto signal.
- Connection for a parallel type printer.

"Overall the MCL-1100 Easyreader and Starter pack proved to be very compact and effective decoding system." Mike Richards, SMW, May 1994.

NOW AVAILABLE

SYNOPTIC DECODER

SYNOP-TEMP.-PILOT-AIREP

SYNOPTIC REPORT AT MAIN HOURS FROM FINLAND COMPLIED BY HELSINKI (MET INSTITUTE) SYNOPTIC REPORT FROM LAND STATION DAY 16 WIND MEASUREMENTS: TAKEN BY ANEMOMETER FROM STATION AT: SODANKYLA (02836) IN FINLAND STATION TYPE: MANNED - WITH WEATHER REPORT.

********MESSAGE NUMBER 873******

DEUTSCHE LUFTHANSA FLIGHT NO: 470 POSITION: 57N O-20W TIME: 16:04 UTC AIR TEMPERATURE:-57C WIND 100 KNOTS AMERICAN AIRWAYS FLIGHT NO: 109 POSITION: 55N O-30W TIME: 16:04 UTC AIR TEMPERATURE:-46C WIND 74 KNOTS

********MESSAGE NUMBER 704**

BUOY REPORT FROM SHIP (MOBILE) COMPILED BY TOULOUSE (MET CENTRE) IN

AND STRATOCUMULUS TOUTH AND ST

ACTUAL REPORTS

PHONE HOT-LINE FOR DETAILS

₱ 01384 896879 WEA



6 & 7 Clarkson Place, Dudley Road, Lye, West Midlands DY9 8EL

NEW!! SCANCAT GOLD - IMPROVED

Once you use SCANCAT with YOUR radio, you'll NEVER use your radio again WITHOUT SCANCAT!

SCANCAT supports most radios by: AOR, DRAKE, KENWOOD, ICOM, YAESU and JRC (NRD)

Plus PRO-2005,6 & 2035/OS456, Lowe HF-150, and Watkins-Johnson HF-1000 SCANCAT 6.0 FEATURES

- Search between any 2 frequencies.
- Search by ANY increment.
- · Create Disk files.
- Import from most text formats to a working SCANCAT file.
- Log found frequencies
- to files while scanning. Scan Disk Files Frequencies.
- · Spectrum Analysis to Screen OR Printer.

SCANCAT - GOLD FEATURES

- Link up to 15 frequency disk files.
 D-BASE IMPORT w/DUPLICATE filters.
 Link up to 15 search banks.
 IMPORT virtually any database.
- Scan HF & VHF lcom's simultaneously.
- PRINT to ANY printer, or Disk File.
- Automatic BIRDIE LOCKOUT.

- · Search by CTCSS & DCS TONES with PRO2005,6/2035 (& ICOM/DC440).
- MULTIPLE search filters

PLUS - POWERFUL COMMERCIAL FEATURES SUCH AS:

- Demographic search for frequency co-ordination and 2-way Usage Analysis.
- · Detailed logging to ASCII type files with DATE, TIME, Sig Str, Air Time.
- UNLIMITED file sizes with our exclusive SCANCAT filing method.
- · Exclusive "MACRO" control by frequency of Dwell, Hang, Resume.
- Sig. Treshhold and even 6 separate programmable, audible alarms.
 Command line options for TIMED ON/OFF (Unattended) logging/searches.

** SCANCAT is not copy protected - use on as many computers as you need **

Plus, the included SCANPORT allows you to convert your favorite BBS, D Base or text files to a running SCANCAT file: 100+ page manual included. Requires a 640K MS-DOS computer w/RS-232C serial port-hard disk recommended. Manufacturer's Interface not included.

| SCANCAT GOLD£89.00 | OPTOScan 456 kit£299 (£6 s/h) |
|-----------------------------|--|
| SCANCAT 6.0 £49.00 | UPGRADE TO GOLD £19.00 |
| SQUELCH DETECT CABLES£19.00 | from any version PLUS \$5.00 SHIPPING & HANDLING \$7.50 FOREIGN |
| | The state of the s |

COMPUTER AIDED TECHNOLOGY


P.O. Box 18285, Shreveport, LA 71138 Phone. 318-636 1234 (8-5 CST) or FAX 318-686 0449(24 hours)



Also Available in the UK from your favourite dealer inc. LOWE ELECTRONICS & JAVIATION



PHOTAVIA PRESS



THE NEW EDITION OF THE UK'S MOST COMPREHENSIVE AND UP TO DATE HF / VHF / VHF AVIATION FREQUENCY DIRECTORY ATIS - RADAR - TOWER - VOLMET - GROUND - APPROACH AIR TO AIR - AREA RADAR - AFIS - AIR REFUELLING - AIRLINE OPERATIONS - STUDS - SSR SQUAWK CODES - AIR / GROUND RANGES - GROUND OPERATIONS - AEROBATIC TEAMS UK / EUROPEAN CIVIL AND MILITARY AREA RADAR SPACE SHUTTLE - AIR DEFENCE RADAR - ETC

AIRWAYES 95 HAS BEEN COMPLETELY UPDATED WITH OVER 700 NEW OR AMENDED PREQUENCIES. WE HAVE ALSO INCLUDED A VARIETY OF NEW INFORMATION INCLUDING MAPS.

THE MAPS SHOW, TRANSMITTER SITES AND FREQUENCIES, AND ANALYSIS AND FREQUENCIES, AND ANALYSIS AND FREQUENCIES, AND ANALYS ANALYS AND ANALYS ANALYS AND ANALYS ANA

SECTOR & TIMA FREQUENCIES HAVE BEEN FULLY INCORPORATED INTO THE TEXT & MAPS.

THE HF SECTION HAS BEEN EXPANDED AND UPDATED, INCLUDING THE ADDITION OF OVER 450 NEW CIVIL AND MILITARY FREQUENCIES. THIS INCLUDES THE NEWLY REALIGNED US MILITARY HF GLOBAL NETWORK AND THE NEW RAF FREQUENCIES. TO KEEP YOU UP TO DATE, NEW INFORMATION NOTED SINCE PUBLICATION IS SUPPLIED ON AN UPDATE SHEET.

AIRWAVES 95 - AVAILABLE NOW

UK PRICE £7 - 95 / EIRE & EEC £8 - 95 / INCLUDING P & P

THE MILITARY SECTION CONTAINS OVER 6300 CURRENT AND HISTORICAL TACTICAL CALLSIGNS. INFORMATION INCLUDES, CALLSIGN, AIRCRAFT TYPE, AIRARM, CODE, UNIT OR SQUADRON, BASE, PLUS OTHER INFORMATION.

THE MILITARY SECTION NOT ONLY LISTS AIRCRAFT CALLSIGNS, BUT ALSO COMMAND POSTS, GROUND STATIONS. AND OTHER MILITARY RELATED BASE STATIONS. THERE IS ALSO DETAILS OF RAF THREE LETTER TRI-GRAPH CALLSIGNS, AND FOR CERTAIN CALLSIGNS, A NUMERIC ANALYSIS RELATING TO SPECIFIC TYPES, UNITS AND AIRCRAFT.



THE CIVIL SECTION LISTS ALPHABETICALLY, ALMOST 3000 CALLSIGNS IN CURRENT USE WITH AIRLINES, HANDLING AGENTS, GOVERNMENTS AND OTHER OPERATORS, FROM OVER 189 COUNTRIES. THE INFORMATION INCLUDES, CALLSIGN - 3 LETTER ATC PREFIX -AIRLINE or OPERATOR and COUNTRY OF ORIGIN

CALLSIGN 95 IS SUPPLIED WITH AN UPDATE OF THE LATEST TOPICAL CALLSIGN INFORMATION - UK PRICE £ 7 - 95 - EIRE AND EEC £ 8 - 95 ALL PRICES INCLUDE P & P / CHEQUES / EUROCHEQUES / POSTAL ORDERS / PAYABLE TO PHOTAMA PRESS / SORRY - NO CREDIT CARDS

21 DOWNLANDS - PULBOROUGH - WEST SUSSEX - RH20 2DQ TEL: 01798 - 872100 Email: airwaves@photav.demon.co.uk

Long, Medium and Short Waves

number of new commercial stations are now operating in the medium wave band and several more are in the pipeline. They hope to attract a regular listening audience but most people prefer to listen to the stations they know and like, so they may well run into difficulty.

To enable them to judge if their efforts are really worthwhile these stations will need feedback from listeners, so be sure to tell them what you think about their programmes when sending a reception report to them.

Long Wave Reports

Note: I.w. & m.w. frequencies in kHz; s.w. in MHz; Time in UTC (=GMT). Unless otherwise stated, all logs were compiled during the four week period ending June 30.

Over in Canada Alan Roberts (Quebec) has been searching the band at night in the hope of hearing some of the l.w. broadcasters on this side of the Atlantic. Although June seems an unlikely time of year for this type of activity, Alan observed during last summer, also the one before, that a few night-time mid-summer openings occur. He was able to confirm this again on June 18, because just before 0300UTC he picked up a religious broadcast from Radio Monte Carlo via Roumoules (1400kW) on 216kHz. It was followed by a station ident, the Monaco anthem, a time check and the news in French.

Medium Wave Reports

There were no reports of m.w. transatlantic signals reaching the UK in June. This was not unexpected, because the long hours of daylight and the five hour time difference resulted in only a short period when darkness existed along the whole length of the path between E.Canada, or E.USA and the UK.

In contrast, the broadcasts from some stations in N.Africa and the Middle East were received here at night. An extensive log was compiled by **George Millmore** in Wootton, loW. On June 20 the conditions proved to be well above average and he received the sky waves from the SER 10kW outlet at Las Palmas, Gran Canaria on 1008, which rated SIO323 at 2150. He was surprised by the strength of the signal from Duba, Saudi Arabia on 1521, which was peaking SIO434 at 2255. Over in Co.Down Eddie McKeown

(Newry) picked up the sky waves from the BSKSA 1000kW outlet at Jeddah on 1512, which rated SINPO 25322 at 0155.

Premier Radio, the néw London Christian station, uses five transmitters on three frequencies to cover Greater London and beyond, namely 1305 (N.London, Stevenage, S.London & Crawley); 1332 (Central London); 1413 (W.London & Reading, E.London & Maidstone). Perfect reception (SINPO 55555) on all frequencies was noted at 1800 by Sheila Hughes in Morden. Commenting on their programmes, John Wells (E.Grinstead) says they "make a change from the usual rubbish"

Reports from other areas indicate that their broadcasts are being received over a much wider area than planned! All three channels were logged during daylight by Martin Price in Shrewsbury. Over in Wootton, IoW the ground waves from their outlet on 1413 rated SIO333 at 1415. During the late evening their transmission on 1413 has been received by Roy Patrick in Derby. Reporting from Lanarkshire, **Arthur Grainger** (Carstairs Junction) says "Premier Radio is a real surprise. At night it can boom in on 1413 at SIO444 and what a lovely wee service this is. I wonder if any other Northern DXers have found the same. I did surprise one presenter by entering into a phone-in competition one evening"

Also attracting attention is another new station, namely Viva 963, which is aimed at female listeners. Although their programmes cover such topics as women's views on the daily news, the environment, men, sex and shopping, it is hoped they will attract a number of males too! Their transmission for London and the South East on 963 was rated 44444 at 0647 by

Rhoderick Illman in Oxted. Reports on reception in other areas would be very welcome

Short Wave Reports

The propagation conditions in the 25MHz (11m) band are so unpredictable that all international broadcasters have ceased using it.

Variations in propagation occur daily in the **21 MHz (13m)** band but it is still in use. Sometimes R.Australia's

Long Wave Chart

| Freq (kHz) | Station | Country | Power (kW) | Listener | |
|---------------|---------------|------------|---------------|----------------------------|--|
| 153 | Donebach | Germany | 500 | A,B,C*,D,E*,F,G,H,J,K,M | |
| 162 | Allouis | Fance | 2000 | A,B,C*,D,E*,F,G,H,J,K,L*,M | |
| 171 | Nador Medi-1 | Morocco | 2000 | K* | |
| 171 | Kaliningrad | Russia | 1000 | A.B.F*,H.L | |
| 177 | Oranienburg | Germany | 750 | A,B,F,G,H,K*,L* | |
| 183 | Saarlouis | Germany | 2000 | A,B,D,E*,F,G,H,J,K,L,M | |
| 198 | Droitwich BBC | UK | 50 | A.B.D.E*.F.H.J.K.L*.M | |
| 207 | Munich | Germany | 500 | A,B,E*,F,G,H,K*,L*,M | |
| 216 | Roumoules RMC | S.France | 1400 | A,B,D,E*,F,G,H,I*,J,K* | |
| 225 | Raszyn Resy | Poland | 7 | A,D*,F*,H,J,K*,M | |
| 234 | Beidweiler | Luxembourg | 2000 | A,B,D,F,G,H,J,K,M | |
| 243 | Kalundborg | Denmark | 300 | A.B.D.F.G.H.K.L*.M | |
| 252 | Tipaza | Algeria | 1500 | 8*,D*,F*,K* | |
| 252 | Atlantic 252 | S.Ireland | 500 | A.B.D*.E*.F.G.H.J.K.L.M | |
| 261 | Burg(R.Ropa) | Germany | 200 | K* | |
| 261 | Taldom Moscow | Russia | 2000 | 0*.F* | |
| 270 | Topolna | Czech Rep | 1500 | D*,F*,K*,M | |
| 279 | Minsk | Belarus | 500 | K*.L* | |

Note: Entries marked * were logged during darkness. All other entries were logged during daylight or at dawn/dusk.

| Liste | ners:- | | |
|-------|--|--|--|
| (A) | Paul Bowery, Burnham-on-Crouch. | | |
| (B) | Martin Dale, Stockport. | (H) | Martin Price, Shrewsbury. |
| (C) | John Eaton, Woking. | (1) | Alan Roberts, Quebec, Canad |
| (D) | Sheila Hughes, Morden. | (J) | Tom Smyth, Co.Fermanagh. |
| (E) | Stephen Jones, Oswestry. | (K) | Andrew Stokes, Leicester. |
| (F) | George Millmore, Wootton, loW. | (L) | Norman Thompson, Oadby. |
| (G) | Fred Pallant, Storrington. | (M) | Phil Townsend, E.London. |
| | (A) (B) (C) (D) (E) (F) | (B) Martin Dale, Stockport. (C) John Eaton, Woking. (D) Sheila Hughes, Morden. (E) Stephen Jones, Oswestry. (F) George Millmore, Wootton, loW. | (A) Paul Bowery, Burnham-on-Crouch. (H) (B) Martin Date, Stockport. (H) (C) John Eaton, Woking. (I) (D) Sheila Hughes, Morden. (J) (E) Stephen Jones, Oswestry. (K) (F) George Millmore, Wootton, loW. (L) |

broadcast to Asia via Darwin on 21.725 (Eng 0630-1100) has reached the UK. During favourable conditions it was rated 45544 at 1015 by Ross Lockley in Broxbourne and 43444 at 1030 by **Norman Thompson** in Oadby. It was also received in Gibraltar by Charles Beanland, who logged it as 33223 at 0855.

Also received during the morning were DW via Julich? 21.680 (Eng to S.E.Asia 0900-0950), logged as 24422 at 0930 by Darren Beasley in Bridgwater; R.Portugal Int 21.720 (Port to Africa 0900-1100) SìO333 at 0930 by Philip Rambaut in Macclesfield; BSKSA Saudi Arabia 21.495 (Ar [Holy Quran] to S.E.Asia 0900 1200) 35344 at 1009 by Paul **Bowery** in Burnham-on-Crouch; UAER, Dubai 21.605 (Eng to Europe 1030-1055) 22222 at 1047 by **Vera** Brindley in Woodhall Spa; BBC

via Ascension Is 21.660 (Eng to W/E/S.Africa 1100-1700) SIO222 at 1100 by Phil Townsend in E.London.

After mid-day, R.Ukraine Int 21.800 (Uk WS 0900-1700?) was noted as SIO352 at 1305 by **John Eaton** in Woking; RCI via Sines, Portugal 21.455 (Eng to Europe, M.East, Africa 1330-1400) SIO444 at 1330 by Kenneth Buck in Edinburgh; R.Portugal Int via Sines 21.515 (Port to M.East, India? 1230-1400) 44243 at 1348 in Newry; WYFŔ via Okeechobee, USA 21.500 (Eng, Ger to Europe, Africa 1700-2000) SIO333 at 1745 by **John Slater** in Scalloway; HCJB Quito, Ecuador 21.455 (Eng, u.s.b. + p.c.) 35343 at 2040 by **Michael Griffin** in Ross-on-Wye; WYFR via Okeechobee. USA 21,745 (Eng to Europe 1600-2100?) 22111 at 2042 by **Thomas Williams** in Truro; HCJB Quito 21.455 (Ger [u.s.b. + p.c.]) 22222 at 2315 by Robert Connolly in Kilkeel.

The propagation conditions in the 17MHz (16m) band have

also varied daily. At best, R.Australia's broadcast to Asia via Carnarvon 17.715 (Eng 0100-0900) was SIO343 at 0535 in Woking and 24432 at 0657 by David Edwardson in Wallsend. Also noted during the morning were R.Romania Int. 17.720 (Eng to Pacific areas 0645-0745) 24443 at 0652 in Oxted; R.Pakistan, Islamabad 17.900 (Eng to Europe 0800-0845) SIO544 at 0830 in Scalloway; Israel R, Jerusalem 17.575 (Eng to Europe, Asia, Pacific 1000-1030) 45544 at 1004 in Bridgwater: AIR Delhi 17.387 (Eng to Pacific areas 1000-1100) 24222 at 1057 in Newry; R.Pakistan, Islamabad 17.900 (Eng to Europe 1100-1120) SIO222 at 1100 by **Tom** Smyth in Co.Fermanagh; SRI via Schwarzenburg? 17.515 (Eng. Fr, Ger, It to Far East, S.E.Asia) SIO444 at 1128 in Macclesfield; BBC via Mayhe, Seychelles 17.885 (Eng to E.Africa 0500-1400) 22332 at

1140 in Kilkeel. After mid-day RCI via Sackville, Canada 17.820 (Eng, Fr to Europe, M.East, Africa 1330-1500?) was SIO344 at 1315 in Edinburgh; Africa No.1, Gabon 17.630 (Fr to W.Africa 0700-1600) SIO233 at 1345 in E.London; RTM Tanger, Morocco 17.595 (Fr, Eng to M.East, N.Africa 1400-1700) 44434 at 1610 by **George Tebbitts** in Penmaenmawr; DW via Meyerton? 17.800 (Eng to C.África 1600-1700) SIO544 at 1620 by David Green in Doncaster; Monitor R.Int via WSHB 17.510 (Eng to Africa 1600-2000) 35333 at 1720 in Burnham-on-Crouch; R.Nederlands via Bonaire 17.605 (Eng to S/E/W.Africa 1830-2025) 32222 at 1940 in Truro; WYFR via Okeechobee, USA 17.845 (Eng. to Africa 2000-2300?) 45444 at 2025 in Ross-on-Wye; RCI via Sackville, Canada 17.820 (Fr, Eng to Europe, M.East, Africa 1930-2130) 44444 at 2055 in Gibraltar; VOFC via

Medium Wave Chart

| Freq (kHz) | Station | Country | Power (kW) | Listener | Freq (kHz) | Station | Country | Power | Listener |
|---------------|--|--------------------------|---------------|----------------------------------|---------------|------------------------------------|---------------------------|----------------------|--------------------------------|
| 520 | Hof-Saale (BR) | Germany | 0.2 | J* | 855 | Berlin | Germany | (kW) 100 | A*,8*,G* |
| i31 i31 | Ain Beida Leipzig | Algeria | 600 | J*,M* | 855 | RNE1 via ? | Spain | ? | B*,G*,H*, |
| 31 | RNE5 via ? | Germany Spain | 100 | B,E,G*,H,J*,M G*,H,J*,M* | 864 | Santah | Egypt | 500 | J*,M*,N* A*,H*,J* |
| 31 | Beromunster | Switzerland | 500 | J*,L | 864 | Paris | France | 300 | A,D,G*,H,O |
| 40 | Wayre | Belgium | 150/50 | A,B*,G*.H,J*,L, | 864 | Socuellamos(RNE1) | Spain | 2 | M* |
| 40 | Sidi Bennour | | 000 | M*,N*,0 | 873 | Frankfurt(AFN) | Germany | 150 | A*,B*,G*,H*. |
| ии i40 | Vitoria(EI) | Morocco Spain | 600 10 | H* J* | 873 | Zaragaza/CED) | Coole | 20 | J*,K,M* |
| 49 | Les Trembles | Algeria | 600 | H*,J*,M* | 873 | Zaragoza(SER) Enniskillen(R.UI) | Spain UK | 20 1 | G*,H*,M* J* |
| 549 | Thurnau (DLF) | Germany | 200 | A,B*,E,G*, | 882 | COPE via ? | Spain | ? | G*,J* |
| | - | | | H*,J*,M*,0 | 882 | Washford(BBCWales) | UK | 100 | A,B,O,F*,H, |
| 58 58 | Espoo Rostock(NDR) | Finland Germany | 100 | J*,M* G* | 891 | A1=1 | A1- 1- | 000 000 | J*,L,M,0 |
| 58 | RNE5 via ? | Spain | 7 | B*,G*,H,J*,M*,N* | 891 | Algiers Huisberg | Algeria Netherlands | 600/300 20 | A*,B*,G*,H*,J*,I A,G*,L*,M* |
| 67 | Berlin | Germany | 100 | G*,J* | 900 | Bmo(CRo2) | Czech Rep | 25 | H* |
| 67 | Tullamore(RTE1) | Ireland (S) | 500 | A,B,E,F*,H, | 900 | Milan | italy | 600 | A*,B*,D*,H*,J*,I |
| 67 | RNE5 via ? | 01- | , | J*,L,M*,0 | 900 | COPE via ? | Spain | ? | G*,J*,M* |
| 76 | Muhlacker(SDR) | Spain Germany | 500 | H* A*,B*,E,G* | 900 909 | Qurayyat B'mans Pk(BBC5) | Saudi Arabia UK | 1000 140 | H* |
| | The state of the s | Commony | 000 | ,H*,J*,M* | 909 | M'side Edge(BBC5) | UK | 200 | A,F*,H,M,0 J*,L |
| 76 | Barcelona(RNE5) | Spain | 50 | G*,H*,J*,M* | 918 | Plesivec(Sloven'nR) | Slovenia | 600/100 | A*,B*,H*,J* |
| 85 | Paris(FIP) | France | 8 | A,H,0 | 918 | Madrid(R.Int) | Spain | 20 | H*,J*,M* |
| 85 85 | Madrid(RNE1) | Spain | 200 | B*,G*,H*,J*,M* | 927 | Wolvertem | Belgium | 300 | A,G*,H,M,N*,D |
| 94 | Dumfries(BBCScot) Frankfurt(HR) | UK Germany | 1000/400 | J*,L A,B*,E,G*, | 936 936 | Bremen Venezia | Germany | 100 | G*,H*,J*,M* |
| 34 | (ranklul (fill) | detinariy | 1000/400 | *M,*L,*H | 936 | RNE5 via ? | Italy Spain | 20 | H* H*,J*, M * |
| 94 | Oujda-1 | Morocco | 100 | H* | 936 | Lvov | Ukraine | 500 | A* |
| 94 | Muge | Portugal | 100 | G*,H* | 945 | Toulouse | France | 300 | A*,B*,G*,H* |
| 03 | Sevilla(RNE5) | Spain | 50 | G*,H*,J*,M*,N* | 954 | Brno (CRo2) | Czech Rep. | 200 | A*,H* |
| 12 12 | Athlone(RTE2) RNE1 via ? | Ireland (S) Spain | 100 | A*,B,H*,J*,L,M*,D G*,H*,J*,M* | 954 963 | Madrid(CI) Pori | Spain | 20 | B*,G*,H*,J*,M* |
| 21 | Wavre | Belgium | 80 | A,B*,G*,H, | 963 | Paris | Finland France | 600 8 | B*,G*,H*,J*,M* |
| | | | | J*,M,N*,0 | 963 | Tir Chonaill | Ireland (S) | 10 | L*,M* |
| 21 | RNE1 via ? | Spain | 10 | M* | 963 | Tunis-Djedeida | Tunisia | 200 | G* |
| 21 20 | Barcelona(OCR) | Spain | 50 | G*,H*,J* | 972 | Hamburg(NDR) | Germany | 300 | B*,G*,H*,J*,M* |
| 30 30 | Vigra Tunis-Djedeida | Norway Tunisia | 100 600 | G*,H*,J* B*,G*,H* | 972 | RNE1 via ? | Spain | ? enn/200 | H*,J* |
| 39 | Praha(Liblice) | Czech | 1500 | A*,B*,G*,H*,J*,N* | 981 | Alger | Algeria | 600/300 | B*.F*.G*,H*. J*.M*.N* |
| 39 | RNE1 via ? | Spain | ? | B*,G*,H*,J*,M* | 990 | Berlin | Germany | 300 | G*,H*,J*,M* |
| 48 | RNE1 via ? | Spain | 10 | G*,H*,J* | 990 | R.Bilbao(SER) | Spain | 10 | H*,J* |
| 48 | Orfordness(BBC) | UK | 500 | A.B*,H.J*,M*,0 | 999 | Schwerin (RIAS) | Germany | 20 | M* |
| 57 57 | Neubrandenburg(NDR) Napoli | | 250 120 | G*,H* H* | 999 | Madrid(CDPE) | Spain | 50 | J*,N* |
| 57 | Madrid(RNE5) | Italy Spain | 20 | H*,J*,M*,N* | 1008 1008 | Las Palmas(SER) Flevo(Hilv-5) | Gran Canaria Holland | 10 400 | H*,M* A,B,D,G*,H,M,N |
| 57 | Wrexham(BBCWales) | UK | 2 | A,E,G*,J*,M,N* | 1017 | Rheinsender(SWF) | Germany | 600 | A*,B*,G*,H*,M* |
| 66 | MesskirchRohrd(SWF) | | 300/180 | A*,G*,M* | 1026 | SER via ? | Spain | ? | G*,H*,M* |
| 66 | R.Vilnius | Lithuania | 500 | G*,J* | 1035 | Lisbon(Prog3) | Portugal | 120 | G*,M |
| 66 66 | Lisboa Barcelona(COPE) | Portugal Spain | 135 10 | A*,G*,H*,J* M* | 1044 1044 | Dresden Sebaa-Aioun | Germany | 250 | G*,H*,J* |
| 75 | Marseille | France | 600 | G*,H*,J*,N* | 1044 | SER via ? | Morocco Spain | 300 ? | H*,M* G*,J*,M* |
| 75 | Lopic(R10 Gold) | Holland | 120 | A,B*,D,G*,H, | 1053 | Zarogoza(COPE) | Spain | 10 | G* |
| | | | | J*,K,L,M,0 | 1053 | Talk Radio UK via? | UK | ? | A,B,H,J*,K,L,M,0 |
| 84 84 | Sevilla(RNE1) | Spain | 500 2000 | G*,H*,J*,M* | 1062 | Kalundborg | Denmark | 250 | A,G*,H*,J* |
| 93 | Avala(Beograd-1) Viseu(RDP1) | Yugoslavia Portugal | 10 | A*,B*,G*,H*,J*,M* J* | 1062 1071 | Norte Brest | Portugal France | 100 20 | G*,H* H |
| 93 | Droitwich(BBC5) | UK | 150 | A,B,F*,H,M,0 | 1071 | France-Inter via ? | France | ? | B*,M* |
| 93 | Enniskillen(BBC5) | UK | 1 | L | 1071 | Lille | France | 40 | A,G*,0 |
| 02 | Yerevan | Armenia | 100 | H* | 1071 | Riga | Latvia | 50 | H* |
| 02 02 | Flensburg(NDR) Monte Carlo | Germany Monaco | 5 40 | A,G*,H*,J*,M* A*,H* | 1071 1071 | Bilbao(El) Talk Radio UK via ? | Spain UK | 5 ? | H*,J*,M* |
| 02 | Sebaa-Aioun | Morocco | 740 | M* | 1080 | Katowice | Poland | 1500 | J*,M H*,J* |
| 02 | Zamora(RNE1) | Spain | 10 | M* | 1080 | SER via ? | Spain | ? | G*,H*,J*,M* |
| 11 | Rennes 1 | France | 300 | A,D,G*H,J*,0 | 1089 | Krasnodar | Russia | 300 | G* |
| 11 | Heidelberg | Germany | 5 | A*,G* | 1089 | Talk Radio UK via ? | UK | ? | A,B,H,J*,K,L,M,0 |
| 11 20 | Laayoune Lisnagarvey(BBC4) | Morocco Ireland (N) | 600 10 | н*,М* Н*,J* | 1098 1098 | Nitra(Jarok) | Stovakia Spain | 1500 ? | A*,B*,G*,H*,J*,I |
| 20 | Norte | Portugal | 100 | A*,G*,H*,J* | 1107 | RNE5 via ? AFN via ? | Germany | 10 | G",J" A",G",J",M" |
| 20 | Lots Rd,Ldn(BBC4) | UK | 0.5 | A,B,H,L,M*,0 | 1107 | RNE5 via ? | Spain | ? | G*,M* |
| 29 | Cork(RTE1) | Ireland (S) | 10 | H*,J*,L,M* | 1107 | Talk R.UK via ? | UK | ? | A,B,E,F*,H,J* |
| 29 38 | RNE1 via ? | Spain | ? | B*,G*,H*,J*,M* | 1116 | Pontevedra(SER) | Spain | 5 | G* |
| 38 | Paris Poznan | France Poland | 4 300 | A.H A*,H*,J* | 1125 1125 | La Louviere Deanovec | Belgium Croatia | 20 100 | A,G*,H*,J* J* |
| 38 | Barcelona(RNE1) | Spain | 500 | B*,G*,H*, | 1125 | RNE5 via ? | Spain | ? | G*,H*,J*,M* |
| | | | | J*,L*,M*,N* | 1134 | COPE via? | Spain | 2 | G*,H*,M* |
| 17 | Flevo(Hilv2) | Holland | 400 | A,B*,D,E,G*, | 1134 | Zadar(Croatian R) | Yugoslavia | | B*,G*,H*,J*,M* |
| 17 | Cadiz(RNE5) | Spain | 10 | H,J*,M,N*,0 J* | 1143 1143 | AFN via ? COPE via ? | Germany | 10 | A*,G*,H*,J*,M* |
| 56 | Braunschweig(DLF) | Germany | 800/200 | A,B*,E,G*,H*,M* | 1152 | RNE5 via ? | Spain Spain | 10 | G*,H*,M* H* |
| 56 | Bilbao(EI) | Spain | 5 | f*,G*,H* | 1161 | Stara Zagora | Bulgaria | 500 | J* |
| 56 | Redruth(BBC) | UK | 2 | H | 1161 | Strasbourg(FInt) | France | 200 | B*,G*,H*,J*,M* |
| 35 | Sottens | Switzerland | 500 | B*,G*,H*, | 1161 | S.Sebastian(EI) | Spain | 50 | M* |
| 74 | Sofia | Bulgaria | 50 | J*,M*,N* H* | 1179 1179 | SER via ? Solvesborg | Spain Sweden | ? 600 | M* R G* H* |
| 74 | Enniskillen(BBC) | Ireland (N) | 1 | J* | 1173 | Concording | OMACORII | uuu | B,G*,H*, J*,K*,M*,P* |
| 74 | RNE1 via? | Spain | ? | B*,G*,H*,J*,M* | 1188 | Kuurne | Belgium | 5 | A,E,G*,H*,J*,0 |
| 33 | Burg | Germany | 1000 | G*,H*,J*,M* | 1188 | Reichenbach(MDR) | Germany | 5 | G*,J*,M* |
| 33 | Miramar(R.Porto) Dammam | Portugal Saudi Arabia | 100 | H*,J* H*,M* | 1188 1197 | Szolnok Munich(VOA) | Hungary Germany | 135 300 | H* B,G*,M* |
| 92 | Limoges | France | 300 | H H | 1197 | Virgin via ? | UK | 300 ? | A,B,H,J*,M,0 |
| 32 | Lingen(NDR) | Germany | 5 | | 1206 | Bordeaux | France | 100 | G*,J* |
| 92 | Sevilla(SER) | Spain | 20 | G*,H*,J* B*,G*,H*,J*,M* | 1206 | Wroclaw | Poland | 200 | A*,H* |
|)1 | Munchen-Ismaning | Germany | 300 | B*,G*,J* | 1215 | Virgin via ? | UK | ? | A,B,H,J*,K,L,M,C |
|)1 | RNE1 via ? | Spain | ? | B*,F*,G*. H*,J*,L,M* | 1224 1233 | Virgin via ? | UK Bolgium | ? | H*,L* J* |
| 10 | Madrid(SER) | Spain | 20 | H*,J* | 1233 | Liege Nitra | Belgium Slovakia | 40 | G* |
| 10 | Westerglen(BBCScot) | UK | 100 | B,F*,H*,J*,L,M* | 1233 | Virgin via ? | UK | ? | A,B,H,J*,M,0 |
| 19 | Toulouse | France | 50 | G*,J*,M* | 1242 | Marseille | France | 150 | A*,G*,M* |
| 19 | Warsaw | Poland | 300 | A*,H*,M* | 1242 | Virgin via ? | UK | ? | B,J*,M |
| 19 28 | S.Sebastian(EI) | Spain | 5 40 | E,M* A* | 1251 | Marcali | Hungary | 500 | G* |
| 28 | Freiburg(SWF) Hannover(NDR) | Germany Germany | 100/5 | G*,M* | 1251 1260 | Huisberg SER via ? | Netherlands Spain | 10 ? | G*,H*,M* G*,H* |
| 28 | Oujda-2 | Morocco | 100/5 | H* | 1260 | Guildford (V) | UK | ? | A,H,M* |
| | Barcelona(SER) | Spain | 50 | B*,G* | 1269 | Neumunster(DLF) | Germany | 600 | B,G*,H*,J*,L,M* |
| | | | 200 | A,B*,E,H,L*,N* | 1278 | Strasbourg | France | 300 | H*,M* |
| 28 37 | Nancy | France | | | | | | | |
| | Nancy COPE via ? Rome | Spain Italy | ? 540 | B*,G*,H*,J* A*,B*,D*,G*, | 1278 1287 | Dublin/Cork(RTE2) RFE via ? | Ireland (S) Czech Rep. | 10 400 | A*,B*,H*,J*,L*,I G*,H*,M* |

Italy Note: Entries marked * were logged during darkness. All other entries were logged during daylight or at dawn/dusk.

Country

Spain

Poland

Germany

Hungary Ireland (N)

Italy

Spain

loM

France

Russia

Albania France Oman

Spain

Germany

Ukraine

Luxembourg

Saudi Arabia

Germany

Albania

Monaco

Austria

Spain Russia

Poland

Saudi Arabia

Slovakia Saudi Arabia

Italy

Spain

Tunisia

Spain

Spain

Spain

Ukraine

Italy

UK

Spain

Listener

H*.J* M*

1200 A,B,G*,H*, J*,K,L,M*,P* 1000/150 G*,J*,M*

A,H*,M,0 A*,G*,H*,M* G*,M*

G*,H*,J*,M* G* B,H*,J*,M*

H" A*,G*,H*,J*,M* G*,H*,J*,L*,M* B,H*,I,J*,L*,M* A,D,G*,H,J*,M*,O G*,H*,J*,M* G*,H*

A*,C,G*,H,J*,M*

A,B,G*,H,J*,K C*,G*,J*,K*,M*

H*,M*

C*,D*,H*

500 L* 1000/400 B*,G*,H*,J*,M*

M* M*

G" M" A,8*,D*,G*,H*, J*,M*,0 C,G* G*

D*.G*.H*.J*.M*

M" H",M" C",H",M" H",M" H",J",M" H",M"

G*,H*,J*,L* M* H*,M*

G*,H*,J*,L*,M* G*,J*

1200/600 8*,H*,J*,K,M* 400 M*

(kW)

500 100

300

300 100

100 600

20 300

1000

1500

1200

1600

5 50

600

1000

300

600

1000

600 2000

700

1200 50

150

10

150/450

20

Station

1296

1296

1305

1314 Kvitsov

1323

1341 1341 1341

1350 1359 1368

1377 Lille

1422

1449 1449 1458

1503 1512

1512

1521 1521

1530

1593

1593 1602

1602

Valencia(COPF)

Orfordness(BBC)

Wachenbrunn(RMWS)

Lakihegy Lisnagarvey(BBC) Tarrasa(SER)

Nancy/Nice Arganda (RNE-FS) Foxdale(Manx R)

8olshakovo Lushnje(Tirana)

Masirah Is(BBC)

RNE5 via ? Heusweiler(DLF)

Nikolayev Marnach(RTL)

Damman

Squinzano

SER via ?

Stargard RNE5 via ?

Wolverte

Jeddah

Duba Vatican R

Sfax

Genova SER via ? SER via ?

Redmoss(BBC)

Lushnje(Tirana) Monte Carlo(TWR)

Wien-Bisamberg

St.Petersburg

Kosice(Cizatice)

Mainflingen(DLF) SER via ?

Holzkirchen(RFE)

Dnipropetrovsk SER via ?

Vitoria(FI)

Vatican F

Berlin

Brest

Rzeszow RNE5 via ?

Rome

- (A) Paul Bowery, 8urnham-on-Crouch.
 (B) Martin Dale, Stockport.
 (C) John Eaton, Woking.
- (D) Sheila Hughes, Morden.
 (E) Rhoderick Illman, Oxted.
- (F) Stephen Jones, Oswestry, (G) Eddie McKeown, Newry. (H) George Millmore, Wootton, IoW.
- (I) Clare Pinder, while in Appleby. (J) Martin Price, Shrewsbury. (K) Harry Richards, Barton-on-Humber
- (L) Tom Smyth, Co.Fermanagh (M) Andrew Stokes, Leicester. Tom Smyth, Co.Fermanagh
- (N) Norman Thompson, Oadby, (0) Phil Townsend, E.London. (P) Thomas Williams, Truro.

Okeechobee, USA 17.750 (Eng to Europe, Africa 2200-2300) 32222 at 2200 by Clare Pinder in Appleby.

Despite varying conditions in the 15MHz (19m) band there is always plenty to interest the listener! Amongst the many entries in the reports were VOA via Kavala 15.205 (Eng to Europe, M.East 0500-0700) rated SIO444 at 0515 by Francis Hearne in N.Bristol; AWR 0515 by **Francis Hearne** in N.Bristol; AWR via Slovakia 15.620 (Eng to Africa 0900-1000) 44444 at 0900 in Newry; DW via Meyerton? 15.410 (Eng to W.Africa 1100-1150) SIO222 at 1100 in Co.Fermanagh; ISBS Reykjavik, Iceland 15.775 (Ic [u.s.b. + p.c.] to Europe 1215-1300) SIO444 at 1240 in Scalloway; R.Japan via Moyabi, Gabon 15.355 (Eng to S.Africa 1500-1600) 32232 at 1500 in Oadby; Voice of Vietnam, Hanoi 15.009 (Eng to Africa 1600-1630) SIO344 at 1600 in F.London: 1600-1630) SIO344 at 1600 in E.London; UAER, Dubai 15.395 (Eng to Europe 1600 1640) SIO533 at 1611 in Doncaster; WVHA via Scotts Corner, USA 15.665 (Eng to Europe, USA 1500-1658) 32332 at 1615 in Kilkeel; Africa No.1, Gabon 15.475 (Fr to W.Africa 1600-1900) 54444 at 1720 in Burnham-on-Crouch; HCJB Quito 15.490 (Eng to Europe 1700-2000) SIO222 at 1728 in Macclesfield.

Later, the Voice of Vietnam, Hanoi 15.009 (Eng, Fr, Sp to Europe 1800-2130) was 35543 at 1801 in Wallsend; RNB Brazil 15.265 (Eng, Ger to Europe 1800-2020) 33442 at 1910 in Woking; Monitor R.Int via WSHB 15,665 (Eng. to Europe 1800-2200) SIO455 at 1930 in

Local Radio Chart

| Freq (kHz) | Station | ILR BBC | e.m.r.p (kW) | Listener | Freq (kHz) | Station | ILR BBC | e.m.r.p (kW) | Listener |
|---------------|---------------------|------------|-----------------|-------------------------|---------------|----------------------------|------------|-----------------|--|
| 558 | Spectrum R | | 0.80 | A,B,C,K,M,O,P,Q,R | 1170 | Hi Wycombe 1170AM | | 7 | B.G.Q.R |
| 585 | R.Solway | В | 2.00 | E.M | 1170 | Portsmouth(SCR) | i i | 0.12 | K,R |
| 303 | Cheltenham(CD603) | | 0.10 | A,C,K,M,O,P,R | 1170 | R.Orwell(SGR) | i i | 0.28 | B.R |
| 303 | Invicta SG (Coast) | | 0.10 | B.K.Q.R | 1170 | Signal R(S.Gold) | i | 0.20 | C,E*,M,0 |
| 30 | R.Bedfordshire(3CR) | В | 0.70 | A.B.C.EK.M.O.P.Q.R | 1170 | Swansea Sound | i | 0.58 | A.G* |
| 30 | R.Cornwall | В | 2.00 | | 1242 | | | 0.32 | |
| | | | | A,K,R | | Invicta Snd(Coast) | | | B,Q,R |
| 57 | R.Clwyd | В | 2.00 | A,E,1*,K,M,N*,Q,R | 1242 | Isle of Wight R | | 0.50 | A,K,R |
| 57 | R.Cornwall | В | 0.50 | K | 1251 | Saxon R(SGR) | | 0.76 | B,E*,M,P,Q,R |
| 66 | Gemini AM | | 0.34 | A,G,K,M,R | 1260 | Brunel R(CI,Gold) | | 1.60 | A,E*,K,N |
| 66 | R.York | В | 0.80 | C.G.M.O.Q.R | 1260 | Marcher Snd(Gold) | 10 | 0.64 | C.E. M.P |
| 29 | BBC Essex | В | 0.20 | B.K.M.O.P.Q.R | 1260 | Sunrise R, Midlands | | 0.29 | E*.0.Q |
| 38 | Hereford/Worcester | . В | 0.037 | A.C.F.G.M.O.P.Q.R | 1278 | Bradford(Gt, Yks) | | 0.43 | J*N |
| | R.Cumbria | B | 1.00 | A,C,F,G,IVI,O,F,G,N | | | | 7 | |
| 56 | | В | | E | 1296 | Birmingham(R.XL) | | | E,J*,M,R |
| 56 | R.Maldwyn | | 0.63 | C,I*,K,M,O,R | 1305 | Barnsley(Gt.Yks) | 1 | 0.15 | C |
| 65 | BBC Essex | В | 0,50 | A,B,C,E*,K,M,O,R | 1305 | Premier R | - 1 | 7 | G,M |
| 74 | Gloucester(3CSG) | | 0.14 | A.M.O | 1305 | Touch R | | 0.20 | A,E*,J*,R |
| 74 | R.Kent | В | 0.70 | B.K.P.Q.R | 1323 | R.Bristol(Som.Snd) | В | 0.63 | A.E* M.R |
| 92 | Chiltern(S.Gold) | i | 0.27 | A,B,H,K,M,O,P,Q,R | 1323 | Brighton(SCR) | ĭ | 0.50 | B,E*,K,Q,R |
| 92 | R.Foyle | В | 1.00 | E.N* | 1332 | Hereward R(WGMS) | | 0.60 | |
| | | | | | | | | | B,C,E*,K,O,P,Q |
| 01 | R.Devon & Dorset | В | 2.00 | A,G,H,I*,K,M,Q,R | 1332 | Premier R | | ? | G,M,R |
| 28 | Chiltern(S.Gold) | | 0.20 | A,B,O,Q,R | 1332 | Wiltshire Sound | В | 0.30 | A,K,R |
| 28 | R.Aire(Magic828) | | 0.12 | C | 1359 | Essex R(BreezeAM) | | 0.28 | B,C,Q,R |
| 28 | R.WM | В | 0.20 | M | 1359 | Mercia Snd(Xtra-AM) | | 0.27 | E*,M,O,P |
| 28 | 2CR(Cl.Gold) | 1 | 0.27 | A,B,K,R | 1359 | Red Dragon(Touch R) | 1 | 0.20 | AM |
| 37 | R.Cumbria/Furness | В | 1.50 | 1× | 1359 | R.Solent | В | 0.85 | A,K,R |
| 37 | R.Leicester | В | 0.45 | A B C G H K M O P Q R | 1368 | R.Lincolnshire | | 2.00 | GOPR |
| | | | | | | | B B | | |
| 55 | R.Devon & Dorset | В | 1.00 | A,G,K | 1368 | Southern Counties R | В | 0.50 | A,B,G,K,Q,R |
| 55 | R.Lancashire | В | 1.50 | C | 1368 | Wiltshire Sound | В | 0.10 | A,K |
| 55 | R.Norfolk | BI | 1.50 | B.G.P.R | 1413 | Premier R | 1 | 7 | BDE GJ KL MR |
| 55 | Sunshine R | | 0.15 | M.O.P.R | 1431 | Essex R(BreezeAM) | | 0.35 | BE*MQR |
| 73 | R.Norfolk | B 1 | 0.30 | B.C.D.G.K.M.O.R | 1431 (| R 210(Cl.Gold) | | 0.14 | AC" E" KR |
| 36 | Brunel R(Cl Gold) | | 0.18 | A.E*.H.K.R | 1449 | R.Peterboro/Cambs | 8 | 0.15 | BGE MOPR |
| | R.Trent(Gem AM) | 1 | | | | | | | B.G.E. M.O.F.N |
| 45 | | | 0.20 | A,B,C,E*,H,K*,O,P,Q,R | 1458 | Fortune | | 5.00 | CE* J* M N |
| 54 | Gemini AM | | 0.32 | A,K,R | 1458 | R.Cumbria | В | 0.50 | E,J* |
| 54 | R.Wyvern(WYVN) | | 0.16 | A,B*,M,O.P,R | 1458 | R.Devon & Dorset | В | 2.00 | A,K,R |
| 63 | Viva 963 | | 7 | E*,H,L,M,R | 1458 | Radio WM | В | 5.00 | M.O |
| 90 | WABC(Nice & Easy) | 1 | 0.09 | C.M.O.PR | 1458 | Sunrise R | Ĭ | 50.00 | A.B.C*,E.K.Q.R |
| 90 | R.Devon & Dorset | В | 1.00 | A,K,R | 1476 | Guildford(M.Xtra) | i | 0.50 | A,C,E*,J*,K,M,Q,R |
| 90 | Hallam R(Gt.Yks) | 1 1 | 0.25 | C.R | 1485] | | | 1.00 | EP , K, IVI, U, N |
| | | | | | | R.Humberside (Hull) | В | | |
| 99 | R.Solent | В | 1.00 | A,H,K,Q,R | 1485 | R.Merseyside | B | 1,20 | C,E,J*,M,N |
| 99 | R.Trent(Gem AM) | | 0.25 | C,O,P,R | 1485 | Southern Counties R | В | 1.00 | A.B.K.O.Q.R |
| 99 | Red Rose(Gold) | | 0.80 | C,E,J*,M | 1503 | R,Stoke-on-Trent | В | 1,00 | A.C.E,G,J*,K*,M,D |
| 017 | Beacon R(WABC) | 1 | 0.70 | A,C,E*,I*,M,O,P,R | 1521 | Reigate(M.Xtra) | | 0.64 | ABCJ* KMOR |
| 026 | Downtown R | 101 | 1.70 | E.N | 1530 | Huddersfld(Gt.Yks) | 1 | 0.74 | C,E*,M |
| 026 | R. Cambridgeshire | В | 0.50 | A,B,C,G,O,P,Q,R | 1530 | R.Essex | В | 0.15 | B.K.Q.R |
| | | B | | | 1000 | | 0 | | D,N,U,N |
| 026 | R.Jersey | В | 1.00 | AR | 1530 | R.Wyvern(WYVN) | | 0.52 | E* J*KMOR |
| 035 | Country 1035 | | ? | A,B,C*,E*,K,L*,M,N*,Q,R | 1548 | Capital R(Cap G) | | 97.50 | A,B,E*,K,P,Q,R |
| 035 | R.Sheffield | , B | 1.00 | C,0 | 1548 | R.Bristol | 8 | 5.00 | A |
| 035 | West Sound AM | 1 | 0.32 | E | 1548 | Liverpool(City G) | 1 | 4.40 | CJ*,M,N |
| 107 | Moray Firth R | | 1.50 | E | 1548 | R.Forth(Max AM) | | 2.20 | E |
| 116 | R.Derby | В | 1.20 | A.C.G.J* M.N*,O.P.R | 1548 | Sheffield(Gt.Yks) | i i | 0.74 | MO |
| 116 | | B | 0.50 | | 1557 | | i | 0.76 | E*P |
| | R.Guernsey | D | | A,G,H,K,R | | Northants R(S.Gold) | , | | |
| 152 | BRMB(Xtra-AM) | | 3.00 | A,O,P | 1557 | Southampton(SCR) | Ī | 0.50 | A.E. K.R |
| 152 | LBC(LondonNewstalk) | | 23.50 | A.B.K.P.Q.R | 1557 | R.Lancashire | В | 0.25 | C |
| 152 | Piccadilly R(Gold) | 1.1 | 1.50 | C.M | 1557 | Tendring(Mellow) | 1 | 0.125 | B.M.R |
| 152 | R.Broadland | 1 | 0.83 | B.C*.J*.R | 1584 | Kettering(KCBC) | | 0.04 | CF*G*HOOR |
| 152 | R.Clyde(Clyde 2) | 1 | 3.06 | E | 1584 | R.Nottingham | В | 1.00 | C,E*,G*,J*,N,O,PR |
| 161 | | 16 | 0.16 | AKOB | 1584 | | В | | A CO M |
| | Brunel A(Cl.Gold) | | | A,K,O,R | | R.Shropshire | В | 0.50 | A,C*,M |
| 161 | R.Bedfordshire(3CR) | В | 0.10 | B,O,O,R | 1584 | R.Tay | | 0.21 | G*,J* |
| 161 | Southern Counties R | В | 1.00 | A,B,K,N*,R | 1602 | R.Kent | В | 0.25 | A,B,E*,J*,K,Q,R |
| 161 | Tay AM | 1 | 1.40 | E | 1000000 | 1/2000000 | 9550 | ARKSEL. | HER SPECIFICATION OF THE PROPERTY OF THE PROPE |
| 161 | Humberside(Gt.Yks) | 1 | 0.35 | C.M | Note: Fr | ntries marked * were loade | d during | darkness | All other entries were logge |
| | | | 0.32 | E | | daylight or at dawn/dusk | | | |

Edinburgh; RCI via Sackville 15.150 (Fr, Eng to Africa? 1900-2130) 23332 at 1951 in Oxted; R.Damascus, Syria 15.095 (Eng. to Europe 2005-2105) 45433 at 2040 in Bridgwater; R.Nederlands via Bonaire 15.315 (Eng to S/E/W.Africa 1830-2025) 33222 at 1948 in Truro; WWCR Nashville, USA 15.685 (Eng to Europe 1100-2100) 33323 at 2057 by Wallace Moodle in Port Seton; WRNO New Orleans, USA 15.420 (Eng to E.USA, Europe 1500-2300) 22222 at 2124 in Woodhall Spa; BCC via Pali, Taiwan 15.125 (Chin 2100-1700) 22332 at 2219 in Gibraltar; HCJB Quito 15.540 (Eng [u.s.b.+ p.c.1 to N.America 0030-0700) 44433 at 0030 in Morden

In the **13MHz (22m)** band R.Austria Int via Moosbrunn 13.730 (Ger, Eng, Fr, Sp to Europe 0400-1800) was SIO444 at 0730 in N.Bristol; SRI via Sottens? 13.685 (It, Eng, Fr, Ger, Port to Australia, S.Pacific 0830-1100) 33333 at 0900 in Truro; R.Norway Int, Oslo 13.800 (Norw [Eng Sun] to Asia 1200-1230) 45433 at 1210 in Bridgwater; R.Vlaanderen Int, Belgium

13.670 (Eng to N.America 1300-1325) 33233 at 1300 in Appleby; SRI via Sottens? 13.635 (Eng. Fr, It, Ger to S.E/S.Asia 1300-1500) SIO322 at 1300 in Co.Fermanagh; R.Nederlands via Flevo 13.700 (Eng to S.Asia, M.East 1330-1425) 44444 at 1330 in Newry; UÁER, Dubai 13.675 (Eng to Europe 1600-1640) SIO533 at 1610 in Doncaster; VOA via Selebi-Phikwe, Botswana 13.710 (Eng. to Africa 1630-1900) 44333 at 1705 by Harry Richards in Barton-on-Humber; R.Pyongyang, Korea 13.785 (Eng to Europe, M.East, Africa 1700-1750) 44334 at 1722 in Burnham-on-Crouch; AWR via Slovakia 13.595 (Eng to Africa? 1700-1758) SIO212 at 1735 in Macclesfield.

Later, RCI via Sackville
13.650 (Fr, Eng to Europe,
M.East, Africa 1900-2130) was
35232 at 1951 in Oxted; WHRI
South Bend, USA 13.760 (Eng to
E.USA, Europe 1500-2200)
32222 at 2017 by Martin Dale
in Stockport; Monitor R.Int via
WSHB 13.770 (Eng to Europe
2100-2157) SIO444 at 2150 in

Edinburgh; RCI via Sackville 13.670 (Eng to Caribbean, S.America 2200-0000) 44444 at 2201 in Woodhall Spa; UAER, Abu Dhabi 13.605 (Eng to USA 2200-0000) 33333 at 2205 in Penmaenmawr; WWCR Nashville, USA 13.845 (Eng to E.USA 1400-0100) 34343 at 2236 in Woking; WJCR via Millerstown, USA 13.595 (Eng 12hrs, Chin 12hrs) 23322 at 2330 in Kilkeel; AWR Costa Rica 13.750 (Eng to America 2300-0100) SIO433 at 0045 in Scalloway.

Broadcasts from many areas have been received in the 11MHz (25m) band. Some came from R.Japan via Kranji, Singapore 11.740 (Eng. Jap to S.E.Asia 0500-1000), rated 13321 at 0712 in Oxted; HCJB Quito 11.615 (Eng to Europe 0700-0830) 55444 at 0730 in Ross-on-Wye; Slovak R.Int, via Velke Kostolany 11.990 (Eng to Australia 0830-0857) 33333 at 0835 in Truro; R.Romania Int, Bucharest 11.940 (Eng to Europe 1300-1400) 44444 at 1345 in Morden; Voice of the Mediterranean via Cyclops,

Listeiners.
(A) Darren Beasley, Bridgwater.

(B) Paul Bowery, Burnham-on-Crouch.

(C) Martin Dale, Stockport.

(D) John Eaton, Woking. .

(E) Arthur Grainger, Carstairs Junction.

(F) Francis Hearne, N. Bristol.

(G) Sheila Hughes, Morden.

(H) Rhoderick Illman, Oxted.

(I) Stephen Jones, Oswestry.

(J) Eddie McKeown, Newry.

(K) George Millmore, Wootton, IoW.

(M) Martin Price, Shrewsbury.

(M) Martin Price, Shremshaph.

(O) Andrew Stokes, Leicester.

(P) Norman Thompson, Oadby.

(D) Phil Townsend, El. London.

(R) John Wells, East Grinstead.

Malta 11.925 (Eng, Ar to N.Africa 1400-1600) SIO444 at 1400 in E.London; WYFR via VOFC Taipei, Taiwan 11.550 Eng to India 1302-1502) 32243 at 1500 in Woking; BBC via Kranji, Singapore 11.750 (Eng to Far East 1100-1800) 33333 at 1503 in Burnham-on-Crouch; R.Pakistan, Islamabad 11.570 (Eng to M.East 1600-1630) SIO333 at 1607 in Doncaster; R.Australia via Shepparton 11.695 (Eng to Pacific areas 1430-1700) 43434 at 1545 in Penmaenmawr; R.Australia via Carnarvon 11.660 (Eng to S.Asia 1430-2100) SIO444 at 1645 in Edinburgh.

Later, R.Bulgaria, Sofia 11.720 (Eng to W.Europe 1900-2000) was 53533 at 1900 in Broxbourne; AIR via Bangalore 11.620 (Eng, Hi to Europe 1745-2230) 33233 at 1930 in Port Seton; R.Moldova Int via Galbeni, Romania 11.580 (Eng to Europe 1930-2000) SIO333 at 1955 in Scalloway; SRI via ? 11.640 (Eng, Fr, It, Ger to Africa 2000-2200) 54544 at 2012 in Bridgwater; R.Kuwait via Kabd 11.990 (Eng to Europe, N.America 1800-2100 33344 at 2033 in Stockport; R.Romania Int, Bucharest 11.940 (Eng to Europe 2100-2155) 44444 at 2100 in Appleby; R.Havana Cuba 11.705 (Eng to Europe 2100-2200) 33233 at 2121 in Newry; R.Japan via Moyabi, Gabon 11.865 (Eng to Europe 2100-2200) 33333 at 2151 in Woodhall Spa; RS Makedonias, Thessaloniki 11.595 (Gr to Europe 0600-2255) 22233 at 2229 in Gibraltar; BBC via Kranji, Singapore 11.955 (Eng to Oceania 1800-0000) 43333 at 2305 in Kilkeel.

Many broadcasters are taking advantage of the conditions in the 9MHz (31m) band. Among those noted were R.Australia via Shepparton 9.860 (Eng to Pacific, Asia 0630-?) 33343 at 0648 in Woking; R.Nederlands via Bonaire, Ned.Antilles 9.700 (Eng. to Pacific areas [u.s.b. + p.c.] 0730-0825) SIO222 at 0730 in N.Bristol; SRI via Lenk? 9.535 (Eng to Europe 1000-1030) 54554 at 1015 in Bridgwater; R.Prague, Czech Rep. 9.505 (Eng to Europe 1030-1057) 44444 at 1030 in Morden; R.Nederlands via Nauen 9.650 (Eng to Europe 1130-1325) 44434 at 1318 in Penmaenmawr; VOA via Tinang, Philippines 9.760 (Eng to S.Asia 1400-1700) 32423 at 1430 in Oadby; R.Tirana,

Tropical Bands Chart

| Freq MHz | Station | Country | UTC | DXer | Freq Statio |
|----------------------------------|--|-----------------------------|--------------|--------------------------|-------------------------------|
| 2.310 2.325 | ABC Alice Springs | Australia | 1938 | Ē | 4.935 KBC (|
| 2.475 | ABC Tennant Creek Zhejiang 1, Hangzhou | | 1939 2217 | E C | Nairo 4.945 R.Pro |
| 2.485 | ABC Katherine | Australia | 1935 | E | 4.950 R.Nac |
| 3.200 3.210 | TWR Manzini Em.Nacional,Maputo | Swaziland Moz'bique | 1951 2140 | D,E,G,N C,E,L,N | Mule 4.950 AIR J |
| 3.220 | Channel Africa | S.Africa | 2017 | D,E,G,H,N | 4.955 R.Nac |
| 3.220 3.230 | R.Kara, Lome R.Sol de Los Andes | Taga Peru | 2145 0330 | B,L H | 4.965 R.Alve 4.965 R.Zап |
| 3.230 | SABC Meyerton | S.Africa | 1905 | B,E,L | 4.970 R.Run |
| 3.240 3.245 | TWR Shona AIR Lucknow | Swaziland India | 1912 0105 | E,N B | 4.975 R.Uga |
| 3.255 | BBC via Maseru | Lesotho | 2053 | C,D,E,G,H,J,L,N | 4.980 Ecos 4.990 AIR E |
| 3.270 3.290 | SWABC 1, Namibia SWABC 2, Namibia | | 2027 | B,C,E,H,L,N,O | 4.990 FRCN |
| 3.300 | R.Cultural | Guatemala | 2019 0055 | B,C,D,E,G,H,N B,D | 5.005 R.Nac 5.005 R.Nep |
| 3.306 | ZBC Prog 2 | Zimbabwe | 2053 | D,E,H,J,L,N | 5.009 R.Ma |
| 3.315 3.320 | AIR Bhopal R.France Int. via ? | India France? | 1728 2118 | E H,N,O | 5.010 AIR T 5.020 PBS- |
| 3.320 | Pyongyang | N.Korea | 2153 | L | Nanc |
| 3.320 3.325 | SABC Meyerton FRCN Lagos | S.Africa Nigeria | 2054 2145 | B,D,E,F,G,J,K C | 5.020 Voz de 5.020 La V d |
| 3.335 | CBS Taipei | Taiwan | 1946 | E | 5.020 SLBC |
| 3.345 3.345 | AIR Jaipur AIR Jammu | India India | 0040 1732 | B E | Sce. 5.025 R.Par |
| 3.356 | R.Botswana | Gabarone | 2054 | E,G,H,J,L,N | 5.025 R.Pari 5.025 R.Reb |
| 3.365 | GBC R-2 | Ghana | 2056 | B,C,F,H,I,J,K,M, | 5.025 R.Uga |
| 3.365 | AIR Delhi | India | 1825 | N,O E | 5.030 AVVR 5.035 R.Apa |
| 3.370 | R.Beira | Mozambique | 2011 | E | 5.035 R.Bar |
| 3.375 3.377 | R. Natcional S. Gabrie R.Nacional, Mulenvos | | 0100 1910 | B E | 5.040 Voz de 5.047 R.Tog |
| 3.380 | R.Chortis | Guatemala | 0050 | В | 5.050 Voz d |
| 3.380 3.395 | NBC Blantyre | Malawi | 2059 | E,H,J,N | 5.050 R.Tan |
| .915 | ZBC Gweru BBC via Kranji | Zimbabwe Singapore | 0303 2058 | D B,E,H,K,L,O | 5.055 RFO C |
| .925 | NSB (R.Tampa) | Japan | 2310 | В | 5.060 PBS X |
| .955 .955 | BBC via Skelton R.Budapest | England Hungary | 0305 1910 | C,H,P B,F,G,H,P | 5.060 Sist d 5.065 R.Can |
| .965 | RFI Paris | France | 2225 | A,B,C,F,G,H,M, | 5.075 Carac |
| .980 | VOA via Munich | Cormony | 1000 | 0,P | |
| .985 | VDA via Munich China R via SRI | Germany Switzerland | 1920 2101 | A,B,G,H,O,P H,I | DXers:- (A) Paul Bov |
| .985 | SRI Beromunster | Switzerland | 2015 | B,G,P | (B) Robert C |
| 3.995 3.735 | DW via Julich Xinjiang, Urumqi | Germany China | 2252 2310 | B,C,G,H,N,P,Q B | (C) John Eat (D) David Ed |
| .750 | R.Bertoura | Cameroon | 2103 | H | (E) P.Gordon |
| .750 .760 | Xizang BS, Lhasa ELWA Monrovia | Tibet Liberia | 0025 2051 | B E,H,J,L,N | (F) Sheila Hu (G) Rhoderic |
| .765 | R.Integracao | Brazil | 0216 | H | (H) Eddie Mo |
| .770 | FRCN Kaduna | Nigeria | 2050 | B,O,F,H,J, L,M,N,O | (I) Wallace (J) Fred Pall |
| .775 | AIR Guwahati | India | 1636 | E : | (K) Roy Patri |
| .777 | R.Gabon, Libreville | Gabon | 1907 | B,E,F,L,N,O | (L) Richard F |
| .783 .785 | RTM Bamako R.Tanzania | Mali Tanzania | 2033 2017 | A,B,C,H,J,L,N L,O .< | (M) Harry Ric (N) John Sla |
| .786 | Ecos del Combeima | | 0400 | N | (0) Andrew |
| .790 .790 | Azad Kashmir R. R.Atlantida | Pakistan Peru | 1651 0217 | E H | (P) Phil Town (Q) Thomas \ |
| .800 | R.Nac Amazonas | Brazil | 0005 | В | |
| .800 | AIR Hyderabad LNBS Lesotho | India Maseru | 1716 2020 | E E,H,L,N | Albania 9 |
| .805 | R.Nac.Amazonas | Brazil | 0040 | N | 54544 at Darwin 9 |
| .810 .815 | SABC Meyerton R.diff TV Burkina | S.Africa | 2022 | L | at 1639 i |
| .820 | E.Prov.Huila | Ouagadougou Angola | 2027 | B,H,L L | R.Medite |
| .820 | La Voz Evangelica | Honduras | 0050 | B,N | (Fr, Ar to |
| .820 .825 | AIR Calcutta R.Cancao Nova | India Brazi l | 1721 2301 | E 0 | ŠIO433 a |
| .828 | ZBC R-4 | Zimbabwe | 2050 | E,J,L,N | 9.905 (G |
| .830 .830 | R.Botswana, Gaborone R.Tachira | | 2108 | H | 55444 at |
| | R.Tachira R.Reloj | Venezuela Costa Rica | 2250 0410 | B,M,N,0 N | _ Later, |
| .835 | R.Tezulutlan, Coban | Guatemala | 2300 | N,0 | Europe 2 |
| .835 .840 | RTM Bamako AIR Bombay | Mali India | 1954 0045 | B,D,H,J,L,M,N B,E,M,N | Truro; R.N |
| .845 | RTM Kuala Lumpur | Malaysia | 1644 | Ε | C/W.Afric |
| .845 850 | ORTM Nouakchott R.Yaounde | Mauritania Cameroon | 2250 2110 | B,F,H,L,M,N,O | and 4444 |
| .850 | AIR Kohima | India | 0030 | C,H B,C,M,O | Bangkok 42343 at |
| .860 | AIR Kingsway | India | | | 9.835 (Er |
| .865 | (Feeder) PBS Lanzhou | India China | 1900 2205 | E,J,N,O | 2100 in F |
| .865 | L.V. del Cinaruco | Colombia | 2315 | B,N,O | 9.445 (Er |
| .870 .875 | R.Cotonou R.Roraima,Boa Vista | Benin Brazil | 1952 | C,E,H,J,L,N,O N | in Applet |
| .879 | R.Bangladesh | Bangladesh | 0135 0015 | B | W.Europe |
| .885 | R.Clube do Para | Brazil | 2330 | В,Н | Doncaste |
| .885 .885 | R.Difusora Acreana Ondas del Meta | Brazil Colombia | 0040 2317 | B 0 | 0800-040 |
| .885 | KBC Éast Sce | | | | Costa Ric |
| .890 | Nairobi RFI Paris | Kenya via Gabon | 1843 0402 | E,L H | N.Americ |
| .890 | R.Port Moresby | New Guinea | | E E | Kilkeel. |
| .895 | Voz del Rio Arauca | Colombia | 2340 | B,0 | In the |
| .900 | Pakistan BC SLBC Colombo | Pakistan Sri Lanka | 1634 1702 | E E | WSHB 7. |
| .905 | R.Nat.N'djamena | Chad | 2050 | J | 0400-095 |
| .910 | R.Zambia, Lusaka | Zambia | 2045 | E,J,N | via Monte |
| .915 | GBC-1, Accra | Ghana | 2016 | B,C,F,H,J,K,L, M,N,0 | Europe 0 |
| .915 | KBC Cent Sce | V | 1000 | | Burnham Fr, Sp, Ri |
| | Niarobi R.Cora, Lima | Kenya Peru | 1900 0150 | J D,N | N.Africa, |
| .915 | or or birrie | | 1613 | E E | 7., mod, |
| .920 | AIR Madras | India | | | Spa: R. II |
| 1.915 1.920 1.925 1.925 | | | 0040 2250 | B M | Spa; R.Ti 1600-161 |

UTC DXer Country Gen Sce Kenva 1906 E,J,L,N B gresso cional, nvos Angola 1906 E,J,L,N lammu India 1707 c. de Colombia rorada Brazil 2330 mbia. Lusaka Zambia 2005 E,J,N,0 2325 2050 2300 mbos, Caracas anda, Kampala G,J,L,N B,D,H,K,M,O Uganda del Torbes Venezuela Ext.Service N Lagos Icional, Bata 0045 2130 India Nigeria Eq.Guinea E,H,J,L,N 2053 oal, Kathmandu Idagasikara Nepal 1650 Madagascar 1856 1650 Ē hiru'ouram 0040 Jiangxi hang el Upano, Macas Ecuador 0345 du Sahel,Niamey Niger E.G.J.L.N Tamil Home Sri-Lanka 1719 E J,L,N rakou Benin 2039 belde, Habana anda, Kampala Latin America 0045 2046 B,N J,N N Uganda 0500 Costa Rica Brazil C.Africa 0230 1941 arecida B,C,H,J,L,M,N,D el Upano.Macas Ecuador 0045 2110 0030 jo, Lome le Yopal, Yopal Togo Colombia A,B,H,J,L,M,N,O G,H,J,N,P ızania Tanzania 1943 ayenne (Matoury)French B,N B,N Xinjiang, Urumqi China d'Em Progreso Ecuad ndip, Bunia Zaire 2340 Ecuador Zaire Colombia 0040 A,B,D,F,H,K,L,N,O col Bogata

- wery, Burnham-on-Crouch.

- wery, Burnham-on-Crouc Connolly, Kilkeel. ton, Woking. Iwardson, Wallsend. n Smith, Kingston, Moray. lughes, Morden. ck Illman, Oxted.
- cKeown, Newry
- Moodie, Port Seton. lant, Storrington.
- ick. Derby.
- Reynolds, Guildford. chards, Barton-on-Humber,
- iter. Scalloway.
- Stokes, Leicester
- Williams, Truro.

9.760 (Eng to Europe 1600-1612) 1600 in Broxbourne; R.Australia via 0.615 (Eng to Asia 1100-1755) 54444 in Burnham-on-Crouch;

erranee Int via Nardor, Morocco 9.575 N.Africa, S.Europe 0500-0100) at 1700 in E.London; SRI via Lenk? er, It, Fr to N.Europe 1700-1845) 1709 in Woodhall Spa.

DW via Sines, Portugal 9.615 (Eng to 2000-2050) was 44434 at 2020 in Nederlands via Flevo 9.860 (Eng to ca 1830-2125) 23333 at 2006 in Oxted 44 at 2023 in Gibraltar; R.Thailand, 9.555 (Eng to Europe? 2030-2045) 2030 in Newry; R.Budapest, Hungary ng to Europe 2100-2130) 52432 at Ross-on-Wye; Voice of Turkey, Ankara ng to USA 2200-2250) 43333 at 2200 by; AIR via Delhi? 9.950 (Eng to e 2045-2230) SIO433 at 2220 in er; R.Nac del Paraguay 9.735 (Sp 00) 34553 at 2235 in Wallsend; RFPI ica 9.400 (Eng [u.s.b.+ p.c.] to ca 2330-0000) 22442 at 2335 in

7MHz (41m) band Monitor R.Int via .535 (Eng [Various Sat/Sun] to Europe 55) was 44444 at 0641 in Oxted; TWR e Carlo, Monaco 7.110 (Eng to 0640?-0820) 54444 at 0748 in n-on-Crouch; IRRS Milan 7.125 (Eng, uss, Ger [u.s.b + p.c.] to Europe, , M.East) 24222 at 0908 in Woodhall irana, Albania 7.155 (Eng to Europe 1600-1615) SIO434 at 1605 in Doncaster; AIR via Aligarh? 7.412 (Hi, Eng to Europe 1745-

2230) 34453 at 1805 in Woking; R.Bangladesh, Dhaka 7.190 (Eng to Europe 1815-1900) SIO333 at 1830 in Scalloway; R.Nederlands via Talata Volon, Madagascar 7.120 (Eng to S/E/W.Africa 1730-2025) 43233 at 1848 in Newry; R.Thailand, Bangkok 7.200 (Eng to ? 1900-2000) 42542 at 1941 in Bridgwater; DW via ? 7.115 (Eng to W.Africa 2100-2150) SIO333 at 2100 in Co.Fermanagh; R.Budapest, Hungary 7.250 (Eng to Europe 2100-2130) 54444 at 2100 in Ross-on-Wye; Creating B. via Pospovog 7.370 (Fog. 2000) Croatian R. via Deanovec 7.370 (Eng 2200-2210) 22222 at 2203 in Truro; WRNO New Orleans, USA 7.355 (Eng to E.USA 2300-0300) 35222 at 2303 in Barton-upon-Humber; WJCR Upton, USA 7.490 (Eng to E.USA 24hrs) 33333 at 2340 in Kilkeel; R.Prague, Czech Rep 7.345 (Eng to N.America 0000-0027) 44444 at 0000 in Morden.

Many of the 6MHz (49m) broadcasts are intended for listeners in Europe. Among those noted were R.Japan via Skelton, UK 5.975 (Jap, Eng 0500-0800) SIO322 at 0730 in N.Bristol; R.Vlaanderen Int, Belgium 6.035 (Du, Eng, Fr, Ger 0800?-1200) 44444 at 0924 in Penmaenmawr; R.Austria Int, via Moosbrunn 6.155 (Ger, Eng, Fr, Sp 0400-2300) 44444 at 0929 in Oxted; RFI via Allouis 6.175 (Eng 1600-1700) SIO544 at 1614 in Doncaster; R.Sweden via Horby? 6.065 (Eng. 1615-1645) 55434 at 1630 in Ross-on-Wye; R.Prague, Czech Rep 5.930 (Eng 1700-1727) SIO323 at 1700 in Co.Fermanagh; Polish R, Warsaw 6.095 (Eng 1700-1755) 22222 at 1714 in Woodhall Spa; R.Latvia Int, Riga 5.935 (Eng 1900-1930 Sat/Sun only) 53533 at 1900 in Broxbourne; BBC via Limassol, Cyprus 6.180 (Eng 1700-2200) 32343 at 1906 in Woking; China R.Int, Beijing 6.950 (Eng 2000-2157) SIO444 at 2000 in E.London; R.Sweden via Karlsborg? 6.065 (Eng 2030-2100, also to M.East, Africa) 54555 at 2030 in Burnham-on-Crouch and 44444 at 2054 in Gibraltar; AWR via Slovakia 6.055 (Eng 2100-2158) 53443 at 2103 in Newry; REE via Noblejas? 6.125 (Eng 2100-2200) 54444 at 2100 in Appleby; R.Korea via Skelton, UK 5.965 (Ger, Fr, Eng 2000-2230) 55555 at 2215 in Bridgwater; R.Japan via Skelton, UK 5.965 (Eng 2300-0000) 22222 at 2315 in Truro

Also noted in this band were WWCR Nashville, USA 5.935 (Eng to USA 0100-1400) 35343 at 0600 in Burnham-on-Crouch; R. Australia via Carnarvon? 6.090 (Eng to S.Asia 1430-1900) 35543 at 1837 in Wallsend; Iraqi BC & TV 6.560 (Kur to M.East 0300-2300) 32333 at 1919 in Port Seton; R.Nacional de Amazonia, Brazil 6.180 (Sp 0900-0200) heard at 2258 by Richard Reynolds in Guildford; R.Nederlands via Flevo 6.020 (Eng to N.America 2330-0125) 43333 at 2330 in Morden; BBC via Antigua, W.Indies 5.975 (Eng to C/S.America 2100-0600) 33333 at 0005 in Kilkeel; DW via Antigua, W.Indies 6.040 (Eng to N.America 0100-0150) 45444 at 0103 in Woking; R.Satelite, Santa Cruz, Peru 6.745 (Sp 2300-0330) SIO232 at 0245 in Scalloway; Voice of Lebanon 6.550 (Ar to M.East 24hr) SIO222 at 0255 in Quebec.

Station Addresses

Radio XL, KMS House, Bradford Street, Birmingham B12 0JD.

Radio Thailand, 236 Vibhavadi Rangsit Highway, Huaykhwang, Bangkok 10400, Thailand.

Radio Tampa, Nihon Short Wave Broadc.Co.Ltd, 9-15 Aksaaka 1-chrome, Minato-ku, Tokyo 107, Japan

AFFORDABLE PACKET

COMMODORE 64/128...ATARI ST...IBM COMPATIBLE PC...SPECTRUM

It is now possible to use the above computers to run Packet Radio with an outlay of much less than £100!!

Commodore, PC and Spectrum systems allow HF and VHF working, while the Atari system only offers VHF. PMS facilities are available on the Commodore, and the Spectrum if a microdrive is fitted. Digipeating facilities are offered on all versions. The Spectrum modem can also be supplied with a centronics printer port. We supply a fully tested modem, with a free copy of suitable software Commodore 64, Atari ST and PC Modems.....£

Baycom Agency

Spectrum Modem Spectrum Modem with printer port£85.00

£4.50 Post & Packing SAF for details

Unit 45. Meadowmill Estate, Dixon Street, Kidderminster DY10 1HH Tel: (01562) 753893





£199 inc. VAT day money back guarante given if not delighted

Send for colour brochure now to -

R & D ELECTRONICS Tel. (01843) 866662 Fax: (01843) 866663



Beaufort House, Percy Ave, Kingsgate Broadstairs, Kent CT10 3LB

Unit 5, Parsons Green Estate 🔼 Boulton Road, Stevenage, Herts. SG1 4QG Tel: (01438) 351710 Fax: (01438) 357591

FRFF

COLOUR

CATALOGUE

Manufacturers of Amateur Radio, Equipment & Accessories

AKD

AKD HF Converter Model HFC1

AKD's HFC1 Converter is designed for use with various scanners specifically the

FRG 9600/965. It is supplied with UHF termination (PL259/S0239) and has a flylead with a phono plug ready to be plugged into the 8 volt output on the rear of the FRG. It can also be supplied with BNC termination for use with other types of scanners (12Y D.C.). The Converter uses a double balanced mixer (SBL1) with a low pass filter on the input which cuts off around 65MHz. The insertion oscillator is at 100MHz making it easy to translate the receive frequency by simply tuning the scanner within the range 100.1MHz to 160MHz. This will enable reception between 100kHz to 60MHz. No RF pre-amp has been employed to ensure that a good 'large signal handling capacity' is achieved

Price of the Converters £49.95 each plus 75p post & packing

GROSVENOR SOFTWARE (G4BMK)

AMTOR - PACTOR - RTTY Are you missing out?

The amateur bands are busy with the sounds of Pactor.

Mailboxes • Bulletin Boards • DX Stations • Pictorial QSOs.

BMK-MULTY is excellent for monitoring both high and low speed Pactor, as well as CW, RTTY, Amtor, NAVTEX etc. You need a PC, BARTG modem (£62) and your chosen selection of BMK-Multy software. Use the modem with JVFAX tool

Complete 8-mode program with matching modem £182. Pactor + RTTY + Amtor + CW (software only) £81. Single modes from £15. Interface for the PK-232 £29 + software. Atari ST/STE - Amtor, CW and RTTY available.

Send SAE for full details GROSVENOR SOFTWARE (G4BMK)

2 Beacon Close, Seaford, East Sussex BN25 2JZ ~ Tel: (01323) 893378

Please mention

Short Wave Magazine

when replying to advertisements

For all WEATHER SATELLITE enthusiasts THE INTERNATIONAL GROUP



RIG publishes a quarterly Journal containing: Many images from space, some in colour. Orbital elements and predictions. Articles about the interpretation of weather images, equipment construction and software. Helplines to advise beginners. All the news about weather satellites.

RIG supplies (to members only): receivers etc. at a discount, shareware of relevant programs, images on disk and CD-ROM.

Send for free Information Pack (UK readers SAE please) to:-RIG-S5, PO Box 142, RICKMANSWORTH, Herts WD3 4RQ, UK

MANCHESTERS' PREMIER AVIATION STORE

✓ Airband Radios

✓ Books & Videos

✓ Scanning Receivers

☑ Accessories ✓ Airliner T Shirts

☑ Helpful Advice

☑ A/C Spotting Software ☑ Display Models

Maps & Charts

☑ Shortwave Sets

Catalogue £1 from Dept. SW ,192 Wilmslow Rd, Heald Green, Cheadle, Ches. SK8 3BH. Tel: 0161-499-9350 Fax: 0161-499-9349 Open: 9.30am - 5.30pm Mon to Sat. Closed Wednesdays

EAVESDROPPING ON THE BRITISH MILITARY



For the very first time a book has been published showing you how to monitor the British military communications. Networks such as the Royal Navy's UKMACCS can be heard as ships report in and receive new orders, tune into the RAF air defence exercises which involve some of the most advanced weaponry, listen into the British Army on their many battlefield and exercise frequencies, and heaps more. Giant detailed frequency lists cover the VLF submarine bands through to LF, MF, HF, VHF, UHF and on to Skynet, and includes the largest British military callsign list ever

published. There is no other book like this one!

Price: £17.50+£1.25 UK post. Overseas post Europe/sea £2, or £5 airmail

Ask for FREE Catalogue of all books

Allow 14 days for delivery

INTERPRODUCTS (S95)

8 Abbot Street, Perth PH2 0EB, Scotland Tel. & Fax: 01738 441199



JV FAX – HAMCOMM – PC HF FAX and PKTMON12

Read Mike Richard's review in 'SWM DECODE March '94'.

Demodulator for these popular programmes - connect to audio output, plug the 25 way connector into your PC and monitor.

Fax RTTY Morse and Packet at an AFFORDABLE price.

UK/Eire price £16.99 inc VAT and P&P - overseas £19.99. 25 way to 9 way adaptor.

UK/Eire £3.00 inc - overseas £5.00.

All products carry full money back guarantee.

JVFAX7 + HAMCOMM3 + PKTMON12 on 3.5" HD only £2.50 inc P&P.

We supply the software, trusting you to contribute to the authors.

Pervisell Ltd, 8 Temple End, High Wycombe, Bucks HP13 5DR Tel: (01494) 443033 Fax: (01494) 448236

FROM THE REALISTIC SPECIAL

- Trade in your old scanner for the latest model Realistic, Yupiteru, AOR, Bearcat Phone for best deal
- New and secondhand scanners always available 3 months warranty on secondhand scanners

Retail, export and trade sales

G6YTI

Link Electronics

G0CV7

216 Lincoln Road, Millfield, Peterborough PE1 2NE Tel (01733) 345731 Fax (01733) 346770



THE VINTAGE WIRELESS BOOK LISTING

arly. Containing 100s of out of print, old and collectable wireless first class stamps for catalogue or £3.75 for p

ESSENTIAL NEW BOOKS

BARGAIN OFFERS. THE LAST 50 COPIES OF JANES. NOW REDUCED.

Janes Milltary Communications 1990-91

A vast volume of 886 pages. Large format wraps. Contains descriptions, photographs and basic details of the worlds military communications equipment, some of which has been in service for up to ten years previously. Brahd new. Published at £80 Special price £35 p&p £5 (overseas postage extra).

JANES RADAR AND ELECTRONIC WARFARE SYSTEMS 1990 - 1991, A vast volume (2nd Edition), Giving technical details of the world's radar systems, electronic warfare equipment, electronic counter measures, (ECM).

Ground, naval and airborne. Brand new. Published at over £100. Special offer £35 + £5 postage. (Overseas postage

Eddystone Communications Receiver Data 1950-1970

A facsimile reprint of the circuit diagrams, general description and some service notes for sets from 1955-1970. 50 pages £9.50 incl post

Communications Receiver Type CR100.

Complete handbook. 56 pages, full circuits layout and alignment notes. Large format. £7.95 including p+p.

Wanted for Cash

receivers, working or not. Items of govt. Surplus wireless equipment. Pre 1975 wireless and TV Valve communication books and magazines.




(Dept SW) CHEVET SUPPLIES LTD.

157 Dickson Road, BLACKPOOL FY1 2EU
Tel: (01253) 751858. Fax: (01253) 302979. Telephone orders accepted



NEW! TU3 Antenna Tuner



- * Ideal for receivers with a long wire Antenna on the H.F. bands, 1-30MHz
- * Versatile! The touch of a switch gives any one of 3 different arrangements.
- * Quality case black with printed aluminium front & back facias. Measuring only 170-140-50mm.
- Kit complete with ALL components and hardware including pre-punched case and panels. Price £44 Plus £4.00 P & P

Ready made £54 Plus £4.00 P & P

Send SAE for details of our full range of kits or call 0115 938 2509



AKE ELECTRONICS

7 MIDDLETON CLOSE, NUTHALL, NOTTINGHAM NG16 1BX (Callers by appointment only)

VISA




HIGH QUALITY ACCESSORIES

FOR SCANNING MONITOR RECEIVERS

Jim PSU-101 A

1. JIM PSU-101A Mk5. UK manufactured regulated 230V AC power supply NOW with adjustable radio base holder, combined. For use with most pocket scanners. (Please state radio type). 2 DC output sockets one for radio the other for accessories. 12 volt DC output. A 9 volt output version for Tandy, Comtel, Netset etc. available. (PSU-101ATA). PRICE £34.95.



- 3. JIM BH-A3A. Universal base stand for handheld scanners-transceivers etc. NOW with adjustable radio base holder, combined. Convenient, safe support of radio. Adjustable front stop. Heavy duty chromed base. PRICE £12.95.
- 4. JIM BH-A3AC. As above includes fitted 50 ohm coaxial cable assembly with BNC plug and socket for base antenna connection. Ideal Rx and Tx up to 4GHz. PRICE £16.95.
- 5. JIM CH-A4. Car mounting holder for handheld scanners-transceivers with belt clip support. Safe and convenient use of scanner etc. in car, truck or boat. PRICE £8.95.
- 6. JIM-SM-A1. High quality "S" meter for mobile/base scanners, CB etc. PRICE £25.00.
- 7. JIM NF:943-2. Professional quality RF notch filter to remove, paging tones, music etc. from your scanner. Notch range approx 85-170MHz. Min loss up to IGHz. Metal box. PRICE £24.75.
- 8. "FLEXI" ANTENNA EC-A0608. Professional antenna for pocket scanners-transceivers. 7.5" long. Main frequency bands: 400-500MHz and 800-970MHz. PRICE £7.50.

Payment by postal order or cheque. Prices include postage. Further information on SSE products, send A4 SAE to

SOLID STATE ELECTRONICS (UK 6 The Orchard, Bassett Green Village

Southampton SO16 3NA Tel: (01703) 769598



SHORT WAVE MAGAZINE

Printed circuit boards for SWM constructional projects are available from the SWM PCB Service. The boards are made in 1.5mm glass-fibre and are fully tinned and drilled. For a list of boards see May issue of Short Wave Magazine (p.48).

Orders and remittances should be sent to: Badger Boards, 80 Clarence Road, Erdington, Birmingham B23 6AR. Tel: 021-384 2473, marking your envelope SWM PCB Service. Cheques should be crossed and made payable to Badger Boards. When ordering please state the Article Title as well as the Board Number, Please print your name and address clearly in block capitals and do not enclose any correspondence with your order.

> Please allow 28 days for deliver. Only the p.c.b.s listed are available.

BADGER BOARDS, 80 CLARENCE ROAD, **ERDINGTON, BIRMINGHAM B23 6AR** Telephone (021) 384 2473

Long Wave Maritime Radiobeacon Chart

wing to the increasing hours of daylight during April, May and June many listeners were unable to search for the sky waves from the more distant maritime radiobeacons which arrive here after dark. Instead, they concentrated on receiving during daylight the ground waves from beacons located around the coastline of the UK and a number of other countries.

As the ground waves travel away from the transmitting antenna (often a Marconi 'T') they follow closely the surface of the earth, which causes them to lose energy, or become attenuated. Such losses are minimal over sea paths but they can be quite high over certain types of soil or rock, notably granite and old sandstone. Nevertheless, as the chart clearly shows, the ground waves from some beacons were received over considerable distances!

The listeners who were prepared to explore the band after dark picked up the sky waves from beacons in more distant places. Their logs included some along the coast of Greenland, Iceland, the Faeroes, Scandinavia, the Baltic, the Mediterranean, N.Africa and even the Canaries Is! Some were logged for the first time by dedicated DXers, which just goes to show that the conditions at night are unpredictable.

A very impressive visual display has been made by Peter Westwood in Farnham. After mounting a 5 000 000:1 scale map covering Lat.35°N to 60°N and Long.20°W to 10°E on a base he then placed a small self-adhesive gold roundel at the exact location of each of the 63 beacons he has so far received.

It was nice to hear from two newcomers this time. Ross Workman (Shoreham-by-Sea) started beacon Dxing in May. He uses a Lowe HF-225 receiver with a BBC computer plus the Technical Software TX8 program to decode the signals. John Hobson (Ely) first searched the band in early June during daylight and it soon became apparent the selectivity of his receiver was inadequate. He says "Things got better when I fitted a 500Hz filter and better still when I received Robert Connolly's indispensable booklet.'

Robert Connolly's popular guide, Non - directional Beacons of Europe, is still available - if you would like an information sheet about it please write to him, via me, enclosing an s.a.e.

| Freq (kHz) | C/S | Station Name | Location | DXer | Freq (kHz) | C/S | Station Name | Location | DXer |
|----------------|----------|----------------------------------|---------------------------|--|----------------|-----------|---------------------------------------|------------------------|--|
| 284.5 284.5 | LZ MA | Lizard Lt Cabo Machichaco | S.Cornwall N.Spain | A,B,C*,D,E,F,H,I,J,L,O,P,Q | 301.5 | KD | Kinnards Hd Lt | NE.Scotland | |
| 284.5 | PR | Porkkala | Finland | D*,E,F,K,L F*,L* | 301.5 301.5 | L OB | Torre de Hercules Hoburg | N.Spain Sweden | D*,F D*.F*.L* |
| 285.0 | NO | Cabo de la Nao Lt | S.Spain | D* | 302.0 | RB | Cherbourg Ft W LI | France | A,C,D,E,G,H,I,J,K,L,O,P*,Q |
| 285.0 | NP | Nieupoort W.Pier | Belgium | D*,L | 303.0 | FB | Flamborough Hd Lt | Yorkshire | A.B.C.D.E.F,G,I,K,L,O,P* |
| 286.0 286.5 | TR AL | Tuskar Rock Lt Almagrundet Lt | S.Ireland Sweden | A,B,C*,D,E,F,H,I,J,L,O D*,L* | 303.0 | FV YE | Falsterborev Lt | Sweden | B,D*,F*,M* |
| 286.5 | BY | #Baily Lt | S.Ireland | D,I | 303.0 303.4 | VC | lle d'Yeu Main Lt Cape St. Vincent | France . Portugal | A,C,D*,E,F,J,L,O,P,Q |
| 286.5 | FE | Cap Frehel LI | France | jF" | 303.5 | BJ | Bjornsund Lt | Norway | B,F |
| 286.5 | FI | Cala Figuera | Majorca | C*,D*,F*,L* | 303.5 | FN | Feistein Lt | Norway | B,P* |
| 286.5 286.5 | FT NK | Cap Ferret Lt Inchkeith Lt | W.France | C,D,E*,F,I,J,K,L,N* | 303.5 | IA | Llanes Lt | N.Spain | D*,F |
| 287.3 | BT | Bjargtangar Lt | F of Forth | D* | 303.5 304.0 | VL PS | Vlieland Lt Pt Lynas Lt | Holland Anglesey | C,D*,E*,F,G,L,O A,B,C,D,E*,F,G,I,K,L,O,P |
| 287.3 | IB | f.Berlenga | Portugal | D*,L* | 304.0 | SB | Sumburgh Hd Lt | Shetland Is | E |
| 87.3 | JA | Jaroslawiec | Poland | D* | 304.5 | MY | Cabo Mayer Lt | N.Spain | A*,C*,D*,E*,K,L*,Q* |
| 287.3 287.3 | LE MD | Leba Rear Cabo Mondego | Poland Spain | L* | 305.0 | BA | Estaca de Bares | N.W.Spain | M* |
| 287.3 | 0D | Swinoujscie | Poland | L* | 305.0 305.0 | FP GL | Fife Ness Lt He de Giraglia Lt | SE.Scotland Corsica | B,D,F,I,U D*.M |
| 287.3 | RO | Rozewie | Poland | D* | 305.5 | AL | Pt d'Ailly Lt | France | A,C,D,E*,F,G,H,I,J,K,L,O,P,Q |
| 287.5 | DO | Rosedo Lt | France | D* | 305.7 | DA | Dalatangi Lt | Iceland | F*,H* |
| 287.5 288.0 | FR HH | Faerder Lt Hoek van Holland | Norway | D*,F D.L* | 306.0 | EC | Elizabeth Castle | Jersey | H |
| 0.88 | KL | Sklinna Lt | Holland Norway | B,D*,F*,L* | 306.0 306.0 | FN TN | Walney Is Lt Thyboron | Off Lancs Denmark | B,C,D,F,I,K,L,O,P |
| 88.0 | ОH | Old Hd of Kinsale | S.Ireland | A,C*,F,1 | 306.5 | GJ | Le Grand Jardin Lt | France | Q |
| 288.5 | FI | Cabo Finisterre Lt | N.W.Spain | A*,C*,D,F,K,L*,P* | 306.5 | KL | Kolkasrags | Estonia | D* |
| 288.5 | UD | Cabo Salou | S.Spain | L* | 306.5 | OR | 0.0smussaar | Estonia | D* |
| 288.5 289.0 | YM BY | ljmuiden Front Lt Baily Lt | Holland S.Ireland | D,E,F*,L,0 A,B,C*,D,F,I,L,M | 306.5 306.5 | RS SY | Ristna | Estonia | D*,L* |
| 289.5 | KY | Oksoy Lt | Norway | A,B,C ,D,F,I,L,M D* | 306.5 | UT | Sorve Utsira | Estonia Norway | D* A*,B,C*,D*,E*,F,G,I,K,L*,N |
| 289.5 | L0 | Landsort S Lt | Sweden | D*,F | 307.0 | GL | Eagle Is Lt | Ireland | B,D,F,I,L,M |
| 289.5 | MN | Hammerodde | Denmark | D*,F* | 308.0 | RC | Cabo Roca | Portugal | D |
| 89.5 90.0 | SN FD | lle de Sein NW Lt Fidra Lt | France F of Forth | D*,L* B.D* | 308.0 | RD | Roches Douvres Lt Cabo de Sines Lt | France | A,C,D*,E,F,G,H,J,K,L,O,Q |
| 90.5 | OY | Duncansby Hd Lt | NE.Scotland | | 308.0 | SN NZ | St Nazaire | Portugal France | ID*.E*.F*.P |
| 290.5 | LL | Hallo Lt | Sweden | D*,F*,L* | 309.5 | BA | Punta Estaca Bares | N.Spain | D*,F,I,K,L*,M |
| 290.5 | SB | S.Bishop Lt | Pembroke | A,B,C*,D,E,F,H,I,L,O,P | 309.5 | FH | Fruholmen Lt | Norway | D*,F* |
| 290.5 | VI VY | Cabo Villano Lt | N.Spain | A*,C*,D,E*,F,K,L,M*,Q* | 309.5 | MA | Marstein Lt | Norway | B,D*,F*,L* |
| 90.5 91.0 | CF | Visby Capo Ferro | Sweden Sardinia | L* | 309.5 310.0 | PB :ER | Portland Bill Lt Pt de Ver Lt | Dorset N.France | A,C,D*,E,F,G,H,K,L,O,P*,Q |
| 91.0 | SN | Cabo San Sebastian | S.Spain | lF* | 310.3 | GV. | Goltur | Iceland | A,C,D*,E*,F,H,J,M,O,P,Q |
| 91.0 | TG | Torsvag Lt, Koja | Norway | L* | 310.5 | BO | Bokfjord Lt | Norway | Ď* |
| 91.0 | OR | Orskar Lt | Sweden | D* | 310.5 | SG | Sjaellands N Lt | Denmark | B,D* |
| 291.5 291.9 | SU | South Rock LV Aveiro | Co.Down Portugal | A,B,C*,D,E,F,G,I,K,L,M,O,P | 311.0 | GD NF | Girdle Ness Lt | NE.Scotland | |
| 291.9 | ĹĊ | Leca | Portugal | Q | 311.0 311.5 | LP | N.Foreland Lt Loop Hd Lt | Kent S.ireland | A,C,E*,F,G,H,I,K,L,O,P,Q A,D,F,H,I |
| 91.9 | LT | La Isieta | Canaries | D*,F* | 312.0 | ŌE | Oostende | Belgium | C,D*,E,F,G,H,L,O |
| 291.9 | MR | Montedor Lt | Portugal | D* | 312.0 | UΗ | Eckmuhl Lt | France | D* |
| 291.9 292.0 | NA MH | Punta Lantailla | Canaries | D*,F* | 312.5 | AK | Akmenrags | Latvia | D* |
| 292.0 | SJ | Mahon, Minorca Souter Lt | Balearic Is Sunderland | B,C*,D,F,G,I,K,L,O | 312.5 312.5 | BK BT | Baltijsk Mys Taran Lt | Latvia Latvia | D*,F*,M* D*,F* |
| 292.5 | SM | Pt St.Mathieu Lt | France | A,C*,D,E*,F,G,H,I,L*,O,P*,Q | 312.5 | CS | Calais Main Lt | France | A*,C,D*,E*,F*,G,H,K,L,P |
| 293.0 | CP | St.Catherine's Lt | I.o.W. | A,C*,E,F,H,K,L,O,P,Q B,D,F*,I,M | 312.5 | KA | Klaipeda Rear Lt | Lithuania | JU",F",L" |
| 293.0 293.0 | RN SY | Rhinns of Islay Lt Svinoy Lt | Is of Islay Norway | B,D,F*,I,M B.D* | 312.5 | LB | Liepaja | Latvia | D* |
| 293.5 | RO | Cabo Silleiro Lt | N.Spain | D*,F* | 312.5 312.5 | V\$ WW | Cabo Estay Lt Ventspils | N.Spain Latvia | E*,G,H,I,J,K,L*,P ID*.L* |
| 94.0 | ΚŲ | Kullen High Lt | Sweden | D*,F,L* | 312.6 | SR | Skardhsfjara Lt | Iceland | D*,F* |
| 94.0 | PH | Cap d'Alprech | France | A,C*,D,E,F,H,I,J,K,L*,O,P,Q* | 313.0 | HA | Halten Lt | Norway | F |
| 294.5 294.5 | MH NG | Mohni Lt Pikasaare Ots | Estonia Estonia | D* | 313.0 | PA PB | Cabo de Palos Lt | S.Spain | C*,D*,F*,L*,Q |
| 94.5 | PA | Pakrineem Lt | Estonia | D ⁺ | 313.0 313.0 | TY | Portland Bill Lt Tory Is Lt | Dorset N.Ireland | E,J B,D,F,I |
| 94.5 | PS | #Pt.Lynas Lt | Anglesey | D,F,I | 313.5 | BR | Cap Bear Lt | | A*,D*,F*,L* |
| 94.5 | PT | #Souter Lt | Durham | B | 313.5 | CM | Cromer Lt | Norfolk | A,B,C,E*,F,G,K,L,O,P |
| 94.5 | SN UK | Sletnes Lt Sunk Lt V | Norway Off Epopy | D* | 313.5 | OG | Olands Sodra Grund | | D* |
| 95.5 | CB | La Corbiere Lt | Off Essex Jersey C.I. | C*,E,G,L,O A,C*,D*,E,F,L*,O,P*,Q | 313.5 314.0 | PQ HK | Porquerolles Hekkingen Lt | S.France Norway | D,L* |
| 95.5 | CR | Cap Couronne | France | D*,L* | 314.0 | VG | Ile Vierge Lt | France | A,C,D,E*,F,H,I,K,L,M*,O,P,Q |
| 95.5 | RE | La Rochelle | France | D* | 314.5 | SK | Strandhofn | Iceland | D*.L* |
| 96.0 96.0 | BH GR | Blavandshuk Lt Georee Lt | Denmark Holland | A*,B,D*,F,I,L* F,L,O | 314.5 316.0 | TL | Punta D.Penna | llaly | D*,F*,J |
| 96.0 | KN | Skrova Lt | Norway | D*.F* | 319.0 | IN LEC | Ingolfshofdhi Lt Stavanger | Iceland Norway | D*,F,L* A,B,C,D,E*,G,H,I,K,L,M,O,Q |
| 97.0 | FG | Pt de Barfleur Lt | France | A*,C*,D*,E,F,G,H,I,J,K,L,O,P*,Q | 328.0 | HB | Holsteinborg | Greenland | F. |
| 97.5 | MA | Mantyluoto | Finland | D*,F* | 331.0 | FH | Frederikshab | Greenland | L* |
| 97.5 98.0 | PS GX | Cabo Penas Lt Ille de Groix | N.Spain France | 0*,E,F | 367.0 372.0 | JV OZN | Jakobshavn Prins Chris's Sund | Greenland | D* C* E1 * |
| 98.0 | TA | Cabo Gata | S.Spain | C,0*,E,F,I,O,P*,Q D*,F*,L* | 372.0 | AB | Akraberg | Greenland Faeroe Is | D*,E*,F,L* A*,B,D*,E*,F*,L* |
| 98.5 | RR | Round Is Lt | Is Scilly | A,B,C*,D,E,F,G,H,I,J,K,L*,O,P,Q | 404.0 | NL | Nosio | | B,F*,L* |
| 98.5 | SW | Skagen | Oenmark | D | | | | | |
| 98.8 99.0 | DV AD | Djupivogur Ameland Lt | iceland Holland | D* B,D,F,L | Note: | | | | |
| 99.0 | BN | Les Baleines | W.France | D*,F,L* | Entries r | | # are calibration statio | | |
| 99.0 | 0 | Tarifa | S.Spain | 0* | | | * were logged during | | 4 // / |
| 99.0 | UN | Understen Lt | Sweden | D* | All other | entrie | s were logged during d | laylight or at o | dawn/dusk. |
| 99.5 | NP SK | Nash Pt Lt Skomvaer Lt. Rost | S.Wales Norway | A,C,D,E,F,G,H,I,J,L,O,P,Q D*,F* | | | | | |
| 99.5 | VR | Utvaer Lt | Norway | B,0*,F*,L* | DXers:- | | | (l) A | Ibert Moore, Douglas, IoM. |
| 99.5 | VS | Vieste Lt | Italy | L* | (A) Da | rren Be | asley, Bridgwater. | (J) Fi | red Pallant, Storrington. |
| 300.0 | MZ | Mizen Head | S.Ireland | A.D.E.L. | | | Buck, Edinburgh. | | eter Pollard, Rugby. |
| 0.008 | TI | Cap d'Antifer Lt | N.France | C,E,H,J,L,P*,Q A*,C,E,F,G,H,J,K,L,O,P,Q* | | | nn, Southampton. onnolly, Kilkeel. | (L) P (M) To | eter Rycraft, Wickham Market. om Smyth, Co.Fermanagh. |
| 300.5 300.5 | DU LA | Dungeness Lt Lista | Kent Norway | A ,U,E,F,G,M,J,N,L,U,P,Q" B O* El * P* | (E) Jo | hn Eatr | on, Woking. | | ohn Stevens, Largs. |
| 01.0 | CA | Pt de Creach | France | B,0*,F,I,L*,P* D,F*,H D*,F,L* | (F) Jir | n Edwa | irds, Bryn. | (O) PI | hilip Townsend, E.London. |
| 01.0 | ER | Eierland Lt | Holland | D*,EL* | | | son, Ely. | | eter Westwood, Farnham. |
| 01.1 | GV | Livorno | Italy | IL [*] | (H) Ge | urge N | lillmore, Wootton, IoW | (Q) R | oss Workman, Shoreham-by-Sea. |
| 01.1 | RG | Raufarhoefn | Iceland | D*,L* | | | | | |

TRADING POST

Fill in the order form **clearly** in **BLOCK CAPITALS** - up to a maximum of 30 words plus 12 words for your address, and send it together with your payment of £3.00, to Zoë Shortland, Trading Post, *Short Wave Magazine*, Arrowsmith Court, Station Approach, Broadstone, Dorset BH18 8PW. If an order form is not provided due to space constraints, a form from a previous issue can be used as long as the cornerflash or Subscriber Number is attached as proof of purchase of the magazine. Adverts appear on a first-come-first-served basis. If there is not enough space to feature a Trading Post ad in the issue you request it is automatically entered into the next one. All queries to Zoë Shortland on (01202) 659910.

We cannot accept advertisements from traders, or for equipment which is illegal to posses, use or which cannot be licensed in the UK.

For Sale

Alinco DJ-X1 hand-held receiver, 2-900MHz, a.m., f.m., w.f.m., 100 memories, search, scan, manual tune, usual features, very sensitive, clean condition, fully working, two flexi aerials, manual, £150 inclusive, mail order only. Peter, Basildon. Tel: (01268) 287176 answermachine.

American magazines - back issues of *Monitoring Times*, *Popular Communications*, plus some *SWM* - three or four years worth of each. Packed with information, reviews, frequency data, etc., open to offers. Tel: Surrey 0181-878 6014.

AR-8000A scanner with soft case, SSE base stand, three extra aerials plus mains p.s.u. and all standard accessories, mint condition, boxed, £360 o.n.o. Laurie, Essex. Tel: (01708) 721558.

AR-3000A, boxed, mint condition, £550. Tel: Suffolk (01473) 685889.

BBC 'B', sideways RAM/ROM, single 40/80 track drive, RX8 decode and interface, Watford Lemodem, teletext adapter, b/w monitor, packet software, user manuals, books, service manuals, £150. Tel: Brighton (01273) 453261.

Collins 390A, world's best valved radio, first class condition, built in product detector. Kenwood SP-230, work shop manual, £450. Grundig 700, new, boxed, £200. Sony CRF-1, cost £1000, bargain at, £350. Racal RA17 MkII, excellent RX, £175. Eddystone 680X, v.g.c., £90. Eddystone 1837/2, five filters, table-top model, digital, £300. Tel: London 0181-813 9193.

Diamond active antennas, both new. D707, £95. D505 with magnetic mount, £70. Howes DXR20 with s/meter, professionally built, £45. Lowe m.l.b., new, £20. Glasmaster scanner antenna, new, £20. Tel: Cambs (01480) 890571.

Drake R8E, 150kHz - 30MHz, a.m. synchronous detector, s.s.b., n.b.f.m., RTTY, narrow c.w., mint condition, complete with shareware software, box, manuals and Datong active antenna, £850 o.n.o. Stephen, London. Tel: (0956) 544202.

Dressler ARA-60 active short wave antenna, 40kHz to 60MHz, used just once to test. Since stored with original packing, mint condition, sell, £75. Mike, Greater Manchester. Tel: 0161-962 2310 (evenings after 7pm).

FRG-100, £350. Latest version, boxed with manual, mint condition. Tel: Basingstoke (01256) 473715.

Icom IC-740, f.m., desk mic., service manual, £375 o.n.o. Yaesu FRG-7000 h.f. RX, manual, £125. Racal RA117 h.f. RX, manual, £125. HF5B minibeam, £150. Heavy duty rotator, £90. Jeff, Oxon. Tel: (01869) 242202.

Icom R-7000, perfect condition, couple of years old, complete with manual (also Delta computer software control program for same), £550. Tel: Surrey 0181-878 6014.

JRC NRD-525, £500. Yaesu FRG-9600, 60-950MHz, £300. Printer for ERA RS-232 display unit, £45. All perfect condition, prefer buyer collects. Dennis, Hull. Tel: (01482) 813439.

JRC NRD-525G receiver, absolutely mint and unused, with box and instructions. Emigrating, £550 o.n.o. John. Tel: 0161-488 4090.

Kenwood R-5000 receiver, mint with box and instructions. Emigrating, £550 o.n.o. John. Tel: 0161-488 4090.

Kenwood TH-22E 144MHz handheld, £160. Alinco DR-112 144MHz base rig, 130-170MHz, £180. TSB 3002 144MHz vertical base antenna, gift, £15. TSM 1002 whip with good magmount, gift at

£15. Tel: Basingstoke (01256) 473715. NRD-535 with additional 1kHz narrow filter, used just once before Lowe modified in July 1995. Mint condition with box and instructions, would cost, £2500+new, will sell for, £1700. Mike, Greater Manchester. Tel: 0161-962 2310 (evenings after 7pm).

NVA-319 external speaker with filters for NRD-535. Used only once, since been boxed and stored, mint condition, sell, £125. Mike, Greater Manchester. Tel: 0161-962 2310 (evenings after 7pm).

Orbital satellites weather station. Maplin receiver, PC GOES program, interface, manual, antenna. Collect. Sorry, no tuition, hence only, £90. PC s.w.l. package, many modes (cost £200), £25 post paid. Tel: Derby (01332) 762684 anytime.

Realistic PR0-2006 scanner, mint condition with handbook, £180. Sangean ATS-803A, excellent condition, bought last year, £85. Tel: Birmingham 0121-353 2613.

Realistic programmable 1000 channel base scanner, SE700 discone antenna and 30ft tower, £350 o.n.o. Tel: Warwickshire (01788) 813173 after 7pm weekdays, anytime weekends.

Signal 528, £79. Crystal controlled Bearcat 200XLT, £115. Yupiteru VT-150, £115. Keypad for Lowe HF-150, £29. Roberts 621, £35. Whip antenna for HF-150, £15. Tel: Manchester 0161-945 4984.

Sony ICF SW800 f.m./s.w. radio, as new, boxed, £45. Two 1950s valve radios, including rare v.h.f. Murphy, £50 for both or part swap for Sommerkamp TX/RX with coverage 25-30MHz or w.h.y.? Trevor, Kilmarnock. Tel: (01563) 527129.

Sony ICF-SW77, hardly used, excellent condition, boxed with accessories, £160. Norman, London. Tel: 0181-473 0554.

Star LC100 colour dot matrix printer, six months old, little used, works well with any decoder or computer box of paper included, £85. Tel: Oxford (01865) 749374.

Trio, h.f., all bands, linear amp PS1310S power, s.w.r., a.t.u., £680 o.n.o. Buyer collects. Mr M. Keating, 511 Kings Road, Kingstanding, Birmingham B44 9HL.

Universal M8000 professional decoder, 20 hours use only, latest model, boxed with colour monitor and printer, cost over £1400, must sell, £850 o.n.o. Tel: Scotland (01369) 703392.

Yaesu FRG-7 short wave receiver with battery holder and manual, in perfect condition. Plus Global AT1000 a.t.u., £200. JIL SX200, good working order, £160. Tel: Somerset (01278) 789361.

Yaesu FRG-7700, good condition, boxed and with manual. Also FRV-7700 v.h.f. converter, 118-130MHz, 150-170MHz, £280. W. Nicholson, Tyne & Wéar. Tel: 0191-259 2546.

Yaesu FRG-8800 receiver, v.h.f. converter fitted, good condition, original box, packing, manual, £395. Yaesu FRT-7700 antenna tuner, good condition, original box, packing, etc. Tel: Plymouth (01752) 265314.

Exchange

Seagull 3HP outboard motor,

v.g.c., complete with owner's book for Global AT-2000 or hand-held or w.h.y.? Outboard will fit in boot of car for holidays. Tel: Lancs (01772) 613220.

Wanted

BC348 receiver, any condition, also double beam scope, 50MHz. Geoff, Merseyside. Tel: 0151-489 7427.

Eddystone 960, EB37, EC10, 820, 870A. Civilian receiver Clarke & Smith. Camper and Nicholson, any receivers or information on this company please. Collection possible. Peter Lepino, Surrey. Tel: (0374) 128170 or FAX: (01372) 454381 anytime.

Enthusiast requires early Japan Radio Company (JRC) model NRD515 general coverage h.f. receiver. Tel: Staffordshire (01538) 360760 with condition and price.

Kenwood R-5000 receiver, must be in full working order and very good condition. Private buyer. Laurie, Essex. Tel: (01708) 721558.

Kenwood YG-455C crystal filter for c.w. operation (R2000). Can collect, 50 mile radius. Tel: Oxford (01608) 678165.

T1154, not required working, display only, but fair to good appearance or better. Complete preferred. Phil Beckley, Gwent. Tel: (01633) 853906.

Top prices paid for your German gear of WWII vintage. Looking for receivers, transmitters, accessories. Will collect. Lissok, Rue M. Poedts 9, B-1160 Brussels, Belgium. Tel: 00-322 6737115.

The books listed have been selected as being of special interest to our readers. They are supplied direct to your door. Many titles are overseas in origin.







TO ORDER: PLEASE USE THE ORDER FORM ON PAGE 83 OR TELEPHONE THE CREDIT CARD HOTLINE ON (01202) 659930 (24 HOURS)

LISTENING GUIDES

Airband

AIR BAND RADIO HANDBOOK 5th Edition

David J Smith Air band radio listening enables you to lister-in on the conversations between aircraft and those on the ground who control them, and is an increasingly popular and fascinating hobby A new chapter on military air band has been added. The author, an air traffic controller, explains more about this listening hobby, 190 pages. £8.99

AIR & METEO CODE MANUAL 14th Edition

oberly integrities of the World Meteorological Organisation Global Telecommunication System operating FAX and RTTY meteo stations, and its message format with decoding examples. Also detailed description of the Aeronautical Fixed Telecommunication Network amongst others. 358 pages, £20 00

AIRWAVES 95

The Complete HF/VHF/UHF Aviation Frequency Directory Much of the more obscure (especially military) information is made accessible in this volume. Not only are facilities/activities tissed, giving their frequencies, but also there are reverse lists - when the frequency is known, the allocated user can be

Airways sectors are listed so much more clearly than in the Supplements. The main transponder code groups are included. In fact, the book covers all the way from h.f. 100 pages. £7.95

CALLSIGN 95

The Civil & Military Aviation Callsign Directory Intended for the arroraft and radio enthusiast to use as a stand alone reference, or as a partner to Airwaves 94. Over 5300 military and 3000 civil callsigns are covered in

108 pages. £7.95

FLIGHT ROUTINGS 1995

Compiled by T.T. & S.J. Williams
This guide was produced with the sole aim of assisting airband listeners to quickly ind dealis of a flight, once they have identified an aircraft's callsign. Identifies the tilights of airlines, schedule, charter, cargo and mail, to and from the UK and Eire and overflights between Europe and America. 140 pages, \$26.50

HIGH IN THE SKY

Davis Barker & McKenzie

Davis Barker & McKenzie

This new edition comprises ten sections. The first seven sections are an introduction of radios, antenna and radio communications, information about aircey, sections covering v.h.f. and h.f. aerorauticel communications, and a brief look at ACARS. The majority of the book is taken-up by section eight, which lists all known Selcalls in three different sequences (by airline/operator, by Selcall and by registration). The 9th section is devoted to Selcalls used by executive jets, these are separate, since these Selcalls are not always fixed. Mostly re-written this volume contains the airlineantant femeral villetings for the aeronautical entwerks airlines. contains the all-important frequency listings for the aeronautical networks, airlines, the military and the commercial networks. 166 pages, £6.95

THE AIRBAND JARGON BOOK

Ron Swinburne
Designed to give the newcomer some guidance on what to expect from Airband and

besigned by the discovering equivalent of the properties of which the properties of the most from listening to it.

This guide is essential reading for those not involved in the aviation industry. It gives a valuable insight to many aspects of aviation. Explained are the principles of Airband reception, aircraft instrumentation, radio services, weather navigation, etc. and air traffic control, to list but a few. Read this book and you could well be become. hooked. 72 pages. £6.95


UNDERSTANDING ACARS 2nd Edition

Aircraft Communications Addressing and Reporting System

Here is the information you need to understand and decode the Aircraft Communications Addressing and Reporting System, otherwise known as ACARS. Deals with the quipment needed as well as message format and type. 80 pages. £9.95

WORLDWIDE AERONAUTICAL COMMUNICATIONS FREQUENCY DIRECTORY 2nd Edition

Robert E. Evans
This book covers aeronautical radio
communications, voice and digital, within the
range of h.f. and v.h.f./u.h.f. trequency bands
Commercial, military and para-military operations
are included. Divided into logical sections, it
provides useful information and frequencies on
climest america and event from under additional contracts. almost anything and everything airband 260 pages. £19.95



Broadcast

A GUIDE TO THE WORLD'S RADIO STATIONS BP355

Peter Shore As in 'Broadcast Round-up', his column in PW, Peter Shore has laid this book out in world areas, providing the listener with a reference work designed to guide

around the ever-more complex radio bands. There are sections covering English language transmissions, programmes for DXers and s.w.l.s. Along with sections on European medium wave and UK f.m. stations. 266 pages. £5.95

RADIO LISTENERS GUIDE 1995

Clive Woodyear This is the third edition of this radio listener's guide. Simple-to-use maps and charts show the frequencies for radio stations in the UK. Organised so that the various station types are listed separately, the maps are useful for the travelling listener. Articles included in the guide discuss v.h.f. aerials, RDS, the Radio Authority and developments from Blaupunkt. 68 pages, £3.45

POP WENT THE PIRATES

Keith Skues
A very comprensensive history of Pirate Radio. Thanks to Pop Went The Pirates
the whole era of people seeking to provide a popular afternative radio service,
under quite considerable opposition, will be remembered. I don't suppose we will
ever see or hear the like of it again. £15.95

GUIDE TO FAX RADIO STATIONS

15th Edition Joera Klingenfuss

Josefy mingerious. The new diffice of this super reference book covers the world's facsimile stations, their frequencies and methods of working. There is a section covering the equipment needed to receive FAX over the radio. To give you an idea of what is available there are many pages of off-air received FAX pictures. 392 pages £20.00

GUIDE TO UTILITY STATIONS

13th Edition

Joera Klingenfuss

Joerg Klingentiuss
This book covers the complete short wave range from 3 to 30MHz together with the adjacent frequency bands from 0 to 150kHz and from 1.6 to 3MHz. It includes details on all types of utility stations including FAX and RTTY. There are 19549 entries in the frequency list and 3590 in the alphabetical calistign list plus press services and meteorological stations. Included are RTTY & FAX press and meteo. schedules. There are 11800 changes since the 10th edition. 534 pages. £30.00

POCKET GUIDE TO RTTY AND FAX STATIONS

Bill Laver
A handy reference book listing RTTY and FAX stations, together with modes and other essential information. The listing is in ascending frequency order, from 1.6 to 57 pages. £3.95

RADIOTELETYPE CDDE MANUAL 13th Edition

Joerg Klingenfuss
This book gives detailed descriptions of the characteristics of telegraph
transmission on short waves, with all commercial modulation types including voice
frequency telegraphy and comprehensive information on all RTTY systems and c.w.

96 pages. £14.00

Frequency Guides

1995 Super Frequency List


Joerg Klingenfuss
This new CD-ROM has been designed for use with IBM PCs or clones running This new CU-NOM has been esigned for use with IBM PCs or clones funling Windows 3.1. The CD-ROM comes complete with its own viewing software and includes 14000 frequencies that have been extracted from the Klingentuss Guide to Utility Stations. This frequency listing is supplemented by 1000 abbreviations and 1200 formerly active frequencies. As this list was last updated in January '95 it's well up-to-date. £20.00

FERRELL'S CONFIDENTIAL FREQUENCY LIST 9th Edition

Compiled by Geoff Halligey
Spirally bound, this easy-to-use reference book covers 1.6 - 29MHz in great depth,
all modes and utility services, with new reverse frequency listing showing every
known frequency against each callsign, who's using what frequency and mode. what's that callsign? 544 pages. £17.95

PASSPORT TO WORLD BAND RADIO 1995

This book gives you the information to explore and enjoy the world of broadcast band listering. It includes features on different international radio stations, receiver reviews and advice as well as the hours and language of broadcast stations by frequency. The 'blue pages' provide a channel-to-channel guide to world band schedules. 416 pages. £14.50



SUBSCRIPTION **VOUCHER**

For every book order

received between August 24 and September 28 that totals £25 or more excluding

P&P, the customer will receive a FREE £5

Subscription Voucher. If ordering by telephone please quote BSSWM9 to Qualify

for this offer. So, don't delay, browse through our book list and order those books today!

SHORT WAVE INTERNATIONAL FREDUENCY HANDROOK

This book contains a comprehensive frequency listing covering 400kHz - 30MHz and is packed with everything from the basics of short wave listening to explaining FAX and RTTY. In this updated version there are many new broadcast and utility stations listed 188 pages. £12.95

UK SCANNING DIRECTORY 4th Edition

This spiral bound book lists over 20000 UK spot frequencies from 25MHz to 1.6GHz. Articles on scanning in the UK. 335 pages, £17,50

WORLD RADIO TV HANDBOOK 1995

Country-by-country listing of l.w., m.w. & s.w. broadcast and TV stations. Receiver test reports, English language broadcasts. The s.w.l.'s 'bible'. 608 pages. £15.95

EAVESDROPPING ON THE BRITISH MILITARY

Michael Cannon
For the very first time a book has been published showing how to monitor
British Military communications. All you needia a short wave receiver, lots
of time and patience, and this secret world will open up to you, providing
many hours of enjoyment. Also included is the largest British military callsign list ever to be published

THE COMPLETE SHORT WAVE LISTENER'S HANDBOOK 4th Edition

Hank Bennett, Harry Heims & David Hardy

main beinnen, nairy heimis a David haudy. This book is a comprehensive guide to the basics of short wave listening. Everything you need to get started as an s.wl. is explained in a clear and easily understood manner. Receivers, antennas, frequencies, propagation, Q-codes, etc.

321 pages. £17.95

SHORT WAVE COMMUNICATIONS

Peter Rouse GU1DKD

reast include 30 10 kg. Covers a very wide area and so provides an ideal introduction to the hobby of radio comms. International frequency listings for aviation, marine, millitary, space launches, search and rescue, etc. Chapters on basic radio propagation, how to work your radio and what the controls do, antennas and band plans 187 pages. £4.50

Satellite

AN INTRODUCTION TO AMATEUR COMMUNICATIONS SATELLITES

BP290 A Pickard
This book describes several currently available systems, their connection to an
appropriate computer and how they can be operated with suitable software. The
results of decoding signals containing such information as telemetry data and weather pictures are demonstrated. 102 pages. £3.95

AN INTRODUCTION TO SATELLITE COMMUNICATIONS BP326

. A. Wilson

A simple, (with the minimum of mathematics) beginner's book covering satellite communications in a practical way. It provides a handy basic reference source on this complex subject and is aimed at up-dating someone who is familiar with radio 230 pages. £5.95

ARRL SATELLITE ANTHOLOGY

The best from the Amateur Satellite News column and articles out of 31 issues of QST have been gathered together in this book. The latest information on OSCARs 9 through 13 as well as the RS satellites is included. Operation on Phase 3 satellites (OSCAR 10 and 13) is covered in detail. 97 pages £5.95

NEWNES GUIDE TO SATELLITE TV

Derek Stephenson This book, the 3rd edition, is a hard bound volume, printed on high quality paper. The author is a satellite repair and installation engineer and the book covers all information needed by the installation engineer, the hobbyist and the service engineer to understand the theoretical and practical aspects of satellite reception with dish installation and how to trouble-shoot when picture quality is not up to anticipated reception. Mathematics has been kept to a minimum.

SATELLITE BOOK - A Complete Guide to Satellite TV Theory and Practice

John Breeds

This book deals almost exclusively with television broadcast satellites and is a comprehensive collection of chapters on topics, each written by a expert in that field it appears to be airmed, at the professional satellite system installer, for whom it is invaluable, but it will be appreciated by a much wider audience – anyone interested in satellite technology.

280 pages. £32.00

SATELLITE EXPERIMENTER'S HANDBOOK 2nd Edition Martin Davidoff K2UBC

matriti davidori KZUBU.

The book is divided into four main sections - History, Getting Started, Technical Topics and Appendices. It provides information on spacecraft built by, and for, radio amateurs. In addition, it discusses weather, TV-broadcast and other satellites of interest to amateurs. 313 pages. £14.50

SATELLITE TELEVISION

A layman's guide
Peter Pearson
Pictures from space, that's what satellite television is all about. Orbiting satellites, 35000km high, receive TV signals from stations on the earth and re-transmit them back again. This book explains all you need to know to set up your own satellite TV terminal at home, dish and accessories, cable and tuner.

73 agains ETJ. 73 pages, £1.00

SATELLITE TELEVISION INSTALLATION GUIDE

76 pages, £15.00

John Breeds
A practical guide to satellite television. Detailed guide-lines on installing and aligning dishes based on practical experience

WEATHER SATELLITE HANDBOOK

Shi Edilion
Dr Raiph E. Taggart WB8D0T
This book explains all about weather satellites, how they work and how you can receive and decode their signals to provide the fascinating pictures of the world's weather Plenty of circuit diagrams and satellite predicting programs.

192 pages £14.50

WRTH SATELLITE BROADCASTING GUIDE

1995 Edition. Bark Tuperus.

This brand new publication, written by one of the experts from the respected World Radio TV Handbook, will be a great help to everyone interested in the world of satellite radio and television. Featuring over 300 pictures and graphics. All the information you need to know about installing your own satellite system. 366 pages. £15,95

Scanning

AN INTRODUCTION TO SCANNERS AND SCANNING BP311

I. D. Poole

This book is ideal for anyone wanting to know what scanning is, and how it works. There are also chapters on radio in general, covering antennas, radio waves and how they travel, types of transmissions, broadcasting and amateur radio. All in all a covered water to the control of the contro superb starter book. 152 pages. £4 95

SCANNER BUSTERS

D.C. Poole
This guide to the methodology of beating the electronic ban on Scanning, deals with the subject of scrambling and encryption systems. The author explains in simple terms how p.m.r. works, the new expansing its simple terms now p.m.r. works, the new digital cellular radio telephone systems, spread spectrum, frequency hopping and emergency services communication. How to get more from your scanner and a list of frequencies to listen to are also covered. It is a great reference for both new scanner course and verbores of the proper course of the pro scanner owners and veterans alike. 64 pages. £4.95



SCANNERS 2

Peter Rouse GU1DKD

The companion to Scanners, this provides even more information on the use of the
vh.f. and u.h.f. communications band and gives constructional details for
accessories to improve the performance of scanning equipment. 261 pages. £10.95

SCANNERS 3 PUTTING SCANNERS INTO PRACTICE. New Edition 4th Revision

New Edition 4th Nevision

Peter Rouse

The title Scanners 3 has been chosen to avoid confusion, as the book has undergone a virtual rewrite since Scanners 3rd Edition was published. Although written by the late Peter Rouse, Chris Lorek GHGC has edited and 'finished off' this, the latest in the Scanners series. Including frequency lists, and for the first time, a section on the h.l. bands. Also listed are full British bandplans from 25 to 2000MHz, as well as a section on scanner and accessory dealers.

271 pages. £9,95

SCANNING SECRETS

In miseries of monitoring explained. Advice on buying and operating your scanner. Where to listen and how to gather obscure frequencies. The mryths and folkilore exposed. All the information need to unlock the potential of your scanner. 280 pages. £16.95

AMATEUR RADIO

Antennas & Transmission Lines

25 SIMPLE AMATEUR BAND AERIALS BP125

63 pages. £1 95


25 SIMPLE INDOOR AND WINDOW AERIALS BP136

E. M. Noll 50 pages. £1.75

25 SIMPLE SHORT WAVE BROADCAST BAND AERIALS BP132

25 SIMPLE TROPICAL AND MW BAND AERIALS BP145.

E. M. Noll 54 pages. £1.75



AERIAL PROJECTS BP105

Practical designs including active, loop and ferrite antennas plus accessory units $96\,\mathrm{pages}.\ \Sigma2.50$

ALL ABOUT VERTCAL ANTENNAS

W. I. Orr W6SAI & S. D. Cowan W2LX Covers the theory, design and construction operation of vertical antennas. How to use your lower as a vertical antenna and compact vertical designs for restricted locations. All about loading coils and a.t.u.s. 192 pages. £7.50

ANTENNA EXPERIMENTER'S GUIDE

Peter Dodd G3LD0

Although written for radio amateurs, this book will be of interest to anyone who religious experimenting with anteieus, aims book with occur or inteless of anyone with enjoys experimenting with anteinas. You only need a very basic knowledge of radio & electronics to get the most from this book. Chapters include details on measuring resonance, impedance, field strength and performance, mats and materials and experimental antennas.

200 pages. £8.90 ANTENNA IMPEDANCE MATCHING (ARRL)

Wilfred N. Caron
Proper impedance matching of an antenna to a transmission line is of concern to
antenna engineers and to every radio amateur. A properly matched antenna as the
termination for a line minimises feed-line losses. Power can be fed to such a line
without the need for a matching network at the line input. There is no mystique
involved in designing even the most complex multi-element networks for broadband coverage 195 pages. £14.50

ANTENNAS AND TECHNIQUES FOR LOW-BAND DXING (ARRL)

John Devoldere ON4UN

softin Devotors of White the of particular interest to 1.8, 3.5 and 7MHz operators as it's packed with information on antennas and operating tips for 'Top Band to Forty' fans. There are chapters on low band propagation, operating techniques, equipment and for the computer minded there's a chapter on newly-available low band.

393 pages. £14.50

ANTENNAS FOR VHF AND UHF RP301

. D. Poole

Antennas are a very important part of any receiver or transmitter and in this book Ameninas are a very important part of any feetiver of transmitter and in this book the author gives a general background to antenna operation as well as describing antennas that are suitable for v.h.f. and u.h.f. operation. Chapters include Basic Concepts, Feeders, The Dipole, Aerial Measurements and Practical Aspects. There is something of use for veryone with an interest in antennas in this book. 104 pages. £4.95

ARRL ANTENNA BOOK 17th Edition

This volume now in its 17th edition contains essential information regarding propagation and constructional details of just about every type of antenna known to man. Included is a 3.5° diskette contain in PC programs for Yagi analysis, propagation forecasting, transmission line analysis and other. A definite must. 732 pages. £19.95

ARRL ANTENNA COMPENDIUM Volume One

Fascinalfig and hitherto unpublished material. Among the topics discussed are quads and loops, log periodic arrays, beam and multi-band antennas, verticals and reduced size antennas 175 pages. 93-50

ARRL ANTENNA COMPENDIUM Volume Two

Because antennas are a topic of great interest among radio amateurs, ARRL HQ continues to receive many more papers on the subject than can possibly be published in QST. Those papers are collected in this volume.

ARRL ANTENNA COMPENDIUM Volume Three

Edited by Jerry Hall K1TD
As the title suggests, this book is the third in the continuing series on practical
antennas, theory and accessories produced by the ARRL. The book reflects the
tremendous interest and activity in antenna work, and provides a further selection of
antennas and related projects you can build.
236 pages. £9.50

ARRL ANTENNA COMPENDIUM Volume Four

The forth volume in the ever popular series contains 38 previously unpublished articles, covering a wide range of antenna related topics - all the way from the maths intensive, heavyweight discussions to fun antennas for specific purposes, such as a balloon supported Field Day loop.

For the first time in the series there is a disk included with the book, which contains source data used to model many of the antennas. In short, there's something for with all the processing series and the series of the

virtually every antenna enthusiast 204 pages. £14.50

BEAM ANTENNA HANDBOOK

W. I. or w6SAI & S. D. Cowan W2LX
Design, construction, adjustment and installation of h.f. beam antennas. The information this book contains has been complied from the data obtained in experiments conducted by the authors, and from information provided by scientists and engineers working on commercial and military antenna ranges. 268 pages £7.50

BUILD YOUR OWN SHORTWAVE ANTENNAS 2nd Edition

This practical handbook puts at your fingertips the information you need to build your own short wave antennas. Clear diagrams and photographs show how to construct a variety of inexpensive antennas and masts. 208 pages. **£14.95**

EXPERIMENTAL ANTENNA TOPICS BP278

H. C. Wright

Experimenting with antennas is a great way to learn. With this author's approach it's

G-QRP CLUB ANTENNA HANDBOOK

Compiled and edited by P. Linsley G3PDL & T. Nicholson KA9WRIJ/GW0LNQ. This book is a collection of antenna and related circuits taken from Sprat, the G-QRP Clubs' journal. Although most of the circuits are aimed at the low-power fraternity, many of the interesting projects are also useful for general use. Not intended as a text book, but offers practical and proven circuits. 155 pages, £6.99

HF ANTENNA COLLECTION (RSGB)

Edited by Erwin David G4LQI
This book contains a collection of useful, and interesting h.t. antenna articles, first
published in the RSGB's Radio Communication magazine, between 1968 and 1989,
along with other useful information on ancillary topics such as feeders, tuners, baluns, testing and mechanics for the antenna builder 233 pages. £10.99

HF ANTENNAS FOR ALL LOCATIONS (RSGB)

Les Moxon G6XN
This book provides a reference source for all h.f. antenna work, whether it be for fixed, mobile ro using lest equipment. In effect it is a manual on antenna work, with useful tips, projects and ideas. 322 pages. £13.99

INTRODUCTION TO ANTENNA THEORY BP198

H.C. Wright.
This book deals with the basic concepts relevant to receiving and transmitting antennas, with emphasis on the mechanics and minimal use of mathematics. Lots of diagrams help with the understanding of the subjects dealt with. Chapters include information on efficiency, impedance, parasitic elements and a variety of different antennas. 86 pages. £2.95

PRACTICAL ANTENNAS FOR NOVICES

John Heys G3BD0 In this guide, written especially for newly qualified holders of the UK novice Licence, John Heys describes in detail how to build simple but efficient antennas for each of the Novice bands up to 434MHz, as well as useful ancillary equipment to ensure that they are working correctly. A complete chapter is devoted to the safety and common-sense aspects of installing and using a transmitting antenna. This book will be invaluable not only to Novices, but also to any beginning amateur

looking for easy-to-build antenna systems that really work. 52 pages. £5.99

PRACTICAL ANTENNA HANDBOOK 2nd Edition

As the name suggests, this book offers a practical guide at everything to do with A rine rainer suggests, into book orders a practical guide at everything to do with a rine students, from ht.1 to microwaves. It also has sections on propagation, transmission lines, antenna fundamentals and a helpful introduction to radio broadcasting and communication. The book neatly balances a practical approach with the minimum of mathematics, good diagrams and a lively text. 437 pages. £23.95

PRACTICAL WIRE ANTENNAS RSGB

John Heys G3BDQ

Many ratio enthusiats have to be content with wire antennas. John Heys' practical approach to wire antennas provides plenty of ideas and projects to help get the best out of a simple system. A helpful book, and good reference source.

RADIO AMATEUR ANTENNA HANDBOOK

W. I. Orr W6SAI & S. D. Cowan W2LX Yagi, Quad, Quagl and LPY beam antennas as well as vertical, horizontal and sloper antennas are covered in this useful book. How to judge the best location, DX antenna height, ground loss and radials.

RECEIVING

RECEIVING ANTENNA HANDBOOK

Joe Carr

Joe Carr
Your receiver is only as good as your antenna.
This book is a complete guide to high performance receiving antennas. It is a comprehensive examination of antennas intended specifically for receiving purposes. An essential addition to your technical library the listeners' antenna bible 189 Pages. £17.50

REFLECTIONS (RSGB)

Transmission Lines & Antennas M. Walter Maxwell W2DU

M. Walter Maxwell W2DU This will help dispel the half-truths and outright myths that many people believe are true about transmission lines, standing waves, antenna matching, reflected power 323 pages. £14.50

SIMPLE, LOW-COST WIRE ANTENNAS FOR RADIO AMATEURS

W.I. Orr WSSAI & S. D. Cowan W2LX
Efficient antennas for Top Band to 2m, including 'invisible' antennas for difficult station locations. Clear explanations of resonance, radiation resistance, impedance, swr., balanced and unbalanced antennas are also included.

188 pages £7.50

TRANSMISSION LINE TRANSFORMERS (ARRL)

Jerry Sevick W2FMI
This is the second edition of this book, which covers a most intriguing and confusing area of the hobby. It should enable anyone with a modicum of skill to make a balun, etc. Topics include analysis, characterisation, transformer parameters, baluns, multimatch transformers and simple test equipment. 270 pages. £13.50

W1FB'S ANTENNA NOTEBOOK (ARRL)

Doug DeMaw W1FB
This book provides lots of designs, in simple and easy to read terms, for simple wire and fubing antennas. All drawings are large and clear making construction much easier. There is no high-level mathematics in this book, just simple equations only when necessary to calculate the length of an antenna element or its matching 123 pages, £6.95

YAGI ANTENNA DESIGN

Dr James L. Lawson WZPV
This book is a polished and expanded version of a series of articles first published in Ham Radio following on from a series of lectures by the author, who was well-known as the expert on Yagi design. Chapters include simple Yagi antennas, loop antennas, effect of ground, stacking and practical antenna design 210 pages. £10 95

Beginners (inc RAE)

AMATEUR RADIO FOR BEGINNERS (RSGB)

An ideal book for the absolute beginner to the amateur radio hobby. Well illustrated

AN INTRODUCTION TO AMATEUR RADIO BP257

I D Poole

This book gives the newcomer a comprehensive and easy to understand guide through amateur radio. Topics include operating procedures, jargon, propagation and setting-up a station.

150 pages, £3.50

AN INTRODUCTION TO THE ELECTROMAGNETIC WAVE BP315

F.A. Wilson

This little book deals effectively with a difficult abstract subject - the invisible electromagnetic wave. Aimed at the beginner, the book with its basic approach to electromagnetics, antennas, waves, propagation and constraints is a good starting point, complete very simple but clear diagrams and the minimum of mathematics. 122 pages. £4.95.

THE BEGINNER'S HANDBOOK OF AMATEUR RADIO 3rd Edition

Clay Laster W5ZPV
This book is a good practical introduction to amateur radio. A variety of constructional projects are included to give the beginner experience in designing and building an amateur radio station. Even includes valves
398 pages. £17.95

ELECTRONICS SIMPLIFIED - CRYSTAL SET CONSTRUCTION BP92

F. A. Wilson Especially written for those who wish to take part in basic radio building. All the sets in the book are old designs updated with modern components. It is designed for all ages upwards from the day when one can read intelligently and handle simple tools. 72 pages. £1.75

HOW TO PASS THE RADIO AMATEURS' EXAMINATION (RSGB)

Clive Smith G4FZH and George Benbow G3HB

Clive Smith 64F2H and beingte Benow 63HB. The background for multiple choice exams and how to study for them with sample RAE paper for practice plus maths revision and how to study for the exam. The majority of this book is given to sample examination papers so that candidates can familiarise themselves with the examination and assess their ability. 88 pages: £7.99

RAE MANUAL (RSGB)

GL Benbow G3HB
The latest edition of the standard aid to studying for the Radio Amateurs' Examination. Updated to cover the latest revisions to the syllabus. Takes the candidate step-by-step through the course. 127 pages. £7.99

RAE REVISION NOTES (RSGB)

G.L. Benbow G3HB

GL Bentbow G3HB if you're studying for the Radio Amateur's Examination, this book could be useful. it's a summary of the salient points of the Radio Amateurs' Examination Manual, the standard textbook for the exam. It's AS size, and therefore can be carried with you wherever you go. Easy-to-read, it's divided into 13 chapters with topics like receivers, power supplies measurements, operating procedures, licence conditions and a summary of the formulae all dealt with. 92 pages, £4.99

REVISION QUESTIONS FOR THE NOVICE RAE (RSGB)

Esde Tyler GOAEC In effect Esde Tyler's book could be considered as being a training manual for the NRAE. Answers are supplied and the book provides a useful reference Source. 60 pages : 55.00

THE NOVICE LICENCE STUDENT'S NOTEBOOK

John Case GW4HWR
This is the recommended course book for anyone taking the Novice Licence.
Covering all aspects of amateur radio and electronics it would be useful to anyone starting out in amateur radio. Every left hand page is for your own notes of explanation. 124 pages. £5.99

SHORTWAVE RADIO LISTENING FOR BEGINNERS

Anita Louise McCormick KABKGI
This book provides all the hands-on information you need to get off to a quick start in short wave listening. An excellent introductory guide, it describes in easy-to-understand non-technical terms how short wave radio works, available equipment and where to find it, what stations can be heard and how to become a licensed radio

176 pages. £9.95

TRAINING FOR THE NOVICE LICENCE A MANUAL FOR THE INSTRUCTOR (RSGB)

John Case GW4HWR

Aimed at the Novice licence instructor this manual provides the syllabus and an excellent framework textbook to help novice, instructor and beginner alike. An excellent basic reference work. 101 pages, £6.50

W1FB'S HELP FOR NEW HAMS (ARRL)

Doug DeMaw W1FB
This book covers everything from getting acquainted with new equipment to constructing antennas, station layout, interference and operating problems to onthe-air conduct and procedures. 155 pages, £8.95

Callbooks

RADIO AMATEUR CALLBOOK INTERNATIONAL LISTINGS

73rd Edition

The only publication listing licensed radio amateurs throughout the world. Also includes DXCC Countries list, standard time chart, beacon lists and much more. Over 1400 pages. £20.95

RADIO AMATEUR CALLBOOK NORTH AMERICAN LISTINGS 1995

73rd Edition
Listings of US amateurs (including Hawaii). Also contains standard time chart, census of amateur licences of the world, world-wide QSL bureau, etc.
Over 1400 pages. £20.95



Computing

AN INTRODUCTION TO COMPUTER COMMUNICATIONS BP177

A. A. Perilotti Details of various types of modern and their applications, plus how to interconnect computers, moderns and the telephone system. Also networking systems and RTTY. 72 pages. £2.95

SWM BOOK STORE



(01202) 659930 (24 HOURS) Internet orders: bookstore@pwpub.demon.co.uk

ELECTRONIC PROJECTS FOR YOUR PC BP320

R. A. Penfold. 102 pages. £3.95

HOW TO EXPANO, MODERNISE AND REPAIR PCs AND COMPATIBLES BP271.

R. A Penfold

Recently revised, this book has seven chapters dealing with IBM PC/ATs or 'clones'.

Starting with an overview of PCs and hardware, before describing upgrading disks, video and memory. Three chapters cover repairs, building a PC from bits, and recent developments. A good grounding in PCs.

166 pages £ 5.95.

INTERFACING PCs AND COMPATIBLES BP272

R. A. Penfold. 86 pages. £3.95

NEWNES COMPUTER ENGINEER'S POCKET BOOK Third Edition

Michael Tooley

An invaluable compendium of facts, figures, circuits and data which is indispensible to the designer, student, service engineer and all those interested in computer and microcomputer systems. This enlarged third edition covers a vast range of subjects at a practical level, with the appropriate explanatory text. 256 pages. £12.95

PCs MADE EASY. Second Edition

James L. Turley
A friendly, comprehensive introduction to every personal computer - including Macs! This book is packed with valuable tips on every aspect of computer technology available today and will help you to get comfortable with your computer -

tast. 438 pages. £15.95

EMC

INTERFERENCE HANDBOOK

William R. Nelson WA6FQG How to locate & cure r.f.i. for radio amateurs, CBers, TV & stereo owners. Types of

interference covered are spark discharge, electrostatic, power line many 'cures' are suggested. 250 pages. £9.50

THE RADIO AMATEUR'S GUIDE TO EMC (RSGB)

Robin Page-Jones SJUMI as SUMIDE IVE EMC (RSGB)
Robin Page-Jones SJUMI as SUMID and reading for anyone who has an EMC (interference) problem. With the help of the well-illustrated text and techniques, much of the mystery from the troublesome world of electromagnetic compatibility is removed.

117 pages. £7.99

Historical

1934 OFFICIAL SHORT WAVE RADIO MANUAL

Edited by Hugo Gernsback
A fascinating reprint from a bygone age with a directory of all the 1934 s.w. receivers, servicing information, constructional projects, circuits and ideas on building vintage radio sets with modern parts.

260 pages. £11.60

THE BRIGHT SPARKS OF WIRELESS (RSGB)

G. R. Jessop G&JP
This hardback book is well illustrated with some excellent photographs. It pays tribute to and takes a good look at the personalities behind the early days of amateur radio and the equipment they used. A good read. 90 pages. £12.50

WORLD AT THEIR FINGERTIPS (RSGB)

This book comprehensively covers the fascinating history, techniques, equipment used and personalities behind amateur radio from the very beginnings of the hobby to the late 1960s, John Clarricoats G6CL. 307 pages. \$6.00

Maps and Log Books

AMATEUR RADIO LOGBOOK (RSGB)

This standard spirally bound amateur radio log book has 100 pages and is marked out with the format required in the UK. There are columns for date, time (UTC), frequency, power (in dBW), station worked/called, reports, QSL information and frequency, pow remarks, £2,99

NORTH ATLANTIC ROUTE CHART

This is a five-colour chart designed for the ATC in monitoring transatiantic flights. Supplied folded. 740×520 mm. £6.50

QTH LOCATOR MAP OF EUROPE

This comprehensive map of the European callsign area has now been updated and enhanced. This well thought out, coloured map covers from N. Africa to Iceland and from Portugal in the west to Iran in the east. Folds to fit into the 145 x 240mm clear

envelope. 1080 x 680mm, £5.95

RADIO AMATEURS MAP OF THE WORLD

This a brightly coloured map clearly showing calisign prefixes for the world and is up-to-date with recent European boundary changes. Supplied folded in a clear plastic waitet. 980 x 680mm. £5.95

RECEIVING STATION LOG BOOK (RSGB)

Microwaves

ARRL UHF/MICROWAVE EXPERIMENTER'S MANUAL

various Authors
A fully excellent manual for the keen microwave enthusiast and for the budding microwaver. With contributions from over 20 specialist authors. Chapters covering techniques, theory, projects, methods and mathematics. 446 pages. £14.50

MICROWAVE HANDBOOK RSGB

Volumes 1, 2 and 3. Edited By M. W. Dixon G3PFR
Approximately 350 pages (each volume). Vol. 1 costs £9.99, Vol. 2 and 3 cost £14.99 each.

Morse

INTRODUCING MORSE

Collected Articles from PW 1982-1985 48 pages, £1.25

Operating and Handbooks AMATEUR RADIO TECHNIQUES RSGR

Pat Hawker G3VA
Anyone who enjoys Pat Hawker's "Technical Topics" in *Radio Communications* will
enjoy this book. An amateur radio manual itself, this paperback book, the 7th
edition, can only be bettered by a new edition. A truly excellent reference source
with a practical bias. 368 pages. £9.50

ARRL HANDBOOK FOR RADIO AMATEURS 1995

This is the 72nd edition of this handbook and contains the best information from previous issues. New for this edition is some information on feedback-loop design for power supplies, a new gel-cell charger project, updates on antenna systems and new coverage or baluns, propagation programs are compared and colour SSTV and telephone FAX machines are also covered. Finally there's a new section on 'for the workbench' with new projects for the reader to build. 1214 pages. £19.95

ARRL OPERATING MANUAL

Another very useful ARRL book. Although written for the American amateur, this book will also be of use and interest to the UK amateur. Topics covered range from short wave listening through operating awards to repeaters, operating and satellites. 684 pages, £12.95

ARRL SPREAD SPECTRUM SOURCEBOOK

Many readers thought an article about spread spectrum communications in the April 1993 PW a spoof, but this book shows the reality of the techique. The ten chapters contain descriptions of the basic theory, the designs, and the techniques involved, and there are basic transceiver building blocks for your experimentation. 360+ pages. £14.50.

COMPLETE DX'ER

Bob Locher
This book covers equipment and operating techniques for the DX chaser, from beginner to advanced Every significant aspect of DXing is covered, from learning, how to really isten, how to snatch the rare ones out of the pile-ups and how to secure that elusive QSL card. 204 pages. £7.95

HINTS AND KINKS FOR THE RADIO AMATEUR

Edited by Charles L. Hutchinson and David Newkirk
A collection of practical ideas gleaned from the pages of *QST* magazine, Plenty of
projects to build, hints and tips on interference, c. w. and operating and snippets of
information from amateurs who ve trued and tested the idea. 129 pages. 18.99

MARINE SSB OPERATION

J. Michael Gale

J micrael sale

How do you stay in touch when you sail off over the horizon and into the blue?

What you need is a single sideband radio, a marine s.s.b. This book explains how
the system works, how to choose and install your set and how to get the best out of
it. There is also a chapter on amateur radio with the emphasis on the increasingly
important maritime mobile nets. 96 pages. £10.95

MARINE VHF OPERATION

J. Michael Gale
A Vh.f. radiotelephone is essential equipment for any sea-going boat, but what can
you do with I? Who can you call, and how do you make contact? Which channel do
you use, and why? What is the procedure for calling another boat, calling the family
through the telephone system, or making a distress call? This book will tell you.
48 pages: £7.95

RADIO COMMUNICATION HANOBOOK (RSGB)

6th Edition

6th Edition
Dick Biddulph G8PDS
This long awaited new edition has been extensively up-dated and is full of diagrams and photographs. This book is a complete handbook/reference work and project book all rolled into one. The final innovation is that the necessary p.c.b. templates for the featured projects are provided at the end of the book making them much easier to work from when making your own p.c.bs. 750 pages £20.00.

SETTING UP AN AMATEUR RADIO STATION BP300

I. D. Poole
lan Poole G3YWX provides a helpful guide for anyone setting up an amateur radio lan Poole G3YWX provides a helpful guide for anyone setting up an anadous station and covers: station design, construction, antenna, equipment, lay-out and the construction and use of basic test equipment, and helpful on the air operating

Packet

PRACTICAL GUIDE TO PACKET OPERATION IN THE UK

Mike Mansfield G6AWD

introduces the concept of packet radio to the beginner. Problem areas are discussed and suggestions made for solutions to minimise them. Deals with the jechnical aspects of packet taking the reader through setting up and provides a comprehensive guide to essential reference material, 220 pages, £9.95

PACKET: SPEED, MORE SPEED AND APPLICATIONS (ARRL)

There is a lot to see, learn and do with packet. You don't need to be a 'guru' to join in the fun. This collection of articles and updates from ARRL Computer Networking Conference Proceedings. TAPR'S Packet Status Register, OEX, OST and the ARRI. Handbook promises an exciting ride for both packeteers and future packeteers. Hang onto your seat and start-up your modern! 144 pages. £12.95

YOUR GATEWAY TO PACKET RADIO

Stan Horage MATLOU What is packet radio good for and what uses does it have for the 'average' amateur? What are protocols? where, why, when? Lots of the most asked questions are answered in this useful book. It included details of networking and space communications using packet. 278 pages, £8.95

YOUR PACKET COMPANION

This American book goes to considerable lengths to explain in simple terms how the radio amateur can get going on packet, how it works and what the various systems are. There are chapters dealing with assembling a packet station, sending and receiving packet mail and exploring advanced networking systems. Your Packet

Companion goes a long way to explain some of the mysteries of packet radio. 170 pages. £5.95

Propagation

AN INTRODUCTION TO RADIO WAVE PROPAGATION BP293

J.G. Lee

130. Lee
How does the sun and sunspots affect the propagation of the radio waves which are
the basis of our hobby? They affect the lonosphere, but differing frequencies are
treated differently. Find out how to use charts to predict frequencies that will be the
most profitable. What effect will noise have on the signal? Find out with this book.
116 pages. £3.9.

LOW PROFILE AMATEUR RADIO - OPERATING A HAM STATION FROM ALMOST ANYWHERE (RSGB)

Jim Kearman KR1S
This book delives into to the techniques of being a 'hidden Ham'. There are chapters on specialised equipment, operating techniques and antennas to name but a few If you have a fascination for spy type radio equipment or like the idea of having a complete h.f. or w.f. rig built in a suitcase, then this little American book is for you. 124 pages. £5.95.

SPACE RADIO HANDBOOK (RSGB)

John Branegan GM4IHJ 236 pages. £12.50

ORP

G-QRP CLUB CIRCUIT HANDBOOK

G-QRP CLOB CINCOLL THAT BUDDON.

Edited by Rev. G. Dobbs G3RJV

This paperback book has been compiled from circuits published in the G-QRP Club journal Sprat from the years 1974 to 1982. Essentially it's a collection of circuits and projects covering everything from receivers, transmitters, antennas and accessories together with sed QRP test equipment. This book is aimed at the keen constructor and provides all the information required to build the host of projects described. 96 pages £8:50

ORP CLASSICS (ARRL)

Edited by Bob Schelgen
Operating QRP is fun. The equipment is generally simple and easy to build, but
often performs like more sophisticated commercial equipment. Some QRP Field
Day stations operate a full 27 hours on a car battery - its the perfect equipment for emergency communication when the power fails. Extracts from QST and the ARRL

274 pages. £9.95

W1FB's QRP NOTEBOOK (ARRL)

2nd Edition Doug De Maw WITEB
The new improved and updated 2nd edition of this book, covers the introduction to QRP, construction methods, receivers and transmitters for QRP. This workshop-notebook style publication, which is packed with new designs for the keen QRP operator, also covers techniques, accessories and has a small technical reference section. 175 pages. £7.95

Television

ATV COMPENDIUM

Mike Wooding G6IOM
This book is for those interested in amateur television, particularly the home construction aspect. There isn't a 70cm section as the author felt this was covered in other books. Other fields such as 3cm TV, are covered in depth. A must for the practical ATV enthusiast. 104 pages. £3.00

Test Equipment

GETTING THE MOST FROM YOUR MULTIMETER BP239

R.A. Penfold
This book is primarily aimed at beginners. It covers both analogue and digital
multi-meters and their respective limitations. All kinds of testing is explained too.
No previous knowledge is required or assumed. 102 pages. \$2.95

HANDS-ON GUIDE TO OSCILLOSCOPES

Barry Ross Covers all aspects of oscilloscope use. This book is aimed at the novice and assumes a minimum of previous knowledge and should be of use to engineers, scientists and electronic enthusiasts alike. If you have an oscilloscope this book is a must. 228 pages. £17.95

HOW TO USE OSCILLOSCOPES & OTHER TEST EQUIPMENT BP267

R.A. Penfold
Hints and ideas on how to use the test equipment you have, to check out, or fault
find on electronic circuits. Many diagrams of typical waveforms and circuits,
including descriptions of what waveform to expect with particular faults, or
distortion in audio amplifiers. 104 pages. 83.50

MORE ADVANCED TEST EQUIPMENT CONSTRUCTION BP249

R. A. Penfold

A follow on from Test Equipment Construction (BP248) this book looks at digital methods of measuring resistance, voltage, current, capacitance and frequency. Also covered is testing semi-conductors, along with test gear for general radio related topics. 102 pages. £3.50

MORE ADVANCED USES OF THE MULTIMETER BP265

This book is primarily intended as a follow-up to BP239, Getting the most from your Multi-meter. By using the techniques described in this book you can test and analyse the performance of a range of components with just a multi-meter (plus a very few inexpensive components in some cases). The simple add-ons described extend the capabilities of a multi-meter to make it even more useful. 96 pages. £2.95

PRACTICAL TRANSMITTERS FOR NOVICES

John Case GW4HWR

This book contains a selection of 'easy to build' transmitter designs which are suitable for the UK Novice bands (including microwaves). Although the book is primarily aimed at Novices it should also interest any amateur who is building transmitters for the first time. Chapters include. Welthoods of construction. Amplifiers and Filters, Tools and how to use them and Suppliers of components and many more. 126 pages. £9 00

TEST EQUIPMENT FOR THE RADIO AMATEUR

SWM BOOK STORE Access VISA MosterCord EXPRESS

(01202) 659930 (24 HOURS)

Internet orders: bookstore@pwpub.demon.co.uk

In its 3rd edition, this book provides many up-dated test equipment project designs for the radio amateur, complete with p.c.b. template (in the rear of the book). Areas covered include, current and voltage measurements, oscilloscopes, frequency, r.f., antenna and transmission line measurements. 170 pages. £9.00

VHF

ALL ABOUT VHF AMATEUR RADIO

W.I.Orr W6SAI Written in non-lechnical language, this book provides information covering important aspects of v.h.f. radio and tells you where you can find additional data. If you have a scanner, you'll find a lot of interesting signals in the huge span of frequencies covered, 100-300MHz & 50, 420, 902 & 1250MHz bands. 163 pages. £9.50

AN INTRODUCTION TO VHF/UHF FOR RADIO AMATEURS BP281

Drzor

1.D. Poole

An excellent book to go with the new Novice or full callsign. Nine chapters and an appendix deal with all aspects and frequencies from 50 to 1300MHz. Topics include propagation, descriptions of the bands, antennas, receivers, transmitters and a special chapter on scanners. 102 pages. £3.50

VHF UHF MANUAL (RSGB)

The 4th edition of this well known book is in paperback form. Packed with information for the world of radio above 30MHz. It covers everything from v.h.f./u.h.f. adio history and theory and propagation to projects and techniques. An excellent reference source. Approximately 1000 pages. £10.50

ELECTRONICS

50 (FET) FIELD EFFECT TRANSISTOR PROJECTS BP39

To hayer fo circuits for the s.w.l., radio amaleur, experimenter or audio enthusiast using f.e.t.s. Projects include r.f. amplifiers and converters, test equipment and receiver aids, tuners, receivers, mixers and tone controls. 104 pages. £2.95

A REFERENCE GUIDE TO BASIC ELECTRONICS TERMS BP286

F. A. Wilson

As its title suggests, this book covers the basic terms involved in electronics and with its short, clear and precise explanations is a helpful guide and useful textbook for the beginner and anyone preparing for an examination. 472 pages, £5.95

A REFERENCE GUIDE TO PRACTICAL ELECTRONICS TERMS BP287

F. A. Wilson

A reference guide laid out in alphabetic order with an index, this book provides a useful source for the experienced and beginner alike. 431 pages, $\mathfrak{L}5.95$

AUDIO ELEMENTS OF ELECTRONICS - BOOK 6 BP111

F. A. Wilson This book studies sound and hearing, and examines the operation of microphones. loudspeakers, amplifiers, oscillators, and both disk and magnetic recording. Intended to give the reader a good understanding of the subject without getting involved in the more complicated theory and mathematics. 308 pages: £3.95

BEGINNERS GUIDE TO MODERN ELECTRONIC COMPONENTS BP285.

R. A. Penfold
This book covers a wide range of modern components. The basic functions of the components are described, but this is not a book on electronic theory and does not assume the reader has an in-depth knowledge of electronics. It is concerned with practicalities such as colour codes, deciphering code numbers and suitability. 166 pages: £3.95

CIRCUIT SOURCE BOOK 1 - BP321

R.A. Penfold

Written to help you create and experiment with your own electronic designs by combining and using the various standard 'building block' circuits provided. Deals with filters, amplifiers, voltage comparitors, etc. 182 pages £4.95

CIRCUIT SOURCE BOOK 2 - BP322

R.A. Penfold

Complimentary to Circuit Source Book 1, helps you create and experiment with your own electronic designs by combining and using the various standard building block 'circuits provided. Covers signal generation, power supplies and digital electronics, etc. 214 pages £4.95

FILTER HANDBOOK - A Practical Design Guide

Stefan Niewiadomski

Stelan inteributions of A practical book, describing the design process as applied to filters of all types. Includes practical examples and BASIC programs. Topics include passive and active filters, worked examples of filter design, switched capacitor and switched resistor filters and includes a comprehensive catalogue of pre-calculated tables.

NEWNES AUDIO AND HI-FI ENGINEER'S POCKET BOOK Second Edition

Vivian Capel

A consise collection of practical and relevant data for anyone working on sound systems. The topics covered include microphones, gramophones, compact discs, tape recording high quality radio, amplifiers, loudspeakers and public address. 210 pages. £10 95

NEWNES ELECTRONICS ENGINEER'S POCKET BOOK

Keith Brindley
This convenient sized volume is packed with information which everyone involved
This convenient sized volume is packed with information which everyone involved
in electronics will find indispendable. This book is an invaluable compendium of
facts, figures and formulae. Managers, designers, students and service personel
will find it useful at all stages in electronics processes. 306 pages. £10.95

POWER SUPPLY PROJECTS BP76

R. A. Periold
This book gives a number of power supply designs including simple unstabilised types, fixed voltage regulated types and variable voltage stabilised designs.
89 pages. 52.50

PRACTICAL ELECTRONIC FILTERS BP299

Owen Bishop
A useful introduction to the complex world of filters and their design where the author avoids the mathematical approach. The theory of filters, their design and a information on dozen or so practical projects are provided. 189 pages, £4.95

PRACTICAL ELECTRONICS HANDBOOK

lan Sinclair

'The best value handbook on electronics you can buy', so claims the sleeve notes of the 4th edition. They're not far of the mark either. The volume covers a wide range of disciplines. These include passive and active discrete components, i.c.s both analogue and digital including A/D and D/A. Microprocessor and systems. Much reference data is also included. A book worthy of space in your library. 439 pages. £13.95

TEST EQUIPMENT CONSTRUCTION BP248. R.A. Penfold

Describes, in detail, how to construct some simple and inexpensive, but extremely useful, pieces of test equipment. Stripboard layouts are provided for all designs, together with wiring diagrams where appropriate, plus notes on their construction and use 104 pages. £2.95

W1FB's DESIGN NOTEBOOK (ARRL)

Doug DeMAW WIFB

This book is aimed at the non-technical amateur who wants to build simple projects and obtain a basic understanding of amateur electronics. Your workshop does not need to be equipped like an engineering lab to be successful as an experimenter. Don't let a lack of test equipment keep you from enjoying the thrills of experimentation. 195 pages. £8.50

ARRL ELECTRONICS DATA BOOK

Doug DeMaw W1FB

Doug between WIFTS Back by popular demand, completely revised and expanded, this is a handy reference book for the rf. designer, technician, amateur and experimenter. Topics include components and materials, inductors and transformers, networks & filters, digital basics and antennas and transmission lines. 260 pages. £8.95

FURTHER PRACTICAL ELECTRONICS CALCULATIONS & FORMULAE BP144

F. A. Wilson, 450 pages, £4.95

NEWNES PRACTICAL RF HANDBOOK

an incurrent This book provides an easy-to-read introduction to modern r.f. circuit design. It's aimed at those learning to design r.f. circuitry and users of r.f. equipment such as signal generators and sweepers, spectrum and network analysers. 320 pages, £16.95

PRACTICAL ELECTRONICS CALCULATIONS AND FORMULAE BP53

F.A. Wilson Written as a workshop manual for the electronics enthusiast, there is a strong practical bias and higher mathematics have been avoided where possible. 249 pages. £3.95

PRACTICAL ELECTRONIC DESIGN DATA BP316

Owen Bishop In essence this book is a helpful collection of designer's 'building block' circuits, information, connection data and back-up information complete with an index. 327 pages. £4.95

RADIO AMATEUR AND LISTENER'S DATA HANDBOOK

Steve Money
This is a unique collection of useful and intriguing data for both the traditional and modern radio amateur as well as the high-tech listener. Familiar radio topics are covered - abbreviations and codes, symbols, formulæ and frequencies - while the newer features of the hobby radio world - decoding, airband, maritime, packet, slow scan TV, etc. are also dealt with 240 pages. £14.95.

SOLID STATE DESIGN FOR THE RADIO AMATEUR (ARRL)

Les Hayward W7ZOI & Doug DeMaw W1FB Back in print by popular demand! A revised and corrected edition of this useful reference book covering all aspects of solid-state design. Topics include transmitter design, power amplifiers and matching networks, receiver design, test equipment and portable gear, 256 pages, £10.95

Projects

COIL DESIGN AND CONSTRUCTION MANUAL BP160

B.B. Babani. 106 pages. £2.50 HOW TO DESIGN AND MAKE YOUR OWN PCBs BP121

R. A. Penfold
The purpose of this book is to familiarise the reader with both simple and more sophisticated methods of producing p.c.b.s. The emphasis of the book is very much on the practical aspects of p.c.b. design and construction .66 pages. $\pounds 2.50$

MORE ADVANCED POWER SUPPLY PROJECTS BP192

R. A. Penfold The practical and theoretical aspects of the circuits are covered in some detai Topics include switched mode power supplies, precision regulators, dual tracking regulators and computer controlled power supplies, etc. 92 pages. £2.95

PROJECTS FOR RADIO AMATEURS AND SWLS BP304

RA. Penfold

This small book covers the construction and use of radio frequency and intermediate frequency projects, and audio frequency projects. Under the first heading ideas include a crystal calibrator, an antenna tuning unit, a wave trap, a b.lo. and other useful projects. On the audio side projects include a bandpass filter, a by-pass switch, a cw./RTTY decoder and many other practical ideas and suggestions for the home constructor 92 pages. £3.95.

SHORT WAVE SUPERHET RECEIVER CONSTRUCTION BP276

R.A. Penfold

A general purpose receiver to build, from antenna to audio, described in understandable English. 80~pages, \$2.95~

SIMPLE SHORT WAVE RECEIVER CONSTRUCTION BP275

A. Penfold

Before discussing projects and techniques, the author provides essential information on theory, propagation, receiver designs and techniques. Finally, the author provides design for and describes the construction of practical receivers.

SUBSCRIPTION RATES

SHORT WAVE MAGAZINE - 6 MONTHS

☐ £13.15 (UK)

☐ £15.00 (Europe)

☐ £16.00 (Rest of World)

SHORT WAVE MAGAZINE - 1 YEAR

□ £25.00 (UK)

☐ £28.00 (Europe)

■ £30.00 (Rest of World) Please enquire for airmail rates

SPECIAL JOINT SUBSCRIPTION WITH **PRACTICAL WIRELESS (1 YEAR)**

■ £42.00 (UK)

☐ £47.00 (Europe)

☐ £51.00 (Rest of World)

Please start my subscription with theissue.

SPECIAL OFFERS Page 46

☐ Please send me Short Wave Communications

@ £5.50 inc P&P (UK)£ @ £6.25 inc P&P (Overseas surface)£

SUBS CLUB Page 46

☐ Please send me Guide To FAX Radio Stations (14th Ed.)

@ £7.00 inc P&P (UK)£

@ £7.75 inc P&P (overseas surface).....£

☐ Please send me Passport To World Band Radio 1995 @ £12.00 inc P&P (overseas surface).....£

BINDERS

☐ Please send me SWM Binder(s)

@ £5.50 each.

Postal charges: £1 for one, £2 for two or more

(UK & overseas surface)

BOOKS

☐ Please send me the following books

| £ |
|-------|

_____£

Postal charges.

UK: £1 for one, £2 for two or more.

Overseas:

£1.75 for one, £3.50 for two or more. **NEW FASTER NEXT DAY SERVICE (UK)**

(For orders received am) £3.75

GRAND TOTAL

£

ORDER FORM

FOR ALL MAIL ORDER PURCHASES IN SHORT WAVE MAGAZINE

We have re-designed our Order Form to accommodate the new Cardcharge service for Subscribers. This enables Subscribers to save a lot of hassle by using their credit card to pay for their subscription on an automatic annual renewal basis. To take advantage of this service complete the special Cardcharge form at the foot of this page and we will take care of the rest.

CREDIT CARD ORDERS TAKEN ON (01202) 659930

between the hours of 8.30 a.m. - 4.30 p.m. Outside these hours your order will be recorded on an answerphone

FAX ORDERS TAKEN ON (01202) 659950

Or please fill in the details ticking the relevant boxes, a photocopy will be acceptable to save you cutting your beloved copy!

To: PW Publishing Ltd., FREEPOST, Arrowsmith Court, Station Approach, Broadstone, Dorset BH18 8PW.

PAYMENT DETAILSPostcode Telephone No..... I enclose cheque/PO (Payable to PW Publishing Ltd.) £ Charge to my Access/Visa Card the amount of Card No. SignatureTel:.....Tel:.... Orders are normally despatched by return of post but please allow 28 days for delivery. Prices correct at time of going to press. Please note: all payments must be made in Sterling.

CREDIT CARD ORDERS TAKEN ON (01202) 659930

FAX ORDERS TAKEN ON (01202) 659950

Use this part of the Order form only if you want to use Cardcharge to pay for your subscription. If you want to take out a subscription, or

order other items and want to pay by conventional methods, please use the main part of the Order Form.

| CARDCHARGE | AUTHORITY | (for subscriptions only |
|------------|------------------|-------------------------|
|------------|------------------|-------------------------|

To I authorise you, until further notice in writing, to charge my......card

unspecified amounts in respect of......(yearly magazine subscription)

as and when they become due Visa/MasterCard account number

Expiry date Name (as on credit card)..... Merchant reference 6940936 Full Address

Signature DatePostcode.....

This authority may be cancelled by writing to PW Publishing Ltd. at any time.

PC SCIENTIFIC & TECHNICAL PROGRAM LIBRARY

Low cost specialist software and good quality programs that work are our forte.

We have the largest scentific and technical software library as well as the best mainstream programs available anywhere.

Software supplied on CD ROM or floppy. Discover the true gems of shareware with our 250,000 work book

"The Encyclopedia of Shareware". Over 3000 programs listed, and described in 178 different categories.

For your copy send £2.50 or phone/fax your order
Major credit cards accepted. You also receive a money saving special offer youther.

PDSL, Winscombe House, Beacon Road, Crowborough, Sussex TN6 1UL
Tel: 01892 663298 Fax: 01892 667473

ELECTRONICS VALVES & SEMICONDUCTORS

Phone for a most courteous quotation

0181-743 0899 Fax: 0181-749 3934

We are one of the largest stockists of valves etc, in the U.K.

COLOMOR (ELECTRONICS) LTD.

170 GOLDHAWK ROAD

SCANNER OWNERS TURN YOUR "SHACK" INTO A MONITORING STATION!

Connect to any receiver with a squelch control and the AUTO-VOX will automatically switch your tape recorder on and off as signals are detected. A *must* for all scanner owners. 'Return to a neatly compressed tape of all the action'. Supplied as a kit with full instructions or ready built and tested.

Kit £15.00 AUTO-VOX Built £25.00

Send large SAE for details of all our scanner upgrades

Radio Research, P.O. Box 555, Stoke-on-Trent ST6 5BF

JAYCEE ELECTRONICS LTD

20 Woodside Way, Glenrothes, Fife, Scotland KY7 5DF Tel: 01592 756962 (Day or Night) • Fax No. (01592) 610451 Open: Tuesday-Friday 9-5; Saturday 9-4

KENWOOD. YAESU & ICOM APPROVED DEALERS

A good stock of new and secondhand equipment always in stock

Shenzi Long Wire Balun

- Matches usual high impedence of long wire into the input of a modem communications receiver or scanner automatically improved reception
- Reduced interference from local wiring etc.
- •Frequency range 100kHz 40MHz



Shenzi Communications Products from BARTON COMMUNICATIONS

Tel & Fax 01325 377086 PO Box 35 Richmond N. Yorks DL11 7YX G2VF LOOP ANTENNAS WITH ATU FOR HF HAM BAND TRANSMISSION (SWR One to One 40, 15 and 10 One Point Five to One 80 and 20) AND SWLs LONG AND MEDIUM WAVE FOR BCLs. Loops 21 inches square or triangle. No special skills required. Circuits, Parts Lists sources of supply assembly data. HIGH FREQUENCY LOOP 80 to 10 Metres £5. LONG AND MEDIUM WAVE LOOP FOR BCLs. 3. LONG MEDIUM SHORT WAVE LOOP 1500 to 10 METRES FOR BCL SWL £8. SHORT WAVE ATU LOOP OR LONG WIRE £4. PRE AMP LW MW S WAVE £2. MW LOOP WITH PRE AMP ATU £3. PRE AMP FOR G2VF HF LOOP OR ATU £4. SHORT WAVE ATU BUILT-IN PRE AMP FOR LOOP OR LONG WIRE £7. SAE details. DIY projects. Z Match ATU 80 to 10 metres £3 BFO £2. F. G. Rylands, 39 Parkside Avenue, Millbrook, Southampton SO16 9AF. Tel: (01703) 775064.

Short Wave Magazine

when replying to advertisements

ADVERTISERS INDEX

Haydon Comme

| 56 |
|------|
| 75 |
| 2,35 |
| 64 |
| 50 |
| 61 |
| 63 |
| 84 |
| 76 |
| 36 |
| 84 |
| 64 |
| 84 |
| 75 |
| 56 |
| 75 |
| 39 |
| |

| Haydon Collins | 14/13 |
|-----------------------------|-----------|
| Hoka Electronics | 64 |
| Howes,CM | 24 |
| lcom UK | cover iii |
| Interprodu <mark>cts</mark> | 75 |
| J & J Enterprises | 70 |
| J & P Electronics | 75 |
| Javiation | 56 |
| Jaycee Electronics | 84 |
| Klingenfuss | 63 |
| Lake Electronics | 76 |
| Link Electronics | 76 |
| Lowe Electronics | ••••• |
| 10/11,21,47,cover iv | |
| Martin Lynch | 42/43 |
| Momentum Comms . | 70 |
| Multicomm 2000 Ltd. | 27 |

| Nevadacover ii/1, | 18/19 |
|-------------------------|-------|
| Optoelectronics | 2 |
| PCB Service | 76 |
| PDSL | 84 |
| Pervisell | 76 |
| PhotAvia Press | 70 |
| Practical Wireless | 39 |
| R & D Electronics | 75 |
| Radio Research | 84 |
| Remote Imaging Group | 75 |
| Skyview Systems | 61 |
| SMC Ltd | 22/23 |
| Solid State Electronics | 76 |
| SRP Trading | 49 |
| Sussex Surplus | 67 |
| Timestep Weather System | ms 67 |
| Waters & Stanton | 28/29 |

PUBLISHED on the fourth Thursday of each month by PW Publishing Ltd., Arrowsmith Court, Station Approach, Broadstone, Dorset BH18 8PW. Printed in England by Southernprint (Web Offset), Factory Road, Upton Industrial Estate, Poole, Dorset BH16 5SN. Tel: (01202) 622226. Distributed by Seymour, Windsor House, 1270 London Road, Norbury, London SW16 4DH. Tel: 081-679 1899, Fax: 0181-679 8907, Telex: 681245. Sole Agents for Australia and New Zealand — Gordon and Gotch (Asia) Ltd.; South Africa — Central News Agency Ltd. Subscriptions INLAND £22, EUROPE £25, OVERSEAS (by ASP) £27, payable to SHORT WAVE MAGAZINE, Subscription Department, PW Publishing Ltd., Arrowsmith Court, Station Approach, Broadstone, Dorset BH18 8PW. SHORT WAVE MAGAZINE is sold subject to the following conditions, namely that it shall not without the written consent of the publishers lirst having been given, be lent, re-sold, hired out or otherwise disposed of by way of trade at more than the recommended selling price shown on the cover and that it shall not be lent, re-sold, hired out or otherwise disposed of in a mutilated condition or in any unauthorised cover by way of Trade, or affixed to or as part of any publication or advertising, literary or pictorial matter whatsoever.

Small yet perfectly formed

ICOM's IC-R1 is one of the smallest handhelds ever made, measuring just 49 x 103 x 35mm and weighing

only 280g, the IC-R1 is indeed a mighty atom covering 2~905MHz. Broadcasts, aircraft, ship-to-shore and emergency services are all available in the palm of your hand. Comfortable outdoor monitoring is assured with a host of features including; 100 memory channels, perfect scan functions, direct keypad entry, auto-power saver and tuning control.

If your preference for mobility is car-bound then the IC-R100 is the receiver for you, covering the 500kHz~1.8GHz frequency range. For listening convenience a 24-hour clock with timer functions 100 memory channels direct keypad entry and 3 scan functions will help you find any desired station quickly. You can use the R100 at home with an ICOM BC04 12V adaptor.

We think you will agree that the two ICOM receivers described here are certainly desirable, so see them at your local dealer today.





IC-R100



ICOM also manufacture a full range of base-stations, mobiles and handheld transceivers to cover all popular Ham frequencies... and beyond.

No matter what your requirements, ICOM have the radio for you.

For details of your local authorised Icom dealer contact:

Icom (UK) Ltd. Sea Street Herne Bay Kent CT6 8LD.

Telephone: 0227 743001(24hr). Fax: 0227 741742.

The Lowe receiver range

- HF-150
 Your first 'real' receiver
- HF-150M
 Marine version of the HF150
- SP-150

 Matching speaker/filter for the HF150
- PR-150
 RF preselector for the HF150
- RK-150
 Stack and rack system
- HF-225
 Higher specification h.f. receiver
- HF-225E
 Super high performance model
- HF-250E

 New top line receiver

Distributors and dealers in most countries

日日日

Contact Lowe
Electronics to find out
your nearest dealer

Tel: (01629) 580800 Fax: (01629) 580020





Manufactured by: Lowe Electronics, Chesterfield Road, Matlock, Derbyshire, DE4 5LE, UK