- 4261 **ISSN 0037** £1.90 1994 Vlarch



Plus Regular Features Covering

Airband, Scanning, Junior Listeners, SSB Utility Listening, Propagation, Amateur Bands, Long, Medium & Short Waves, Satellite TV Reports, Weather Satellites and more.

Monitor

ARBAND ISSUE

- The Pacific Airband Scene
- HF Airband Transmissions
- Space Shuttle Missions
- O A Valved Airband Receiver
- A Howes Active Airband Antenna
- Reviewed Signal R-535 Airband Receiver

SCAN IN ON THE ACTION with **C MMTEL**



Com 102

A simple to use 10-channel scanner, covering Marine, PMR and Public Services.

Receives 66-88MHz, 138-174MHz, 380-512MHz 10 memory channels Delay and lockout Direct entry keypad Track tuning

£99.95



Commtel;s top-of-the-range

Selectable a.m./f.m. allows reception of all popular

Receives 68-88MHz,

a.m./f.m. selectable

Scan delay circuit

* Priority function

Search function

Power save circuit

220-512MHz, 806-999MHz

scanner with triple

conversion receiver.

services.

118-174MHz.

200 memories

Covers all popular bands up to 960MHz, Its double conversion receiver provides excellent reception even an weaker signals.

Receives 66-88MHz, 118-174MHz, 380-512MHz 806-960MHz 200 memory channels Priority function Search function Power save circuit * 7 digit l.c.d. display



£249.95

Use your credit card for same day dispatch. Order hotline (0705) 662145/613900 Or FAX (0705) 690626 **Nevada Communications** 189 London Road North End Portsmouth PO2 9AE

£199.00



Com 204

VOL. 52 ISSUE 3 MARCH 1994

ON SALE FEBRUARY 24 (Next issue on sale March 24)

EDITOR: Dick Ganderton, C. Eng., MIEE, G8VFH ASSISTANT EDITOR: Peter Hirons, BSc., G1CEI ART EDITOR: Steve Hunt. Layouts: Richard Gale

EDITORIAL

Arrowsmith Court, Station Approach, Broadstone, Dorset BH18 8PW Tel: (0202) 659910 FAX: (0202) 659950

BOOK SERVICE, SUBSCRIPTIONS, BACK ISSUES ETC: CREDIT CARD ORDERS: (0202) 659930 (Out of hours service by answering machine)

ADVERTISEMENT DEPARTMENT ADVERTISEMENT MANAGER Roger Hall G4TNT TEL: 071-731 6222 Cellphone: (0850) 382666 FAX: 071-384 1031

ADVERTISEMENT PRODUCTION (Broadstone) Lynn Smith (Sales) Ailsa Turbett (Production) TEL: (0202) 659920 FAX: (0202) 659950

© PW PUBLISHING LTD. 1994.

We rever contribute the transfer of the second seco

AIRBAND ISSUE

pw publishing ltd.

Cover:

This month's cover picture illustrates our airband theme and shows the RAF's Red Arrows flying in close formation with Avro Vulcan XH558. Crown Copyright photograph by Sgt. Rick Brewell ABIPP.

DISCLAIMER. Some of the products offered for sale in advertisements in this magazine may have been obtained from abroad or from unauthorised sources. *Short Wave Magazine* advises readers contemplating mail order to enquire whether the products are suitable for use in the UK and have full after-sales back-up available. The Publishers of *Short Wave Magazine* wish to point out that it is the reponsibility of

readers to ascertain the legality or otherwise of items offered for sale by advertisers in this magazine.

features

NIRBAND SPECIA



The Pacific Airband Scene *R O Ball*

Monitoring HF To and From Aircraft *Colin Goodall*



Signal R-535 Aircraft Band Receiver *Bob Savers*

- 26 C M Howes Communications AB118 Active Airband Antenna Kit Peter Hirons G1CEI
- **30** Flying: What Do the Numbers Mean? *Godfrey Manning G4GLM*
 - Monitoring the Space Shuttle Keith Mellor



SWM Special Offers



Building a Valved Airband Receiver *Ray Loveland G2ARU*

regulars

- 60 Airband
- 52 Amateur Bands Round-up
- 75 Bandscan Australia
- 79 Book Service
- 72 Dealers
- 68 Decode
- 55 DXTV Round-up
- 4 Grassroots
- 65 Info in Orbit
- 84 Index to Advertisers
- 5 Junior Listener
- 3 Letters
- 9 Listen With Grandad

- 70 Long, Medium & Short
- 58 Maritime Beacons
- 6 News
- 67 PCB Service
- 49 Propagation
- 4 Rallies
- 51 Satellite TV News
- 62 Scanning
- 3 Services
- 59 SSB Utility Listening
- 83 SWM Subscribers' Club
- 77 Trading Post

SWM SERVICES

Subscriptions

Subscriptions are available at £22 per annum to UK addresses, £25 in Europe and £27 overseas. Subscription copies are despatched by accelerated Surface Post outside Europe. Airmail rates for overseas subscriptions can be quoted on request. Joint subscriptions to both Short Wave Magazine and Practical Wireless are available at £39(UK) £42 (Europe) and £45 (rest of world).

Components for SWM Projects

In general all components used in constructing SWM projects are available from a variety of component suppliers. Where special, or difficult to obtain, components are specified, a supplier will be quoted in the article.

The printed circuit boards for SWM projects are available from the SWM PCB Service, Badger Boards, 87 Blackberry Lane, Four Oaks, Sutton Coldfield B74 4JF. Tel: 021-353 9326.

Back Numbers and Binders

Limited stocks of most issues of SW/M for the past five years are available at £2.00 each including P&P to addresses at home and overseas (by surface mail).

Binders, each taking one volume are available for £5.50 plus £1 P&P for one binder, £2 P&P for two or more, UK or overseas. Please state the year and volume number for which the binder is required. Prices include VAT where appropriate.

Orders for back numbers, binders and items from our Book Service should be sent to: PW Publishing Ltd., FREEPOST, Post Sales Department, Arrowsmith Court, Station Approach, Broadstone Dorset BH18 8PW, with details of your credit card or a cheque or postal order payable to PW Publishing Ltd. Cheques with overseas orders must be drawn on a London Clearing Bank and in Sterling.

Credit card orders (Access, Mastercard, Eurocard or Visa) are also welcome by telephone to Broadstone (0202) 659930. An answering machine will accept your order out of office hours and during busy periods in the office. You can also FAX an order, giving full details to Poole (0202) 659950.

editorial



n a couple of the regular columns this month you will find the columnist mentioning some errors that have crept into their columns recently. All the columns have an avid following and most of the columnists are continually asking me to give them more space. For various reasons - the need to try to keep a balanced issue and the costs involved in producing a viable magazine are two that spring to mind - this is not possible.

The columnists do a marvellous job in collating your views and compiling a monthly column to strict deadlines. The columns are as up-to-date as modern technology will allow, so it is no good expecting to see reports from readers that are only a few days old when the magazine goes on sale - it takes almost two weeks to print and distribute, let alone put it together!

It is also unreasonable to expect the Editorial Staff to be conversant with every technical term used in each subject covered. So, for example, when a columnist's spell checker runs amok and creates what appear to be sensible, if unusual, technical terms, you will need to bear with us. We try to get corrections into the next available issue.

Occasionally, a columnist mentions a group or useful contact and omits to give the address. When this happens we usually try to add the information from our records. Some groups, however, seem to think that we are not worthy of being kept informed of changes in contact names and addresses. If your group falls into this category, please add *Short Wave Magazine* to your regular mailing list.

Dick Ganderton G8VFH

letters

IF YOU HAVE ANY POINTS OF VIEW THAT YOU WANT TO AIR PLEASE WRITE TO THE EDITOR. IF YOUR LETTER US PUBLISHED YOU WILL RECEIVE A £5 VOUCHER TO SPEND ON ANY SWM SERVICE

The Editor reserves the right to shorten any letters for publication but will try not to alter their sense. Letters must be original and not have been submitted to any other magazines. The views expressed in letters published in this magazine are not necessarily those of *Short Wave Magazine*.

Dear Sir

Dear Sir

London

I am a scanner and s.w. enthusiast and have noticed an increase in the use of c.t.s.s. on a lot of frequencies, and I wondered if I could get hold of a circuit drawing for a variable frequency c.t.s.s. decoder or could you possibly do an article on the subject?

Also, a humorous tale to amuse your readers and quite true. I think that this story may be very familiar to s.w. listeners who have a shack in the garden, that is the continual chirping of birds in the trees. Only my birds are getting very good at emulating short Morse stations callsigns for instance GKTW62, which to a starling or sparrow might be

equivalent. Neither do Cirkit.

Thank you. W. Caley

Re: SWM Jan 1994, Single Transistor Reflex.

number: QQ19V) will work in this circuit. - Ed

I wanted to construct this, and wrote to Maplin for the parts. They

Can anyone please let me know where this transistor can be

obtained or an equivalent which is stocked by the main suppliers.

Sorry! - we should have checked! We don't know of a stockist for

the BF254, but we believe a BF494 (stocked by Maplin - order

tell me they do not stock BF254 and do not have a suitable

mistaken as a love call from a female sparrow. I often wondered why I

kept hearing this callsign even when the rig is switched off. When the c.w. is on, the shack roof becomes the local bird international airport. Steve Caw Warwick

An interesting letter from Mr Caw (real name!). I have heard starlings immitating electronic telephone "warbles", but this one is new. I wonder if it could pass the Morse test. Just an idea - perhaps you could train a parrot to make those repetitive CQ calls needed when contest operating! - **Ed**

Dear Sir With reference to the article in

SWM, Jan 94, project, Building The Acorn 1, R. A. Wilson, page 24. He states that PM Components of Gravesend can supply the valve type 955 at a very modest cost. This same company quoted me £4.50 for the 955 and £2.50 P&P plus 17.5% VAT, total, £8.23. Langrex Supplies in Croydon, quoted me for the same valve, £3.50 plus £1.00 P&P plus 17.5% VAT, total, £5.29, a saving of £2.94. It pays to shop around! A. Dippie

Northumberland

Dear Sir

In the December 1993 and January 1994 issue of *SWM*, there were articles on restoration of an R1155a aircraft radio by Mr Miller.

I also have an R1155 which I would like to work on, starting off with a power pack of which I would like to know more about. I need a circuit diagram and information as to where I can obtain components to construct one, I have quite a bit of electrical knowledge having worked in this field all my life.

Do you think that you could help by either putting me in contact with Mr Miller or by an article in the magazine. **Dennis Pell**

Northants

If any reader would like to write a suitable article it will be considered for publication. - **Ed**

Short Wave Magazine, March 1994

Dear Sir

I am writing in reply to the letter from A. Webb from Gwent regarding his musical Discone, I have had a very similar experience. My Discone is mounted on a 6 metre steel mast, fixed to the side of my house with 450mm stand-off brackets.

The first night after installation was disturbed by a constant tone (my musical wife tells me it was G-sharp). The problem was the eight rods vibrating at their natural resonance in a steady wind. This tone was transmitted, via the mast and mounting brackets, to the side of the house which in turn acted like a sounding box. The effect was similar to a tuning fork being struck and the base held against a table.

The solution is simple and inexpensive. Go down to your local fishing tackle shop and purchase a reel of 10-15lb nylon line. Tie the end of the line to the bottom of one of the downward pointing elements. Wrap the line around the mast once and move onto the next element, keeping tension on the line so that the elements are held in position, but not unduly bent.

I carried out this modification 18 months ago and although I live in a very exposed position, I have had no recurrence of the 'musical Discone'. As an additional insurance I have isolated the mast from the U-bolts on the mounting brackets, the top 70mm of an old wellington boot wrapped around the mast works fine.

There appears to be no deterioration in signal strength, and the Nylon 'stays' are not visible from the ground.

Congratulations on an excellent and informative magazine. S. P. Winfield

Leeds

Dear Sir

Reference Short Wave Magazine, February 1994 and a letter from A. Webb, Gwent. This letters takes me back many, many years when, as a Police Officer, I was sent to investigate a 'ghost' in a dwelling house. Maybe my 6'6" height contributed to this, but I went alone.

On arrival, residents and neighbours, to say the least, were very disturbed. The resident, a newcomer to the area was said to have bought the 'haunting', a screaming 'banshee scream' reduced to a 'howl and hum'. Fortunately, it was summer time and at daylight I returned and yes, there it was, a multi-element TV aerial which howled and hummed to wind velocity and direction. I suggested elements be daubed with a bifumastic rubber solution and the mounting tube filled and sealed with (local product) 'sandust'. As a result, the 'ghost' disappeared and Police Public Relations which (in those days) were good, improved.

Ray Williams Lincs

These are just two of many letters giving similar solutions. Other readers pointed out that closing the ends of support tubes also reduced 'singing'. Now if I could only stop the pigeons and sparrows roosting on the antenna system ... (I know - use an imitation owl!) - Ed

Dear Sir

I was pleased to read last year that Aberdeen's excellent local radio station North Sound Radio was to benefit from a new f.m. transmitter, replacing an old Granite Hill 600W installation, located at the topographically advantageous TV site at Durris using a much increased power of 10kW,

North Sound Radio was kind enough to send me details of vertically polarised. the new site, which they hoped would be on the air at the

beginning of January 1994. I would be very interested indeed to see some reception reports from listeners around North East Scotland, and

beyond, as to how the new signal from Durris is performing. The official new service area should, I gather, extend from

Aberdeen to Peterhead, Turriff down to Ballater, Breckin, Forfar and Montrose, but I would expect reception to be possibly well beyond perhaps in Perth, Fife, Edinburgh even down the coast sough of Dunbar. Their transmissions are on

P.S. How is the new Classic FM main station at 'Angus' 96.9v.h.f./f.m. performing compared to the Forfar site?

Their frequency is 100.1MHz v.h.f./f.m. serving Tayside.

M. Smith **3 Charlecote Gardens**, Streamside,

etters

Dear Sir

Have any other readers had any problems with the RSGB novice course? This is my story so far.

At the beginning of June 1993, I rang the RSGB enquiring about the novice course. A few days later a letter arrived informing me to contact the Senior Instructor for my area. I left a message on his Answerphone. Two weeks later, no reply, so another message was left on his Answerphone.

A week later the Senior Instructor rang me, took a few of my details and then explained briefly about the course. He then said that he would ring me as soon as a place was available, which would be in about two months time.

Four and a half months later, a third message was left, and within a few days he rang me back, but gave no real answer as to why things were taking so long.

He did say that he passed on my details to another instructor closer to me, and he should have rung me by now. At this point, I offered to have the course run at my house if any others in the area were interested, and if it would help speed things up a little.

It has been almost seven months since my first enquiry and I'm still no nearer to starting a course. I do appreciate that it is organised and run on a purely voluntary basis, and there is no doubt there is a huge waiting list and very few instructors willing to give up their time.

But, I do think that almost seven months is a little long to wait! Especially when I was told originally that I would have to wait about two months. Have any other novices had similar experiences or am I just unlucky?

Also, has anyone, who doesn't want a 'black box' transceiver, tried to find a manufacturer who makes a kit for 430MHz? J. Tiney Northants

Dear Sir

Dear Sir

I have read with interest the recent correspondence in your 'Letters' section regarding problems with computer back-up in portable communications receivers. However, I note that no reference has been made to the Sony 2001D receiver. I have regularly experienced incorrect frequency display on a.m. or complete locking up of all controls when tuning to relatively low frequencies on a.m., on switching on the set after I had driven in my car, with the receiver packed away in the boot. The problem has never occurred when using the set at home.

The only way in which I managed to restore the receiver to correct functioning was to remove the main, and back-up, batteries and leave the receiver for a while, before refitting the batteries. I did notice, however, that I could improve the recovery period by earthing an appropriate point on the printed circuit board - not the most satisfactory arrangement!

Therefore, I suspected that it could be a build-up of static, following the travelling in the car, that was causing the problem. So, for the last few times that I have used the Sony in this manner, before switching on the power switch on the side of the receiver, I have connected the external a.m. aerial socket to a suitable earth, to ensure complete discharge of any build-up of static.

To date, this problem has not reoccurred, but I would be interested to know if any other readers have experienced this problem, and have they any further thoughts and advice that they can offer your readers. Peter J. Kay GW4GCB Clwvd

With reference to Lee Williams letter about his Russian DX catch on 7.105MHz, I think he possibly heard Radio Dnestr International, operated by separatists in the Snestr region of Moldova, which broadcasts in English to the Americas from 03.30 to 04.00UTC Saturdays to Thursdays on 7105kHz.

The probable address for this station is 25th October Street 45, Tiraspol, Pridnestrovge, Via C.I.S. **Tony Vaughan** Hants

grassroots

rallies

February 26: Tyneside Amateur Radio society are holding their eighth annual rally at the Temple Park Centre, South Shields. 18,000 sq. feet of floor space, all one level, direct access to the exhibition floor, ample car parking for exhibitors and visitors, comprehensive catering and leisure facilities. Jack GODZG on 091-265 1718.

February 26: The 9th Rainham Radio Rally is being held at a new and larger venue at the Rainham School for Girls, Derwent Way, Rainham, Gillingham, Kent. Junction 4 M42, well signposted. Traders, ample parking, Bring & Buy, refreshments. Admission £1, children under 16 free, Talk-in on S22. G7JBD on (0634) 365980.

*March 12/13: The London Amateur Radio & Computer Show will be held at the Picketts Lock Centre, Picketts Lock Lane, Edmonton, London N9. Large trade presence, free parking, lectures and disabled facilities. Bring & Buy, special interest groups, talk-in on S22. (0923) 893929.

*March 20: Norbreck Amateur Radio, Computing & Electronics Exhibition, Norbreck Castle Hotel, Queens Promenade, Blackpool, Lancashire. Extended free car parking with free shuttle service, novice licence details an demonstrations, Bring & Buy, competitions, refreshments, talk-in on S22. Doors open 11am (disabled entry with ramp from 10:45am) close 5pm. Admission £1.50, over-65s £1.00, under-14s free. Peter Denton G6CGF on 051-630 5790.

March 20: Tiverton South West Radio Club are holding their 1994 Mid Devon Rally at the Pannier Market, Tiverton. Doors open at 10am. Easy access, only minutes from junction 27 on the M5. Excellent free parking, two halls of trade stands, Bring & Buy stall and mobile snack bar. Further displays and full refreshment facilities in the club room bar which is open throughout the day. Talk-in on S22. G4TSW, Mid Devon Rally, PO Box 3, Tiverton, Devon.

March 27: Bournemouth Radio Society are holding their 7th Annual Sale at Kinson Community Centre, Pelhams Park, Milhams Road, Kinson, Bournemouth. Doors open at 10am. Talk-in from G1BRS on S22. Amateur Radio and Computer Traders, clubs and specialised groups. Admission £1 including free raffle ticket. Ian G2BDV QTHR on (0202) 886887.

March 27: Pontefract & DARS are holding their 14th Annual Components Fair & Spring Rally at the Carleton Community Centre, Carleton, Pontefract. Doors open at 11am, 10.30 for disabled. Bring & Buy, traders, bookstall, licensed bar and refreshments, Morse tests, tombola, traders, car boot spaces available, admission by prize programme, 3 prizes plus special draw for the ladies. GONDE, 0THR on (0977) 677006.

AVON

RSGB City of Bristol Group: last Mondays, 7pm. The Small Lecture Theatre, Ωueens Building, University of Bristol, University Walk, Bristol. February 28 - History of Portishead. Dave. (0272) 672124.

Shirehampton ARC: Fridays. March 4 -Wonderful world of weather satellites, 11th - Chat night, 18th - VHF test equipment (check your rigs emissions). Ron Ford G4GTD. (0272) 770504.

South Bristol ARC: Wednesdays. Whitchurch Folkhouse Assoc., Bridge Farm House, East Dundry Rd, Whitchurch. March 2 - 15m activity evening, 9th - Aviation video evening, 16th - First aid in home and resuscitation, 23rd - How about showing the club your Morse keys. For more information ring (0275) 834282 on a Wednesday evening.

BEDFORDSHIRE

Shefford & DARS: Thursdays, 8pm. Church Hall, Ampthill Road, Shefford, Bedfordshire. March 17 - Members activity night, 24th - Junk sale. Paul G1GSN. (0462) 700618

DEVON

Torbay ARS: Fridays, 7.30pm. ECC Social Club, Highweek, Newton Abbot. March 5 - Annual dinner and dance, 18th - Monthly meeting. Peter G4UTO. (0803) 864528.

ESSEX

Vange ARS: Thursdays 8pm, Barnstable Community Centre, Long Riding, Basildon, Essex. February 24 -AGM, March 3 - Junk sale. Doris. (0268) 552606.

FIFE

Dundee ARC: Tuesdays, 7pm. College of Further Education, Graham Street, Dundee. March 1 - Lecture 'Viewing the bands - DIY panoramic reception' by Bill Wilson, Aberdeen ARS, 8th -Construction night, 15th - Lecture, 22nd - Construction night. GM4FSB, 30 Albert Crescent, Newport-on-Tay, Fife DD6 8DT.

Dunfermline & DARC: Thursdays, 7.30pm. The former RAF radio station, Outh Muir; located by the A823 Dunfermline to Crieff Road, one mile from the Knockhill Racing Circuit. February 24 - Construction evening -Top band DF equipment, March 3 - Tentec night - A review of the Scout and other Ten-Tec rigs. Wallace Shackleton GM0GNT. (0577) 864050.

GREATER LONDON

Acton, Brentford & Chiswick RC: 3rd Tuesdays, 7.30pm. Chiswick Town Hall, Heathfield Terrace, Chiswick, W4. March 15 - General awards and discussion. Colm. 081-749 9972.

Club Secretaries:

Send all details of your club's up-and-coming events to: Lorna Mower, Short Wave Magazine, Arrowsmith Court, Station Approach, Broadstone, Dorset BH18 8PW. Please tell us your County and keep the details as brief as possible.

Edgware & DRS: Thursdays, 8pm.

Watling Community Centre, 145 Orange Hill Road, Burnt Oak. February 24 -Morse training evening, plus station on the air, March 10 - AMTOR, 24th -Morse training evening, plus station on the air. Rod Bishop. 081-204 1868.

Wimbledon & DARS: 2nd & last Fridays, 7.30pm. St Andrews Church Hall, Herbert Road SW19. February 25 -Desert island radio. 081-540 2180.

HEREFORD & WORCESTER

Bromsgrove ARS: 2nd & 4th Tuesdays. Lickey End Social Club, Alcester Road, Bucot, Bromsgrove. March 8 - Talk RA relief expeditions, 22nd - Night on the air - Invitation to Scouts/Novices. Barry Taylor. (0527) 542266.

Droitwich Spa ARC: 1st Tuesdays, 8pm. Droitwich Community Hall. Many interesting evenings already booked. Jenny Read. (0905) 771571.

HERTFORDSHIRE

Hoddesdon RC: Alternate Thursdays, 8pm. Conservative Club, Rye Road, Hoddesdon. March 3 - Preparation for London Amateur Radio Show, 17th -Visit to Martin Lynch's shop in Ealing, 18th - Club annual dinner at The Chequers Inn, Wareside, Nr. Ware. John G70CI. (0920) 466639.

KENT

Bromley & DARS: 3rd Tuesdays, 7.30pm. The Victory Social Club, Kechill Gardens, Hayes. March 15 - Antenna demonstration - Ian Daniels and Jim Burr. A Messenger. 081-777 0420

Hilderstone RS: Fridays, 7.30pm. Hilderstone College, St. Peter's Road, Broadstairs, Kent CT10 2AQ. March 4 -What brought me into amateur radio, 11th - Equipment sale, 18th - Practical evening, power supply 0-20V. (0843) 869812.

Medway AR & TS: Fridays, 7.30pm. Tunbury Hall Catkin Close, Tunbury Avenue, Walderslade, Chatham. February 25 - Club AGM, March 4 -Boxing contest (yes really), ladies welcome, 18th - G3GJW 'Smudge' Morse for better or worse? Gloria. (0634) 710023.

West Kent ARS: 1st and 3rd Fridays. The School Annex, Camden Road, Tunbridge Wells. March 4 - Informal meeting, 18th - Bring & Buy, 10% donated to club funds. John Taylor G30HV. (0892) 664960.

LANCASHIRE Preston ARS: Thursdays, 8pm. The Lonsdale Sports & Social Club, Fulwood Hall Lane, Fulwood, Preston. March. Eric Eastwood G1WCQ. (0772) 686708.

Rochdale & DARS: Mondays, 8pm. Cemetery Hotel, 470 Bury Road, Rochdale. March 21 - Talk 'Lego Bricks PC' by G3RIK. G70AI. (0706) 376204.

MERSEYSIDE

Sefton ARC: Fortnightly meetings at The Liverpool Prison Officers Club. Details from G4KIN. 051-531 0991 or G8YPL, QTHR.

NORFOLK

Norfolk ARC: Wednesdays, 7.30pm. Formal meetings: University Arms, South Park Avenue, Norwich, Informal meetings: Hewett School, Hall Road, Norwich. March 2 - (formal) Safety in the shack by Arnold G3PTB, 9th -(informal) Night on air, construction ARP, Morse practice, club coach to Picketts lock, 16th - (formal) First h.f. NFD briefing, 23rd (special) The making of 'Anglia At War' by Richard Kennan. Sheila Snelling G0KPW. (0603) 618810.

NOTTINGHAMSHIRE

Mansfield ARS: 2nd Mondays, 7.30pm. The Polish Catholic Club, off Windmill Lane, Woodhouse Road, Mansfield. March 14 - Junk sale. Mary GONZA. (0623) 755288.

SHROPSHIRE

Salop ARS: Thursdays, 8pm. Oak Hotel, Shrewsbury. February 24 - A demonstration of FAX/SSTV by Clem GOALV, March 10 - A construction/ project discussion night by Terry G8DIQ and Paul G7LRB, 24th - A second construction night, advice and discussion, leading to the under a fiver construction competition. Sheila Blumfield G0SST. (0743) 361935.

SOMERSET

Wincanton ARC: 1st & 3rd Mondays, 7:30pm. The Community Lounge, King Arthur's Community School, Wincanton, Somerset BA9 9BX. March 7 - CR100 & CR150 Receivers & early transmitters, 21st - Open evening. Dave G3ZXX. (0963) 34360 Or Andy G1FPW. (0747) 51381.

STRATHCLYDE

Milton of Campsie ARS: 2nd Wednesdays, 7,30pm. Milton of Campsie Community Hall. Alan Foulis GM7PGT. 041-779 1444.

WARWICKSHIRE

Stratford-upon-Avon & DRS: 2nd & 4th Mondays, 7.30pm. Home Guard Club, Main Street, Tjddington, Stratfordupon-Avon. February 28 - Surplus sale, March 14 - 'Something in the sky' by Ken Sheldon G4NIJ. Mr A Beasley G0CXJ. (0608) 682495.

WILTSHIRE

Trowbridge & DARC: 3rd Wednesday, 8pm. The Southwick Village Hall, Southwick, Trowbridge. March 2 -Worked All Britain awards group talk by Ivan G3GKC, 16th - Open evening. Ian G0GRI. (0225) 864698.

junior listener

By Jon Jones

Spanish Tip

I'm still receiving letters from listeners following my comments on Spanish language transmissions in the January Junior Listener. The latest suggestion comes from **Tony Siemieniago** who lives near Swindon. He also has an



interest in Spanish and finds Radio Madrid on 585kHz medium wave to be very reliable for evening listening. If you want to contact the station for programme details, the address is: Radio Nacional De España, Casa de la Radio, Prado del Rey, 28023 Madrid, Spain.

Novice Start-up

It's not surprising to find that many new short wave listeners become drawn to amateur radio as a natural extension to their hobby. The latest to write is **C Yorke** from Liverpool. He would like to know a little more about the Novice Licence.

The licence was first introduced back in 1991 as an attempt to encourage people of all ages to take up amateur radio. One of the great things about the Novice Licence is that it gives you access to most of the major bands, albeit at low power. This latest licence also allows the operator to send messages from computer in addition to the more conventional Morse and voice transmissions. This means that the newcomer can really experience the whole range of amateur activities.

The licence also features a very well structured training programme designed to ensure that all those applying have a good basic grounding in radio and operating procedures. The training programme is organised by the Radio Society of Great Britain on behalf of the Radiocommunication Agency. These courses last about twelve weeks and involve around thirty hours of tuition. The course contains lots of practical work and you have the opportunity to build your own receiver and an audio amplifier. In addition to the electronics, the course teaches the student how to operate radio equipment safely.

Once the course has been Short Wave Magazine, March 1994

completed you receive a certificate that qualifies you to sit the Novice Radio Amateur Exam. These are held four times a year in March, June, September and December. The exam lasts about an hour and a guarter and comprises fortyfive multiple choice questions covering the work previously completed on the novice course. With both the course and examination successfully completed you can apply for the Novice Licence. To help attract youngsters into the hobby the licence is free to anyone under the age of twenty-one. For everyone else it costs fifteen pounds.

Orice you've got your licence you can transmit and receive Morse, telephony, RTTY and data signals on five h.f. bands and four v.h.f./u.h.f. bands. In all cases the maximum transmitter power is three watts. Although this doesn't sound a lot, by careful choice of antenna, frequency and time of day you can work around the world. The great benefit of this low power working is that it forces you to think before you transmit. If you are to make best use of your three watts you have to make sure you have a clear frequency and your antenna is perfectly matched to your transceiver.

If you would like some more information I would recommend you contact the Radio Society of Great Britain, Lambda House, Cranborne Road, Potters Bar, Herts EN6 3JE. Tel: (0707) 659015.

Holiday Radio

I received a very interesting letter this month from **Mark Mahabir** (16) of Leicester. He's been a keen short wave listener for about four years with independent radio and satellite TV being his main interests. The receiver in use is a Ferguson PR39 with an Amstrad-Fidelity SRD-400 satellite receiver for TV. Once he's finished his A Levels he's hoping to install a motorised satellite dish and then turn his attention to becoming a radio amateur. On the career front he's hoping to take a media and communications degree course and pursue a career in either broadcasting or journalism.

Anyway, getting back to the point of his letter, Mark is off to Cyprus in the summer and would like to continue his listening while on holiday. He asks if there's any way of finding out details of all the local a.m. and f.m. transmissions on the island. You could try writing to the local tourism office but perhaps more readily available is the *World Radio Television Handbook* (or *WRTH* as it's frequently known). This amazing publication lists comprehensive radio and TV information for every country in the world. By way of an example, here's a few details that I managed to put together to answer Mark's question.

Cyprus Broadcasting Corporation

PO Box 4824, Nicosia Medium wave: Paphos 558kHz, Nicosia 603kHz and 963kHz, Limassol 1044kHz FM: 91.1, 94.8, 97.2, 90.2 and 96MHz

British Forces Broadcasting Service - Cyprus

BFBS Akrotiri, BFPO 57 Dhekeilia 99.6/95.3MHz Akrotiri 92.1/89.9MHz Nicosia 99.6/85.3MHz BBC East Mediterranean Relay 639, 720 and 1323kHz + many short wave frequencies.

Bayrak Radio & Television Corporation

Yeni Iskele 1098 and 1494kHz Sinan Dagi 87.8, 98.1, 90.6MHz Selvili Tepe 92, 102 and 105MHz

LAST WRITES!

This is the last 'Junior Listener' column I will be writing. My job is taking me away from home much more often and I am finding it increasingly difficult to continue to meet the Editor's deadlines. I have enjoyed getting the column off the ground and I know that Elaine Richards, my successor, will take it to even greater heights.

Elaine already writes 'Novice Natter' in *Practical Wireless* and will, I'm sure, develop 'Junior Listener' to cater even more for the beginner to our wonderful hobby.

If you want to write to Elaine about any topic covered by 'Junior Listener' her address is PO Box 1863, Ringwood, Hants BH24 3XD. Don't forget to include an s.a.s.e. if you expect her to reply.

news

ISWL News

The International Short Wave League callsign, GX4BJC (the X means it's a club callsign -Ed) will be allocated to a different ISWL member each month during 1994. A special QSL card will be available to anyone working or hearing the call. Reports should be sent, either via the ISWL QSL bureau or direct, to the club callsign QSL manager: Dave Beale GODBX/G-10618, "Kenwood", London Road, Louth, Lincolnshire LN11 8QH.

The ISWL QSL Bureau address, for cards intended for other members, is: **ISWL QSL Bureau, 155 Bruce Street, Swindon, Wiltshire SN2 2EN**. The Bureau is administered by Tony Gale G7NUR/G-13287.

Catalogue from C.M.Howes Communications

C.M.Howes

Communications have just published the biggest ever edition of their Radio Kits Catalogue. There are more kits and metalwork packages than ever before with projects that are designed to appeal to anyone with an interest in radio and home construction.

To obtain a copy, send an A5 or A4 s.a.s.e. (with 25p stamp) to **C.M.Howes Communications**, **Eydon, Daventry**, **Northants NN11 3PT**. A couple of IRCs would be appreciated from overseas readers. (Please note the changed postcode)





Details of three new Radio books have arrived in the SWM offices:

Monitoring the Yugoslav Conflict, by Langley Pierce, is now in its second edition. The frequency lists now include the UNHCR, Red Cross, French Forces and many more. £4.95. Intercepting Number Stations by Langley Pierce gives details of the 'Numbers' stations which appear to be still very active in spite of the nd if the Cold War. £9.95.

Grove Shortwave Directory - 8th Edition. Edited by Monitoring Times expert Larry Van Horn, this new edition has been extensively updated and expanded. £18.75.

All prices include UK p&p from Interproducts, 8 Abbot Street, Perth PH2 0EB. Tel/Fax:(0738) 441199.

It Was 40 Years Ago Today... well, almost. From Short Wave Magazine, February, 1954:

ANOTHER TRANSISTOR TRIUMPH

Among those amateurs experimenting with transistors is G3HMO (Buckingham), whose line of approach is a little different from most, in that he is making his own germanium triodes! Having obtained LF oscillation around audio frequencies, the next step was to try to get one of his home-made transistors oscillating in our lowest frequency amateur band. This was successfully achieved on January 3, when in the presence of G5RZ and G6FO-assisting in the experiment-oscillations were obtained on 1900 kc, but with a very rough and unstable note. By the use of an 1898 kc crystal, however, the signal was cleaned up considerably, but was still not good enough to do much with on the air. G3HMO then made yet another transistor, and using a QCC Type P5 crystal of 1858 kc, was able to radiate a perfect T9x CW signal, received at S9+10 at G6FO 1½ miles distant on January 19 for his first "cold QSO". On Sunday, January 24, extensive tests were undertaken. The transistor CC CW on 1858 kc was received at RST-569 by G5RZ, Leighton Buzzard (15 miles); at 559x by G3JNU, Bedford (22 miles); at 449 by G3ADK, Luton (25 miles); at 559 by G5WW, High Wycombe (28 miles); and at 449x by G6XH, Chorley Wood (34 miles). Input to the single stage transistor transmitter was 20 milliwatts maximum, Later G3HMO attempted to phone, which was received locally at readable strength by G6FO and G6KJ. Note that all this was with a home-made transistor, giving an r.f. output of perhaps 5mW; taking the input power as 20 milliwatts and G6XH as "best DX," the powerrange figure is 1,7000 miles per watt on this QSO. These striking results represent probably the very first use of a home-made germanium triode for actual communication purposes. It is also interesting to note that, in the course of the tests, G3HMO discovered that he could receive phone from local stations G6FO and G6KJ on the transistor transmitter, which was thus operating as a true transceiver! Experiments are proceeding and will be full described in SHORT WAVE MAGAZINE in due course, with the circuitry and other details.

Contest News

The **International Listeners Association** has opened its quarterly contests to non-members. They have told us of two contests in April:

On 10 April the **2nd Prefix Contest** 1994 and on 17 April the **2nd Set Listening Period 1994.** Both contest cover the period 0000 to 2400UTC, but you must select six hours total logging time.

For the Prefix Contest monitor the 7 and 14MHz amateur bands and log as many amateur prefixes as possible on each band. Multiply the totals from each band together to get the total points.

For the Set Listening Period monitor the 31 and 41metre broadcast bands and log as many stations as possible in the time allowed.

For both contests send a copy of your log and an entry fee of £1.00 to K Burnell, Contest Manager, 91 Mablins Lane, Coppenhall, Crewe, Cheshire CW1 3RG who, I'm sure, would be willing to send you details of other contests on receipt of an s.a.s.e.

Residential Radio Course

In our December '93 issue we gave details of a residential weekend course called An Introduction to Amateur Radio at Kilve Court Residential Education Centre. Unfortunately the course dates have had to be changed from February to 15-17 April 1994. All other details are as previously stated.

Further details from: Kilve Court Residential Education Centre, Kilve, Bridgwater, Somerset TA5 1EA. Tel:(0278) 741270 / 741326, Fax:(0278) 741551.

CQ all Amateur Radio Educationalists

The Science and Technology through Educational Links with Amateur Radio (STELAR) Group was launched at the January Meeting of the Association for Science Education as a means of supporting good practice in the teaching of Science and Technology.

The first initiative of the Group is to distribute the AMRED (**AM**ateur **R**adio in **ED**ucation) newsletter to all interested Educationalists. Initally AMRED wil apppear termly (August, December and April), with the first edition scheduled for Summer Term 1994.

The Chairman of STELAR is Richard Horton G3XWH, the Head of Physics & Information Technology at Harrogate Ladies' College.

STELAR would like to hear from all Schools and Colleges who have an interest in Amateur Radio activiies. Information to forward should include full contact details (Address / telephone / fax / packet BBS), callsign of club station, contact person, modes and frequencies of operation and any details of club activities (e.g. special event stations).

If there is any particular activity that you would like to see STELAR persue, or if you are keen to take part on the organisational level, please include these in the communication. The Group is attempting

to form international links with educationalists throughout the world and to this end three of the committee have already been invited to speak at the annual meeting of the German equivalent of STELAR -'Amateurfunk in der Schule' in March. Details of any international contacts you may have would be appreciated.

Richard can be contacted at STELAR, c/o Harrogate Ladies' College, Clarence Drive, Harrogate, North Yorkshire HG1 2QG. He is also contactable electronically as G3XWH @ GB7CYM,

OSCAR22/KITSAT GOHCA (Harrogate Ladies' College Club Callsign), on Internet: COMZRH@GPS.LEEDS.AC. UK, by Fax: (0423) 871027, or if that's not enough he's QTHR. (Phew! - Ed)

MAXIEW

Getting The Best Reception

Now available is a new FREE booklet entitled Guide to Television and FM Radio Reception. This 16-page guide is available from Maxview Limited, Common Lane, Setchey, Kings Lynn, Norfolk PE33 0AT. Tel:(0553) 810376



Guide to terrestrial TV & FM Rodio Broadcasting

Book Catalogue

Of interest mainly to US readers, is a catalogue (or catalog!) listing a wide range of radio books. Copies obtainable from Tiare Publications, PO Box 493, Lake Geneva, WI 53147, USA. Tel:0101-414 248-4845

Eddystone User Group

For many years the EUG has been admirably administered by Kathy Moore. Due to the increasing membership numbers, and the pressures of a full-time job, Kathy has had to pass the job over to others.

Thanks to the co-

operation of Chris Pettitt, the Managing Director of Eddystone Radio, the administration will be taken on by a group of volunteers at the Eddystone Works.

From 1 April, all subscriptions (which remain at £10 for 1994-5) and other queries should be directed to **EUG**, **c/o Eddystone Radio Ltd., Alvechurch Road, West Heath, Birmingham B31 3PP**. Cheques for subs should still be made payable to EUG. Regrettably, no telephone queries can be answered.

Newsletter and technical queries will be forwarded to Ted Moore, who will continue to compile the newsletter, but printing and distribution will be handled by the Eddystone Works.

Pocket Size Frequency Counter

Quantek Electronics have announced a high sensitivity pocket size frequency counter model FC2000 capable of measuring frequencies from 1MHz to 2.4GHz.

Conventional frequency counters typically have a specified sensitivity of 10mV. The sensitivity of the FC2000 is less than 1mV between 10 and 850MHz and is typically 225µV @ 150MHz, this enables the FC2000 to be used for measuring transmitted radio frequency signals as well as laboratory bench measurements.

The compact and ruggedlybuilt FC2000 features a bright 8-digit LED display, 2 gate times, hold function, 50Ω BNC input, internal 700mAH NiCad batteries and is supplied complete with a mains adapter/charger and telescopic antenna.

The FC2000 costs £119 + £5 P&P direct from:

7

Quantek Electronics, 3 Houldey Road, Birmingham B31 3HL.

EDXC Conference

For those who would like a trip to Paris in the spring we have received news of the European DX Council Conference from Friday, 20 to Monday, 23 May 1994.

Each year, nearly 150 people from 20 countries including club leaders, international radio stations, DXers and listeners attend the conference. It is the annual meeting for short wave listeners in Europe, organised by the French club Amitié Radio.

The conference takes place at the Hôtel Itinéraires at Nanterre, in the suburbs of Paris. There are good Metro connection to the main railway stations and to Roissy-CDG and Orly Airports.

For further information contact: Amitié Radio, BP 56, F-94002 Créteil Cedex, France. Tel: 010-33 43393841 evenings (answering machine during the day) or Fax: 010-33 49803305.

news

New ITU Members

Since 1 January 1993 the following new Members have joined the ITU:

Czech Republic (1 January 1993) Georgia (7 January 1993) Slovakia (23 February 1993) Kazakhstan (23 February 1993) Micronesia (18 March 1993) The former Yugoslav Republic of Macedonia (4 May 1993) Turkmenistan (7 May 1993) Eritrea (6 August 1993) Andorra (12 November 1993)

news

Broadcast Schedules

Every post seems to bring another batch of shortwave broadcast schedules into the *SWM* office. Obviously we cannot publish everything or there would be no room for anything else in SWM, but we will attempt to squeeze in as many of the English language listings as we can using a condensed "frequency(MHz) / time(UTC) / target region" format. We will also try to list the dates for which these schedules are valid.

Radio Nigeria

| 3.326 | 0430-2300 | Lagos Transmitter |
|-------|-----------|--------------------|
| 4.770 | 0430-2300 | Ibadan Transmitter |
| 4.990 | 0430-2300 | Lagos Transmitter |
| 6.025 | 0430-2300 | Enugu Transmitter |
| 6.050 | 0430-2300 | Ibadan Transmitter |
| 6.090 | 0430-2300 | Kaduna Transmitter |
| 7.572 | 0430-2300 | Kaduna Transmitter |
| 9.570 | 0430-2300 | Ibadan Transmitter |

English Network News on all stations 0600-0630, 1500-1530 and 2100-2130 daily.

Voice of Nigeria

7.255, 9.690, 11.770 and 15.120MHz

Radio Tashkent (Spring/Summer)

| 7.190 | 0100-0130 | English language |
|--------|-----------|------------------|
| 7.285 | 1200-1230 | English language |
| 7.285 | 1330-1400 | English language |
| 9.715 | 0100-0130 | English language |
| 9.715 | 1200-1230 | English language |
| 9.715 | 1330-1400 | English language |
| 15.295 | 1200-1230 | English language |
| 15.295 | 1330-1400 | English language |
| 17.745 | 1200-1230 | English language |
| 17.745 | 1330-1400 | English language |

Syrian Radio & Television

| 9.950 | 2010-2105 | Europe |
|--------|-----------|------------------------|
| 9.950 | 2110-2210 | USA, Canada, Japan and |
| | | Australia |
| 11.625 | 2010-2105 | Europe |
| 11.625 | 2110-2210 | USA, Canada, Japan and |
| | | Australia |
| 12.085 | 2010-2105 | Europe |
| 12.085 | 2110-2210 | USA, Canada, Japan and |
| | | Australia |
| 15.095 | 2010-2105 | Europe |
| 15.095 | 2110-2210 | USA, Canada, Japan and |
| | | Australia |
| 15.373 | 2010-2105 | Europe |
| 15.373 | 2110-2210 | USA, Canada, Japan and |
| | | Australia |

Radio Cairo External Services

| | 9.900 |
|---|-------|
| 8 | |

Europe

RADIO AND TV DX NEWS

With the liberalisation of Eastern Europe so Poland has seen a dramatic change in emphasis from national to regional radio stations. The former Radio Poznan which airs now as Radio Merkury is now a top station, transmitting 24 hours a day in the old OIRT band 67.40MHz (10kW) and the 'new' Band 2 at 102.7MHz (100W). Numerous FM stations are now on-air, most are running in stereo and transmit dual band, i.e. the OIRT and Band 2 FM - there are still many pirate (unlicensed) radio stations in operation! Estonia will experience a dramatic increase in local broadcasting with 45 new licenses being issued to TV and radio stations - at least 20 are already in operation!

Free broadcasting is about to happen in Nigeria following deregulation, some 25 companies have received licences to set up their own TV stations - 14 for terrestrial and the rest on cable/satellite. Lagos will sport 4 new stations and new regional broadcasters will be sited at Ibadan, Aha, Enugu, Obosi, Abuja, Warri and Benin. Terrestrial broadcasters will operate at UHF. Elsewhere in Africa, Zimbabwe have dropped their announced plans for expansion - a shortage of cash is blamed. There will be a 'resuscitation of short wave transmission' to provide radio coverage of the country and beyond.

The Ministry of Information and Broadcasting in Tanzania have confirmed that their own TV service should be on the air by end 1994 based around 40% local material and the rest imported. No news yet on channels to be used.

German Digital Audio Broadcasting (DAB) will start on an experimental basis in 1995 despite reservations expressed over funding by mainline broadcaster ARD. The 1.5GHz band is most likely to be exploited although initial transmissions on an experimental basis are thought to be likely at 50MHz. The Dutch are now testing with 12 months of DAB transmissions though, unlike their neighbours 50MHz test frequency, the Dutch are using the Band 3 TV spectrum at 189.25MHz using a 1kw transmitter at Haarlem with a 30 watt relay at Hilversum.

Rumours are suggesting that the ARD-1 network could close on 31 December 1995 following the considerable loss of advertising revenue taken by the popular new stations such as RTL.

Roman Catholics in Colombo, Sri Lanka are protesting over the construction of a new VoA site at Iranawila. The site, of some 400 acres, is 80km NW of Colombo and is planned to be on the air during 1995 and replacing the existing 40-year old facility at Ekala.

The problem of video delays in TV transmission circuits caused by frame stores, digital mixers and the like resulting in a loss of audio synchronisation is to be rectified by BBC engineers. A small data stream is inserted into the video blanking period of the picture which can be analysed and determine the degree of video delay experienced throughout the vision chain. At the output of the studio the total video delay experienced is calculated and converted into an audio delay control process, thus ensuring that the combined audio and video output from the studio is in sync.

The balloon TV transmitter anchored at Key West last March apparently crashed taking the TV Marti (CIA) propaganda transmissions towards Cuba off the air. Late Summer saw the balloon back in operation and the Cubans resumed jamming the Band 3 programming!

And finally the DTI have approved the use of 2.4GHz for 'Spread spectrum technology for industrial use'. This will allow communication between computers without the use of cables resulting in less installation time and a more flexible approach to office layouts for expansion, rebuilding and the like. Problems that will occur are that of data security and of data integrity across a transmission system.

Introduction Of New Telephone Codes

The telephone code for the former Yugoslavia (38) changed on 1 October 1993. On that date the following codes came into service:

| Yugoslavia | 381 |
|-----------------------|-----|
| Croatia | 385 |
| Slovenia | 386 |
| Bosnia / Herzegovina | 387 |
| The former Yugoslav | |
| Republic of Macedonia | 389 |

Also, since 1 October 1993 the code of 291 is assigned to Eritrea, and the Republic of San Marino is now independent of the Italian system with a code of 378.

New codes of 379 for the Vatican City and 377 for Monaco will be introduced in the near future.

BBC World Service News

Sam Younger has been appointed to the new post of Director of Broadcasting for the BBC World Service.

This appointment follows a decision to restructure World service Management on a regional basis. Sam will work through six regional heads to commission and schedule all World service radio broadcasts, currently over 850 hours a week, in 39 languages and listened to by 130 million listeners world wide.

Leslie Jewell has become the BBC Moscow Bureau's bimedia producer for both World Service Radio and World Service Television.

Leslie began her broadcasting career with the World Service as a reporter in 1985 and has worked as a staff producer for Reuters Television in both New York and St Petersburg.

The BBC has extended its **Arabic Broadcasts** and launched a new look schedule.

The Arabic Service, which is the largest of the BBC's non-English services, has extended its daily transmission by an hour to $11\frac{1}{2}$ hours daily.

The new schedule, too large to print here, runs from 0330 to 2100UTC daily. Further information is available from **BBC World Service, International Press Office, Bush House, London WC2B 4PH.**

news

In-Car Power Connector

J.P. Micro Services have introduced a simple, yet effective, device for connecting all those electronic devices to your car's power, known as a




Tim Box. The adaptor plugs into the car's cigarette lighter socket with a fused plug and provides connectors for at least three devices without the need to attach power connectors. It is available at a price of £12 (plus £1 P&P) from J.P. Micro Services, Unit 5, Churchward Trading Estate, Barrs Court Road, Hereford HR1 1EN. Tel:(0432) 355155, Fax:(0432) 354154.

National Channels Transmitter News

We have been informed of the following changes to the national networks:

11 January 1994 - New Radio 1 FM transmitters at **Churchtown Hill**, Gloucestershire on 98.6MHz and at **Manningtree**, Essex on 97.7MHz.


18 January 1994 - New television relay, called *St Fillans*, situated at



I see Grandma is not amused at having her smalls aired in public.

Wester Glentarken, 45km west of Perth (NGR NN 663 248), carries these transmissions: BBC 1 Scotland - Ch51, BBC 2 Scotland - Ch44, ITV Scottish - Ch47, C4 -Ch41. All vertically polarised

- 19 January 1994 New television relay, called *Loclearnhead*, situated at Carstran, 52km west of Perth (NGR NN 594 227), carries these transmissions: BBC 1 Scotland - Ch58, BBC 2 Scotland - Ch64, ITV Scottish - Ch61, C4 -Ch54. All vertically polarised
- 25 January 1994 New television relay, called **Portwood**, situated 1km NE of Stockport (NGR SJ 908 911) carries these transmissions: BBC 1 North-West - Ch22, BBC 2 North-West - Ch 28, Granada - Ch32, C4 -Ch25. All vertically polarised.
- 31 January 1994 New television relay, called *Kintraw*, situated 25km S of Oban (NGR NM 830 048) carries these transmissions: BBC 1 Scotland - Ch40, BBC 2 Scotland - Ch46, ITV Scottish - Ch43, C4 -Ch50. All vertically polarised.



All frequencies in this article are in MHz, all times are UTC

The Pacific 221

The North Pacific is a notoriously difficult part of the world to monitor from Europe and on the aviation scene there seems to be very little published. R O Ball hopes to clarify things.

At first, monitoring the aeronautical bands in the Pacific tends to lead to total confusion as, having first ascertained that the North Pacific is generally divided into three areas for the sake of h.f. communications, some of these areas are further divided on a company-to-company basis. The Klingenfuss Guide to Utility Stations whilst acknowledged widely as the utility DXers' Bible is very poor when it comes to the aeronautical bands and HF Oceanic Airband Communications by Bill Laver is not too detailed.

The following is the situation whilst monitoring from an oil tanker making voyages from the West coast of North America to Asia

during the first part of 1993. Everything has been gleaned from monitoring rather than from official sources or other publications. I hope it clarifies things!

Contral East Pacific

San Francisco Radio normally operates with at least two streams of traffic, with the third and fourth streams being brought into use as traffic levels dictate. The traffic is divided by company rather than direction or height. The frequency 'families' are always the same, with the same companies using the same families. The various families and users

are:

n

| Frequencies | Usets |
|-------------------------------|--|
| 2.869/5.547/ 11.282/13.288 | United, Continental, New Zealand, Qantas, Allnippon: and if the third and fourth groups are not in use, Japanair. |
| 3.413/5.574/ 8.843/13.354 | Delta, UPS, TWA, Amtram, Northwest, Varag, Dynasty, Indonesian, Cathay, Mandarin World, Air China, Asiana, Aloha, Hawaiian, Philippines: and i the third or fourth groups are not in use, Singapore, Koreanair, Canadian, Northwest, Malaysian. |
| 6.640/11.342 | Northwest, American, Military, Canadian, Air Canada, Japanair if fourth groups is not used. |
| 6.673/10.057 | Japanair, Eva, Koreanair, Malaysian, Singapore, Nipponcargo. |

Users

San Francisco's FIR extends virtually from the West coast of North America as traffic is passed to Vancouver on 135.2 at 134°W, Seattle on 132.7 at 128°W, Oakland on 134.14 (occasionally 133,37) at 127°W or Los Angeles on 132.15. Transpacific flights enter Honolulu's FIR at 150°W, generally North of 39°N, whilst those to the Hawaiian Islands Eastbound transfer at Zolta, Adeny, Beats or Deroc, and Westbound at Coppy, Esgro or Fezic; these spelling are only guesses! I would also guess that all the named points were probably at 150°W also. Flights to Australasia are passed to Honolulu on the South Pacific group of frequencies around 20°N 143°W.

The first two listed families of frequencies are shared with Honolulu for flights towards the Hawaiian Islands and there seems to be a gentleman's agreement between them and San Francisco that the former uses 13.288 and 5.547 as primaries whilst the latter uses 11.282 and 5.547 from the first family, and for the second family Honolulu uses 13:354 and 3:413 as primaries whilst San Francisco uses 8.843 and 5.547. There are obviously a few exceptions to these 'rules' but they hold good for 90% of the time.

In mid-February 1993 for the first group of frequencies listed above San Francisco used the daytime primary of 11.282, from as early as 1630, though normally the change is made around 1730, with 5.574 staying in use until the last flights reach v.h.f. range of the coast or are transferred to Honolulu. The daytime secondary of 13.288 comes into use at about 1915 and remains so until 5.574 is brought into operation at around 2330. This pairing in maintained until 0200 when the two are reversed and then around 0400 2.869 becomes the secondary until early local morning (1500) when 11.282 is brought back to use. The night-time is normally 5.574 throughout, but occasionally conditions can be poor enough to warrant the use of 2.869 from around 0400, although this is not very usual, but certainly not out of the ordinary. The frequency changes do not obey any hard and fast rules and can vary as propagation dictates, the frequencies listed here are those generally used, but the changes can occur an hour either side of the times listed here, and obviously as the Summer in the Northern Hemisphere progresses the higher frequencies will be used for longer periods during the day.

| Time | Primary | Secondary | |
|----------------------|--------------------------|--------------------------|--|
| 1700 | 11.282 | 5.547 | |
| 1915 | 11.282 | 13.288 | |
| 2330 | 11.282 | 5.547 | |
| 0200 | 5.547 | 11.282 | |
| 0400 | 5.547 | 2.869 | |
| 1500 | 5.547 | 11.282 | |
| 2330 0200 0400 | 11.282 5.547 5.547 | 5.547 11.282 2.869 | |

For the second group listed, San Francisco was using 8.843 as the local daytime primary, from about 1600 until 0300, when 5.574 would take over until 1600, the following local morning. There is obviously some overlap between the two primaries, whilst 5.574 is brought into use at 0300, 8.843 is used until the last flight reach the extremes of the FIR which may take until 0400. The night-time primary can be used until as late as 1730. This does not cause too much of a problem for San Francisco to monitor as 5.574 is used as the secondary for the period 1600-1800, when 13.354 takes. over until approximately 0100 when 5.574 is re-introduced, which

| SARCE & ARE THE LONDON We aim to give the best prices on all major brands and we will endeavour to match any competitors genuine offer on Icom, Kenwood, AOR & Yaesu receivers. Massive Savings on Yaesu, Kenwood, ICOM, AOR & Yupiteru |
|---|
| HF Receiver AR-3030 * am, s.am, fm, usb, lsb, cw, fax * Collins mechanical filters * Optional VHF converters * Adjustable B.F.O. * Mains power unit included |
| Yupiteru MVT-7100 Multimode scanning receiver frequency range 530kHz – 1650MHz incl's ssb Now only E389 Carriage B SONY Shortwave Radios Carriage C |
| FRG-100 HF Receiver 50kHz – 30MHz. SSB, CW, AM, FM* SMC PRICE only E4999 Arriage D. Includes FREE PAIIC mains power unit list price £39 |
| Icom Receivers Carr ICR100SMC price £565 D ICR7100SMC price £1255 D ICR71ESMC price £985 D ICR72SMC price £769 D ICR1SMC price £355 D AR-3000ASMC price £355 D AR-2000SMC price £399 C |
| NEW AND USED HF RECEIVERS AND SCANNERS ALWAYS IN STOCK FRG-8800 HF Communications Receiver * Built in power unit * Built in automatic timer * All mode am, fm, ssb, cw * Optional VHF converter * 12 channel memory * Direct entry keypad |
| Special Offers subject to availability Carriage B=£5.00 C=£7.50 D=£12.50 E=£16.50 South Midlands Communications Ltd, S.M. House, School Close, Chandlers Ford Ind. Est., Eastleigh, Hants SO5 3BY Showroom + mail order 0703 251549 HQ showroom hours 9.30–5 weekdays 9–1pm Saturday Service Department Direct Line Monday – Friday 9am – 5pm (0703) 254247 Personal callers and mail order welcome at all branches HQ Southampton (0703) 255111 Leeds (0532) 350606 London (ARE) (081) 9974476 Birmingham 021-327 1497 Axminster (0297) 34918 Chesterfield (0246) 453340 Short Wave Magazine, March 1994 |



is used until about 0300 when 3.413 is used until 8843 is brought into service about 1600.

| Time | Primary | Secondary | |
|------|---------|-----------|--|
| | 5.574 | 3.413 | |
| 1500 | 5.574 | 8.843 | |
| 1600 | 8.843 | 5.574 | |
| 1800 | 8.843 | 13.354 | |
| 0100 | 8.843 | 5.574 | |
| 0300 | 5.574 | 3.413 | |

The third group of frequencies is brought into use around 1500 as the evening flights from Asia begin to arrive over 150°W, with 6.640 being the primary and 11.342 the secondary. From 1800 the flights are then advised as they call in or are selcalled and told that these two frequencies are reversed. This situation continues until around 0200 when the two are reversed again. Around 0500 sometimes the secondary is made 5.547 and by 0600 all the remaining flights have reached their destination or are transferred to 5.547.

| Time | Primary | Secondary | |
|------|------------------------------|---------------------------|--|
| 1500 | 6.640 | 11.342 | |
| 1800 | 11.342 | 6.640 | |
| 0200 | 6.640 | 11.342 | |
| 0500 | 6.640 | 11.342 or sometimes 5.547 | |
| 0600 | Flights transferred to 5.547 | | |

The fourth position is not always brought into use, but when it does, it also caters for the arrival of all the previous evenings' flights from Asia, with 6.673 being the primary from around 1600 and 10.057 being the secondary. At around 1900 the frequencies are reversed and all the traffic is using 10.057 as the primary by 1930. This pair is only used until the peak dies out at around 2215, when the last few flights are generally transferred to 8.843.

The group did not seem to be used so much during March, but on at least one occasion the companies normally heard on 10.057 were heard on 17.904 around 2002.

| Time | Primary | Secondary |
|------|-----------|-----------------------|
| 1600 | 6.673 | 10.057 |
| 1900 | 10.057 | 6.673 |
| 2215 | Remaining | flights moved to 8843 |

As stated above for flights between North America and the Hawaiian Islands, Honolulu shares the first two sets of frequencies with San Francisco. During local daytime 13,288 is used from around 1800, with 11,282 as the secondary until 0100 when 5.547 takes over. This becomes primary around 0400 until 1800. The expected night-time secondary would be expected to be 2.869, but for some reason Honolulu always uses 3.413 from its other family, this is generally utilised between 0400 and 1800, when 11,282 takes over.

| Time | Primary | Secondary | |
|------|---------|-----------|--|
| 1800 | 13.288 | 11.282 | |
| 0100 | 13.288 | 5.547 | |
| 0400 | 5.547 | 3.413 | |

The second group uses 13.354 as the daytime primary from around 1730 until 0300. The one of two things can happen depending on conditions (and the operator!), sometimes 8.843 is brought into use until 0500 or the drop can be straight down to the night-time primary of 3413. The daytime secondary from 1730 is 8.843 until 0130 when 5.574 or 3.413 takes over until 8.843 is used again.

| Time | Primary | Secondary |
|------|---------|-----------|
| 1730 | 13.354 | 8.843 |
| 0200 | 13.354 | 3.413 |
| or | | |
| 0300 | 8.843 | 5.574 |
| or | | |
| 0400 | 3.413 | 5.574 |
| 0600 | 3.413 | 5.574 |

North Pagifig

The North Pacific group of frequencies is shared between Honolulu and Tokyo. The area is generally North of 37°N and Honolulu takes the guard at 150°W from San Francisco and passes it to Tokyo at 165°E, often at a point called NIPPY inbound or PAYON outbound. Tokyo transfers all traffic to v.h.f. 126.7 at NOUKA (about 1 hr 20 mins Northwest of Narita) or 133.6 when 300nm out of Choisi, a d.f. beacon near Tokyo.

There seems to be a further FIR around Anchorage which operates on v.h.f. only, flights from Asia North of about 53°N are told to call Anchorage on 119.1 when 150 miles west of Shemya or 118.5 when at 160°W when coming from America. This is applicable for trans-pacific slights as well as those for Anchorage itself. Flights South of about 53°N work Honolulu on h.f. the entire way from 150°W to 156°E.

Again both stations try and avoid using the same frequencies at the same time, but with Honolulu using three primaries simultaneously, things can get a bit confusing! The situation arises as the night-time peak from Asia reaches the FIR at 150°W around 0900, and continues until the bulk of the traffic arrives at the FIR with San Francisco at 150°W around 1630. The frequencies are split by the company as follows:

| Frequency | Úsers |
|--------------|---|
| 5.628/10.048 | United, Japanair |
| 5.667/6.655 | Northwest, American, Delta, Canadian, Military, |
| | All Nippon, Nippon Cargo |
| 6.655/5.667 | All other companies |

One night Honolulu was heard using 2.932 as the secondary in lieu of 10.048, but I have never heard this repeated. This threeway arrangement seems to be quite a recent innovation, as during February all the flights listed on 5.667 were heard on 6.655. After 1550 flights on 5.667 and 6.655 that have not reached the 150°W FIR are moved to 5.628/10.048 as they check in, with the last few flights around 1620 being selcalled and moved.

This pair of 5.628/10.048 are used until about 1800, when 10.048 normally becomes the local breakfast time primary, although it is not totally unexpected if 13.273 is employed instead. The situation between 1800 and 2000 can change on an almost daily basis, the secondary can either be 13.273, 17.946 or 21.925, depending on the operator. The frequency of 17.946 can become the primary from around 2000, but it is more usual if 21.925 is utilised. From about 2130 until about 0400 Honolulu operates with two primaries; 17.946 is used by United and Delta flights, whilst 21.925 is used by all other companies; the two frequencies are used as each other's secondary. The daytime primary is 21.925 seems to be quite recently introduced as not long as 21.964 was the primary for North Pacific area flights.

From about 0330 the secondary becomes 10.048 and this becomes the primary around 0400, with all the traffic off 21.925 and 17.925 by 0520. The secondary becomes 5.638 ands this combination is maintained until they swap over any time between 0800 and 0900. It is always completed by the latter as this is when the evening peak reaches the FIR at 165°E.

| Time | Primary | Secondary |
|--------------|--------------------------|------------------------|
| 1800 2000 | 10.048 10.048,13.273, | 5.628 |
| | 17.904 or 21.925 | Any |
| 2200 | 21.925 and 17.946 | 17.946 and 21.925 |
| 0330 | 21.925 | 10.048 |
| 0400 | 10.048 | 5.628 |
| 0900 | 5.628 and 5.667 and | |
| | 6.655 | 10.048, 6.655 and 5667 |
| 1600 | 5.628 | 10.048 |

Despite 8.951 being allocated to this region I have never heard Honolulu on this frequency and apart from the one night when 2.932 was used in lieu of 10.048 the same holds true for this as well.

Tokyo's daytime primary frequency is always 13.273, this is brought into use at any time from 2230 for inbound flights and remains as primary until about 0400, when 8.951 takes over. However, Tokyo is in no hurry to move traffic off 13.273 and traffic already on that frequency is left on until reaching v.h.f. range of the FIR with Honolulu, which may be as late as 0700. The daytime secondary is 10.048 and from 0315 this is used as a second primary for Japanair, United and Delta flights only, this remains until around 0600. 13.273 has lost its last flight, it is not totally unknown for 5.628 to be used in place of 6.655 on rare occasions.

From around 1000 the night-time primary becomes 2.932, the secondary being 8.951 until about 1130 and then 6.655 from then on, or sometimes 8.951 continues straight through; it is not totally unheard of for 5.628 to be used as a secondary for this period. The local early morning period is usually very quiet and any number of combinations of frequencies form 2.932, 5.628, 6.655 and 8.951 can be used, until 8.951 comes into use as an early morning primary around 1900, with 10.048 taking over around 2130.

| Time | Primary | Secondary |
|----------|----------------------------|---------------------------------|
| 2230 | 13.273 | 10.048 |
| 0315 | 13.273 + 10.048 | 10.048 + 13.272 |
| 0400 | 8.951 | 13.273 |
| 0700 | 8.951 | 6.655 (possibly 5.628) |
| 1000 | 2.932 | 6.655 (possibly 5.628 or 8.951) |
| 1900 | 8.951 | 10.048 |
| 2130 | 10.048 | 13.273 |
| Period 1 | 830-2230 ve ry char | ngeable |

Contral Wost Pacific

The Central West Pacific stretches from the Hawaiian Islands in the East across to the Philippines and the East coast of Asia, and from approximately 40°N to just South of the equator. The boundary between the North Pacific and Central West Pacific is such that all trans-Pacific traffic stays in the former and all traffic from the Hawaiian Islands to Japan and points further South stays in the latter. The two main stations in this area ate Tokyo and Honolulu, the latter has two families for daytime traffic, 21.985 is used from 2000 for flights in 'Guam Area', which includes Islands as far East as the Marshalls. The frequency 13.300 is used from around the same time for flights between the Hawaiian Islands and Asia, mainly Japan. The FIR between Honolulu and Tokyo appears to lie along latitude 27°N and longitude 165°E, although one Reach flight was told to contact Tokyo while passing 21°N 150°E. Traffic from the Guam area usually passes to Tokyo's control at a point called OMLET.

The other stations in this region are Naha (Okinawa), Manila and Port Moresby. Traffic bound for Australasia is passed to Port Moresby at a point called Peroc, 5°N 143°E or 4°N 132°E. The boundary with Manila seems to be at 130°E, possibly the same holding true for Naha? I would guess that flights Westbound towards the Philippines are handled on v.h.f. as they get within range and then on to 8.942 if they are continuing without stopping in the Philippines.

As stated above the daytime primaries of 2.198 and 13.300 generally start being used around 2000, although the latter especially can be used anytime from 1803. These two frequencies use the common secondary of 17.904, this can be used for a primary for an aircraft in either areas but it is not unusually. Around 0800 Tokyo moves from 11.384 to 8.903 and Honolulu then uses 11.384 as the night-time primary for both areas, in any case 13.300 is very quiet in the period 0600 onwards. The night-time secondary is 6.532 for both areas also, and from around 2.998 is used as a back-up for flights very close in. This can be used as a primary, mainly for flights to Honolulu, with 6.532 still being used as the secondary.

| Time | Primary | Secondary |
|------|-----------------|------------------------|
| 2000 | 21.985 + 13.300 | 17.904 |
| 0800 | 11.384 | 6.532 2.998 as back-up |

Although allocated to the region, 3.445, 4.666 and 8.903 are rarely used by Honolulu. I would have said that they were never used but one night Honolulu was having difficulties with Qantas and New Zealand flights and had to resort to using 8.903.

Tokyo's daytime primary is 11.384 generally, and this is in use from around 2100, with 8.903 being used as the secondary from the same time, and 13.300 being used in this role from 2300. It is not totally unheard of for 13.300 to be used as the primary around 0100, and on more then one occasion Tokyo has been heard on 17.904. Around 0800 Tokyo starts to use 8.903 as the evening primary, the choice of secondary is variable to say the least; 11.384, 4.666 or usually 6.352 can be used. From about 1200 it is usual for Tokyo to drop down again, either to 4.666 or straight to 3.455, with 2.998 being the usual secondary. Around 1900 Tokyo can start using 8.903 as the early morning primary, or flights can be directed to 11.384 a little later.

| Time | Primary | Secondary | |
|------|----------------|-----------------------|--|
| 2100 | 11.384 | 8.903 | |
| 2300 | 11.384 | 13.300 | |
| 0800 | 8.903 | 6.352 or 4.666 | |
| 1000 | 3.455 or 4.666 | 4.666, 3.455 or 2.998 | |
| 1200 | 3.455 | 2.998 | |

Both Naha and Manila make a point of not using Tokyo's frequencies, even as secondaries. During local daytime (2300 onwards) they generally both use 8.903 as primary and 13300 as secondary. If flights call on 11.384 they are generally answered by Naha or Manila and sent to 8.903. Both stations generally use the pairing of 4.666/8.903 during the night. It is not unusual for Manila to use South East Asian frequency of 8.942 as the daytime secondary.

Port Moresby is not heard often, but in the local evening (1000) they are on 8.903/6.532, and possibly 2.998.

Seoul is also in this family of frequencies, however they seem to deal with traffic only from Koreanair flights. All flights to and from Korea seem to work Tokyo on v.h.f. whilst overflying Japan and do not seem to revert back to h.f. whilst flying across the Korean Strait. Seoul uses 13.300 during the local daytime.

Phone Patches

Honolulu seems to use four frequencies for phone patches, namely 21.964, 17.946, 13.384 or 11.342 depending on the time of the day. San Francisco generally uses 17.904 or one of the frequencies in the third or fourth groups of frequencies listed above.



LOOK WHAT YOU COULD BE MISSING...

MULTIPLE HETERODYNES WHITE / PINK NOISE POWER LINE NOISE AND MORE... BUT NOT IF YOU'VE GOT... DSP NOISE REDUCTION PRODUCTS FROM JPS COMMUNICATIONS!

A lot of people today are still making do with old radios. Our second-hand stock always sells extremely fast, proving the point there is a lot of mileage in some old kit. If you're forced down the secondhand route because of price, you probably dream of owning the latest receiver with all sorts of new gizmos to enhance operation. A good front end is a good thing but other goodies like a tunable notch filter, IF shift, or JRC's excellent bandwidth control unit (for NRD535 owners!) really pushes the price right up. Not any more. JPS Communications specialises in low cost *Digital Signal Processors* and what's more, they'll work with anything from your home-brewed short-wave receiver with plug-in Denco coils (remember them?) up to the latest all-singing all-dancing receivers and scanners on any band you care to mention! Ideal for voice, Morse, RTTY and FAX. JPS make a whole family of DSP filters so there's something for everyone.

NRF7

General purpose noise remover and filter



The NRF7 reduces atmospheric noise through dynamic peaking and removes multiple tones from voice signals. High performance voice filters and CW filters with selectable centre frequency

Just £279.00......Carriage £10.00

All JPS DSP filters work off receiver audio so there's no mods to be done to your rig - just plug into the speaker socket, hook up your headphones or an extension speaker and you are in business. NIR10 Noise / Interference reduction unit



The NIR10 allows reception of difficult to read signals. NIR mode helps to reduce or even eliminate heterodynes, white or ignition noise, RTTY interference and power line noise. PEAK function reduces white noise interference. NOTCH FILTER mode removes multiple heterodynes and acts in 3 milliseconds! BANDPASS mode has a continuously adjustable centre frequency

Just £399.00......Carriage £10.00

NTR1 Wide band noise and tone remover



The NTR1 provides wideband operation for AM or FM reception and narrow band operation for SSB, CW or Data reception. State-of-the-art DSP rapidly removes multiple tones.

Just £199.00......Carriage £10.00

All JPS DSP filters require a 12V power supply to run from the mains but it needs to be fairly beefy. Run it from your shack supply or from our dedicated 1 Amp PSU available at £29.95

YUPITERU MVT8000

Ideal wideband scanning receiver for listeners on the move. So small it tucks in underneath the _____

dash but still keeps you in touch with what's going on....

LOWE, SONY, AOR, KENWOOD, ICOM, RF SYSTEMS,JRC,

GLOBAL, WATKINS-JOHNSON, DATONG, JPS COMMUNICATIONS, YAESU, SIGNAL, - JUST SOME OF OUR RANGE!

BOOKS, MAGAZINES, RECEIVERS, SCANNERS, ANTENNAS, CONNECTORS, DECODERS, HEADPHONES, CABLES -

JUST

\$369.00

THERE'S ALWAYS SOMETHING AT YOUR LOWE SHOP! Passport

to Value

page you should

find your Passport

to Value card. Keep

it safe because for

Stuck to this

....Covers 500kHz to 1300MHz, AM, FM, WFM with 200 memories, keypad frequency entry,

and with ten programable scan bands. This monthly only, it comes with a free LOWESCAN magmount antenna!



SEE YOU AT THE LONDON AMATEUR RADIO SHOW AT PICKET'S LOCK! - NEW PRODUCTS, GREAT BARGAINS!







Monitoring HF Transmissions To and From Airgraft

The How, What, Where and When of Monitoring Aircraft on HF by Colin Goodall

Outside Europe and North America the majority of aircraft reporting is done on the h.f. bands, this is basically because of the distances involved and the lack of local v.h.f. networks. Within Europe the best place to find h.f. transmissions is from Shannon, the Canaries and the Azores. However, outside Europe (and North America) the majority of communications are undertaken using s.s.b. on h.f. The types of transmissions fall into two categories; position reporting by aircraft and weather reports to aircraft. There is one other type of h.f. fransmission and that is reports to and from the airline operator company agent.

SSB Transmissions

All of these transmissions are made using worldwide agreed blocks of frequencies between 2.5 and 21MHz using upper sideband mode. The nearest to us here in the UK are the transmissions to and from aircraft crossing the North Atlantic which are made from Shannon in Western Ireland. The North Atlantic is split into five areas and these are controlled by Shanwick (an amalgam of Shannon and Prestwick, of which more later); Iceland; Gander; New York and Santa Maria (in the Azores), see Fig. 1. Entry to the South Atlantic is controlled by the Canaries; San Juan in Puerto Rico; Paramaribo in Surinam and Dakar in West Africa

Other areas of the world where h.f. is the major (and sometimes only) communication system are Africa, Asia and the Pacific. It may come as a surprise to you but here in the UK you can monitor most of the world h.f. traffic using only simple antennas and a reasonably cheap radio. What you need is the ability to receive s.s.b. transmissions on the upper sideband and details of when to listen and which frequencies to monitor.

North Atlantic

Entry from Europe into the North Atlantic is controlled by the air traffic control centre at Prestwick in Scotland. Aircraft crossing the UK from east to west, having before take off submitted a flight plan, must make contact with Prestwick before reaching 02°W confirming their flight plan requested route and estimated time of entering the Ocean Control Area. This call is made on v.h.f. 123.95MHz for aircraft registered west of 30°W and 127.65MHz for aircraft registered east of 30°W. The actual tracks that aircraft follow depend on the weather conditions in the Atlantic and are agreed and disseminated by Prestwick a.t.c.c. each day. These routes are then advised to all operators via the a.t.c. telex network (AFTN) and also broadcast from 1130 to 1900

(local) on 133.8MHz. Both Prestwick and Shannon are referred to as Shanwick Ocean Control however, all v.h.f. broadcasts are dealt with at Prestwick and all h.f. broadcasts at Shannon.

From this you will realise that control of all aircraft entering the North Atlantic is undertaken by the a.t.c.c. at Prestwick but the h.f. to and from aircraft is undertaken by radio operators at the unit near to Shannon airport in Western Ireland.

Up until a few years ago, all broadcasts were made to and from the UK with the antennas situatëd at Birdlip in Gloucestershire. Now the v.h.f. transmissions are dealt with at the CAA sites in the UK and the h.f. transmissions at the Ocean Control Centre site near to Shannon airport. Communication between Prestwick and Shannon is by direct link for both voice and computer.

Every flight plan received at Prestwick having been completed with the track for the Atlantic crossing is then available at Shannon for updating as each aircraft reports its position. Aircraft having received their Ocean Track clearance continue to travel west under the control of the a.t.c. unit at West Drayton (or Scottish Airways

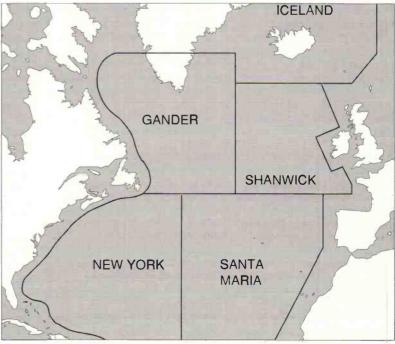


Fig. 1: The North Atlantic is split into five areas for h.f. aircraft communications.



also located at Prestwick) until they are handed over to the Irish a.t.c.c. (also at Shannon) half way across the Irish sea the transfer from UK a.t.c. to Irish a.t.c. is made transferring from 133.6 to 131.15MHz.

Depending on the track over the North Atlantic, aircraft use one of the agreed entry points situated around the UK and Ireland. The main entry points are 50°N 8°W called GAPLI; 48.5°N 12°W called OMOKO; 44°N 10°W called ACKIL and a string of entry points from 49°N to 54°N all at 15°W. The area covered by v.h.f. by Shannon a.t.c. extends out as far as 15°W due to high power v.h.f. transmitters.

A flight from London having transferred to Irish a.t.c. v.h.f. is finally handed over to Shanwick Oceanic control before reaching the entry point so that communication can be effected and the time for the entry point confirmed. The Irish a.t.c. unit give the aircraft the primary and secondary h.f. frequencies to use.

Frequencles

Controllers at Prestwick and the radio operators at Shannon use a range of h.f. families for communication with aircraft; these follow a simple system based on that part of the Oceanic Control Area being flown from and the origin of the aircraft. This allows a balanced loading across the frequencies which are:

| NAT A | NATB | NAT C | NAT D | NATE |
|--------|--------|--------|--------|--------|
| 3.016 | 2.899 | 2.872 | 2.971 | 3.476 |
| 5.598 | 5.616 | 5.649 | 4.675 | 6.628 |
| 8.825 | 8.864 | 8.879 | 8.891 | 8.906 |
| 13.306 | 13.291 | 11.336 | 11.279 | 11.309 |
| 17.946 | 17.946 | 13.306 | 13.291 | 17.946 |
| 17.946 | 17.946 | | | |

NAT A, standing for North Atlantic A, covers all southern routes for all aircraft; NAT B is for central and northern routes for aircraft registered west of 30°W; NAT C is for central and northern routes for aircraft registered east of 30°W and NAT D covers northern routes which are outside the NAT organised track system. NAT E is used in southern areas by New York and Santa Maria a.t.c.c. units only.

This means that on 5.649MHz for instance you will hear British and European

Fig. 2: Shanwick frequency areas.

flight crews mainly and on 5.616MHz you will hear American flight crews mainly. **Fig. 2** shows these frequencies pictorially.

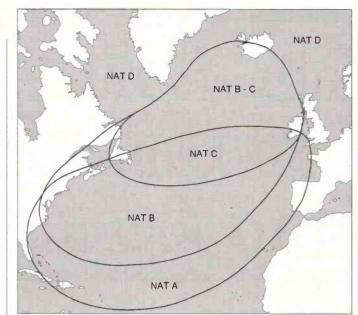
With this information and the knowledge of when aircraft actually travel across the North Atlantic we can easily see the best times to monitor the two way traffic.

Basically, aircraft travel across the Atlantic, from Europe to America from about 1000 to 1900UTC and from America to Europe from 0100 to 0800UTC. This is so that arrivals in America are during the day and departures from America can be made late in the day with arrivals in Europe early the next day; the so called red eyes specials. Keep in mind that the time difference between the UK and the eastern USA is five hours and the average flight time from London to New York is 7.5 hours and the return flight is 6.5 hours, this is because of the western jet streams bringing aircraft to Europe more quickly.

As an example take British Airways flight BA215 from Heathrow to Boston which departs LHR at 1645 and arrives in Boston at 0010 (1910 local). This aircraft return at 0200 (2100 local) arriving back at LHR at 0830. The transatlantic part of the flight is about four hours westbound and three hours eastbound from which we can expect to monitor this flight on h.f. between 1745 and 2145 outbound and 0400 and 0700 inbound. The remainder of the flight being under v.h.f. control by the UK, Eire, Canada and the USA.

Which Frequency

As the radio operators at Shannon have to maintain contact with aircraft they do the work for us in selecting the best frequencies. Generally during daylight hours they use the 5MHz groups with the 8MHz groups in the evening and the 2MHz groups in the early morning. But, please remember, this is a general statement. Usually in the afternoon Shanwick will use 5:598, 5.616, 5:649 and 4.675MHz but as evening arrives they tend to change to 8.825, 8.864, 8.879 and



8.891MHz. In the early hours, flights are generally handed over from New York and Gander on the 5MHz group and Shanwick work the last part of the crossing on the 2MHz group.

Who Controls What

The North Atlantic is divided into control areas which are administered by Shanwick, Iceland, Santa Maria, Gander and New York. The areas are shown on the enclosed map. As a flight nears the crossover point, the aircraft reports its position to the controlling authority with a copy to the next area authority; for example, the BA125 going west reports at 15°W to Shanwick, reports at 20°W to Shanwick with a copy to Gander and reports at 30°W to Gander Radio. A further report is made to Gander Radio at 40°W and then at 50°W the report is made to Gander a.t.c. on v.h.f. 126.9MHz.

What is Reported

The crossing clearance previously given by a.t.c. at Prestwick, includes specific points for the flight to follow on the crossing depending on the track being flown for example; 52°N/50°W; 51°N/20°W; 50°N/30°W; 49°N/40°W; 48°N/50°W with landfall at Newfoundland. At each of these exact points a report is transmitted from the aircraft to the controlling authority radio station which consists of:

Flight reporting number,

flight level, position and time now, the position and estimated time for the next reporting point and the position for the following reporting point, followed if previously requested by a weather report.

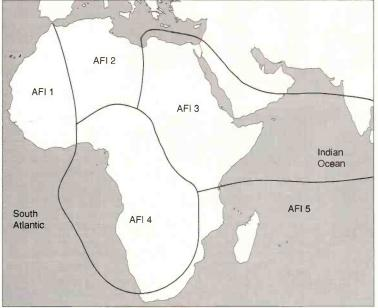
EXAMPLE:

"Shanwick, Shanwick, this is Speedbird 215 on 5649" (Wait for Shanwick to reply) "Shanwick Speedbird 215; 52 north is west at time 18.20, flight level 350, 51 north, 20 west at time 18.55, 50 north, 30 west next"

This is repeated back by the Shanwick radio operator and as this is the first contact. between Shanwick and BA215 the Shanwick operator will ask for the SELCAL code for check. The SELCAL code is a 4character code that this transmitted from the ground to the aircraft and upon receipt causes a bell or a gong to sound on the flight deck thus warning the flight crew to call the ground station. This alleviates the need to keep listening all the time just in case your aircraft is called.

Shanwick will transmit the SELCAL code and provided that it is received correctly, then BA215 will report "SELCAL received, SELCAL watch". The flight continues westward.

Flight levels are expressed in thousands of feet but the last two digits are omitted thus flight level 350 is 35000 (thirty five thousand). Flight levels are controlled by a.t.c. Even numbered flight levels are used westbound and odd



numbers eastbound.

Within the North Atlantic all aircraft at the same flight level are kept at least 10 minutes apart. Normal separation is 1000 feet apart vertically. Above 28000 feet flight levels are separated by 2000 feet thus westbound flight levels are 310, 350, 390 and eastbound are 330, 370, 410 etc.

Should a flight wish to change flight level or speed whilst on the crossing then permission must be obtained from the controlling authority.

Having received the position report the Shanwick operator updates the specific flight plan on his computer which makes all the details available to both Prestwick and whichever other radio stations need to b e known, such as New York, Gander or Santa Maria.

When weather reports are requested then at each reporting point the aircraft includes in the transmission date for wind speed and direction and outside temperature together with the same data for the mid-point.

For example travelling westwards a weather report at 40°W would include details at 40°W and at 35°W:

WIND 220 AT 55; MINUS 55 Mid Point 200 AT 45 MINUS 47

Where the first number is the wind direction and the second is the wind speed, the minus figure is the temperature in Celsius.

Weather for Aviators

Flight crew need weather reports so that they can operate safely and on time to their destination.

Within Europe there are many transmissions on v.h.f. giving actual weather reports and forecasts for up to 12 hours ahead. These are all called VOLMET and for the North Atlantic there are similar broadcasts

Shannon Volmet broadcasts between the hour and 25

Abbreviations

| AFTN | Aeronautical Fixed |
|----------|----------------------------|
| | Telecommunications Network |
| AFI | Africa |
| | |
| a.t.c. | Air Traffic Control |
| a.t.c.c. | Air Traffic Control Centre |
| E | East |
| h.f. | High Frequency |
| LHR | London Heathrow |
| MHz | megahertz |
| N | North |
| NAT | North Atlantic |
| s.s.b. | Single Sideband |
| W | West |
| | |
| | |

minutes past the hour with repeats from 30 minutes past the hour until 55 minutes past the hour. These transmissions are now broadcast using a digitally recorded voice that puts together the appropriate words and numbers for each location reported. Two years ago it was a real person reading the reports.

These transmissions are on 3.413, 5.505, 8.957 and 13.264MHz s.s.b. Actually, these broadcasts are a perfect

Fig. 3: African flight traffic areas.

guide to reception conditions.

There is also a New York Volmet and a Gander Volmet which are both broadcast on the same frequencies; 3.485, 6.604, 10.051, 13.270MHz also s.s.b. at these times.

from 00 to 20 minutes past the hour - New York Volmet

from 20 to 29 minutes past the hour - Gander Volmet

from 30 to 50 minutes past the hour- New York Volmet

from 50 to 59 minutes past the hour - Gander Volmet

The RAF transmit Volmet on 4.722 and 11.200MHz continuously which again is a good guide to reception conditions. There are other volmet transmissions that can be received here in the UK, such as those from Oakland, Hong Kong, Tokyo.

Company Traffic Reports

All airline operators like to know where their aircraft are which is easy within Europe as distances (and therefore

> journey times) are shorter and communications are very good.

Out over the major oceans of the world requires something extra in the way of keeping touch. The main method is (you guessed) h.f. using s.s.b., which. can be used from one side of the world to the other and is used in this way every day.

Some airlines (like British Airways and KLM) have their own discrete frequencies;

others use commercial radio operators like Berne ASeradio, Stockholm Radio and Portishead Radio. These broadcasts tend to be departure and arrival data from aircraft and weather information to aircraft.

Charts and Frequency Lists

The next nearest area for us to monitor is Africa. Throughout this continent h.f. s.s.b. is used

for aircraft reporting. Each country has an air traffic control organisation but only a few have v.h.f.; Egypt and South Africa being two that do have both v.h.f. and h.f.

As for the Atlantic, Africa is divided into geographical areas for which there are agreed frequencies in use. These areas are called Africa 1, Africa 2, Africa 3, Africa 4 and Africa 5. For this purpose Africa 1 is known as AFI 1 and Africa 2 as AFI 2 and so on. A map showing the five areas is at Fig. 3.

The African frequencies are:

| AFI 1 | AFI 2 | AF1 3 | AFI 4 | AFI 5 |
|--------|--------|--------|--------|--------|
| 3.452 | 3.419 | 3.467 | 2.878 | 3.476 |
| 6.535 | 5.652 | 5.658 | 5.493 | 5.634 |
| 6.673 | 8.894 | 11.300 | 6.586 | 8,879 |
| 8.861 | 13.273 | 13.288 | 8.903 | 13.306 |
| 13.357 | 13.294 | 17.961 | 13.294 | 17.961 |
| 17.955 | 17.961 | 17.961 | | |

Additionally, the frequencies for AFI 3 and AFI 5 are also used for the Indian Ocean, so you will hear traffic to and from India.

As most countries in Africa do not have telex facilities or fax systems, flight plans are disseminated over the verv same radio frequencies by the radio operators.

For example, flights from Nairobi to western Europe all leave in the late evening and their flight plans can be heard being sent from Nairobi to Addis Ababa and to Khartoum about one hour prior to the actual flight reporting in.

The best frequencies to use in the evening are 5.658MHz for some African flights and a lot of Indian flights; 11.300MHz for most of African flights from south to north via the eastern side of Africa and 8.861MHz for West Africa, particularly flights to Europe passing through the Dakar control area and the Canaries.

This then is just an outline of h.f. aircraft listening which can be become a complete hobby in itself. I have heard of one person who monitors the SELCAL codes and thus knows where any individual aircraft is at any one time.

Try h.f. s.s.b. and you will be surprised at the distances from which you can hear transmissions both from the ground station and from the aircraft.



YUPITERU

As the UK distributor for Yupiteru, we naturally keep their full range of both Base and Handheld scanning receivers in stock. All our Yupiteru radios are supplied specifically for the English market with original Yupiteru printed handbook, no locked out frequencies (as on Japanese domestic models), UK charger, and full one year warranty.

MVT 7100 ★ 530kHz-1650MHz * All Modes 1,000 memory channels UK VERSION SUPPLIED C/W ALL ACCESSORIES NOW £389



YUPITERU VT-125 UK CIVIL AIRBAND RECEIVER

£249

Using the same technology as the VT-225, this set covers the full Civil Airband - hearing distant signals that are inaudible on some other scanners.

★ Covers 108-142MHz ★ 30 Direct entry memories

Search steps 25, 50, 100kHz

SUPPLIED COMPLETE WITH NICADS AND UK CHARGER

Price ...

Price.....

NEW MVT-3100

A low cost scanner, covering Marine, PMR, UHF Military, and 900MHz bands. ★ 100 memory channels

- ★ FM receive
- * Supplied with a full range of

accessories, including £199 UK charger

AOR SCANNERS



- ★ Charger ★ Soft case ★ Ear piece
- ★ Dry cell battery case ★ 5 mtr LW antenna NOW IN STOCK £349

AR2000

Still one of the most popular handheld scanners on the market. Simple to use

- and easy to programme. This model has outsold almost all the other models currently available! Continuous coverage from 500kHz to 1300MHz 1000 memory channels Keypad or rotary control
- ★ AM, FM and WFM modes
 ★ 5-995 search steps



Now only £849 - Save an incredible £50 from list price OR why not pay by 3 postdate cheques eg. 1st cheque £283 2nd cheque £283 See box See box for

3rd cheque £283 details NEVADA

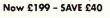


HANDHELD BUT WITH SEVERAL ADDITIONS:-

- ★ Switchable audio sauelch
- Tape recorder output socket ★ Automatic - signal operated tape recorder
- switching Metal case for improved EMC compatibility
- Receives:- 500kHz · 600MHz, 805 - 1300MHz. Supplied with mains
- £299 power supply...

BLACK JAGUAR BJ200 MKIV

- A new and completely re-vampe version of this popular scanner. Nov using surface mount technology performance is better than ever ★ 50-88, 26-30, 115-178, 200-280 360-520 MHz
- ★ Selectable AM/FM
- 16 memories
- IDEAL FOR: Civil/Military Airbands





DRAKE Drake R8E – To own one of these receivers is a dream in itself – everything you could ever want in facilities and performance is in the R8E. Drake are no newcomers to radio – they have been No. 1 in the USA since 19431 Unlike other averagive tracitiers the Drake base - everything

£59.95 £29.95

Be one of the first to own this new receiver from AQR. Full short wave coverage with a

customers this excellent receiver delivered

£225 0C

AOR AR3030

host of focilities both

customer pledge, we are able to offer our first 10

new and old.

As part of our

vours now!

other expensive receivers the Drake has all its filters fitted as standard, therefore, there are no hidden extro costs. Its all its fillers filled as standard, inerefore, there are no hidden extro costs. Its performance is truly staggering! With an excellent dynamic range coupled with superb filtering it takes a lot of beating! Multiple scan facilities, easy use 100ch. memory, all mode coverage and synchronous dectector for improved AM reception are just a few of its extensive range of facilities. ★ Twin VFO's ★ Selectable AGC ★ Passband Tuning ★ Timer Function ★ R\$232 Interface ★ Built-in Pre-Amp ★ Dual Noise Blanker ★ Non-Volatile Memory ★ 100KHz - 30MHz Wide Coverage

Options

atching Speaker PC Drive Software . Full W/Stop Manual VHF Convertor (Internal).....

COMMTEL SCANNERS COMMTEL 204

Top of the range with a triple conversion receiver. Selectable

AM/FM. ★ 200 channels mem ★ 200 Channes mem. ★ Frequency coverage: 68-88MHz, 118-174MHz, 220-512MHz,806-999.99MHz ★ Selectable AM/FM

★ Scan delay Search function. £249.95

COMMTEL 102

£349

MULTIMODE

SCANNER

★ Receives

2036MHz

USB, LSB, CW,

AM, FM, WFM

100kHz -

Modes:-

COMMTEL 102 A 3-band 10-channel scanner. ★ Frequency coverage: 66-88MHz, 138-174MHz, 380-520414

COMMTEL 205

display/

A superb base/mobile scanner with easy-



★ 400 crianiei mem. ★ Frequency coverage: 25-512MHz, 760-1300MHz ★ Direct access up to 207,002 frequencies ★ Modes – AM, NFM, WFM ★ Audio

squelch ★ Scan delay ★ Plus many other features..... £344.00

COMMTEL 203

Easy to programme, covering all the popular bands up to 960MHz. Its double conversion

806-960MHz

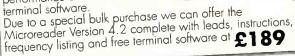
★ Scan delay ★ Lock out......£199.00

ERA MICROREADER

For years the Microreader has been one of the most successful and widely used decoders in Britain. It allows reception of:- CW, AMTOR, RTTY, SITOR. It even

has a built-in tutor to help you learn and read CW. The new 4.2 Version gives even better performance and includes free terminal software

VISA





USE YOUR CREDIT CARDS FOR SAME DAY DESPATCH



NOW

::0



most makes of Handheld Scanner and Amateur

Transceiver. It is supplied with a ready-wired fly lead from BNC plug to fixed SO239 socket. £19.95 +£2.75 p&p

New Handheld Scanner Antenna

Model TSC 2601 Improve reception on your handheld scanner with this high aain flexible antenna. Freq. RX 100-900MHz. Freq. TX 144MHz, 70cms (10W). Gain 1.5dB 430MHz. 3.4dB 900MHz. Connection BNC. £14.95 + £1.75 P&P

20

£189





'HING FOR THE RADIO ENTHUSIAS **HUGE STOCKS - FAST DELIVERY - PERSONAL SERVICE**

NEW

TELEPHONE HOTLINE: (0705) 662145 FAX: (0705) 690626

ACCESSORIES

WIDEBAND PRE-AMPLIFIERS

These low noise pre-amplifiers are a must for the scanner enthusiast and will improve reception on many brands of base/hand-held radio.

SCANMASTER **GW-2**

A low noise GaAs FET pre-amp covering 1-1400MHz with variable gain (-3 to +20dB). Requires PP3 battery. £59.95

JIM M75

Similar to GW-2 above but with selectable ¢79.95

JIM PSU101 MK IV A combined desk stand and power supply/charger for handheld scanners. Suitable for most popular models. Special versions

now available please call for more £29.50 details

JIM PSU101 TA

A new OV version of the popular desk stand and power supply, suitable for most Tandy and new Commel scanners. Please advise model when ordering £29.50

SCANNING ANTENNAS SCANMASTER BASE

(500 kHz - 1500MHz) New high quality wide band receiving antenna uses fibre glass/stainless steel, with 4 small radials. 'N' type connector. Length 1.1 metres £39.95 + £4.75 P&P

SCANMASTER MOBILE (25-1000MHz)

A wideband high quality magnetic mount mobile antenna – wired ready to go with 12ft of low loss coax and BNC connector.

h

SCANMASTER DISCONE (25-1300MHz) Stainless steel top of the range 'N' type connector. Complete with short mounting pole and clamps "8 elements with vertical whip" complete with short mounting pole and clamps etc etc. Best value at ...£49.00 + £4.75 P&P

SCANMASTER DOUBLE DISCONE

100-1300MHz) Our very latest antenna – gives outstanding performance. Nearly 2.5dB gain over a standard discone plus transmit on any frequency in its range! We've heard signals on this antenna that were inaudible on many others! **£59.95**

SCANMASTER ON GLASS

[25–1300MHz] ideal for mounting on the rear window – discreet but excellent reception. Supplied c/w 15 ft. cable plus BNC connector NEW £29.95 ready to go

DIAMOND D505 (500kHz - 1500MHz) Mobile version of D707, £94.95 + £4.75 P&F

DIAMOND D707 (500kHz-1500MHz) A base ant, with 20dB pre-amp 3.5ft long fibreglass, Requires 12V DC supply. £125.95 + £4.75 P&P



HARI SHORT WAVE RECEIVING ANTENNA

-30MHz frequency coverage

+ Professional construction

Three times Emmy Award winning producer, Richard Moseson NW2L, has pulled out all the stops to create a series of interesting, informative and entertaining VHS videos on Amateur Radio backed by CQ Magazine USA.

- ★ Getting Started in Ham Radio
 ★ Getting Started in Packet Radio
- ★ Getting Started in Amateur Satellites ★ Getting Started in DX'ing All videos £19.95 each, plus £2.75 p&p. Running time approx. 50 mins.

BOOKS...

| VHF/UHF Scanner Frequency Gui | de |
|--|--------|
| New 160 Page guide covers 26MHz to 12GHz | £9.95 |
| Shortwave Con Freq List 0-30MHz. | £9.99 |
| Morine Freq Guide Near the coast? | £4.95 |
| VHF/UHF Airband Guide | £6.95 |
| Scanners 2 by Peter Rouse | £10.95 |
| Short Wave Communications. | £8.95 |
| Flight Routings Guide Book (1993 version). | £5.9.5 |

NEW THIRD EDITION UK SCANNING DIRECTORY Now with spiral binder and even more quencies! This book is the last word for scann

enthusiasts - order yours now. Price: £16.95 plus £2.75 p&p

RECEIVERS



SANGEAN ATS803A



the newcomer to short wave listening. It features excellent sensitivity and filtering couple this with easy push button programming and direct BFO tuning for SSB, and it's no wonder it has become our most popular low cost receiver. Order yours now and we will supply you, free of charge, a mains adapter worth £14.95

TRADING POST

| I KADINO PC | 191 |
|---|------------------|
| Scanning receivers | |
| AOR ARTOOD hand-held, 1000 channels | £185.00 |
| ADR AR2100 buse unit | 595 00 |
| AOR AR3000A - the best | £695.00 |
| Fairmote HP2000 av. cond | £215.00 |
| FDK TM56B 2m. Xtal receiver | £65.00 |
| Goodmans AIS 802 packet S/W RX. | £40.00 |
| Kenwood P71 mobile scapper | £215.00 |
| Pro 34 Handheld, overgae cond | £120.00 |
| Pro 46 10 channel handheld | £140.00 |
| Pro 2005 bose model, full cov | £185.00 |
| Sony IC-PRO 80 boxed | £195.00 |
| Sony / 600 boxed, vgc | 00.201 £ |
| Yupiten VI-225 overage cond | £175.00 |
| Yupiteru MVT-7000 hand-held, boxed | £239.00 |
| ADR AR 1000 htmd-held, 1000 channels ADR AR 2000 htmd-held, 1000 channels ADR AR 2000 and best top ADR AR 2000 and the best top Fairmate HP2000 av. cond FDK 1Ms68 zm. Xtal receiver Goodmors ATS 802 packet 5/W RX Icom ICR1 band held, boxed (choice 2) Kenwood R21 mobile scanner Pro 4 6 10 channel handheld. Pro 2005 bose model, full cov Sony IFCR0 80 boxed. Sony 7600 boxed, vgc Yupiteur XVT-2000 boxed. Yupiteur XVT-2000 boxed. ShortYnove (tecivers | £275.00 |
| Shortwave receivers | |
| Kenwood R5000 c/w VHF+filters | £825.00 |
| Kenwood K5UUU C/w VHF | £/45.00 |
| Sony SW7600 Pocket RY with SSR | £105.00 |
| Trio R600 digital RX | £235.00 |
| SilonWuVe receivers Kanwood RSOOD (/w VHF-filters Kanwood RSOOD (/w VHF Lowe HF225 sught dfter RX | £295.00 |
| Yaesu FRG7 RX, c/w digital display | £225.00 |
| TOESU FK6//UU + FKA//00 | £425.00 |
| Yoesu FR67700 + FRA7700 Yoesu FR68800 + ATU + Act. antenna Yoesu FR69600 choice of 2 | \$375 00 |
| HF Transceivers | |
| H1 Florasceivers Arlas 210 80m-10m mobile | £265.00 |
| Drake TR7 + PS7 PSU/MS7 Spkr | £1025.00 |
| Icom IC730 mobile HF TX | £495.00 |
| ICOM IL/ 37 8X-0800, 05 New | £1325.00 |
| Kenwood TS1205 + VF0120 | \$495.00 |
| Kenwood TS520/S HF TX | £350.00 |
| Kenwood TS930S AM, Mems (ATU) | £995.00 |
| Technic 5D HF, ideal 1st buy | £350.00 |
| View FT One HE base TV | 00.0012 |
| Ynesu FT77 + FP757 PSU | £545.00 |
| Yaesu FT101ZD reliable HF | £495.00 |
| Yaesu FT102 vgc | £795.00 |
| Yaesu F172 Yu Yaesu F1767GX HF inc 2m mod | £995.00 |
| Ygesu FT980 + SP980 | £1095.00 |
| Hand-helds | |
| CTE sender 145 2m hond-held and nicad | £139.00 |
| Icom ICW-21E dual hand | 20 0122 |
| Kenpro KT22 2m hand-held, vgc | £115.00 |
| Kenpro KT22 2m hand-held, vgc. Kenpro KT44 70cms hand-held. Yaosu FT26 | £145.00 |
| Mobile Transceivers | |
| Kenwood TNTA1 Triband (2/70) | 00 2022 |
| Standard C58 2m m/mode | \$245.00 |
| Standard 70cms 10W amp/mob.mnt. | £225.00 |
| Standard CB 2 m m/mode Standard C58 2m m/mode Standard 70cms 10W omp/mob.mnt. Yaesu F1290 Mk1 2m m/mode Yaesu F1726 70cms/2m/6m. | £275.00 |
| Station Accession (1) | |
| Station Accessories/Microphones/Amps/Spea CP1000X 24V mobile HF amp | C2/6 00 |
| Icom PS15 power supply | \$175.00 |
| Loom CD2 and loo | 045.00 |
| Icon 9/3 specker Kenwood 5/1 Specker Kenwood 5/4230 + Pan Adap (SOB) Kenwood TL922 HF omp, immoc. Microwave modules 14/4/100 Microwave modules 114/100 Microwave modules 114/100 | £45.00 |
| Kenwood SM230 + Pan Adap (SOB) | £325.00 |
| Kenwood ILYZZ HF omp, immoc. | £1495.00 |
| Microwove modules 1144/1005 | 00.00 £70.00 |
| | |
| Oscar 7/8 Wave 2m Antenna + mag | £20.00 |
| PA/ 934MHz Base Antenna. | £45.00 |
| Tokyo ATU 200W with meter Tokyo KL1K/6 6m high power amp | 10.202 |
| TM auto notch filter | £39.95 |
| TM auto notch filter Tono 550 data term + monitor | £245.00 |
| Yaesu FRV-7700 VHF converter | £75.00 |
| Zetogi 8300P Amp | |
| The above is only a representative list of the type | of secondhand |
| product we stock. Actual items change daily - plea | ose call for the |
| latest stock situation. We offer generous part-exch | |
| | |
| now for a quotation. | |




SHOWROOMS:- 1A MUNSTER ROAD, PORTSMOUTH PO2 9BS MAIL ORDER:- 189 LONDON ROAD, PORTSMOUTH PO2 9AE



The Signal R-535

It is evident from readers' letters to Short Wave Magazine,

and from the popularity of the Airband column, that one of the greatest areas of scanning interest is that of listening to the v.h.f. and u.h.f. aircraft bands. Bob Sayers reports on his long-term use of the R-535 and some modifications worth considering.




In the past, scanning receivers for the aircraft bands have generally been much of a design / performance / cost compromise. Even though the primary mode used in both of the bands is a.m., quite a number of the lower-cost handheld receivers (normally identifiable by having a simple analogue tuning scale, with no scanning or memory features) cover the v.h.f. airband as an extension of the 88-108MHz f.m. broadcast band, leaving the user to try to receive a.m. transmissions via a f.m. discriminator. A further aspect of many so-called aircraft band receivers is their frequency coverage, or rather their lack of it. Virtually all of the models on the market only cover the v.h.f. band, which is used for navigation system transmissions (at the lowfrequency end) and by civil aviation, and by light private aircraft. It is also used by military aircraft when operating in civil controlled airspace, and to a limited extent by military aircraft under military control. Most communications between military aircraft and military airfields, however, occur in the u.h.f. band.

Even scanning receivers providing a true a.m. facility may not give good results in the airbands, since the design of the a.m. circuitry, particularly

the filters, will probably be chosen for the reception of a.b. . business radio, or even broadcast signals. The choice of filter in an airband receiver can be fairly critical, since in many parts of the world where aircraft travel along a designated corridor or route, the 'ground' station may in fact have quite a number of transmitter sites along the route, all operating on the same apparent frequency. To avoid mutual interference between the stations, adjacent transmitter sites have their actual frequency offset either higher or lower than their published frequency. Thus, if the local ground station to which you listen is offset, a choice of filter which is too narrow is likely to result in hearing either the aircraft or the ground station, but not both, even though both maybe quite close to you. In addition, by international agreement, aeronautical users have now adopted a 12.5kHz channelspacing scheme. Receivers not designed to provide this bandwidth will certainly be subject to adjacent-channel interference, and in areas of high aircraft activity may well be virtually useless.

The answer to these problems, if you're serious about the airbands, may well be a dedicated airband scanner. If so, there is little better choice than the models produced by the Signal Communication Corporation, of which the R-535 is the top-of-the-range model, used by many pilots and 'professional' users as a standby receiver. Although on the market for several years now, the R-535 is still regarded by airband enthusiasts as the best scanning receiver for the job. The receiver covers only the two aircraft bands, namely



108-142.975MHz and 220-399.995MHz, and has a search facility, plus sixty memories which can be programmed with any mixture of v.h.f. and u.h.f. frequencies. Channels can be locked out, or a selected range of memories selected for scanning, as usual.

A first glance at the receiver may be quite a surprise, since it resembles no other scanner on the market. A flat, off-white front panel approximately 165 x 50mm contains, in addition to the usual volume and squelch controls and antenna and earphone sockets, a narrow l.c.d. display and seven flush push buttons, with unfamiliar labels such as left, right, up and down arrows. To anyone used to the normal scanner keypad, it is hard to believe initially that a frequency can be entered. Switching on, powers the set up in the 'manual' mode, which is a display such as 'MANU 56ch 276.050MHz' and the first impression is that the single line l.c.d, backlit in yellow, is very easy to read. On looking closer, it is possible to see that there is a cursor under the '6'. Using the up or down arrow key, changes the channel number up or down by one place, or by moving the cursor one place left first, by ten places. It is also possible to move the cursor further to the right, below the indicated frequency, and again use the up or down arrow keys to change that digit of the frequency. Once selected, the frequency can be programmed into the displayed channel by pressing 'SHIFT' and 'ENTER' simultaneously.

The 'MODE' key steps the receiver though the modes MANUAL, described above; SCAN, where a range of programmed channel numbers can be selected to be scanned

automatically (and a most important point is that the R-535 scans particularly fast even scanning through 60 memory channels which has just been heard), and a SEARCH mode, where the first display message asks for the 'Start' frequency, the next for the 'End' frequency and the third for the frequency step size. A final press of the 'Enter' key commences searching in the usual way. When programming any memory of search frequency, the left and right arrow keys have a dual function, in that when used in conjunction with the 'Shift' key, they switch the receiver between v.h.f. and u.h.f. bands. The whole process is far more difficult to describe than to actually carry out, it is extremely convenient is practice, and certainly contributes to the neat, uncluttered and compact front panel of the R-535.

The receiver, which is approximately 133mm deep, has a top-mounted loud speaker, and is supplied with an antenna which telescopes out of the top of the case, a switch in the rear panel selecting either this antenna and a SO239 socket on the rear panel, or the BNC socket on the front panel. A car mounting bracket is also supplied, and it is most important to only use the supplied screws to fit this bracket to the receiver - internal components are very close to the mounting, and the use of longer screws will almost certainly damage these. There is a further socket on the rear panel for the 12 volt supply, and a switch to lower the intensity of the l.c.d. backlight, which can considerably increase usage time when operating from the battery supply.

Aircraft Band Receiver

When talking of airband scanners the subject of batteries soon arises, since one of the main attractions of such a receiver is to take it along to the local airfield, particularly if there is an airshow on. The R-535 again differs from most small scanners, in that there is no provision for internal batteries of any sort. Instead, Signal Communications offer a rechargeable NiCad pack, which is the same width as the receiver itself, and bolts across the bottom of the scanner with two small supplied brackets. A soft vinyl carrying case is also available, along with a range of 110 and 240 volt power supplies, and a charger for the NiCad pack. If using the set portable, a helical whip antenna is much more convenient, and avoids damaging the supplied telescopic whip. If using a helical, however, be prepared to buy two for the two frequency bands - the writer's experience is that a helical that is efficient over the v.h.f. airband is usually almost as bad as no antenna at all on u.h.f., and vice versa! When the scanner is not being used portable, the supplied whip does an excellent job of covering the two bands, although a good external antenna mounted on a rooftop provides the extra coverage and signal strength that would be expected.

The receiver also has a port for external computer control, unfortunately requiring ad additional interface to match signal levels to the required RS232 serial ports of most computers. Software for this application is also available, which enables choices of up to 60 memory channels to be stored as 'pages' in computer memory. This is a most attractive feature, since it means that the nest channels for a particular airfield or frequency-visited location can be stored in the computer, and loaded into the scanner when visiting there. On returning home, the whole 'page' of home frequencies can once again be loaded into memory. Examples of the programming commands are provided in the installation manual, making it very easy for the user who is

familiar with a language such as BASIC to produce their own control program.

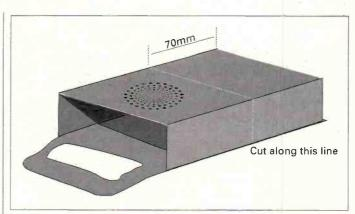
In Practice?

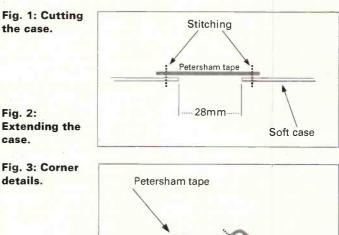
Here I must say that there is no quick magazine review - I have had my own R-535 for two years now, and it is in almost daily use. During the two years, I have taken the opportunity to compare its performance with a number of other airband receivers and wider-coverage scanners, and have still to find one to better it for airband use.

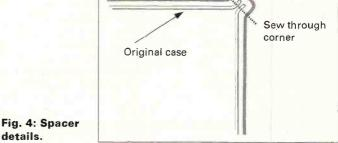
There are a couple of small criticisms however, although none related to the receiver itself. The soft carrying case, which most readers will regard as essential, is no 'long' enough when the receiver has the battery pack attached, and does not cover or protect the front panel of the receiver adequately, and certainly does not protect the receiver from all the rain etc., when used portable. The NiCad pack, in spite of its relative size, does not power the receiver for a particularly long time, and needs to be used with care - at an Air Show, I always power the scanner from the cigarette lighter socket whenever possible, and use the battery only when actually away from the car. When the battery pack is fitted, rapid access to the 12 volt supply socket is also lost, which is annoying if the battery suddenly goes flat! The fitting of the battery pack also prevents convenient access to the external-control port, although given the small size of the scanner, this was probably difficult to avoid.

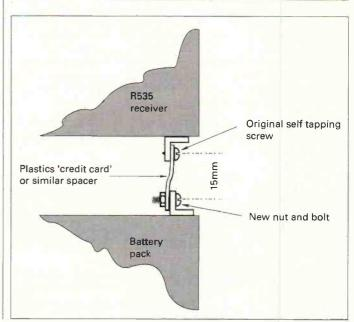
Sam abs

If your scanning interests are principally airband monitoring, it is difficult to see how the choice of an R-535 can be beaten. It is compact, and offers a performance quality which is only matched by actual aircraft equipment. Many readers who are perhaps already satisfied with their own f.m. only scanner will probably be keen to add an R-535 to provide airband coverage.









Short Wave Magazine, March 1994



Leads to right angled 2.5mm power plug Plastics 2.5mm power socket

Centre

Body Black

Red

Black

Red

Original leads to the battery pack

new power socket.

Fig. 6: Wiring the

Modifications to the R-535 Airband Receiver

The Signal R-535 scanning receiver is generally though by enthusiasts to give the best combination of size, features and performance for aircraft band only use. In spite of the high regard with which it is held, there are however a few irritating faults, although none of these relate to the receiver itself, but more to the accessories. This article shows how these faults can be almost eliminated, at virtually no cost.

The Soft Carrying Case

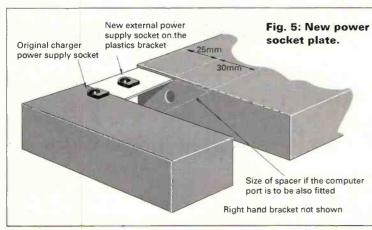
The soft carrying case, which most readers will regard as essential, is not long enough when the receiver has the battery pack attached, and does not cover or protect the front panel of the receiver at all well. The case van, however be 'lengthened' fairly easily, by cutting it and inserting a strip of material, the strongest and easiest to obtain of which is fabric tape. Before starting work, however, please read this article through completely, and decide whether you wish to make the changes as described. The dimensions below assume that you will be altering the battery packets, although it is easy to re-measure if you do not wish to carry this out.

Materials required are a fairly substantial sewing needle, a reel of black thread

(not cotton) and a 500mm length of fabric tape, of a colour to match the existing case. The best tape is known as 'Petersham' which has sewn edges, and will not fray after use. It can be obtained from drapery shops or a drapery stall on a local market, in several widths, the 38mm (1.5in) wide tape being the best.

First of all, take your existing soft case, and cut it in half! The best way of doing this is to stand the receiver in it's case, upright on its end, on a table. and to measure and mark all round the case a distance of 70mm up the case (Fig. 1). Place a mark either side of this line on the inside of one side of the case, so as to ensure that the correct sides of the two halves line up once the case is put back together again. Remove the receiver, and cut carefully all round the case with a pair of sharp scissors. When sewn together again, the tape with which the case is being 'stretched' will be on the outside. Although it might be thought that adding it on the inside might be better, this would leave the two cut edges of the original case showing which would look most untidy. In any case, the receiver fits it's case so snugly that there is insufficient room to add further material inside.

Take the bottom half of the case, and starting at one of the seems between a side and the bottom of the original case, sew the tape to the cut edge of the original case, overlapping it by about 5-8mm (**Figs. 2 & 3**).



It is best to 'tack' all round the join first to hold the two halves in place, and then resew it with neater stitches. There should be a continuos row of small neat stitches all round the case, in order to retain sufficient strength.

The next step is to sew the other edge of the tape to the other half of the case, again leaving an overlap. You are aiming to attach the tape so that the cut edges will end up approximately 28mm apart. Again, tack the joint first to align it and then resew with neater, stronger stitches.

The receiver can now slide carefully back into the case and if, all is well, the front panel should now sit considerably lower down in the case, so that the panel, controls and displays are protected far more.

Rear Panel Improvements

The R-535 has a large accessory NiCad pack, unique in that it attaches to the rear edge of the receiver by small brackets. Unfortunately, this otherwise convenient idea is rather let down by the fact that once fitted, the battery pack then obscures access to the external power and computer interface connectors on the rear panel.

With very little work, this can again be improved upon. You will require four nuts and bolts of approximately 3.5mm diameter, and a small piece of scrap plastics material. My cheque card was renewed just

as I was about to carry out this work, and it would be difficult to find more suitable material! You will need a 2.5mm power socket with 'cut-out' contacts, and a right angled (this is important) 2.5mm power jack to fit the receiver socket.

Undo the small screws that join the brackets on the receiver to those on the battery pack. Cut two pieces of cheque card 39mm by 29mm, and drill four small holes in them so that instead of the brackets being screwed together, each bracket is now screwed to the plastics, the original holes in the brackets now being 15mm apart (Fig. 4). The original screws can be used to screw the plastics to the receiver brackets, the four new bolts holding it to those on the battery. A further small piece of plastics or metal is formed into a right-angle, and attached to the other brackets on the 'power-socket side', of the receiver (Fig. 5). This should have a hole drilled in it to mount the 2.5mm socket, so that the outside edges of the socket is flush with the similar socket in the battery pack. Wire the plug and socket as shown in Fig. 6.


If you use the computer interface socket, then the power socket bracket should be made longer, so that a larger hole can be cut in the bottom of it to accept a 5-pin DIN socket. If you can obtain a PCB-mounting DIN socket with long pins, so much the better, since these pins can then be inserted in the original DIN socket in the receiver rear panel. If not, you will have to extend the DIN. connections by using a DIN plug, the body of which will probably have to be discarded due to lack of room

The final step is to mark the positions of all the new sockets you have fitted, and carefully cut holes in the soft case (a pair of small sharp pointed scissors are ideal). Try to centre the holes over the pin of the power connectors rather than the whole body, so that you can cut the smallest possible hole to insert the plug.

Availability?

I must thank Lowe Electronics of Chesterfield Road, Matlock, Derbyshire DE4 5LE for providing both my own R-535 and also the additional information for this review.





ICW-2E£429.95

FULL RANGE STOCKED

ICP-2E 144MHz.

IC-21E IC-25 ICP-2E

ICP-2GE



SONY ICF-SW55 "SUPERADIO" World time zones SSB

- Full digital p/sets
- Multiband
- Portable Radio LW/MW/FM/2 x SW Fine Tuning Control Mains/battery supply£24.95 R737 £119.95 IC-229F £369 D1875 RP-15 R101. £21.95 ICW21E Dual Band £479 £44.95 Compact 12-band Portable Radio £459 ICW-21ET £54.95 LW/MW/FM/9 shortwave • Large tuning control • R621 ICW-3230H £675 £149.95 R817 Tuning LED indicator • Telescopic and ferroceptor £179.95 RC818 aerial . DC supply connection . Earphone GRUNDIG R808 connection • Wrist strap R727 5 bands - FM/MW/SW/LW/SW1-4 £79.95 SATELLIT 700. Attractive pouch£49.95 £349.00 R747 3 bands... £92.95 YACHT BOY 222 £52.95 RF-M3 Tiny RP-26 FM/MW/LW £59.95 £249 only All products are subject to YACHT BOY 230. £65.95 £81.95 **CONCERT BOY 230** a post & packing charge RC-35 Mono cassette radio £56.95 £35.95 PLEASE MAKE ALL CHEOUES PAYABLE TO ASK ELECTRONICS AT 248-250 TOTTENHAM COURT ROAD,LONDON W1P 9AD AND LOCAL AUTH your deal call: 071-637-0

R717 R701

RP-28

£275

£275 £500 £279

£319

ROBERTS

Short Wave Magazine, March 1994

base stations, CB mobiles, etc

D2345

£79.95

£79.95

£89.95

PHILIPS

VIRBAND SPECTAL

2 M Howes of use. Peter Hirons G1CEI, looks at a cost effective way of improving the reception when home based. Communications AB118 Fig. 1: The Airband complete white pot Antenna Kit

The Problem

The smallest passive antenna that is electrically efficient is one quarter wavelength ($\lambda/4$) long. Unfortunately, even a $\lambda/4$ antenna for airband is around 600mm long - too long to be safely used with a hand-held receiver. Manufacturers are aware of the inconvenience factor and therefore fit most portable receivers with the well-known 'rubber duck' type of antenna which is, at best, a compromise with inferior performance to that of a $\lambda/4$.

The lesser sensitivity will not be a problem when using the radio outdoors close to airfields with relatively strong signals around. It is when we want to monitor airband signals indoors from home that the lack of sensitivity becomes noticable.



Fig. 2: The small centre antenna p.c.b.



Fig. 3: The amplifier stage. For external use heat-shrink sleeving should be used to seal the end of the coaxial cable.



Fig. 4: Power coupler and switched attenuator.

The Solution

As with domestic Band 2 radios and televisions in poor reception areas, one solution is to use an external antenna, mounted as high as possible. This requires a long length of coaxial cable, resulting in signal loss and noise pick-up. Amplifying at the receiver end of the cable also amplifies the noise, often resulting in little apparent improvement Amplify the signal at the antenna, so that by the time it reaches the receiver there is still a significant improvement, is the answer to the problem.

What You Get

The Howes Communications AB118 Active Antenna kit covers the v.h.f. airband and gives a useful gain across the band. The circuit consists of a single-stage mast-head amplifier, using a high gain integrated circuit. Power is fed up the coaxial cable. The antenna is the well-known Jpole configuration constructed from a length of 300Ω ribboncable (provided in the kit).

The kit contains three circuit boards, although one only needs four pins soldering in. The next board contains the active amplifier and is directly attached to the bottom of the antenna. The third board contains decoupling circuits and the switched attenuator.

You will need to provide two lengths of coaxial cable - one to go from the antenna to the control board and one from the control board to your receiver, together with a suitable connector. Two lengths of wire and a power source are also required. For a permanent installation the instructions suggest mounting the antenna inside a 2m length of 40mm diameter plastics waste water pipe.

Construction

The components come neatly packed and checked out correctly. The well-presented and



Antennas fitted to most airband scanners are, at best, a

compromise between electrical performance and convenience

clear instructions were followed with no problems, although identifying the 0.125W resistors might prove difficult for those with less than perfect evesight. Some of the solder pads were quite small and a soldering iron with a tip of no more than 3mm diameter is essential.

The only minor problem came when trying to solder the coaxial cable to the modules. The braid needed a larger soldering iron than could be used for the rest of the kit (I used a 60W temperature-controlled one for this) and the inner was extremely springy!

I would have liked terminal pins for the power connectors, rather than soldering the wires directly onto the pads, but this is not a serious problem.

Performance

It was not possible to measure the gain of the unit exactly, however using the S-meter on a Yupiteru VT-125 II airband receiver showed a significant increase in signal. As a test, with the power disconnected, I shorted the input to the output and noted the signal level reading. Looking at the increase in level with the shorting link removed and power applied, and comparing this with the change in level when the 10dB attenuator was switched in or

Specifications

Frequency Range: Gain: Noise Figure: 3rd Order Intercept: Attenuator: Power requirement: Price (kit): Price (Assembled pcb modules): contents of the kit. The square contains the integrated circuit.

out would indicate at least 15dB of gain.

On air from my home near Winchester the antenna pulled in many signals from aircraft using Southampton and Bournemouth airports, plus some that I expect were routed in or out of Heathrow. While just letting the receiver scan through the end of band I also received an extremely strong signal in the 137MHz weather satellite band for a few minutes, obviously one of the 'birds' passing over.

Conclusions

I would have no hesitation in recommending this kit to anyone able to solder reasonably well. Those who cannot, or do not wish to, undertake construction of the complete kit can buy the circuit boards ready assembled, only requiring the cables fitting. If the antenna was finished as recommended by placing it inside a length of drain pipe and mounted as high as possible then some quite remarkable results should be achievable.

Thanks go to C. M. Howes Communications, Eydon, Daventry, Northants NN11 6PT. Tel:(0327) 60178 for providing the sample kit and to Nevada Communications. 189 London Road, North End, Portsmouth, Hants PO2 9AE Tel:(0705) 662145, for the loan of the receiver.

118 to 137MHz ≥ 15dB ±2dB over the range <3dB +15dBm Nominal 10dB switched 12 - 14V d.c. @ <20mA £18.80 £25.90

Short Wave Magazine, March 1994



Short Wave Magazine, March 1994

MARTIN LYNCH GAHKS THE AMATEUR RADIO EXCHANGE CENTRE THE AMATEUR RADIO EXCHANGE CENTRE THE AMATEUR RADIO EXCHANGE CENTRE

'If you see the package you want advertised cheaper elsewhe I'll match it and give you peace of mind buying from I



THE "Eavesdropper" from the USA The ultimate in SHORT WAVE LISTENER

ANTENNAS Direct from the USA, the EAVESDROPPER is a fully developed multiband receiving antenna for the dedicated listener. Including 100ft of 72 ohm transmission line*50ft of 450-pound test nylon support rope*Automatic bandswitching by trap circuits*All connections soldered & enclosed in ultrasonically sealed, weather resistant trap covers*Heavy 14SWG hard drawn stranded wire*Zap Trapper Lightning Arrestor*Only 42ft long*Full 12 month warranty & built like no other wire antenna you've ever seen!

£89.95

The U.K. SCANNING DIRECTORY

Compiled by Interproducts and now in it's 3rd edition, this IS the definitive "bible" for the intrepid scanner enthusiast. Thousands of frequencies listed between 25 to 1213 mHz, order one today, before it's taken off sale again!

£16.95

Outdoor Scanning Antennas

Scanmaster Base (500kHz-1500MHz) New high quality wide band scanning antenna.

230.95 Scanmaster Mobile (25 - 1000MHz)

High quality wideband mag-mount mobile.

\$29.95

Scanmaster Discone (25 - 1300MHz)

Complete with stainless steel 'N' type connector, mounting pole, clamps, 8-ele with vertical whip.

249.00

Scanmaster Double Discone

100 - 1300MHz giving outstanding performance. Nearly 2.5dB gain over standard disconel

359.95

PR-150

The latest from John Wilson's stable, "Lowe Production" the new Preselector will work with any good Shortwave receiver. Once again it's on demo in the London showroom. Call today for your free info sheet.

£235.00



On special offer this month, this fantastic receiver is a must for those taking the hobby seriously. £499.00. Deposits from £59.00.



The latest receiver from Japan, the only set on sale today with "Collins Filters" inside

FREE FREQUENCY GUIDE! Buy on FREE FINANCE and pay over TWELVE MONTHS. Only £99 deposit with 12 payments of £50.00. Total £699.00. ZERO APR.

Kenwood R-5000

The best selling receiver available tday. Offered at a best selling price. Only £995.00 with FREE Mydel antena Tuner. Deposit from £199.00

Icom ICR72E

Now even better value, the basic lcom still has that feel of quality about it. Only £799.00. Deposit from £99.00

Drake R-8E

The only receiver with all filters fitted as standard. Computer control is easy with this one.

£995.00. Deposit from £195.00

Icom ICR-9000

Supplied by us to the military and other government establishments, the R-9000 covers most of what's transmitted on air. Deposit £450 and 18 payments of £250.00. ZERO APR.

Lowe HF-150

Buiult in the U.K. to highest standards and now sold in most countries throughout the world, the HF-150 is a receiver to be proud of. Offered with FREE NiCads & Telescopic Whip Deposit only £50.00 with 12 payments of £28.25. ZERO APR.

Lowe HF-225

For those who want a little more flexibility over the famous HF-150, try the HF-225 for size! Offered with FREE frequency guide and SW antenna. Deposit only £89.00 with 12 payments of £33.33. ZERO APR.





Wouldn't You Rather Bu









G, LONDON W13 9SB

e, Hare along to me, rtin Lynch

MyDEL TPA Tunable PreAmp Antenna

Housed in one neat unit, the MyDEL TPA is the latest innovation from the USA. Ever wished you could increase the input signal just a little bit when the going gets tough? MyDEL thought so, and for the first time, the TPA offers an effective ATU for short random wires together with a pre-amp, and as an alternative a telescopic whip for the occasional indoor short wave listening. Powered by one 9V PP3 type battery, it could be the answer to your tuner problems! Ideal for listeners who only have limited space for antenna systems.

£69.95 incl. VAT. (9V battery not supplied)

MyDEL ATU-1

A more conventional approach to resonating that length of wire or centre fed dipole for an antenna system is the NEW MyDEL ATU-1. Built in the U.K. to our own specification, the ATU-1 is housed in a strong metal case and employs two good quality tuning capacitors with a tapped coil in the standard "Pi" configuration. Almost identical to a similar Japanese model costing nearly 40% more, isn't it time you bought British?

£59.95 incl.VAT and patch lead to your radio.

Attention all Yupiteru MVT7100 & 7000 owners! The new MyDEL SCAN-2513

Wide band scanner antenna

Ideal as a direct replacement to the telescopic antenna offered with the Yupiteru models, the NEW MyDEL SCAN-2513 flexi antenna covers 25 - 1300MHz. It's a far more convenient than the standard unit and a lot safer! Will suit any hand-held scanner

£19.95 incl. VAT, plus £2.00 p&p.



M-400 £399.95 incl. VAT. PSU extra at £19.95

M-1200

M-900 £529.95 incl. VAT PSU extra At £19.95

M-8000 £1279 incl. VAT. A 12" VGA HIGH RES COLOUR Monitor is available for only £179.95 incl. VAT



Always Available Second Hand Equipment with Guarantees and SUPER LOW FINANCE

PACKAGE

Datong FL3

With the collection of Audio &

Digital Filters that seem to be

swamping the market, there is

always one that stands out during

demonstration in our showroom

the proven Datong FL3. Like the

antennas, the FL3 was originally

manufactured for commercial use.

Fortunately, the price embarreses it's competitors and the

performance is truly untouchable

blessed with notch and width

Whether your Shortwave receiver is

controls or not, (Lowe HF150/225

owners please notel, try the FL3

from Datong. You'll wonder why

If you're stuck for space and

shortwave receiver, then try the

weather proof version. Supplied

DATONG AD270 or the AD370

want the very best from your

\$149.95

359.95

you didn't buy one earlier!

If you want to see 1650 sq ft of space crammed full of good clean gear, then call in. If you're overseas or can't make the journey then send for your FREE LIST. It goes on & on & on... Yes it is all guaranteed, yes we can offer INTEREST FREE ON MOST OF IT, (Many part time companies cannot), and we will willingly take other goods as trade in. We are still collecting clean used gear FREE OF CHARGE IN THE U.K., (if you've got the original packing), so get dialling for a quote and our courier will be around the same day.

HOW TO GET HERE

By Tube, still the same Piccadilly line and get off at Northfields, but turn RIGHT, (instead of left for the old shop), walk less than five hundred yards and the showroom is on your left hand side. For those of you who know RUPERT'S Vintage Wireless shop, we're opposite! By car, much the same as before, i.e the same road, still between the M4 & the M40 motorways. Phone for precise details.


OPENING HOURS

Late night shopping Thursdays, 'till 8 o'clock. Monday - Saturday 9:30 'till 6:00,

AR-1500EX



Now in the "EX" guise, the little AOR has proved to be the number one best seller for many stores. Complete with Flexi antenna, carry case, dry cell case and NiCads, Charger, even a Shortwave Antenna, the AR-1500EX with SSB is the obvious choice.

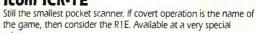


MVT-7100

The alternative to the AR-1500EX, if you don't mind the extra for a carry case, flexi Antenna etc., then this is the one for you. Give me £49.00 now, then nothing for six months! Beats three cheques any day!



Icom ICR-1E



the game, then consider the R1E. Available at a very special price.

Price: Eunbeatable!

ICOM ICR-7100 - LESS THAN £13 P/W!

If you require constant receive from 25Mhz to 2Ghz, then it's going to cost you lodsa wonga. But the IC-7100 with or without our H.F. coverage is special and so is our offer.

Deposit only £395.00 with 18 payments of only £55.55. ZERO APR!.

VT-125

For the serious Airband enthusiast. Leaves the "wide band" scanner brigade standing. Dedicated to Air only, this one really works!

Deposit only £29.00 then pay the balance of £160 in SIX MONTHS!!

VT-225

As per the VT-125 but with Millitary Air as well. Our best selling Airband scanner of 1993

Deposit £49.00 then pay the balance of £220.00 in SIX MONTHS!!





Listening to the way pilots and controllers talk to each other by radio is confusing. Most of what they say seems to be coded as numbers! Godfrey Manning G4GLM hopes that, by the end of this article, it will all make sense to you.

You need no longer be bewildered by an exchange such as, "Speedbird 457, 25 miles to run, descend 3000 on 1012, report passing 40," answered by "457 leaving 60 for 3000 on 1012." The easiest way to get to grips with any subject is to break it down into sections, so here goes. Ready for departure?

Callsigns

The firm, clipped, experienced pilot's voice seems to become a habit that even affects their everyday speech if you listen carefully. In the same way that an accent can give away someone's origin, the subtle intonation with which pilots speak often makes them identifiable if you know what you're listening for. This comes about from the need to speak information accurately and concisely. On v.h.f. or u.h.f. the clear channels allow quite rapid speech to remain intelligible but h.f. is subject to interference and fading.

To make things easier, pilots worldwide use the same phonetic alphabet that radio amateurs are supposed to. The 26 letters of the alphabet are each represented by a word that

begins with that letter (Alpha, Bravo, Charlie, Delta, Echo, Foxtrot, Golf, Hotel, India, Juliet, Kilo, Lima, Mike, November, Oscar, Papa, Quebec, Romeo, Sierra, Tango, Uniform, Victor, Whiskey, X-ray, Yankee, Zulu). "SWM" would be spoken as "Sierra Whiskey Mike." The words are more distinct than individual letters (try distinguishing "B" from "D" over the telephone!) and there are only 26 to choose from if clarity is poor. The intention was that these words remain distinct regardless of the speaker's accent.

When contacting a controller, the flight identifies itself by callsign. The registration would be simple enough, e.g∢G-ASWM becoming "Golf Alpha Sierra Whiskey Mike" (no dash) or, when no confusion could arise, "Golf Whiskey Mike." Commercial and military flights are likely to have dedicated callsigns; Midland 294 is obviously a British Midland flight but Speedbird stands for British Airways, Shamrock for Aer Lingus, and there are other special cases. One cause of numbers is if the Midland flight just said "294" when answering that the controller had been received and understood.

Another requirement is for the pilot never to say "Yes" or "No" (rather like a quiz game on TV many years ago) but instead to answer "Affirmative" or "Negative" (please, not the American "Affirm" - "A" as in "Hay").

Frequencies

Numbers also receive a little help. They are spoken as individual digits (the Americans transgress here) with the word "Decimal" indicating a decimal point. The pronunciation is exaggerated thus: Wun, Too, Tree, Fower, Fife, Six, Seven, Ait, Niner, Ze-Ro, Tausend. The emergency frequency is thus "Wun Too Wun Decimal Wun Fife" and nobody says "Megahertz" because they all know that's what they

mean So immediately we come to our next number: the frequency of a radio station. When the controller says to "Call" or 'Contact" someone on a number, then the pilot tunes the aircraft's communication radio to the given frequency. Readers of SWM will be familiar with this concept, as it's the same frequency that you would select on any radio set. Basically, the frequency ensures that the particular station as required is tuned in rather than some other unwanted station.

Squawk

Modern (secondary surveillance) radar is enhanced by receiving a signal from the aircraft's transponder. The radar sends out an interrogation pulse, and then switches to receive; if a transponding aircraft is in the line of the pulse's direction of travel, then it transmits a reply which appears on the radar screen.

Two numbers are coded in the reply: a four-digit identification (squawk) and the altitude. When a controller says "Squawk 4212" the pilot sets this code on the transponder; the code then appears alongside the correct target on the radar screen, and the controller is now sure which target belongs to which aircraft. To make really sure, the aircraft can 'Squawk ident" in which case, in response to

pressing a button in the cockpit, the radar image of that aircraft briefly flashes.

Where Am 17

Two numerical values help when establishing position and they are distance and bearing. Distance is easily quoted as so many miles (actually nautical miles where 1nm is now internationally defined as 1852m) from a particular geographical place, reporting point or beacon. During a radar approach, the distance to touchdown will not be along a straight line but the controller can nevertheless estimate it when watching the plan view on a radar screen.

Bearings are in degrees, familiar from the protractor you were made to use in school geometry lessons. A complete circle is divided into 360° but in our case there is one other thing to remember. Our

"protractor" is always set with the 0° line pointing to magnetic North (so that makes due East at 90° from the centre of the protractor). The idea is to imagine a map, with the protractor placed on top. The centre of the protractor is placed at a fixed point (perhaps a beacon); 0° is pointed due North; and then a line is imagined from the centre of the protractor to the position of the aircraft. Where that line crosses the curved outer edge of the protractor, the bearing of the aircraft from the fixed point can be read off. Beacons that do this automatically are called v.o.r.s and in this case the bearing line on which the aircraft lies is called a radial.

You could also place the centre of the protractor at the aircraft's position and rule an imaginary line along the length of the

be Numbers Mean?

aircraft's fuselage; keep drawing this line until it crosses the curved outer edge of the protractor. This angle is the heading of the aircraft - i.e. which way (in degrees) the nose is pointing relative to North. Is the aircraft pointing to the South? Then the heading will be 180°.

Altitude

A typical report to Air Traffic Control consists of callsign, position, heading and altitude. So if I say "Shortwave 168, 25 miles to go to the Bovingdon beacon, heading 140, 2000 feet on 997" you will now understand all but the last bit. Altitudes require two separate numbers: what the altimeter actually reads (2000 feet in this case) and what it is set to (997).

It surprises people that an altimeter needs setting at all. Visitors to my Museum are horrified when I hand them an altimeter, initially reading zero, and then change the reading just by turning a knob. And their feet didn't leave the ground! The trouble with altimeters is that they aren't - they're not able to measure altitude. Instead, they measure the air pressure outside the aircraft and convert this to altitude. We can get away with this trick because pressure varies with altitude in a known way; for example, climbing from sea level (zero altitude) to 18000ft halves the pressure.

The next problem with air pressure is that it changes slowly according to the weather. Put an altimeter on your desk and watch it change its reading over several days - just like a barometer. That's because it really IS a barometer! To set an altimeter correctly requires reference to a barometer as part of the pre-flight checks. The controller will give you a QFE barometer reading (spoken, of course, as "Quebec Foxtrot Echo") which is an aeronautical shorthand recognised internationally. Set this (e.g. "QFE 997") on the altimeter and it will read zero when parked on the apron - or it will read height above aerodrome whilst in flight (such as on final approach). The number is in millibars (mB); 1000mB = 1 bar = thepressure due to the weight of the atmosphere as found at sea level (= 29.53in Hg).

QNH is more useful, because when set on the altimeter it provides a reading of height above sea level (true altitude). Looking at a map, the nearest mountain-top is also shown with its height above sea level; so now you know if you have sufficient altitude to fly over it rather than crash into it!

At great altitudes (over most of the UK, 3000ft is enough) precise altitude doesn't matter. Flights up here are too high to be bothered by the underlying terrain. What really matters is that aircraft don't crash into each other. If I'm at 5000ft, and you are coming towards me at 6000ft, I'll pass beneath you with a safe 1000ft vertical separation. Unless, of course, one of us has set our altimeter wrongly in which case we might unwittingly be on collision course! Above the 3000ft transition altitude, everyone sets the same on their altimeter so as to prevent this from happening and that something is 1013.25mB (which everybody forgets is called the QNE). Other countries now talk about hectopascals which sounds

rather grand if not confusing; don't worry, these are exactly the same as mB. The only really different ones are - you guessed it - the Americans who set their pressures in inches of mercury (in Hg), the standard setting 1013.25mB being the same as 29.92in Hg. Whichever is set, we no longer talk about height or altitude: instead we round the altimeter reading to the nearest hundred feet and express the flight level (FL). So 24500ft is actually FL245 (or, if you prefer, 245 hundreds of feet).

When no ambiguity arises, pilots often cut corners by saying "Passing 90 for 60" meaning descending through FL90, on the way to the required flight level of FL60. Strictly, this is slack as the pilot should explicitly say "Flight level" where appropriate.

Airspeed

I know what you're thinking. This is going to be an easy one: it tells me the speed of the aircraft just like a speedometer tells me the same about my car. Sorry to disappoint you: wrong! Airspeed indicators display, would you believe, indicated airspeed. This is measured in knots (nautical miles per hour). The reading is produced by the headlong rush of the aircraft through the air. The faster the aircraft goes, the more the air is rammed down a forward-facing blind-ended tube (called a Pitot head). More ramming causes more pressure in the tube, so the airspeed indicator is in fact another sort of pressure meter!

Indicated airspeed tells us how much effect the headlong rush through the air is having on our aircraft. Too fast, and the airstream will pull bits off the airframe. Particularly vulnerable are the undercarriage and flaps, but in extreme cases the wings or tail surfaces can be pulled apart! Close to the ground, indicated airspeed is a good estimate of actual speed through the air (true airspeed). High up, the air is thinner and has less effect for the same true airspeed. True can be calculated from indicated if the altitude and outside air temperature are known (this latter is measured in degrees Celsius). Unfortunately, the air through which you are flying is itself on the move (it's called wind). Speed through the air may be quite different to speed over the ground.

Radar controllers see the movement of the aircraft over the ground, but there's no point in telling the pilot what groundspeed to aim for - there usually isn't a cockpit instrument that displays this! Instead, the controller will suggest an airspeed (and heading) and waits to see what happens to the movement of the aircraft relative to the ground. This gives a clue as to further alterations in airspeed and heading.

Now look back to the beginning of this article to see if it makes more sense now. If you have any questions, I would be delighted to answer them through my regular *Airband* column, which you will find elsewhere in this magazine.

Abbreviations

| ft | feet |
|--------|----------------------|
| h.f. | high frequency |
| m | metres |
| nm | nautical miles |
| uhf | ultra high frequency |
| whf | very high frequency |
| v.o.r. | very high frequency |
| | omni-directional |
| | radio range |

LOWE ELECTRONICS

The new SRX-50 from Lowe



For the beginner who wants to try out the fascination of short wave listening;

For the experienced short wave enthusiast who needs a Go-Anywhere portable;

For anyone who just wants to keep in touch, the SRX-50 is an amazing receiver.

Just look at the features:-

- Quartz controlled PLL synthesised for accuracy.
- Clear digital LCD frequency readout.
- Coverage of :-Long wave (153-281kHz AM), Medium wave (531-1602kHz AM), Short wave (5.9-15.5MHz AM) and even stereo FM broadcast (87.5-108MHz).

- Direct preset, manual or AUTO scan tuning.
- Supplied with stereo earphones.
- 20 memories (5 on each band) for storage and recall of favourite frequencies.
- 24 hour digital clock with alarm and timer function.

The Constant Companion

Now you have your SRX-50, the perfect accessory has to be the "Passport to World Band Radio". Almost 400 pages of the latest information on short wave stations will help you to find the service you need in an instant. All listed by frequency, language, time of day; the "Passport" is your constant guide.

Our price £12.95 plus £2.00 postage. (post free when ordered with SRX-50)

Retailed in the UK by LOWE ELECTRONICS LIMITED Chesterfield Road, Matlock, Derbyshire DE4 5LE Telephone: 0629 580800 Fax:0629 580020



Monitoring the Space Shuttle

Every time there is a Space Shuttle mission, the SWM office receives a number of calls asking for information on how to receive the communications between the Shuttle and Mission Control. **Keith Mellor has** submitted this article which should answer all your questions.

Short wave listeners who have a receiver with single sideband (s.s.b.) capability can share in the excitement and fascination of the Space Shuttle missions, through listening to the relay of the Shuttle and Mission Control audio by WA3NAN. This is the amateur radio station of the Goddard Amateur Radio Club (GARC) run by employees of the Goddard Space Flight Centre in Maryland, USA.

The relay of the communications begins approximately one hour before launch and apart from the occasional breaks, continues right through to the landing of the Shuttle.

You can hear all of the action as it happens, with a NASA official at Mission Control, Houston, providing explanations and additional information. It can be fascinating to listen to the astronauts as they carry out their work, such as deploying a satellite or performing experiment. Sometimes they can be heard describing their view of the Earth, the countries they are passing over and the location of electrical storms. For full information on imminent Shuttle flights it is wise to monitor the news bulletins and Magazine Show programmes of the Voice of America, especially in order to be forewarned of the actual date and time of the next launch. *Spaceflight* magazine produced by the British Interplanetary Society is also a useful source of information.

Pre-Launch Preparation

Your listening enjoyment can be increased by setting up a 'mission monitoring station' in your radio shack. The walls can be adorned with suitable space pictures, especially of the Space Shuttle itself, to create the right atmosphere and to provide visual aids to the full appreciation of the events taking place. Otherwise, books containing space photographs, perhaps from your local library, can be displayed.

Excellent NASA photographs and information brochures are sent free on request from the Kennedy Space Centre and Johnson Space Centre, addresses are given later.

If your receiver has memories then it is helpful to enter the relevant frequencies for quick recall and scanning, or at least have a frequency list readily available. WA3NAN transmits in upper sideband (u.s.b.) on a maximum of four of the following frequencies: 3.860, 7.185, 14.295, 21.395 or 28.650MHz. The 14 and 21MHz frequencies are usually the easiest to hear. A NASA Shuttle audio relay can sometimes be heard on one of 20.816, 20.189, 20.192, 20.198, 20.380 or 20.390MHz. Usually, transmissions are in lower sideband (l.s.b.) and the most

recently active frequency was 20.198MHz (I.s.b.).

If you have two receivers, then whilst one is used to monitor WA3NAN, the other can be used to check for activity on the many NASA frequencies which are used for launch support ships and tracking stations. Listings of these frequencies can be found in several books dealing with utility listening.

Since various time standards can be quoted by Mission Control and others, it is useful to have a world time conversion chart and even to have two clocks in your radio shack. One time can be set to Universal Co-ordinated Time (UTC or GMT) whilst the other shows the Eastern Standard Time (EST) which is UTC minus five hours. Central Standard Time (CST) is UTC minus six hours. During the summer months remember to add the extra 'daylight saving' hour, so that EST becomes Eastern Daylight Time (EDT), which is UTC minus four hours.

Mission Elapsed Time (MET) is often quoted. A stopwatch which is started at the moment of lift-off and kept running throughout the mission will enable you to accurately follow the MET If the stopwatch has a countdown function then the pre-launch 'T-minus' counting can be closely followed, but beware of the built-in holds,

shown in Table 1.

Although Table 1 lists the main sequence of events during countdown and launch, by listening carefully and making notes it is possible to construct your own more detailed chart for guidance during future launches.

Have a tape recorder and plenty of blank tapes ready for recording the Shuttle audio transmissions. Later, the best moments can be copied onto other tapes and kept for future enjoyment.

It is a good idea to keep a special notebook in which to record details of future Shuttle missions, such as payloads, crew members names and any other pertinent details. Such notes will also aid in understanding the Shuttle communications. A list of NASA acronyms is another handy item.

If you wish to record the full details of the Shuttle's ascent into orbit then have prepared a logsheet consisting of six columns headed respectively -MET; Event; Velocity; Altitude; Downrange Distance; Other Details.

Once your Shuttle monitoring station is set up you are ready for launch - just hope that there is no delay due to bad weather or technical problems, and that propagation conditions are favourable for you! Tune to the frequencies of WA3NAN at least one hour

INNER CONVERSION

before the scheduled launch time and also check the NASA frequencies given previously.

During lulls in the activity it is interesting to review such data as Shuttle specifications. Here are a few basic facts: the Space Shuttle is a reusable orbiter with a planned life of at least 100 missions. The Shuttle is about the size of a DC-9 commercial jetliner, being 56m (184ft) long, 23m (76ft) high to the tip of its vertical tail and 24m (78ft) wide measured across its wingtips. Weight at lift-off is around 2.04 thousand tonnes (4.5 million pounds).

Launches are from Launch Complex 39 of the Kennedy Space Centre located on Merritt Island, Florida. A standard 43-hour countdown (with built-in holes) begins three days before the launch.

At lift-off the Shuttle's three main liquid-fuelled engines receive propellants from the expendable external tank, burning simultaneously with the two external solidpropellant rocket boosters (SRBs), providing a total thrust of around 31 million Newtons (7 million pounds).

When the Shuttle reaches an altitude of about 48km (31 miles) the two SRBs detach code at regular intervals, which provides a useful indication that they are actually on the air. The GARC members are to be congratulated for the excellent service they provide for space enthusiasts. They welcome letters and listener reports are verified with a QSL card.

Occasionally, the amateur radio clubs other than NASA Centres also relay the Shuttle audio on short wave. So, it is worth checking for the Johnson Space Centre in Texas and the Jet Propulsion Laboratory in California on 3.840, 14.280, 21.280, 21.350 or 28.495MHz.

Many of the astronauts have amateur radio licences and during several missions have been heard contacting ground-based amateurs as well as cosmonauts aboard the Russian MIR space station. Such activity is called SAREX (Shuttle Amateur Radio Experiment) and the primary downlink frequency to monitor is 145.550MHz (narrowband f.m.). Sometimes, slow-scan TV and packet radio are also used.

Unfortunately, these v.h.f. amateur space transmission can only be heard in the UK when the

A catalogue of dozens of space publications to purchase is available free of charge from -US Government Printing Office, Washington D.C. 20402, USA.

and parachute into the ocean, to be recovered and refurbished for reuse. Shortly before achieving orbit, the Shuttle's main engines cut off and the external tank is jettisoned to break up over a remote ocean area.

Propagation conditions permitting, the Shuttle voice communications can be monitored throughout the mission, apart from breaks in transmission due to the astronauts sleep schedule or Shuttle-to-ground communications blackout periods, which can last up to 30 minutes, Also, remember that the amateur station WA3NAN is manned by volunteers and so cannot guarantee continuous coverage.

Besides voice announcements, the callsign WA3NAN is sent in Morse 34 Shuttle is in a high inclination orbit of around 57°, whereas most flights have a

nominal orbit inclination of 28.5°.

The AMSAT nets are a good source of information regarding SAREX activity. Listen on Mondays and Wednesdays at 1900 local time on 3.780MHz, Saturday at 1000 local on 14.280MHz and Sundays at 1015 local on 3.780MHz.

If you have an orbital prediction programmed for your computer then it is possible to track the Shuttle using the Keplerian Elements which are transmitted periodically by WA3NAN.

Shuttle Landing

Although not quite as exciting as the launch, the landing of the Space Shuttle can provide much listening enjoyment. It is best to tune-in at least one and a half hours before the landing

Table 1. Space Shuttle Launch Sequence

Event

Time

| T-5:00:00 | Begin Final Countdown |
|--------------|---|
| T-1:50:00 | Astronauts enter orbiter |
| T-0:30:00 | Ground crew retires to fall back area |
| T-0:25:00 | Voice check |
| T-0:20:00 | 10 minute hold (countdown clocks stopped to allow |
| | catch-up on any behind-schedule activities.) |
| T-0:16:00 | Main Propulsion System (MPS) helium pressurisation |
| T-0:09:00 | 10 minute hold (allows one last chance to catch up) |
| T-0:05:00 | Auxiliary Power Units (APUs) start |
| T-0:03:00 | Orbiter main engines gimbals to their launch |
| | positions |
| T-0:2:55 | External Tank Oxygen vents close the liquid oxygen |
| | tank begins pressurising |
| T-0:00:25 | Solid Rocket Booster APUs start |
| T-0:00:03.46 | 1st Space Shuttle Main Engine (SSME) ignites |
| T-0:00:03.34 | 2nd SSME ignites |
| T-0:00:03.22 | 3rd SSME ignites |
| T-0:00:02.64 | Solid Rocket Boosters ignite |
| T-0:00:03 | LIFT OFFI |
| T+0:02:00 | Solid Rocket Boosters burnout |
| T+0:02:07 | SRB Separation |
| T+0:04:20 | Negative return call from Mission Control |
| T+0:06:30 | Shuttle begins a long shallow dive to prepare for |
| | External Tank separation |
| T+0:08:38 | Main engine cut-off (MECO) |
| T+0:08:54 | External Tank Separation |
| T+0:46:34 | Orbit achieved |
| | |

Times are Takeoff ± h:mm:ss (hours:minutes:seconds)

Table 2. Space Shuttle Landing Sequence

| Time | Event |
|-----------|--|
| L-2:00:00 | Astronauts return to their seats for landing preparation |
| L-1:24:00 | APU prestart |
| L-1:17:00 | Go/no-go decision from Mission Control for deorbit, entry and landing |
| L-1:15:00 | Manoeuvre to deorbit burn attitude (so is flying tail first) |
| L-1:00:00 | Deorbit burn (lasts 2 - 3 minutes) |
| L-0:30:00 | Atmospheric Entry begins |
| L-0:25:00 | Communications blackout starts |
| L-0:12:00 | Communications blackout ends |
| L-0:02:00 | Autoland guidance begins |
| L-0:00:00 | TOUCHDOWNI |
| L+0:01:17 | Orbiter stop |
| L+0:27:00 | Astronauts leave the orbiter |

Times are Landing ± h:mm:ss (hours:minutes:seconds)

in order not to miss any of the action. If necessary listen to the news broadcasts of the Voice of America to learn of the scheduled landing time.

It is helpful to have available a chart showing the sequence of events during the landing. **Table 2** lists the main events but it will be useful to make noted whilst monitoring in order to be able to prepare your own more detailed chart for future reference.

For recording the full details of the Shuttle's descent from orbit, it is handy to have a prepared log sheet consisting of seven columns headed respectively - MET; Event; Altitude; Velocity; Range to Runway; Rate of Descent; and lastly, Other Details.

The Shuttle can land at Edwards Airforce Base, California, Kennedy Space Centre (KSC) or White Sands, New Mexico. KSC's landing facility consists of a runway 4.6km (15000 feet) long, 91m (300 feet) wide and 400mm (16 inches) thick at the centre. Runway 15 is oriented north west to south east and Runway 33 is the reverse direction. After the deorbit burn the Shuttle must make an unpowered descent, gliding into a perfect landing first time. The speed at touchdown is between 343 to 364km/h (213 and 226 miles per hour).

As there is a Shuttle flight planned for virtually every month, there is plenty of good listening to look forward to. Check Lawrence Harris 'Info in Orbit' section for the latest flight dates. With NASA's space station *Freedom* project on schedule and assembly in space due to begin in 1995, space monitoring can only become even more exciting in the future.

Useful Addresses

WA3NAN, Goddard Amateur Radio Club, PO Box 86, Greenbelt, Maryland, 20771, USA.

The British Interplanetary Society, 27/29 South Lambeth Road, London SW8 1SZ

Educational Programmes and Services, Kennedy Space Centre, Florida, 32899, USA.

Lyndon B Johnson Space Centre, Houston, Texas, 77058, USA.





Electronics 24 HOUR DELIVERY AVAILABLE

Jim M-75

* 2dB noise factor

Just plug into the BNC socket

of your scanner and connect

the aerial. You'll really bring

* 26MHz - 12GHz

* Duplex Info

* Masses of Data

* 160 A4 pages!

£9.95

Short Wave

International

Frequency Handbook

HOWES.

its selectivity. Requires no

Carriage £2

up the weak signals!

TEL. 0702 206835 FAX. 0702 205 843



of image problems and hear a lot more! Matches all short wave receivers

Short Wave Magazine, March 1994

37

5990100

65441

566638

855492

392000

22583

03

£299

THE AIRBAND SPECIALISTS 0274-732146



This "new" receiver is exactly the same as the AR2000 receiver. Both the AR2000 & HP2000 are manufactured by the same company, the CAMNIS HCS-010 is just another badge on the same radio. Supplied accessories are flexible antenna, 4 x AA nicads, Manis AC charger, 12V DC cigar lead, carry case & strap together with an earpiece, we are also including one of our leather carry cases FREE.

inc VAT & Carriage



If aviation is your interest and you are looking for advice on a new scanner or perhaps an antenna then please feel free to give us call and have a chat. We are more than happy to talk with you about your interests whether they be civil, military or HF. If you would like a catalogue please send a large SAE and we will get one to you by return - Thanks.

VHF/UHF Frequency Lists

Our latest, February 1994 edition of our airband guide should be available by now. If you are not familiar with our guide we include a wealth of information not found in any other airband publication and on top of all that it's always the most accurate and up to date airband guide available.

VHF/UHF Guide: £7.50 inc. p&p

CARLTON WORKS, CARLTON STREET BRADFORD, WEST YORKSHIRE BD7 1DA

RADIO AMATEURS EXAM? PASS FIRST TIME!

Before you enrol check the benefits of RRC'S unique Home Tuition Service

RRC has helped thousands of students to success in their examinations with this unique system of postal tuition, one which guides you, step-by-step, to qualify in the shortest possible time. Only The Rapid Results College offers you all these advantages:

| | 0 |
|--|---|
| ✓ A qualified personal tutor ✓ Study material prepared by specialists | ✓ Free advice before you enrol. ✓ Telephone Helpline |
| | — · · |
| Completely self-contained courses | Free 'How to Study' Guide |
| Handy pocket-size booklets | 🔽 Instalment Plan |
| Personal study programme | Free Postage on course material |
| Regular marked tests | Worldwide Airmail Service |
| Courses regularly updated | Extra tuition free if you don't pass first time |
| ✓ 48 hour despatch | |
| RADIO AMATEURS PROSPE Please send me my prospectus as Mr/Mrs/Miss/Ms | |
| Address | |
| | Destando |
| | _ Postcode |

THE AVIATION HOBBY CENTRE

1st FLOOR, MAIN TERMINAL BUILDING, BIRMINGHAM INTERNATIONAL AIRPORT BIRMINGHAM 226 3QJ Disphone: 021 782 2112 or 021 782 5568 OPEN 7 DAYS A WEEK (including bank holidays)

Why not pay us a visit and watch the aeroplanes at the same time. We have two shops, one on the first floor by Mag-Lev (have a free ride to BR station and back) and one in the Airport's Viewing Gallery (Viewing Gallery open everyday – Admission 50p).

Airband Radios from £9.95 and Scanners from £190.00 plus a variable selection of good secondhand and part exchange models usually available.

We stock radios by Fairmate, Jupiter, Icom, Uniden, Steepletone, Texet etc., Models and Prices to suit you.

Come and see the finest range of books on Aircraft and associated subjects there is, by publishers such as Ian Allan, Airlife, Putnam, PSL, Haynes, MCP and many more. Air Maps, Frequency Charts, Books on ATC, even books on how to fly a Cessna or a Jumbo Jet, we stock 'em all. Books for the Student Pilot and PPL, Checklists, Flight Cases, current Topo Charts always in stock, Nav-Flight Computers and much more. We also stock aviation postcards, posters and badges (callers only). Can't visit? Then send £1 for our mail order catalogue or telephone us on:

021 782 2112 or Fax: 021 782 6423

We accept all major Credit Cards and Cheques with Bankers Card Number (up to £500 for Personal Callers with I.D.)



Buy the s.w.l.s' bible - the 1993 World Radio TV Handbook

Comprehensive country-bycountry listing of long, medium and short wave broadcast and TV stations by frequency and time.

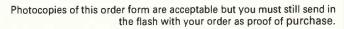
Special features include world satellite broadcasts, receiver test reports, English language broadcasts, broadcasters' addresses and personnel, maps of principal transmitter sites.

1993 ED

Normal price £15.95

Special offer price £9.00

(p&p £1 UK, £1.75 overseas surface)



Short Wave Magazine, March 1994

Garex VHF Airband Preamplifier

Take advantage of our special offer and boost the signals to your v.h.f. airband receiver with the Garex VHF Airband Preamplifier. Designed to give at least 15dB of gain over the frequency range 118 to 136MHz, this small unit is connected between the receiver and antenna. Further improvement in performance may be experienced as the preamplifier is designed to reject out-of-band interference. Because it has been specifically designed to be used with v.h.f. airband receivers, if used with a wide-band scanner it will need to be disconnected when receiving other than v.h.f. airband frequencies. Power can be supplied by either a 9V battery or any other power supply with an output in the range 9 to 15V d.c. at 10 to 15mA. Power is fed to the unit via a 2.1mm coaxial power socket and a suitable lead is provided.

You can buy the Garex VHF Airband Preamplifier for just £25.95 plus £1.00 p&p - saving £2.00 over the normal retail price. Just complete the form below and send it with your remittance to the address shown.

To: Short Wave Magazine (Special Offer March), FREEPOST, Arrowsmith Court, Station Approach, Broadstone, Dorset BH18 8PW.

| Please send meVHF Airband Preamplifi Please send meWorld Radio TV Handbo (£11.75 (Overseas) inc. p&p). | |
|--|------------------|
| Name | |
| Address | |
| | |
| | |
| | Postcode |
| Payment Details | |
| I enclose cheque/PO (Payable to PW P | ublishing Ltd) £ |
| Charge to my Access/Visa card the am | ount of £ |
| Card No | |
| Valid fromto | |
| Signature | |
| | |

MARCH 1994 SWM



World Radio TV Handbook - 1994 Edition

The 48th edition of the radio listener's bible. This encyclopaedic guide has been recognised as the most authoritative and up to date publication on the world's recognised as the most authoritative and up-to-date publication on the world's long, medium and shortwaver radio and television stations for many years. Designed for easy access the book allows the user, with the right radio equipment, to tune into any of the world's radio and TV stations. It is a book for the committed radio professional and enthusiast. Contents include: • Over 80 pages listing the long and medium wave stations throughout the world. • Over 40 pages listing use shortwave stations in frequency order. • Over 40 pages listing use hortwave stations in frequency order.

personnel.
Detailed maps of principal transmitter sites.

Oralled maps of principal transmitter sites.
 Outry by country listings of long, medium and shortwave broadcasters by frequency, time and language.
 Survey of high frequency broadcasting reception conditions for the year.
 Names and addresses in international radio listener clubs, broadcasters and personnel.
 A complete guide to radio programmes for DXers and shortwave enthusiasts.
 Hour by hour guide to broadcasted in English.
 E18.95 p&p £1.95 order code 419 BK.

World Radio TV Handbook Satellite Broadcasting Guide 1994 A new companion volume to the perennial bestseller World Radio TV Handbook – WRTH – the WRTH SATELITE BROADCASTING GUIDE builds on the many years of experience built into WRTH and Bart Kuperus, the Associate editor of WRTH, has a uthored a guide that provides details of all geostationary communications satellites, their operators and their programming worldwide. The book contains detailed coverage maps illustrations, receiver tests, rorgramming surveys, installation guides and names and addresses of satellite broadcasters. It will benefit potential satellite receiver and advertures and addresses of satellite broadcasters. It will benefit potential satellite receiver and advertures and addresses of satellite broadcasters.

equipment buyers, programme providers, cable headend operators, satellite equipment manufacturers and £16.95 p&p £1.75 order code 420 BK

World Radio TV Handbook Equipment Buyers Guide A companion volume to the perennial bestseller World Radio TV Handbook – WRTH – the WRTH EQUIPMENT BUYERS GUIDE builds on the many years of experience built into WRTH and the WRTH authors and editors under the guidance of broadcaster Jonathan Marks, distil their expertise in personal tests on Shortwave receivers, antennas, pricing and performance, specifications of equipment and how to understand them, in-car equipment and used equipment. This is an important new book for radio professionals and enthusiasts and is built around the invaluable information that has appeared annually in WRTH since 1987. Also includes the WRTH Annual Industry Awards. £16.95 p&p £1.75 order code 421 BK

Guide to Utility Stations 1994 – J. Klingenfuss 20,000 frequencies from 9kHz to 30MHz, 4,000 call signs 50 RITY press services on 250 frequencies in alphabetical and chronological order. Schedules of 80 meteo FAX stations on 300 frequencies, and of 150 meteo RITY stations on 450 frequencies. Solo absreviations. NAVTEX, Locode. 2-code. Phonetic alphabet and figure code SINP0/SINPFEM0 code. Emission designations Classes of stations terms and definitions. AMS and MMS regulations and frequency allocations. 100 station addresses in 200 countries AMS MWARA/RDRAR/VOLMET area world maps 540 pages. £30.00 p&p £2.50 order code 412 BK

To order phone our sales line on 0738 30707 or send your cheque or postal order. We accept Access, Visa or American Express

> AXDON BOOKS SWF 32 Atholl Street, Perth PH1 5NP

Write or phone for our FREE 1994 Radio Books Catalogue

SSE HIGH QUALITY ACCESSORIES

FOR SCANNING MONITOR RECEIVERS Jim PSU-101

I. JIM PSU-101 MkIV. A high quality UK manufactured fully regulated 220-240V AC power supply with RADIO BASE HOLDER combined. For use with FAIRMATE HP-100E/200E/2000/1000AB AOR-1000/1500/2000. YUPITERU MVT-5000/7000/7100/125, VT225. REALISTIC PRO-35/38. ICOM-R1. UNIDEN UBC50XL. BC55XLT. UBC70XLT. ALINCO DJ-X1 UBC100XLT (Please state radio type).

New unique features include 2 DC output sockets one for radio and the other for accessories. A bracket for BNC socket for antenna

connection. Separate DC leads included. 9 volt version for Tandy, etc. available. PRICE £29.95. 2. JIM BH-A3. Universal base stand



for handheld scanners-transceivers etc. convenient, safe support of radio. Adjustable front stop. Heavy duty chromed base. Bracket for BNC socket for base antenna connection. **PRICE £10.95**.

*3. JIM BH-A3C. Now fitted as standard with approx. 30cm (12in.) high quality low loss 50 ohm RG58A/CU cable with professional right angle BNC plug and BNC bulkhead socket. Ideal for RX and TX up to 4GHz (no SO239 socket). PRICE £13.95.

4. JIM CH-A4. Car mounting holder for handheld scanners- transceivers with BELT CLIP support. Safe and convenient use of scanner etc. in car, truck, boat etc. PRICE £7.95.

5. JIM BC-4H. Unique FAST Universal 4 hour + 14 hour Ni-cad charger. "auto-switch-off" timer (no more guessing). Ideal Fairmate, AOR, Yupiteru etc. Leads + 4 sizes of AA holders supplied. PRICE £19.50.

6. JIM SM-A1 High quality S meter for scanners CB. PRICE £26.95. Payment by postal order or cheque.

Further information on SSE products, send A4 SAE to.

SOLID STATE ELECTRONICS (UK 6 The Orchard, Bassett Green Village, Southampton SO2 3NA Tel: (0703) 769598

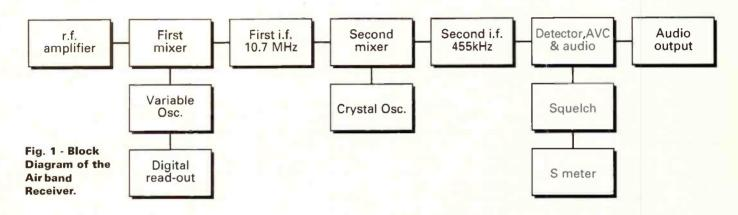
SOUTH ESSEX COMMUNICATIONS I SOLE UK IMPORTERS **New DRESSLER Active Antennas** DRESSLER ACTIVE **ARA 2000 ARA 100 HDX** ANTENNAS 40kHz - 200MHz 50MHz - 2000MHz £299 £299 ARA60 Active Antenna Gain:19dB to 1000 MHz Gain: 9dB to 100 MHz 50kHz-60MHz with 8dB to 150 MHz 18dB to 1400 MHz limited performance up to 100MHz 7dB to 200 MHz 16dB to 2000 MHz £169 3rd Order IP +48 -50dBm typical Noise: 1.5 - 2dB to 1000MHz ARA1500 50MHz-1500MHz 1.8 - 2.5dB to 1500MHz N-type between antenna and Frequency Gain 50-1000 11.5dB 2.5 - 4dB to 2000MHz interface BNC plug to receiver. 100-1500 11.0dB £169 3rd Order IP +40 – 42dBm Length 1250mm. Complete with WIDE-BAND MAST-HEAD 15 metres cable, power supply, typical. Complete with 15 metres PREAMPLIFIERS ALSO cable, power supply, interface AVAILABLE 50MHz - 950MHz interface and mounting brackets. and mounting brackets. from £89. **NEW RANGE OF MASTHEAD PRE-AMPLIFIERS** NOTICE EVV-INTERFACE permits hard switching of Dressler Masthead pre-amps **EVV 700 HDX EVVPA 5200 EVV 2000 HDX** We are in the process of 70cm N-type 120w FM max wide band scanner use 50-2000 MHz 2m N-Type 250w FM max appointing Dealers for our entire (500w with EVV INT) 20dB gain max (350w with EVV-INT) 20dB gain max receive only RSM 2000 - coax DC block **DRESSLER RANGE of products** 15dB gain max which allows 10w of R.I N-type connections 50Ω 10-15v DC commencing from January '94. VOX activated 50Ω, 12.5-15v DC VOX activated 50Ω 12.5-15v DC SOP 2002 – 2-way antenna splitter, 5-2000 MHz Will any bone-fide traders or SPECIALIST RANGE OF LINEARS, PRE-AMPS, R.F. POWER SUPPLIES & GENERATORS BUILT TO ORDER companies who are interested Prompt mail order service, finance facilities available, interest free credit on selected items. please telephone or write to us now for further details Prices correct at time of going to press, E&OE 191 Francis Road, Leyton, London, E10 6NQ **Opening hours:** Telephone: 081-558 0854 081-556 1415 Mon-Fri 9:00am-5:30pm VISA Sat 9:30am-4:30pm Fax: 081-558 1298 Telex: 8953609 lexton G

AIRBAND SPECIAL

This project is not for the beginner and full constructional details are not given. There is, however, nothing in this receiver that should cause problems for those experienced in valve techniques.

Building a Valved Airband Receiver

Many modern scanners do not allow free tuning across the Airband or direct display of the frequency. Ray Loveland G2ARU describes his solution to the problem.



The Problem

Airband listening is one of my many radio interests. As listeners with a similar interest will know, it is often necessary to change channel quickly to follow the progress of a particular flight from one sector to another when the aircraft is given a different frequency to call on. I have two different means of receiving airband transmissions here and on neither of these is it always possible to change channel quickly enough. One is a FRG7700 communication receiver with the FRV7700 converter and the other a realistic PRO2005 scanning receiver. Once the FRG7700-FRV7700 is set up, it is necessary to change waveband on the receiver, peak up the r.f. tuning on the converter and perhaps change band also on the converter. In the case of the PRO2005 it is necessary either to look up the channel number of the required frequency if it has been programmed into the scanner or to enter it if it is not in the memory. All of this takes time and often

transmission from the aircraft on the new frequency has been made before the channel has been tuned in.

The Solution

There appeared to be only one solution to the problem of rapid frequency change and that would be to acquire a variable tuned receiver which would cover the entire airband with one swing of the dial. I therefore decided to build such a receiver and, as I am a dedicated valve enthusiast, it had to be a valved receiver. Some thought was given to the project and it seemed that a double superhet would be essential to improve on the second-channel problems and also to have better selectivity than the portable receivers using only a single 10.7MHz i.f. Also it would have to incorporate digital read-out to be of any real use.

The receiver does not have to be a particularly complicated nor does it need to have an excessive amount of gain. My finished receiver consists of r.f. amplifier, first mixer (variable oscillator), one i.f. amplifier at 10.7MHz, second mixer (crystal oscillator), one i.f. stage at 455kHz, detector and audio stages as shown in the block diagram in **Fig. 1**.

This article is intended to encourage experienced valve minded constructors to have a go at building a similar receiver. I can assure them that the effort is well worth while and that excellent results can be obtained. No originality is claimed for any of the circuits used in the receiver as all are tried and tested circuits used in many published designs. There would be no point in providing a detailed description of my finished receiver as it contains many components which are no longer available. I hope that the following notes will be of some help to any like-minded experienced constructors undertaking a similar project who hopefully would have many suitable parts already of hand.

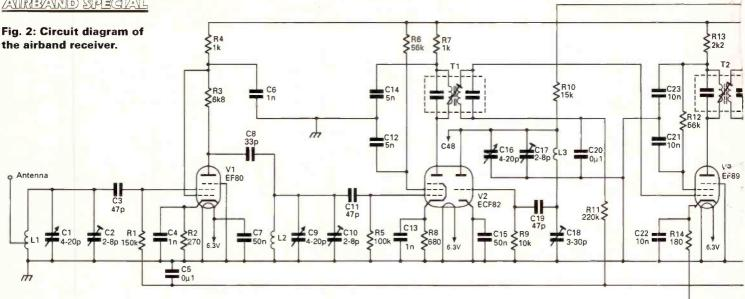
The circuit diagram of one version of my receiver is shown in **Fig. 2** but some variations have been tried and these are discussed in the following paragraphs.

First Mixer and R.F. Amplifier

The first mixer is really the heart of the receiver and warrants particular attention. I have tried two circuits: a pentode mixer with triode oscillator using the ECF82 valve and a double triode with the 12AT7. Both seem familiar in performance as a mixer but the pentode has better gain with consequent reduction in noise level and I favour this arrangement. In each case I used the triode in an ultraaudion circuit. This oscillator works satisfactorily over a wide range of operating conditions and has the advantage of only requiring a single un-tapped coil.

The tuning capacitor needs to have a maximum capacity of around 20pF to cover the required tuning range of 118 to 136MHz but can of course be a bit larger if that is all that is available. The effective capacity can be reduced by using a fixed capacitor in series. It must be appreciated that in the ultra-audion circuit the capacitor from grid to earth (C18) is actually in series with the tuning capacitor and can





be varied to get the required oscillator coverage. It is a good idea to make this capacitor variable to enable the frequency coverage to be adjusted. I used a Philips 3-30pF trimmer and this proved to be ideal but it may require a fixed capacitor across it to get the desired tuning range.

The oscillator can of course be 10.7MHz below or above the signal frequency. Either way presents some problems with second-channel interference. If it is below second-channel interference from f.m. broadcast stations may be heard on various frequencies whilst if the oscillator is above the signal frequency mobile radio and public service transmissions may be received. I have found that interference from any of these can be minimised by some simple circuitry and this is discussed further in the section on alignment. I favour the oscillator being on the lower side of the signal and l have made my receiver accordingly.

A slight amount of external injection from he oscillator to the mixer may be required depending on the layout used. This can take the form of two pieces of stiff wire connected to each grid pin or if more convenient of the fixed plate connections for the mixer and oscillator on the tuning capacitor and then brought into close proximity to make a small capacitive feed.

The r.f. coil for the mixer

two turns of 18 s.w.g. tinned copper with slightly spaced turns and the oscillator coil (L3) four turns of 16 s.w.g. well spaced (for the oscillator on the low side of the signal), both wound on 9.5mm diameter rod. I found it better to make both coils selfsupporting rather than use coil formers with dust cores. Any adjustment to the inductance needed can readily be made by squeezing or opening up the coils. In my receiver I mounted the oscillator coil on two solid pillars about 13mm high on the under side of the chassis. The mixer grid coil is best mounted above the chassis and wired directly to the moving and fixed vane connections on the tuning capacitor. Tuning drift can be a problem in valved receivers. In my receiver the frequency drift was downwards and I was able to effect some improvement by putting a 6.8pF N750 ceramic capacitor in parallel with C18 in the oscillator grid circuit. Each receiver built will have different degrees of drift and a cure of partial cure can be attempted by trying ceramic capacitors of different temperature coefficient and value in this position. The positioning of the capacitor nearer or further away from

grid (L2) needs to be about

any warm spots can help. For the r.f. amplifier I used a single pentode ahead of the mixer: The EF80 is ideal but do doubt the EF91 would also be

suitable. Although the EF80 is not a variable µ valve, a.g.c. is applied and helps to prevent overloading the mixer on very strong signals. The grid coil (L1) needs two or three furns of 18 s.w.g. copper wire wound on 9.5mm rod. Various positions of the antenna tapping can be tried and in my receiver I have this about three quarters of a turn up from the earthy end. A separate antenna coupling winding of one turn can be tried, but l found that the tapped coil gave a better transfer of signal. As in the case of the mixer grid coil, I mounted this directly on the tuning capacitor.

Second Mixer

The ECH81 triode-heptode makes an excellent second mixer. The triode oscillator is crystal controlled with a 10.245MHz crystal in Pierce circuit. The heptode grid is tuned to 10.7MHz and the anode to 455kHz by conventional i.f. transformers. This seems very satisfactory in operation and no other circuits were tried. Suitable crystals are available at reasonable prices from some crystal suppliers and from firms dealing in spares for the Pye radiotelephones.

IF Amplifiers

One stage of i.f. amplification is used at 10.7MHz ahead of the second mixer and a further stage at 455kHz after with normal i.f. transformers. Many 465kHz i.f. transformers will tune to 455kHz but I did find some that would not and a small amount of extra capacity was needed across each winding.

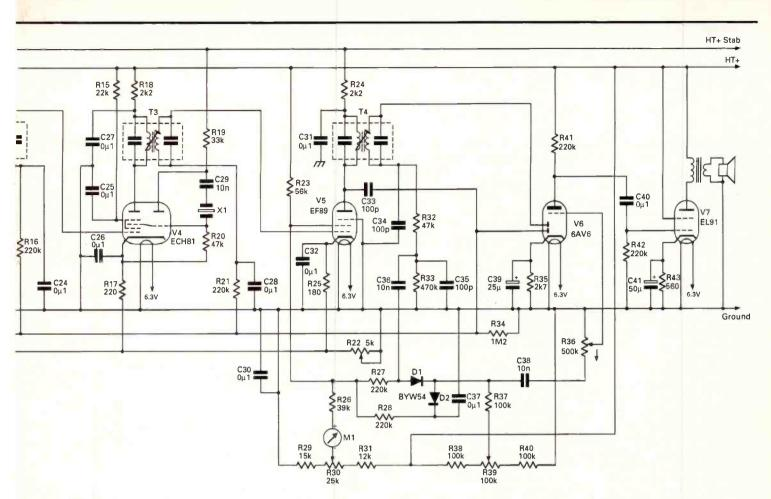
l used the EF89 valve in both stages and this provided more than enough gain. I fitted an i.f. gain control by returning the earthy end of the i.f. and second mixer valves to a $5k\Omega$ variable resistor and this enabled the gain to be controlled nicely.

l did not try to use any lower gain valves in the i.f. stages but this is something that could be considered. The EF92 would probably be suitable.

Detector and Audio Stages

All airband signals are a.m. and only therefore need a simple diode detector. A double triode valve was used, one diode being the detector, the other diode the a.g.c. rectifier and the triode and a.f. amplifier. The circuit is completely conventional and does not call for any particular comment.

A normal pentode was used in the output and can be almost anything that is available. I used one of the small valves - the EL91. A large audio output is not required and a valve of this class helps to keep the heat and h.t. current down.



'S' Meter and Squeich Circuits

I found it useful to have a signal strength meter both for using the receiver and alignment. The meter is in a bridge circuit and gives a good indication even on weak signals. A 0-1mA, or more sensitive, meter can be used with appropriate alteration of the series resistor R26.

A squelch circuit is a very worth while edition. When the receiver is left running on one channel all background noise can be eliminated in the absence of a signal by adjusting the squelch control R39. When a signal is present the squelch circuit is opened and the audio circuit operates normally. Many types of diode D1 and D2 would be suitable. They should be selected to have a good back-to-front ratio with a low forward resistance.

Digital Read-out

A receiver of this kind must have digital read-out if it is to be used seriously. Unfortunately we have to go into the realms of semiconductors and away from our beloved valves for this feature.

It is quite easy to make a suitable unit to provide direct

read-out of the received frequency. The FC177 frequency display module is available from Cirkit and gives a read-out up to 3.999kHz and can be programmed for various offsets to accommodate different i.f. frequencies. In order to use it on airband frequencies, it needs to have the variable oscillator frequency divided by 100. This is easily arranged by means of a SP8629 i.c. with a single transistor amplifier. The transistor can be almost any npn type capable of working at the variable oscillator frequency.

As supplied the FC177 module will give a read-out for 10.7MHz i.f. when the oscillator is below the signal frequency. If the oscillator is above the signal frequency it is necessary to make a further connection as detailed in the data sheet supplied with the unit.

Power Supply

The power unit needs to supply h.t. at around 200V and 6.3V for the valve heaters in the usual way from a conventional mains transformer. An h.t.+ line of 180 to 200V is quite adequate and helps to keep the heat down. If the mains transformer and rectifier used, produce substantially more than 200V it is worth putting a resistor in the h.t. line.

In addition stabilised supplies for the two oscillators and a 5V stabilised supply for the digital read-out unit are required. The supply for the oscillators is best provided a voltage stabiliser such as the VR105 or one of the smaller equivalents. In the interests of oscillator stability the h.t. voltage should be as low as possible and I used 70 volts in my receiver, but this may need to be increased in some cases. The 6.3V heater supply line is rectified in my receiver by a single diode feeding a 7805 voltage regulator to provide the 5V supply for the digital read-out unit.

Construction

My first version of the receiver was made on a rather large chassis with the r.f. section, i.f. amplifier and audio section built as separate units so that the various circuits could be tried and satisfactory units developed. A second receiver was then built incorporating the proven circuits.

I favour the use of doublesided printed circuit board as a chassis for valve constructional work at v.h.f. and I used this method in the r.f. and i.f. stages. Earth connections are readily made and the board provides very good screening.

All r.f. leads must be kept as short as possible and run so that the input and output leads for each stage are well separated and screened from one another as far as possible. As mentioned before, the r.f. mixer and mixer grid coils are best mounted directly on to the tuning capacitor. If this capacitor is the type which has connecting tags on both sides the coils can be mounted on opposite sides and thus ensuring good screening. A small screen cut from thin printed circuit board fitted across the r.f. amplifier valve holder to screen the grid from the anode connections is worth doing in the interests of stability.

I need hardly stress that the variable oscillator stage must be solidly built. In my receiver I built the r.f. mixer stages into a small metal box and incorporated this into the main chassis. The inside of the bottom of the box being lined with a piece of circuit board so the recommended method of construction could be followed.

A good slow motion drive is essential for the tuning capacitor. I used a gear box



type salvaged from a RAF R1132 receiver and fitted a large heavy knob to give a flywheel effect. Very useful when changing channel quickly. With digital read-out no conventional tuning dial is of course required.

If the r.f. and mixer stages are built as a separate unit as suggested, the first 10.7MHz i.f. transformer must be mounted on this unit or on the i.f. amplifier strip. In either case the lead from the mixer anode of first i.f. grid will be longer than normal and this can lead to instability. To overcome this I fitted a flying lead for the long connection inside the i.f. transformer and brought it out through the base. The miniature coaxial cable RF174A/U is ideal for this purpose. The use of the cable increases the capacity across the winding and the fixed capacitor may have to be reduced slightly to obtain resonance. The cable mentioned has a capacity of about 33pF per metre.

I find that the Philips Beehive trimmers are ideal for r.f. circuits. They can be fitted very securely fitted by soldering the stem to the printed circuit board.

The FC177 Digital read-out unit has connections which match the holes in 0.1 in Veroboard. I used the PC8 plug available from Cirkit (bending the pins carefully at right angles) to mount the FC177 unit to a small piece of Veroboard about 50 x 32mm on which the divider and transistor amplifier were built. This makes a very compact unit which can be fitted directly on the front panel.

Alignment

After completing the receiver and making sure that everything is apparently in order with voltages correct, alignment of the tuned circuits can be started.

The 455kHz i.f. stages must be aligned first as near to this frequency as possible otherwise the digital read-out will not be correct. As mentioned previously, most 465kHz i.f. transformers will

tune to 455kHz but | did come across some that would not. It is essential to ensure that the windings are actually resonating by noting that resonance occurs at two settings of each dust core (always set the core at the outer position). If only one peak is found the winding is almost certainly not resonating as all this is happening is that maximum inductance is being reached before resonance. If this condition exists a small amount of extra capacitance across the winding is needed.

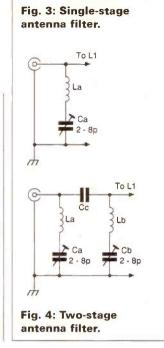
When the 455kHz stage is aligned, proceed to the 10.7MHz i.f. stages and complete the alignment at this frequency. The receiver should now sound alive.

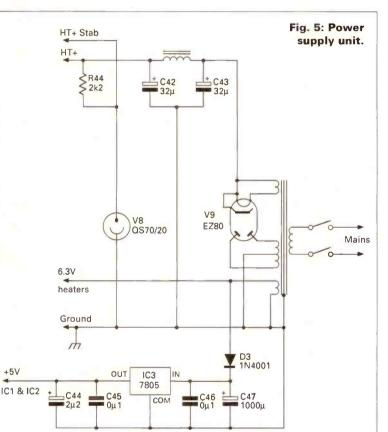
Next set the tuning range of the variable oscillator to give a upper frequency of just over 136MHz and a lower one of just below 118MHz as indicated by the digital read-out. The upper frequency should first be set by adjusting the trimmer across the oscillator tuning capacitor C17 and then the lower frequency with the trimmer from the bottom end of the oscillator coil to earth C18. It will be necessary to check both these settings a number of times as both trimmers have some effect at each end but several checks each way should enable the correct

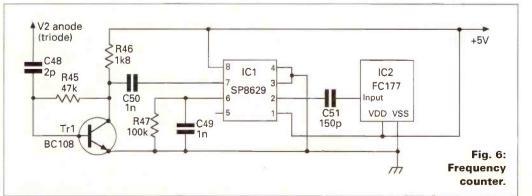
coverage to be obtained. If this is not possible the oscillator coil L3 will have to be adjusted by compressing or opening up the turns as appropriate. This is an operation which should not be rushed and many checks at both ends of the tuning range will be needed to obtain the required coverage.

All that remains now is for the mixer grid and r.f. stages to be aligned. First try the trimmers to peak up the h.f. end and adjust the coils by bending if needed.

If any particularly bad second channel breakthrough occurs I have found that it can







Short Wave Magazine, March 1994



Letters, Letters; we get Letters

About the HF-225. Letters from users all over the world and they tell you more than I can ever say:-

From "I am currently using the HF-225 receiver along with JRC NRD-535Ds Japan and enjoy using HF-225 very much. The AM synchronous detector of the HF-225 is excellent and it is much better than NRD-535D's. A mouse type of key pad is also convenient to operate ."

From "I have been a DX-listener since 1975 and a ham radio operator since 1988. In army service I used English made Racal and US made Collins. But I must say that my Lowe HF-225 is better than any Racal or Collins. It is better than any Japanese ones! It is so practical, simple to use, it is sensitive and selective, have a high dynamic range and so on. 'A lot of jewellerys in a small box' as we say in my country."

From "I have now been a happy owner of an HF-225 for 8 months. Your proud statement 'performance and still easy operation' is indeed true. Everything is Swee obvious and the keypad is a strike of genius. The audio is really good enough to motivate the suggested extra loudspeaker."


From "As a happy owner of a Lowe 225 I would like to tell you how satisfied I am with the receiver. Since 1928 I have been interested in SW listening and over the time gone, owned quite a lot of different receivers, i.e. Eddystone, Hammarlund, Collins, Yaesu, many of them very complicated to operate and needed a very good aerial. And here comes the Lowe 225 – a small, very sensitive and easy to operate on all bands. It really operates without problem in crowded bands. with strong signals. And it combines complete control of a necessarily complex piece of equipment with easy operation for the user. The Lowe 225 is a 'Must' and a great 'Hit' for every keen SW listener."

In 30 years in this business I have never known products which have generated such enthusiastic mail from users as our own *HF receivers*. *Demand constantly* outstrips our ability to supply, but I hope we will soon put that right, so contact your own favourite short wave dealer and ask about the Lowe receivers, or simply write to me here at Cromford for details of your nearest dealer. John Wilson

P.S. The "WireMatch" aerial is already generating enthusiastic reports, even though the depth of Winter is not the best time to be outside to erect aerials. If your dealer hasn't yet received details, tell him to contact me for full information, or send a couple of first class stamps for "Leaflet No.3" which explains the "WireMatch".

Send 4 first class stamps to cover postage and we will send your FREE copy of "The Listener's Guide", our ever-popular aid to LF, MF and HF listening. Ask for my leaflets (No1) "ATU or Preselector", (No2) "What makes a Lowe receiver so good", and the new Happy Listening John Wilson (No3) "WireMatch Aerial" leaflet and we will include them in the pack.

Lowe Production Limited Unit 23, Cromford Mill, Cromford, Derbyshire DE4 3RQ Tel: 0629 826287 Fax: 0629 826263



Front View: Controls left to right – RF gain, AF gain, Squelch, S Meter zero. The large vents on either side of the frequency read-out assist with the air circulation and help to keep the receiver cool. At the left the DIN socket is for a tape recorder connection.


be entirely or very

substantially eliminated by putting a series tuned circuit from the antenna connection to earth in the r.f. stage. If breakthrough occurs at only one frequency a single stage circuit as shown in Fig. 3 can be used. When breakthrough is present on two or more frequencies a two stage circuit is shown in Fig. 4 will be needed. These circuits need to be tuned very carefully as they have a very sharp peak. In the case of the two stage circuit adjust one trimmer to the lowest breakthrough frequency and the other to the highest. This should then cover all frequencies in between. The v.h.f. f.m. transmitters at

Rowridge put in a very strong signal here and this two stage circuit virtually eliminates all the spurious signals from them. The effect on the desired frequency range of 118 to 136MHz is negligible.


Conclusion

The development and construction of several versions of my receiver have proved to be a very interesting and absorbing project. Excellent results can be obtained and I can thoroughly recommend the construction of an Airband receiver to any valve enthusiast looking for a new interest.



Top Internal View: Shows RF-Mixer-Oscillator unit built in a separate box with the twin antenna filter mounted near back edge. The divide by 100 module can be seen attached to the back of the frequency display unit. The relay at the right was added after the article was written and is for the control of the tape recorder.

Underside View: Again this shows the RF-Mixer–Oscillator unit in a separate box with holes for access to the trimmers.



You will need

| Resistors | | |
|--|---|---|
| Carbon Film 0.25V 180Ω | 2 | R14, 25 |
| 220Ω | 1 | R17 |
| 270Ω | 1 | R2 |
| 680Ω 1kΩ | 1 2 | R8 R4, 7 |
| 2.2kΩ | 4 | R13, 18, 24, 44 |
| 2.7kΩ | 1 | R35 |
| 6.8kΩ | 1 | R3 |
| 10kΩ 22kΩ | 1 | R9 R15 |
| 33kΩ | - i - | R19 |
| 39kΩ | 1 | R26 |
| 47kΩ 56kΩ | 3 | R20, 32, 45 |
| 100kΩ | 4 | R6, 12, 23 R5, 37, 38, 40 |
| 150kΩ | 1 | R1 |
| 220kΩ | 7 | R11, 16, 21, 27, 28, 41, 42 |
| 470kΩ 1.2MΩ | 1 | R33 R34 |
| | | |
| 0.5W | | |
| 560Ω 15kΩ | 1 | R43 R10 |
| 10832 | | N IO |
| 1W | | |
| 12kΩ | 1 | R31 |
| 15kΩ | 1 | R29 |
| Potentiometers | | |
| 5kΩ(lin) preset | 1 | R22 |
| 25kΩ (<i>lin</i>) preset | 1 | R30 R39 |
| 100kΩ (<i>lin</i>) 500kΩ (<i>log</i>) | 1 | R36 (with d.p.d.t. switch) |
| | | |
| Capacitors | | |
| Plate Ceramic 2pF | 1 | C48 |
| 33pF | 1 | C8 |
| 47pF | 3 | C3, 11, 19 |
| 100pF | 3 | C33, 34, 35 |
| Polyester | | |
| 150pF | 1 | C51 |
| 1nF | 4 | C4, 13, 49, 50 |
| 5nF 10nF | 2 | |
| 50nF | 6 2 | C21, 22, 23, 29, 36, 38 C7, 15 |
| 0.1µF | 15 | C5, 6, 20, 24, 25, 26, 27, 28, 30, 31, 32, 37, |
| | | 40, 45, 46 |
| Electrolytic | | |
| 1µF (25V) | 1 | C47 |
| 2µ2F (10V) | 1 | C44 |
| 25µF (25V) | 1 | C39 |
| 32+32µF (450V) 50µF (25V) | 1 | C42, 43 C41 |
| | | |
| Variable | | C1 A 10 |
| 4-20pF 3-gang 2-8pF | 1 | C1, 9, 16 C2, 10, 17 |
| 3-30pF | 1 | C18 |
| | | |
| Semiconductors | | |
| | | |
| Diodes BYW54 | 2 | D1. 2 |
| Diodes BYW54 1N4001 | 2 1 | D1, 2 D3 |
| BYW54 1N4001 | | |
| BYW54 1N4001 Transistors | 1 | D3 |
| BYW54 1N4001 | | |
| BYW54 1N4001 <i>Transistors</i> BC108 <i>Integrated Circuits</i> | 1 | D3 Q1 (see text) |
| BYW54 1N4001 <i>Transistors</i> BC108 <i>Integrated Circuits</i> 7805 | 1 1 1 | D3 Q1 (see text) IC3 |
| BYW54 1N4001 Transistors BC108 Integrated Circuits 7805 FC177 | 1 | D3 Q1 (see text) IC3 IC2 |
| BYW54 1N4001 <i>Transistors</i> BC108 <i>Integrated Circuits</i> 7805 FC177 SP8629 | 1 1 1 1 | D3 Q1 (see text) IC3 |
| BYW54 1N4001 <i>Transistors</i> BC108 <i>Integrated Circuits</i> 7805 FC177 SP8629 Valves | 1 1 1 1 1 | D3 Q1 (see text) IC3 IC2 IC1 |
| BYW54 1N4001 <i>Transistors</i> BC108 <i>Integrated Circuits</i> 7805 FC177 SP8629 Valves 6AV6 | 1 1 1 1 1 1 | D3 Q1 (see text) IC3 IC2 IC1 V6 |
| BYW54 1N4001 <i>Transistors</i> BC108 <i>Integrated Circuits</i> 7805 FC177 SP8629 Valves | 1 1 1 1 1 | D3 Q1 (see text) IC3 IC2 IC1 |
| BYW54 1N4001 Transistors BC108 Integrated Circuits 7805 FC177 SP8629 Valves 6AV6 ECF82 ECH81 EF80 | 1 1 1 1 1 1 1 1 1 | D3 Q1 (see text) IC3 IC2 IC1 V6 V2 V4 V1 |
| BYW54 1N4001 Transistors BC108 Integrated Circuits 7805 FC177 SP8629 Valves 6AV6 ECF82 ECF82 ECF81 EF80 EF89 | 1 1 1 1 1 1 1 1 1 2 | D3 Q1 (see text) IC3 IC2 IC1 V6 V2 V4 V1 V3, 5 |
| BYW54 1N4001 Transistors BC108 Integrated Circuits 7805 FC177 SP8629 Valves 6AV6 ECF82 ECH81 EF80 | 1 1 1 1 1 1 1 1 1 | D3 Q1 (see text) IC3 IC2 IC1 V6 V2 V4 V1 V3, 5 V7 |
| BYW54 1N4001 Transistors BC108 Integrated Circuits 7805 FC177 SP8629 Valves 6AV6 ECF82 ECH81 EF80 EF89 EL91 | 1 1 1 1 1 1 1 1 1 2 1 | D3 Q1 (see text) IC3 IC2 IC1 V6 V2 V4 V1 V3, 5 |
| BYW54 1N4001 Transistors BC108 Integrated Circuits 7805 FC177 SP8629 Valves 6AV6 ECF82 ECH81 EF80 EF89 EL91 EZ80 QS70/20 | 1 1 1 1 1 1 1 1 2 1 1 1 | D3 Q1 (see text) IC3 IC2 IC1 V6 V2 V4 V1 V3, 5 V7 V9 |
| BYW54 1N4001 Transistors BC108 Integrated Circuits 7805 FC177 SP8629 Valves 6AV6 ECF82 ECH81 EF80 EF89 EL91 EZ80 | 1 1 1 1 1 1 1 1 2 1 1 1 | D3 Q1 (see text) IC3 IC2 IC1 V6 V2 V4 V1 V3, 5 V7 V9 |
| BYW54 1N4001 Transistors BC108 Integrated Circuits 7805 FC177 SP8629 Valves 6AV6 ECF82 ECH81 EF80 EF89 EL91 EZ80 QS70/20 Wound Component Coils | 1 1 1 1 1 1 1 1 1 1 1 1 1 1 1 1 1 1 1 | D3 Q1 (see text) IC3 IC2 IC1 V6 V2 V4 V1 V3, 5 V7 V9 |
| BYW54 1N4001 Transistors BC108 Integrated Circuits 7805 FC177 SP8629 Valves 6AV6 ECF82 ECH81 EF80 EL91 EZ80 QS70/20 Wound Compone Coils T1, T2 | 1 1 1 1 1 1 1 1 1 1 1 1 1 1 1 1 1 1 1 | D3 Q1 (see text) IC3 IC2 IC1 V6 V2 V4 V1 V3, 5 V7 V9 V8 2, 3 (See text) rMHz i.f. transformer |
| BYW54 1N4001 Transistors BC108 Integrated Circuits 7805 FC177 SP8629 Valves 6AV6 ECF82 ECH81 EF80 EF89 EL91 EZ80 QS70/20 Wound Component Coils T1, T2 T3, T4 | 1 1 1 1 1 1 1 1 1 1 1 1 1 1 1 1 1 1 1 | D3 Q1 (see text) IC3 IC2 IC1 V6 V2 V4 V1 V3, 5 V7 V9 V8 2, 3 (See text) 7MHz i.f. transformer kHz i.f. transformer |
| BYW54 1N4001 Transistors BC108 Integrated Circuits 7805 FC177 SP8629 Valves 6AV6 ECF82 ECH81 EF80 EF89 EL91 EZ80 QS70/20 Wound Component Coils T1, T2 T3, T4 | 1 1 1 1 1 1 1 1 1 1 1 1 1 1 1 1 1 1 1 | D3 Q1 (see text) IC3 IC2 IC1 V6 V2 V4 V1 V3, 5 V7 V3, 5 V7 V9 V8 2, 3 (See text) rMHz i.f. transformer |


Miscellaneous

| Meter | |
|-------------|--|
| Crystal | |
| Loudspeaker | |

0-1mA 10.245MHz



WINTER 1993/94 CATALOGUE



The new enlarged Catalogue is out now!

- > New direct phone lines for prompt service
- ▶ 16 more pages
- £££'s worth of discount vouchers
- ▶ 100's new products
- > 240 pages, 26 sections, over 4000 products
- New section of entertainment and accessories including disco equipment, audio mixers, car amplifiers, crossovers, speakers and boosters
- > Complete range of Velleman kits now stocked
- > The latest scanning receivers and accessories
- New Ni-cad batteries and chargers
- > New range of telephone equipment and accessories
- Published December 1993
- Available from most large newsagents or direct from Cirkit







When the **AR3030** was first placed onto the drawing board about 15 months ago, the R&D team at AOR had the dream of producing a high quality DDS (Direct Digital Synthesizer) receiver with excellent filtering characteristics offered by the legendary *Collins mechanical filters. This dream has now come true, a feat rarely achieved by any manufacturer whether large or small. As a shortwave listener you too can enjoy the experience of this very special marriage of high technology and classical styling.

Most receivers employ ceramic filters, such filters offer good performance and reasonable cost. However the "best" kind of filter is the mechanical resonator filter, pioneered and still manufactured by the ***Collins** Division of Rockwell International. In contrast to ceramic filters, ***Collins** mechanical I.F. filters are more expensive and rarely used in any but the very top of the range and professional equipment.

Our aim here at AOR has been to produce a general coverage receiver using the ***Collins** 6kHz AM mechanical filter fitted as standard yet at an affordable price for most shortwave listeners around the World. We believe that only the very best receiver design deserves the ***Collins** mechanical filter, and feel our R&D team have succeeded with this goal. It is very easy to appreciate the true effectiveness of the ***Collins** AM mechanical filter on todays' crowded medium and shortwave bands especially in Europe after dark.

We also believe DDS is the best method available today to produce the cleanest signals, absolutely essential for high performance receive capability especially on crowded bands containing many strong signals. There are two other filters fitted as standard, these being 2.4kHz for SSB/FAX/CW and narrow AM/S.AM & 15kHz for NFM. Additional filter options include a *Collins 7 resonator mechanical 500Hz filter for narrow CW operation and a *Collins 8 resonator mechanical 2.5kHz filter for even better selectivity on SSB.

Our "Collins inside" logo and use of name has been fully approved by Collins Rockwell and we are proud of that fact. Our pride will be lifted even higher should other manufacturers be brave enough to follow our example in the near future.

The AR3030 boasts a wide frequency coverage from 30kHz to 30MHz and all mode reception 'as standard': AM, S.AM (synchronous), NFM, USB, LSB, CW & FAX with a minimum tuning step of 5Hz. Frequency stability and alignment is excellent featuring a temperature compensated crystal oscillator (TCXO) fitted as standard.

The AR3030 has a number of unique facilities to offer. In particular the BFO (Beat Frequency Oscillator) is switchable on USB/LSB/CW and FAX modes. During 'normal' operation the AR3030 uses **true carrier re-insertion** techniques for SSB reception, this ensures ease of use and good audio quality. However should adjacent interference be encountered, the BFO may be switched On so that the main rotary tuning control can be used to tune away from interference and the BFO used to recover readable audio thus provide a simple but effective manual form of passband tuning.

Operation is from a nominal 13.8V DC input or from internally fitted dry batteries for short duration use to provide greatest flexibility while operating from a fixed or portable location. Two optional internally fitted VHF converters are also planned.

> AR3030 all mode receiver with ***Collins** AM mechanical filter and TCXO, includes mains power supply

£699.00 inc UAT.

UK carriage free if ordered directly from AOR UK



With the **AR3000A** (base-mobile receiver) your listening horizons are truly extended providing receive coverage from 100 kHz all the way up to 2036 MHz without any gaps in the range. The AR3000A offers the widest coverage on the market today with a high level of performance and versatility from long wave through shortwave, VHF and onward to the upper limits of UHF and SHF. Not only will the AR3000A cover this extremely wide range it will allow listening on any mode: NFM, WFM, AM, USB, LSB and CW. The AR3000A also features an RS232C port for computer control. **£949.00 inc VAT. (UK Carriage free)**

AORSC is a powerful DOS program for the IBM PC (and 100% compatible) computer, which allows you to control an AOR scanning receiver using a serial port (RS-232 interface) of the computer. **£75.00 plus £2.00 P&P**.

SEARCHLIGHT for *WINDOWS* should be available by the time this advert is published. There are many new facilities... send for the descriptive leaflet. Excellent on-screen help and around 50 pages of documentation. **Price 'expected' to be £99.00 plus £3.00 P&P**

ACEPAC3A is also available for the AR3000/A receivers. Features are similar to AORSC but ACEPAC3A has a more versatile spectrum graph type display. £139.00 plus £2.00 P&P

AOR (UK) Ltd.

Adam Bede High Tech Centre, Derby Road, Wirksworth, Derbys. DE4 4BG. Tel: 0629 - 825926 Fax: 0629 - 825927 AOR (UK) Ltd is a subsidiary of AOR Ltd Japan. All Trade Marks acknowledged. E&OE.

Please phone or send a large S.A.E. (36p) for full details. Fast mail order available for direct orders.



* Collins is a trade name of Rockwell International

0

By Ron Ham

Faraday, Greyfriars, Storrington, West Sussex RH20 4HE

y January column began with a reference to a letter I had from David Edwardson in Wallsend. David wondered if solar activity has any influence over the earth's weather. From my personal observations, for 16 years, with a solar radio telescope and comparing the results with other factors, I strongly believe it does.

Furthermore on this point, the Daily Mirror carried an interesting article (pages 4 & 5) on January 7 about the prevailing floods and snow under the heading 'Blame The Sun', by Don Mackay. It's always good to read another report on this subject and the piece includes an illustration of the sun and the earth, the path of the solar wind and the associated magnetic fields. Anyone wanting to add this article to their archives are still likely to get a copy of that day's paper from the Mirror's back-issues department.

Just before my deadline date for copy, I learnt from Ron Livesey (Edinburgh) that multiple solar flares were reported on January 1 and that the magnetometers were active on the 2nd and 3rd. This is another piece of solid evidence that severe weather conditions followed a solar disturbance.

Many readers are interested in the sun and its variety of effects on the earth's complex atmosphere. One, for example, is Peter Barber (Coventry) who compares the number of sunspots he logs with any long-distance signals that he receives in Band I (45-70MHz). Peter projects the sun's image on to a screen via a 4.0in Newtonian reflecting telescope.

Solar Reports

Boutine observations in November by Ron Livesey (Edinburgh or Glasgow), using a 2.5in refractor telescope and a 4.0in projection screen, located one active area on the sun's disc on days 4, 9, 10, 14, 17, 19-22, 24, 26 & 30.

Patrick Moore kindly sent two sunspot drawings, Figs. 1 & 2, that were taken from his projection screen while he was in Florida Fig. 1 at 1830 on December 1 and from his home in Selsey, Fig. 2, at 0920 on the 26th

Auroral

Our interest in auroral activity is two-fold, first, because it is caused by a happening on the sun's surface and secondly, that the aurora itself, when it manifests in the earth's polar atmosphere, distorts terrestrial radio signals between about 20 and 200MHz. In fact, the random ionisation of the aurora becomes a temporary reflector that has a strange effect on the tone of the signals reflected from it. While the display lasts and it's changing all the time, transmissions in Morse code sound like a 'rasp' and single side band broadcasts take on a 'ghost-like' voice. Should you hear either of these symptoms do compare the dates with the auroral events reported in this column. The auroral co-ordinator for the

British Astronomical Association, Ron Livesey, would also be pleased to hear from you at Flat 1/2, East Parkside, Edinburgh EH16 5XJ.

auroral 'glow' during the overnight period of November 12/13. 13/14, 14/15, 16/17, 17/18, 18/19 & 19/20, 'arc or band' on 14/15 and 15/16, 'rayed arc or band' on 18/19, 'ray bundles' on 4/5 and 14/15 and 'active forms or light' on 9/10 and 18/19. from observers in North America, Canada and Scotland. It's worth remembering that the German propagation beacon, DKOWCY, on 10.144MHz periodically gives out warnings of aurora and, when it does, don't forget to listen to the tone of the beacon signals in the 28MHz band, 'burbling' signals mixed with the UK stations in Band II and look for distorted pictures in Bands I and III.

Fig. 1: Sunspot drawings

2:21

projected in Florida.

Ron

received

reports of

Magnetic

The various magnetometers used by John Fletcher (Tuffley), Tony Hopwood (Upton On Severn), Karl Lewis (Saltash), Ron Livesey, David Pettitt (Carlisle) and Tom Rackham

Fig. 3: 28MHz beacon chart.

November December 26 27 28 29 30 1 2 3 4 5 6 7 8 9 10 11 12 13 14 15 16 17 18 19 20 21 22 23 24 25 Веасоп CTOAPO DFOAAB Х X X X X DFOTHD DKOTEN XXXX XX XX X XXXX Х х X X DLOIGI XXXXX X EA3JA HG5GEW Х X X х Х XXX XXX IK1PCB IY4M XXX X X X X XX XX х Х X X х **KAINSV** Х KD4EC KF4MS X XX LA5TEN X х х Х NX20 X OKOEG XXX OH2TEN PI7BQC XX X ХХ Х X X SK5TEN SV3AQR X X Х X X Х X Х Х X X X Х X Х S55ZRS X VK6RWA х X Х Х VK8VF WA4SLT X X X WB4WOR X WC8F X X W3VD XXXX х YO2X ZS1J ZS1LA X X X X X X X X ZS6PW X X x x x X X X X Х XX XX XX X X XXXXX XX X X XX 5B4CY x Х Х

Short Wave Magazine, March 1994

3-6, 18, 25 & 26. As usual my thanks to Gordon Foote (Bristol), Henry Hatfield (Sevenoaks), Ian McDermid

(Comrie), Ted Owen (Maldon), Ern Warwick (Plymouth) and Ford White (Portland) for their 28MHz beacon logs from which we learn a great deal about ionospheric conditions during the period. These logs enabled me to prepare the monthly chart, Fig. 3, of the signals heard from November 26 to December 25. Ern added the American beacons WA4SLT, on 28.249MHz and WB4WOR, on 28.291 MHz, to the list this time. It's most likely that activity associated with the sunspot groups in Fig. 1 was responsible for the increased number of 'DX' beacons copied on that day.

Tropospheric

Although the bad weather almost certainly prevented any tropospheric DX in Band II during December, details of the atmospheric pressure for the period November 26 to December 25 can be seen, along with other associated reports, in my 'Television' column elsewhere in this issue.

(Goostrey), between them recorded strong disturbances to the earth's magnetic field on November

Propagation Beacons

Fig. 2: Sunspot drawings projected in Selsey.

r 4.

GUIDE TO UTILITY STATIONS 1994

12th edition • 534 pages • £ 30 or DM 70

5000 new coastal and fixed station frequencies!

Our bestseller covers the complete frequency range between 0 and 30 MHz. We control the radio spectrum continuously by means of sophisticated operating methods and regular overseas monitoring missions (1993 for months in Alaska, Canada, Djibuti, Malaysia, Mauritus, Réunion and Singapore). The conflicts on the Balkan and in Africa and Asia are perfectly covered. We are the only non-governmental radio monitoring service applying latest technology such as the revolutionary new WAVECOM W4100 teleprinter systems decoder.

The frequency list now includes more than 20,000 entries. A new index covers 2,000 stations in country order with all frequencies for rapid access. Up-to-date schedules of weatherfax stations (the new one of Bracknell!) and teletype press agencies are listed both alphabetically and chronologically. Abbreviations, addresses, call signs, codes, definitions, explanations, frequency band plans, international regulations, modulation types, NAVTEX schedules, 0 and Z codes, station classes, telex codes, etc. - this reference book lists everything. Thus, it is the ideal addition to the World Radio TV Handbook for the "special" stations on SWI

The World Radio TV Handbook for the special stations on SWI Further publications available are *Guide to Facsimile Stations, Air and Meteo Code Manual* (13th editions) and *RTTY Code Manual* (12th edition). We have published our international radio books for 24 years. They are in daily use with equipment manufacturers, monitoring services, radio amateurs, SW listeners and telecom administrations worldwide. Please ask for our free catalogue, including recommendations from all over the world. For recent book reviews see e.g. the *Decode* sections in *SW Magazine* 6, 7, 9 and 10/93, and RSGB's *RadCom* 6/93. All manuals are published in the handy 17 × 24 cm format, and of course in English.

Do you want to get the *total information* immediately? For the special price of £ 110 / DM 270 (you save £ 23 / DM 55) you will receive all our manuals and supplements (altogether more than 1800 pages!) plus our new *Cassette Tape Recording of Modulation Types*.

Our prices include airmail postage within Europe and surface mail elsewhere. Payment can be by £ or DM cheque, cash, International Money Order, or postgiro (account Stuttgart 2093 75-709). We accept American Express, Eurocard, Mastercard and Visa credit cards. Dealer inquiries welcome - discount rates on request. Please fax or mail your order to S

> Klingenfuss Publications Hagenloher Str. 14 D-72070 Tuebingen Germany

Fax 01049 7071 600849 . Phone 01049 7071 62830

SERVICE MANUALS

We have what is probably the largest range of Service Information available anywhere.

From the Earliest Valve Wireless to the Latest Video Recorders. Colour Televisions, Test Gear, Audio, Computers, Amateur Radio in fact practically anything.

Originals or Photostats as available.

Also available. Our FREE catalogue detailing Hundreds of Technical Books and Repair Guides available.

Send 2 x 1st class stamps for your copy TODAY.

Mauritron Technical Services (SWM), 47A High Street, Chinnor, Oxfordshire, OX9 4DJ. Tel:- 0844-351694. Fax:- 0844-352554.

VISA


JV FAX – HAMCOMM – PC HF FAX Demodulator for these popular programmes – connect to

audio output and plug the 25 way connector into your PC UK/Eire Price £16.99 inc VAT and P&P – Export £19.99. 25 way to 9 way Adaptor UK/Eire £3.00 inc. Export £5.00. CLUB AND GROUP DISCOUNT AVAILABLE (5+)

COMING SHORTLY

 JV FAX AM/FM Microprocessor controlled Demodulator with multiple shifts, tuning indicator and lots more!
 TS440/R5000 family interface with free QB45 software.
 To Clear – Siemens RBG1000 10 Bar Red LED (Like R.S. 588-027) 10 for £6.50 inc or 100 for £55.00 inc.

Pervisell Ltd, 8 Temple End, High Wycombe, Bucks. HP13 5DR. Tel (0494) 443033 Fax (0494) 448236



Next year's London Amateur Radio & Computer Show is presented by Radiosport Ltd, in conjunction with the Radio Society of Great Britain and the Southgate Amateur Radio Club.

Stand space enquiries: 0923 893929

Radio Society of Great Britain, (SWM) Lambda House, Cranborne Road, Potters Bar, Herts EN6 3JE

Satellite

Roger Bunney,

33 Cherville Street, Romsey, Hants S051 8FB

hristmas traditionally across the Clarke Belt brings seasons greetings from many news feed originators, BBC, Reuters, the EBU and others. France often goes one better with a series of Santa + reindeer team, the sleigh moving across the screen in jumps to coincide with second count downs to news item inserts.

I missed the French Telecom offering this year but the NOS Holland produced a scrolling set of four pages with basic festive artwork and a staff roll call of greetings! A few examples are shown.

Christmas being a religious festival, of course, provided many appropriate hookups, Bethlehem, the Vatican and for me I enjoyed the informality of the 47th Infantry Battalion now serving in a UN role near Beirut, Lebanon at their live Christmas Day service 1130UTC. With help from the RTE, the Future TV OB unit of Beirut and Armstrong Satellite Facilities (Ireland) we saw shots of the camp, local countryside, the complete service and the soldiers relaxing after the broadcast. Particular emphasis was placed on showing the 'boys' for the benefit of the families back home. The Eutelsat II F1 (13°E) link was for me one of the pleasures of the 25th.

The holiday period is for many an excuse for excess alcoholic consumption and transponder observations at midnight December 31 suggested that most of Europe was involved in an outside somewhere broadcast simply getting drunk! Whilst Europe was celebrating 'out with the old and in with the new', Yugoslavia certainly was not celebrating. A live outside broadcast feed via the Intelsat 603 34 Sarajevo uplink was carried that night for the French M6 network. The peaceful classical music offering contrasted dramatically with the informal revelry across Europe, an odd offering perhaps with the death and destruction experienced outside of those very studio walls - the band fiddled whilst the rest of Yugoslavia burned! Interesting too the irregular mains supply producing video field ripple, another indication of the condition of Sarajevo - news reports suggested that most of the local population would not have seen the broadcast due to local mains supply outage.

The January 10 live outside broadcasts from the Chichester, West Sussex area were detailing all the flooding suffered in that area for some weeks. Sky News appeared in force with their SNG 'UKI-34 SKY-CHICHESTER' truck and ENG uplinked onto Eutelsat I F1 25°E bird with news on the hour every hour. Shots of water everywhere, reporter with vox pops and local VTR inserts - until lunchtime when the pre-booked SIS Wolverhampton race-course feed (for the bookies service) wanted to come up with their afternoons sport. Telephonic negotiations followed and over the lunchtime so an alternation between Sky News floods and OB6 with Wolverhampton nags took place.

Some days earlier (4th) the 'ITN SNG-1 UK-17' took to the road into Suffolk following the revelations of the 'back to basics' controversy and the Tim Yeo activities. A late night press 'confrontation' betwixt Tim and the media as they pressed him on the steps of local Conservative HO for a statement. The ITN truck left a camera wideshot on the uplink showing the press crush as they pressed home for any uttered word little if anything worthwhile was forthcoming. This particular feed on Eutelsat II F3 (16°E 12.512GHz hor).

Readers Fred Hartley (Middx) and John Locker (Wirral) report a new signal from Intelsat 506 at 50°W, checkout 10.969GHz - an inclined orbiting bird producing variable signal levels over an hour or two and carrying mostly NBC programming/news.

Several enthusiasts have bought new Discus 'Elipse' receivers, a hitech many feature receiver of a few years ago now being sold on the surplus market for around £100 each. Keith Marriott in Notts has equipped with an Elipse, 1.6m dish and Echosphere triple band 1dB LNB, results are truly noise excellent.

In the warmer climes of Thailand, Alan Smith complains that the C Band Star TV service is downlinking programmes such as MTV, BBC WSTV and using audio on left and right channels, true stereo is not transmitted. He feels that Star are saving stereo for their 'improved top quality' Pay-per-View service via AsiaSat-2 launching later this year?

South of the Border into South Williams Africa and Brian (Gardenview) the SABC have now taken feeds of CNNI, BBC WSTV and Sky News away from BOP TV and radiate the programmes terrestrially during SABC downtime. NICAM stereo is about to start and the planned MMDS (Microwave distribution) has been dropped!

A couple of readers asked what 'IFB' was, they had seen reporters rehearsing news feed inserts fumbling with earpieces and muttering 'the IFB's not working', etc. John L advises that IFB is 'interruptable foldback' and is the TV station/studio output audio being sent as a cueing feed into the earpiece. We used to call this a reverse clean feed and usually carries the station output LESS the contributing distant reporter (to avoid howl-rounds if the IFB is Right: A 'Happy Christmas' test card seen by John Locker (Wirral) on Hispasat 30°W!





Right: Close down of the Portuguese TV service on Eutelsat II F2 at 10°E.

Right: 'Merry Christmas' from the BBC **International Control** Room - a stabilised sound in sync signal on Eutelsat II F4 at 7°E.



Right: January sales time from British Telecom as seen on many BT leased downlinks.

connected into a loudspeaker for use with a quest interview).

II F1 at 13°E.

Finally Sri Lankan DXer Bandula Gunasekera advises the Gorizont bird at 103°E is now transmitting a new programme lain Sat. Television, a new Indian private station at 3.875GHz 0700-1730 local going 24 hours this spring. The Ekran Malayalam u.h.f. TV channel is now transmitting up to 3 hours daily at 754MHz. The Russian Orbita 1 programme continues at u.h.f. 714MHz. so advises Bindu Padaki from Bangalore who views the Ekran signals using a 14-element cross Yagi antenna system.

Satellite News

Intelsat moves in the sky. Soon to launch 702 will move in at 1°W, displacing the incumbent 512 that in turn moves West to 21°W. And 502 now at 21°W will be shunted further down the road to a parking slot at 40°W. Clarke Belt slot changes in the coming years will show a general re-orientation of operational positions. The existing 63°E will move slightly to 62°E, and other new positions will be 64, 157, 330, 338 and 340°E.

Late January saw the launch of Eutelsat's latest series II bird, the F5 will slot at 36°E in March '94 and provide coverage from Europe to beyond the Caspian and parts of the Arabian Gulf.

Meanwhile on the 'Rock'. Gibraltarians are awaiting details of dish planning legislation, restrictions similar to the UK are likely to be imposed shortly.

British Rail signal boxes may soon be sprouting satellite dishes! Several boxes in South Wales have already been used experimentally as a means of linking surveillance cameras back to a central security HQ in Nottingham. Information and data of train times, delays, etc., is back-linked to the local station for display on VDUs. At this time a tender has been released to equip 70 BR stations.



of the EBU West bound feed out of Moscow via Eutelsat II F4 7°E from John Locker.

Left: Explanations and excuses seen on the Intelsat 601 'Atlantic Express' feed at 27°W, another John Locker special.

FIM DE EMISSÃO

lerry

Amateur Bands Roumd-u D

C itting down to write a piece S on the first working day of the New Year always means staring at a shortfall in the letters! On the other hand, it's also time to acknowledge and thank you for all the cards.

How nice to hear again from Gerald Bramwell in Swinton. Gerald would dearly love to get involved with Packet, but alas, the method involves in essence a radio station sending a signal saying "I'm switched on and ready to receive, my call is xxxx is there anything for me?". This is followed by the other station saying "Yes I have some for you personally and some general". The machines then go to work to exchange the data. The reason is simply to ensure that at all times a packet station is on air it is actually in the communication and endeavouring to exchange packets. Without that limitation, the bands today would be pure bedlam. Perhaps the answer is to pass either the Novice or the 'bia' RAE?

Turning to Gerald's lists we find him all-c.w. on Top Band, while on 3.5MHz he copied 'phone signals from East Coast W and VEs, EA8/DL3DZZ, 9M8DB, 9K2MU, WB5KBZ/VP9, JAs, 4X1EL, ZC4KS, 5B4YX, 5T5JC, UN7EG, TI5RLI, plus phone, c.w. and RTTY. 7MHz wasn't quite so popular, but again all modes were taken from Europe, plus all continents save Oceania. The list on 14MHz shows all modes from Europe, plus phone from all continents and RTTY from Ws, VEs, UH8AAB, 9K2IC and VQ9WL. Interestingly enough, the favoured time for both 14 and 21MHz is around lunchtime and afternoons, indicating the VK and ZLs for example were short-path. Perhaps the plum on 21MHz was TL8TM/6W4 on RTTY plus all parts of the American continents with 18MHz contributing east coast W/VEs, YBOALF and N6AR. 24MHz offered the very occasional W on sideband, one on c.w., and as for 28MHz - zilch!

Harry Richards (Barton-onback Humber) reads the numbers.....back in April '92 | said "in general forget Europeans". Harry takes me to task for this, but one of the difficulties I am under is that the Editor (bless his little cotton socks; I've got to keep on the right side of him!!) gives me a known amount of space, and he likes to have a picture or something to break the page up as well. Obviously European calls justify a mention if there is something of interest involved.

In Harry's collection this time comes the question of 9A2RA in Croatia and then 9A4CD, which as amateur prefixes aren't in Harry's

Call Book. 9A does appear in the 1994 UK Callbook countries listings, BUT notice that the 9A series in the ITU column, is stated to be for San Marino! Normally if you hear a call that isn't in the Callbook as such, it can be identified with fair certainty from the ITU column. Just what will be the situation when the dust finally settles in the parts of what was YU-land is anyone's guess. As for W20NV, he has always been one of the bigger signals from Stateside. The various Ukrainian stations may well have changed prefixes too between Harry's letter and you getting to read this piece.

At this point in writing the column, I received a bit of news that will change the amateur bands for ever. Lloyd Colvin W6KG, passed away on 14 December 1993, after a massive stroke at the American Hospital in Istanbul; Lloyd was 78. Lloyd and Iris Colvin W6QL as chief operators of the Yasme Foundation, put their signal out from over 100 countries around the world, most of them 'rare ones'. My first column appeared in 1966, and Lloyd and Iris had been stirring up the bands from faraway places for years even then. My sorrow and sympathy to Iris and her family.

Every so often, a catalogue lands in the Box Number from Axdon Books, 32 Atholl Street, Perth PH1 5NP. The telephone number is (0738) 30707 at the moment, but will change to 630707 in April. The use of my Box number identifies the sender as a regular reader, and the catalogue contains - apart from the sort of thing that the SWM Book Service carry anyway - quite a range of publications of peripheral interest; I can recommend you getting hold of a catalogue.

New CIS Prefixes

New prefix blocks from January 1 seem to be European Russia (old UA1-3-4-6) now RAA-RIZ, UAA-UIZ; Ukraine (old UB, UT, UY) now EMA-EOZ, URZ-UZZ; Byelorussia (old UC) now EUA-EWZ; Azerbaijan (old UD) now 4JA-4JZ, 4KA-4KZ; Armenia (old UG) now EKA-EKZ; Turkmenistan (old UH) to be EZA-EZZ; Uzbekistan (old UI) now UJA-UMZ; Tadzhikistan (ex-UJ) to EYA-EYZ), Kazakhstan (old UL) UNA-UQZ; Kirgiz (old UM) EXA-EXZ; and Moldavia (old UO) to be ERA-ERZ. I've not heard them all as yet, but at least this gives a guide to the possibilities.

Often in these offerings one hears of someone who has a dipole, say, firing east-west and doing a good job; but not much is being heard from north-south. Two factors here. One is the sheer lack of activity in Africa and the Poles

Paul Essery GW3KFE, PO Box 4, Newtown, Powys SY16 1ZZ

as compared with Europe or USA. The second is the directivity of the antenna; it just doesn't respond strongly to stuff coming from northsouth.

If you have an antenna tuner, one thing you can try is to unplug the dipole from the receiver, then make up some means of 'strapping' the outer and inner of the feeder. Now, connect an earth to the appropriate terminal of the tuner, and the 'strap' to the antenna terminal; receiver of course by coaxial cable to the appropriate point on the tuner. Now tune up and log the mid-band settings for each band. If you are lucky enough to possess a decent noise bridge that can give a near-total null, set it for 50Ω , connected to the receiver side of the tuner, and the receiver to the bridge detector terminals to obtain the settings. Your dipole can be turned into your vertical in seconds; In effect you have given yourself a second antenna!

Just one point though: no practical antenna is in free space, so, of course, the local terrain, buildings and so forth affect the response. If you are next door to and on the North side of a big gasometer, about the only African signal you could hear will have gone right round the world to reach you from the north. That would need some good conditions!

Slim!

He seems to be everywhere! The VK0MC claiming to be оп Macquarie Island is very definitely dud. There won't be an amateur op there at least till the latter end of '94. VR8B is Ducie Island Slim; of course another phoney - he couldn't be on Ducie Island and anyway the prefix is wrong! VK9NS reports he had the dubious pleasure of 'working himself' when he heard a station claiming to be 'VK9NS on Norfolk Island'; Jim and Kirsti then had a 'few words of prayer' with the gent who disappeared but has doubtless borrowed someone else's call. '905CW' was another Slim: claiming to be PY2CWW. In answer to a letter, Nagib wrote to GW3CDP and pointed out that he had no gear and hadn't been on the air for 23 years; and the Brazilian Embassy in Tehran wrote to say they knew of no Nagib Thame at their Embassy.

Expeditions

The latest news of the Pratas Island expedition is that it was to be on the air between 0300-0730Z on January 5, signing BV0ARL/BV9P. There were to be

four BV operators plus OH2BH. If they are going to do it in four-hour stints, it'll be a while before the demand diminishes. But if Martti has a foot in the door, he might just force it a bit more open.

As for the Peter 1 Island effort, it is understood that the group leave UK on January 17, and it is hoped to give you the final details before this goes down.

Contests

Don't forget the CQ WW WPX Sideband contest over the weekend March 26-27; this one always scares up some new prefixes and rare countries. Another one that you might look at is the ARRL International DX Contest; the phone weekend is March 5-6.

Leighton Smart in Trelewis notes the GW Christmas Top Band QSO Party that started around 1930 and carried on to 0130. Still with Top Band, Leighton has been working on his Top Band antenna by getting it up in the air on one hand, and improving the 'underside' of the system. This has involved adding to the buried radials quarter-wave а counterpoise, and adding all the fencing around the property. As to what it has achieved, Leighton reckons he is hearing stations far better now.

It brings out a good point; just how can an s.w.l. evaluate an antenna? Usually, on any given band, there will be some signals that can be regarded as steady markers. Personally, I tend to go for various 'locals' several miles away, and for DX the VK ZL and ZS signals serve well. Log them all, carefully noting the signal strength and all control settings.

On the DX signals stick to a given (UTC) time each day for several days. Change the antenna, retune the antenna tuner, and ditto repeato. Personally, I have two tuners: one for the reference and one for the antenna under test. Each is set to give me unity s.w.r. on its own antenna. Now, I can flip the switch from antenna to antenna instantly, thus removing the effects of changing conditions. In addition, one has to allow for 'conditions' - so I always make notes of what the DKOWCY beacon on 10MHz says about conditions that day. If you can't read Morse, then listen carefully to the GB2RS news on Sundays.

Finito!

That's the lot for this time. Letters, as always, to Box 4 Newtown SY16 1ZZ, to arrive by the beginning of the month.

S.R.P. TRADING



MOMENTUM COMMUNICATIONS



MCL 1100 DATA DECODER

The MCL 1100 Easyreader Data Decoder will automatically make sense of some of the strange noises that you can hear on your H.F. Radio Receiver enabling you to make FULL use your equipment. The MCL-1100 processes data of transmissions without the need of a separate computer and displays a full screen of text on your video monitor.

Why make-do with one or two lines of information as offered by other manufacturers. And it's designed and manufactured in the U.K.

STANDARD FEATURES:

- SMARTLOCK system for easy tuning.
- Full screen of readable text with on-screen tuning indication. Automatic decoding of RTTY, CW, FEC (NAVTEX) and ARQ.
- Auto or manual selection of transmission speeds.
- Extremely rapid lock onto signal. 0
- Connection for a parallel type printer.
- Made in the U.K.

EASYREADER STILL ONLY £255.00 inc. VAT + Postage

Authorised Dealers Martin Lynch Lowe Electronics ARC

6 & 7 Clarkson Place, Dudley Road, Lye, West Midlands DY9 8EL



1ATEUR RADIO DATA TRANSMISSION ICS was the first company into amateur radio data transmission in the UK and we are now UK main

distributors for AEA, manufacturers of the world's finest range of multimode data controllers. Additional AEA and ICS products are also available. Free colour brochure on any product upon request.

Data Communication

| DSP-2232 | Dual Channel Multi-Mode DSP Modem | £899.95 |
|-----------|--------------------------------------|---------|
| DSP-1232 | Single Channel Multi-Mode DSP Modern | £725.00 |
| PK-900 | Multi-Mode Terminal Unit | £499.95 |
| PK-232MBX | Multi-Mode Terminal Unit | £385.00 |
| PK-88 | HF/VHF Packet Radio TNC | £159.95 |
| PCB-88 | PK-88 on a Plug in Card for IBM-PC | £169.95 |

Weather Satellite Receive Systems for IBM-PC

| Met-2a | Complete Meteosat Receive System | £999.95 |
|-------------|----------------------------------|---------|
| NOAA-2a | 6 Channel NOAA Satellite option | £599.95 |
| NOAA System | Complete NOAA Only System | £869.90 |

Antennas and Accessories

| SWR-121 | Graphic Antenna Performance analyser | £369.95 |
|-----------------|--|---------|
| IsoLoop 10 - 30 | 10 -30MHz Loop Antenna | £339.95 |
| IT-1 | Automatic Antenna Tuner for ISO Loop 10 - 30 | £269.95 |
| HR-1 | 2 Metre Handheld Antenna | £17.95 |
| HR-4 | 70 cm Handheld Antenna | £17.95 |
| Isopole 144 | 2 metre Base Station Vertical Antenna | £59.95 |
| Isopole 440 | 70 cm Base Station Vertical Antenna | £89.95 |

All prices include VAT at 17.5%. Post, Packing extra.

Software Products for IBM-PC

| ICS-FAX III | Facsimile/Navtex/RTTY/FEC/CW Software. Interface | £139.95 |
|------------------|--|---------|
| ICS-SYNOP III | SYNOP Data Plotting Software with Radio Interface | £149.95 |
| ICS-SYNOP III/PK | SYNOP Data Plotting Software for AEA Multimode TNCs | £99.95 |
| AEA-FAX | Wefax Software for PK-900 | £69.95 |
| Macratt/FAX | AEA Multimode TNC Driver Program for Apple Macintosh | £69.95 |
| PAK-WIN | AEA Multimode TNC Windows Driver Program for IBM-PC | £89.95 |
| PC-Pakratt II | AEA Multimode TNC DOS Driver Program for IBM-PC | £39.95 |
| PC-Pakratt 88 | AEA PK-88 DOS Driver Program for IBM-PC | £32.95 |

Morse Keyer

| MM-3 | Advanced Morse Keyer/Trainer | £189.95 |
|------|------------------------------|---------|
|------|------------------------------|---------|

| Books | | |
|-------|--|--|

Weatherlink for IBM-PC

7866 Weatherlink for Macintos

Davis Weather Stations

7415 Weather Wizard II-S 7425 Weather Wizard III 7440 Weather Monitor II

7400 Perception II

7862

VISA

£149.95 £149.95

£189.95 £369.95

£169.95

£169.95

B001 A Guide to Radlo Facsimile Stations £19.95 R004 Technical Manual for PK-232 £25.00 8008 Using Radio Weather FacsImile £9.95

STOP PRESS! ALL AEA Multimode Controllers now incorporate Gateway and many other new features. Upgrade E-PROMs for existing users, £39<u>.95</u>

12 months warranty. Visitors by appointment. ICS Electronics Ltd. Unit V, Rudford Industrial Estate, Ford Arundel, West Sussex BN18 0BD

Telephone: 0903 731101 Facsimile: 0903 731105



DXIV Round-up

Ron Ham, Faraday, Greyfriars, Storrington, West Sussex RH20 4HE

A lthough very little Sporadic-E and the predominantly wet weather made December a poor month for the reception of long distance (DX) television signals, on all bands, we still have some interesting items to discuss. Including the weather and the storage of photos on a CD-ROM.

Band I

Peter Barber (Coventry) made a special study of Band I throughout 1993. He used an ex-United States Navy Hallicrafters 'S27' communications receiver with a cathode ray oscilloscope monitoring its output and two multi-band TV receivers. Equipped like this he could hear and see as many television signals as possible.

As expected, he found a lot of Sporadic-E activity between mid-April and the end of August with many hours of openings in June and July. Peter kindly sent me a chart, Fig. 1, showing the results of his estimated 3000 hours of observations. Peter's dedicated effort has shown that there was a fair amount of 'out of season' Sporadic-E in January and February, a bit less in October and November and quiet in December. This work of yours is important Peter, because, it places facts about Band I openings on record and is a practical guide for our new readers and a useful log comparison for our 'seasoned' DXers.

With help for the newcomers in mind, **Bob Brooks** (Great Sutton) often sends photographs from his Band I archives. This time he sent one of the Commonwealth Of Independent States (CIS) Logos NTA, **Fig. 2** and a news item with Boris Yeltsin, **Fig. 3**, which he most likely received on Chs. R1 (49.75MHz) and/or R2 (59.25MHz) while the band was open in that direction.

During one of those rare December openings, on the 21st, **Simon Hamer** (New Radnor) logged pictures from Spain's TVE-1 on Ch. E2 (48.25MHz).

Meteors

On December 13, Simon Hamer, tuned through Band I while the Geminids meteor shower was in progress and, around 2245, he received bursts of unidentified pictures, via meteor trail reflection, on Chs. E2, E3 (55.25MHz) and R1.

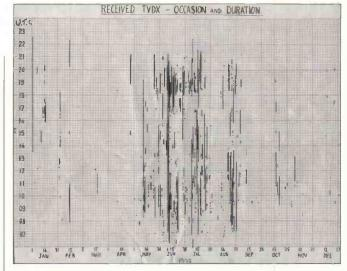


Fig. 1: 1993 Band I study by Peter Barber.


Fig. 4: NTA logo via Eutelsat II.





Fig. 2: CIS DXTV.

Fig. 5: Satellite TV from Dubai.



Short Wave Magazine, March 1994



Fig. 3: CIS DXTV.

Fig. 6: Satellite TV from Finland?



Satellite TV

At 1700 on 25 December 1991, **Peter de Jong** received the NTA logo, **Fig.** 4, via Eutelsat II and says that it translates as 'TV Information Agency'.

Over the recent Christmas holiday, John Scott (Glasgow) received satellite TV pictures from stations in Dubai, Fig. 5, Finland?, Fig. 6 and Portugal (Lisbon), Fig. 7. However, on January 1, Simon Hamer saw the river Arun 'in full flow on one of the many German satellite channels. I'm not surprised Simon. Sussex rivers have been making the national news because the heavy rain in December, Fig. 8, caused them to flood and many roads to close. Around 1600 on December 30, I drove home from Chichester through the flood waters of the Arun and the Lavant and, as I write this on January 12, it is raining and a gale is blowing. The BBC and IBA local radio stations have kept us updated on the situation and I have just heard that the Lavant is again on 'Red Alert'. Up to 1700 today my weather log shows 4.81in of rain and when this is added to the December total, Fig. 8, it's no surprise that the southcoast waters are currently in flood.

Weather

During December I recorded 8.97in of rain, compared to 3.28in for the

DXTV Round-up




Fig. 7: Satellite TV from Portugal.

Fig. 10: SSTV from the UK.



Fig. 11: SSTV from Italy.

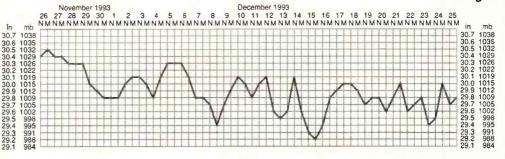


Fig. 12: SSTV from Spain.



Fig. 13: SSTV from Finland.





same period in 1992. There were falls of over 0.60in on days 8, 12, 20 and 28 and heavy falls of 1.25in on the 19th and 1.95in on the 30th. This brings the year's total to 47.18in, Fig. 8, some 11.69in more than the total for 1992.

At 1920 on the 24th there was a large lunar halo in the atmosphere which, as we have seen before, is a sure sign of bad weather to follow. There were snow flurries on the 25th, mixtures of rain and wind on the 28th (0.65in) and 29th (0.53in) and the violent storms on the 30th. The relative humidity topped 80% on about 8 days, early morning frosts were reported on days 14, 26 and 27, rain fell on 19 days and there were strong winds on many others. I produced the bar-chart, Fig. 8, using the 'Chart' program in the Lotus Works software packed with my Packard Bell computer.

CD-ROM

While on the subject of computers, I recently fitted a CD-ROM drive into the spare 5.25in bay on the 'Bell's' systems unit. From the range available I decided on the Panasonic 562B 'drive only' that was supplied with two leads and the necessary software on a 3.5in floppy disc. One lead coupled the drive's audio output to the sound unit and the other, a multi-way 'flat' cable, connected to the interface on the sound card.

As my particular 'Bell' did not have its own sound system I purchased an Orchid 'Sound Producer Pro' that comprised the complex sound card, two matching speakers, the 'set-up' software on a 3.5in disc, a small microphone and a well produced handbook. The microphone is for adding voice comments to files and, a program called 'Monolog' will read an ASCII file to you with good clear diction. In addition to other sound

features, the Orchid card has an

onboard interface for the Panasonic and other makes of drive unit. Both the drive and the card were relatively easy to fit. The four screws for the former were packed with the 'Bell' and the latter plugged into one of the computer's expansion slots. I have included this short review because I know that many of our readers have an interest in computers.

Also, our TVDXers may

like to know more about the photographic reproduction capability of a CD-ROM drive that is 'Kodak PhotoCD Compatible', Briefly, the Kodak software is supplied on a compact disc and includes 24 sample photographs that can be loaded into 'Windows' on command and then sized and shaped in a variety of ways. Because of the rapidly changing computer market and technology, you must make your own enquiries about a drive and sound system to suit your machine and pocket. Do shop around. because there is a wide range of good products to choose from.

A photographic dealer told me that a blank ROM disk holds up to 100 photos and costs about £5. This is then sent with your film to the 'developers' who return it with your pictures on it ready to run on your computer, along with the usual negatives and prints. I have not tried this yet, but it seems that the disk accompanies each film that you want processed in this way until it is full. A Kodak stockist can advise about the cost of this specialised work. More on this subject later folks when I have had time to 'play'. hi! Meanwhile, do let me know of any experiences that you have had in this field so that I can pass it on to readers in a later issue.

Tropospheric

Despite the poor December weather, which was no good for tropospheric 'DX', **Tim Bucknall** (Congleton) found reasonable conditions on the 8th and 10th when he logged colour pictures, on the u.h.f. band, from stations in Germany and Ireland. From the UK, he received signals from the BBC/IBA transmitters at Emley Moor, Over Biddulph, Saddleworth, Sutton Coldfield and Winter Hill. Simon Hamer found Band III open on the 26th when he logged pictures from Norway (NRK) on Ch. E8 (196.25MHz).

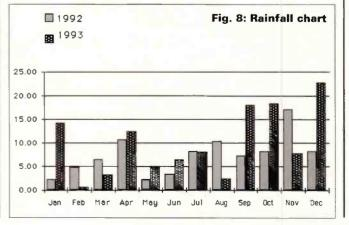
Fig. 9

The daily variations in atmospheric pressure for the period seen in **Fig. 9** were taken at noon and midnight from the Short & Mason Barograph installed at my home in Sussex.

SSTV

During December, John Scott noted that colour slow-scan television pictures were being transmitted by a 'G' station net on most days around 7.043MHz. He told me that the 14MHz band was also busy at times and, although pulses were audible from stations in America the signals were not strong enough for him to build up a complete picture. However, he did copy a calling caption from the UK, Fig. 10, an ident from Italy, Fig. 11, the seasons greetings from Spain, Fig. 12 and a sign-off from Finland, Fig. 13.

John kindly sent me a video tape showing those, as he received them, in colour. He also added a selection of slow scan captions that he had copied earlier in 1993 from stations in Finland, France, Germany, Luxembourg, Sweden, Switzerland and the UK. Very often the transmitted captions include well-known Disney characters and photographs of the home, equipment and the operator. John uses a terminal program for his PC called SSTV COM that in turn controls his Robot 1200c via the RS232 port. "I have all my slow-scan pictures saved on audio tape," said John, because to store via the computer uses a lot of memory even for one picture. I found that, the TBK' logo that I scribed on my computer for an earlier column took about 500K.





AB118 AIR-BAND ACTIVE ANTENNA

HOWES

Optimised for the VHF air-band, 118 to 137MHz. Excellent long range reception with omnidirectional coverage using an end-fed half-wave antenna element with low noise pre-amplifier, band-pass filter and switchable 10dB attenuator. Fits standard 1.5 inch plastic water pipe for easy weather-proof installation, or use it "naked" in the loft. Should transform your air-band reception if you are still using a general purpose antennal

Assembled PCB modules: £25.90 AB118 Kit: £18.80



DUAL BANDWIDTH AF FILTER: £29.80

Reduce noise and inteference! • Sharp SSB/Speech filter with faster roll-off than IF crystal filters! • 300Hz bandwidth CW filter • Printed and punched front panel • All aluminium case · Simply connects between radio and external 'speaker or 'phones · Suits all general coverage receivers and transceivers . Excellent receiver upgrade!

ASL5 Filter Kit (£15.90) + HA50R Hardware (£13.90) = £29.80

PLEASE ADD £1.50 P&P for kits or £4.00 P&P if ordering hardware.

HOWES KITS contain good quality printed circuit boards with screen printed parts locations, full, clear instructions and all board mounted components. Sales, and technical advice are available by phone during office hours. Please send a good size SAE for our **new** (and bigger) free catalogue and specific product data sheets. We have lots more kits in the range! Delivery is normally within seven days.

73 from Dave G4KQH, Technical Manager.



5 20 0 0 D

Brian Oddy G3FEX, Three Corners, Merryfield Way, Storrington, West Sussex RH20 4NS

uring October, November and December the propagation conditions at night often proved to be favourable for l.w. maritime radiobeacon DXing. Quite extensive logs were compiled by some listeners and there are many interesting entries in the chart.

The sky wave signals from some quite distant beacons reached the UK after dark. The Canary Island beacons at La Isleta (LT) on 291.1 and Punta Lantailla (NA) on 291.9 were heard for the first time by several DXers. Two on the coast of N Africa were also heard: Caxine, Algeria (CX) on 287.0 and Table d'Oukacha, Morocco (AK) on 305.7kHz. Also logged were Mahon, Balearic Is (MH) on 292.0; Punta Spadillo, Sicily (PT) 302.5 and Punta della Penna, Italy (TL) 314.5.

Some sky wave signals arrived from a northerly direction. The ident (AB) of the Faeroes beacon at Akraberg was heard on 381, Several listeners picked up the signals from beacons around the coastline of Iceland. Even more distant, the Prins Christians Sund beacon (OZN) in Greenland on 372 was logged by Steve Cann in Southampton! Up in Iceland Geoff Crowley (Hafnarfjördhur) heard for the first time a beacon from outside that country - it was the Rhinns of Islay beacon (RN) on 293. He says, "this is a confusing callsign for me as just along the band at 291.9 is RN from Reykjanes!".

Quite a few of the beacons around the coast of Norway, Sweden and Denmark were mentioned in the reports. Some along the Baltic coast were also logged. Both Chris Edwards (Inverurie) and Peter Polson (St Andrews) heard the ident (WW) on 312.5. Chris is convinced it was from the Ventspils beacon in Latvia, because it was operating in sequence with others on that frequency, namely Akmenrags, Latvia (AK), Baltijsk, Latvia (BK),

Mys Taran, Latvia (BT), Klaipeda Rear, Lithuania (KA) and Leipaja, Latvia (LB). In the December chart Ventspils was shown as being on 309.0, but John Wells (East Grinstead) subsequently pointed out that an aeronautical marker beacon (WW) in Belgium operates on that frequency.

By using a directional loop ahead of his Lowe HF-225 receiver in Edinburgh, Kenneth Buck has established that the beacon signal (WW) on 309 comes from a direction roughly at right angles to that expected for beacons in the Baltic region. Owing to interference from nearby TV receivers* he has been unable to hear (WW) on 312.5. but he was able to identify three Latvian beacons on that frequency (BT. BK & LB) and their signals did come from the expected direction.

(*312.5kHz is exactly the 20th harmonic of the TV line timebase frequency of 15.625kHz).

Although I have no official information to confirm that WW is part of the Baltic group on 312.5, this does seem likely. Several DXers logged WW on 309, but to avoid further confusion I have not included their entries in the chart.

Some interesting logs were also compiled during daylight. Both George Millmore (Wootton, IoW) and John Stevens (Largs) found that the ground waves from some beacons were weaker than they had received during the summer and autumn.

The listeners who send along regular reports for this series have been joined this time by John Eaton (Woking), Gerry Haynes (Bushey Heath); Albert Moore (Douglas, IoM), Ned Stevens (Accrington), Ern Warwick (Plymouth) and Peter Westwood (Farnham). Perhaps their logs will encourage others to try searching the band and then send along a report for the next article that will be published in the June SWM.

| Freq. (kHz) | Call Sign | Station Name | Location | DXer |
|----------------|--------------|------------------------|------------------|--|
| 284.5 | LZ | Lizard Lt | S Cornwall | A*,B*,C,D*,E*,G,J,M,P,R,X,Z,1 |
| 284.5 | MA | Cabo Machichaco | N Spain | B*,E*,G*,I,J*,S*,T*,X*,1*,3* |
| 285.0 | NO | Cabo de la Nao Lt | S Spain | E*,G*,J*,1* |
| 285.0 | NP | Nieupoort W Pier | Belgium | E*,G*,J,Q,U*,1,3 |
| 286.0 | TR | Tuskar Rock Lt | Eire | A*,C,D*,E,G,I,J,K,N,O*,P,Q,S*,T*,X,Y,1,3 |
| 286.5 | AL | Almagrundet Lt | Sweden | E*,I*,S*,3* |
| 286.5 | BY | Baily Lt | Eire | E,J*,N,W*,X |
| 286.5 | FE | Cap Frehel Lt | France | G*,J*,M,X* |
| 286.5 | FT | Cap Ferret Lt | W France | D*,E*,G,I,J,S*,1,3 |
| 286.5 | NK | Inchkeith Lt | F of Forth | C,I,T* |
| 287.0 | CX | Ras Caxine | Algeria | D* |
| 287.3 | BR | Cap Bear | France | 2* |
| 287.3 | BT | Bjargtangar Lt | Iceland | F* |
| 287.3 | 1B | l Berlenga | Portugal | E* |
| 287.3 | JA KB | Jaroslawiec | Poland Poland | [* |
| 287.3 287.3 | LE | Kolobrzeg Leba Rear | Poland | |
| 287.3 | MD | Cabo Mondego | N Spain | E*,J* |
| 287.3 | OD | Swinoujscie | Poland | L ,J |
| 287.3 | SE | Sete | France | E* |
| 287.5 | DO | Rosedo Lt | France | D*,E*,G*,J* |
| 287.5 | FR | Faerder Lt | Norway | C,D*,E*,G*,I,J*,Q,T*,1,3 |
| 288.0 | HH | Hoek van Holland | Netherlands | E*,U*,V* |
| 288.0 | KL | Sklinna Lt | Norway | C,E*,I,J*,K*,S*,1*,3 |
| 288.0 | OH | Old Head of Kinsale | Eire | D*,G,J*,P,Q,X |

| 288.0 UD Cabo Salou S Spain G 289.0 Butt of Lewis Lt Lis effect Fire A 289.0 MY Baity Lt Eire A 289.0 MY Harmerodde Denmark C C 289.5 L Landsord SLt Sweden C 289.0 FD Ford en Besin Lt France D 290.0 BS Bishop Lt Forden Besin Lt Forden C C 290.5 SV Duncensby Hd Lt Sowden L Sowden L 290.5 SV Gabo Vilano Lt N Spain B B Sweden L 291.5 SU South Rock LV Co Down A Z Sweden L 291.5 SU South Rock LV Co Down A Z Z SW Sweden L Z 291.5 MA Montedor Lt Portugal E* Faree A Z Z SW Z Z Z Z SW Z Z Z Z Z | Freq. (kHz) | Call Sign | Station Name | Location | DXe |
|--|----------------|--------------|--------------------------------------|--------------------------|-----------------------|
| 288.0 UD Cabo Salou S Spain G 289.0 Butt of Lewis Lt Lis effect Fire A 289.0 MY Baity Lt Eire A 289.0 MY Harmerodde Denmark C C 289.5 L Landsord SLt Sweden C 289.0 FD Ford en Besin Lt France D 290.0 BS Bishop Lt Forden Besin Lt Forden C C 290.5 SV Duncensby Hd Lt Sowden L Sowden L 290.5 SV Gabo Vilano Lt N Spain B B Sweden L 291.5 SU South Rock LV Co Down A Z Sweden L 291.5 SU South Rock LV Co Down A Z Z SW Sweden L Z 291.5 MA Montedor Lt Portugal E* Faree A Z Z SW Z Z Z Z SW Z Z Z Z Z | | | | | 1 A*.(|
| 289.0 BY Baily L1 Eire AA 289.5 KY Oksoy Lt Norway D 289.5 KY Oksoy Lt Norway D 289.5 N Ile de Sein NW Lt France D 290.0 BS Port en Besin Lt France D 290.5 SV Duncensby Hd Lt NS Cotland C. Sowden IL 290.5 SV Cabo Vilano Lt Norway IF 290.5 SV Cabo Vilano Lt Norway IF 291.5 OR Orskar Lt Sweden Ef 291.5 NA Punta Lantailia Canaries Ef 291.5 NA Punta Lantailia Canaries O 292.0 S Souter Lt Norway Ef Souter Lt Norway C 292.0 To Torungen L Norway Ef Sormatical Antieu Lt Norway C 292.0 To Torungen L Norway Ef Sormatical Antieu Lt Norway Ef 293.0 RN Rhi | | YM | ljmuiden Front Lt | Netherlands | A*,0 C,E* |
| 289.5 MN Hammerodde Denmark C 289.5 LO Landsort S Lt Sweden C 289.5 NI le de Sein WL I France D 290.0 FO Porten Bessin Lt Farce I 290.0 FO Porten Bessin Lt Farce I 290.5 SI Barbon MULT France I 290.5 VI Cabo Vilano Lt Norway IF 291.5 R Ortskar Lt Sweden IF 291.9 IT Laisleta Norway IF 291.9 NR Montedor Lt Portugal C 291.9 NR Montedor Lt Portugal C 292.0 MH Mahon, Minorca Belaric Is C 292.0 SJ Souter Lt Sunderland B' 292.0 SJ Souter Lt Sunderland B' 293.0 SY Souter Lt Sunderland B' 293.0 SY Souter Lt Norway B' 293.0 SY Souter Lt Sunderland B' 293.0 SY Souter Lt Sunderland B' 293.0 SY< | 289.0 | BL | Butt of Lewis Lt | Isle of Lewis | G*,N C,J A*,E |
| 2805. SN lie de Sein NW Lt France D. 290.0 FD Forte Ressin Lt Forforth C. 290.5 FD Duncansby Hd Lt Sweden L 290.5 VI Cabo Vilano Lt N Spain Y 290.5 VI Cabo Vilano Lt N Spain Y 291.0 TG Torsvag Lt, Koja Norway I'' 291.5 SU South Rack LV Co Down A' 291.9 MA Mantedor Lt Portugal E' 291.9 NA Punta Lantailia Canaries D'' 292.0 SU Souter Lt Sunderland France 292.0 SU Souter Lt Norway B'' 292.0 TO Torroungen Lt Norway E' 292.0 TO Torroungen Lt Norway B'' 292.5 SM Point Star Lt IoW A' 293.0 RN Rhines of Islay Lt IoW A' 293.0 Cab d'Alprech France A' <td>289.0</td> <td>MN</td> <td>Hammerodde</td> <td>Denmark</td> <td>C*.E</td> | 289.0 | MN | Hammerodde | Denmark | C*.E |
| 290.0 BS Port en Bessin Lt France 1 290.5 DV Duncansby Hd Lt NE Scatland C 290.5 SE S Bishop Lt Pembroke A 290.5 VI Cabo Vilano Lt N Spain B 291.0 TG Torsvag L, Koja Norway IV 291.1 DR Orskar Lt Sweden E 291.9 NA Montedor Lt Portugal E 291.9 MR Montedor Lt Portugal E 291.9 NA Punta Lantalila Canaries D 292.0 MH Mohon Minorca Balearie Is E 292.0 SU Souter Lt Norway C 293.0 RN Rhines O Islay Lt Is of Islay C 293.0 RN Rhinesol Islay Lt Norway E | 289.5 | LO | Landsort S Lt | | D*,E C*,D |
| 290.5DVFor Forth Duncansby Hd LtFor Forth SwedenC290.5LLHallo LiSwedenF290.5VICabo Villano LtNorwayF291.0TGTorsvag Lt, KojaNorwayF291.5SUSouth Rock LVCo DownA291.9NAMontedor LLPortugalF291.9NAPunta LantailiaCanariesF291.9NARaykinses LtLeelandF291.9NARaykinses LtLeelandF292.0TOTorungen LtNorwayC292.0St. Souter LtSouderlandF292.0TOTorungen LtNorwayC293.0St. Statherine's LtIoWA'A293.0St. Statherine's LtIoWA'A293.0St. Catherine's LtNorwayB294.0KUKulle KinsaleEre294.5KAKaybolovo LtEstoniaC294.5KASubtrostNorwayE294.5KASubtrostNorwayC294.5KASubtrostNorwayE294.5KASubtrostNorwayC294.5KASubtrostNorwayE294.5KASubtrostNorwayC294.5KASubtrostNorwayE294.5KASubtrostNorwayC294.5KASubtrostNorway <td></td> <td></td> <td></td> <td></td> <td>D,E*</td> | | | | | D,E* |
| 290.5 LL Hallo Lt Sweden I 290.5 VI Cabo Vilano Lt N Spain B' 290.5 VI Cabo Vilano Lt N Spain B' 291.5 SU South Rock LV Co Down A' 291.9 MR Montedor Lt Portugal E' 291.9 NA Punta Lantailia Canaries E' 291.9 NA Reykjanes Lt Lealand E 292.0 SJ Souter Lt Sunderland F 292.0 TO Torungen Lt Norway E 292.0 TO Torungen Lt Norway E 293.0 CP St. Catherine's Lt IoW A' 293.0 CP St. Catherine's Lt IoW A' 293.0 SY Svinoy Lt Norway E 293.0 SY Svinoy Lt Norway E 294.0 KU Kuller High Lt Sweden C 294.0 KU Kuller High Lt Sweden C 294.5 FA Black Hot Kinsale Er E 294.5 FA Pakrineem Lt Estonia E 294.5 <td>290.0</td> <td>FD</td> <td>Fidra Lt</td> <td>F of Forth</td> <td>C,E* C,E*</td> | 290.0 | FD | Fidra Lt | F of Forth | C,E* C,E* |
| 290.5VICabo Villano LtN SpainBit291.5CForsvag Lt, KojaNorwayForsvag Lt, Koja291.5SUSouth Rock LVCo DownAV291.9MOrskart LatsaliaCanariesFortugal291.9NAPunta LantaliaCanariesFortugal291.9NAPunta LantaliaCanariesFortugal291.9NAPunta LantaliaCanariesFortugal291.9NAPunta LantaliaCanariesFortugal292.0SUSouter LtSunderlandF292.0SUSouter LtNorwayB292.0TOToronagen LtNorwayB292.5SMPoint StatultIs of IslayC293.0CPSt. Catherine's LtIoWAV293.0SYSvinov LtNorwayB294.0KUKulle Hd It KinsaleEireE'294.5RABlack Hd ItN IrelandC294.5RABlack Hd ItN IrelandC294.5NGPint Lynas LtAngleseyC294.5PTSouter LtDurhamC294.5PTSouter LtNorwayC294.5PTSouter LtNorwayC294.5PSPoint de Barfleur LtFranceA294.5NKStatu VesserCC294.5NKStatu VesserCC294.5NK <td>290.5</td> <td>LL</td> <td>Hallo Lt</td> <td>Sweden</td> <td>1</td> | 290.5 | LL | Hallo Lt | Sweden | 1 |
| 2915. OR Orskar Lt Sweden EF 2915. SU South Rock LV Con Down AA 2919. LT La Isleta Canaries EF 2919. NA Punta Lantailia Canaries DF 2919. NA Punta Lantailia Canaries DF 292.0 MH Montedor Lt Norway C 292.0 SJ Souter Lt Norway C 292.0 TO Torungen Lt Norway C 293.0 CP St. Catherine's Lt Is of Islay C 293.0 CP St. Catherine's Lt Norway C 293.0 CA Cabo Silieiro Lt Norway C 293.0 CA Cabo Silieiro Lt Norway C 294.0 PH Cabo Cabo Silieiro Lt Norway C 294.5 RA KaK Kaybolov Lt Estonia Er 294.5 PA Pakineem Lt Norway C 294.5 PA Pakineem Lt Norway C <td></td> <td></td> <td></td> <td></td> <td>A*,0 B*,0 V*,></td> | | | | | A*,0 B*,0 V*,> |
| 291.5 SU South Rock LV Co Down AX 291.9 MR Montedor Lt Portugal E 291.9 MR Montedor Lt Portugal E 291.9 NA Punta Lantailia Canaries D' 291.9 NA Punta Lantailia Canaries D' 292.0 SJ Souter Lt Sunderland F 292.0 TO Torungen Lt Norway C 292.5 SM Point SL Norway B 293.0 CP Skinskink Norway B 293.0 RN Rhins of Islay Lt Is of Islay C 293.0 RN Skinskink Norway B 294.0 KU Kulle High Lt Sweden C 294.0 FC Dd'Alprech France F 294.5 RA Black Hd Lt N Ireland C 294.5 FX South Rock LV South Rock LV Dufnam C 294.5 FX South Kinsale Er F | | | | | E# 14 |
| 231.3 NM Mayanes Li Detains 232.0 SJ Souter Lt Sunderland Balearic Is E 232.0 SJ Souter Lt Sunderland B E 232.0 SJ Souter Lt Sunderland B Norway C 233.0 RN Rhinns of Islay Lt Norway C D Norway C 233.0 RN Svinoy Lt Norway E Svinoy Lt Norway C 234.0 RH Cab Alprech France A Z Sveden C 234.5 NG Pikineem Lt Estonia E Estonia E Z 234.5 PA Pakrineem Lt Estonia C Z Z Sveden C D Norway C Z Z Z Sveden C D Norway C Z Z Z Sveden C D Norway C Z Z Z Sveden D D D D Z Sveden D <td>291.5</td> <td>SU</td> <td>South Rock LV</td> <td>Co Down</td> <td>A*,0</td> | 291.5 | SU | South Rock LV | Co Down | A*,0 |
| 231.3 NM Mayanes Li Detains 232.0 SJ Souter Lt Sunderland Balearic Is E 232.0 SJ Souter Lt Sunderland B E 232.0 SJ Souter Lt Sunderland B Norway C 233.0 RN Rhinns of Islay Lt Norway C D Norway C 233.0 RN Svinoy Lt Norway E Svinoy Lt Norway C 234.0 RH Cab Alprech France A Z Sveden C 234.5 NG Pikineem Lt Estonia E Estonia E Z 234.5 PA Pakrineem Lt Estonia C Z Z Sveden C D Norway C Z Z Z Sveden C D Norway C Z Z Z Sveden C D Norway C Z Z Z Sveden D D D D Z Sveden D <td>291.9</td> <td>MR</td> <td>Montedor Lt</td> <td>Portugal</td> <td>E*,J</td> | 291.9 | MR | Montedor Lt | Portugal | E*,J |
| 292.0TOTorungen LtNorwayC.292.5SMPoint SL Mathieu LtFranceA293.0RNRhinns of Islay LtIs of IslayC.293.0SVSvinoy LtNorwayB293.0SVSvinoy LtNorwayB293.0SVSvinoy LtNorwayB293.0SVSvinoy LtNorwayB293.0SVSvinoy LtNorwayB293.0RNRhinns of Islay LtSwedenC294.0PHCap d'AlprechFranceA294.5BABlack Hd LtNirelandE294.5NGPikasaare DtsEstoniaD294.5PSPoint Lynas LtAngleseyE294.5SNStenes LtNorwayE294.5SNStenes LtNorwayE295.5RELa RochelleFranceA295.6RGGoroe LtNorwayE295.7RELa RochelleFranceA295.8RRound Is LtDenmarkD295.9RAMantyluotoFinlandD'295.9RARound Is LtIs of ScillyA'295.9RARound Is LtSpainA'295.9RARound Is LtSpainC295.9RABaleinesFranceD'295.9RARound Is LtSpainA'295.9RAB | 291.9 | RN | Reykjanes Lt | Iceland | P . |
| 292.0TOTorungen LtNorwayC.292.5SMPoint SL Mathieu LtFranceA293.0RNRhinns of Islay LtIs of IslayC.293.0SVSvinoy LtNorwayB293.0SVSvinoy LtNorwayB293.0SVSvinoy LtNorwayB293.0SVSvinoy LtNorwayB293.0SVSvinoy LtNorwayB293.0RNRhinns of Islay LtSwedenC294.0PHCap d'AlprechFranceA294.5BABlack Hd LtNirelandE294.5NGPikasaare DtsEstoniaD294.5PSPoint Lynas LtAngleseyE294.5SNStenes LtNorwayE294.5SNStenes LtNorwayE295.5RELa RochelleFranceA295.6RGGoroe LtNorwayE295.7RELa RochelleFranceA295.8RRound Is LtDenmarkD295.9RAMantyluotoFinlandD'295.9RARound Is LtIs of ScillyA'295.9RARound Is LtSpainA'295.9RARound Is LtSpainC295.9RABaleinesFranceD'295.9RARound Is LtSpainA'295.9RAB | | | Mahon, Minorca Souter Lt | | E*,G B*,C |
| 293.5 RO Cabo Silleiro Lt Norway B 293.5 RO Cabo Silleiro Lt N Spain E 294.0 PH Cap d'Alprech France A 294.5 BA Black Hd Lt Sweden C. 294.5 KA Kaybolovo Lt Estonia E 294.5 NG Othor Kinsale Estonia D' 294.5 NG Pikasaare Ots Estonia D' 294.5 PA Pakrineem Lt Anglesey E' 294.5 SN Sletnes Lt Norway E' 294.5 UK Sunk Light Vessel D'Essex D' 295.5 CB La Corbière Lt Jersey Cl. D' 295.0 GR Georee Lt Norway B' 297.5 PS Cabo Penas Lt Norway D' 297.5 PS Cabo Penas Lt Norway C' 297.5 PS Cabo Penas Lt Norway C' 297.5 PS Cabo Penas Lt Norway C' < | | TO | Torungen Lt | Norway | C.D ⁴ |
| 293.5 RO Cabo Silleiro Lt Norway B 293.5 RO Cabo Silleiro Lt N Spain E 294.0 PH Cap d'Alprech France A 294.5 BA Black Hd Lt Sweden C. 294.5 KA Kaybolovo Lt Estonia E 294.5 NG Othor Kinsale Estonia D' 294.5 NG Pikasaare Ots Estonia D' 294.5 PA Pakrineem Lt Anglesey E' 294.5 SN Sletnes Lt Norway E' 294.5 UK Sunk Light Vessel D'Essex D' 295.5 CB La Corbière Lt Jersey Cl. D' 295.0 GR Georee Lt Norway B' 297.5 PS Cabo Penas Lt Norway D' 297.5 PS Cabo Penas Lt Norway C' 297.5 PS Cabo Penas Lt Norway C' 297.5 PS Cabo Penas Lt Norway C' < | 293.0 | CP | St. Catherine's Lt | loW | A*,[A*,[C,E,I |
| 294.0KU.Kullen High LtSwedenC.294.0PHCap d'AlprechFranceC.294.5BABlack Hd LtNi TelandE294.5KAKaybolovo LtEstoniaD'294.5NGPikasaare OtsEstoniaD'294.5PAPaknineem LtEstoniaD'294.5PAPaknineem LtAnglesøyE'294.5PSPoint Lynas LtAnglesøyE'294.5SNSletnes LtNorwayE'294.5SNSletnes LtNorwayE'295.5CBLa Corbière LtJersey Cl.D'296.0GRGeoree LtNorwayO'297.0FGPoint de Barfieur LtFranceA'297.5PSCabo Penas LtNorwayO'297.5SKCabo Penas LtNorwayO'298.6RNudristrSpainA'298.7MAMantyluotoFranceU'298.8OVDiupivogurLelandU'298.8HOHorbjargLelandU'299.0HBHals Barle LtSwedenE'299.0UNUndersten LtSwedenE'299.0JNLes BaleinesWFranceJ'299.0HBHals Barle LtSwedenE'299.0HBHals Barle LtSwedenC'299.0JNLes BaleinesWetherlandsC' <td>293.0</td> <td>SY</td> <td>Svinoy Lt</td> <td>Norway</td> <td>B,C,</td> | 293.0 | SY | Svinoy Lt | Norway | B,C, |
| 294.5 BA Black Hd It Nireland Estonia F 294.5 KA Kaybolvo Lt Estonia F 294.5 MG Pikasare Ots Estonia F 294.5 PA Pakrineem Lt Estonia F 294.5 PS Point Lynas Lt Anglesey F 294.5 SN Sletnes Lt Anglesey F 294.5 UK Sunk Light Vessel Off Essex D' 295.5 RE La Corbière Lt Jersey C.I. D' 295.0 GR Georee Lt Norway O' 297.0 FG Point de Barfieur Lt France L' 297.5 S Cabo Penas Lt Is of Scilly A' 298.0 GX He de Groix France C' 298.5 RR Round Is Lt Is of Scilly A' 298.0 GX He Saleines Fyance C' 298.5 SW Skagen Denmark C' 298.5 RR Round Is Lt Is of Scill | 294.0 | KU. | Kullen High Lt | Sweden | C,D* |
| 294.5 KA Kaybolovolt Estonia [Fight] 294.5 KA Mohni Lt Estonia [Fight] 294.5 NG Pikasaare Ots Estonia [Dispht] 294.5 PA Pakrineem Lt Estonia [Dispht] 294.5 PX Sunct Light Vessel Anglesey [Dispht] 294.5 SN Sletnes Lt Norway [Eispht] 294.5 SN Sletnes Lt Norway [Eispht] 294.5 SN Sletnes Lt Norway [Eispht] 295.5 RE La Corbière Lt Norway [Eispht] 296.0 GR Georee Lt Norway [Dispht] 297.5 PS Cabo Penas Lt Norway [Dispht] 298.0 GR Round Is Lt Is of Scilly [A' 298.5 SW Skagen Demmark [Cispht] 298.6 SW Skagen Demmark [Cispht] 299.0 HA Maelarie Lt Sweden [Cialand O' 299.1 HA | 294.5 | | | | A*,0 E |
| 294.5 MH Mohni Lt Estonia E' 294.5 PA Pakrineem Lt Estonia E' 294.5 PA Pakrineem Lt Estonia C' 294.5 PT Souter Lt Durham C, 294.5 SN Sletnes Lt Durham C, 295.5 RE La Corbière Lt Jersey C,L D' 295.0 BH Blavandshuk Lt Prace C C' 296.0 BH Blavandshuk Lt Norway O' 297.0 FG Point de Barfleur Lt France C 297.0 FG Point de Barfleur Lt Norway O' 297.5 PS Cabo Penas Lt Nopain A' 298.0 KN Ite de Groix France C' 298.5 RR Round Is Lt Is of Scilly A' 298.5 SW Skagen Denmark C, 298.0 Hais Bare Lt Spain E's Spain C, 298.0 Hais Baleines France J | | | | Estonia | I*,S' E* |
| 294.5 SN Sletter L Durnam C 294.5 SN Stents it Norway E 295.5 RE La Rochelle France E 295.6 RE La Rochelle France E 295.0 GR Georee It Norway E 296.0 GR Georee It Norway E 297.0 FG Point de Barfleur Lt France A 297.5 FR Round Is Lt Strova Lt Norway 297.5 FR Round Is Lt Is of Scilly A' 297.5 RR Round Is Lt Is of Scilly A' 298.5 RR Round Is Lt Is of Scilly A' 298.5 RR Round Is Lt Denmark C, 298.6 RN Les Baleines WFrance D' 299.0 BN Les Baleines WFrance D' 299.0 HB Hals Barre Lt Denmark C, 299.5 NP Nash Point Lt S Wales Norway E' 299.5 NP Nash Point Lt S Wales Norway E' 299.5 NP Uyaer Lt NorwayE | 294.5 | MH | Mohni Lt | Estonia | D*,I |
| 294.5 SN Sletter L Durnam C 294.5 SN Stents it Norway E 295.5 RE La Rochelle France E 295.6 RE La Rochelle France E 295.0 GR Georee It Norway E 296.0 GR Georee It Norway E 297.0 FG Point de Barfleur Lt France A 297.5 FR Round Is Lt Strova Lt Norway 297.5 FR Round Is Lt Is of Scilly A' 297.5 RR Round Is Lt Is of Scilly A' 298.5 RR Round Is Lt Is of Scilly A' 298.5 RR Round Is Lt Denmark C, 298.6 RN Les Baleines WFrance D' 299.0 BN Les Baleines WFrance D' 299.0 HB Hals Barre Lt Denmark C, 299.5 NP Nash Point Lt S Wales Norway E' 299.5 NP Nash Point Lt S Wales Norway E' 299.5 NP Uyaer Lt NorwayE | 294.5 | PA | Pakrineem Lt | Estonia | 0°,E |
| 294.5 SN Sletnes Lt Norway E 294.5 UK Sunk Light Vessel Off Essex D 295.5 RE La Corbière Lt Jersey C.I. D 296.0 BH Blavandshuk Lt Denmark B' 296.0 GR Georee Lt Norway O' 297.0 FG Point de Barfleur Lt France C' 297.0 FG Doint de Barfleur Lt France C' 297.5 PS Cabo Penas Lt Norway D' 298.0 GX Ile de Groix France C' 298.5 RR Round Is Lt Is of Scilly A' 298.8 HO Dipivogur Lealand U' 298.8 HO Ameland Lt Netherlands C, 299.0 AD Ameland Lt Netherlands C, 299.0 B Hals Baleines France J 299.0 D Tarifa S Spain E'' 299.5 SK Skomare Lt. Rost Norway E' | 294.5 | PT | Souter Lt | Anglesey Durham | U,I,K |
| 2955 CB La Corbière Lt Jersey C.I. D' 295.5 RE La Rochelle France E' 296.0 BH Blavandshuk Lt Denmark B' 296.0 KN Skrova Lt Norway D' 297.0 FG Point de Barfleur Lt France A' 297.5 PS Cabo Penas Lt N Spain A' 298.0 GX Ile de Groix France C' 298.5 RR Round Is Lt Is of Scilly A' 298.5 RR Round Is Lt Is of Scilly A' 298.8 OV Dipivogur Iceland O' 298.8 OV Dipivogur Iceland O' 299.0 HB Hals Bare Lt Denmark D' 299.0 UN Understen Lt Sweden I* 299.0 UN Understen Lt Sweden I* 299.0 UN Understen Lt Norway E' 299.0 VI Uraer Lt Norway B' | | UK | | | E* D*,E |
| 296.0 BH Blavandshuk Lt Denmark Denmark Distribute 296.0 KN Skrova Lt Norway O' 297.0 FG Georee It Norway O' 297.0 FG Point de Barlieur Lt France A' 297.5 PS Cabo Penas Lt France A' 298.0 GX He de Groix France C' 298.5 SW Skagen Denmark C' 298.6 GX He de Groix France C' 298.7 R Round Is Lt Is of Scilly A' 298.8 HO Hornbjarg Iceland C' 298.8 HO Hornbjarg Iceland C' 299.0 AD Ameland Lt Wetherlands C' 299.0 BN Les Baleines France D' 299.0 HB Hals Bare Lt Benmark E' 299.0 UN Understen Lt Sweden L' 299.5 SN Les Baleines France A' 299.5 NP Nash Point Lt Sweden L' 299.5 SN Lus Baleines Norway B' < | 295.5 | CB | La Corbière Lt | Jersey C.1. | D*,E E* |
| 297.0 FG Point de Barfleur Lt France A 297.5 MA Mantyluoto Finland D' 297.5 PS Cabo Penas Lt N Spain A' 298.0 GX Ile de Groix France C' 298.5 RR Round Is Lt Is of Scilly A' 298.5 RR Round Is Lt Is of Scilly A' 298.8 OV Dipuivogur Iceland U' 298.8 Hornbjarg Iceland U' 299.0 AD Ameland Lt Netherlands C, 299.0 BN Les Baleines WFrance D' 299.0 D Tarifa Spain E' 299.0 ND Malersten Lt Sweden I' 299.0 ND Nath Point It Sweden I' 299.5 NN Les Baleines France A' 299.5 NN Nath Point It Sweles A' 299.5 NK Uwaer Lt Norway E' 300.0 MZ Mize Head Eire D' 300.0 Ti Cap d'Antifer Lt N France A' 300.0 | 296.0 | BH | Blavandshuk Lt | Denmark | B*.0 |
| 297.5 MA Mantyluoto Finland D 298.5 PS Cabo Penas Lt N Spain A' 298.5 R Round Is Lt Is of Scilly A' 298.5 R Round Is Lt Is of Scilly A' 298.5 SW Skagen Denmark C, 298.6 OV Dipujvogur Lealand O' 298.8 OV Dipujvogur Lealand O' 298.9 AD Ameland Lt Netherlands C, 299.0 BN Les Baleines WFrance J 299.0 HB Hals Barre Lt Spain E'' 299.5 NP Nash Point Lt S Wales Norway E'' 299.5 NP Nash Point Lt S Wales Norway E'' 300.0 TI Caf Antifer Lt Norway E'' 300.0 TA Caf Antifer Lt Norway E'' 301.0 CA Point de Creach France A' 301.1 RG Ruithorbin | 296.0 | KN | Skrova Lt | Norway | D*,J O*,E |
| 298.8 OV Dippivogur Lealand OV 298.8 HO Hornbjarg Lealand OV 298.8 HO Hornbjarg Lealand U 299.0 BN Les Baleines W France O 299.0 HB Hals Barre Lt Denmark I 299.0 UN Understen Lt Spain E 299.0 UN Understen Lt Sweden I* 299.0 UN Understen Lt Swales J 299.5 NP Nash Point Lt Swales J 299.5 VR Uvaer Lt Norway E* 290.0 A Lista Norway E* 290.0 D Dungeness Lt Kent C. 300.0 L Esternalt Norway E* 301.0 E <td< td=""><td></td><td></td><td></td><td></td><td>1,2,3</td></td<> | | | | | 1,2,3 |
| 298.8 OV Dippivogur Lealand OV 298.8 HO Hornbjarg Lealand OV 298.8 HO Hornbjarg Lealand U 299.0 BN Les Baleines W France O 299.0 HB Hals Barre Lt Denmark I 299.0 UN Understen Lt Spain E 299.0 UN Understen Lt Sweden I* 299.0 UN Understen Lt Swales J 299.5 NP Nash Point Lt Swales J 299.5 VR Uvaer Lt Norway E* 290.0 A Lista Norway E* 290.0 D Dungeness Lt Kent C. 300.0 L Esternalt Norway E* 301.0 E <td< td=""><td></td><td>PS</td><td></td><td></td><td>D*,E A*,D</td></td<> | | PS | | | D*,E A*,D |
| 298.8 OV Dippivogur Lealand OV 298.8 HO Hornbjarg Lealand OV 298.8 HO Hornbjarg Lealand U 299.0 BN Les Baleines W France O 299.0 HB Hals Barre Lt Denmark I 299.0 UN Understen Lt Spain E 299.0 UN Understen Lt Sweden I* 299.0 UN Understen Lt Swales J 299.5 NP Nash Point Lt Swales J 299.5 VR Uvaer Lt Norway E* 290.0 A Lista Norway E* 290.0 D Dungeness Lt Kent C. 300.0 L Esternalt Norway E* 301.0 E <td< td=""><td></td><td></td><td></td><td></td><td>C*,D A*.0</td></td<> | | | | | C*,D A*.0 |
| 298.8 OV Dippivogur Lealand OV 298.8 HO Hornbjarg Lealand OV 298.8 HO Hornbjarg Lealand U 299.0 BN Les Baleines W France O 299.0 HB Hals Barre Lt Denmark I 299.0 UN Understen Lt Spain E 299.0 UN Understen Lt Sweden I* 299.0 UN Understen Lt Swales J 299.5 NP Nash Point Lt Swales J 299.5 VR Uvaer Lt Norway E* 290.0 A Lista Norway E* 290.0 D Dungeness Lt Kent C. 300.0 L Esternalt Norway E* 301.0 E <td< td=""><td>298.5</td><td>SW</td><td></td><td></td><td>V*,X</td></td<> | 298.5 | SW | | | V*,X |
| 299.0 AD Ameland Lt Netherlands C. 299.0 HB Hals Barre Lt Denmark I 299.0 HB Hals Barre Lt Denmark I 299.0 O Tarifa Spain E 299.0 UN Understen Lt Sweden I* 299.0 UN Understen Lt Sweden I* 299.5 SN Les Baleines France J 299.5 SK Skonvaer Lt. Rost Norway E* 299.5 JVR Utwaer Lt Norway E* 300.0 MZ Mizen Head Eire D' 300.0 TI Cap d'Antifer Lt N France A' 300.5 DU Dungeness Lt Kent C. 301.0 CA Point de Creach France A' 301.0 CA Point de Creach France A' 301.1 RG Baufarhoefn Iceland E' 302.0 RB Cherbourg Ft WLt N Spain D' 302.0 RB Cherbourg Ht MLt Humberside A' 302.0 RB Cherbourg Ht MLt Humberside A' < | 298.8 | OV | Djupivogur | Iceland | 0*,1 J* |
| 299.0 HB Hals Barre Lt Denmark I 299.0 O Taria Spain E 299.0 UN Understen Lt Svæden I* 299.5 BN Les Baleines France J* 299.5 SK Skomvær Lt Norway E 299.5 SK Skomvær Lt Norway B* 299.5 VR Utvær Lt Norway B* 300.0 MZ Mizen Head Eire O* 300.0 T Cap d'Antifer Lt N France A* 300.0 AZ Mizen Head Eire France A* 300.0 T Cap d'Antifer Lt N France A* 301.0 CA Point de Creach France A* 301.0 ER Eierland Lt N Escolland. C, 301.5 L Torre de Hercules N Spain D* 302.5 FB Flamborugh Hd Lt Suceland E 302.0 R Cherbourg FW Lt France A* 302.5 FN Flaterbore Lt Norway C 303.4 MA Malarril Lt Norway C 303. | 299.0 | AD | Ameland Lt | Netherlands | C.D. |
| 299.0 UN Understen Lt Sweden France J 299.5 NP Les Baleines France J 299.5 NP Nash Point Lt S Wales A/ 299.5 NP Nash Point Lt S Wales A/ 299.5 SK Skomvaer Lt. Rost Norway E' 299.5 VR Utwaer Lt Norway B' 300.0 TI Cap d'Antifer Lt Norway B' 300.5 DU Dungeness Lt Kent C. 300.5 L Lista Norway B' 301.0 CA Point de Creach France A' 301.5 L Torre de Hercules N Spain D' 301.5 L Torre de Hercules N Spain D' 302.5 FB Flambrough Hd Lt We Scaland, C. Sweden C' 303.0 D Rota Sweden C, 303.0 G' Sweden C, 303.0 FV Falsterborev Lt Sweden C, 303. | 299.0 | HB | Hals Barre Lt | Denmark | |
| 299.5 NP Nash Point Lt S Wales AA 299.5 SK Skomvaer Lt. Rost Norway E* 299.5 VR Utvært Lt Norway E* 300.0 MZ Mizen Head Eire D' 300.0 TI Cap d'Antfer Lt Norway E* 300.5 DU Dungeness Lt Norway E* 300.5 DU Dungeness Lt Norway E* 301.0 CA Point de Creach France A' 301.1 RG Raufarheefn Iceland E* 301.5 L Torre de Hercules N Spain D' 301.5 DB Hoburg Sweden D' 302.5 FB Flamborugh Hd Lt N Spain D' 303.0 FV Falsterborev Lt Sweden C, 303.0 FV Falsterborev Lt Sweden C, 303.0 FV Falsterborev Lt Norway C, 303.5 BJ Bjornsund Lt Norway C, 303.5 FN Feistein Lt Norway C, 303.5 GR Punta de Liobregat S Spain G' < | | | | | E*,J * |
| 299.5 SK Skomvær Lt. Rost Norway E 299.5 VR Utvær Lt Norway E 299.5 VR Utvær Lt Norway E 300.0 MZ Mizen Head Eire D' 300.0 Ti Cap d'Antifer Lt N France A' 300.5 LA Lista Norway E' 301.0 CA Point de Creach France A' 301.1 RG Raufarhoefn Iceland E' 301.5 L Torre de Hercules N Spain D' 301.5 D Hoburg Sweden D' 302.5 FB Flamborough Hd Lt Humberside A' 302.5 FB Flamborough Hd Lt Sweden D' 303.0 D Rota SW Spain D' 303.0 FV Falsterborev Lt Sweden C, 303.5 FN Feistein Lt Norway C, 303.5 JA Balanda Liboregat S Spain G' 303.5 FN Feistein Lt Norway C, 303.5 JR Punta de Liboregat S Spain G' 303 | | | | | Λ • Γ |
| 300.5 L0 Dungeness Lt Kent L. 301.0 CA Lista Norway E 301.0 CA Point de Creach France A///A 301.0 CA Point de Creach France A///A 301.0 ER Eierland Lt Netherlands C. 301.5 L Torre de Hercules N Spain D' 301.5 S Torre de Hercules N Spain D' 301.5 B Roburg Ft WLt France A/ 302.0 RB Cherbourg Ft WLt France A/ 302.5 FB Flamborough Hd Lt Humberside A/ 302.5 PT Punta Spadilo Sicily G' 303.0 FV Falsterborev Lt Sweden C. 303.3 BJ Bjornsund Lt Norway C. 303.5 FN Feistein Lt Norway C. 303.5 JK Lianes Lt Norway C. 303.5 GR Punta de Llobregat Sopain G | | | Skomvaer Lt. Rost | Norway | E*,I, B* (|
| 300.5 L0 Dungeness Lt Kent L. 301.0 CA Lista Norway E 301.0 CA Point de Creach France A///A 301.0 CA Point de Creach France A///A 301.0 ER Eierland Lt Netherlands C. 301.5 L Torre de Hercules N Spain D' 301.5 S Torre de Hercules N Spain D' 301.5 B Roburg Ft WLt France A/ 302.0 RB Cherbourg Ft WLt France A/ 302.5 FB Flamborough Hd Lt Humberside A/ 302.5 PT Punta Spadilo Sicily G' 303.0 FV Falsterborev Lt Sweden C. 303.3 BJ Bjornsund Lt Norway C. 303.5 FN Feistein Lt Norway C. 303.5 JK Lianes Lt Norway C. 303.5 GR Punta de Llobregat Sopain G | 300.0 | MZ | Mizen Head | Eire | D*,E |
| 300.3 LA Lista Norway E 301.0 CA Point de Creach France A' 301.0 ER Eierland Lt Netherlands C 301.1 RG Raufarhen Iceland E 301.5 L Torre de Hercules N Spain D' 301.5 L Torre de Hercules N Spain D' 302.5 FB Flambrough Hd Lt Sweden D' 302.5 FB Flambrough Hd Lt Sweden C, 302.5 FP Punta Spadillo Sicily G' 303.0 D Rota Sweden C, 303.0 FV Falsterborev Lt Sweden C, 303.0 FV Falsterborev Lt Sweden C, 303.1 He dreu Main Lt France A' 303.5 FN Feistein Lt Norway C, 303.5 FN Feistein Lt Norway C, 303.5 GR Punta de Llobregat S Spain G' 304.0 SS Sumburgh Hd Lt Sheitand Is D' 304.0 SS Sumburgh Hd Lt Sheitand G D' | 300.5 | DU | Dungeness Lt | Kent | L.U* |
| 301.1 RG Haufarhoefn teeland teeland 301.5 LK Kinrads Hd Lt NE Scotland. C, 301.5 LK Kinrads Hd Lt NE Scotland. C, 301.5 LK Torre de Hercules N Spain D' 301.5 CK Kinrads Hd Lt NE Scotland. C, 302.0 RB Cherbourg Ft WLt France A' 302.5 FB Flamborough Hd Lt Humberside A' 303.0 D Rota SW Spain D' 303.0 FV Falsterborev Lt Sweden C, 303.0 FV Falsterborev Lt Sweden C, 303.4 MA Malarril Lt Iceland F' 303.5 FN Feistein Lt Norway C, 303.5 GR Punta de Llobregat S Spain G' 304.0 SB Sumyangh Hd Lt Shetland Is D' 304.0 SB Sumyangh Hd Lt Shetland Is D' 305.5 GA Point Lynas Lt | | CA | | Norway France | E*,G A*,D |
| 301.5 KD Kinnards Hd Lt N Keschilder 301.5 L Torre de Hercules N Spain D' 301.5 L Torre de Hercules Sweden D' 301.5 L Torre de Hercules Sweden D' 301.5 L Flambrough Hd Lt Sweden D' 302.5 FB Flambrough Hd Lt France A' 302.5 PT Punta Spadilo Sicily G' 303.0 D Rota SW Spain D' 303.0 FV Falsterborev Lt Sweden C, 303.0 FV Falsterborev Lt Sweden C, 303.5 BJ Bjornsund Lt Norway C, 303.5 FN Feistein Lt Norway C, 303.5 GR Punta de Llobregat S Spain G' 304.0 PS Point Lynas Lt Anglesey B' 304.0 PS Point Lynas Lt Anglesey Guernsey C.I. O' 305.5 AL Poi | | | | Netherlands | C,E* E*,I* |
| 302.0 RB Cherbourg Ft W Lt France A' 302.5 FB Flambrough Hd Lt Sicily G' 302.5 PT Punta Spadillo Sicily G' 303.0 D Rota SW Spain D' 303.0 D Falsterborev Lt Sweden C, 303.0 YE Ile d'Yeu Main Lt France C, 303.0 YE Ile d'Yeu Main Lt France C, 303.4 MA Malarrif Lt Iceland F* 303.5 BJ Bjornsund Lt Norway C, 303.5 FN Feistein Lt Norway C, 303.5 GR Punta de Llobregat S Spain G' 303.5 V Vieland Lt Alglesey B' 304.0 PS Point Lynas Lt Anglesey B' 304.0 SB Sumburgh Hd Lt Sheitand Is D' 305.0 GA Malaga S Spain G' 305.0 FP Fife Ness Lt Secolland. C, O' 305.7 AK Table d' Oukacha NW Morocco E' So 305.7 AK Table d' Oukacha NW Morocco E' </td <td>301.5</td> <td>KD</td> <td>Kinnards Hd Lt</td> <td>NE Scotland.</td> <td>C,D*</td> | 301.5 | KD | Kinnards Hd Lt | NE Scotland. | C,D* |
| 302.5 FB Flamborough Hd Lt Humberside A' 302.5 PT Punta Spadillo Sicily G' 303.0 D Rota SW Spain D' 303.0 FV Flasterborev Lt Sweden C, 303.0 FV Flaver Main Lt France C, 303.4 MA Malarril Lt Iceland F* 303.5 BJ Bjornsund Lt Norway C, 303.5 FN Feistein L Norway C, 303.5 I. Lanes Lt N Spain A' 304.0 FS Point Lynas Lt Anglesey 304.0 FS Point Lynas Lt Anglesey 304.0 FP Frife Ness Lt SE Scotland. 305.5 AL Point d'Ailly Lt France 305.0 GA Malaga S Spain O' 305.7 DA Dalatangi Lt Iceland D' 305.7 DA Dalatangi Lt Iceland | 301.5 | OB | Hoburg | Sweden | D*,E D*,E |
| 303.0 D Rota SW Spain D' 303.0 FV Falsterborev Lt Sweden C, 303.0 YE lie d'Yeu Main Lt France C, 303.0 YE lie d'Yeu Main Lt France C, 303.0 YE lie d'Yeu Main Lt France C, 303.4 MA Malarrif Lt leeland F 303.5 JB Bjornsund Lt Norway C, 303.5 FN Feistein Lt Norway C, 303.5 IA Llanes Lt N Spain A' 303.5 VL Wieland Lt Shetherdads D' 304.0 PS Point Lynas Lt Anglesey B' 304.0 SB Sumburgh Hd Lt Shetland Is D' 304.5 GY Castle Breakwater Guernsey C.I, O' 305.5 AL Point d'Ailly Lt France A' 305.5 AL Point d'Ailly Lt France A' 305.7 DA Dalatangi Lt Ieeland C' 305.7 DA Dalatangi Lt Ieeland C' 305.7 DA Dalatangi Lt Ieeland | 302.5 | FB | Flamborough Hd Lt | Humberside | A*,C A*,E G* |
| 303.0 YE lie d'Yeu Main Lt France C, 303.4 MA Malarrif Lt Iceland France C, 303.5 BJ Bjornsund Lt Norway C, 303.5 FN Feistein Lt Norway C, 303.5 IA Llanes Lt N Spain A' 303.5 IA Llanes Lt Norway C, 303.5 IA Llanes Lt N Spain G' 304.0 PS Point Lynas Lt Anglesey B' 304.0 SB Sumburgh Hd Lt Shetland Is D' 304.5 GY Castle Breakwater Mernsey CI, O' 305.5 AL Point d'Ailly Lt Spain D' 305.5 AL Point d'Ailly Lt France A' 305.7 DA Dalatangi Lt Iceland D' 305.7 DA Dalatangi Lt Iceland D' 305.7 DA Dalatangi Lt Iceland D' 306.0 FN Walney Is Lt Off Lances C, 306.0 FN Walney Is Lt Off Lances C, 306.5 KL Kolkasrags Estonia <td>303.0</td> <td>D</td> <td>Punta Spadillo Rota</td> <td>SW Spain</td> <td>D*,E</td> | 303.0 | D | Punta Spadillo Rota | SW Spain | D*,E |
| 303.5 BJ Bjornsund Lt Norway C, 303.5 FN Feistein Lt Norway C, 303.5 IA Llanes Lt N Spain A' 303.5 VL Vieland Lt Netherlands D' 304.0 PS Point Lynas Lt Anglesey B' 304.0 PS Castle Breakwater Guernsey C.I. O' 304.5 GY Castle Breakwater Guernsey C.I. O' 305.0 FP Fite Ness Lt S Spain G' 305.5 AL Point d'Ailly Lt France A' 305.7 AK Table d'Oukacha NW Morocco U' 306.0 FN Waltsrags Estonia E' 306.5 GJ La Grand Jardin Lt Franc | | | Falsterborev Lt lie d'Yeu Main Lt | Sweden France | C,E* C,D* |
| 303.5 FN Feistein Lt Norway C, 303.5 IA Llanes Lt N Spain A' 303.5 IA Llanes Lt N Spain G' 303.5 OR Punta de Llobregat S Spain G' 303.5 VL Vileland Lt Netherlands D' 304.0 PS Point Lynas Lt Anglesey B' 304.0 SB Sumburgh Hd Lt Shetland Is O' 304.5 GY Castle Breakwater Guernsey C.I. O' 305.5 AY Cabo Mayer Lt N Spain D' 305.0 FP Fite Ness Lt SE Scotland. C, 305.5 AL Point d'Ailly Lt France A' 305.7 DA Dalatangi Lt Iceland D' 305.7 DA Dalatangi Lt Iceland C 306.0 FN Walney Is Lt Off Lance C' 306.0 FN Walney Is Lt Off Lance C' 306.5 KL Kubassaar Estonia E'' 306.5 KL Kubassaar Estonia E'' 306.5 RS Ristna Estonia E'' | 303.4 | MA | Malarrif Lt | Iceland | C,D* F* J C,E* |
| 303.5 VL Vieland Lt Netherlands D'itynas Lt 304.0 PS Point Lynas Lt Anglesey B' 304.0 SB Sumburgh Hd Lt Shetland Is D' 304.5 GY Castle Breakwater Guernsey CJ. O' 305.5 GY Cabo Mayer Lt Spain D' 305.0 FP Fife Ness Lt SE Scotland. C, 305.0 GA Malaga S Spain G' 305.7 DA Dalatangi Lt Iceland D' 306.0 FN Table d'Oukacha NW Morocco E' 306.0 FN Walney Is Lt Off Lancs C, 306.5 GJ Le Grand Jardin Lt France J' 306.5 KL Kubassaar Estonia E'' 306.5 KK Kubassaar Estonia E'' 306.5 R Kubassaar Estonia E'' 306.5 R Kubassaar Estonia E'' 306.5 R Sitna Estonia E'' 306.5 R Kubassaar Estonia E'' 306.5 R Kubassaar Estonia E'' | 303.5 | FN | Feistein Lt | Norway | C,I,C |
| 304.5 MY Cabo Mayer Lt N Spain D'' 305.0 FP Fife Ness Lt SE Scotland. C, 305.0 GA Malaga S Spain G'' 305.5 AL Point d'Ailly Lt France A' 305.7 AK Table d'Oukacha NW Morocco E'' U'' 305.7 DA Dalatangi Lt Iceland D'' 305.7 DA Dalatangi Lt Iceland D'' 306.0 FN Walney Is Lt Off Lancs C, 306.0 FN Walney Is Lt Off Lancs C, 306.5 GJ Le Grand Jardin Lt France J'' 306.5 K Kolkasrags Estonia E'' 306.5 K Kubassaar Estonia E'' 306.5 GR Osmussaar Estonia E'' 306.5 R Ristna Estonia E'' 306.5 SY Sorve Estonia E'' 306.5 UT Utsira Norway C,' 306.5 UT Utsira Norway C,' | 303.5 | OR | Punta de Llobregat | S Spain | A*,0 G* |
| 304.5 MY Cabo Mayer Lt N Spain D'' 305.0 FP Fife Ness Lt SE Scotland. C, 305.0 GA Malaga S Spain G'' 305.5 AL Point d'Ailly Lt France A' 305.7 AK Table d'Oukacha NW Morocco E'' U'' 305.7 DA Dalatangi Lt Iceland D'' 305.7 DA Dalatangi Lt Iceland D'' 306.0 FN Walney Is Lt Off Lancs C, 306.0 FN Walney Is Lt Off Lancs C, 306.5 GJ Le Grand Jardin Lt France J'' 306.5 K Kolkasrags Estonia E'' 306.5 K Kubassaar Estonia E'' 306.5 GR Osmussaar Estonia E'' 306.5 R Ristna Estonia E'' 306.5 SY Sorve Estonia E'' 306.5 UT Utsira Norway C,' 306.5 UT Utsira Norway C,' | | | | Anglesey | D*,E B*,C |
| 304.5 MY Cabo Mayer Lt N Spain D'' 305.0 FP Fife Ness Lt SE Scotland. C, 305.0 GA Malaga S Spain G'' 305.5 AL Point d'Ailly Lt France A' 305.7 AK Table d'Oukacha NW Morocco E'' U'' 305.7 DA Dalatangi Lt Iceland D'' 305.7 DA Dalatangi Lt Iceland D'' 306.0 FN Walney Is Lt Off Lancs C, 306.0 FN Walney Is Lt Off Lancs C, 306.5 GJ Le Grand Jardin Lt France J'' 306.5 K Kolkasrags Estonia E'' 306.5 K Kubassaar Estonia E'' 306.5 GR Osmussaar Estonia E'' 306.5 R Ristna Estonia E'' 306.5 SY Sorve Estonia E'' 306.5 UT Utsira Norway C,' 306.5 UT Utsira Norway C,' | | | Sumburgh Hd Lt | Shetland Is | D*,I, 0* |
| 305.0 GA Malaga S Spain G' 305.5 AL Point d'Ailly Lt France A' 305.7 AK Table d'Oukacha NW Morocco U 305.7 AK Table d'Oukacha NW Morocco U 305.7 DA Dalatangi Lt Iceland D' 306.0 FC Elizabeth Castle Jersey C.I. G' 306.0 TN Thyboron Denmark C, 306.5 GJ Le Grand Jardin Lt France J' 306.5 K Kubassaga Estonia E* 306.5 KR Kubassaar Estonia E* 306.5 OR O Smussaar Estonia E* 306.5 SY Sorve Estonia E* 306.5 J Utsira Norvay C, 306.5 J Utsira Norvay C, | 304.5 | MY | Cabo Mayer Lt | N Spain | D*,E C,D* |
| 305.7 AK Table d'Oukacha NW Morocco 305.7 DA Dalatangi Lt Iceland D' 306.0 EC Elizabeth Castle Jersey C.I. G' 306.0 FN Walney Is Lt Off Lancs C, 306.0 FN Walney Is Lt Off Lancs C, 306.5 FN Walney Is Lt Off Lancs C, 306.5 GJ Le Grand Jardin Lt France J" 306.5 KL Kolkasrags Estonia E" 306.5 KR Kubassaar Estonia E" 306.5 RS Norvoskiv Arctic I 306.5 RS Ristna Estonia E" 306.5 SY Sorve Estonia E" 306.5 UT Utsira Norway C, 307.0 GL Eagle Island Lt Ireland C | 305.0 | GA | Malaga | S Spain | G*,Z A*,C |
| 305.7 DA Dalatangi Lt Iceland D' 306.0 EC Elizabeth Castle Jersey C.I. G' 306.0 FN Walney Is Lt Off Lancs C, 306.0 TN Thyboron Denmark C, 306.5 G Le Grand Jardin Lt France J" 306.5 KL Kolkasrags Estonia E" 306.5 KR Kubassaar Estonia E" 306.5 O Osmussaar Estonia E" 306.5 RS Ristna Estonia E" 306.5 SY Sorve Estonia E" 306.5 U Utsira Norway C, 306.5 L Eagle Island Lt Ireland C | | | | | U*,Y E* |
| 306.0 FN Walney is Lt Uff Lancs C. 306.0 TN Thyboron Denmark C. 306.5 GJ Le Grand Jardin Lt France J* 306.5 KL Kolkasrags Estonia E* 306.5 KL Kolkasrags Estonia E* 306.5 MV Morzhovskiy Arctic 1 306.5 OR Osmussaar Estonia E* 306.5 SY Sorve Estonia E* 306.5 SY Sorve Estonia E* 306.5 UT Utsira Norway C. 307.0 GL Eagle Island Lt Ireland C. | | | | | E* D*,E |
| 306.0 TN Thyboron Denmark C, 306.5 GJ Le Grand Jardin Lt France J" 306.5 KL Kolkasrags Estonia E" 306.5 KR Kubassaar Estonia E" 306.5 KR Kubassaar Estonia E" 306.5 OR Osmussaar Estonia E" 306.5 RS Ristna Estonia E" 306.5 SY Sorve Estonia E" 306.5 UT Utsira Norway C, 307.0 GL Eadle Island Lt Ireland C | 306.0 306.0 | EC FN | | Jersey C.I. Off Lancs | G*,N C,D, |
| 306.5 KL Kolkasrags Estonia E* 306.5 KR Kubassaar Estonia E* 306.5 MV Morzhovskiy Arctic I 306.5 OR Osmussaar Estonia E* 306.5 RS Ristna Estonia E* 306.5 SY Sorve Estonia E* 306.5 UT Utsira Norway Cl. 307.0 GL Eagle Island Lt Ireland C. | 306.0 | TN | Thyboron | Denmark | C,I,J J* |
| 306.5 MV Morzhovskiy Arctic 1 306.5 OR O Samussaar Estonia E* 306.5 RS Ristna Estonia E* 306.5 SY Sorve Estonia E* 306.5 SY Sorve Estonia E* 306.5 UT Utsira Norway C.I. 307.0 GL Eagle Island Lt Ireland C. | 306.5 | KL | Kolkasrags | Estonia | E*,F |
| 306.5 RS Ristna Estonia E* 306.5 SY Sorve Estonia E* 306.5 UT Utsira Norway C,I 307.0 GL Eagle Island Lt Ireland C. | 306.5 | MV | Morzhovskiy | Arctic | |
| 306.5 UT Utsira Norway C, 307.0 GL Eagle Island Lt Ireland C | | | | | E*,I* E*,I |
| 307.0 GL Eagle Island Lt Ireland C. | 306.5 | SY | Sorve | Estonia | E*,I* C,D* |
| 308.0 RC Cabo Roca ·N Spain D* 308.0 RD Roches Douvres Lt France A* | 307.0 | GL | Eagle Island Lt | Ireland | C.D* |
| 308.0 HU Hoches Douvres Lt France A* | 308.0 | RC | Cabo Roca | N Spain | D*,Z D*,E A*,C |
| | 308.0 | RD | Hoches Douvres Lt | France | A*,0 |

C*,D*,E*,G*,I,J,R*,S*,T*,X*,1*,3* *,I,J*,Q,U*,V*.3 .B,C,D*,E,G,I,J*,K,O*,P,Q,S*,V,W*,1,3 E*,I,J*,3* E*___ D*,E*,H*,I,T*,1,3* *.G*.J.S*.1 *,I,T*,X * I C,D*,E,G,I,M,P,Q,R,X,Y,1,3 C*,D*,E*,G*,I,J*,K*,Q*,R*,S*,T*,U*, X*,Z,1,3* C,D*,E,G,I,J,K,N,P,Q,S*,T*,X,1,3 E*,G*,I*,J* C,E,I,K,P*,Q,S*,T*,X,Y,1,3 ,F,I,,I,F D*,E,G,I,J*,Q,S*,Z,1,3 D*,E*,G,J,K,L,M,P,Q,R*,S*,U*,Z,1,2,3 ,F*,I*,J,N,T*,X F* | K* 0 T* *,E*,I*,J*,T*,3* C,D*,E*,G,I*,J,K,P*,Q,3 *.3* 1,3* F* 1 0 3 ,V,1,3* E*,G,I,Y,1,3 E*,G*,I*,J,P,Q,R*,S*,Y*,Z,1,3 C,D*,E*,G*,I,J,K,Q,S*,T*,U*,1,3 J,1 E*,1*,T*,3* D*,E*,G,I,J,K,L,M,P*,Q,R*,S*,T*,Y, *,I D*,E*,G*,I,J*,Q,S*,T*,1 D*,E*,G*,I*,Y*,1 C,D*,E,G,I,J,K*,L*,M,N,P,Q,R*,S*,T*, X*,Y,Z,1,2,3 *,I,J* I*,J*,3* ,E*,I,J,K,Q,U*,1,3 E*,G*,S*,3* D*,E,G,I*,K,L,M,P,Q,R*,S*,Y,1,2,3 D°,E, U,I,T, N, U,II, N, L, II, J3 I,J*,Q,3* (C,E*,I,J,K,Q,S*,T*,1*,3* ,E*,G*,PQ,X,1 D*,E,G,I,J,L*,M,R*,S*,U*,1,3 1*,E,G,I,J,L*,M,R*,S*,U*,1,3 G*,K,Q D,E,G,J*,S*,1 ,I,J,Q,3 •,E*,I,J,K,P,Q,S*,T*,1,3 E*,J*,S* E*,G*,J*,T*,1*,3* D*,EG,H,J,L,M,R*,Y,Z,1,2,3 B*,C,D*,E,G,I,K,L,P,Q,S*,T*,U*,W*,X,Y,1,3 E*,G*,Z ,E*,G*,I*,M,R,S*,V,Z,1 *,I,J*,K*,T* D*,E*,G*,J*,S*,Z,1 E*,J,Q,U*,1,3 C,D*,G,K,L*,O,*,P,Q,S*,V,W*,X,1,3 E*,G*,J*,S*,Z,1* *,E,I,K,P,Q,T,X,1,3 C,D*,E*,G*,H,I,K,L,M,Q,R*,S*,T*, Y,Z,1,2,3 E*,G*,J*,3* J,E,K,N,P,Q,S*,W*,X,1,3 J*,T* ,E*,G*,I,K,Q,S*,T*,1,3 ,E,G,I*,J,P,T*,V,X,3 E*,J*,S*,X*,Z C*,D*,E,G,H,I,J,L,M,P*,Q,R,S*,Y,Z,1,2

tv Listen

Graham Tanner, 42 David Close, Harlington, Middlesex UB3 5EA

've just seen the January edition of this column, and it is full of gibberish! My spelling-checker had run amok and the text doesn't. quite make sense. Rather than re-do the whole column with corrections, if you want a corrected copy, please send me a stamped s.a.e. and I'll send you a copy. My apologies to Michael Schulsinger whose name was changed as a result of the spelling check.

Letters

Stuart M writes from Surrey with details of how he rediscovered his interest in short wave listening. He started with a Lowe HF-150 and a random wire, and quickly moved up to a full-size G5RV and Global a.t.u. Next came the Lowe AT-150 computer interface that makes the HF-150 easier to use. The 'computer' to drive the HF-150 is a Psion Organiser II running a program specially written by himself. His log covers some interesting items heard during the past year, and some of these are included later in the Traffic Log

Stuart asks if there is any chance of a feature on either the British Army or RAF (or both!) and their use of h.f. communications - I have resisted doing this so far, as once I produce a list of frequencies they are sure to change them. Finally, Stuart asks if I use any bulletin boards - yes I do, I regularly check-out the Fidonet Shortwave Echo available on the Packet BBS (081-547 1479) in southwest London. This contains a lot of interesting information on the broadcast bands and a few interesting 'utility' items.

Mrs Reed from Cheltenham writes and asks that I publish more information on shipping and maritime traffic. She listens to the Traffic Lists

Traffic log (frequency in MHz, all u.s.b. unless indicated)

- 2.396 in use by Edinburgh Rescue as 5.680 was suffering from QRM. Also used 4.717MHz
- 4.408 USCG weather broadcast reporting 60 knot winds centred on 50{SYMBDL 176 \f 'Symbol']N 30{SYMBDL 176 \f 'Symbol']W.
- 5.680 Major SAR rescue operation as a result of the crash of a Sea King helicopter between Scotland and Northern Ireland. Involved were 'Rescue 11/12' (two Nimrods from RAF Kinloss), three other Sea King helicopters, three Lifeboats, four fishing wessels and three Merchant ships. Also operating on v.h.f. (156.0, 156.8), u.h.f. (282.8 and Scottish Mil), with the fishing boats using their cell phones. Rescue 51 working with Plymouth Rescue, involved in attempts to recover a yacht adrift in the Atlantic. This was the sad tale of the yacht *Happy Ending* that was reported on TV. a yacht adrift
- 5.685 FYY 44 talking to RAF Finningley, gave position as 52°N 56°E (somewhere over Khazakstan!) at flight-level 50 (5,000 feet) and said that they were changing to their operational
- 6.712 CTM 5319 (French Air Force transport aircraft) talking with 'Circus Vert'; passed e.t.a. as 08202 for somewhere in the newhere in the UK
- 6.719 Grove Control working Q1Z and 5PX. Grove Control working 64P and 'Broadway 12' discussing arrival of supplies. Royal Navy/FRADU at RNAS Yeovitton in Somerset. The Broadway callsigns is used by aircraft from FR Aviation Ltd at Bournemouth International Airport.
- 6.725 MPD in contact with Nugget 24. Nugget callsigns belong to the DRA at Farnborough
- 6.729 Talon 81 (MC-130, 7th SOS, RAF Alconbury) working 'Blackcat' on frequency 'D', reporting bad weather at Leuchars, '81 will return to Alconbury.
- 6.735 Ghost 1, Ghost 2 and Swordfish 16 passing target track information to Panther. USCG drug interdiction from the Gulf of Mexico.
- 6.812 SAM 205 (C-20B, 89th Airlift Wing, Andrews AFB) talking with Andrews VIP; phone patches to Shannon Dispatch and Shannon Metro; was told to contact Ops on v.h.f. 131.5 when in range of Shannon. QSYed to channel 96 upper, Frequency for 96 Upper, anyone?

and

the

Niton

for Bangkok, Hong Kong, Manila and Singapore on the same frequency. Even more remarkable when I mention that Donald's antenna is a just a 20m long end-fed 'inverted L'. Donald is another delighted user of the Lowe HF-150.

Answers

The report by Geoff Halligey of signals from Qatar has been partially answered by Lee Taylor, Craig Otley and Ray O'Keefe, who point out that the callsigns 'Mary 2' and 'Mary 3' are really 'Amiri 2' and 'Amiri 3' respectively. The aircraft concerned are operated by the Government of

- 8.170 Monarch 2088 talking to Monarch Ops at Luton, via Portishead. '2088 was en-route to Lapland carrying 80+ children and a reporter named 'Mark'. Also heard on 10.960
- 11.176 Navy CF397, phone patch via Ascension. OSYed to 8.993. Which Navy Lr397, phone patch via Ascension. Us ted to 3.993, which USN squadron uses the callsign prefix (CF7 Blue 22 (KC-135 operating from Mildenhall) with Croughton; phone patch to "Banter Control" (Tanker Dps, Mildenhall), '22 reported that they were refuelling CUBE 81 (an EF-111 A returning to the USA), and that '81 had an emergency 800km west of Scotland; '81 had returned to Leuchars, escorted by Blue 22, and now '22 was continuing to Plattsburg AFB.
- 11.243 Griff 51 (B-52H) talking to 'Raymond 42' via Offutt GHFS. Where is 'Raymond 42', my list only goes as far as 'Raymond 28'?.
- 11.246 Unidentified 'Navy' callsign in contact with 'Primrose Base', asking for weather info. This is the Danish Air Force, 'Primrose' is their h.f. communications centre (similar to Architect) at Vearlose near Copenhagen
- 13.223 (f.s.b.) 'Salvamento Uno' talking to an unidentified base in Spanish. Probably the Spanish SAR service.
- 13.485 SAM 27000 (VC-137B, 89th Airlift Wing, Andrews AFB) talking with Andrews VIP; '27000 was still on the ground In Damascus, waiting for their VIP to arrive before flying on to TeI-Aviv. Also heard on 11.226, 20.016, 15.015 and 15.018. More Middle East peace negotiations.
- 13.878 SAM 205 (C-20B, 89th Airlift Wing, Andrews AFB) talking with Andrews VIP; QSYed to Channels 148 Upper and 928 Upper to check conditions. Which frequencies are these?
- 16.363 (Marine channel 1602) ship *Morangi Bay*, just off the coast of West Africa. Shore station frequency is 17.245MHz.
- 17.245 HMS Coventry phone-patch to Portsmouth docks, via Portishead.
- 19.510 NATD 38 (RAF/8 Squadron E-3D Sentry) working Portishead Radio with a phone patch to the RAF Hospital at RAF Halton.
- 21.400 Amateur station 8P6QM in Barbados. At 1300UTC each day, the Trans-Atlantic Maritime Mobile Net' meet on this frequency.

Qatar from Doha, but used by the Royal Flight. 'Amiri 1' is a Boeing 707, 'Amiri 2' is a Boeing 727 and 'Amiri 3' is another Boeing 707. There are also two Falcon 900's - Amiri 4 and 5. Craig says that he has heard 'Amiri' aircraft asking Speedbird London to ask their Ops to listen on their frequencies.

From this issue onwards I would like to present each month a selection of items from the logs that I receive. These will give you an idea of the signals that others are listening to, and also the amount of detail that others provide in their reports. I would like to expand this section, so I am relying on your reports.

| 08.5 | NZ | St. Nazaire | France | D*,E*,G*,J*,1 |
|------|----------|---------------------------------|-------------------|--|
| 0.0 | AR | Alte Weser Lt | N Germany | 2 |
| 09.5 | BA | Punta Estaca Bares | N Spain | A*,C*,D*,E*,G*,I,J,R*,S*,T*,V*,X*,Y,Z,1,3 Y,Z,1,3 |
| 09.5 | FH | Fruholmen Lt | Norway | E*,J |
| 09.5 | MA | Marstein Lt | Norway | C,O*,E*,G*,I,J,K,Q,T*,1*,3 |
| 09.5 | WE | Wangerooge Lt | N Germany | E* |
| 0.0 | BO | Boulogne Sur Mer | W France | E* |
| 10.0 | ER | Point de Ver Lt | N France | A*,D*,E*,G*,J*,L,M,P*,Q,R*,Y,Z,1,2 |
| 0.3 | GV | Goltur | Iceland | J*,Q |
| 10.5 | SG | Sjaellands N Lt | Oenmark | C*,E*,3 |
| 11.0 | GD | Girdle Ness Lt | NE Scotland | B*,C,E*,I,J,K,T*,X |
| 11.0 | NF | N Foreland Lt | Kent | 0*,G,H,J,L,M,O,Q,R*,S*,U*,Y,1,2,3 |
| 1.5 | LP | Loop Hd Lt | Eire | A*,D,E,G,X,1* |
| 2.0 | HO | Tennholmen Lt | Norway | E*,J* |
| 12.0 | DE | Oostende | Belgium | C*,D*,E*,G*,H,I,J,K,L,M,N,Q,R*,S*,U*,Y,1.3 |
| 12.0 | UH | Eckmuhl Lt | France | D*,E*,G*,Z |
| 12.5 | AK | Akmenrags | Latvia | E*,I,T*,3* |
| 12.5 | BK | Baltijsk | Latvia | C*,E*,I,1*,3* |
| 12.5 | BT | Mys Taran Lt | Latvia | C*,E*,I,J*,T*,1*,3 |
| 12.5 | CS | Calais Main Lt | France | C,E*,J,S*,U*,1,3 |
| 12.5 | KA | Klaipeda Rear Lt | Lithuania | E*,I,S*,3* |
| 12.5 | LB | Liepaja | Latvia | C*.E*.I.3* |
| 2.5 | VS | Cabo Estay Lt | N Spain | 1 |
| 2.5 | WW | Ventspils? | Latvia | I*,T* |
| 2.6 | SR | Skardhsfjara Lt | Iceland | E*,G*;1*,J*,3* |
| 13.0 | HA | Halten Lt | Norway | E*,I,K*,T*,V,3 |
| 3.0 | PA | Cabo de Palos Lt | S Spain | G* |
| 3.0 | PB | Portland Bill Lt | Dorset | A*,D*,E*,G,L*,M,Q,R*,S*,Y,Z,1,2,3 |
| 13.0 | TY | Tory Is Lt | N Ireland | C,E,I,N,P,T*,X |
| 13.5 | CM OG | Cromer Lt Olands Sodra Grund | Norfolk Sweden | B*,C,D*,G,I,K,L,Q,S*,T*,U*,Y,1*,2,3 E*,I* |

transmitted

bands?

airline

by

Stonehaven, and asks if anyone has

heard the OF2 on short wave

Although I have not managed to hear

that particular ship, I do know that

the callsign to listen for is GBTT. Has

anyone heard the QE2 or any other

interesting ships on the maritime

Scotland with an impressive log of

aeronautical bands. This includes

aircraft operating in the Middle East,

Africa, Caribbean and the Far East;

perhaps the most interesting is his

logging of Vientiane in Laos on

8.942MHz amongst numerous entries

Donald Robson writes from

traffic heard on

| 13.5 | PQ HK PQ | Porquerolles Hekkingen Lt | S France Norway S France | E*,Q E*,J* |
|---|---|--|--------------------------------|--|
| 14.0 14.0 | VG | Porquerolles Lt Ile Vierge Lt | France | G*,I*,J*,Z A*,B*,C,D*,E,G*,I,J,K*,L,M,P*,R*,S*,T*, U*,V,X*,Y,Z,I*,2,3* |
| 14.5 15.0 | TL SL | Punta della Penna Sletterhage | ltaly Denmark | D*,E*,I* A*,B*,C*,D*,E*,G*,I*,J*,K*,L,O*,Q,R*, S*,T*,U*,V,W*,X*,Z,I*,2*,3* |
| 16.0 19.0 | IN LEC | Ingolfshofdhi Lt Stavanger | Iceland Norway | D*,E*,I*,J*,3* A*,B*,C,D*,E,G*,I,K*,L,M,N,O*,P*,Q,S*, |
| 72.0 | OZN AB | Prins Chris's Sund. Akraberg | Greenland Faeroes | T*,U*,V,W*,X,Y,Z,1*,2,3 D* D* |
| larkne DXer Da | ss. All o | in bold are calibrat other entries were lo easley, Bridgwater. | | P Sid Morris, while near Aberystwyth |
| darkne DXer A Da B Le C Ke D St G C G Vi H Jo Ch | s: arren Be slie Bis bert Ca bert Ca off Cro v Doidg hn Eato aris Edw | other entries were lo | gged during (| daylight. |

- John Eaton, Woking. Chris Edwards, Inverurie. Jim Edwards, Wigan. David Edwardson, Wallsend. Gerry Haynes, Bushey Heath. George-Millmore, Wootton, IoW Albert Moore, Douglas, IoM. Robert Moore, Holyweli.

)5 D

Godfrey Manning G4GLM c/o The Godfrey Manning Aircraft Museum, 63 The Drive, Edgware, Middlesex HA8 8PS

ewcomers are not the only readers to be confused by jargon of flight. the Because information is repetitive and has to be conveyed quickly by radio, so much relies on abbreviations and context. Elsewhere in this special aeronautical issue you'll find an article that I have written to try to disentangle all those numbers with which pilots fill their speech. Questions and feedback via this column please.

Help Please!

Peter Wade (Sevenoaks) is better known for his contributions to the satellite imaging columns. He sent a copy of Remote Imaging Group Journal (No. 35) in which David Watson (University of Leicester) describes a strange appearance on two consecutive pictures from NOAA 11, early afternoon, 15 April 1993. Despite cloud cover elsewhere in the picture, the south-eastern corner of England is clearly seen. Stretching from the Thames Estuary, along the east coast to Great Yarmouth, and then continuing onwards as far again over the North Sea, is a helical pattern. The pattern is more distinct over the sea, tending to break up over the land. Between the two pictures (100min apart) the pattern changes slightly and drifts southeast at 6kt.

What is it? Two aeronautical theories are vortex wake and condensation (vapour) trail. Assuming that this pattern was made at trailing altitude, comparing its projection on the ground with a feature of known size (The Wash), and by the method of similar triangles, I estimate one turn of the helix to be over 21nm in diameter. This is vast when compared to a vortex wake (the latter being contained within a few hundred metres at the most).

At jet aircraft speed, one turn would have taken over 8min to produce; 10 distinct turns are simultaneously visible over the sea alone. By the time an aircraft reached the terminus of the pattern, vapour deposited at the beginning of the trail would usually be long gone. I'm surprised that so much is still visible 100min later in the next picture! David Watson thinks that conditions were specially favourable for trail persistence on that dav. Adjustment of the picture contrast shows other linear tracks that could also be long-lived trails from other flights. What are your theories?

Follow-Up of a Foul-Up

February, In 'Airband' reported another instance of an arrival landing on taxiway 2 at Gatwick when the northern standby runway fact, according Mlynek. to the official

source (AAIB Bulletin 12/93, ref: EW/C93/10/4) 9H-ABA was cleared to land on 26R and, despite correct aerodrome lighting, the experienced crew still managed to convince themselves that the taxiway was the place to aim for. No harm done - this time.

A reminder to all. Runways have bright white lights; combinations of edge and/or centreline lights are found at airports of varying sizes. taxiways have green centreline and blue edge lights. Always. Runways never! In order to gain from the experience, the authorities are investigating what further improvements can be made to Gatwick's runway lights in order to prevent a recurrence. That's what accident investigation is all about.

You Write

Accident prevention is, of course, better still. The local airfields near John Fogg G3PHZ (Leighton Buzzard) are Dunstable and Cranfield. Both have gliding activity. John warns of the hazards of driving a vehicle onto such aerodromes without clearance. The trouble, John, is that the launch cables aren't easy to see when lying in the grass. The winch is at one end of the field, the alider at the other. Imagine what could happen if a vehicle drove onto a cable just as the still-distant glider lifted off!

Lockheed SR-71 Blackbirds were once flown on high-altitude spy missions. Darren Bruton (Birmingham) will be interested to know that their engines were a cross between a conventional jet and a rocket, enabling high-speed flight in rarefied air making it harder for the 'enemy' to detect them. Many have ended up in museums in the States, but does anyone know of one over here? Readers in Darren's area would find a visit to the RAF Museum, Cosford, of interest and you can ring for details on (0902) 374112.

In order to rescue troops (or



was in use. In DC-10 in the tanker role. Taken at Mildenhall Air Fete 1993 by Christine

downed pilots) from enemy territory the USAF operate lowflying helicopters. In peace-time they still keep in practice. Philip (RAF Retired, Northants) notes that they've been doing this at night in his area - and some residents have voiced their disapproval in a local paper.

Low-level sorties generally keep radio silence for security and anyway, they are too low to transmit any distance back to a controller. Navigation is visual, by self-contained inertial references, or satellite Global Positioning System (that involves receive-only by the aircraft). Night-flying without lights should normally only take place in assigned danger areas, of which there are near Northampton. none Temporary restricted airspace might have been used instead but I didn't see any promulgated by AIC. Perhaps it was NOTAMed? The justification for training in Britain (rather than the USA or Canada) is, I believe, its closer similarity to other parts of Europe where real hostilities might occur. The supposed threat from the Eastern Bloc, however, appears to have subsided.

Anne Reed G.20126/RS.87871 (Cheltenham) reports a non-event. A Concorde was scheduled to circumnavigate the globe in record time starting on New Year's Eve, routing from Paris to Bahrain, Bangkok, Guam, Honolulu. Acapulco, Bermuda and back to Paris. One advantage is two New Year's celebrations but the price of nearly £17000 is a little daunting. In the end there were too few takers and the trip was cancelled.

One important point. Anne received information from the Concorde Society, run bv Goodwood Travel Ltd. of Canterbury. Membership was by annual subscription. I am now told that this Society has been disbanded, although I don't know what effect (if any) this might have had on the travel company.

Information Sources

Tim Christian (157 Mundesley Road, North Walsham, Norfolk **NR28** ODD) presents his thoroughly-researched booklet World HF Aeronautical-Mobile R/T Frequency Allocations that is brought up-to-date with a 1993 appendix. All known allocations are listed in frequency order and a map of the h.f. circuit areas is included. Existing purchasers can update by buying the appendix alone (£2.00) or you can have the whole work for £6.99 (prices include UK postage, cheques payable to Isoplethics). For overseas postage | suggest you add an extra 83p (appendix only) or £1.57 (whole book).

For more details on flight arrival information as transmitted by satellite teletext services, take up the offer of lan Doyle (114 Barton Lane, Eccles, Manchester M30 0FG). A stamped reply envelope plus remittance of £2.00 will get you lan's information on the subject. I briefly mentioned this service last month and also in past issues.

VFR in the London Zone

There are so many light aircraft flights in the London zone that L Meadows (Chiswick) is getting worried as to how they are all controlled. Some of those proliferating local radio stations want their own observation flights to bring up-to-date traffic reports. Genuine emergencies are assisted by medical evacuation helicopters and police helicopters also perform various duties.

These flights are handled just as any other light aircraft in the area. Penetration of the Control Zone itself is possible by calling Special VFR, a radar service on 119.9MHz. The problem is that clearances are for low levels, often not above 1000ft altitude, and this restricts where single-engined aircraft can go. They must be near Chevron microlight at the PFA Rally, Wroughton 1993. Taken by Christine Mlynek.

open country for a forced landing in the event of engine failure. Just outside the Zone, these flights often work Thames Radar 132.7MHz. When medical evacuation helicopters operate near light aerodromes, a courtesy call is also advisable. An example is the helipad at the Royal National Orthopaedic Hospital, Stanmore; when bringing in spinal injuries etc., a call to Elstree on 122.4MHz is helpful.

Low operations are possible under the Heathrow approaches, as long as the helicopter doesn't interfere with the 3° glide slope. Remember that this rises 300ft relative to the ground for each nautical mile away from the threshold.

I'm not sure what frequency L Meadows intends by 119.7 as Heathrow is on 119.725MHz. In general, could readers refer to facilities by name (e.g. Heathrow Tower) as well as frequency otherwise I can't tell which station you mean! Now, there's a new national frequency for helicopters and I'll explain all about it.

Frequency and Operational News

AIC 177/1993 from the CAA introduces a new concept: Departure Communication or DEPCOM for helicopters (122.95MHz). The advantage of a helicopter is that it can land at small,

remote sites, not intended for aeronautical purposes and certainly not equipped with a ground radio station. At such locations, helicopters may transmit their departure intention on the frequency in case another machine is about to arrive. Arrivals should listen out on the frequency but may not transmit.

With the closure of the air base, the Upper Heyford Mandatory Radio Area ceases. This was an anomaly, not exactly controlled airspace but requiring co-ordination by radio. Some light airfields were enclosed in the area, and there were even exceptions made by way of access lanes to certain of these. Will they



also remember to remove the road signs that are found all round the area and warn you of low-flying aircraft?

The next three deadlines (for topical information) are March 11, April 15 and May 13. Replies always appear in this column and it is regretted that no direct correspondence is possible. All letters to 'Airband', c/o The Godfrey Manning Aircraft Museum, 63 The Drive, Edgware, Middlesex HA8 & PS. Genuinely urgent information / enquiries: 081-958 5113 (before 2130 local please).

| Λ | hh | re | | -41 | 0. | |
|---|----|-----|-------|-----|----|----|
| A | | I E | V I (| au | UI | 15 |

A

A

C

ft

h.

kt

M

m

nr

Ν

R/

U

| AIB | Air Accidents |
|------|----------------------|
| | Investigation |
| | Branch |
| IC . | Aeronautical |
| | Information Circular |
| AA | Civil Aviation |
| | Authority |
| | feet |
| f. | high frequency |
| | knots |
| IHz | megahertz |
| in | minutes |
| n | nautical miles |
| OTAM | NOTice to AirMen |
| /T | radiotelephony |
| SAF | United States Air |
| | United States All |
| | |

61



Scanning

Alan Gardner PO Box 1000, Eastleigh, Hants SO5 5HB

y thanks to all those readers who have written in with further information on the subject of Radio and TV outside broadcast communications. Jack Mullen of Surrey pointed me in the direction of a DTI Radio-communications Agency information leaflet (RA135) entitled Ancillary services for independent programme making. Information Sheet: General. This describes the frequencies available for various radio devices used in programme making for radio, television, films, advertisements, videos and other events allied to the entertainment industry. These can include equipment for talkback, cueing, audio links, video links, radio microphones, data and remote control links.

The frequencies mentioned in the leaflet are administered on behalf of the DTI by a company called ASP Frequency Management Ltd. They co-ordinate the use of the limited number of channels available and issue the licences. Users of these frequencies are likely to be independent production companies making programmes for the national networks (for whom many employees of the new companies used to work). This usually entails only short periods of work on location, which could be almost anywhere in the UK or Europe. For this reason, the frequencies tend to only be used for a limited period before they are reallocated to another company.

On the other hand, the BBC and major independent radio and TV companies have their own separate blocks of frequencies that tend to be allocated on a shared basis with other users such as the MoD, this is because they have a continuous requirement for radio communications and are generally confined to fixed geographic locations:

Another reader with an interest in outside broadcasts is Allen Francis of Birmingham. He often hears the BBC setting up television outside broadcast links over a very wide area using what he believes to be a base station at Sutton Coldfield operating on 78.225MHz. He also sent me details of frequencies (obtained from a Packet Radio BBS) that are used by the BBC for local radio station outside broadcast links, which he notices have gradually moved away from u.h.f. to segments of Band III, presumably because of pressure from commercial users.

Bert Tisbury of South Yorkshirë and A Johnston of Humberside both enjoy listening to horse racing commentaries from the many race courses within monitoring distance. The 455MHz band seems the most popular choice for this purpose but occasionally 141 and 78MHz channels can be heard. Bert comments that he has yet to hear any inside information that could be used to advantage! But he does find the off-screen comments between the director, camera operators and commentator amusing at times.

Flying Saucers


You may remember some time ago I mentioned a story about the police in Cheshire setting up a fake UFO landing in order to catch scanning enthusiasts who were monitoring their transmissions (the police not the aliens). Well, those little green men have been sighted again according to a report in the Guardian newspaper, which was subsequently repeated with additional errors on Ceefax. This time the Yorkshire police have been credited with trapping several scan fans, who during 'Operation Marconi' were lured to a remote area by fake radio reports of crashing objects and high levels of radiation. It sounds to me like anyone turning up at such a scene needs locking up for their own safety!

Now you may call me sceptical, but this story has resurfaced several times during the past year, including fake sightings in Holland and Lincolnshire. A very similar story line featured in one episode of the ITV series *Harry*. I would think that this story will re-appear at least one more time, so keep your eyes on the heavens and the pages of your local newspaper for the next sightings, and don't believe all you hear (or read).

Marine Communications

Jeff Dryburn of Dorset is a keen sailor and often monitors the v.h.f. marine band. Whilst looking through one of the frequency guides he spotted an international u.h.f. allocation for on-board ship use at around 467MHz. He has never heard any activity on the channels listed and wonders what they could be used for.

Well, this one does seem to be a bit of a mystery. I have asked a few people with maritime connections but none of them were aware of the frequencies. However, I think the origin of the allocation is probably American as an old US frequency listing I have features the same channels, with a few additional ones either side, as being used for dockside and cargo handling purposes. It may be that the channels were originally used for cargo handling operations on-board Selection of antennas used during a Radio One Roadshow



ship but this may now have been to security/safety extended communications between personnel on large passenger vessels such a cruise liners, where it may be confusing to use the normal v.h.f. marine band in situations such lifeboat drills, etc. 1 know that the frequencies have been used in the UK at some stage because I once bought a box full of hand-held u.h.f transceivers operating on these channels at a marine auction.

Are there any sailors out there who can shed further light on the mystery?

Keeping Track

Andy Middleton has sent me details of an interesting piece of software he has written to run on the Atari ST. The shareware program is aimed at scanner users who just tend to monitor one type of radio traffic such as airband or marine communications. The purpose of the program is to help keep track of callsigns, times and movements. For example, when you hear a particular callsign being used you can enter it into the program along with any comments, for example: Concord 3, 1137, Oceanic Clearance. This quickly builds up into an extensive operational log of callsigns. This is great if you are an aviation enthusiast, but I am equally sure that other scanner owners will find additional uses for it. If you own an Atari ST and would like a copy you can send £5.00 to: Andy Middleton, 89 Crediton Road, Okehampton, Devon EX20 1NU.

What is it?

As a result of mentioning the increasing number of digital transmissions appearing throughout the radio spectrum, several readers have asked me to try and identify strange signals that they have heard. The first request for help comes from Frank Holton of Merseyside. He has monitored strange melodic tones at various time of the day and night on frequencies around 403MHz. Attempts at direction finding have proved difficult and he wonders if it is some sort of satellite he is hearing.

Well I don't think so Frank, but you are nearly correct, I believe what you are hearing is a meteorological sonde. These are small low power transmitters that are attached to helium filled balloons. They tend to be launched at regular intervals from various locations around the UK such as the meteorological office site at Hemsby in Norfolk. The progress of the balloon can be tracked by radar as it also carries a light-weight reflector as well as the active electronics module.

Radar plots can be used to determine wind speed and direction at various heights, whilst other parameters such as air pressure (and height), temperature and humidity are signalled back by means of the audio tones you can hear. As the balloon increases its altitude, the helium pressure inside the balloon expands the envelope (because of the reduction in the outside air pressure) to such an extent that the balloon bursts. A parachute ensures that the transmitter gently falls to the ground - where some lucky person obtains a gift from the gods.

A Smith of West Sussex has been hearing strange chattering noises in various places in the u.h.f. band, he thinks that they may be coming from the continent but he can't think what sort of purpose they could be used for. The most likely answer is that the signals are part of a French position fixing system called 'Syledis'. This uses pulsed synchronised signals transmitted from several fixed locations to provide accurate positional information for mobile stations

'Syledis' Typical centre frequencies include 408, 419, 432, 438, 442.25 and 445.25MHz and the main users of the system tend to be oil exploration companies who need to know where they are to a high degree of accuracy. The system does have one major disadvantage however, which is the transmissions being of a pulsed nature tend to spread over quite a large frequency range. This can cause interference problems to other communications systems, and UK radio amateurs in particular are well aware of 'Syledis' operation within the 430MHz amateur band. Fortunately, the system is now starting to be phased out in favour of satellite navigation or more accurate land-based microwave beacon networks.

John Gebbie of Cumbria has sent me a cassette recording of sounds similar to random notes on an electronic organ with 'pip' tones between groups. He has heard these on frequencies around 87.425MHz and wonders what they are. I'm not too sure about this one but my first guess is that they form part of a radio linked telemetry system. The block of frequencies they lie in tend to be used by local councils or community nurses so it could be some form of wide area radio alarm or paging system. Does any one out there have any better ideas?

Once again my thanks to all readers who have those contributed to the column. If you have a question or information you would like to share why not drop me a line. Until next month - Good Listening.

Frequencies For On-Board Ship Communications

467.525 paired with 457.525MHz 467.550 paired with 457.550MHz 467.575 paired with 457.575MHz

| Antenna Tuner |
|---|
| |
| Ideal for receivers with a long wire Antenna on the H.F. bands, 1-30MHz. |
| Versatile! The touch of a switch gives anyone of 3 different arrangements. |
| ★ Quality case - black with printed aluminium front & back facias. Measuring only 170-140-50mm. |
| nts and hardware including pre-punched. |
| 4 Plus £4.00 P & P |
| £54 Plus £4.00 P & P |
| all Alan, G4DVW on 0602 382509 |
| ECTRONICS |
| |
| THALL, NOTTINGHAM NG16 1BX |
| |
| |
| |
| |
| AS IV |
| |
| RAM FOR YOUR SPECTRUM |
| RAM FOR YOUR SPECTRUM rates |
| RAM FOR YOUR SPECTRUM rates) |
| RAM FOR YOUR SPECTRUM rates) wpm or more |
| RAM FOR YOUR SPECTRUM rates) wpm or more icture and multi speed |
| RAM FOR YOUR SPECTRUM rates) wpm or more icture and multi speed vith generous |
| RAM FOR YOUR SPECTRUM rates) wpm or more icture and multi speed |
| |

Please add £1.50 post & packing

Send large SAE (33p stamp) for details of all our products.

Unit 45, Meadowmill Estate, Dixon Street,

Kidderminster DY10 1HH Tel: (0562) 753893

General Bands Available For Services Ancillary To Programme Making

Radio microphones

191.9MHz 208.3MHz 216 1MHz 583.455MHz 584.435MHz 585.570MHz 588 4MHz

Talkback and sound links

48.4 to 48.5MHz in 8 x 12.5kHz channels 52.85 to 52.95MHz in 8 x 12.5kHz channels 199.6 to 199.8MHz in up to 200kHz channels 457.25 to 457.35MHz in 8 x 12.5kHz channels 460.5 to 460.75MHz in 20 x 12.5kHz channels (withdrawn?) 462.75 to 462.85MHz in 8 x 12.5kHz channels 467.0 to 467.25MHz in 20 x 12.5kHz channels (withdrawn?) 854.75 to 855.25MHz in 20 x 25kHz channels 860.25 to 860.75MHz in 20 x 25kHz channels

Vision links

2 44GHz in 1 x 20MHz channel 3.5325GHz in 1 x 20MHz channel 3.5575GHz in 1 x 20MHz channel 10.33GHz in 1 x 20MHz channel 10.35GHz in 1 x 20MHz channel

General purpose low power devices (Type approved)

49.82 to 49.98MHz

Radio microphones (Type approved)

173.35 to 175.2MHz

GAREX ELECTRONICS GAREX VHE PREAMPLIFIERS

GAHEX VHF PREAMPLIFIERS Miniature (only 34x9x15mm), any frequency in the range 40-200MHz, up to 25dB gain. Stock versions: 6m, 4m, 2m, 137MHz (W-Sat) £12.50. Airband (118-136MHz) (reduced gain due to frequency spread) £12.50. Other frequencies in the range 40-200MHz to order: £14.95.

GAREX HPA-2 HIGH PERFORMANCE 144-146MHz PREAMPLIFIER RF switched (35 watt max power) 3 band pass stages for improved selectivity 16dB gain, fitted in die-cast box with BNC sockets £49.95.

DC/DC INVERTERS

A popular line for many years. Economy package; chassis section cut from commercial R/T gear, rewired and tidied up to make free-standing unit, no expensive cabinet, just basic value for money. 12v DC input, 250v 150mA DC output £11.95. 12v DC input, 400v 200mA DC output £12.95. (24v versions to order).

4 METRE Rx CONVERTER High quality PMR front end by famous manufacturer, modified to make a 4m converter, 10-11MHz output. Full data. Ready to go, with xtal £17.90.

4 METRE 0.5 WATT FM Tx

Tx low power driver unit matching above Rx, with modulator, ready aligned, with data £16.80. Xtal for 70.45MHz £6.50.

PYE AERIAL RELAYS

12v operation, handles 50 watts up to 200MHz £2.00 5+ £1.60 each. 50MHz or 70MHz 10 WATT FM PA Solid state assembly. 0.25watt drive, 10-15 watts output (state 50 or 70MHz) £16.95. Also available: matching driver & modulator assemblies for complete 50MHz or 70MHz Tx.

FULL RANGE OF REVCO MOBILE AERIALS AVAILABLE for 27 to 950MHz ask for catalogue.

GAREX VHF FM MONITOR RECEIVERS

GAREX VHF FM MONITOR RECEIVERS Single channel NBFM monitor receiver, any spot frequency in the range 27-200MHz in neat cabinet 180x140x50mm. Built-in speaker. Requires 12v DC supply, includes crystal for your choice of frequency (allow 4 weeks delivery). Ideal for Packet, RAYNET and other emergency frequencies. Special price £59.95. Many options available, including multi-channel, ask for details.

FLEXIBLE 1/4 WAVE AERIALS

Discover a whole new world of signals: full-length ¼ waves are several dB better than "rubber ducks". BNC plug. Available for VHF Airband, UHF Airband, 2m, 70cms also other VHF & UHF bands to order. VHF models: £10.90, UHF: £8.80. Write, phone or fax for lists. Regular lines, components and bargains for callers.





VISA



Radio Research, SWM3, 3 Pasture Close, Whitmore, Staffs, ST5 5DQ



GOES

PC HF FAX 6.0

RECEIVE and TRANSMIT weather charts, rebroadcast satellite pictures, amateur and press images.

230 Page manual with worldwide- fax frequency and schedule list, together with built horogram database. Supports Hercules, CGA, EGA. YGA and SYGA. Printer support for 9 pin, 24 pin, inkjet and laserjet printers up to 14 inch carriage. Display in grey scale, blue grey and colour. All standard line rates and IOC supported. Automatic image capture scheduler with sync and start/stop tone recognition. Images maybe saved in GIF or PCX format.

of the PC and are powered by the computer. Upgrade for existing PC HF FAX users £43.40 P&P £1.50

£116.33 inc VAT P&P £3.25 Optional Transmit Modulator £59.80

PC SSTV 5.0

RECEIVE and TRANSMIT Slow Scan TV Images Images can be received and transmitted in monchrome or colour. Support for ROBOT, SCOTTIE, MARTIN and A/T modes. Image resolution In VGA or SVGA up to 640x480x256. Received and transmitted images can be converted to .PCX or .GIF formats. Turning oscilloscope, noise smoothing, saving to disk, printing and editing are some of its many features.

Upgrade for existing SWL, HF FAX and GOES users:£64.92 P&P £1.50 £99.00 Inc VAT P&P £3.25 Optional Transmit Modulator £59.80



All items come complete with a comprehensive manual, tutorial audio cassette and demodulator. They will work on any PC compatible computer from 8088 to 486 and notebooks. The demodulator plugs into the serial port of the PC and requires audio from a radio receiver. Suitable dedicated receivers and aerials are also available.

Call today for full details and brochures





F, F

DC CW/I 2 0

PC SWL 3.0

PC SWL is a complete package allowing decoding of data sent over radio

This new version contains the following facilities:

 RTTV baudot 45, 50, 75 and 100, or user selectable rate +ASCII 75, 110, 150, and 300, or user selectable rate + FEO/ARQ including AMTORVSITOR 75 and 100 baud + MORSE CODE with automatic or manual speed control - NAVTEX marine weather and navigational information - RAW HEX for manual decoding - Improved automatic signal analysis + Integrated shortwave station log, to enable search, sort and store stations • New drop down menus, integration with PC HF FAX.

Upgrade for existing PC SWL users £43,40 p&p £1.50 £99 inc VAT p&p £3.25

Order PC SWL and PC HF FAX together for only £178 p&p £3.25



Info in Orbit

Lawrence Harris 5 Burnham Park Road, Peverell, Plymouth, Devon PL3 50B

During both December and January, weather remained a prime talking point. In common with many 'Info' readers, I spent a considerable time monitoring UK weather (we were suffering excessive rain) and that of Australia (drought and fires). I used the animation facility on my software almost daily, monitoring bands of rain clouds as they came off the Atlantic, one after the other.

It does appear that the shortterm forecasting one can do from two or three METEOSAT pictures can sometimes be more accurate than official forecasts. On occasions, national TV forecasters have shown Devon under heavy rain - while we were actually enjoying a rare sunny day.

This month sees the start of a new regular feature - PDUS and h.r.p.t. - the ultimate in WXSAT images. I will be interested to hear readers' comments, views and suggestions. A few correspondents have asked for construction projects to be provided. I'll bear this in mind.

Current WXSATS

The CIS WXSAT METEOR 3-5 continued to transmit visible images on 137.30MHz during its morning ascending passes over Britain in January. As these passes became earlier each day, the WXSAT eventually ceased transmissions, even before passing over the UK. Because it was travelling near to the morning terminator, we could clearly see the curved illuminated earth below. It showed dramatic lighting of the clouds.

Watching the aperture bar indicators, those varying black and white bars on the side of the image, one could anticipate quite accurately just when transmission would cease. Picture quality was not as good as when seen under conditions of better illumination. Streaks at irregular intervals covered the image. Because METEOR 3-5 was not transmitting infra-red during its passes through darkness, I did not receive any transmissions during its evening passes. By January 20, I could not monitor it.


The only other CIS WXSAT operating was METEOR 2-21 on 137.85MHz. It had not been in daylight (over Britain) for some weeks, so I could not receive its signals. Using one of my satellite tracking programs I advanced the date in order to see when it would next be in sunlight over the UK. January 1 was the result and at 1445UTC there it was! Travelling northbound over Africa in sunlight, I heard it for a few minutes just before it entered darkness over Europe. During following days the improved situation and transmissions lasted longer.

The NOAA WXSATs continued operations with normal no surprises. Using multi-satellite tracking software, one can find those times when the paths of NOAAs 10 and 12 overlap. During these times NOAA 10's a.p.t. (on 137.50MHz) is switched off. Similar operations affect NOAAs 9 and 11 on 137.62MHz. On occasions, their respective beacons can be heard on 136.77 or 137.77MHz showing that they are still operational. The beacons contain considerable information including TIP (Tiros Processor) Information data. Perhaps a short feature on this might be of interest.

Future Launches

METEOSAT-3 is positioned at about 75° west longitude for imaging the USA as part of its weather monitoring programme. This WXSAT is very low on manoeuvring fuel and will be replaced by METEOSAT-5. A more permanent solution should arrive around April 15 when GOES I is scheduled for launch.

Fig. 2: GMS WEFAX infra-red image December 7 from Frank Slater.



Short Wave Magazine, March 1994




Fig. 1: GMS PD infra-red image November 23 from Steve Rawdon of Wellington.

GMS

Apart from METEOSAT-4, which currently transmits both Primary Data and WEFAX images to users from geostationary orbit above longitude 0°, we can also receive images originating from METEOSAT-3 (positioned over longitude 75° west), and also from GMS-4 (positioned near Australia), all of which are retransmitted by METEOSAT-4.

The Meteorological Service at Wellington airport in New Zealand receives direct digital images from GMS (geostationary meteorological satellite) and **Steve Rawdon**, who works there, has kindly sent me a further whole disc image - see Fig. 1. This infra-red picture is dated 23 November 1993 and is from the 2332 to 2355UTC slot. Australia is very dark (hot) as would be expected from a local mid-day image. Tropical thunderstorms and typhoons are seen near the equator.

Frank Slater of Spalding sent Fig. 2. a re-transmitted WEFAX infra-red GMS A-format image. This features typhoons near China, Korea and the Philippines as seen on December 7 around 1930UTC. Frank comments that the land masses of Japan and the Asian coastline are clearly visible in infra-red due to the marked land/sea temperature contrast at this time of year. Frank's equipment includes a home-made loop-Yagi antenna (to receive the 1691MHz carrier from METEOSAT-4), feeding a Dartcom down-converter receiver and PROsatll software.

Chris Smith of Lincoln spotted the moon on a GMS-4 image on January 2 and sent me a copy of the image. He wordered whether such things are normally edited out before transmission. I believe that only ESA METEOSAT images are edited in this manner. Chris had originally been monitoring typhoon activity in Australasia, using the autosave facility to store the GMS images.

Beginners

I receive many letters from new readers of this column, requesting basic information on receiving WXSATs. At the risk of sending those with more experience on to the next column, perhaps this piece will provide some guidelines.

The Bands

Almost everyone has a domestic radio. Such receivers often have a number of bands, ranging from short wave up to f.m. (88 to 108MHz). Each contains broadcasts of similar type, from RTTY and other utility transmissions, (that are heard all over the lower frequency bands) up to the high quality radio broadcast bands, that have wide bandwidths, positioned in the 88MHz region.

Situated a little further up the radio spectrum, is the first part of the WXSAT band - that between 137 and 138MHz. Any receiver that can tune to this band, and has some form of external antenna - even a long wire - will be able to hear several WXSATs when they pass above the local horizon. There may be up to four American WXSATs and perhaps two CIS WXSATs in operation during the day (see Frequencies).

We can easily monitor WXSAT operations without any further decoding of the signal. Just wait, preferably outside, with a hand-held scanner fitted with a rubber duck, and along they will come! If you obtain a tracking program to run on your computer you can predict arrival times for each WXSAT. Be warned - this becomes addictive. Suddenly you are able to positively identify each transmission, and perhaps even estimate when the CIS satellites will switch off!

At this stage you can listen carefully to the signals and experience fades. You then notice certain parts of your local horizon restrict the signals. You may hear characteristic types of interference. A conventional receiver is not designed to reject paging QRM, so you will hear this at regular intervals. Such simple monitoring using 'already-to-hand' equipment can allow you to acquaint yourself with the WXSAT scene.

Several readers, including John Fitzsimons of Sligo (Republic of Ireland) have monitored satellites in this way for a long time. John's scanner is fed by a Discone, and he can monitor MIR, amateur radio satellites, the NOAAs and METEORs and all of the NAVSATS in the 149MHz band. John tells me he was with Martin EI3FI last September when they had a two-way contact

Info in Orbit

with Alexander Serebrov aboard MIR. Subsequently, he also spoke to Musa Manarov on MIR, and Owen Garriot on STS Columbia. Owen actually dates back to the Radio and Space Research Station at Slough (now no longer in existence) where he worked at the time that I was also employed there. John sent me a night-time picture of him holding the antenna while they followed MIR unfortunately it was unlikely to reproduce well.

If you don't have a receiver of any type for this band, you will have to decide whether you wish to build one yourself, using a commercial kit (such as Cirkit), or buy an off-theshelf purpose designed receiver. Although I have enjoyed a few construction projects myself (I built framestore!) would not personally recommend that course unless you have a variety of test equipment for aligning the electronics. I had to keep popping into the local radio club to beg assistance when my framestore neared completion.

RIG

A recent edition of this column gave the wrong address for RIG membership. The correct address is: Ray Godden G4GCE, Wayfield Cottage, The Clump, Chorleywood, Herts WD3 4BG.

More Letters

A number of readers have sent me images on disk. I can view these myself, and they are usually of good quality, but unfortunately there is no facility for them to be incorporated, in this format, within the column. I cannot print quality images on my dot matrix printer. All submissions must remain hard copy; pictures are then scanned (in the Editorial Offices) and sized to fit the space available. After a period of time the pictures are returned to me and I then return them (or possibly stick them on my wall!)

Andy Freeman of Wallasey recently set up a WXSAT receiving station based around his 486 PC. Signals are received via a Cirkit crossed-dipole antenna feeding a Cirkit receiver. He uses Timestep's VGASAT4 software. Andy has found the infra-red pictures to be satisfactory but mentions the low light level of the visible winter images. He sent me Fig. 3, a NOAA 12 image of Britain and Europe, taken at 0812UTC on November 25. He used histogram equalise to raise the image brightness before screen photography.

At the time of writing, Andy noted the few METEOR transmissions that were available. As mentioned at the beginning, recent transmissions have only been during sunlight passes, so have been limited.

Geoffrey Chance of Redruth comments on the difficulty in buying a high quality bubble-jet printer without having the opportunity to try it first. I believe that certain stores may allow you to try such equipment before purchase - may I mention Argos?

Post for this column falls into definite categories; several dozen requests for Kepler elements arrive each month, mostly for the WXSATs and MIR; several more request elements for other satellites. All these are dealt with within a day or so. The next group are those requesting simple information, and (where an s.a.e. is enclosed,) are dealt with almost immediately. A few provide a long list of questions which, if dealt with individually, would take me a day to reply. I usually incorporate these into the column when appropriate.

BBS

In addition to those BBS (computer Bulletin Board Systems) that provide Kepler elements for WXSATs, and have been mentioned in previous months, I have been asked to mention Prometheus, a Viewdataprotocol BBS dedicated to astronomy and space-related material. The number is 081-300 7177. Unfortunately I have been unsuccessful during attempts to log on to this board. Maybe others will have more luck.

Fig. 3: Britain and part of Europe from NOAA-12 November 25 from Andy Freeman.



PDUS and HRPT

Primary Data (PD) from METEOSAT and high resolution picture transmissions (h.r.p.t.) from the NOAA WXSATs form the top end of direct image reception and monitoring available to the amateur. From this edition, I hope to produce a regular slot for these topics, not so much to titillate the palette, but really to keep readers up-to-date with developments.

I operate a Timestep PDUS system myself and know of others who use either this or other hardware. At least one reader built his own system. Where appropriate I will give pricing or contact information.

Primary Data User Station (PDUS)

glance at the transmission schedule issued by ESA shows that METEOSAT-4 uses two separate frequencies for disseminating image data. WEFAX transmissions are mainly on 1691MHz, with a few extra WEFAX images also disseminated on 1694.5MHz. This latter carrier frequency is used mainly for transmitting digital (primary) data. If you have been operating a WEFAX system it is worth checking that you continue to receive good data on channel A2 as well as the usual A1. My first unit (a down-converter) contained a faulty crystal so for many months I did not know that reception of whole disc images (the DTOTs, etc.) was possible. WEFAX reception is discussed regularly in the column so this section will concentrate on Primary Data.

Our interest is mainly image decoding but it is worth appreciating that METEOSAT also provides a number of meteorological services using other frequencies. These transmit encrypted data for the professionals, and as many readers are aware, encryption is slowly creeping up on us all!

Although both WEFAX and PD use similar equipment, i.e., a dish, pre-amp, receiver and decoding board (that fits in the computer), the true resemblance is minimal. The equipment specification for quality reception of primary data is of a much higher level.

Specifications

We should look first at the officialspecifications. EUMETSAT state that an SDUS (secondary data - WEFAX user station) requires a 'basic performance figure (G/T)' of 2.5dB/K, with 10.5dB/K for PDUS equipment.

Using more easily appreciated terms, the minimum specified dish sizes are 1.8m for WEFAX and 2.4m for PDUS. These sizes allow for a nominal received signal strength from the WXSAT, and also for a specified antenna beamwidth. Further explanation is needed!

Currently METEOSAT-4 is transmitting at a higher power (signal strength) than its nominal value, so smaller dish sizes can suffice. On some occasions, such as during late January, hoth METEOSAT-4 and 5 or 6 were transmitting carriers using identical frequencies. If your dish is below the specified size, it will receive both signals due to the increased beamwidth, and therefore some interference will be experienced. In practice I would be surprised to hear of anybody who actually operates a dish larger than 1m for WEFAX reception. My own PDUS dish is about 1.8m diameter.

It is worth bearing these specifications in mind for the future. The progress of digital electronics should ensure that even belowspecification hardware will produce satisfactory results for most of the time. I could not accommodate a fullsize PDUS dish in my back yard!

Kepler Elements

There is an interest in monitoring many different types of satellite. Following several requests for disk files I am now offering a new service to provide Kepler elements on disk for those who wish to input data without the need for typing entries. If you wish to receive data in this form please send me a disk with £3, and I will provide two ASCII files, one containing just WXSAT elements, the other containing a large list of regularly available satellites. All data is in NASA two-line element format.

Alternatively, I can send a printout of the latest elements upon receiving an s.a.e. and extra stamp. All known weather satellites plus MIR can be included, together with transmission frequencies if operating. All data originates from NASA.

Late News

Early on 25 January we heard the first signals from the new CIS WXSAT METEOR 3-6, transmitting good quality (reversed grey-scale) infra-red on 137.30MHz. This suggested a southbound pass, because it was obviously coming over the dark north pole. Within a minute or two we saw visible imagery, a stable picture, on a far easterly pass, so probably the first of the day.

The second pass, around 1320UTC, was at a much higher elevation and careful examination of the visible-light image showed it to be of high quality.

I was about to construct 'dummy' Kepler elements for the WXSAT when a call from Timestep Weather Systems informed me that they now had them on their BBS! Well done! (Timestep's BBS can be accessed 24 hours a day by anyone with a telephone modem on (0440) 820002 using the standard 8-n-1 settings. Licensed Amateurs can also retrieve Kepler sets from Packet Radio BBSs.- Ed)

Frequencies

NOAAS 9, 11 a.p.t. on 137.62MHz; NOAAS 10, 12 on 137.50MHz; NOAA beacons on 136.77 and 137.77MHz; METEOR 3-4 or 3-5 on 137.30MHz & METEOR 2-21 on 137.85MHz.

Timestep

PROsat II is used by most leading Weather Satellite enthusiasts. Lawrence Harris, Roger Ray and Brian Dudman are just a few who have come to rely on the vastly superior features of PROsat II. Features such as 1,000 frame full screen full colour animate, 3D, direct temperature readout and Windows export make Timestep products preferred by most users. All satellites are catered for including the awkward Japanese GMS and the very infrequent Soviet Okean series. All current SVGA cards are supported. NOAA images contain full resolution visible and infrared data in a stunning 2.4Mb file!

If you really are serious about Weather Satellites, phone or write us now for a colour catalogue and find out why the world's experts including Arthur C. Clarke use and recommend our equipment.



Advanced Weather Satellite users will by now have read about our new TRACK II prediction software. Full screen colour graphics and 6 simultaneous satellites are just some of the amazing features. For the ultimate in detail we offer HRPT digital systems with five 1.1km ground sensors, towns and rivers are clearly visible. For everyday use we also have the PDUS digital Meteosat system that takes 2.5km data every 30 minutes. Timestep **PDUS** colour animate is used several times a day by Anglia Television because of its very high resolution combined with spectacular colour. Forecasters will appreciate temperature calibrated 30 minute interval images.

A full range of separate Antennas, Preamplifiers, Cables, Receivers and accessories are held in stock.

Timestep

ep PO Box 2001 Newmarket CB8 8QA Er Tel: 0440 820040 Fax: 0440 820281

England





SHORT WAVE MAGAZINE **PCB SERVICE**

Printed circuit boards for *SWM* constructional projects are available from the SWM PCB Service. The boards are made in 1.5mm glass-fibre and are fully tinned and drilled. All prices quoted in the table include Post and Packing and VAT for UK orders.

| Board | Title of Article | Issue | Price £ |
|-------|-----------------------------|----------------|------------|
| SR010 | A-Green Bandspread Dipper | Jun 93 | 5.75 |
| SR008 | Experimental VHF Receiver | Jun 91 | 5.81 |
| SR007 | VLF Receiver | Dec 90 | 5.24 |
| SR006 | Medium Wave AM Radio | Nov 90 | 3.34 |
| SR005 | R210 Converter | July/August 90 | 6.87 |
| SR004 | PRO-2004 Modifications | Oct 89 | 6.63 |
| SR003 | HF to VHF Converter | Aug 89 | 5.22 |
| SR002 | Weather Satellite Reception | Jun 88 | 3.88 |
| | | | |

Orders and remittances should be sent to: **Badger Boards**, **87 Blackberry Lane, Four Oaks, Sutton Coldfield B78 4JF. Tel: 021-353 9326**, marking your envelope **SWM PCB Service**. Cheques should be crossed and made payable to **Badger Boards**. When ordering please state the Article Title as well as the Board Number. Please print your name and address clearly in block capitals and do not enclose any other correspondence with your order.

Please allow 28 days for delivery. Only the p.c.b.s listed here are available.

Badger Boards, 87 Blackberry Lane, Four Oaks, Sutton Coldfield B78 4JF. Tel: 021-353 9326

0

Mike Richards G4WNC PO Box 1863, Ringwood, Hants BH24 3XD

JVFAX

Doug

Jeffery.

gbert Hertsen of Mechelen in Belgium is just getting started with utilities and would like to use his ageing Commodore C-64 computer. The main source of software for the C-64 is through programs developed for amateur radio. A good starting point is J & P Electronics, Unit 45, Meadowmill Estate, Dixon Street, Kidderminster DY10 1HH, Tel: (0562) 753893. Not only can they supply software for the C-64, but they have packages available for Spectrum, VIC20, C-16, +4, Amstrad 464/6128, MSX1, BBC B, Dragon, Atari 400/800 and Atari ST/STE. All of these packages are very reasonably priced. If you have any information regarding software for some of the less common computers please write with the details.

Wilson Convery of Norwich uses an old Creed teleprinter to receive RTTY broadcasts. The only problem being that he gets through large quantities of paper whilst trying to find 50 RTTY signals. He has written to ask if I know of a device that can monitor the received signal and indicate the baud rate of a signal. Other than using a computer with its own RTTY program, I don't have a simple solution - can anyone out there help? If so please drop me a line to the address at the head of the column.

AMVER?

Last month Mr M Cox of Wigan wrote asking for an explanation of the word AMVER that's often to found when monitoring American c.w. stations. Having made the appeal through the column, several of readers have written with the answer. One from a regular contributor is a comprehensive answer

AMVER is in fact an acronym for Automated Mutual assistance VEssel Rescue system. The system is operated by the US Coastguard and is designed to help co-ordinate search and rescue operations. Vessels involved in the scheme send details of their movement plans to the US Coastquard in New York via co-operating coast stations. The stations involved in the scheme can be recognised by "OBS AMVER?" the phrase included in their ID tapes.

You may also catch the ship transmission giving an AMVER report. These can be recognised as the message is preceded by AMVER/PR//. The messages generally use the following basic structure:

A/ Vessel name and callsign B/ Date and time (UTC) C/ Lat and Long

High quality image from S DAY MEAN SEA SEA ICE CHART COMPILED 11-Jun-94 0-JAN-94 RERGY WATER OBSERVED FOGE NEW ICE ESTIMATED EDGE OPEN WATER ICEBERG/S A/A GROWLER/S SEA SURFACE <1/10 ICE 2,2 ala RADAR TARGET ISOTHERM "C CONCENTRATION (9) 50 ICE DEFTH (CM)

E/ Course (3 figs) F/ Average speed (3 figs = knots and tenths, no decimal point) It may also give: G/ Point of departure I/ Point of destination/ETA L/ Route information (e.g. rhumb-line from X to Y) M/ Coast station being monitored

All the information received from AMVER reports is passed to the USCG computer that keeps dead reckoning positions. Should any vessel meet with a problem, the computer can be used to ensure any search and rescue operation is directed to the right area.

Apparently UK coast stations used to accept AMVER messages free of charge but the government stopped paying the fees last year so now the ships have to pay. The only other European system that you may find on the h,f. bands is the Italian ARES or Automated search and REscue System. Just to illustrate the point here's a sample ARES message received during January from the vessel Jemima-M using callsign C6MF6:

231530//FM JEMIMA-M//To DIFMAR//BT//ARES/08/MOD/01/199 4//

A/C6MF6/JEMIMA-M/BAHAMAS//B/231530//C/4045N/0 943W//

4311N/0936W//L/4830N/0517W//L/49 50N/0250W//AR

Messages for this system are addressed to DIFMAR using Italian coastal radio stations.

Moving wider afield, the Japanese have JASREP, India have INSPIRES and Israel use MOT. If you have any sample messages or have details of the formats used then please drop me a line.

Utilities - Getting Started

Following my offer to supply readers with free copies of the FAX program JVFAX I've received a number of letters from listeners who see the JVFAX program as a cheap and easy way to dip a toe in the black art of utilities!

The majority of these letters ask a wide range of basic, but very sensible, questions. The problem is there are no publications that really give a beginners view on how to start up in this game. The situation is further complicated as the range decoding systems of and information being transmitted is constantly changing. It's at this point that I'll try and lend a helping hand with a topical view of the utility scene today.

One of the first issues to tackle is that of the difference between h.f. and v.h.f./u.h.f. as many listeners have interests that span the complete radio spectrum. It's important to realise that there are a number of very distinct differences between h.f. and the higher frequencies and they can almost be considered different mediums, both in terms of the type of transmissions and the reception techniques. As a general rule the v.h.f. and u.h.f. bands are only really suitable for line-of-sight communication links and so give access to primarily local information. The only reliable exception to this is when receiving signals from satellites. In this case the link is still line-of-sight, but the distance to the satellite can be as much as 28000km for geostationary satellites such as those used for TV and the popular Meteosat.

It's also worth noting that the v.h.f. bands can give rise to transmission over much greater distances under favourable weather conditions. A typical example of this is the enhanced propagation that occurs during periods of high pressure in the summer. This is when we find our TV pictures suffering interference from foreign stations. Many listeners look out for these conditions so they can receive transmissions that are not normally accessible. For more details on this you need to keep an eye on Ron Ham's 'Propagation' column.

The h.f. bands on the other hand are used for much longer range communications and can reliably circle the globe.

From the point of view of receiving signals from h.f. and v.h.f., the main difference lies in the type of antenna system used. Because of the short wavelengths of v.h.f. signals it's quite easy to construct very efficient and complex antenna systems. On h.f. the situation is very different as antennas with equivalent efficiency would occupy vast areas of land. You only have to look at the antenna farms commercial associated with transmitting stations to see some examples.

As a result, most people use a very simple h.f. antenna system known as the random wire (or incorrectly the long wire) antenna. This is just as long a length of wire as you can muster run over as much space as you can. Although it works best if kept in a fairly straight line, it's not unusual to find these antennas circling the garden or even the loft. The one golden rule is to keep the antenna well away from sources of interference such as TV antennas or mains wiring. If you're

faced with a long lead-in to get from the antenna to the receiver you might like to consider using the Lowe Magnetic Longwire Balun (£39.95). This compact device provides the necessary coupling to enable your long wire to be fed with coaxial cable and so help reduce the risk of interference.

Moving on to receivers, there are few that successfully cover both h.f. and v.h.f. from a utility point of view. This is due to technical compromises that have to be made to give such a wide coverage. Most of the receivers that do offer this very extensive coverage are really optimised as v.h.f. receivers with h.f. as a bonus. For h.f. reception there are a number of simpler receivers. appearing on the market that are particularly suitable for those new to utilities. Typical examples are the excellent Lowe HF-150 and the Yaesu FRG-100, both of which have been reviewed in SWM.

The important characteristics are frequency coverage from at least 100kHz right through to 30MHz with minimum tuning steps of 10 to 15Hz. In addition, the receiver must have excellent frequency stability (especially for FAX) and be able to receive u.s.b. One other point to consider is that of computer control. When listening to a wide range of transmissions it can be very useful to be able to use your computer both to control the receiver's operation and store your favourite frequencies. A particularly neat combination can be found when using the HF-150 with the Modemaster decoder. This set-up brings the decoder and receiver into one co-ordinated package to give fully automated FAX reception.

Before I look at the various decoding options, let's just take a look at the type of information you can expect to be able to receive.

Press: There are a wide range of radioteletype (RTTY) press services operating throughout the h.f. bands. Most of these originate from the Middle East and eastern Europe with just a few from the Far East. Most of the more developed countries have now converted to satellite based distribution systems. In addition to RTTY services there just a few press FAX transmissions that send news photos. Most of these currently originate from South America.

Aeronautical: There are a few stations transmitting flight plans, some of whom use standard RTTY whilst others use more complex TDM or ARQ modes. These advanced modes are only available when using top-of-range decoders.

Meteorological: There is a vast range of information available from a limited amount of plain language forecasts to masses of Synoptic coded data. The Synoptic data can be decoded into plain text using systems such as the Synoptic decoder from ERA or Skyview Systems. There are also a very wide range of weather FAX images available from all over the world. These can be received very easily using a number of FAX reception packages.

Military: Although there are loads of these transmissions spread throughout the h.f. bands few can be decoded by the amateur. Many of the more modern systems use pseudo-random complex transmission modes that cannot be decoded with any of the amateur decoding systems on the market today. These transmissions do however, cause a lot of confusion with utility listeners as they sound for all the world like normal RTTY. The other snag with military transmissions is that even if you are able to decode the transmission system you may well find that the message itself is encoded!

Diplomatic: Many of these transmissions can be found using the more obscure modes. Like their military counterparts, message encryption is used extensively.

Maritime: This is perhaps one of the more popular transmission types and there's lots to decode. Transmission modes include c.w., RTTY and ARQ and primarily handle basic ship-to-shore communications.

Decoders

For decoding these signals you need to decide whether you want a stand alone unit or would prefer to use your own computer. For stand alone decoders, the units from ERA and Momentum Communications represent very good value and provide access to the most of the more popular modes. For more advanced stand alone units, take a look at the Universal range from Martyn Lynch, I recently reviewed most of the range and they proved to be very capable decoders. Another model worth investigating is the Wavecom W4010, though I'm not sure who's handling it now.

If you prefer to use computer based decoding there are a wide range of systems available. By far the most popular computer is the IBM PC or clone and these can be picked-up at very reasonable prices. The PC is very well supported through specialist packages from companies such as Comar, ICS, Lowe and Grosvenor.

To help give you a better idea on how to put together a station, next month I will include details of a variety of readers stations.

JVFAX -Update

My offer to supply copies of this excellent FAX and SSTV package almost proved to be has overwhelmingly popular - for the first few weeks I've been bashing out copies at the rate of a hundred a week!! Just so that I can keen my sanity, can I ask that you make sure vou send formatted disks - I can handle 720K or 1.44Mb. It is also not a good idea to send old or cheap disks as they often fail - I make every effort to ensure you get your own disk back so you won't lose out by sending a good disk.

Some readers have been using the program with slow 8088/86 computers and running into a few problems when trying to receive the **PIAB Schedule**

Werner Merz of Colchester has sent me an interesting schedule for the German press station PIAB Bonn. This station uses the FEC-A transmission mode running at 96 baud, so will only be available to those with the more advanced decoding systems.

| Time UTC | Frequency (MHz) | Callsign |
|-----------|-----------------|-----------------|
| 0830-1030 | 16.0138 | DGQ 21L5 |
| 0830-1030 | 20.4985 | DGU 50L2 |
| 0830-1030 | 15.9224 | DGP 92H3 |
| 1200-1400 | 20.5006 | DGU 50H1 |
| 1200-1400 | 23.691 | DGX 69L2 |
| 1445-1545 | 0.1237 | DCF42 |
| 1445-1545 | 11.1235 | DGL 26L2 |
| 1430-1630 | 18.7024 | DGS 70H3 |
| 1430-1630 | 20.0224 | DGU 20H3 |
| 1400-1600 | 13.5709 | DGN 57L1 |
| 1600-1800 | 11.112 | 9VE |
| 0230-0430 | 18.05 | 9V F 255 |
| 0230-0430 | 19.535 | 9VC91 |
| 1600-1800 | 7.9 | 9VF39 |

higher resolution FAX pictures. The solution is to alter the interrupt frequency using the configuration menu. By reducing this parameter you limit the number of dots per line and so reduce the demands on the processor.

Next tip is to make sure you set the Demodulator to '4-7 bits Comparator' using the configuration menu. Many newcomers make the mistake of setting the Demodulator to serial when using the simple interface.

Don't forget, JVFAX includes a host of amateur SSTV transmit and receive modes, but more of that later.

JVFAX Interface

One of the problems facing newcomers to JVFAX is getting hold of a suitable interface. If you are able to use a soldering iron and have some basic skills you will find that the simple comparator interface is quite easy to build. However, I know from experience that many listeners don't have any facilities for even simple construction. You will be pleased to know that help is at hand from a High Wycombe based electronics company

Pervisell Ltd are now taking regular adverts in *SWM* and have sent me a sample of their JVFAX interface. This is an uprated version of the JVFAX simple interface and features a faster Op-Amp to enable higher definition. Having tried the interface I can confirm that the performance is excellent with a noticeable improvement in resolution.

I also took the interface apart to check the build quality. I have to admit I was very impressed as the unit uses modern surface mount technology based around a high quality glass-fibre p.c.b. that mounts directly onto the 25-way D connector. This connector and the 3.5mm jack were of very good quality and the connecting cable was securely attached to the plugs. Perhaps the most amazing feature is the price - just £16.99 inclusive of VAT and postage! The only reason they can achieve such competitive prices is by combining the interface production with their main commercial operation, which is the manufacture of single chip microcontroller products for a major international companies.

An added benefit is that the JVFAX interface passes through the same quality check processes as their main core products. In fact the performance and quality is so good it's almost not worth building your own! The latest news is that they also have plans for a sophisticated interface that will give access to high resolution grey scale images. For more details contact Pervisell Ltd, 8 Temple End, High Wycombe, Bucks HP13 5DR. Tel: (0494) 443033. My thanks to Phil Perkins for the supply of the review samnle

Special Offers

I can offer a number of services that are designed to make life easier for the utility listener.

Perhaps one of the most popular is JVFAX v6.0. This software package for IBM PCs and compatibles gives access to the world of FAX and SSTV for very little outlay. For your copy just send me a blank, formatted 3.5" disk (720K or 1.44Mb), sticky return address label and three first class stamps. You don't need to send return mailers as disks are sent out in a suitable padded envelope. If you just request a copy of the program then the turn-round time is usually only a day or two, but if you ask questions in the letter please be prepared to wait about three or four days because I can't always answer the queries instantly.

Next in line comes the Day Watson Beginners Frequency List that has just been updated to version 1.94. I can also offer the latest Decode list of stations reported by regular readers. For either of these list just send three first or second class stamps and a sticky return address label to the address at the head of the column.

Of course, your logs and pictures are always welcome, they're what keeps the column going.

67 U 0 0 00 0 nn) 0

By Brian Oddy G3FEX, Three Corners, Merryfield Way, Storrington, West Sussex RH20 4NS

Medium Wave Chart

| əq (z) | Station | Country | Power (kW) | Listener | Freq (IcHz) | Station | Country | Power (kW) | Listener | Freq (kHz) | Station | Country | Power (kW) | Listener |
|------------------|--|-----------------------|---------------------|---|----------------|---|-----------------------------|----------------|---|---------------|--|----------------------|---------------|--|
| 20 | Hof-Saale (BR) | Germany | 0.2 | A,E*,G* | | RNE1 via ? | Spain | ? | E*,G*,L*,M*,0*,Q* | 1188 | Reichenbach(MDR) | | 5 | G,L* |
| | Hof/Würzburg (BR) Aln Beida | Germany Algeria | 0.2 | L" A,E*,G*,I*,L* | | Madrid(SER) Westerglen(BBC) | Spain UK | 20 | G*,L*,M*,Q* E*,M,N,O*,P,Q*,S | 1188 | Szolnok Munich(VDA) | Hungary Germany | 135 300 | M* B,G*,M*,N*,Q* |
| 31 | Akraberg | Faroe Is | 100 | G°,I | 819 | Batra | Egypt | 450 | E*,G*,L* | 1197 | Virgin vîa ? | UK | ? | H,I*,M*,N,O |
| 11 | Leipzig | Germany | 100 | A,E*,G*,L*,M*,Q* | | Toulouse | France | 50 | L*,M*,N*,0,0* | 1206 | Bordeaux | France | 100 | L*,M*,0*,S |
| | RNE5 via ? Beromünster | Spain Switzerland | 7 500 | D*,G*,L*,M*,O*,Q* A,G*,L*,N | | Trieste Warsaw | Poland | 25 300 | G* L*,M*,O* | 1206 | Wroclaw COPE via ? | Poland Spain | 200 | L*,Q* |
| | Wavre | Belgium | 150/50 | A.E*.G*,I*.L*, | 819 | San Sebastián(EI) | Spain | 5 | E*,G*,L*,M*,Q* | 1215 | Virgin via ? | UK | 2 | D.F.I.K.M&N.O.P.S |
| | | | | M*,N,O,P*,Q* | 828 | Hannover(NDR) | Germany | 100/5 | L*.M*,Q* | 1224 | Vidin | Bulgaria | 500 | M*,0* |
| | Solt | Hungary | 2000 | E*,G*,I*,L*,M*,Q* | 828 | Corca Dhuibhne Barcelona(SER) | Eire Spain | 1 50 | N E°,L°,N,Q° | | COPE via ? | Spain | ? | G*,L* M*.0 |
| | Conamara Sidi Bennour | Eire | 600 | E*,L*,N G*,L*,0* | | Nancy | France | 200 | L*.0*.0*.S* | 1233 | Liége Marseille | Belgium France | 5 | G ^s ,L [•] ,M [•] |
| 0 | Vitoria(EI) | Spain | 10 | G°,L° | 837 | COPE via ? | Spain | ? | G*,L*,M*,0*,Q* | 1242 | Virgin via ? | UK | ? | S |
| | | Algeria | 600 | G*,I*,L*,O*,Q* | 837 | Kharkiv | Ukraine | 150 | G* | 1251 | Marcali | Hungary | 500 | G*,M*,O*,P*,Q* |
| 9 | Thurnau (DLF) | Germany | 200 | A,D*,E*,G*,L*, M*,0,P* | 846 846 | Ostrava Rome | Czech Rep Italy | 30 540 | G* A.G*,L*,O*,Q* | 1251 | Tripoli Hulsberg | Libya Netherlands | 500 | L*.M*.0.0* |
| 9 | St Petersburg | Russia | 1000 | G* | | Berlin | Germany | 100 | M° | 1260 | SER via ? | Spain | 2 | G*,L*,M*,0* |
| B | Espoo | Finland | 100 | L. | 855 | RNET via ? | Spain | 125 | D*,G*,L*,M*,O*,Q* | 1269 | COPE via ? | Spain | ? | G°,L°,Q° |
| | Rostock(NDR) | Germany | 20 | M* G* | 864 | Santah | Egypt | 500 | G*,Q* A,L*,M*,N,O | 1278 | Strasbourg | France | 300 | G*,M*,O*,Q* |
| | Tirgu Jiu RNE5 via ? | Romania Spain | 200 | G*,L*,M*,O,P*,Q* | | Paris Socuellamos(RNE1) | France Spain | 300 2 | G*,L*,O*,Q* | 1278 | Dublin/Cork(RTE2) RFE via ? | Eire Czech Rep. | 10 400 | C*,D*,L*,N,O*.P,Q* A.G*,L*,M*,0 |
| | Cima di Dentro | Switzerland | 300 | L. | 873 | Frankfurt(AFN) | Germany | 150 | D*.G*.I.L*.M*.N*.O*.P*.Q* | | Lérida(SER) | Spain | 10 | G*,L*,M*,Q* |
| | Berlin | Germany | 100 | L*,M* | | Zaragoza(SER) | Spain | 20 | G°,M°,Q° | 1296 | Valencia(COPE) | Spain | 10 | D*,G*,L*,M*,D*,Q* |
| 7 | Tullamore(RTE1) | Eire | 500 | A,D*,E*,I,L*, N,O,P,Q*,S | 882 882 | COPE via ? Washford(BBC) | Spain UK | ? 100 | G*,L*,M*,Q* I,M,N,O,Q*,S | 1296 | Rebia Orfordness(BBC) | Sudan UK | 1500 | S M*.0 |
| 7 | Laayoune | Morocco | 50 | G* | | Alger | Algeria | 600/300 | G*,I*,L*,M*,N*,0*,P*,Q* | 1305 | Marche | Belgium | 10/5 | M* |
| 7 | RNE5 via ? | Spain | ? | L°,Q° | 891 | Hulsberg | Netherlands | 20 | L*,M*,0*,T* | 1305 | Rzeszów | Poland | 100 | G*,M*,Q* |
| | | Algeria | 400 | E. | | Vilamoura | Portugal | 10 | L° | 1305 | RNE5 via ? | Spain | ? | G*.L*.M*,Q*,S* |
| | Vidin Mühlacker(SDR) | Bulgaria Germany | 100 500 | G* A,E*,L*,M*,0* | | Milan COPE via ? | Italy Spain | 600 7 | B*,G*,L*,M*,Q* L*,M*,0*,Q* | 1314 | Kvitsøy Valladolid(RNE5) | Spain | 1200 | A.0*,L*,M*,N,O,P*,Q* G*,M*,Q* |
| | Schwerin(NDR) | Germany | 250 | Q* | 909 | Mallorca(RNE5) | Spain | 10 | G°,L* | 1323 | Leipzig(RMWS) | Germany | 150 | D*,G*,M*,N,Q*,T* |
| 3 | Riga | Latvia | 500 | Q* | 909 | Lisnagarvey(BBC2) | N Ireland | 10 | N | 1323 | Wachenbrunn | Germany | 1000/150 | 1. |
| 5 | Braga Barcelona(RNE5) | Portugal | 10 | L* E*,G*,L*,M*,P*,Q* | 909 | Brookmans Pk(BBC2 Moorside Ed.BBC2) | UK | 140 200 | 0°,S D | 1332 | Rome | Hungary | 300 300 | <u>G*.L*,M*,0*,0*,T*</u> M* |
| | Drf Wien | Spain Austria | 50 600 | Q*,S | | R Ljubljana | Slovenia | 200 600/100 | G*,L*,M*,0,Q* | 1341 | Lakihegy Lisnagarvey(BBC) | Hungary N Ireland | 100 | J*,N,O,P,Q*,S |
| 5 | Paris(FIP) | France | 8 | G,I,M* | 918 | Madrid(R Int) | Spain | 20 | L*,M*,N,O*,Q* | 1341 | Tarrasa(SER) | Spain | 2 | G* |
| 5 | Madrid(RNE1) | Spain | 200 | D*,E*,G*,L*, | | Timimoun | Algeria | 5 | L. | 1350 | Nancy/Nice | France | 100 | D*,L*,M*,N,O,Q*,S |
| | Dumfries/BBC Coast | UK | 2 | M*,0*, P* ,0* | | Wolvertem Evora(RRE) | Belgium Portugal | 300 | L*,M*,N,O,P*,Q*,S | 1350 | Cesvaine/Kuldiga Melilla | Latvia Morocco | 50 | G L°.0* |
| | Dumfries(BBC Scot) Frankfunt(HR) | Germany | 1000/400 | N A,D°,E°,L°, | | Evora(RME) | Turkey | 1 200 | ŀ | | Arganda (RNE-FS) | Spain | 5 600 | L*,0* |
| | | Soundary | | M*,N*,0*,0* | 936 | Bremen | Germany | 100 | G*,L*,M*,N,Q* | 1368 | Foxdale(Manx R) | loM | 20 | H*,I*,L*,M,N,O*,P,Q*, |
| | Dujda-1 | Morocco | 100 | A,G*,L°,Q* | 936 | Venezia | Italy | 20 | 0* | 1377 | Lille | France | 300 | A,0*,L*,M.N,0,0*,S |
| | Muge | Portugal | 100 | G°,L°,M°,Q° | 936 936 | Agadir RNE5 via 2 | Morocco | 600 7 | L* G*,L*,M*,Q* | 1377 | Porto Ukraine | Portugal | 10 | 6* 6* |
| 3 | Lyon Sevilla(RNE5) | France Spain | 300 | M°.N.0°.S E°.G°.L°.M°.0° | | RNE5 via ? Toulouse | Spain France | 300 | L*.M*,0,0*,S | 1377 | | Ukraine | 50 | L° |
| 3 | Newcastle(BBC4) | UK | 2 | E*,M* | 954 | Brno(Dobrochov) | Czech Rep | 200 | M°,0°,0° | 1386 | Kaliningrad | Russia | 500 | A.G*.H*.J*.M*.N.O.Q |
| 1 | Athlone(RTE2) | Eire | 100 | A,C*,D*,E*,I,L, | 954 | Madrid(CI) | Spain | 20 | D*,G*,L*,M*,O*,Q*,S | 1395 | Lushnje(Tirana) | Albania | 1000 | G*,M*,P*,Q* |
| , | Sebaa-Aioun | Morocco | 300 | I,N,O,P,Q*,S G*,M* | 954 963 | Trabzon Pori | Turkey Finland | 300 600 | G°,L°,M°,0°,Q° | | Brest Dnepropetrovsk | France Ukraine | 20 | D*,L*,M*,0,Q*,S G* |
| | | Spain | 10 | G*.Q* | | Paris | France | 8 | M* | 1413 | RNE5 via ? | Spain | ? | L.0. |
| | Wavre | Belgium | 80 | A,E*,L*,N*,O,P*,Q* | | Tir Chonaill | Eire | 10 | L*,N,0* | 1413 | Pristina | Yugostavia | 1000 | M* |
| | Batrah | Egypt | 2000 | G°,L° | | Seixal(RRE) | Portugal | 10 | L. | | Alger | Algeria | 50/25 | G*,L*,0* |
| | RNE1 via ? Barcelona(OCR) | Spain Spain | 10 50 | G*,L*,O* E*,G*,M*,Q* | | Hamburg(NDR) RNE1 via ? | Germany Spain | 300 | A.D*,L*,M*,N*,0 M*,0* | 1422 | Heusweiler(SR) | Germany | 1200/600 | D*,E*,J*, L*,M*,N,O,P*,Q* |
| | | Germany | 100 | E* | | Mykolayiv | Ukraine | 500 | G*,L* | 1440 | Mamach(RTL) | Luxembourg | 1200 | AL.M.N.O.P.Q.S |
| 5 | Vigra | Norway | 100 | D*,L*,M*,N,Q* | 981 | Alger | Algeria | 600/300 | D*,E*,G*,L*,M*,P*,Q* | | Dammam | Saudi Arabia | 1600 | G°,M° |
| | Praha(Liblice) | Czech | 1500 | G,L*.M*,0,Q* | 981 | Megara | Greece | 200 | A*.M* | 1449 | Berlin | Germany | 5 | 0- |
| 3 | RNE1 via ? | Spain | 1 | A,D*,E*,G*,L*, M*,N,P*,Q* | 981 990 | Coimbra Berlin | Portugal Germany | 10 300 | G° G,M° | 1467 | Monte Carlo(TWR) Wien-Bisamberg | Monaco Austria | 600 | D*,I*,L*,M*,O*,P*,Q*, G*,M*,O*,P*,Q* |
| 3 | RNE1 via ? | Spain | 10 | G°,L°,M° | 990 | Potenza | Italy | 10 | G | | Sanandaj | Iran | 200 | G* |
| | Orlordness(BBC) | UK | 500 | E*,I,M*,N*,O,P | 990 | Bilbao(SER) | Spain | 10 | D*,E*,G,L*,M*,Q* | 1485 | Augsburg(AFN) | Germany | 1 | L. |
| | | Germany | 250 | E*,L*,M*,0* | 990 990 | Redmoss(BBC Scot) Tywyn(BBC2) | UK | 1 | M* N | 1485 | SER via ? Bournemouth(BBC1 | Spain | 2 | 6*,L*,M*,Q*,S |
| | Napoli Madrid(RNE5) | Italy Spain | 120 20 | G*,L*,M*,N*,0* | 999 | Schwerin (RIAS) | Germany | 20 | G*,M* | 1494 | Clermont-Ferrand | France | 20 | E*,G*,L*,M*,O,P*,Q*,S |
| | | UK | 2 | 1,N,P,Q* | 999 | Torino | Italy | 20 | G | 1494 | St Petersburg | Russia | 1000 | G*,L*,M*,0,Q* |
| | Bodenseesnder(SWF) | | 300/180 | D*,E*,G*,M*,N*,Q*,S | | Madrid(COPE) | Spain | 50 | G,L*,M*,Q* | 1503 | Stargard | Poland | 300 | E,I*,J*,L*,M*,Q* |
| | R Vilnius Lisboa | Lithuania Portugal | 500 135 | G,M*,Q* G*,L*,0*,Q* | 1008 | Las Palmas(SER) Revo(Hilv5) | Gran Canaria Netherlands | 400 | G*,L*,M* A,L*,M*,O,P*,Q* | 1503 | RNE5 via ? Wolvertem | Spain Belgium | 600 | A,D*,E,I*,L*, |
| | | Spain | 10 | D*,E*,G,L* | 1017 | | Germany | 600 | D*,E*,I,L*,M*,N,O,P*,Q*,S | 1312 | 4401401Cin | Deigiun | 000 | M*,0,P*,Q*,R*,U* |
| | Marseille | France | 600 | A,E°,G°,L°,M°, | | RNE5 via ? | Spain | ? | G°,L°.M° | | Jeddah | Saudi Arabia | 1000 | G*.L* |
| | | | 600 | N*,0*,P*,Q* | | Graz-Oobl SER via ? | Austria Spain | 100 | M*,0* | | R Ukraine Int | Ukraine | ? | L. |
| 1 | Sevilla(RNE1) | Spain | 500 | D*,E*,G*,L*, M*,N*,O*,Q* | | Tallinn | Estonia | r 500 | G*,L*,Q* Q* | 1521 | R Beijing Kosice(Cizatice) | China Slovak Rep | 600 | M*.0*.0* |
| 1 | Beograd | Yugoslavia | 2000 | A,E*,G*,L*, | 1035 | Milan | Italy | 50 | G | 1521 | Manresa(SER) | Spain | 2 | G*1*0*0* |
| 1 | | | | M*.N*,0*,Q*,T* | 1035 | Lisbon(Prog3) | Portugal | 120 | D*,E*,L*,M*,O*,Q* | 1530 | Vatican R | Italy | 150/450 | E*,I*,L*,M*,O*,Q*,S* |
| | Berlin | Germany | 250 | L* | | Dresden | Germany | 250 | M*,0*.P* | | Mainflingen(DLF) | Germany | 700 | D*,E,L*,M*,N,O,P*,Q* |
| | Tortosa(RNE1) Droitwich (BBC5) | Spain UK | 2 | M* D.E,0*,P,Q*,S | | Sebaa-Aioun San Sebastián(SER) | Morocco Spain | 300 | G*,L* D*,G*,L*,M*,Q* | | Valladolid(SER) LVD de Sahara | Spain Morocco | 7 | <u>G°,0</u> * |
| | Flensburg (NDR) | Germany | 5 | A,E°,M° | 1053 | Zarogoza(COPE) | Spain | 10 | G*,L*,M* | 1557 | Nice | France | 300 | D*,E*,L*,M*,Q* |
| | Monte Carlo | Monaco | 300 | C*,G*.M* | 1053 | Droitwich(BBC1) | UK | 150 | D,O,P,S | 1566 | Samen | Switzerland | 300 | G* |
| | Presov | Slovak Rep | 400 | G" | | Kalundborg | Oenmark Portugal | 250 | D*,L*,M*,N,O*,Q* | 1566 | Sfax | Tunisia | 1200 | L. |
| | Zamora(RNE1) Rennes 1 | Spain France | 10 300 | D*.E*,G*,L*,M*,O* A,G,H,L*,M*,N,O,Q* | | Norte Prague | Portugal Czech Rep | 100 60 | G*,Q* G* | 1575 | Genova SER via ? | Italy Spain | 50 5 | E*,G*,L*,M*,0*,Q* L*,0,Q* |
| | Heidelberg | Germany | 5 | L°.M° | 1071 | Brest | France | 20 | D*,0 | 1575 | Vilanova(OCR) | Spain | 5 | l. |
| I | Laayoune | Morocco | 600 | G*,L*,0*,Q* | | Lille | France | 40 | A,M* | 1584 | SER via ? | Spain | 2 | G*,L*,M* |
| | Murcia(COPE) | Spain | 5 | D*,G* M*.0 | | Bilbao(EI) Katowice | Spain Poland | 5 1500 | L*,M*,0,0* M*,0*,0* | 1593 | Langenberg(WDR) | Germany | 400/800 | D*,E*,L*,M*, N*,O*,P*,Q*,S |
| | Langenberg Lisnagervey(BBC4) | Germany N Ireland | 200 | D,N* | | Toledo(OCR) | Spain | 5 | G*.L* | 1593 | Baneassa | Romania | 14 | G* |
| 1 | Norte | Portugal | 100 | G°,L°,M°,Q° | 1080 | SER via ? | Spain | ? | D*,G*,L*,M*,O,Q* | 1602 | SER via ? | Spain | ? | G*,L*,0*,Q* |
| 1 | Sfax | Tunisia | 200 | 0* | | Krasnodar Deseteren Diverset | Russia | 300 | L* | | Vitoria(EI) | Spain | 10 | G*,L*,N*,Q* |
| | Lots Rd, London(BBC4) | | 0.5 | C,E,Q*.S C*.E*,L*,M*, | | Brookmans Pk(BBC1) Lisnagarvey(BBC1) | UK | 150 10 | 0,S N | 1611 | Vatican R | Italy | 15 | G* |
| 1 | Cork(RTE1) | Eire | 10 | N,0°,P,Q°,S | 1089 | Moorside Edge(8801) | UK | 10 | D | Nota | Entries marked * wor | e looped during | darkness | All other entries were |
| | RNE1 via ? | Spain | ? | D*,G*,L*,M*,O*,Q* | 1098 | Nitra(Jarok) | Slovak Rep. | 1500 | M*,0*,0* | | during daylight or at | | | |
| | Poznan | Poland | 300 | G*,0*,Q* | 1098 | RNE5 via ? | Spain Germany | 7 40 | G*,LO*,M*,Q* D*,G,L*,M*,P*,Q* | - 48-1 | , g | | | |
| 1 | Barcelona(RNE1) | Spain | 500 | D*,E*,G*,L*, M* 0* 0* 5* | | Munich(AFN) RNE5 via ? | Spain | 40 | G*,L*,M*,0,Q* | 1.0.4- | 0.00 | | K.P | Kilgore, Co Londonderr |
| 1 | Flevo(Hilv2) | Netherlands | 400 | M*,0*,0*,S* A,E*,H,L*,M*, | 1107 | Wallasey(BBC1) | UK | 0.5 | D,N | Listen | ers: Bardy, N London. | | | Kilgore, Co Londonderr gan, Lisnaskea. |
| T | the second second | | 1 | N,0,P*,0*,S* | 1116 | Bari | italy | 150 | G*,M*,0* | | Barr, Sunderland. | | | jan, Lisnaskea. AcKeown, Newry, |
| | Cádiz(RNE5) | Spain | 10 | G*,L*,M*,Q* | | Pontevedra(SER) | Spain | 5 | G°,L°,M°,Q° | | Boutell, Dovercourt. | | | cPhillips, Co Monagha |
| | Braunschweig(OLF) | Germany | 800/200 | D*,E*,L*,M*, N*,O,P*,S* | | La Louvière RNE5 via ? | Belgium Spain | 20 | D*,M*,Q* G*,L*,Q* | D:Mar | tin Dale, Stockport. | | O:George | Millmore, Wootton IoW |
| ;] | Bilbao(EI) | Spain | 5 | E°,H°,L°,M°,0° | 1125 | Llandrindod Wells | UK | 1 | N* | | Eaton, Woking. | | P:Sid Mor | ris, Rowley Regis. |
| 1 | Redruth(BBC4) | UK | 2 | M* | 1134 | Zadar | Croatia | | G*,M*,0*,P*,Q* | | Griffiths, Inverness. | | | Price, Shrewsbury. |
| | Dakar | Senegal | 400 | R* | | COPE via ? | Spain | 2 | G*,L*,M*,Q*,T* | | y Haynes, Bushey He | | | berts, Quebec, Canada |
| 1 | Sottens | Switzerland | 500 | D*,E*,G*,L*,M*, | | AFN via ? Stuttgart(AFN) | Germany Germany | 1 10 | L*,0* M* | | on Hockenhull, E Bris | t01. | | yth, Co Fermanagh. |
| 1 | Enniskillen(BBC4) | N Ireland | 1 | N*,0*,P*,Q* M*,N,S | | Messina | Italy | 6 | M*.0* | | a Hughes, Morden. Jerick Illman, Oxted. | | | vnsend, E London. Vood, Elgin. |
| | Agadir | Morocco | 50 | G* | 1143 | COPE via ? | Spain | 2 | 6°,L°,Q° | J.NII0 | ACTION MINIMUM, UXIED. | | O'ONIGU A | 1000, Eigin. |
| | RNE1 via ? | Spain | ? | D*,E*,G*,L*,M*,O*,Q* | 1152 | RNE5 via ? | Spain | 10 | L*.M*,Q* | | | | | |
| H | Burg | Germany | 1000 | A,E*,G*,L*,M*,N,P*,Q* | 1161 | Strasbourg(F Int) | France | 200 | L*.M*,N*,Q* | Mar | 0 | . frances | nice : | n klin |
| 5 | Miramar(R Porto) | Portugal Syria | 100 | E*,G*,L*,M*,Q* G*,L* | | San Sebastián(El) Vila Real | Spain Portugal | 50 10 | G°,L°,Q° L°,M°,Q° | | :e: I.w. & m.v | | | , |
| 3 | Ternic | France | 300 | G*,L* M*,0 | | Beli Kriz | Slovenia | 300 | L*,M*,U* | S.W | in MHz; Tin | ne in UTC | (=GM | T). |
| 4 3 3 3 | Tartus Limoges | | | | | Thessaloniki | Greece | 50 ? | A*,L* | | | | | |
| 33322 | Limoges Lingen(NDR) | Germany | 5 | L°,M° | | | | | | | | | | d in the |
| 333222 | Limoges Lingen(NDR) Sevilla(SER) | Germany Spain | 5 20 | D*,E*,G*,L*, | 1179 | SER via ? | Spaln | | L*,M*,Q* | | ess stated, a | | mpile | d in the |
| 33322222222 | Limoges Lingen(NDR) Sevilla(SER) Londonderry(BBC) | Germany | 5 20 1 300 | | 1179 | | | ? 600 | L*,M*,Q* A,D*,H*,L*, M*,N,O,P*,Q*,S | | ess stated, a r week peric | | mpile | d in the |

A lthough the time system used in the UK changes from Greenwich Mean Time (GMT) to British Summer Time (BST) on March 27, listeners should not alter the clock by their receiver.

International broadcasters refer to the times of their transmissions in Universal Coordinated Time (UTC), which for most practical purposes is the same as GMT. All times quoted in LM&S are in UTC, so when sending in a contribution please be sure to state the times in UTC and **not** BST.

Long Wave Reports

The broadcasts from nine l.w. stations in Europe and N Africa reached Canada at night over the Christmas period! On December 29 **Alan Roberts** (Quebec) heard the BBC shipping forecast on 198kHz. The combined signal from Droitwich (500kW), Burghead (50kW) and Westerglen (50kW) was SI0222 at 0030UTC. He says, "After 30 years of N American life it was nice to hear the likes of Dogger, Fastnet, Irish Sea, Rockall, etc., again". The other transatlantic signals that he heard are in the chart, most were heard just after midnight and rated SI0222, but the signal from Allouis, France on 162kHz peaked SI0333 at 0458.

Medium Wave Reports

Although an impressive list of m.w. transatlantic signals was compiled in December by **Paul Logan** in Lisnaskea, Co Fermanagh, he found conditions less favourable than in November. The best night proved to be December 27, when the signal from CJYQ in St. John's, on 930kHz peaked a remarkable SI0555.

In contrast, CJYQ was only SINPO 13321 at 0330 by **Ron Damp** in Worthing on December 19. The report from **Ted Bardy** in N London also indicated poor reception of their signals that night, whereas the previous night it was 34444 at 0350. Frequent checks by **Roy Patrick** in Derby revealed that CJYQ could often be heard around 2350, a useful tip for anyone about to try this aspect of our hobby.

Ron Galliers (Islington) listened to a New Year party on 930kHz and suspected it was from CJYQ, but it proved to be CFBC in St.John's, NB! By 0108 the signal was 33223 and peaked 43323 later. CFBC was also heard for the first time by **Darran Taplin** in Brenchley. It was just audible at 2250 but an ident could not be obtained until 0345. By that time it rated 3333. He says, "One thing I cannot understand is why I did not hear CJYQ on that frequency".

Good signals from WBBR in New York on 1130 were noted by several listeners. **Gerry Haynes** (Bushey Heath) logged them as 34422 at 0130. Surprising as it may seem, **John Parry** (Northwich) found they were still audible one morning at 0815!

Several listeners in the UK picked up the sky wave signals from stations in N Africa and the Middle East after dark, see chart. BBC R Sussex and BBC R Surrey have

BBC R Sussex and BBC R Surrey have formed a new station called BBC R Sussex and Surrey. It is based in Guildford so that new studios there can be used to advantage. The Brighton premises are to house a bi-media news bureau. Offices in other Sussex towns will be opened later.

Short Wave Reports

The **25MHz (11m)** band is still used by four broadcasters to reach Africa. There were no reports to indicate how well they are received there, but a few listeners in the UK logged them via back scatter and other modes. R Norway Int, Oslo 25.730 (Norw 1300-1329) was 25412 at 1328 by **Eddie McKeown** in Newry; R Denmark via RNI 25.730 (Da 1330-1355) 25432 by **Fred Pallant** in Storrington; RFI via Allouis 25.820 (Fr 0900-1555) 35543 at 1206 by **David Edwardson** in Wallsend; R Nederland via Flevo 25.970 (Du 1030-1125, Sun only)

Short Wave Magazine, March 1994

Local Radio Chart

| Freq (kHz) | Station BBC | ILR/ (kW) | q.r.m.e | Listener |
|---------------|------------------------|--------------|---------|---------------------|
| 558 | Spectrum R | 1 | 7.50 | B,F,I*,N,O,P,R |
| 585 | R Solway | В | 2.00 | F,L,M,O,P |
| 603 | Chehanham(CO603) | 1 - | ? | F,N,O,P,R |
| 603 | Invicta SG (Coast) | 1 | 0.10 | B,F,I°,R |
| 630 | R Bedfordshire(3CR) | В | 0.20 | 8,0*,F,H,N,O,P |
| 630 | R Cornwall | В | 2.00 | N |
| 657 | R Chwyd | В | 2.00 | B,F,O,P,R |
| 657 | R Cornwall | B | 0.50 | N |
| 666 | OevonAir R | 1 | 0.34 | F,N,R |
| 666 | R York | B | 0.80 | B,F,P |
| 729 | BBC Essex | B | 0.20 | B,F,N,O,P,R |
| 738 | Hereford/Worcester | В | 0.037 | F.O.P.R |
| 756 | R Cumbria | В | 1.00 | F*,L,M |
| 756 | R Maldwyn | 1 | 0.63 | F,O,P,R |
| 765 | BBC Essex | B | 0.50 | B,0*,F.N,0,P,R |
| 774 | R Kent | В | 0.70 | B,F,N,R |
| 774 | R Leeds | 8 | 0.50 | F |
| 774 | Gloucester (3CSG) | 1 | 0.14 | N,O,P |
| 792 | Chiltern (S. Gold) | 1 | 0.27 | B,F.I*,N,O,P.R |
| 792 | R Foyle | B | 1.00 | M,Q* |
| 801 | R Devon | B | 2.00 | B.D*,F*,G,H,M,N,P,R |
| 828 | Chiltern (S. Gold) | 1 | 0.20 | 8,F,I*,R |
| 828 | R WM | B | 0.20 | 0.P |
| 828 837 | 2CR (CI. Gold) | B | 0.27 | F*.N,R |
| 837 | R Cumbria/Fumess | B | 1.50 | F.M B,F,N,O,P,R |
| 855 | R Leicester R Devon | B | 1.00 | F.N |
| 855 | R Lancashire | B | 1.50 | C,L,M |
| 855 | RNorfolk | 8 | 1.50 | B,F,R |
| 855 | Sunshine R | | 0.15 | F.M.O.P.R |
| 873 | R Norfolk | 8 | 0.30 | B,F,I,N,R |
| 936 | Brunel R (Cl. Gold) | Ĩ | 0.18 | F.N.P.Q.R |
| 945 | R Trent (Gem AM) | li | 0.20 | B,C,F,K*,L*,M*,O,P |
| 954 | DevonAir (Cl. Gold) | li | 0.32 | F.N.R |
| 954 | R Wyvern (WYVN) | li – | 0.16 | A,F,M*,0,P,R |
| 990 | WABC (Nice & Easy) | li – | 0.09 | B,F°,O,P |
| 990 | R Aberdeen | B | 1.00 | F.L.Q |
| 990 | R Devon | в | 1.00 | F.N. |
| 990 | Hallam R (Gt. Yorks) | 1 | 0.25 | В |
| 999 | R Solent | B | 1.00 | B,F,N,R |
| 999 | R Trent (Gem AM) | 1 | 0.25 | B,F,P,R |
| 999 | Red Rose (Gold) | 1 | 0.80 | L,M,P |
| 1017 | Beacon R (WABC) | 1 | 0.70 | C,F,I,K,M,D,R |
| 1026 | Downtown R | 1 | 1.70 | K,M,Q |
| 1026 | R Cambridgeshire | В | 0.50 | B,F,I,R |
| 1026 | R Jersey | B | 1.00 | F,I,N,R |
| 1035 | NorthSound R | 1 | 0.78 | F,K* |
| 1035 | R Kent | В | 0.50 | B.F.N.R |
| 1035 | R Sheffield | B | 1.00 | F |
| 1035 | West Sound R | 1 | 0.32 | K,L,M |
| 1107 | | 1 | 1.50 | B*,F,K,L*,M* |
| 1116 | | B | 1.20 | 8,C,F,K*,L*,M,O,P,R |
| 1116 | | В | 0.50 | B,F,N,R |
| 1152 | | 1 | 3.00 | G*,0,P |
| 1152 | | 1 | 23.50 | B.F.I*,N.R |
| 1152 | | 1 | 1.50 | C,P |
| 1152 | | 1 | 0.83 | B,L*.R |
| 1152 | | 1 | 3.06 | K,M |
| 1161 | Brunel R (Cl. Gold) | 1 | 0.16 | F.P |
| 1161 | R Bedfordshire(3CR) | B | 0.10 | B,F |
| 1161 | R Sussex & Surrey | В | 1.00 | B,F,N |

SI0253 at 1050 by **Kenneth Buck** in Edinburgh. From time to time the broadcasts from RNI and RFI have been heard by Alan Roberts in Quebec, but R Nederland has not been heard because much of the N Atlantic path is still in darkness at 1030UTC.

More favourable conditions have prevailed in the **21MHz (13m)** band and signals from several continents have reached here in the day. R Australia's broadcasts to S Asia were heard on three frequencies: 21.525 (Eng 0100-0900) logged as 34333 at 0737 in Bushey Heath & 21.725 (Eng 0900-1100) 44434 at 1000 by **Simon Hockenhull** in Bristol both from Darwin and 21.595 from Carnarvon (Eng 0100-0900) SI0233 at 0850 in Edinburgh.

Also heard here in the morning were R Japan via Moyabi 21.575 (Eng to Eu, M East 0700-0900) 35222 at 0722 in Newry; R Pakistan, Islamabad 21.520 (Eng to Eu 0800-0845) 54344 at 0805 by **Chris Shorten** in Norwich; BSKSA Riyadh 21.490 (Ar to SE Asia 0900-1200) 45444 at 0950 by **Darren Beasley** in Bridgwater; R Pakistan, Islamabad 21.520 (Eng to Eu 1100-1120) 43333 at 1100 by **Sheila Hughes** in Morden; UAE R, Abu Dhabi 21.735 (Ar to ? 0800-1155) SI0333 at 1105 by **Bill Clark** in Rotherham; R Moscow Int 21.450 (Eng WS 0700?-1300) SI0444 at 1200 by **Tom Smyth** in Co Fermanagh; Vatican R, Italy 21.710 (Port, Sp to S Am 1045-1215) 54444 at 1200 by **Robert Connolly** in Kilkeel.

After mid-day, RFI via Fr Guiana? 21.645 (Eng to C Am? 1200-1255) was 45554 at 1211 in Wallsend; HCJB Quito 21.455 (Eng, u.s.b.+ p.c.) 35454 at 1500 by Ronald Kilgore in Co Londonderry; BBC via Ascension Is 21.660 (Eng to Africa 0730-1745) 34333 at 1631 by Rhoderick Illman in Oxted; WYFR via Okeechobee 21.615 (Eng, Ger to Eu, Africa 1600-1800) S10233 at 1730 by Phil Townsend in E London; also 21.500 (Eng to Eu, Africa 1700-1900) S10333 at 1825 by Sid Morris

| Freq | Station | ILR/ | e.m.r.p | Listener |
|-------|------------------------|------|---------|------------------------------------|
| (kHz) | BBC | | | |
| 1161 | RTav | | 1.40 | K*,L*,M* |
| 1161 | Humberside(Gt. Yorks) | i | 0.35 | K* |
| 1170 | GNR Teeside | | 0.33 | K*,L* |
| 1170 | Portsmouth (SCR) | | 0.32 | F".N |
| 1170 | R Orwell (SGR) | 1 | 0.12 | B.F* |
| 1170 | Signal R (S. Gold) | | 0.20 | C,F*,K*,O,P |
| 1242 | Invicta Sound(Coast) | | 0.20 | B.F.I*.0*.R |
| 1242 | isle of Wight R | - | 0.50 | F,L*,N |
| 1242 | Saxon R (SGR) | li – | 0.30 | B,F,K*,L*,R |
| 1260 | Brunei R (Cl. Gold) | 1 | 1.60 | F,M*,N,R |
| 1260 | Sunrise R | 1 | 0.29 | B.F.O.R |
| 1260 | Marcher Sound (Gold) | i i | 0.64 | C,F,L*,P |
| 1278 | Bradford (Gt. Yorks) | | 0.43 | F.Q |
| 1305 | Barnsley (Gt. Yks) | i | 0.15 | B,C,F,P |
| 1305 | Red Dragon (Touch) | i | 0.20 | Fe |
| 1303 | R Bristol (Som, Sound) | B | 0.63 | F*,L* |
| 1323 | Brighton (SCR) | 1 | 0.50 | B,F,L*,N,R |
| 1332 | Hereward R (WGMS) | | 0.60 | B.F.R |
| 1332 | Wiltshire Sound | B | 0.30 | F.G.L*,N.P.R |
| 1359 | Essex R (Breeze AM) | 1 | 0.28 | B,F,L*,M*,R |
| 1359 | Mercia Soundixtra AMI | 1 | 0.27 | F.O.P |
| 1359 | Red Dragon (Touch) | i - | 0.20 | F,G,L*,M |
| 1359 | R Solent | B | 0.85 | FL*N.B |
| 1368 | R Lincolnshire | B | 2.00 | A,B,C,F,L* |
| 1368 | R Sussex & Surrey | B | 0.50 | B.F.N.R |
| 1368 | Wiltshire Sound | 8 | 0.10 | FL*N |
| 1413 | Sunrise R | i i | 0.125 | B.D.F.I.N |
| 1431 | Essex R (Breeze AM) | i | 0.35 | B.F.L*.M*.N.R |
| 1431 | R 210 (Cl. Gold) | ĥ | 0.14 | F,L*,N,R |
| 1449 | | B | 0.15 | B.I.L*,M*,N.P.R |
| 1458 | R Cumbria | 8 | 0.50 | L*,M |
| 1458 | R Newcastle | B | 2.00 | K |
| 1458 | Sunrise R | Ĩ | 50.00 | B.C*,D,E,F*,I,J*,K*,L*,R |
| 1476 | County Sound | li – | 0.50 | B,F,I*,K,L*,M*,N,Q*,R |
| 1485 | R Humberside | B | 1.00 | B,E,F,K*,L* |
| 1485 | R Merseyside | B | 1.20 | F*.K*.L*.M.O |
| 1485 | R Sussex & Surrey | B | 1.00 | B,F,N,R |
| 1503 | R Stoke-on-Trent | B | 1.00 | B,F,K,L*.M*,0,Q* |
| 1521 | Reigate (Cty Sound) | 1 | 0.64 | B.F.I*.K*.L*.M*.N.P.R |
| 1530 | Sheffield (Gt. Yks) | 1 | 0.74 | F,K*,L*,M* |
| 1530 | REssex | B | 0.15 | B.F.N.R |
| 1530 | R Wyvern (WYVN) | 1 | 0.52 | F,N,O,P |
| 1548 | Capital R (Cap G) | 1 | 97.50 | B,F,*,N,Q,R |
| 1548 | Liverpool (City G) | 1 | 4.40 | L*,M |
| 1548 | R Forth (Max AM) | 1- | 2.20 | B*,F*,K,L* |
| 1557 | Chiltern R (Gold) | 1 = | 0.76 | K.0 |
| 1557 | Southampton (SCR) | 1 | 0.50 | F,K*,L*,N,R |
| 1557 | R Lancashire | 8 | 0.25 | K°,L°,Μ,Q° |
| 1557 | Tendring (Mellow) | 1 | ? | B,F |
| 1584 | | 1 | 0.04 | Ł. |
| 1584 | R Nottingham | B | 1.00 | B,F,L* |
| 1584 | R Shropshire | B | 0.50 | F.O,P |
| 1584 | RTay | 1 | 0.21 | F,K,L ^o ,M ^o |
| 1602 | R Kent | B | 0.25 | B,F,K*,L*,M*,N,O,P,R |

Note: Entries marked * were logged during darkness. All other entries were logged during daylight or at dawn/dusk.

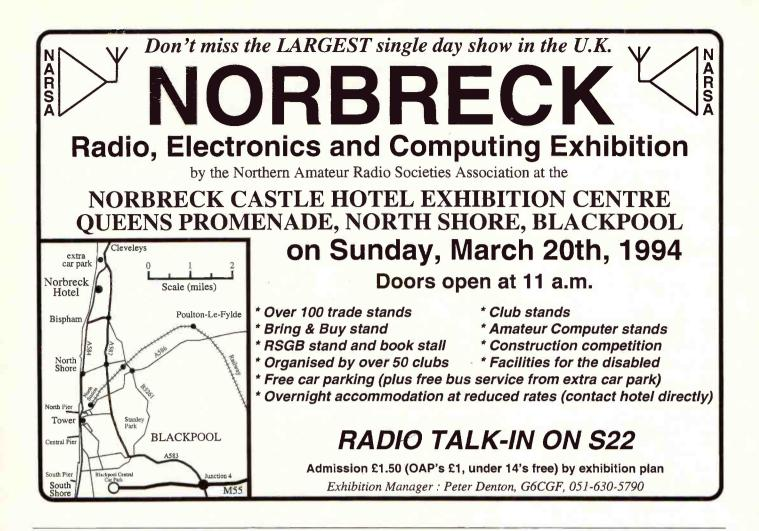
Listeners: A'Leo Barr, Sunderland. B'Clive Boutell, Oovercourt. C'Martin Dale, Stockport. D'John Eaton, Woking. E'Alec Griffiths, Inverness. F/Gerry Haynes, Bushey Heath. G/Francis Hearne, N Bristol. H'Simon Hockenhull, E Bristol. I:Sheial Hughes, Morden. J:Rhoderick Illman, Oxted. K:Ross Lockley, Striling. LEddie McKeown, Newry. M:Mary McPhillips, Co Monaghan. N:George Millmore, Wootton, I.O.W. O:Sid Morris, Rowley Regis. P:Martin Price, Shrewsbury. Q:Tom Smyth, Co Fermanagh. R:John Wells, East Grinstead.

in Rowley Regis; R Nederland via Bonaire 21.590 (Eng to W Africa 1730-2025) 45433 at 1950 in Brenchley.

R Australia has also been reaching the UK in the **17MHz (16m)** band. Their Darwin broadcast to S Asia on 17.695 (Eng 0700-0900) was heard by **Cyril Kellam** in Sheffield. While beaming to S Asia from Carnarvon on 17.750 (Eng 0700-0900) the signal was 34333 at 0736 in Bushey Heath.

In the morning the occupants of this band include R Pakistan, Islamabad 17.900 (Eng to Eu 0800-0845) 44444 at 0800 in Morden; R Japan via Yamata 17.860 (Eng to Oceania 0900-1000) 33433 at 0930 by **Mary McPhilips** in Co Monaghan; Voice of Greece, Athens 17.525 (Gr, Eng to Aust 0800-0950, to Japan 0950-1050) 44544 at 0950 by **Martin Dale** in Stockport; Africa No.1, Gabon 17.630 (Fr, Eng to W Africa 0700-1600) SI0222 at 1007 in Rotherham; R Pakistan 17.900 (Eng to Eu 1100-1120) SI0212 at 1100 in Co Fermanagh; Israel R, Jerusalem 17.575 (Eng to W Eu, USA 1100-1130) 3333 at 1103 by **Leo Barr** in Sunderland; BBC via Woofferton 17.640 (Eng to E Eu, India, Africa 0800-1500) 21211 at 1115 by **Peter Pollard** in Rugby.

Later, AIR via Delhi? 17.387 (Tam to SE Asia 1115-1245) was 32332 at 1220 in Kilkeel; RCI via Sackville, 17.820 (Eng to Caribbean 1300-1400) 54444 at 1310 in Norwich; BBC via Limassol 17.895 (Eng to E Africa 1400-1530) 54434 at 1408 in Co Londonderry; BBC via Ascension Is 17.880 (Eng to Africa 1400-2030) 24322 at 1512 in Islington; HCJB Quito 17.890 (Eng to USA 1130-1600) 23332 at 1545 by **Micheal Griffin** in Ross-on-Wye; RTM Tanger, Morocco 17.595 (Fr to M East, N Africa 1400-1700) 55544 at 1620 in Brenchley; WEWN, Birmingham, 17.510 (Eng to Eu 1600-1700) 53544 at 1650 in Bridgwater; HCJB Quito 17.790 (Eng to Eu





Second Hand Equipment Available, Part Exchange Welcome.

L: OR FAX: 0603 788

Prop: P. Gunther G4XBT, 95 Colindeep Lane, Sprowston, Norwich, Norfolk NR7 8EQ. VAT No. 595 1239 21

Long Wave Chart

| Freq (icHz) | Station | Country | Power (IcW) | Listener |
|----------------|----------------------|--------------|----------------|------------------------------------|
| 153 | Bechar | Algeria | 1000 | N*.0* |
| 153 | Donebach | Germany | 500 | A.B.C.D*.F*.G*1.J*L.M*.N.P*.Q*.R* |
| 153 | Brasov | Romania | 1200 | B*.D*.I* |
| 162 | Allouis | France | 2000 | A.B.V.D*.F*I.J*L.M*.N.O*.P*.Q*.R* |
| 162 | Agri | Turkey | 1000 | B* |
| 171 | Kaliningrad | Russia | 1000 | B.D.E.I*.LM*.R* |
| 171 | Medi 1-Nador | Morocco | 2000 | D*.N*.0* |
| 171 | Minsk | Belarus | 1000 | B* |
| 177 | Oranienburg | Germany | 750 | A,B,C*,D*,E,F,J*,L,M*,N,P*,R* |
| 180 | Polatli | Turkey | 1200 | B*,I* |
| 183 | Saarlouis | Germany | 2000 | A.B.C.D*.F.LJ.L.M*.N.O*.P*.0*.R* |
| 189 | Caltanissetta | Italy | 10 | A*.0* |
| 189 | Tbilisi | Georgia | 500 | A |
| 198 | Warsaw 3 | Poland | 200 | 1. |
| 198 | BBC Droitwich | UK | 500 | A.B.C.F.I.J.L.M.0*,P*,Q*,R* |
| 198 | BBC Westerglen | UK | 50 | В |
| 207 | Munich | Germany | 500 | A,B,D,E,F*,1,J*,M*,N,P*,R* |
| 207 | Reykjavik | Iceland | 100 | В |
| 207 | Azilal | Morocco | 800 | B*,0* |
| 207 | Kiev | Ukraine | 500 | D* |
| 216 | RMC Roumoules | S France | 1400 | A,B,D*,F*,I*,J,L,M*,N,O*,Q*,R* |
| 216 | Oslo | Norway | 200 | B*,D*,F*,I*,N*,P* |
| 225 | Raszyn Resv TX | Poland | ? | A,B,D*,E,F*,I,L,M*,N,Q*,R* |
| 234 | Beidweiler | Luxembourg | 2000 | A,B,C°,D*,F,I,J,L,M*,N,O*,P*,Q*,R* |
| 234 | St Petersburg | Russia | 1000 | B*.!* |
| 243 | Kalundborg | Denmark | 300 | A.B,D.E,F*,I,L,M*,N.O*.Q*,R* |
| 243 | Alma-Ata | Kazakhstan | 500 | K* |
| 243 | Erzurum | Turkey | 200 | A* |
| 252 | Tipaza | Algeria | 1500 | B*,C*,L,O*,Q*,R* |
| 252 | Atlantic 252 | Eire | 500 | A,B,C,D,H,I,J,L,M,N,P*,Q,R* |
| 261 | Burg | Germany | 200 | B,D*.E,F*.L,N,Q*.R* |
| 261 | Taldom(Moscow) | Russia | 2000 | A,B,I*,M*.N,Q* |
| 270 | Topolna | Slovak Rep | 1500 | A,B,O,E,F*,I,L,M*,N,Q*,R* |
| 279 | Ashkhabad | Turkmenistan | 150 | A*,B* |
| 279 | Minsk | Belarus | 500 | A.B.D*.I.L.M*.N.P*.R* |

Note: Entries marked * were logged during darkness. All other entries were logged during davlight or at dawn/dusk

Mary McPhillips, Co Monaghan Listeners Mary Wichnings, Loo Monagnan. Roy Merrail, Dunstable. George Millmore, Wootton, IoW. Sid Morris, Rowley Regis. Fred Pallant, Storrington. Alan Roberts, Quebec, Canada. Tom Smyth, Co Fermanagh. Andrew Stokes, Leicester. Phil Townsond F London. Ted Bardy, N London Ted Bardy, N London. Tim Bucknall, Congleton. Martin Dale, Stockport. John Faton, Woking. Simon Hockenhull, E Bristol. Sheila Hughes, Morden. Rhoderick Illman, Oxted. Ponald Killman, Oxted. D G: H: Ronald Kilgore, Co Londonderry. Eddie McKeown, Newry. Phil Townsend, E London.

Transatlantic DX Chart

| Freq (kHz) | Station | Location | Time (UTC) | DXer | |
|---------------|-----------------------------|--------------------|---------------|--------------|-------|
| ISA | | | | 1 | |
| 660 | WFAN | New York, NY | ? | F | |
| 770 | WABC | New York, NY | ? | F | |
| 850 | WHDH | Boston, MA | ? | F | |
| 870 | WWL | New Orleans, LA | 0140 | E | |
| 1010 | WINS | New York, NY | 0112 | D.E.F.H | |
| 1050 | WEVD | New York, NY | 0206 | 0,E,F | |
| 1090 | WBAL | Baltimore, MD | ? | F | |
| 1130 | WBBR | New York | 0132 | D,E,F,G | |
| 1500 | WTOP | Washington, OC | 3 | F | |
| 1510 | WLAC | Nashville, TN | ? | F | |
| 1510 | WSSH | Boston, MA | 0230 | A.F | |
| 1560 | WOEW | New York | ? | F | |
| | | | | | |
| anada 560 | CHVO | Carbonear, NF | 12 | E | - |
| 580 | CJFX | Antigonish, NS | 0330 | EF | |
| 590 | VOCM | St John's, NF | 2200 | E.F | |
| 500 | CBNA | St Anthony, NF | ? | F | |
| 620 | CKCM | Grand Falls, NF | ? | F | |
| 650 | CKGA | Gander, NF | 2 | F | |
| 690 | CBF | Montreal, PQ | 0215 | A | |
| 710 | CKVO | Clarenville, NF | 2 | F | |
| 740 | CHCM | Marystown, NF | 2 | F | |
| 750 | CBGY | Bonavista Bay, NF | 2 | F | |
| 920 | CJCH | Halifax, NS | ? | F | |
| 930 | CFBC | St John, NB | 0108 | C.E.F.I | |
| 930 | CJYO | St John's, NF | 0330 | A,B,C,C | E,F,H |
| 940 | CBM | Montreal, PQ | ? | F | |
| 1010 | CFRB | Toronto, DN | 0003 | E | |
| 1050 | CHUM | Toronto, ON | 2 | F | |
| 1140 | CBI | Sydney, NS | 17 | F | |
| 1290 | CHRM | Matane, PQ | 2 | F | |
| 1375 | RFO | St Pierre/Miguelon | 0356 | AF | |
| 1380 | CKPC | Brantford, ON | 0400 | A | |
| 1400 | CBG | Gander, NF | 2 | F | |
| 1410 | CIGD | Pt Hawkesbury, NS | ? | F | |
| Amori | ca & Caribb | | 1 | - | |
| 1610 | | | Anguilla | 0300 | E |
| | | | | | |
| outh A | merica | | 200 | | - |
| 950 | YVKG R. V | fision Caracas, V | enezuela | 0121 | EF |
| 1470 | R Vibració | | | ? | F |
| | | I B Part in | | | |
| Xers: | _ | | F:Paul Loga | n lisnasko | 8 |
| | ardy, N Lond | ion | G:John Pari | | |
| | aroy, N Lond amp, E Worl | | H:Roy Patri | | L18- |
| | | | | | Note |
| on Ga | alliers, Isling | jton. | I:Oarran Ta | plin, Brencl | ney. |

D:Gerry Haynes, Bushey Heath. E:Matthew King, Barnstaple.

Station Addresses

Radio Diff. TV Congolaise, Boite Postale 2241, Brazzaville, Republic of Congo. CD603, Churchill Studios, Churchill Road, Cheltenham Gloucestershire GL53 7EP Radio Maldwyn, The Studios, Newtown, Powys FY16 2NZ. Virgin Radio, No.1 Golden Square, London W1R 4DJ. Radio Station CBY; P.O.Box 610, Corner Brook, New Foundland A2H 6G1. Radio Station CJCB, P.O.Box 1270, Sydney, Nova Scotia B1P 6K2.

Short Wave Magazine, March 1994

1900-2000) 44444 at 1905 in Oxted; R Nederland via Bonaire 17.605 (Eng to W Africa 1930-2025) 44233 at 1930 in Newry.

Good reception from many areas was noted in the 15MHz (19m) band in the UK. R Australia on 15.565 (Eng to S Asia 1100-1300) was logged as SIO444 at 1220 by Philip Rambaut in Macclesfield. Their Carnarvon broadcast to N Asia on 15.170 (Eng, Chin, Cant 0900-1400) was SI0233 at 1100 in Edinburgh.

Also heard in the morning were R Korea, Seoul 15.575 (Eng to USA 0800-0830) SI0333 at 0800 in Sheffield; R.Moscow Int. 15.540 (Eng WS 0700-1000) SIO444 at 0815 by Francis Hearne in N Bristol; China R Int, Beijing 15.100 (Chin to NE Asia, S Pacific 0900-0957) 33233 at 0908 in Islington; RFI via Allouis 15.300 (Fr to Africa 0600?-2155) SI0322 at 1100 in Rotherham; SRI via Schwarzenburg 15.505 (Eng, Fr, Ger to Far East, SE Asia 1100-1230) 22222 at 1102 in Newry; Israel R, Jerusalem 15.640 (Eng to Eu, USA 1100-1130) 55544 at 1105 in Bridgwater.

In the afternoon RFI via Issoudun 15.155 (Eng to C/E Eu 1200-1300) was 34433 at 1211 in Wallsend; R Finland via Pori 15.400 (Eng to USA 1230-1300) SIO444 at 1230 in Co Fermanagh; AIR via Aligarh 15.050 (Chin to China 1145-1315) 33333 at 1240 in Kilkeel; UAE R Dubai 15.395 (Eng to Eu 1330-1350) 54433 at 1330 in Ross-on-Wye; Israel R, Jerusalem 15.640 (Eng to W Eu, USA 1400-1425) 55444 at 1420 in Co Monaghan; RCI via Sines 15.325 (Eng to Eu, Africa, M East 1430-1500) 55444 at 1450 in Co Londonderry; BBC via Sackville 15.260 (Eng to USA 1400-1745) 44333 at 1532 in Bushey Heath; WWCR, Nashville 15.685 (Eng to Eu 1100-0000) SI0333 at 1535 in Rowley Regis; R Prague, Czech Rep 15.505 (Eng 1600-1627) 54343 at 1612 in Norwich; Channel Africa, Johannesburg 15.240 (Eng to Africa 1500?-1755) 34333 at 1703 by Vera Brindley in Woodhall Spa.

Later, RNB Brasilia, Brazil 15.265 (Eng, Ger to Eu 1800-2055) was 34433 at 1800 by Ross Lockley in Stirling; HCJB Quito 15.270 (Eng to Eu 1900-2000) 44233 at 1905 in Oxted; BBC via Ascension Is 15.105 (Ha to Africa 1800-1945) 35444 at 1935 in Storrington; also 15.400 (Eng to Africa 1500-2315) 33222 at 2100 by Bernard Curtis in Stalbridge; R Havana Cuba 15.165 (Eng to Eu 2100-2200) 44333 at 2130 in Morden; RTL via Junglinster 15.350 (Ger to USA 24hrs) 25232 at 2250 by John Eaton in Woking.

Potent signals from many areas reached here in the 13MHz (22m) band. R Australia via Darwin on 13.605 (Eng, Chin to Asia 0900-1400) was 45444 at 1110 in Woking and 13.755 from Carnarvon (Kh, Eng to S Asia 1230-1430) 24423 at 1359 in Sunderland

Some of the signals to Europe came from R Korea, Seoul 13.675 (Eng 0800-0900) 54444 at 0820 in Norwich; R Austria via Moosbrunn 13.730 (Ger, Eng, Fr, Sp 0500?-1900) SIO444 at 0830 in N Bristol; Croatian R, Zagreb 13.830 (Cr [Eng 1305-1307] 24hrs) SI0333 at 1305 in Rotherham; R Prague, Czech Rep. 13.580 (Eng 1600-1627) 44444 at 1600 by George Tebbits in Penmaenmawr; UAE R Dubai 13.675 (Eng 1600-1640) 24222 at 1637 in Woodhall Spa; WHRI, South Bend, 13.760 (Eng 1700-0000) 34232 at 1954 in Bushey Heath; R Kuwait via Kbad 13.620 (Eng 1800-2100) 14431 at 2000 in Stirling.

While beaming to other areas, AWR (KSDA) Agat, Guam 13.720 (Chin to Asia 0900-1000) 33333 at 0915 in Morden; SRI via Sottens? 13.685 (It, Eng, Fr, Ger to Aust, S Pacific 0830-1030) 54444 at 0917 in Oxted and 13.635 (Eng, Fr, Ger to Far East, SE Asia 1100-1230) 31344 at 1130 in Stockport; Monitor R via KHBI 13.615 (Eng

to Oceania 0800-1000) 22322 at 0943 in Islington and via WCSN 13.770 (Eng [Fr Sun] to Africa 2000-2057) 34323 at 2050 in Bridgwater; WJCR, Upton, 13.595 (Eng to USA) 22332 at 1250 in Kilkeel; WYFR Okeechobee 13.695 (Eng to USA 1300-1400) 44433 at 1348 in Brenchley; R Nederland via Flevo 13.700 (Eng to S Asia 1330-1625) 22222 at 1547 in Rugby; R Pakistan Islamabad 13.590 (Eng to M East 1600-1630) 45233 at 1606 in Newry; WWCR, Nashville 13.845 (Eng to USA 1200-0100) SI0333 at 1758 in Macclesfield; VOA via Selebi-Phikwe 13.710 (Eng to Africa 1600-2200) 35443 at 1902 by Tim Allison in Middlesbrough,

Several of R Australia's 11MHz (25m) outlets have been heard in the UK: 11.720 via Brandon (Eng to Pacific 0800-0900) was 24542 at 0859 in Wallsend; 11.660 (Eng to S Asia 1430-2055) 43332 at 1430 in Stalbridge & 1.855 (Eng to SE Asia 2100-0000) 34433 at 2100 in Brenchley, both via Carnarvon; 11.695 via Shepparton (Eng to Pacific 1430-2055) 21232 at 1519 in Islington; 1

Also received here were KTWR Agana, Guam 11.805 (Eng to S Pacific 0855-1000), logged as 43333 at 0855 in Morden; HCJB Quito 11.925 (Eng to S Pacific areas 0730-1130) SI0344 at 1120 in Edinburgh & (Eng to Caribbean 1130-1230) SI0333 at 1200 in Rowley Regis; Voice of the Mediterranean 11.925 (Eng, Ar to N Africa 1400-1600) 44333 at 1403 in Sunderland; R Pakistan, Islamabad 11.570 (Eng to M East 1600-1630) SI0322 at 1605 in Rotherham; SRI via Sottens? 12.035 (Eng, Fr, It, Ger to Africa 2000-2200) 24332 at 2000 in Oxted; R Gaúcha, Porto Alegre, Brazil 11.915 (Port 24hrs) 44444 at 2200 in Stirling; R Nac da Amazonia, Brazil 11.780 (Port 0900-0200) 34222 at 2300 in Bridgwater; R Bandeirantes, Sao Paulo, Brazil 11.925 (Port 0700-0500) 33443 at 0025 in Kilkeel.

Programmes for European listeners were noted from R Romania, Bucharest 11.940 (Eng 1300-1400) 55555 at 1300 by Clare Pinder while in Appleby; Polish R, Warsaw 11.815 (Eng 1300-1355) 55555 at 1320 in Norwich; RCI via Sines 11.915 (Eng 1430-1500) 54545 at 1435 in Co Monaghan and via Sackville 11.945 (Eng 2130-?) SI0332 at 2130 in N Bristol.; VDA via Gloria 11.805 (Russ to CIS 1800-2200) SIO444 at 1852 in Macclesfield; R Finland via Pori 11.755 (Eng 1930-2000, also to M East, Africa) 25232 at 1939 in Co Londonderry; AIR via Bangalore 11.620 (Eng, Hi 1745-2230) 35323 at 2051 in Woodhall Spa; R Damascus, Syria 12.085 (Eng 2008-2108) 34333 at 2100 in Newry; R Japan via Moyabi 11.925 (Eng 2100-2155) 34232 at 2100 in Middlesbrough; Israel R, Jerusalem 11.585 (Fr, Sp, Eng 2130-2300, also to USA) 44444 at 2130 in Rugby

R New Zealand's 9MHz (31m) broadcast to Pacific areas from Rangataiki on 9.700 (Eng 0650-1206) was 33333 at 0813 in Sunderland and SIO233 at 1100 in Edinburgh. They may also be heard later on 9.655 (Eng to Pacific areas 1650-1850) SIO333 at 1655 in Bushey Heath. R Australia's Carnarvon broadcast to Asia was noted on 9.510 (Eng, Chin 0900-1100) as 22222 at 0952 in Islington; also 9.770 from Shepparton (Eng 1430-1600) SIO443 at 1535 in Rowley Regis. The Shepparton transmission to Pacific areas on 9.580 (Eng 0800-2130) was 34543 at 1210 in Wallsend.

During the broadcast to Europe R Nederland via Flevo 9.650 (Eng 1130-1325) was SIO443 at 1245 in N Bristol; RFI via Allouis 9.805 (Eng to C/E Eu 1200-1300) 55444 at 1250 in Woodhall Spa; Croatian R via Deanovec 9.830 (Cr 24hrs, Eng 1303-1306) SI0322 at 1305 in Rotherham; BBC via Limassol 9.660 (Eng 0700-1515) 44533

73

Tropical Bands

| Froq (MHz) | Station | Country | Time (UTC) | DXer |
|--|---|----------------------|---------------|--------------------------|
| | | | | |
| 2.310 | | Australia | 1915 | F,G,I,L,S |
| 2.325 | ABC Tennant Creek | Australia | 1910 | F,G,I,R,S |
| 2.340 | Fujian 1, Fuzhou | China | 2215 | F |
| 2.410 | R Transamazônica | Brazil | 0005 | 0 |
| 2.485 | ABC Katherine | Australia | 2025 | G |
| 2.850 | KCBS Pyongyang | N Korea | 2035 | F,L |
| 3.200 | TWR Ndebele | Swaziland | 1850 | L |
| 3.205 | AIR Lucknow | India | 1538 | G |
| 3.210 | Em. Nacional, Maputo | Mozambique | 1843 | L |
| | CPBS 1, Beijing | China | 2205 | F,G |
| 3.220 | R Togo, Lomé | Togo | 2031 | 0,1,L |
| | R logo, Lonie | Kathmandu | 1606 | L |
| | R Nepal | | 1845 | L |
| 3.230 | R Oranje | S Africa | | |
| 3.235 | AIR Guwahati | India | 1631 | L. |
| 3.240 | TWR Shona | Swaziland | 1847 | LL. |
| 3 2 4 5 | AIR Itanagar | India | 0030 | D,F,G |
| 3.245 | R Gulf, Kerema | Papua New Guinea | 1940 | F |
| 3.250 | R Pyongyang | N Korea | 1658 | G,L |
| 3.255 | BBC via Maseru | Lesotho | 2009 | I,L |
| 3.270 | SWABC 1, Namibia | SW Africa | 2042 | 1,L |
| 3.276 | | Papua New Guinea | 1930 | F |
| 3.277 | | India | 1640 | F,I,L |
| 3.290 | SWABC 2, Namibia | SW Africa | 0035 | 0 |
| 3 300 | R Cultural | Guatemala | 0108 | D,F,H,L |
| | | India | 1645 | D.F.G.I.L |
| 3.315 | AIR Bhopal | | | |
| 3.316 | SLBS Goderich | Sierra Leone | 2140 | B,L,O,P,S |
| 3.320 | Pyongyang | N Korea | 1610 | G,L |
| 3.325 | FRCN Lagos | Nigeria | 2300 | C,D,L,P |
| 3.345 | | India | 1501 | 1 |
| 3.355 | AIR Kurseong | India | 0000 | F,G,I,L |
| 3.356 | R Botswana, Gaborone | Botswana | 1840 | H,L,R |
| | R Rebelde, La Julia | Cuba | 0155 | D |
| 3.365 | AIR Delhi | India | 1615 | F,G,H,I,L |
| 3.365 | GBC R-2 | Ghana | 2142 | C,D,E,L,O,P,R,S,U |
| 3.380 | R Chortis, Jocotán | Guatemala | 0200 | 0 |
| 3.905 | | India | 1610 | HULT |
| | AIR Kingsway(Feeder) | | 2157 | B.H.I.K.L.T |
| 3.915 | BBC Kranji | Singapore | 2300 | |
| 3.940 | PBS Hubei Wuhan | China | FOOD | D,F.G.L |
| 3.945 | AIR Gorakhpur | India | 1545 | G.T |
| 3.945 | Vatican Radio | Italy | 2050 | P,Q,T,U |
| 3.950 | Qinghai PBS, Xining | China | 2325 | F |
| 3.955 | BBC Sketton | England | 2305 | D,K,M,P,W |
| 3.955 | Novosibirsk rly A.Ata | Kazakhstan | 0542 | LP |
| 3.960 | Xinjiang PBS, Urumqi | China | 0040 | D,L |
| 3.960 | RFE/RL Munich | Germany | 2240 | D,M |
| 3 965 | RFI Paris | France | 2300 | D.M,P,R,W |
| 3.980 | | Germany | 2310 | D.M.N.P.R.W |
| 3.985 | China R via SRI | Switzerland | 2200 | K,M,V |
| 3.985 | | Switzenland | 2100 | D.E.P.R.W |
| 3.990 | | China | 1621 | |
| 3.990 | DW via Jülich | Germany | 2300 | D.E,G,P,R |
| | | | | L |
| 4.005 | RRI Padang | Indonesia | 1622 | |
| 4.035 | Xizang PBS, Lhasa | Tibet | 0015 | D,F,G |
| 4.409 | R Eco, Reyes | Bolivia | 0045 | 0 |
| 4.470 | | Bolivia | 0040 | D |
| 4,500 | Xinjiang BS, Urumqi | China | 2350 | C,D,G,H.L,M,T |
| 4.650 | R Santa Ana | Bolivia | 0050 | D |
| 4.735 | Xinjiang, Urumqi | China | 0050 | C.O.G.H.I,L.P |
| 4,750 | Xizang BS, Lhasa | Tibet | 0005 | F,I |
| 4.755 | R Educ Campo Grande | Brazil | 0105 | 0 |
| 4.755 | RRI Ujung Padang | Indonesia | 1445 | Q |
| 4.760 | Yunnan PBS, Kunming | China | 0008 | G,T |
| 4.760 | AIR Port Blair | India | 1457 | |
| | | | | H,I,L,M,O,P,R |
| 4,760 | ELWA Monrovia | Liberia | 2031 | |
| 4.760 | TWR | Swaziland | 2139 | H,S |
| 4.765 | Brazzaville | Pep. Rep. Congo | 2020 | C |
| 4.765 | RRI Medan | Indonesia | 1600 | 0 |
| 4.770 | FRCN Kaduna | Nigeria | 1932 | C.G,H,J,L,O,P,R,S |
| | R Gabon, Libreville | Gabon | 2021 | 1 |
| 4.775 | TWR Manzini | Swaziland | 1640 | 0 |
| 4.780 | RTD | Djibouti | 1846 | H,I |
| 4.783 | RTM Bamako | Mali | 1931 | C,E.L,P.S |
| 4.785 | Zhejiang PBS, Hangzhou | | 2325 | Q |
| 4.785 | | Colombia | 0011 | a |
| | | Tanzania | 1902 | L . |
| 4.700 | | Pakistan | 0110 | D,1,L |
| | TWR Manzini | Swaziland | 1746 | Ditte |
| | | | | |
| 4,795 | La Voz de los Caras | Ecuador | 0234 | - |
| | | Brazil | 0020 | H |
| | CPBS 2 Beijing | China | 2329 | E |
| | R Popular Cuenca | Ecuador | 0137 | E |
| | | India | 1706 | I,L |
| 4.800 | LNBS Lesotho | Maseru | 2026 | I,L |
| | | Brazil | 2301 | C,D,F,L |
| | | Peru | 0110 | 0 |
| | R South-Africa | \$ Africa | 1943 | H,L,P |
| | | | 0130 | 0 |
| 4.810 | | Reavil | | |
| 4.810 4.815 | R Oifusora, Londrina | Brazil | | |
| 4.810 4.815 4.815 | R Oifusora, Londrina China R, Beijing | China | 2310 | D,G,I,M |
| 4.810 4.815 4.815 4.815 | R Oifusora, Londrina China R, Beijing R diff TV Burkina | China Ouagadougou | 2310 2140 | D,G,I,M C,E,I,L,P,R,S |
| 4.810 4.815 4.815 4.815 4.815 4.820 | R Oifusora, Londrina China R, Beijing R diff TV Burkina | China | 2310 | D,G,I,M |

| Freq (MHz) | Station | Country | Time (UTC) | DXer |
|----------------|----------------------------|------------------|---------------|------------------|
| (MHZ) 4.830 | R Botswana, Gaborone | Botswana | 1928 | C.L.P.R.S |
| 4.830 | R Tachira | Venezuela | 2300 | D.F.L.O.P.U |
| 4.835 | | Guatemala | 0115 | 0,7,0,0,7,0 |
| | R Tezulutián, Cobán | | | - |
| 4.835 | RTM Bamako | Mali | 2122 | A,C,D,H,L,R,S,U |
| 4.840 | R Valera, Trujillo | Venezuela | 0145 | D |
| 4 845 | ORTM Nouakchott | Mauritania | 2141 | C.D.E.H.L.P.R.S |
| 4.850 | R Yaoundé | Cameroon | 2310 | C,E,L,P,R |
| 4.855 | R Mozambique | Mozambique | 1525 | E |
| 4.865 | R Alvorada, Londrina | Brazil | 2347 | L |
| 4.865 | PBS Lanzhou | China | 0030 | E,F,H,I |
| 4.865 | L,V. del Cinaruco | Colombia | 0615 | D,G,H,R |
| 4.870 | R Cotonou | Benin | 2027 | C,H,L,P,R,S |
| 4.875 | R La Cruz del Sur | Bolivia | 0228 | L |
| 4.880 | R Bangladesh | Dacca | 0025 | 0,F,Q |
| 4.885 | R Clube do Pará | Brazil | 2345 | C,D,L,O |
| 4.885 | China R, Beijing | China | 2320 | G,I,M |
| 4.885 | Voice of Kenya | Kenya | 1825 | LR |
| 4.890 | RE Paris | via Gabon | 0525 | P |
| 4 895 | R Bare, Manaus | Brazil | 2344 | L |
| 4.895 | Voz del Rio Arauca | Colombia | 0135 | C,D,H |
| 4.900 | SLBC Colombo | Sri Lanke | 2335 | F |
| 4.905 | R Nat. N'djamena | Chad | 2137 | C.J.L.D.P.R.S |
| 4.910 | AIR Jaipur | India | 1720 | G,I,L,S,T |
| | | Zambia | 1946 | E,I,L,S |
| 4,910 | R Zambia, Lusaka | | 2300 | H,D |
| 4.915 | R Anhanguera | Brazil | | n,0 |
| 4.915 | PBS Guangxi, Nanning | China | 0100 | 0,1 |
| 4.915 | GBC-1, Accra | Ghana | 2135 | A,C,E,G,H,L |
| | | | | M,D.P,R,S,U |
| 4.915 | Voice of Kenya | Kenya | 1920 | LS |
| 4.920 | ABC Brisbane | Australia | 0910 | F,L |
| 4.920 | RQuito | Ecuador | 0125 | D,L |
| 4.920 | AIR Madras | India | 1700 | I,J,L |
| 4.925 | R Difusora, Taubaté | Brazil | 0105 | 0 |
| 4.925 | R Nacional, Bata | Eq. Guinea | 1914 | L |
| 4.927 | RRI Jambi | Indonesia | 2345 | L,Q |
| 4.935 | R Difusora, Jatai | Brazil | 0140 | D |
| 4.935 | Voice of Kenya | Kenya | 2050 | C.P.R.S |
| 4,940 | R Abidjan | Ivory Coast | 2250 | E |
| 4.950 | R Nac Luanda | Angola | 0135 | D.L |
| 4.950 | V. of Pujiang | China | 1505 | F,I |
| 4.955 | R Marejoara, Belém | Brazil | 2342 | LO |
| 4.950 | R Federación, Shuar | Ecuador | 0223 | 1 |
| 4.960 | R La Merced | Peru | 0120 | D |
| 4,970 | PBS Xinjiang | China | 1555 | L L |
| 4.970 | | Venezuela | 2340 | D.L. |
| | R Rumbos, Caracas | | 0332 | |
| 4.975 | R Timbira, São Luiz | Brazil Brazil | 0332 | L |
| 4.975 | R Tupi, São Paulo | | | |
| 4.975 | R Uganda, Kampala | Uganda | 1956 | C,I,L,P,R,S |
| 4.980 | PBS Xinjlang, Urumqi | China | 2330 | C,D,I |
| 4,980 | Ecos del Torbes | Venezuela | 2340 | C,D,E,G,H,L.O,P, |
| 4.985 | R Brazil Central | Brazil | 2350 | D,F,H,L |
| 4,990 | Hunan 1, Changsha | China | 2330 | F |
| 4.990 | AIR Ext. Service | India | 2359 | C.H,L,P,U |
| 4.990 | FRCN Lagos | Nigeria | 2134 | C,H,L,P.R,S |
| 5.005 | R Nacional, Bata | Eq Guinea | 2120 | 1,0,9,S |
| 5.005 | R Nepal, Kathmandu | Nepal | 1447 | 1 |
| 5.010 | R Garoua | Cameroon | 2020 | R |
| 5.010 | Guangxi 2, Nanning | China | 0010 | Ē |
| 5.010 | SBC Singapore | Singapore | 1510 | 0 |
| 5.015 | R Brazil Tropical | Brazil | 0010 | C.P |
| 5.020 | PBS-Jiangxi Nanchang | China | 2330 | E,F,G,P |
| 5.020 | La Voix du Sahel | Niger | 1922 | 1 |
| 5.020 | ORTN Nlamey | Niger | 2133 | I,L,P,S |
| 5.020 | Hanoi | Vietnam | 2133 | 1,6,1,10 |
| 5.021 | | Australia | 2141 | 0 |
| | ABC Katherine R Parakou | | 2141 | - |
| 5.025 | | Benin | | C,I,L,M,D,S |
| 5.025 | R Rebelde, Habana | Cuba | 0140 | 0,L |
| 5.025 | R Uganda, Kampala | Uganda | 1916 | I,L,S |
| 5.030 | BBS Thimpu | Bhutan | 1424 | I |
| 5.030 | R Católica, Quito | Ecuador | 0130 | 0 |
| 5.030 | R Los Andes | Peru | 0218 | L |
| 5.035 | R Bangui | C Africa | 2047 | C,H,L,M,P,R,S |
| 5.040 | Voz del Upano, Macas | Ecuador | 0130 | 0 |
| 5.045 | | Bolivia | 0225 | L |
| 5.045 | | Brazil | 0050 | 0,F,L,0 |
| | R Togo, Lomé | Togo | 2202 | C,G,L,M,O,P,S |
| 5.047 | | China | 1441 | 1 |
| | | | 0135 | 0,E,L |
| 5.050 | | Colombia | | |
| | Em Jesus Gran Poder | Ecuador | 0045 | F.G.L |
| 5.050 | | India | 0120 | 0 |
| | R Tanzania | Tanzania | 2045 | I,L,R |
| | SBC R-1 | Singapore | 2335 | E,F,G,I,L,S |
| 5.055 | | Brazil | 0140 | D |
| 5.055 | | Costa Rica | 0215 | L |
| | RFO Cayenne(Matoury) | French Guiana | 0125 | C,O,L |
| 5.060 | | Ecuador | 0040 | 0,6,C |
| 5.065 | | Zaire | 1931 | U,r |
| | | | | |
| 5.075 | Caracol Bogatá | Colombia | 0015 | A,C.D,E.G. |
| | 7 | 01-1-1 | | H,L,P,R,U |
| 5.125 | | China | 1815 | 0 |
| E 0.40 | Lhasa | Tibet | 0040 | M |
| 5.240 | | | | |

DXers:-

A-Tim Allison, Middlesborough, B:Leo Barr, Sunderland, C:Darren Beasley, Bridgwatar, D:Robert Connolly, Kilkeel, E:John Eston, Woking, F:Jim Edwards, Wigan, G:David Edwardson, Wallsend, H:Ron Galliers, N Lgndon, I:P. Gordon Smith, Kingston, Moray, J:Bill Griffith, whie in Gatar, K:Robin Harvey, Bourne, L:Gerry Haynes, Bushey Heath, M:Sheila Hughes, Morden, N:Rhoderick Illiman, Dxted. O:Ross Lockley, Stirring, P:Eddie McKeown, Newry, G:Roy Merrall, Dunstable, R:Sid Morris, Rowley Regis: S:Fred Pallant, Storrington, J:John Parry, Northwich, U:Roy Patrick, Derby, V:Tom Smyth, Co Fermanagh, W;Phil Townsend, E London, at 1425 in Co Monaghan; Polish R, Warsaw 9.525 (Eng 1600-1655) 34233 at 1604 in Newry; VOA via Gloria,9.760 (Eng 1700-2100) 44444 at 1740 in Woking; R Bulgaria, Sofia 9.700 (Eng 1830-2000) 54444 at 1911 in Co Londonderry; China R Int, Beijing 9.920 (Eng 2000-2200), heard by **Julian Wood** in Elgin; Monitor R Int via WSHB, Cypress Creek 9.355 (Eng 1900-2200) 34222 at 2057 in Oxted; R Cairo via Abis 9.900 (Eng 2115-2245) 54444 at 2125 in Norwich; Israel R, Jerusalem 9.435 (Fr, Sp, Eng 2130-2300, also to USA) 54444 at 2200 in Rugby; VOFC Taiwan via WYFR 9.850 (Eng 2200-2300) 22222 at 2200 in Appleby.

Some broadcasts to other areas were also heard here: Voice of the

Mediterranean, Malta 9.765 (Eng, Ar 0600-0800) 44444 at 0640 in Morden; TWR Agana, Guam 9.785 (Chin to China 0900-1200) SI0322 at 1149 in Macclesfield; AIR Delhi 9.910 (Eng [News] 1530-1545) 54444 at 1530 in Penmaenmawr; SNBC Ondurman, Sudan 9.165 (Eng 1800-1900, Ar 1900-2200) 24322 at 1835 in Middlesbrough and 55555 at 2000 by Bill Griffith while in Doha, Qatar; DW via Trincomalee 9.670 (Eng to Aust, NZ 2100-2150) 34433 at 2100 in Brenchley; Yemen R, Sana'a 9.780 (Ar to M East 1000?-2145 [Eng 2100-2135]) 34444 at 2125 in Stirling; Voice of Greece, Athens 9.425 (Gr, Eng, Port, Sp to C/S Am 2200-2350) 34444 at 2245 in E Bristol; Voice of Turkey, Ankara 9.445 (Eng to USA 2300-0000)

SI0322 at 2300 in Co Fermanagh; UAE R, Abu Dhabi 9.605 (Eng to USA 2200-0000) 54434 at 2315 in Ross-on-Wye; R Cancao Nova, Brazil 9.675 (Port 24hrs) 43433 at 2325 in Bridgwater; R Nac del Paraguay 9.735 (Sp 0800-0400) 4444 at 0020 in Kilkeel; RCI via Skelton,9.670 (Eng to M East 0400-0430) 34443 at 0405 in E Worthing.

Quite a number of the 7MHz (41m) signals are meant for Europe. Those noted came from AWR Forli, Italy 7.230 (Eng 0700-0800) 54444 at 0724 in Bushey Heath; WEWN, Birmingham 7.465 (Eng 0500-1000) was 45333 at 0900 in Ross-on-Wye; BBC via Tashkent 7.325 (Eng 1330-1545) 34444 at 1330 in Derby and via Woofferton 7.325 (Eng 2000-2200) 35443 at 2058 in Co Monaghan; Int Red Cross via SRI 7.210 (Eng 1700, last Mon) SIO433 at 1710 in N London; R Bulgaria, Sofia 7.455 (Eng 1830-2000) SIO444 at 1845 in N Bristol; Israel R, Jerusalem 7.465 (Eng 2000-2030, also to USA) 55555 at 2000 in Appleby; AIR via Aligarh 7.412 (Hi, Eng 1745-2230) 33333 at 2100 in Stalbridge; R Romania Int, Bucharest 7.195 (Eng, Ger 2100-2200) 44444 at 2115 in Middlesbrough; Monitor R Int via WCSN 7.510 (Eng 2100-0000, also to Africa) 44344 at 2147 in E Worthing; R Ukraine Int, Kiev 7.195 (Eng 2200-2300) SIO433 at 2200 in Co Fermanagh; RNE Spain 7.275 (Sp 2000-2300) 34333 at 2232 by Robin Harvey in Bourne.

Although intended for other areas, KTBN, Salt Lake City 7.510 (Eng to USA 0200-1600), 24232 at 0815 in Islington; WJCR, Upton, 7.490 (Eng to E USA 2100-1000) 33333 at 0920 in Morden; WHRI, South Bend 7.315 (Eng to E USA 0000-1300) SI0322 at 1000 in Rotherham; R Australia via Carnaryon 7.260 (Eng to S Asia 1430-2100) 54444 at 1630 in Penmaenmawr and 45444 at 1921 in Woking; VOA via Sefebi-Phikwe 7.415 (Eng to Africa 1900-2200) 53443 at 1906 in Co Londonderry; Voice of Nigeria, Ikorodu 7.255 (Eng, Fr to W Africa 32322 at 2132 in Bridgwater.

While broadcasting to Europe in the 6MHz (49m) band, HCJB Quito 6.205 (Eng 0700-0830) was 55555 at 0700 in Appleby; WEWN, Birmingham, 5.825 (Eng 2200-1000) 43333 at 0700 in Stalbridge; R Pyongyang, Korea 6.576 (Fr 1600-1650, also to M East) 34553 at 1605 in Northwich; VOA via Woofferton 6.040 (Eng 1700-2200) 44434 at 1808 in Sunderland; R Sweden via Karlsborg? 6.065 (Eng 1830-1855) 54434 at 1830 in Ross-on-Wye; Polish R, Warsaw 5.995 (Eng 1830-1855) 54444 at 1832 in Co Londonderry; R Finland via Pori 6.120 (Eng 1930-2000) 33433 at 1934 in Middlesbrough; China R Int, Beijing 6.950 (Eng 2000-2200) 44343 at 2035 by P Gordon Smith in Kingston, Moray; R Budapest, Hungary 6.110 (Eng 2200-2300) 44544 at 2200 in Stirling; WWCR, Nashville 5.810 (Eng 0000-0800) 34333 at 0158 in Woodhall Spa

Also noted were R Bahrain, Manama 6.010 (Eng to M East 0300-2106), 34344 at 0600 in Doha, Datar; R Australia via Shepparton 6.080 (Eng to S Ásia ?-2100) 43444 at 2020 in Storrington; R Nederland via Flevo 6.020 (Eng to USA 2330-0100) SI0333 at 2330 in N Bristol.

Short Wave Magazine, March 1994

Bandsgan

Australia By Greg Baker

Bushfires in my area during the New South Wales bushfire emergency in January proved, yet again, the immense value of two-way radio communications. The opportunity to use v.h.f. and u.h.f. transceivers while fighting largerthan-normal fires gave us valuable lessons in fireground communications management.

In common with all bush fire vehicles in the area, our own water tanker is equipped with a multichannel v.h.f. transceiver. This is primarily used for controlled traffic through our central Fire Control but can also be used, with permission, for flank communication between vehicles to speed message traffic. We also have a mobile u.h.f. 40channel CB transceiver that is intended to take the load off v.h.f. flank communications. Most for vehicles in our area are similarly equipped and can keep in touch once a fireground channel is Our third line allocated. of communication is with three u.h.f. 40-channel hand-held transceivers. These can be used to maintain contact with tanker crew members working at a distance from the tanker.

Well that is the theory, but in the heat of the moment we all learned lessons about radio techniques, about the best use of communications time, about the proper selection of channels and about the need to have manageable easy-to-remember callsigns. and And in a situation when a dozen or more vehicles are working the fire, we learned that all vehicles need to be externally labelled to ensure we know who we need to talk to.

Anyway that's all a bit removed from broadcast matters so I'll get on with the latest from down under.

Radio Station Drama

On November 29, and much too late to make the *SWM* December deadline, Canberra radio stations FM104.7 and its a.m. sister station 2CA found themselves in the middle of a siege. A gunman, targeting the nearby place of employment of his ex-wife, had crashed a small truck containing gas bottles wired up to ignite on impact. The following hours found the gunman wandering around the building brandishing a shotgun, the building on fire and fire brigade and police officers ducking for cover outside.

The FM104.7 and 2CA studios eventually filled with smoke driving the staff to floor level for oxygen and the signals off air. When the smoke became too much a station staffer broke an outside window with a fire extinguisher and called for help. Police and ambulance rescue staff hurriedly erected a ladder and evacuated the staff while maintaining what cover they could from the gunman. The man was finally found dead inside and the fire extinguished, but FM104.7 and 2CA were. temporarily embarrassed for studios. Other radio stations leapt in to the breach for the fortnight it took for the studios to be declared safe for use. The Australian Broadcasting Corporation (ABC) were able to provide a spare studio for FM104.7. Station 2SSS-FM provided a mobile bus studio to 2CA for a week and the station operated from a shed for another week. And because the FM104.7 and 2CA music collection was inaccessible, members of the public came forward with CDs to tide the stations over the crisis.

As I write, the building is still undergoing reconstruction but the studio areas have been declared safe. Station staffers needed to dismantle and clean all equipment and repairs are still under way. However, the stations are on air from their own studios, the CD library was found intact and the station is making a massive Radio Rebuild campaign to restore services and listener numbers.

Pay Television

If I ever promised to stop talking about this story I retract it now! As much as the government may wish the pay television issue to be settled and the story to vanish into the realms of the mundane it keeps popping up again with a fresh lease of life.

I reported last time that the then successful tenderers for the two available pay TV licences were being investigated by the Trade Practices Commission (TPC) and the Australian Broadcasting Authority (ABA) and had been given deadlines for payment of their tender amounts. UCOM, the successful tenderer for Licence A failed to meet the deadline and lost its \$A4.85 million (about £2 million) deposit. As it turned out UCOM had a yet lower bid in the tender process. UCOM eventually paid another deposit of \$A3.85 million (£1.6 million) on its lower bid of \$A77 million (£32 million). The ABA and TPC are yet to report on the suitability of UCOM.

The successful tenderer for Licence B, New World Communications, has been cleared by the ABA and TPC and has paid the balance of its \$A117 million (£49 million) bid. A third licence has been allocated to the ABC.

ANARE Frequencies

Maarten van Delft from Utrecht in the Netherlands has taken me to task for supplying Australian National Antarctic Research Expeditions (ANARE) short wave frequencies. Maarten says that he thought ANARE went satcom a few years ago.

To check that out, I spoke to ANARE in Hobart and they confirm that all communications between Australia and the four Australian bases - Casey; Davis, Macquarie Island and Mawson - is by satellite. Short wave transmissions were phased out by stages starting in 1988 as the more reliable satellite communications systems took over.

However, h.f. is still used for communications between the bases and ships at sea and field parties away from bases. Each base has an Icom M-700 transceiver. In addition, Mawson is equipped with a 10kW Collins WF80 transmitter, Casey and Davis with Dansk 1kW transmitters and Macquarie Island with a Racal 1kW transmitter. Field parties Codan usually carry 6924 transceivers and Macquarie Island huts are also equipped with these transceivers. Tractor trains carrying out continental traverses that can take three months to complete carry Icom M-700 transceivers.

The latest frequency list ANARE have given me is as follows: 3.023, 5.400, 6.850, 7.9225, 8.110, 9.940, 11.490, 12.1482, 14.415 & 15.845MHz. I am delighted to see my two previously announced frequencies on the list!! The main voice frequency is 5.400MHz. Other frequencies are used for voice or for SITOR in either ARQ or FEC modes.

You can QSL these to the C/-ANARE, relevant base Postmaster, Kingston, Tasmania 7050, Australia. For example, to QSL Casey write to Casey, C/- ANARE at the given address. Note however that ships only go to these bases in summer. The last ship left on 1 January 1994 and the next is not due to leave until October 1994. This means that there might be a long wait for a reply but I guess this is not an unusual situation for s.w.l.s to face.

If your budget stretches to it you could speed your reception reports by FAXing Davis on +672 10 657, Mawson on +672 11 757, Casey on +672 12 857 and Macquarie Island on +672 13 957.

Transmitter Licences

Australia currently boasts 94 different types of transmitter licence and 10 types of receiver licence. These coupled with a fee structure with 131 different fees has prompted the Spectrum Management Agency to launch a public inquiry. The system according DoTC Minister D current system to David previous Beddall is outmoded and cumbersome. It is apparently too hard to administer, too hard to control and too hard to understand. The aim of the inquiry is to reform the apparatus licence system and to produce a more equitable, efficient and transparent licence fee system. The inquiry got under way in February and the report is due at the end of May 1994.

New Guinea

I had hoped to bring some New Guinea news in this column before now but have found it extremely difficult extracting information from the Papua New Guinea National Broadcasting Commission (NBC). Now comes news in Australia's *Amateur Radio Action* magazine of a new 100kW NBC transmitter being used to improve the penetration of the Karai service throughout the country. Until this new transmitter was installed this service used the low power frequencies of 3.925 and 4.890MHz.

NBC is looking for reception reports but with Solar Cycle 22 riding inexorably into the west these will more likely be from the Asia Pacific area than further afield. The frequency in use is reported as 9.565MHz although it is expected that NBC will try other frequencies. My address for NBC is PO Box 1359, Boroko, National Capital District, Papua New Guinea. I should add that this address obtained from the High Guinea New Papua Commission in Canberra has yet to yield me a reply so best of luck to those who try!

Station Closures


Now that most outback areas are well served with medium wave and v.h.f. f.m. broadcasting services the ABC has closed the outback short wave services VLQ, VLM and VLW. The Queensland transmitters of VLD were opened in the late 1940s and the Western Australian transmitter at VLW kicked off in 1939. These three closures join two other ABC domestic short wave stations in the history books. Sydney's VLI and Melbourne's VLR both closed in the mid to late 1980s.

Although their is no talk of closing the three remaining ABC domestic short wave transmitters readers may want to consider bagging them soon. VL8T Tennant Creek is on 2.235 and 4.910MHz, VL8K Katherine is on 2.485 and 5.025MHz and VL8A Alice Springs is on 2.310 and 4.835MHz. All transmitters put out 50kW power and use the 2MHz frequencies during Northern Territory evenings and the higher frequencies during the day.

Reception reports for all three stations to ABC, GPO Box 9994, Darwin 0801, Northern Territory, Australia.

I welcome any news and comments. In particular I am interested in any s.w.l. information on Australian stations heard by *SWM* readers so I can chase up more details and interesting snippets from this end. My address is PO Box 208, Braidwood, NSW 2622, Australia. For personal replies please send 2 IRCs,





THE VINTAGE WIRELESS BOOK LISTING thed approx every four months. List Number 8 available February. Containing 100s of out of print, old and collect less and amateur radio books, magazines etc. Send aix linst class stamps for catalogue of 53 75 for next four iss

NEW BOOKS

JANES MILITARY COMMUNICATIONS 1989. 10th Edition. A vast volume (862 pages). Large format wraps. Contains descriptions, photographs and basic technical details of the world's military communications equipment. Brand new in carton. Published at £80. Special Offer £45 including postage U.K. Foreign postage extra.

RADAR DEVELOPMENT TO 1945. A remarkable work published for the I.E.E. adited by R. Burns. A hefty volume 12" x 8%". By former/present radar experts 528 pages. Progresses from the 1930's to 1945. Includes the various systems used by UK, Germany, Italy, Japan, USSR, USA and France. Compiled by professional historians containing many historical photographs, drawings and technical information hitherto inaccessible. The most authorative early radar book to date. Originally £69. Our price £39.95 including U.K postage. Foreign postage extra.

WINNING THE RADAR WAR. A new book on World War 2 radar. The suspense filled story of the experiments and electronic eaves dropping. Author was one of the key technicians. 224 pp illus: 89.9 + 82.00 p+p.

WANTED FOR CASH. Pre 1975 Amateur Radio and Wireless and T.V. books, magazines. Also valve communication réceivers and domestic sets, working or not. Government surplus items and obsolete test equipment and valves.

(Dept S.) CHEVET VINTAGE SUPPLIES 157 Dickson Road, BLACKPOOL FY1 2EU Tel: (0253) 751858 or (0253) 302979. Credit Card – Telephone orders accepted

SPECIAL OFFER

1992 Edition of "POOLEY'S FLIGHT GUIDE" This "Aviator's Bible" contains details of all UK airfields, all ground, tower, approach and radar frequencies, all lower airspace and radar information, all UK aviation addresses and phone numbers, airways frequencies, private airstrip and helipad locations and much, much more. This is last year's edition but almost all data is still correct. Normal price: £17.50,

OFFER PRICE ONLY £4.00 plus £2.00 post & packing (It's heavy with information!!)

Just send a cheque for £6.00 or phone with your credit card details to:

LOWE ELECTRONICS LTD Chesterfield Road, Matlock Derby DE4 5LE TEL: 0629 580800







Satisfaction for you and your neighbours! Highly unobtrusive yet ideal for DX reception, Datong actives feature a dipole (not a monopole) for optimum rejection of local interference.

Our full catalogue plus further details of any product are available free on request. Dealers in most countries, please send for list. Credit cards accepted.

Datong Electronics Ltd.,

Clayton Wood Close, West Park, Leeds LS16 6QE, England.

Trading Post

Fill in the order form on page 78 in BLOCK CAPITALS - up to a maximum of 30 words plus 12 words for your address - and send it, together with your payment of £3.00, to Trading Post, *Short Wave Magazine*, Arrowsmith Court, Station Approach, Broadstone, Dorset BH18 8PW. If you do not wish to cut your copy of *SWM*, or do not wish to use the order form provided, you must still send the cornerflash from page 78 of this issue, or your subscription number, as proof of purchase of the magazine. Advertisements from traders, or for equipment which it is illegal to possess, use or which cannot be licensed in the UK will not be accepted.

FOR SALE

58 copies of *Short Wave Magazine*, 1970 to 1976 in good condition, offers. Tel: Essex 081-501 3117.

Alinco DJX1, boxed, as new, inc. NiCads, charger and soft case, £260. Sony ICF-7600D good condition with service manual, £60. Tandy WP2 word processor 32k RAM and NiCad option fitted, £90. Paul Donald, Northampton. Tel: (0604) 647992 after 7pm.

Amstrad DMP 3000 dot matrix printer, excellent condition, ideal for FAX, RTTY etc., Centronics parallel connection, £45 o.n.o. Phil, Berks. Tel: (0635) 48633.

AORAR-2000, as new, little used, boxed with all accessories and manual, £200 or exchange for MCL1100 decoder. Jim p.s.u. 101, MkIV, nearly new, £20. Skyking 500kHz to 1500MHz antenna, £28. Tel: Stafford (0831) 095473.

AOR AR-2002, Yaesu FRG-7700, both boxed, mint condition, 144MHz s.s.b. converter. Heathkit HM2102 pwr./s.w.r. meter. Datong AD370 active antenna, Fidelity 27MHz homebase transceiver, mint, boxed with manual, best offers, closing down. Tel: Glos (0386) 841961 anytime, available until June 1994.

AORAR-3000A, under guarantee, £650. Metal detector, Fisher 1265X with charger and weather case, mint condition, £300. Redundancy forces sale. Tel: Suffolk (0473) 685889 anytime.

AOR AR1000, 1000 memories, 500kHz to 600MHz, 805 to 1300MHz, JIM p.s.u., manual and case, NiCads, charger v.h.f./u.h.f. frequency guide and other books, all invoices, £150, no offers. Tel: West Sussex (0273) 462027 anytime.

AOR-1500 manual charger, boxed, £200. Regency scanner MX7000 25, 550, 800 and 1.2GHz, £180, manual and boxed. Tel: Carlisle (0228) 36958.

AOR-2002 boxed, v.g.c. with Scanmaster controller. Suit any computer, lead etc. for Amiga. Loads of features, any demo, £375 o.n.o. Part exchange for AOR3000. Tel: Stoke-on-Trent (0782) 533016.

AR2001 base or mobile scanner, in mint condition with full operating manual and a.c. and d.c. adapters. Bargain at only, £180 or nearest offer. Tony, Middlesex. Tel: 081-571 2642.

BBCB computer with disk driver, 9in monitor, Wordwise, dumpmaster, toolkit, RX4 ROM software, manuals and books, etc. John Wilson, London. Tel: 081-673 6914 after 6pm.

Century 21D v.g.c., 1kHz to 30MHz,£75, no offers, buyer collects. Tel: Avon (0225) 331420.

Era MkII Microreader in original box, £100. Tel: Tyneside 091-456 5937 Complete WXSAT receiving station, all items for Polar and Geo sats., also h.f. receiver Icom R71 and PR02004 u.h.f./v.h.f. Will split or sell complete. Tel: Wiltshire (0793) 861582 for details.

Eddystone 3 X EC10, £65, £75, £85. S670A, £70. 888A, £85. 940, £85. EB35, £75 plus post. Scrap sets wanted, £10 offered. Lepino, Surrey. Tel: (0372) 128170 or FAX: (0372) 454381 anytime.

Fairmate HP100E, as new, boxed with accessories, £130 o.n.o. Mark, Kent. Tel: (0233) 645014 after 5.30pm.

Hoka Code 3 Ver. 4.05, f157. ERA Microreader MkI RTTY and Morse decoder, £57. Prolite 286 lap-top PC, EGA graphics, 1Mb RAM, two expansion slots, serial/parallel/ external EGA sockets, f320. Tel: Banbury (0295) 261518 after 6pm.

Icom 735 h.f. transceiver and antenna tuning unit, as new condition, original packaging, £770 o.n.o. Realistic PRO-2021 u.h.f./v.h.f. scanner, as new, offers. Tel: Kent (0227) 458970 after 6pm.

Icom R-71E in original excellent condition, this model with p.b.t., a.m., c.w., u.s.b., l.s.b. and f.m. optional, 31 memories, scanning, very little use, 6650 o.n.o. Buyer collects. Tel: London 071-281 2493.

ICS FAX1 weather map decoder, includes all cables, power supply unit and Klingenfuss Guide to Utility Stations, £160 o.n.o. Tel: West Yorks (0422) 361635 or (0374) 672678.

ICS FAX1/RTTY/NAVTEX/FAX decoder dot-matrix printer M1109, £150 or exchange weather satellite receiver, spectrum software, 3 tapes, RTTY/ Morse/SSTV,£5, v.h.f./u.h.f. 5inch b/w TV, £10. Barry, Romford. Tel: (0708) 349029.

Immaculate PR0-43, a.m./f.m. switchable hand-held scanner, still under guarantee, plus charger and batteries, bargain, £190. Would take Uniden 300 homebase citizens band radio in part exchange, in excellent condition. Tel: Glos (0684) 295770 anytime.

JRC NRD-525 receiver, as new, boxed plus manual and AT-1000 aerial tuner, £675. ERA MkII Microreader, boxed with manual, £100. Tel: Nottingham (0602) 244607.

KW2000 h.f. transceivers, offers. Tel: Glos (0453) 764966, FAX: (0453) 756538.

Kenwood R5000 receiver, extra performance filters and v.h.f. board fitted, superb performance, excellent, boxed, £850 or could exchange for Icom R7100 or other quality h.f./v.h.f. receiver. Tel: Bournemouth (0202) 422273. Kenwood R500 receiver with v.h.f. converter fitted and s.s.b. filter for u.s.b., l.s.b. plus a.t.u. and manual and box, £650 o.n.o. Rik, Manchester. Tel: 061-436 7224.

Kenwood R820 amateur bands plus five shortwave bands, excellent, £240. Racal RA117 receiver, v.g.c., £140. Racal RA98 independent sideband adapter, £50. B40 receiver, £40. Tel: Derby (0322) 372696.

Laserprinter (Qume), 100% HP Laserjet II compatible. 1.5MByte RAM for satellite imagery and FAX programs. Beautiful print quality, as new, with manuals and spare consumables, £325. Ian Underwood, Hampshire. Tel: (0590) 679772 office hours or FAX: (0590) 670802.

Lowe HF-150 receiver, keypad, p.s.u., micron match a.t.u., plus patch lead, v.g.c., £300 o.v. n.o. Gerry, Telford. Tel: (0952) 610408.

Lowe HF-225 a.m./f.m. detector, key pad, f/f NiCads, active whip antenna, case, 18 months old, mint condition, £440o.n.o. ERA Microreader MkII, £100. SEM receiver a.t.u., £40. SEM receiver pre-amp,£25. Tony G7NZR, WestYorks. Tel: (0943) 607506.

Lowe HF-225 receiver including keypad, 20 metres wire aerial with magnetic balun international frequency handbook, still under maker's warranty until May 1994, cost, £606, offers around, £450. Receipts available. Tel: Barnsley (0226) 753627.

Lowe HF-225 short wave receiver, complete with keypad and f.m. unit, 8Hz s.s.b. tuning step, great for FAX/ SSTV and data decoding, v.g.c., £390 o.n.o. New transceiver forces sale. Andy G1JVY, Beds. Tel: (0462) 816610 after 6pm.

Lowe HF-225 with D-225 detector and user manual, purchased new eight months ago, hardly used, perfect condition,£250. Tel: Kent (0689) 834414.

Nevada MS-100 mobile base, 1000 memories with power supply, unwanted gift, £150. Yaesu FRG-7700 with memory and 2m converter, mint conditioninoriginalpacking,£3500.n.o. Mr J. Blackwood, The Oaks, Pootings, Crockham, Nr. Edenbridge, Kent. Tel: (0732) 700246 after 6pm.

Nevada MS-1000 scanner receiver, mint condition, £200. Scanmaster base antenna, unused, £20. Momentum MCL1100 Easyreader decoder plus monitor, leads, power supply, as new, £200. Global AT-1000 a.t.u., as new, £40. Tel: Liverpool 051-259 2456 after 6pm. **0.A.R. WA 7000** wide range external active receiving aerial, 3 months old, p.s.u.switched active and passive box, cost, f139, accept, f80. **Wanted crystal** for sig. corp, model R528. Howard Lewis, Learnington Spa. Tel: (0926) 334974.

Pair Midland transceivers 28.5MHz, 12 volts, mains, batteries, metal cases, leather covers, earpieces, carrying straps, open country range, approx 4 miles, £120. Cash only, boxed. Tel: Wirral 051-334 5501.

Panasonic RF3100 super heterodyne, full cover receiver, 32 bands f.m., l.w., m.w., s.w.1, l.s.b., u.s.b., b.f.o., immaculate with global 1000 a.t.u. mains or battery 0-30MHz, external or telescopic antenna,£350. Tel: Daventry (0327) 72550.

Philips short wave radio, model D1875, 12 bands, f.m., m.w., l.w., nine short waves, 49m, 41m, 31m, 25m, 22m, 19m, 16m, 13m and 11m only, £25, excellent broadcast portable receiver for travelling. Alan, Cleveland. Tel: (0642) 559651.

Pocom AFR/1000 decoder c.w./RTTY, AMTOR, and manual, £150. Sony 10" b/w monitor, £35. AOR/1000 scanner, boxed, manual, mains adapter, £165. Panasonic r.f. B45 receiver, f.m., l.w., m.w., sideband case, manual, mint condition, £90. Tel: Lancs (0253) 727279.

R210 receiver with purpose built p.s.u. and Howes DFD4 digital read-out, also workshop manuals, v.g.c., £150 o.n.o. Exchange possible for modern h.f. receiver with fulls.s.b. Buyer to collect. Gavin, Warwickshire. Tel: (0203) 315080.

R820 RX Ham/BC good condition,£350. Global 1000 a.t.u., £50. RA98 s.s.b. adapter, handbook, £75. TEAC C/R/ player Mod A108, £50. Mitac/IBM computer, 20Mbh.d.,g.w.o., inc DOS5, WordPerfect 5.1, £350. Floraset aquarium lamps,£50 pr. Dave, Milton Keynes. Tel: (0908) 313507.

Racal RA1218 case and speaker plinth, manual, excellent condition, £250 or exchange for Morse keys and telegraph equipment, also wanted Morse keys, any condition. Wyn, Clwyd. Tel: (0978) 756330.

Realistic PRO-2022 scanner complete in box, £70. Realistic DX440 h.f. receiver also complete in box, £50 plus postage. Tel: Bucks (0844) 274130 evenings.

Realistic PR034 hand-held scanner with NiCads, power supply, rubber duck aerial and manual, all boxed and in good condition, £100 o.n.o. Will pay postage if needed. Stefan, Suffolk. Tel: (0728) 724186 or mobile (0860) 920900 anytime.

Sangean ATS-803A mains adapter and instruction manual, excellent condition, £50 including postage. Tel: London 081-675 1708 after 6pm.

Sangean ATS-803A, £75. Realistic DX-390, £75. Realistic PR02025, £35. PR037 200ch scanner, £145. Tatung 7602, £55. Steeptone MBR7, £35. Selling to purchase a short wave table radio set. Tel: East Sussex (0323) 460128. Sony 2001 v.g.c., P. Pack, £120. No offers. Ex. Gov R210, 15 valves, £80, v.g.c. Tel; Bath (0225) 331420.

Sony 2001D plus AN1 active antenna, unused, mint condition, still boxed, £195, Stuart, Oldham, Tel: 061-6263991.

Sony ICF SW77, all feature short wave and f.m. portable with manual and p.s.u., £225. Tel: Basingstoke (0256) 57193

Sony ICF-SW55 receiver, 150kHz to 30MHz and 87.5 to 108MHz a.m., f.m. and s.s.b., hardly used, as new, complete with box, £220. Tel: Birmingham 021-308 4464 after 6pm.

Sony PR080 scanner, complete as new, in perfect working order, £150. Heathkit 05-2 oscilloscope, also working order, manual and circuit, £60. Tel: Chessington 081-391 1145.

Strumech 36ft tilt-over extending tower BP36 with head unit, winches, holding down bolts, never erected, £350. 3 Ele triband beam, £75. 30ft Lattice Hamtower, £50. Rotator, £50. Tom, Liverpool. Tel: 051-427 1949 after 6pm.

TS-530S h.f. transceiver inc. c.w. filter, WARC bands, mic, £400, v.g.c., quick sale required as moving house, minus antennas. Jonathan, Bedford. Tel: (0234) 274267 (office hours).

Velleman Morse decoder, decodes Morse at any speed, built from kit, £50 o.n.o. Colin Tunnah, 76 Abbey Park, Belfast BT5 7HR. Tel: (0232) 486799 eveninas

Yaesu FRG-7700 v.g.c. plus a.t.u., £250. Sony 2001D, AN1 antenna, both new, £250. Global a.t.u. 1000, new, £47. Buyer collects, genuine reason for sale. Tel: (0633) 865448. Mr Morgan, 8 Ty-Newydd Court, Pontnewydd, Cwmbran, Gwent.

Yaesu FRV7700 type E v.h.f. converter, 3 bands, 118-130, 140-150, 150-160, boxed and in mint condition with manual, £50. Tel: Avon (0275) 340565.

Short Wave Magazine)

Yaesu FT-708B hand-held transceiver. £100. Mr P. Jolliffe, Berks. Tel: (0753) 548214 after 7nm.

Yaesu FT747GT, £550. Yaesu FT290R11 multi-mode, £350. PK232MBX, £250. Ham International LA120 amp, £100. AOR3000A scanner, £650. Scanner preamp 3 stage GaAsFET 25-2,300MHz, £30. 15-20amp p.s.u., £65. All either new or nearly, other items. Tom, Kettering. Tel: (0536) 522007 any reasonable time.

Yaesu FT747GX, £550. Yaesu FT290RII multi-mode, £350. PK232MBX, £250. MFJ versa-tuner, £100. 15-20amp p.s.u., £65. AOR A3000A scanner, £650. Ham International amp, LA120 100W f.m. 200 s.s.b., with the pre-amp, £100. Many other items, all boxed. Tom, Kettering. Tel: (0536) 522007 any reasonable time.

Yupiteru 7000 scanner, as new, little used, boxed with manual, power adapter, carrying case, standard and rubber air antenna, buying h.f. receiver, £245. Tel: Kent (0622) 730734.

Yupiteru MVT-7100 boxed as new; NiCads charger, antenna cigar lead, strip belt clip, earphone, genuine reason forces reluctant sale, £295. Tel: Blackpool (0253) 352060 after 6pm.

Yupiteru MVT-7100 hand-held scanner, 530kHz to 1650MHz, complete with manual, charger, NiCads and accessories, little use, £350 plus P&P. Tel: Hertford (0992) 581148.

Yupiteru MVT7000, see this mag for full tech spec., as new and still under guarantee till 3.3.94, with leather case, charger and full instructions and boxed, £250. G6MDV, Derby. Tel: (0332) 675816.

Yupiteru VT225 hand-held scanner u.h.f./v.h.f. airband receiver, mint condition, hardly used, all accessories and handbook, boxed, £210 including UK carriage. Tel: West Yorks (0924) 260682

WANTED

AR3000A/ICR7000 base scanner required, must be in excellent condition, also wanted Global ATU1000 and Dressler/Datong wideband active antennas, Tel: North Yorks (0609) 883222 9am to 7pm weekdays.

Eddystone 888A receiver, also preselector, both must be g.w.o. Tel: Sussex (0444) 241567.

Grundig Melody Boy 1000, does not have to be in full working order as only needed for spare parts. Tel: 081-890 0604 after 7pm.

ICR71 or JRC-NRD535, must be in good condition. Tel: London 071-231 5424.

JBC NVA88 speaker or similar for JBC NRD-525 receiver, must be in excellent condition, also magnetic longwire balun antenna system (MLB). JIM 75 scanner pre-amp, £35 o.n.o. Alan, Cleveland. Tel: (0642) 559651 after 6.30nm.

Sony AN-1 active antenna, also exchange Sanyo 8mm VM-D3P camcorder for recent model communications receiver, preferably with serial port, cash adjustment either way, Lee, Isle of Man, Tel: (0624) 814399 or FAX: (0624) 815286.

Sony reel to reel tape recorder to match Sony CRF-320 s.w. receiver. John Hunt, 80 The Chase, Wallington, Surrey SM6 8LY.

Top prices paid for WWII vintage. Looking for receivers, transmitters, accessories, Lissok, Rue M, Poedts 9, B-1160 Brussels, Belgium. Tel: 010-322-6737115

Trio 1000 (or similar) wanted in exchange formy Sony 2001D, 3 months old, boxed with manual, all accessories etc., cash adjustment if required, local exchange preferred. Tel: Isle of Wight (0983) 756533.

Word Radio TV Handbook 1947-1967 inclusive, details please, price and condition. Peter, Essex. Tel: (0268) 287176 answer-machine.

EXCHANGE

Atari S20 STE, Star CC200 colour printer, joystick, mouse and hundreds of pounds worth of software, all excellent condition, for nearly new Yupiteru 7100 scanner in mint/good condition with accessories. Daniel. West Sussex. Tel: (0903) 813442 or (0202) 391761.

Eddystone EC10 v.g.c. and Betamovie video camera, Macro zoom lens, quality carrying case, full size films, mains/portable charger etc., all first class, swap for h.f. transceiver or FRG7700 RX or Kenwood RX RS95112. 38 Orchilview, Devonside, Tillicoultry, Clacks, Scotland FK13 6JD, Tel: (0259) 751724

Eddystone h.f. v.h.f. 770R radio in showroom condition, spare valves and handbook for 1155 or B40 or w.h.v.? in working order. Tel: Coventry (0203) 440637.

FOR communications receiver, valves OK.2m equipment, legal homebase CB generator for field use, will exchange for radio controlled planes, gliders, helicopter, new radio controlled launch with NiCads and charger. Tel: Hereford (0432) 279641 after 6.30pm.

IBM model 30 mono v.g.a. hard disk 3.5 floppy DOS 5, will swap for Yaesu FRG-9600 or FRG-7700 or w.h.y? Tel: Hull (0482) 640240 after 6pm.

Kenwood R5000 receiver, mint, manual and boxed, exchange for Leica, Nikon, best 35mm camera to the value of £500 or nearest, Tel: Devon (0363) 83362,

| Closing Date for Adverts April Issue - 1st March, May Issue - 1st April. | | | | |
|--|------|-------|------|--------------------------------|
| TRADING | POST | ORDER | FORM | PLEASE WRITE IN BLOCK CAPITALS |

| Please insert this advertisement in the next avail | lable issue of Short Wave Magazine. | A photocopy of this form is acceptable, |
|--|---|---|
| I enclose Cheque/P.O. for £(£3.00). | FOR SALE/WANTED/EXCHANGE maximum 30 words | but you must still send in the corner flash below, as proof of purchase. |

| Name |
|-------------------------------|
| Address |
| |
| |
| |
| Arres |
| |
| VISA |
| |
| Signature Expiry date of card |

SWM MAR 93 TP

| | | (12 |
|-----------------|-----------------|-----|
| | | |
| | | |
| CONTACT DETAILS | aximum 12 words | |
| | (30) | |
| | | |
| | | |
| | | |
| | | |
| | | |



The books listed have been selected as being of special interest to our readers. They are supplied direct to your door. Some titles are overseas in origin.

TO ORDER:

PLEASE USE THE ORDER FORM AT THE END OF THIS SECTION.

LISTENING GUIDES

AIR BAND RADIO HANDBOOK 4th Edition

David J. Smith Extensively revised & updated (October 1992). Air band radio listening enables you to listen-in on the conversations between aircraft and those on the ground who control them, and is an increasingly popular and fascinating hobby. A new chapter on military air band has been added. The author, an air traffic controller, explains more about this listening hobby.

THE COMPLETE SHORT WAVE LISTENER'S HANDBOOK 3RD EDITION

Hank Bennett, Harry Helms & David Hardy This book is a comprehensive guide to the basics of short wave listening. Everything you need to get started as an s.w.l. is explained in a clear and easily understood manner. Receivers, antennas, frequencies, propagation, Q-codes, etc. are all covered. 294 pages. £14.95.

DIA1 SEARCH 1992/94 George Wilcox

190 pages. £7.99

The listener's check list and guide to European radio broadcasting. Covers m.w., I.w., v.h.f. & s.w., including two special fold-out maps. Also includes a full list of British stations, a select list of European stations, broadcasts in English and 'Making the Most of Your Portable'. 46 pages. £4.25

FLIGHT RDUTINGS 1993

Compiled by T.T. & S.J. Williams This guide was produced with the sole aim of assisting airband listeners to quickly find details of a flight, once they have identified an aircraft's callsign. Identifies the flights of airlines, schedule, charter, cargo and mail, to and from the UK and Eire and overflights between Europe and America 122 pages. 0/P

FERRELL'S CONFIDENTIAL FREQUENCY LIST 8th Edition

Compiled by Geoff Halligey Spirally bound, this easy-to-use reference book covers 1.6 - 28MHz in great depth, all modes and utility services, with new reverse frequency listing showing every known frequency against each callsign, who's using what frequency and mode, what's that callsign? These are some of the answers this book will help you find. 544 pages. £17.95

GUIDE TO FACSIMILE STATIONS 13th Edition Joerg Klingenfuss

The new edition of this super reference book covers the world's facsimile stations their frequencies and methods of working There is a section covering the equipment needed to receive FAXes over the radio. To give you an idea of what is available there are many pages of off-air received FAX pictures. 392 pages. £18.00

GUIDE TO UTILITY STATIONS 12th Edition Joerg Klingenfuss

This book covers the complete short wave range from 3 to 30MHz together with the adjacent frequency bands from 0 to 150kHz and from 1.6 to 3MHz. It includes details on all types of utility stations includes details and RTTY. There are 19549 entries in the frequency list and 3590 in the alphabetical callsign list plus press services and meteorological stations. Included are RTTY & FAX press and meteor schedules. There are 11800 changes since the 10th edition. 534 pages. £24.00

HF OCEANIC AIRBAND **COMMUNICATIONS** 4th Edition **Bill Laver**

HF aircraft channels by frequency and band, main ground radio stations, European R/T networks and North Atlantic control frequencies. 31 pages. £3.95

INTERNATIONAL RADIO STATIONS GUIDE BP255

Peter Shore As in 'Broadcast Roundup', his column in PW, Peter Shore has laid this book out in world areas, providing the listener with a reference work designed to guide around the ever-more complex radio bands. There are sections covering English language transmissions, programmes for DXers and s.w.l.s. Along with sections on European medium wave and UK f.m. stations. 266 pages. £5.95

INTERNATIONAL VHF FM GUIDE

7th Edition Julian Baldwin G3UHK & Kris Partridge **G8AUU**

This book gives concise details of repeaters & beacons world-wide plus coverage maps & further information on UK repeaters. 70 pages. £2.85

MONITORING THE YUGOSLAV CONFLICT Langley Pierce

A guide to movitoring the Yugoslav radio transmissions of the UN, aircraft and shipping engaged in the civil war in the former Yugoslavia. 28 pages. £4.85

NEWNES SHORT WAVE LISTENING HAND BOOK Joe Pritchard G1UQW

A technical guide for all short wave listeners. Covers construction and use of sets for the s.w.l. who wants to explore the bands up to 30MHz. Also covers the technical side of the hobby from simple electrical principles all the way to simple receivers. 276 pages. £15.95

POCKET GUIDE TO RTTY AND FAX STATIONS Bill Laver

A handy reference book listing RTTY and FAX stations, together with modes and other essential information. The listing is in ascending frequency order, from 1.6 to 26.8MHz. 57 pages. £3.95

RADIO LISTENERS GUIDE 1994

Clive Woodyear This is the third edition of this radio listener's guide. Simple-to-use maps and charts show the frequencies for radio stations in the UK. Organised so that the various station types are listed separately, the maps are useful for the travelling listener. Articles included in the guide discuss v.h.f aerials, RDS, the Radio Authority and developments from Blaupunkt. 68 pages. £3.45

SHORT WAVE INTERNATIONAL

FREQUENCY HANDBOOK Formerly the Confidential Frequency List and re-published in April 93, this book covers 500kHz-30MHz. It contains duplex and channel lists, callsigns, times and modes, broadcast listing and times. 192 pages. £9.95

UK SCANNING DIRECTORY **3rd Edition**

This spiral bound book lists over 12000 UK spot frequencies from 25MHz to 1.213GHz. Articles on scanning in the UK. 250 pages. £16.95

VHF/UHF SCANNING FREQUENCY GUIDE This book gives details of frequencies from 26MHz to 12GHz with no gaps and who uses what. Completely revised and enlarged (February 1993), there are chapters on equipment requirements as well as antennas, the aeronautical bands, as well as the legal aspect of listening using a scanner. 156 pages. O/P

WORLD RADIO TV HANDBOOK 1994 Country-by-country listing of l.w., m.w. & s.w. broadcast and TV stations. **Beceiver** test reports, English language broadcasts. The s.w.l.'s 'bible' £15.95

1 an cooo



NEWNES GUIDE TO SATELLITE TV

NEWNES GUIDE TO SATELLITE TV Derek Stephenson This book, the 2nd edition, is a hard bound volume, printed on high quality paper. The author is a satellite repair and installation engineer and the book covers all information needed by the installation engineer, the hobbyist and the service engineer to understand the theoretical and practical aspects of satellite reception with dish installation and how to trouble-shoot when installation and how to trouble-shoot when picture quality is not up to anticipated reception. Mathematics has been kept to a minimum. 284 pages. O/P

SATELLITE BOOK - A Complete Guide to Satellite TV Theory and Practice John Breeds This book deals almost exclusively with

This book deals almost exclusively with television broadcast satellites and is a comprehensive collection of chapters on topics, each written by a expert in that field. It appears to be aimed at the professional satellite system installer, for whom it is invaluable, but it will be appreciated by a much wider audience - anyone interested in satellite technology. 280 pages. £30.00

SATELLITE EXPERIMENTER'S HANDBOOK

SATELLITE EXPERIMENTER'S HANDBOOK 2nd Edition Martin Davidoff K2UBC The book is divided into four main sections -History, Getting Started, Technical Topics and Appendices. It provides information on spacecraft built by, and for, radio amateurs. In addition, it discusses weather, TV-broadcast and other satellites of interest to amateurs. 313 pages. £14.50

SATELLITE TELEVISION

SATELLITE TELEVISION A layman's guide Peter Pearson Pictures from space, that's what satellite television is all about. Orbiting satellites, 35000km high, receive TV signals from stations on the earth and re-transmit them back again. This book explains all you need to know to set up your own satellite TV terminal at home, dish and accessories, cable and tuner. cable and tuner. 73 pages. £1.00

SATELLITE TELEVISION INSTALLATION GUIDE 2nd Edition

John Breeds

A practical guide to satellite television. Detailed guide-lines on installing and aligning dishes based on practical experience. 56 pages. £13.00



SATELLITE 4th edition Dr Ralph E. Taggart WB8DQT This book explains all about weather satellites, how they work and how you can receive and decode their signals to provide the

fascinating pictures of the world's weather. Plenty of circuit diagrams and satellite predicting programs. 192 pages. £14.50



P&P per order (no limit to number of books ordered). Service applies to UK mainland customers only.



AMATEUR RADIO

ALL ABOUT VHF AMATEUR RADIO

WI.1 or WSSAI Written in non-technical language, this book provides information covering important aspects of v.h.f. radio and tells you where you can find additional data. If you have a scanner, you'll find a lot of interesting signals in the huge span of frequencies covered, 100-300MHz & 50, 420, 902 & 1250MHz bands. 163 nanes £9 50.

AMATEUR RADIO CALL BOOK (RSGB)

Uver 60000 callsigns are listed including El stations. Now incorporates a 122-page section of useful information for amateur radio enthusiasts and a new novice callsign section. 444 pages. £9.50

ARRL HANDBOOK FOR RADIO AMATEURS 1994

This is the 70th edition of this handbook and contains the best information from previous issues. New for this edition is some information on feedback-loop design for power supplies, a new gel-cell charger project, updates on antenna systems and new coverage of baluns, propagation programs are compared and colour SSTV and telephone FAX machines are also covered. Finally there's a new section on 'for the workbench' with new projects for the reader to build. *1214 pages.* £18.95

ARRL OPERATING MANUAL

Another very useful ARRL book. Although written for the American amateur, this book will also be of use and interest to the UK amateur. Topics covered range from short wave listening through operating awards to repeaters, operating and satellites. 684 pages. £12.95



ABBI SATELLITE ANTHOLOGY The best from the Amateur Satellite News column and articles out of 31 issues of QST have been gathered together in this book. The latest information on

OSCARs 9 through 13 as well as the RS satellites is included. Operation on Phase 3 satellites (OSCAR 10 and 13) is covered in detail. 97 pages. £5.95

ARRL UHF/MICROWAVE EXPERIMENTER'S MANUAL

Various Authors A truly excellent manual for the keen microwaver'. With contributions from over 20 specialist authors. Chapters covering techniques, theory, projects, methods and mathematics. 446 pages. £14.50

FAULT FINDING

GETTING THE MOST FROM YOUR MULTIMETER BP239 R. A. Penfold

H. A. Periold This book is primarily aimed at beginners. It covers both analogue and digital multi-meters and their respective limitations. All kinds of testing is explained too. No previous knowledge is required or assumed. 102 pages. £2.95



HOW TO USE OSCILLOSCOPES & OTHER TEST EQUIPMENT BP267 R.A. Penfold Hints and ideas on how to use the test equipment you have, to check out, or fault find on electronic circuits. Many diagrams of typical

waveforms and circuits, including descriptions of what waveform to expect with particular faults, or distortion in audio amplifiers. 104 pages. £3.50

COMPLETE DX'ER

Bob Locher This book covers equipment and operating techniques for the DX chaser, from begin techniques for the DX chaser, from beginner to advanced. Every significant aspect of DXing is covered, from learning how to really listen, how to snatch the rare ones out of the pile-ups and how to secure that elusive QSL card. 204 pages, £7.95

HINTS AND KINKS FOR THE RADIO AMATELIR

Edited by Charles L. Hutchinson and David Newkirk

A collection of practical ideas gleaned from the pages of *QST* magazine. Plenty of projects to build, hints and tips on interference, c.w. and operating and snippets of information from amateurs who've tried and tested the idea. 129 pages. £4.95

HOW TO PASS THE BADIO AMATELIRS' EXAMINATION (RSGB) Clive Smith G4FZH and George Benbow **G3HB**

The background to multiple choice exan and how to study for them with sample RAE paper for practice plus maths revision and how to study for the exam. The majority of this book is given to sample examination papers so that candidates can familiarise themselves with the examination and assess their ability 88 pages. £6.95.

INTRODUCTION TO AMATEUR COMMUNICATIONS SATELLITES BP290 . A. Pickard

This book describes several currently available systems, their connection to an appropriate computer and how they can be appropriate computer and now they can be operated with suitable software. The results of decoding signals containing such information as telemetry data and weather pictures are demonstrated. 102 pages. £3.95

INTRODUCTION TO AMATEUR RADIO BP257 I. D. Poole

This book gives the newcomer a comprehensive and easy to understand quide through amateur radio. Topics include operating procedures, jargon, propagation and setting up a station. *150 pages*. £3.50

INTRODUCTION TO RADIO WAVE PROPAGATION BP293 JG.Lee

How does the sun and sunspots affect the propagation of the radio waves which are the basis of our hobby? They affect the ionosphere, but differing frequencies are treated differently. Find out how to use charts to predict frequencies that will be the most profitable. What effect will noise have on the signal? Find out with this book. *116* pages. **23**.95

INTRODUCTION TO VHF/UHF FOR RADIO AMATEURS BP281 I.D. Poole

An excellent book to go with the new Novice or full callsign. Nine chapters and an appendix deal with all aspects and frequencies from 50 to 1300MHz. Topics

MORE ADVANCED TEST EQUIPMENT CONSTRUCTION BP249 **B.A.** Penfold

A follow on from Test Equipment Construction (BP248) this book locks at digital methods of measuring resistance, voltage, current, capacitance and frequency. Also covered is testing semiconductors, along with test gear for general radio related topics. *102 pages.* £3.50

TROUBLESHOOTING WITH YOUR TRIGGERED-SWEEP OSCILLOSCOPE Robert L. Goodman.

This book steers you through the various features - old and new - that scope technology provides and is an invaluable guide to getting the best out of your scope. An overview of available scopes will help you choose the one that best suits your needs. Areas covered include spectrum analysis, test applications, multiple-trace displays, waveform analysis, triggering, magnified sweep displays, analogue and digital scopes, etc. 309 pages. £17.50.

MORE ADVANCED USES OF THE **MULTIMETER BP265**

R.A. Penfold This book is primarily intended as a followup to BP239, Getting the most from your Multi-meter. By using the techniques

include propagation, descriptions of the bands, antennas, receivers, transmitters and a special chapter on scanners. 102 pages. £3.50

PASSPORT TO AMATEUR RADIO Reprinted from *PW* 1981-1982 The famous series by GW3JGA, used by

thousands of successful RAE candidates in their studies. Plus other useful articles for RAE students including emission codes, explanations of diodes, s.s.b. and decibels. 87 pages. £1.50

PRACTICAL GUIDE TO PACKET OPERATION IN THE UK Mike Mansfield G6AWD

Introduces the concept of packet radio to the beginner. Problem areas are discussed and suggestions made for solutions to minimise them. Deals with the technical aspects of packet taking the reader through setting up and provides a comprehensive guide to essential reference material. 220 pages. £9.95

QRP CLASSICS Edited by Bob Schetgen Operating QRP is fun. The equipment is generally simple and easy to build, but often performs like more sophisticated commercial equipment. Some QRP Field Day stations operate a full 27 hours on a car battery - it's the perfect equipment for emergency communication when the power fails. Extracts from *QST* and the *ARRL* Handbook 274 pages. £9.95

RADIO AMATELIR CALLBOOK

INTERNATIONAL LISTINGS 1994 72nd Edition

The only publication listing licensed radio amateurs throughout the world. Also includes DXCC Countries list, standard time chart, beacon lists and much more. Over 1400 pages. £19.50

RADIO AMATEUR CALLBOOK NORTH AMERICAN LISTINGS 1994 72nd Edition

Listings of US amateurs (including Hawaii). Also contains standard time chart, census of amateur licences of the world, world-wide QSL bureau, etc. Over 1400 pages. £19.50

RADIO AMATEUR'S QUESTIONS & ANSWER REFERENCE MANUAL. 4th Edition

R. E. G. Petri G8CCJ

This book has been compiled especially for students of the City and Guilds of London Institute RAE. It is structured with carefully selected multiple choice questions, to progress with any recognised course of instruction, although is is not intended as a text book. 280 pages. £7.95

BAE MANUAL BSGB

G.L.Benbow G3HB The latest edition of the standard aid to Examination. Updated to cover the latest revisions to the syllabus. Takes the candidate step-by-step through the course. 127 pages. £6.95.

described in this book you can test and analyse the performance of a range of components with just a multi-meter (plus a very few inexpensive components in some cases). The simple add-ons described extend the capabilities of a multi-meter to make it even more useful, 96 pages. £2.95.

OSCILLOSCOPES, HOW TO USE THEM, HOW THEY WORK 3rd Edition

lan Hickman

This book describes oscilloscopes ranging from basic to advanced models and the accessories to go with them. Oscilloscopes are essential tools for checking circuit operation and diagnosing faults, and an enormous range of models is available. 248 pages. £15.95

BAE REVISION NOTES

George Benbow G3HB If you're studying for the Radio Amateur's Examination, this book could be useful. It's a summary of the salient points of the Radio Amateurs' Examination Manual, the standard textbook for the exam. It's A5 size and therefore can be carried with you wherever you go. Easy-to-read, it's divided into 13 chapters with topics like receivers, power supplies, measurements, operating procedures, licence conditions and a summary of the formulae all dealt with. 92 pages. £4.00



VHF/UHF DX BOOK **Edited Ian White**

G3SEK An all round source of inspiration for the v.h.f./u.h.f. enthusiast. Written by acknowledged experts this book covers just about everything you need to know about the

technicalities of v.h.f./u.h.f. operating. 270 pages. £18.00

W1FB's DESIGN NOTEBOOK

Doug DeMAW W1FB This book is aimed at the non-technical amateur who wants to build simple projects and obtain a basic understanding of amateur electronics. Your workshop does not need to be equipped like an engineering lab to be successful as an experimenter. Don't let a lack of test equipment keep you from enjoying the thrills of experimentation. 195 pages. £8.50

W1FB'S HELP FOR NEW HAMS Doug DeMaw W1FB This book covers everything from getting acquainted with new equipment to constructing antennas, station layout, the-air conduct and procedures. 155 pages. £6.95

W1FB's QRP NOTEBOOK 2nd Edition

Doug De Maw W1FB The new improved and updated 2nd edition of this book, covers the introduction to QRP, construction methods, receivers and transmitters for QRP. This workshopnotebook style publication, which is packed with new designs for the keen QRP operator, also covers techniques, accessories and has a small technical reference section. 175 pages. £7.95

YOUR GATEWAY TO PACKET RADIO Stan Horzepa WA1LOU

Stan Horzepa WATLUU What is packet radio good for and what uses does it have for the 'average' amateur? What are protocols? where, why, when? Lots of the most asked questions are answered in this useful book. It included details of networking and space communications using packet. 278 pages. £8.95

TELEVISION

ATV COMPENDIUM

Mike Wooding G6IQM This book is for those interested in amateur television, particularly the home construction aspect. There isn't a 70cm section as the author felt this was covered in other books. Other fields such as 3cm TV, are covered in depth. A must for the practical ATV enthusiast. 104 pages. £3.00

GUIDE TO WORLD-WIDE TELEVISION TEST CARDS. Edition 3 Keith Hamer & Garry Smith

Completely revised and expanded, this is a very handy and useful reference book for the DXTV enthusiast. Over 200 photographs of Test Cards, logos, etc., world wide. 60 pages. £4.95

MORSE

INTRODUCING MORSE Collected Articles from PW 1982-1985

Ways of learning the Morse Code, followed by constructional details of a variety of keys including lambic, Triambic and an Electronic Bug with a 528-bit memory as well as a practice oscillator and Morse tutor. 48 pages. £1.25

SECRET OF LEARNING MORSE CODE. Mark Francis

Updates for the Novice Licence. Designed to make you proficient in Morse code in the shortest possible time, this book points out many of the pitfalls that beset the student. 84 pages, £4.95



ABBL ELECTRONICS DATA BOOK

Doug DeMaw WIFB Back by popular demand, completely revised and expanded, this is a handy reference book for the r.f. designer, technician. amateur and experimenter. Topics include components and materials, inductors and transformers, networks & filters, digital basics and antennas and transmission line 260 pages. £8.95


AUDIO

Elements of Electronics - Book 6 BP111 F. A. Wilson This book studies sound and hearing, and

examines the operation of microphones, examines the operation or microphones, loudspeakers, amplifers, oscillators, and both disk and magnetic recording. Intended to give the reader a good understanding of the subject without getting involved in the more complicated theory and mathematics. *308 pages*. **£3.95**

BEGINNERS GUIDE TO MODERN ELECTRONIC COMPONENTS BP285. R.A.

This book covers a wide range of modern components. The basic functions of the components are described, but this is not a components are described, but this is not book on electronic theory and does not assume the reader has an in-depth knowledge of electronics. It is concerned with practicalities such as colour codes, deciphering code numbers and suitability. 166 pages. £3.95



EVERYDAY ELECTRONICS DATA BOOK Mike Tooley BA This book is an invaluable source of information of everyday relevance in the world of electronics. It contains not only sections which

wide range of practical electronic applications. 250 pages. £8.95

FILTER HANOBOOK A Practical Design Guide Stefan Niewiadomski A practical book, describing the design A practical book, describing the design process as applied to filters of all types. Includes practical examples and BASIC programs. Topics include passive and active filters, worked examples of filter design, switched capacitor and switched resistor filters and includes a comprehensive catalogue of pre-calculated tables. 195 pages. £30.00

AN INTRODUCTION TO THE ELECTROMAGNETIC WAVE BP315

F. A. Wilson This little book deals effectively with a difficult abstract subject - the invisible electromagnetic wave. Aimed at the beginner, the book with its basic approach to electromagnetics, antennas, waves, propagation and constraints is a good starting point, complete very simple but clear diagrams and the minimum of mathematics. *122 pages.* £4.95.

FROM ATOMS TO AMPERES BP254

FRUM ATUMS TU AMPERES B254 FA.Wilson Explains in simple terms the absolute fundamentals behind electricity and electronics. Topics include the use of S1 units, gravity, magnetism, light, the electron, conduction in solids and electrical generators. 244 pages. £3.50

NEWNES PRACTICAL RF HANDBOOK

lan Hickman This book provides an easy-to-read This book provides an easy-to-read introduction to modern rft, circuit design. It's aimed at those learning to design rf, circuitry and users of rf, equipment such as signal generators and sweepers, spectrum and network analysers, *320 pages*. £16.95

PRACTICAL ELECTRONICS CALCULATIONS AND FORMULAE

BP53. F, A. Wilson Written as a workshop manual for the electronics enthusiast, there is a strong practical bias and higher mathematics have been avoided where possible. 249 pages. £3.95

REFLECTIONS

REFLECTIONS Transmission Lines & Antennas M. Walter Maxwell W2DU This will help dispel the half-truths and outright myths that many people believe are true about transmission lines, standing waves, antenna matching, reflected power and antenna tuners. 323 pages £14.50

SOLID STATE DESIGN FOR THE RADIO AMATEUR

AMATEUR Les Hayward W7201 & Doug DeMaw W1FB Back in print by popular demand! A revised and corrected edition of this useful reference book covering all aspects of solid-state design. Topics include transmitter design, power amplifiers and matching networks, receiver design, test equipmen and portable gear. 256 pages. £10.95

TRANSMISSION LINE TRANSFORMERS Jerry Sevick W2FMI This is the second edition of this book, This is the second ealition of this book, which covers a most intriguing and confusing area of the hobby. It should enable anyone with a modicum of skill to make a balun, atc. Topics include analysis, characterisation, transformer parameters, baluns, multimatch transformers and simple test equipment. 270 pages. £13.50

COMPUTING

BASIC PACKET BADIO

Joe Kasser W3/G3ZCZ Joe, who has worked on packet radio for some time, is the author of the excellent Lan-Link computer program. So it comes as no surprise that it features in this book. Well suited to beginners and experts alike this book is a mine of information 364 pages. £19.95

INTRODUCTION TO COMPUTER COMMUNICATIONS (AN) BP177

COMMUNICATIONS (AN) B777 R. A. Penfold Details of various types of modem and their applications, plus how to interconnect computers, modems and the telephone system. Also networking systems and RTTY. 72 pages. £2.95

NEWNES AMATEUR RADIO COMPUTING HAND

Joe Pritchard G1UQW Shows how radio amateurs and listeners can

shows how radio amateurs and listeners can 'listen' to signals by reading text on a computer screen. This book also covers the application of computers to radio 'housekeeping' such as log-keeping. QSL cards, satellite predictions and antenna design as well as showing how to control a radio with a computer. 363 pages. £15.95

INTERFERENCE

INTERFERENCE HANDBOOK (USA)

William R. Nelson WA6FQG How to locate & cure r.f.i for radio amateurs, CBers, TV & stereo owners. Types of interference covered are spark discharge, electrostatic, power line many 'cures' are suggested. 250 pages. £9.50 10



comprehensive introduction to every personal computer -including Macs! This book is packed with valuable tips on every

get comfortable with your computer - fast. 438

BUNDLE Second Edition Aubrey Pilgrim Aimed at the owners of the IBM compatible computer, this book provides a very straightforward and easy-to read guide on upprading. The author has adopted a friendly and

PCs MADE EASY Second Edition James L. Turley A friendly,

aspect of computer

pages. £14.95

UPGRADE YOUR IBM COMPATIBLE AND SAVE A BUNDLE

informative style and the there are many excellent illustrations. Typically American in approach and style, the book provides much information and an excellent read. 245 pages. £16.95

RADIO

AIR & METEO CODE MANUAL 13th Edition. Joerg Klingenfuss

Joerg Klingentuss Detailed descriptions of the World Meteorological Drganisation Global Telecommunication System operating FAX and RTTY meteo stations, and its message format with decoding examples. Also detailed description of the Aeronautical Fixed Telecommunication Network amongst others. 358 pages, £18.00

HIGH POWER WIRELESS EQUIPMENT


HIGH POWER WIRELESS EQUIPMENT Articles from Practical Electricity 1910-11 Edited by Henry Walter Young. A reprint of interesting practical articles from the very early days of radio, when materials and methods described are from another era. Subjects covered ranges from aerials through detectors to things like Tesla and his wireless age. *99 pages*: £7.70

MARINE SSB OPERATION

J. Michael Gale How do you stay in touch when you sail off over the horizon and into the blue? What you need is a single sideband radio, a marine s.s.b. This a single stocbarld radio, a marine s.s.o. This book explains how the system works, how to choose and install your set and how to get the best out of it. There is also a chapter on amateur radio with the emphasis on the increasingly important maritime mobile nets. *96 pages*, £9.95

MARINE VHF OPERATION J. Michael Gale

J. Michael Gale A v.h.f. radiotelephone is essential equipment for any sea-going boat, but what can you do with it? Who can you call, and how do you make contact? Which channel do you use, and why? What is the procedure for calling another boat, calling the family through the telephone system, or making a distress call? This book will tell you. 47 pages. £6.95.



international radio stations, receiver reviews and advice as well as the hours and language of broadcast stations by frequency. The 'blue pages' nnel guide to world

provide a channel-to-channel nd schedules. 416 pages. £14.50.

RADIOTELETYPE CODE MANUAL 12th Edition

RADIO LELETYPE CODE MANUAL 12th Edition Joerg Klingenfuss This book gives detailed descriptions of the characteristics of telegraph transmission on short waves, with all commercial modulation types including voice frequency-telegraphy and comprehensive information on all RTTY systems and c w alphabets 96 pages. £11.00

SCANNERS 2 Peter Rouse GU1DKD

The companion to Scanners, this provides even The companion to Scanners, this provides even more information on the use of the v.h.f. and u.h.f. communications band and gives constructional details for accessories to improve the performance of scanning equipment. 261 pages. £10.95

SHORT WAVE COMMUNICATIONS Peter Bouse GU1DKD

Covers a very wide area and so provides an ideal introduction to the hobby of radio communications. International frequency Communications, international requency listings for aviation, marine, military, space launches, search and rescue, etc. Chapters on basic radio propagation, how to work your radio and what the controls do, antennas and band plans. 187 pages. £8.95

SHORT WAVE RADIO LISTENERS' HANDBOOK . Arthur Miller

In easy-to-read, non-technical language, the author guides the reader through the mysteries of amateur, broadcast and CB transmissions. Topics cover equipment needed, identification of stations heard & the peculiarities of the various bands. 207 pages. £7.99

WORLDWIDE HF RADIO HANDBOOK

Woncowner and the second second second with the second sec

WRTH EQUIPMENT BUYERS GUIDE 1993 Edition Willem Bos & Jonathan Marks

A complete and objective buyer's guide to the curent short wave receiver market. For the novice and the experienced listener, this guide explains how to make sense of the specifications and select the right radio for your listence acoust listening needs. 270 pages. £15.95

1934 OFFICIAL SHORT WAVE RADIO MANUAL

1334 UFFICIAL SHORT WAVE RADIO MANUAL Edited by Hugo Gernsback A fascinating reprint from a bygone age with a directory of all the 1934 s.w. receivers, servicing information, constructional projects, circuits and ideas on building vintage radio sets with modern parts. *260 pages*. £11.60

CONSTRUCTION

CIRCUIT SOURCE BOOK 2 BP322

R. A. Penfold This book, as its name implies, is a source book of circuits. The circuits provided are mostly of interest to the electronics enthusiast are are almost all based on integrated circuits. Topics covered include various oscillators, monostables, timers digital and power supply circuits. 214 pages. £4.95.

COIL DESIGN AND CONTRUCTION MANUAL BP160 B.B. Babani

B.B. Babani Covering audio to r.f. frequencies, this book has designs for almost everything. Sections cover such topics as mains and audio output transformers, chokes and r.f. coils. What is the required turns ratio? This book will show you how to find out. Text and tables. 106 nearch 526 pages. £2.50

HOW TO DESIGN AND MAKE YOUR OWN PCBs BP121 R. A. Penfold

R. A. Penfold The purpose of this book is to familiarise the reader with both simple and more sophisticated methods of producing p.c.b.s. The emphasis of the book is very much on the practical aspects of p.c.b. design and construction. *66 pages*. £2.50

MORE ADVANCED POWER SUPPLY PROJECTS BP192

R.A. Penfold The practical and theoretical aspects of the circuits are covered in some detail. Topics include switched mode power supplies, precision regulators, dual tracking regulators and computer controlled power supplies, etc: 92 pages. £2.95

PROJECTS FOR RADIO AMATEURS AND SWLS BP304 R. A. Penfold

This small book covers the construction and use of radio frequency and intermediate

frequency projects, and audio frequency projects. Under the first heading ideas include a crystal calibrator, an antenna tuning unit, a wave trap, a b.f.o. and other useful projects. On the audio side projects include a bandpass filter, a by-pass switch, a c.w/RTTV decoder and many other practical ideas and suggestions for the home constructor. 92 pages. £3.95.

POWER SUPPLY PROJECTS BP76

R. A. Penfold This book gives a number of power supply designs including simple unstabilised types, fixed voltage regulated types and variable voltage stabilised designs. 89 pages. £2.50

SHORT WAVE SUPERHET RECEIVER CONSTRUCTION BP276 R.A. Penfold

A general purpose receiver to build, from A general purpose receiver to antenna to audio, described in understandable English. *80 pages.* £2.95

TEST EQUIPMENT CONSTRUCTION

B248. R.A. Penfold Describes, in detail, how to construct some simple and inexpensive, but extremely useful, pieces of test equipment. Stripboard layouts are provided for all designs, together with white discrementations and the second seco with wiring diagrams where appropriate, plus notes on their construction and use. 104 pages £2.95

50 (FET) FIELO EFFECT TRANSISTOR OJECTS BP39

F.G.Rayer 50 circuits for the s.w.l., radio amateur, so circults for the s.W.I., ratio anateur, experimenter or audio enthusiast using f.e.t.s. Projects include r.f. amplifiers and converters, lest equipment and receiver aids, tuners, receivers, mixers and tone controls. 104 pages. £2.95

81



ANTENNAS (AERIALS)

AFRIAL PROJECTS BP105

Practical designs including active, loop and ferrite antennas plus accessory units. 96 pages. £2.50



ALL ABOUT ANTENNAS W. I. Orr W6SAI & S. D. Cowan W2LX Covers the theory, design and construction operation of vertical antennas How to use your

tower as a vertical antenna and compact vertica designs for restricted locations. All about loading coils and a.t.u.s. 192 pages. £7.50

ANTENNA EXPERIMENTER'S GUIDE Peter Dodd G3LDO

Although written for radio amateurs, this book will be of interest to anyone who enjoys experimenting with antennas. You only need a very basic knowledge of radio & electronics to get the most from this book. Chapters include details on measuring resonance, impedance, field strength and performance, mats and materials and experimental antennas. 200 pages. £8.90

ANTENNA IMPEDANCE MATCHING Wilfred N. Caron

Proper impedance matching of an antenna to a transmission line is of concern to antenna engineers and to every radio amateur. A properly matched antenna as the termination for a line minimises feedline losses. Power can be fed to such a line without the need for a matching network at the line input. There is no mystique involved in designing even the most complex multi-element networks for broadband coverage. 195 pages. £11.95

ARRL ANTENNA BOOK 16th Edition

A station is only as effective as its antenna system. This book covers propagation, practical constructional details of almost every type of antenna, test equipment and formulas and programs for beam heading calculations. 789 pages. £14.50

ARRL ANTENNA COMPENDIÚM

Volume One Fascinating and hitherto unpublished material. Among the topics discussed are quads and loops, log periodic arrays, beam and multi-band antennas, verticals and reduced size antennas. 175 pages. £9.50

ARRL ANTENNA COMPENDIUM

Volume Two Because antennas are a topic of great interest among radio amateurs, ARRL HQ continues to receive many more papers on the subject than can possibly be published in QST. Those papers are collected in this volume. 208 pages. £9.50

ARRI ANTENNA COMPENDIUM

Volume Three Edited by Jerry Hall KITD As the title suggests, this book is the third in the continuing series on practical antennas, theory and accessories produced by the ARRL. The book reflects the tremendous interest and activity in antenna work, and provides a further selection of antennas and related projects you can build. 236 pages. £9.50

BEAM ANTENNA HANDBOOK W. I. Orr W6SAI & S. D. Cowan W2LX Design, construction, adjustment and

installation of hif beam antennas. The information this book contains has been complied from the data obtained in experiments conducted by the authors, and from information provided by scientists and engineers working on commercial and military antenna ranges. 268 pages. £7.50

G-ORP CLUB ANTENNA HANOBOOK Compiled and edited by P. Linsley G3PDL & T. Nicholson KA9WRI/GWOLNO.

This book is a collection of antenna and related circuits taken from Sprat, the G-QRP Club's journal. Although most of the circuits are aimed at the low-power fraternity, many of the interesting projects are also useful for general use. Not intended as a text book, but offers practical and proven circuits. 155 pages. £5.00

HF ANTENNA COLLECTION

(RSGB) Edited by Erwin David G4LQI


This book contains a collection of useful, and interesting h.f. antenna articles, first nublished in the BSGB's Radio Communication magazine, between 19 and 1989, along with other useful information on ancillary topics such as feeders, tuners, baluns, testing and mechanics for the antenna builder. 233 pages. £9.50.

INTRODUCTION TO ANTENNA THEORY **BP198** H C Wright

This book deals with the basic concepts relèvant to receiving and transmitting antennas, with emphasis on the mechanics and minimal use of mathematics. Lots of diagrams help with the understanding of the subjects dealt with. Chapters include information on efficiency, impedance, parasitic elements and a variety of different antennas. 86 pages. £2.95

PRACTICAL ANTENNA HANDBOOK Joseph J. Carr

As the name suggests, this book offers a practical guide at everything to do with antennas, from h:f. to microwaves. It also has sections on propagation, transmission lines, antenna fundamentals and a helpful introduction to radio broadcasting and communication. The book neatly balances a practical approach with the minimum of mathematics, good diagrams and a lively text. 437 pages. £21.95



sloper antennas are covered in

this useful book. How to judge the best location, DX antenna height, ground loss and radials 188 pages. £7.50

SIMPLE, LOW-COST WIRE ANTENNAS FOR **BADIO AMATEURS** W. I. Orr W6SAI & S. D. Cowan W2LX

Efficient antennas for Top Band to 2m, including 'invisible' antennas for difficult station locations. Clear explanations of resonance, radiation resistance, impedance, s.w.r., balanced and unbalanced antennas are also included 188 pages. £7.50

NEW SERVICE

Next day delivery service for orders received a.m., providing the required books are in stock. To take advantage of this be sure to enclose £3.75 P&P per order (no limit to number of books ordered). Service applies to UK mainland customers only,

W1FB'S ANTENNA NOTEBOOK Doug DeMaw W1FB

This book provides lots of designs, in simple and easy to read terms, for simple wire and tubing antennas. All drawings are large and clear making construction much easier. There is no high-level mathematics in this book, just simple equations only when necessary to calculate the length of an antenna element or its matching section. 123 pages. £6.95

WIRES & WAVES Collected Antenna Articles from PW 1980-1984

Antenna and propagation theory, including NBS Yagi design data. Practical designs for antennas from medium waves to microwaves, plus accessories such as a.t.u.s, s.w.r. and power meters and a noise bridge. Dealing with TVI is also covered. 160 pages. £3.00

YAGI ANTENNA DESIGN

Dr James. L. Lawson W2PV This book is a polished and expanded version of a series of articles first published in *Ham Radio* following on from a series of lectures by the author, who was well-known as the expert on Yagi design. Chapters include simple Yagi antennas, loop antennas, effect of ground, stacking and practical antenna design. 210 pages. £10.95

25 SIMPLE AMATEUR BAND AERIALS BP125 E. M. Noll

How to build 25 simple and inexpensive amateur band aerials, from a simple dipole through beam and triangle designs to a mini-rhombic. Dimensions for specific spot frequencies including the WARC bands are also given. 63 pages. £1.95

25 SIMPLE INDOOR AND WINDOW AERIALS BP136 E. M. Noll

Designs for people who live in flats or have no gardens, etc., giving surprisingly good results considering their limited dimensions. Information is also given on short wave bands, aerial directivity, time zones and dimensions 50 names f1.75

25 SIMPLE SHORT WAVE BROADCAST BAND AERIALS BP132 E. M. Noll

Designs for 25 different short wave broadcast band aerials, from a simple dipole through helical designs to a multi-band umbrella. Information is also given on short wave bands, aerial directivity, time zones and dimension tables that will help spot an aerial on a particular frequency. 63 pages. £1.95

25 SIMPLE TROPICAL AND MW BAND **AERIALS BP145** E. M. Noll

Simple and inexpensive aerials for the broadcast bands from medium wave to 49m. Information is also given on band details, directivity, time zones and dimensions. 54 pages. £1.75



BEGINNERS

ELECTRONICS SIMPLIFIED - CRYSTAL SET CONSTRUCTION BP92 F. A. Wilson

Especially written for those who wish to take part in basic radio building. All the sets in the book are old designs updated with modern components. It is designed for all ages upwards from the day when one can read intelligently and handle simple tools. 72 pages. £1.75

DATA REFERENCE

NEWNES AUDIO & HI-FI ENGINEER'S POCKET BOOK Vivian Capel

This is a concise collection of practical and relevant data for anyone working on sound systems. The topics covered include microphones, gramophones, CDs to name a

190 pages, Hardback £10.95

NEWNES COMPLITER ENGINEER'S POCKET BOOK

This is an invaluable compendium of facts. figures, circuits and data and is indispensable to the designer, student, service engineer and all those interested in computer and microprocessor systems. 255 pages, Hardback £12,95

POWER SELECTOR GUIDE BP235 J. C. J. Van de Ven

This guide has the information on all kinds of power devices in useful categories (other than the usual alpha numeric sort) such as voltage and power properties making selection of replacements easier. 160 pages. £4 95



NEWNES ELECTRONICS ENGINEER'S POCKET BOOK **1st Edition** Keith Brindley This fact-filled pocket book will prove useful for any electronics engineer. Its comprehensive coverage includes literally everything from electronic physics to abbreviations,

information on integrated circuits, applications, component data, circuits and systems. In effect this book provides a very useful portable electronics reference source.

305 pages £12.95

MAPS

RADIO AMATEUR'S MAP OF NORTH

Shows radio amateur prefix boundaries, continental boundaries and zone boundaries. 760 x 636mm. £3.50

OTH LOCATOR MAP OF EUROPE Traxel DK5PZ Radio Map Service

This comprehensive map of the European callsign area has now been updated and enhanced. This well thought out, coloured map covers from N. Africa to Iceland and from Portugal in the west to Iran in the east. Folds to fit into the 145 x 240mm clear envelone

1080 x 680mm. O/S

RADIO AMATEUR'S PREFIX MAP OF THE WORLD (USA)

Showing prefixes and countries, plus listings by order of country and of prefix. 1014 x 711mm. £3.50

NORTH ATLANTIC ROUTE CHART This is a five-colour chart designed for the

use of ATC in monitoring transatlantic flights. Supplied folded. 740x520mm. £6.50



Be sure of your copy of Short Wave Magazine every month and qualify for the Subscribers' Club as well. Special offers and discounts are normally available to members, including those abroad.

AIRMAND

To go with this Airband Special issue of *Short Wave Magazine*, Subscribers' Club members can buy the Steepletone SAB 9 Mk11 airband and marine band

The SAB 9 Mk11 covers v.h.f. airband and marine band frequencies from 108 to 176MHz as well as medium wave, long wave and v.h.f. f.m. broadcast stations. Tuning is by a rotary control with a fine tuning control just for airband.

A six-section telescopic antenna extends from the top of the receiver and an

earpiece is provided for personal listening, the set's internal speaker being automatically muted, of course.

The receiver is powered by four AA size batteries or a mains adaptor unit. (Batteries and adaptor are not supplied).

The normal price of the SAB 9 Mk11 is £24.95 + £3.50 P&P.

Subscribers' Club members in the UK can buy it for just £22.50 + £3.50 P&P.

To order use the form alongside. Overseas subscribers please ask for details.

ORDER FORM FOR ALL MAIL ORDER PURCHASES IN SHORT WAVE MAGAZINE

CREDIT CARD ORDERS TAKEN ON (0202) 659930 FAX ORDERS TAKEN ON (0202) 659950

Or please fill in the details ticking the relevent boxes, a photo copy will be acceptable to save you cutting your beloved copy!

To: PW Publishing Ltd., FREEPOST, Arrowsmith Court, Station Approach, Broadstone, Dorset BH18 8PW.

SUBSCRIPTIONS SHORT WAVE MAGAZINE 1 YEAR

Please start my subscription with

□ £22.00 (UK) □ \$45* (USA) □ £25.00 (Europe) □ £27.00 (Rest of World)

£

SPECIAL JOINT SUBSCRIPTION WITH PRACTICAL WIRELESS 1 YEAR. □ £39.00 (UK) □ £42.00 (Europe) □ £45.00 (Rest of World) □ \$75* (USA) * \$ cheques only please.

SUBS CLUB OFFER

Please send me...... SAB9 MkII Airband receiver(s) @ £26.00 (UK) inc. P&P

My Subscriber Number is.....£

BINDERS

□ Please send me.....*SWM* Binder(s) @ £5.50 each. £ Postal charges. £1 for one, £2 for two or more (UK). £

BOOKS

Please send me the following book/s,

| | - |
|---|---|
| | £ |
| | |
| | £ |
| | - |
| | £ |
| Postal charges. | |
| UK: £1 for one, £2 for two or more. | £ |
| Overseas: £1.75 for one, £3.50 for two or more. NEW FASTER NEXT DAY SERVICE (UK) | £ |
| (For orders received a.m.) £3.75 | £ |
| | |

GRAND TOTAL

PAYMENT DETAILS

| Name | |
|--------------|----------|
| Address | |
| | |
| | Postcode |
| Telephone No | |
| | |

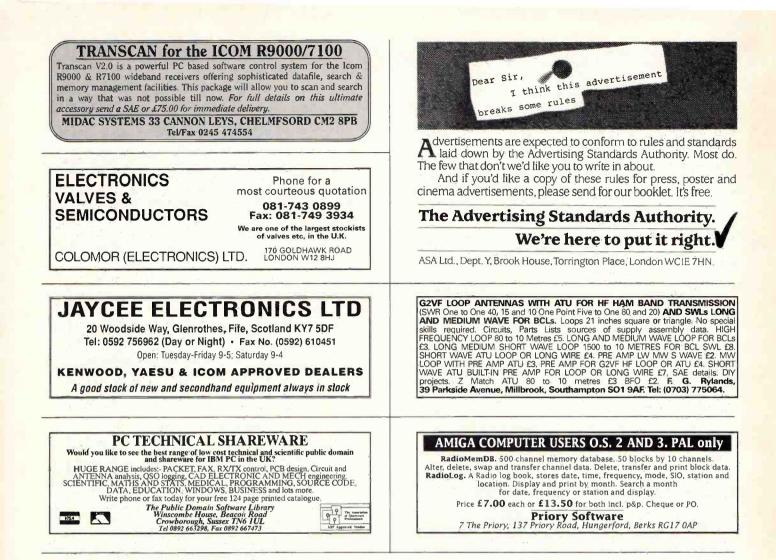
I enclose cheque/PO (Payable to PW Publishing Ltd) £

Charge to my Access/Visa Card the amount of

| Card No. [| | | | | T | |
|------------|------|----|--------|-----|------|--|
| Valid from | | to | | | | |
| Signature | | | Τε | el: | | |

Books are normally despatched by return of post but please allow 28 days for delivery. Prices correct at time of going to press. Please note: all payments must be made in Sterling.

CREDIT CARD ORDERS TAKEN ON (0202) 659930 FAX ORDERS TAKEN ON (0202) 659950



ADVERTISERS INDEX

67

1.8. | Enterprises

| Aerial Techniques | 57 |
|-----------------------|---------|
| AOR (UK) Ltd | 48 |
| ASK Electronics | 25 |
| Aviation Hobby Centre | .38, 57 |
| Axdon Books | 76 |
| Chevet Books | 76 |
| Cirkit | 47 |
| Colomor | 84 |
| Comar Electronics | 64 |
| Datong | 40 |
| FG Rylands | 84 |
| Flightdeck | 61 |
| G3RCQ Electronics | 27 |
| Garex Electronics | 63 |
| Gotechnic | 61 |
| Haydon Comms | 35 |
| Howes,CM | 57 |
| lcom | 64 |
| ICS Electronics | 54 |
| Interproducts | 27 |
| | |

| J & J Enterprises | |
|--------------------------------------|--------|
| J & P Electronics | |
| Javiation | 38 |
| Jaycee Electronics | 84 |
| Jaytee | 61 |
| Klingenfuss | 50 |
| Lake Electronics | 63 |
| Link Electronics | 67 |
| London ARS | 50 |
| Lowe Electronics 14, 15, 32, 76, Con | ver iv |
| Lowe Productions Ltd | |
| Martin Lynch2 | 8, 29 |
| Mauritron Technology | 50 |
| Midac Systems | 84 |
| Momentum Comms | 54 |
| Moonraker | 27 |
| Nevada CommsCover ii, iii, 2 | 0, 21 |
| Northern ARS | |
| PDSL | |
| Pervisell | 50 |
| | |

| PhotAvia Press | 27 |
|-------------------------|----|
| Photo Acoustics | 16 |
| Priory Software | |
| Quantek Electronics | 47 |
| R & D Electronics | |
| Radio Research | 64 |
| Rapid Results College | |
| Shortwave Centre | 72 |
| Skyview Systems | |
| SMC | 11 |
| Solid State Electronics | 76 |
| South Essex Comms | 40 |
| SRP Trading | |
| The Flying Shop | 47 |
| Timestep | |
| TRAC | |
| Waters & Stanton | |
| Welland Comms | 27 |
| | |
| | |

PUBLISHED on the fourth Thursday of each month by PW Publishing Ltd., Arrowsmith Court, Station Approach, Broadstone, Dorset BH18 8PW. Printed in England by Southernprint (Web Offset), Factory Road, Upton Industrial Estate, Poole, Dorset BH16 5SN. Tel: (0202) 622226. Distributed by Seymour, Windsor House, 1270 London Road, Norbury, London SW16 4DH. Tel: 081-679 1899, Fax: 081-679 8907, Telex: 881245. Sole Agents for Australia and New Zealand – Gordon and Gotch (Asia) Ltd.; South Africa – Central News Agency Ltd. Subscriptions INLAND 522, EUROPE 525, OVERSEAS (by ASP) 527, payable to SHORT WAVE MAGAZINE, Subscription Department, PW Publishing Ltd., Arrowsmith Court, Station Approach, Broadstone, Dorset BH18 8PW. SHORT WAVE BMCAZINE is sold subject to the following conditions, namely that it shall not without the written consept of the publishers first having been giver, be lent, re-sold, hired out or otherwise disposed of by way of trade at more than the recommended selling price shown on the cover and that it shall not be lent, re-sold, hired out or otherwise disposed of in a mutilated condition or in any unauthorised cover by way of Trade, or affixed to or as part of any publication or advertising, literary or pictorial matter whatsoever.

DRAKE R8E Communications Receiver

FEATURES FITTED AS STANDARD

- ★ Wide frequency coverage (100KHz to 30,000KHz) plus additional VHF bands (35-55MHz and 108-174MHz) with the optional VHF converter. Multi-mode reception includes AM, FM, RTTY, CW, USB and LSB.
- ★ Five built-in filter band widths... for reception of most signals under virtually any conditions.
- ★ Synchronous detector... for improved quality of received AM signals, especially under severe fading conditions.
- Non-volatile memory ... for information retention during power outage.
- ★ Built-in, multi-voltage power supply... for operation in most parts of the world on nearly any type of power line voltage.



- ★ RS232C serial interface... for remote control of receiver functions.
- ★ Multiple scan functions... for scanning by carrier, time or seeks modes of frequency or selected memories.
- ★ 100 channel memory capacity... for storing of frequency, band, and mode data.
- ★ Two operating VFOs... for increased flexibility and convenience.
- ★ Built-in pre-amp and attenuator... for improved reception of extremely weak signals, as well as very strong signals.
- ★ Timer function . . . for automatic operation. Very useful for recording purposes.
- ★ Dual time zone built-in clock.
- ★ Built-in dual mode noise blanker... for reduced electrical interference.
- Passband offset... for the reduction of nearby interfering signals while maintaining maximum intelligibility.
- ★ Selectable AGC ... for improved reception of fading signals.
- \star Built-in speaker. \star PLL synthesised.
- ★ Dual antenna inputs.
- ★ Optimum tuning step selection for each operating mode.
- ★ Connections for an external speaker and tape recorder.

THE EARS HAVE IT!

The R8 is a highly sophisticated receiver. We'd call it professional grade, or about as close to it as receivers get these days.

Staff Review -Popular Communications

The R8 is like a breath of fresh air, with its ground-up engineering and up-to-date digital control from the frontpanel. I am very pleased to see a quality HF receiver of American manufacture that should successfully compete one world market.

> Bill Clarke -73 Amateur Radio Today

•• Overall, the Drake R8 is simply the best radio we have evertested for quality listening to programs ... There's nothinglike it.

> Lawrence Magne -Monitoring Times

66 The best of the best for high-quality listening to news, music and entertainment from afar. Superb for reception offaint, tough signals too.

> Editor's Choice -Passport to World Band Radio Tabletop Receivers for 1992.

When Drake introduced the American made **R8E** Worldband Communications Receiver, they knew it would be judged by some very discerning ears, experts accustomed to the finest in short-wave listening equipment from around the world.

After listening to the world on the **Drake R8E** loud and clear, they have delivered a decisive verdict.

They appreciated the R8E's sensitivity, clarity and simplicity so much that many of them declared the R8E simply the best of its class. High praise, indeed, from very well-travelled ears.

The **Drake R8E** has been designed as a "complete package" - infact, the only peripherals you may wish to add are a VHF converter, an external speaker or computer control through the RS232 serial interface.

But why take the word of mere experts, put the Drake R8E to the test yourself. Our UK distributors, Nevada Communications, will be pleased to demonstrate the radio or direct you to your nearest Drake stockist.

We are confident that once you have listened to the **Drake R8E** your ears will hear of nothing else.

PRICE.....£995 including VAT



R.L. DRAKE Co., Miamisburg, Ohio 45342, USA

Available from selected Drake dealers throughout the UK or: UK Distributors:

NEVADA COMMUNICATIONS 189 London Road, Portsmouth, PO2 9AE Order Direct Line 0705 613900



HF-Europa "Best DX receiver 1992" HF-150 "Most Innovative Receiver Design" HF-225 "Receiver of the Year"



All across the world, users and reviewers are singing the praises of the Lowe Short Wave receivers. You can join the happy band by calling in at any of our branches to try them out. Remember - you are buying direct from the manufacturer, and not some importer.

LOWE ELECTRONICS LTD. Chesterfield Road, Matlock, Derbyshire DE4 5LE Telephone 0629 580800 Fax 0629 580020