

## THE BAIRD TELEVISOR, A LOOK AT HOW IT ALL BEGAN

From The Old...

ART-21 MULTI-STANDARD COLOUR SET REVIEWED

PLUS

MARCONI & THE WELLFLEET WIRELESS STATION



**Regular Features** 

Airband, Scanning, Junior Listeners, SSB Utility Listening, Propagation and Broadcast Enthusiasts

GØGT

ST LEONARDS

... To The New

# The Ultimate in Mobile Scanners

1,000 Channel Wideband Scanner

Frequency Range: 500kHz – 600MHz 800 MHz – 1300 MHz

Receiving Modes: AM – FM – Wideband FM Search Steps 5kHz to 995kHz Selectable 10dB Attenuator Tape Recorder Output Socket Automatic Tape Recorder Switching Circuit Keypad or Rotary Tune Controls Switchable Audio Sc

All Metal Case For Improved EMC Compatibility

AVAILABLE FROM YOUR LOCAL DEALER OR DIRECT FROM

NEVADA COMMUNICATIONS 189 LONDON ROAD, NORTH END, PORTSMOUTH P02 9AE

USE YOUR CREDIT CARD FOR SAME DAY DESPATCH

ORDER HOTLINE (0705) 662145

-Wideband Scanning Receiver MS 1000-

**NEVADA**<sup>®</sup>

L

#### VOL. 50 ISSUE 6 JUNE 1992 ON SALE MAY 28

(Next Issue on sale JUNE 25)

EDITOR: Dick Ganderton, C. Eng., MIEE, G8VFH ART EDITOR: Steve Hunt NEWS & FEATURES: Elaine Richards G4LFM

#### EDITORIAL

Enefco House, The Quay, Poole, Dorset BH15 1PP TEL: (0202) 678558 FAX: (0202) 666244 CREDIT CARD ORDERS: (0202) 665524 (Out of hours service by answering machine)

ADVERTISEMENT DEPARTMENT ADVERTISEMENT MANAGER Roger Hall G4TNT TEL: 071-731 6222 FAX: 071-384 1031 ADVERTISEMENT PRDDUCTIDN (Poole) Marcia Brogan

TEL: (0202) 676033 FAX: (0202) 666244

#### © PW PUBLISHING LTD. 1992.

Copyright in all drawings, photographs and articles published in *Short Wave Magazine* is fully protected and reproduction or imitation in whole or in part is expressly forbidden. All reasonable precautions are taken by *Short Wave Magazine* to ensure that the advice and data given to our readers is reliable. We cannot however guarantee it and we cannot accept legal responsibility for it. Prices are those current as we go to press. *Short Wave Magazine* is published monthly for \$45 per year by PW Publishing Ltd., Enefco House, The Quay, Poole Dorset BH15 1PP. Second class postage paid at Middlesex, NJ. Postmaster: send address changes to C & C Mailers, PO Box 177, Middlesex, New Jersey, 08846, USA. Marconi and the South Wellfleet Wireless Station *Fred Judd G2BCX* 

contents

Fred Judd G2BCX

12

18

21

20

34

A Replica Televisor J.A. Pearson

Loewe ART - 21 Reviewed Tim Anderson G0GTF

Baird Television Remembered Arthur Bishop

Nordmende Galaxy 25 Reviewed Roger Bunney

Electronic Weather Monitor Reviewed Dick Ganderton

PC-GOES/WEFAX 3.3 Reviewed Lawrence Harris

A Novel 3.5MHz Receiver with Reaction - Part 2 *Ian Hickman* 

Special Book Offers Guide to Facsimile Stations Air Traffic Radio

#### REGULARS

#### 52 Airband

- 49 Amateur Bands Round-up
- 47 Bandscan Australia
- 74 Book Service
  - Decode

60

2

5

2

- 50 DXTV Round-up
  - Editorial
- 15 First Aid
- 4 Grassroots
- 57 Info in Orbit
- 76 Index to Advertisers
  - Junior Listener
  - Letters


- 19 Listen With Grandad
- 64 Long Medium & Short
- 68 LW Maritime Beacons
- 6 News
- 41 PCB Service
- 15 RadioLine
- 4 Rallies
- 48 Satellite TV News
- 55 Scanning
- 2 Services
- 44 SSB Utility Listening
- 36 SWM Subscribers' Club
- 77 Trading Post

#### ...GOOD LISTENING

BOOK SPECIAL OFFER COUPON SWM JUNE 1992 TRADING POST COUPON SWM JUNE 1992

#### Cover:

The theme of this issue is television old and new and the main picture on the cover shows an original Baird Televisor. The colour slide was kindly loaned by the Independent Television Commission. The lower picture shows a test card created by Tim Anderson on an Amiga 500 computer and displayed on the ART-21 reviewed in this issue.



#### SWM SERVICES

#### **Subscriptions**

Subscriptions are available at £21 per annum to UK addresses £23 in Europe and £25 overseas. Subscription copies are despatched by Accelerated Surface Post outside Europe. Airmail rates for overseas subscriptions can be quoted on request. Joint subscriptions to both *Short Wave Magazine* and *Practical Wireless* are available at £34 (UK) £37 (Europe) and £39 (rest of world).

#### Components for SWM Projects

In general all components used in constructing *SWM* projects are available from a variety of component suppliers. Where special, or difficult to obtain, components are specified, a supplier will be quoted in the article.

The printed circuit boards for SWM projects are available from the SWM PCB Service.

#### Back Numbers and Binders

Limited stocks of most issues of *SWM* for the past five years are available at £1.80 each including P&P to addresses at home and overseas (by surface mail).

Binders, each taking one volume of the new style *SWM*, are available price £5.50 plus £1 P&P for one binder, £2 P&P for two or more, UK or overseas. Please state the year and volume number for which the binder is required. Prices include VAT where appropriate.

Orders for p.c.b.s, back numbers, binders and items from our Book Service should be sent to PW Publishing Ltd., FREEPOST, Post Sales Department, Enefco House, The Quay, Poole, Dorset BH15 1PP, with details of your credit card or a cheque or postal order payable to PW Publishing Ltd. Cheques with overseas orders must be drawn on a London Clearing Bank and in sterling.

Credit card orders (Access, Mastercard, Eurocard or Visa) are also welcome by telephone to Poole (0202) 665524. An answering machine will accept your order out of office hours. The theme for this issue is television old and new and was sparked off by a couple of short articles submitted, independently, describing Baird Televisors. The new aspect is covered by a couple of reviews of modern, multi-standard, colour sets of interest to the DXTV enthusiast. I hope that you find it interesting.

It is always sad to have to write an obituary, particularly for someone who has contributed so much to the technical understanding of the hobby of radio. Fred Judd G2BCX was such a person and he will be greatly missed by everyone, even by those who disagreed with him and his views. An appreciation of his contribution to the hobby and *Short Wave Magazine* in particular, appears on page 12 of this issue.

No one is indispensible or irreplaceable and doubtless others will appear to help fill the vaccuum left by his death, but there will never be another G2BCX.



#### **Dear Sir**

editorial

The letter in the February magazine from Mr John Alton brought back some memories, for I too joined a Bomber Squadron in late 1939 following apprentice training. This was No. 104 and we were equipped with Blenheims, in which I spent some time operating the wireless which was awkwardly situated behind the rear gun turret. However, first for the record, the TR9 mentioned by Mr Alton was the h.f./RT set operated by the pilot, with a Bowden cable remote control arrangement. It was indeed a t.r.f. receiver but had a crystal controlled transmitter and a single h.f. channel, which was set up on the ground and could not be re-tuned in the air. This was standard equipment in Fighter Command as well and was used exclusively in the Battle of Britain - v.h.f. was in the future!

The box of plug-in coils mentioned by Mr Alton would have been for the R1082, which was the standard W/T equipment, along with the T1083 and used by the wireless operation. The R1082 was also a 5valve t.r.f. set and powered by (would you believe!) a 2V accumulator and a 120V h.t. battery.

The trailing antenna had to be unwound manually. If you first let it go, despite the brake on the reel, the weights flew off the end. There were eleven bead weights incidentally and it was used for m.f. The fixed antenna was used for h.f. and, as Mr Alton says, if you forgot to wind it in on landing, it was quite lethal underneath. The wireless op was made to pay for the replacement, 15 shillings in those days, quite a tidy sum!

Dennis Terry, Kent

#### **Dear Sir**

I read both letters in the April issue with interest, but in the interest of accuracy can I add my comments as an ex-RAF Signals bod (1098595).

The TR9 was originally conceived in 1935 but not put into production until 1938/39. Originally a low power m.o./p.a. single h.f. channel TX/RX in the 5MHz band, it was eventually converted to Xtal osc/p.a. Although designated for fighter aircraft, it found its way into nearly all aircraft requiring a low power single channel R/T. The reason for this was that the TR11 designated for medium and heavy bombers, and working on a slightly higher frequency ran into production difficulties (all were hand-built) and was abandoned to concentrate on the TR9. Two frequencies, 6.44 and 5.68MHz, were

the main air/ground frequencies. The equipment was out-dated even in 1935 when conceived, but fortunately the 1133 and 1143 came along, although TR9 production continued, and many of the heavies were fitted with TR9s.

The TR2 and TR4 were also in service with the RAF up to 1940, but these fascinating equipments would need another two pages to discuss them fully, and in any case did not belong to the TR9/11 family.

Both Mr Speed and Mr Olway have the 1082/1083 installation correct as described. I still have my 1938 Notes for Radio Mechanics on file should anyone require **precise** details. **Harry Cain** 

Alnwick

#### **Dear Sir**

An interesting situation that may be thought provoking for others.

Every amateur I have met who uses h.f. has the normal rig/a.t.u./ antenna set up; not **one** does without an a.t.u. Yet any one who uses v.h.f. just slaps an antenna onto the rig and away he goes, although one or two might trim the antenna for lower s.w.r.

l used a mobile 144MHz whip on a biscuit tin, which gave an s.w.r. of 1.7 to 1 while a home-made Slim Jim gave about 1.9 to 1. To safeguard my v.h.f. p.a. stage I ordered a 144MHz Transmatch from SEM ( on the Isle of Man) and happily tune up on my Slim Jim and get 1 to 1.

Has any one else considered using an a.t.u. for v.h.f? Or do v.h.f. manufacturers expect us to just slap on any old antenna? Food for thought!! **R. Bradshaw G4DTD** 

Milton Keynes

#### **Dear Sir**

I found G. Chance's letter (*SWM* March '92) worth offering comment on.

Since the mid '70s, 'the powers that be' have had grandstand seats for an electronic battle of wits in Northern Ireland; in recent years scanning receivers have played an important part in this battle - on both sides. Surely any desire to ban scanners would have manifest itself here?

Secondly, any authorised organisation now has access to relatively cheap frequency agile equipment with the option of encryption modules. It seems quite possible that only the most mundane users will remain 'in clear' within a few years!. Ian Wye. London

#### **Dear Sir**

I was most interested in John Alton's letter in SWM for February about the TR9 of wartime vintage. I was a meteorologist in Bengal in 1943 and all our data came from a similar radio - I can't now remember its number. It certainly was a 'TR' and battery powered. It was housed in a grey wooden sort of 'suitcase' with the receiver in the lid and the base holding a 150V h.t. battery and I.t. battery - plus a rack of coils. These were of resin coated cardboard, about 75mm long and with coloured Bakelite knobs at one end. The red coils were for tuning and the green ones for the reaction circuits. The WOP simply plugged in the required pair to change the wavelength. The whole thing could be closed up like a suitcase for carrying - as we knew it - into an aircraft as a complete working unit.

It served us well until 1945 when a passing benevolent American 'met man' donated his AR88. The change was so immense it left our WOPs dazzled and delighted. What quality engineering went into these glorious receiver - of brass, Bakelite and glowing bottles'...

Incidentally, I am now into RTTY met and work a Creed 7B teleprinter from - guess? - an AR88. M.H.O. Hoddinott Chester

**Dear Sir** 



#### Dear Sir

During much of WWII, I was working at the Royal Aircraft Establishment at Farnborough, initially on Radio Communications and later an airborne radar and IFF. Based on my experiences at RAE, I would like to add a point of correction to the letters of Messrs Speed and Olway in your issue for April.

There was, in fact, a very much more up-to-date (for those times) replacement for the TR9 (which Had as its p.a. a PEN220A l.f. output pentode). This was the TR1196, which was just coming into squadron service when it was replaced by the TR1133/TR1143. It consisted of three units on a single chassis: the receiver and the transmitter facing each other, and linked by a push-button 'pecking motor' (as in the TR1133) - and the motor generator set, at right-angles to the TX/RX. There were from crystal controlled channels: the superhet receiver was a neat job, using 'E' series valves, and the transmitter (with which I was primarily involved) had a tetrode p.a. rather similar to a small 807, which had the same characteristics as half an 832 - a double tetrode in a single glass envelope with pins instead of a normal base. I do not remember now the power output or the actual frequency range (in the h.f. band), but I do recollect that it was reported as a very good set for relatively 'local' exchanges between fighters and their bases. Some twenty years or so ago, a production model was exhibited in the Science Museum, but it later disappeared - doubtless owing to the constant demand for exhibition space.

May I add one comment on the T1154/R1155. This was originally a commercial set, designed and manufactured by Marconi: while I was not involved with it, one of my colleagues who was described it as about the most inefficient machines he had ever come across; only about 30% of the power input ever appeared as r.f. at the antenna! I understand, however, that after numerous and extensive modifications by RAE, it turned out to be a very serviceable and popular set for Bomber Command.

Dear Sir

selection of letters once again in your much improved magazine and agree with Mr E Barrett, there does appear to be a need for a 'Senior Citizens' page to compliment the

I was pleased to see a good

Junior Listener. This could become a 'minefield', however, and extremely difficult to provide the sort of information most readers would wish to see in print.

For example, the reliability and performance as experienced by ordinary users of equipment they personally own would, I am sure, provide an almost unending subject source, but how difficult it would be to obtain a totally unbiased and objective report! It would be about as useful as some of the reviews that appear from time to time on equipment provided by the makers or distributors in order to promote their particular product!

Fortunately, most people I'm sure do such research as they feel necessary before purchasing and

Nick Ashby, Middlesex

In the August 1990 issue, you printed a short BASIC program, by Ian Wraith,

I did enquire by letter in September, if anyone could rewrite this for the

will type straight in on the Atari, with slight modifications, using MicroSoft I/II

Nearly two years later and a bit wiser, I have discovered that the program

for Commodore 64 computers to decode the five-digit numbers as

BASIC. If any one would like a copy or details, please contact me.

transmitted by the various meteorological stations.

Atari computer, to which I received limited response.

**Dear Sir** 

IF YOU HAVE ANY POINTS OF VIEW THAT YOU WANT TO AIR PLEASE WRITE TO THE EDITOR. IF YOUR LETTER IS USED YOU WILL RECEIVE A £5 VOUCHER TO SPEND ON ANY *SWM* SERVICE.

The Editor reserves the right to shorten any letters for publication but will try not to alter their sense. Letters must be original and not have been submitted to other magazines.The views expressed in letters published in this magazine are not necessarily those of *Short Wave Magazine*.

are subsequently pleased with their choice.

It would be interesting to hear from anyone who has, however, been disappointed with their eventual purchase despite of their researches or assurances of the dealer, Most manufacturers, it seems, produce almost identical specifications and it really boils down to what pleases ones eye! Cosmetic changes usually mean a cheaper 'cost effective' way of production allied to a price rise 'in line with inflation'. I note with interest the appearance of 'basic' radio equipment devoid of all the unnecessary gimmicks (with only a slight price reduction unfortunately) so there is just a hope of even lower prices to come when product development costs are excluded!

For many years now I have concluded that the Electronics Industry have taken us all for a ride and it really is about time the consumer got a better deal! **D.J. Gommo, Crewkerne** 

#### the present 1215kHz network? No self-respecting independent station.

During he last 2 or 3 years a strange new effect has appeared in 1215kHz, namely a whirring sound. Perhaps new microwave links are causing phase problems.

Two letters to you about the BBC and radio policy brings me to mention

the worst sin, which is putting several transmitters on one frequency.

This happens on the BBC service on 693, 909 and 1215kHz but it is the

Radio 3 on 1215kHz is often a diabolical noise, caused, not by the

transmitters - probably Droitwich, Washford and Brookmans Park who

give me similar field strengths. The phase relationship of the incoming

signals seem to change gradually, even by day-time. perhaps due to

small changes in path length. Even by the BBC's own admission only

of distortion as I pass through crests and troughs of distortion. Would

If I am driving, life is even more 'fun' because I hear a roller-coaster

If the cry is 'go for v.h.f.', I ask myself who would want to take over

40% of the population is served after dark and 70% by day.

this be more use as a 'Loran' navigation system?

choice of music, but by my radio picking up signals from at least 3

last mentioned of these that is the worst offender.

Before 22 November 1978 ( a black day in UK radio) there was a single transmitter at Daventry that gave nice smooth copy any time of day or night, on 647kHz. After that, the UK authorities seemed to throw the '0' level radio manuals out of the window.

Taking Radio 2 off long wave was also a bad move back in 1978 as it left no musical voice of the UK to compete with the various powerful French stations. Contemporary music is a good selling point for this country: do young French people listen to Radio 4?

Perhaps the DTI/Home Office should nip in and bid for the slot where Stimme der DDR used to be in 177kHz, for a new light entertainment station in post-Maastricht Europe? **Richard Gosnell** 

Swindon



rallies

\*May 30/31: RSGB National Rally at NEC Birmingham. Yes, in spite of *RadCom* ommiting to mention our stand in their exhibition guide, we have stand A12 the same as last year. This is the RSGB's showpiece and follows the same lines as in previous years. The car parking is free with a courtesy bus service from the car parks to the hall.

June 7: The Northampton Radio Club will again be holding their Radio Computer & Electronics Rally at the rear of the Red Lion public house (500 yards from Junction 16 of the M1). Doors open 10am. Pub and cafe open all day. Paul Young. Tel: (0327) 41267.

\*June 14: The 23rd Elveston Castle Radio Rally will be held, as usual, at the showground of the Elavaston Castle Country Park, some 8km south east of Derby. All the usual attractions with neraly 200 traders make this one of the country's top rallies.

\*June 14: The Royal Naval ARS will be holding their annual rally at HMS Mercury, near Petersfield, Hants. Gates open from 10am to 5pm. Admission £1.50 adults, children free, no dogs except guide dogs please. Cliff Harper G4UJR. Tel: (0703) 557469.

June 21: The Norfolk RAYNET will be holding their rally and car boot sale at Barford, Norfolk. It all starts at 10am and it will cost £5 for car boot pitch. Pat Bates. Tel: (0692) 404593 evenings only.

June 21: Denby Dale & District ARS will be holding their rally at Salendine Nook High School, Huddersfield. Easy access from M62, junction 23 eastbound, junction 24 westbound. Doors open 11am. Usual traders, craft stalls, etc., bar, catering, car boot sale, Bring & Buy, ample parking. Philip. Tel: (0484) 644827.

\*June 26/28: Ham Radio '92, Friedrichshafen, Germany. The largest amateur radio show in Europe and well worth a visit. The Flea Market alone is worth the journey and Friedrichshafen,

worth the journey and Friedrichshafen, situated on the Bodensee - Lake Constance to the English - and within easy reach of Austria and Switzerland, is a fantastic area for a holiday.

June 27: The Brentwood International Amateur Radio and Computer Rally will be held at the Brentwood International Centre, Doddinghurst Road, Brentwood, Essex. Doors open from 10.30am to 6pm. Bar & Cafe serving hot meals and drinks all day, Bring & Buy area, massive car park. CLPK, 18 Litchfield Close, Clacton-on-Sea, Essex C015 3SZ.

\*June 28: The 35th Longleat Amateur Radio Rally will be held, as usual, in the grounds of Longleat House. There will be over 140 companies this year, as well as a large craft fair. Free car parking and on site camping available and there will be a beer tent and plenty of on-site catering. Shaun G8VPG. Tel: (0225) 873098.

June 28: The Bromsgrove ARS will be holding their second Mobile Radio Ham Rally & Car Boot Sale at the Lower Wick Country Fair, the location being on the Worcester to Malvern Road, rear of Bennetts' Dairy. Doors open 9am to 6pm. Tables for Boot Sale are £4. Entry to fair and rally is £1. Dave Edwards. Tel: (0527) 546075. Acton, Brentford & Chiswick RC: 3rd Tuesdays, 7.30pm. June 16 - ERA Morse Decoder by G3IGM. Paul Truitt G4WQO. 071-938 2561.

Aylesbury Vale RS: Wednesdays. The Village Hall, Hardwick. Martin G4XZJ. (0296) 81097.

Bromley & DARS: 3rd Tuesdays, 7.30pm. The Victory Social Club, Kechill Gardens, Hayes. June 16 - Introduction to Family History by Gill Valentine. Geoffrey Milne. 081-462 2689.

Chelmsford ARS: 1st Tuesdays, 7.30pm. Marconi College, Arbour Lane, Chelmsford. Roy Martyr. Chelmsford 353221 ext 3815.

Dronfield & DARC: 1st & 4th Mondays, 7.30pm. Room 3, Gladys Buxton School, Oakhill Road, Dronfield. Other Mondays, socials at the Fleur-de-Lys, Main Road, Unstone. June 1 - The Magnetic Loop Aerial - Construction & Operation by GOLUM. Piers Oldham. Tel: (0246) 290444.

Edgware & DRS: 8pm. Watling Community Centre, 145 Orange Hill Road, Burnt Oak. May 28 - Constructors Contest & NFD Briefing, June 11 -Informal, 25th - Audiometry by G4GKA. Hank Kay G0FAB. (081-205 1023).

Hastings E&RC: 3rd Wednesdays, 7.45pm. West Hill Community Centre, Croft Road, Hastings. Fridays, 8.30pm. Ashdown Farm Community, Downey Close, Hastings. Reg Kemp. 7 Forewood Rise, Crowhurst.

Hoddesdon RC: 1st & 3rd Thursdays, 8pm. Conservative Club (side entrance), Rye Road, Hoddesdon. May 28 - EMC by G3ZKE, June 11 - Natter Night, 16th - Visit to RSGB HQ, 25th -My Visit to Morokulien by G0KLU. Roy G4UNL. 081-804 5643.

Horndean & DARC: 1st Thursdays, 7.30pm. Horndean Community School, Barton Cross, Horndean. June 4 -Brains Trust. S.W. Swain. (0705) 472846).

Lincoln SWC: Wednesdays, 8pm. City Engineers Club, Waterside South, Lincoln. June 6 - Cherry Willingham Gala/HF Night, 10th - Junk Sale, 14th -Washingborough Gala, 17th - Activity Night. Patrick G00S0, QTHR.

Mansfield ARS: 1st Thursdays, 8pm. The Polish Catholic Club, off Windmill Lane, Woodhouse Road, Mansfield. June 4-Junk Sale. Mary GONZA. (0623) 755288.

Midland ARS: 3rd Tuesdays, 7.30pm. HeadquartersUnit 22,60 Regent Place, Birmingham B1 3NJ. May 29 & June 26 - Atari Night, June 16 - Treasure Hunt, 29th - Computer Night. John Crane G0LAI.021-6287632 (evenings). Norfolk ARC: Wednesdays, 7.30pm. The Norfolk Dumpling, The Livestock Market, Harford, Norfolk. May 27 -Final HF NFD Briefing, June 3 - The American Radio Scene by G3JQI, 10th - NARC Rally Briefing, 17th - Development of the Receiver by G4UUB, 24th - Do We Need the RSGB Debate. Jack Simpson G3NJQ. (0603) 747992.

North Ferriby United ARS: Fridays, 8pm. North Ferriby United Football Social Club, Church Road, North Ferriby. May 29 - Surplus Equipment Sale. Frank Lee. (0482) 650410.

ARC of Nottingham: Thursdays, 7.30pm. Sherwood Community Centre, Mansfield Road, Nottingham. May 28 - RAYNET by G3YUT, June 4 - Forum, 11th - Balance, Impedance and SWR by GOREX, 18th - 2m Foxhunt, 25th -Contest Techniques by GOFFOG. Rex Beastall. (0602) 733740.

Oxford & DARS: 2nd & 4th Thursdays, 7.45pm. British Legion CLub, Haddow Road, Crotch Crescent, Marston Road, Oxford. May 28 - Those Other Electromagnetic Waves by G3NNG, June 25th Deep Heat in Nepal by Frec Wondre. Terry Hastings. (0865) 863526.

Preston ARS: Alternate Thursdays. The Lonsdale Sports & Social Club, Fulwood Hall Lane, Fulwood. May 28 -Prep Night for HF NFD, June 11 -Vanoise National Park by Mr Ruthven, 25th - Whitebread's Brewery Outing. Eric Eastwood G1WCQ. (0772) 686708.

Reading & DARC: 2nd & 4th Thursdays, 8pm. The Woodley Pavilion, Woodford Park, Haddon Drive, Woodley, Reading. May 28 - Alignment Evening, June 11 - NFD Planning, 25th - G5RV & Other Antennas by G3WFM. Nick Challacombe. (0734) 722489.

RSGB City of Bristol Group: last Mondays, 7pm. The Small Lecture Theatre, Queens Building, University of Bristol, University Walk, Bristol. May 25 - Picnic at Ashton Court at 2pm. Dave Coxon G0GHM. (0275) 855123.

Sevenoaks & DARS: Sevenoaks DC, Council Offices, Argyle Road, Sevenoaks.June 15 - Practical Wireless - History & Future by Rob Mannion.

South Bristol ARC: Wednesdays. Whitchurch Folkhouse Assoc, Bridge Farm House, East Dundry Rd, Whitchurch. May 27 - Signwriting for the Rally, June 3 - Oscilloscope Evening, 10th - Astro Photography, 17th - Bullseye Contest with NBARC, 24th - Briefing for Longleat Rally and Fox Hunt, How to Make the Aerial. Len Baker. Whitchurch 832222.

Southgate ARC: 2nd & 4th Thursdays. Winchmore Hill Cricket Club Pavilion, Firs Lane, Winchmore Hill, London N21. May 28 - 'Youth' Meeting Night, June 11 - Surface Mount Technology by G8TAU, 25th - Club Our-door Activity & Barbecue. Brian Shelton G0MEE. 081-360 2453.

South Notts ARC: Fridays, 7pm. Highbank Community Centre or Fairham Community College, Farnborough Road, Clifton Estate, Nottingham. May 29 - On Air. Ray G7ENK. (0602) 841940.

Stockport RS: 2nd & 4th Wednesdays, 7.45pm. Room 14, Dialstone Centre, Lisburne Lane, Offerton, Stockport. May 27 - Photographic Tips by G4RLD. John Verity G4ECI. 061-439 3831.

Stratford upon Avon & DARS: 7.30pm. The Home Guard Club, Main Road, Tiddington, Stratford-upon-Avon. June 8 - Cables & Feeders by G8MWR, 22nd - Electronic Warfare by G3RZP A. Beasley G0CXJ. 060-882 495.

Three Counties RC: Alternate Wednesdays, 7.30pm. The Railway Hotel, Liphook, Hants, June 3- Falkland Idlands & the British Antartic Survey by Richard Fletcher-Cook, 17th -Construction Night & Competition. Kevin G8GOS. (0420) 83091.

West Kent ARS: 3rd Fridays, 8pm. The School Annex, Albion Road, Tunbridge Wells, Kent. June 19 - Junk Sale. John Taylor G3OHV. (0892) 664960.

Wimbledon & DARS: 2nd & last Fridays, 7.30pm. St Andrews Church Hall, Herbert Road, SW19. May 29 - Cable TV by G3DPW, June 12 - General Activity Evening, 26th - DX Chasing on Top Band by G4AKY. Chris Frost. 081-397 0427.

York ARS: Fridays, 7.30pm. York City Social Club, Bootham Crescent, York. K.R. Cass G3WVO. 4 Heworth Village, York.

#### **Club Secretaries:**

Send all details of your club's up-and-coming events to; 'Grassroots', Lorna Mower Short Wave Magazine, Enefco House, The Quay, Poole, Dorset BH15 1PP

\*

#### Free Information

It's not often that you can get anything for free, but the Radiocommunications Agency has produced a range of Information Sheets, General Publications, Licence Application Forms and Guidance Notes, concerning the use of radio spectrum. You can get them free (but don't ask for more than one copy of any Information Sheet) from: The Information & Library Service, Radiocommunications Agency, Room 605, Waterloo Bridge House, Waterloo Road, London SE1 8UA 24 hour Answerphone Ordering Service: 071-215 2072.

junior listen

There were quite a few I thought Junior Listener readers would find interesting and I've listed them here, but if you would like to see the full list you should request RA81 which is the Current List of Agency Publications.

- RA174 CB Information Sheet A: Licensing
- RA175 CB Information Sheet B: Equipment
- RA176 CB Information Sheet C: Interference & Abuse
- RA177 CB Information Sheet D: Emergency Monitoring & Channel 9
- RA78 General Role of the Radio Investigation Service
- RA97 Guide to Class of Emissions
- RA 82 Radio Amateur Information Sheet No 1: Licensing

RA69 - Radio Amateur Information Sheet No 2: Amateur Service Allocation in the 50MHz and 70MHz Bands

- RA41 Radio Amateur Information Sheet No 3: Morse
- RA70 Radio Amateur Information Sheet No 4: Amateur Radio Call Signs
- RA83 Radio Amateur Information Sheet No 5: Amateur Radio Clubs and Societies
- RA84 Radio Amateur Information Sheet No 6: Radio Amateur's Examination
- RA80 Radio Amateur Information Sheet No 7: New Amateur Radio Licences
- RA100 Radio Amateur Information Sheet No 8: RIS District Offices RA105 - Radio Amateur Information Sheet No 9: CEPT Amateurs (UK Licensees)
- RA117 Radio Amateur Information Sheet No 10: CEPT Amateur (Visiting Licensees)
  - RA166 Radio Amateur Novice Licence Information Sheet
  - RA139 Radiocommunications Agency its Role
  - RA169 Receive Only Scanners, etc.
  - RA79 How to become a Radio Amateur
  - RA67 Radio Users Guide to the Law

I'll be discussing the information in some of these sheets over the next few months. They also produce a multi-coloured wall chart which displays the frequency allocations in the UK, this is called The United Kingdom Radio Frequency Allocations Chart.

#### **Prize-winning Books**

The Science Book Prizes were started in 1987 by the Science Museum and COPUS as part of a programme of activities to raise the public awareness of science and technology and their implications. Whilst not necessarily anything to do with radio, science books can be very interesting and the ready of such books by 'junior listeners' should be encouraged. These titles should be available in your local library - if not in the school library too as they are aimed at the under 14s.

This year's short listed finalists are:

The Amazing Voyage of the Cucumber Sandwich by Peter Rowan

Black Holes and Uncle Albert by **Russell Stannard** 

Dinosaur! by David Norman How Nature Works by David Burnie

lan and Fred's Big Green Book by Fred Pearce and Ian Winton

Tomorrow's Earth by David Bellamy

#### Just to choose one of them,

Short Wave Magazine, June 1992

#### Jamboree on the Air

Often called JOTA, Jamboree on the Air takes place every year, this time over the weekend of October 17/18. It's now in its 35th year, not a bad achievement at all. It gives Guides and Scouts the chance to meet without having to leave their own towns and also learn about amateur radio.

In 1991, radio amateurs working with local Scout and Guide Groups operated nearly 400 stations throughout the UK. So you should check with your leader to see if your Troop is doing something this year. If you are a licensed amateur and would like to get involved with JOTA, you should approach your local Scout Group and ask the Leaders to send for the new fact-sheet on how to take part in JOTA.

If you are in the Scouting organisation, why not have a go at designing the 1992 JOTA logo? The logo has to be eye-catching and interesting, yet easy to print and reproduce on items as diverse as posters and QSL cards to cloth

#### **More Power**

Radio amateurs will have access to greater power after a revision to the Amateur Radio Licence on April 1, the Radiocommunications Agency announced recently.

From April 1, 1.83 to 1.85MHz will be available on a primary basis to amateurs in the UK, with a new maximum power level of 26dBW p.e.p.

This is part of the 1.81 to 2MHz frequency band which amateurs can at present use on the basis of non-interference to other services, with a maximum p.e.p. of 15dBW.

This is all part of the modifications made by the World Administrative Radio Conference Geneva 1979, to the allocation of frequency bands between 1.6065 and 2.85MHz.

Jon Jones PO Box 59 Fishponds Bristol BS16 4LH

badges and stickers. All designs should be sent to Paul Bateman, National Adviser for Amateur Radio, c/o Programme and Training Department, The Scout Association, Gilwell Park, Chingford, London E4 70W.

Still on the subject of Scouts, they now have 'Scout Frequencies' in the amateur bands:

80m - 3.74MHz; 40m - 7.09MHz; 20m - 14.29MHz; 17m - 18.14MHz; 15m - 21.36MHz, 10m - 28.99MHz; 2m f.m. - 145.325MHz; 2m s.s.b. 144.32MHz. So if you're licensed why not use them? If you're an s.w.l. Scout have a listen and see what you can log. Either way let me know what you find.

#### **HCJB** Programmes

Ham Radio Today is a programme aired by John Beck on Wednesdays. At the moment he is running a feature called 'Computer Corner'. In it he explains the processes that go on behind the screen and helps you become a better informed consumer. Other features during his 30 minute programme are items on propagation and antennas plus a report from the world of electronics and amateur radio.

Another interesting programme is DX Partyline on Saturdays. This is in the company of Rich McVicar when you can discover what you can hear on the short wave bands.

You can get a copy of their latest schedule by writing to HCJB, Casilla 691, Quito, Ecuador. This will give you the latest frequencies and times for their programmes.

5

#### **Interesting Letter**

looking for in the library!

Black Holes and Uncle Albert, its

about Uncle Albert and his niece

exploding universe, wonky jelly

space, black holes that swallow

everything and how you are made

of stardust. It's the friendly way to

find out about Einstein's Theory of

Relativity. Anything that can make

that readable has got to be worth

Gedanken who discover the

I received a most interesting letter from Mr Banfield following my description of Baudot. In the early 1930s, he earned his living operating RTTY and Morse. The sketch shown gives you an example of the type of manual keyboard that he used.

They used to open the lid of the little 'piano', which would make it start to click at about 100 clicks a minute. The Baudot was a magnificent machine, built of heavy brass and polished steel. Everything, the main bank of brushes and each operator's machine (they have 1 + 4) was motivated by a.c. of about 50 or 60Hz. This was produced from the 200V d.c. mains by a vibrating reed about 460mm in length. He thinks an electric bell type of circuit kept it vibrating and additional contacts chopped the d.c. to make it look like a.c. to the 'phonic wheels' it drove. These wheels were some 150mm in diameter and resembled the non selfstarting type of mains electric clock. It was all very reliable, as far as Mr Banfield remembers it never went wrong other than the reed used to speed up sometimes, but a small twist of a screw soon made it behave again.



#### Special Event Stations

June 20/21: **GB8GC**. This station will be on the air from Glamis Castle, Angus, which has been a Royal Residence since 1372 and is the family home of the Earls of Strathmore and Kinghorne.

July 18/19: **GB2SMC**. This station is on the air from the Scottish Museum of Communication in Bo'ness.

August 1: **GB8PP**. On the air from Pollok Park, Glasgow, which is the home of the Burrell Collection and Pollock House - the birthplace of the National Trust for Scotland in 1931.

August 22/23: **GB6SM**. This goes on the air from the 3rd Annual West of Scotland Steam Fair, Summerlee Museum, Coatbridge.

September 19/20: **GB2NTS**. During this special event ten different stations will be on the air in the UK and Ireland from National Trust properties. This station will be on the air from Culzean Castle, Maybole, Ayrshire. Other stations to keep a listen for are: GB2NTU, EI7M/P, EI4DCD, GB2NTW, GB2NTC, GB2NTE, GJ3DVC and GT3FLH.

November 30: **GB6SA**. To celebrate St. Andrew's Day. These special event stations in Scotland could enable you to obtain an award.

Scottish Thistle Award. This is issued for contacting or hearing four separate Scottish Tourist Board special event stations operating in Scotland. To claim, forward log extracts only (QSL cards are not required) to the Awards Manager, PO Box 59, Hamilton, Scotland ML3 6QB enclosing £2.00 or \$6 or equivalent (cheques/postal orders payable to STB(RA)EG).

The Supreme Tartan Banner Award. This is issued for contacting or hearing a total of six Scottish Tourist Board special event stations (this can include the four previously heard for the Thistle Award). Claim as before enclosing £2.50 or \$8 or equivalent and don't forget to quote the number of your Thistle Award.



#### Hands Free

A new safety orientated, 'hands-free' unit that can be used in conjunction with most vehicle-mounted radios, is now being made by Technotrend Ltd.

It is designed so that the driver can use the normal fist microphone with the push-totalk facility, as well as the hands free operation. This is necessary when driving conditions inhibit the lifting and holding of the microphone. Communication is carried out by the activation of a switch which starts a timed period when the radio operation is triggered by the operator's voice. It can be reset by simply re-pressing the switch that is positioned nearby.

For more information, contact **Technotrend Ltd.**, **Unit B5, Armstrong Mall, Southwood Summit Centre, Farnborough, Hants GU14 ONR. Tel:** (0252) 373242.

#### **Mini World Receiver**

The AE3905 from Philips is a mini world receiver designed for travelling listeners. It has 13 s.w. bands as well as f.m., m.w. and l.w. as well as direct frequency key-in tuning. Other facilities include Autostore tuning which automatically stores the nine strongest station ready for direct recall. dual conversion, f.m. stereo via headphones and a local/distance key for sensitive reception of all signals. The multi-function l.c.d. has a 5-digit frequency readout and shows selected band indication, selected preset indication, stereo and preset flags.

The AE3905 is available from your local Philips dealer, priced £000.00.

#### Stolen

As a result of a break-in on Wednesday March 18 at the Icom Showroom in Herne Bay, the following equipment was stolen.

Icom IC-R1 S/N 890013168 Icom IC-W2E S/N 951001697 Icon IC-X2E S/N 93500007

lcom IC-2SET S/N 835001106 If you can help lcom trace

the goods, please contact Dennis Goodwin, Icom (UK) Ltd., Sea Street, Herne Bay, Kent CT6 8LD. Tel: (0227) 741741.



#### QTI TNA

Quotations of Technical Interest or QTI is a tape magazine that is produced for the visually impaired radio enthusiast by QTI Talking Newspaper Association.

Each issue of *QTI* is a compilation of technical articles selected from current radio magazines and recorded on tape by a team of readers from all parts of the UK. *QTI* is recorded on two C90 cassettes and is sent out to more than 140 members every three weeks. Most of these are in the UK, but there are also members in Norway, West Germany, Eire, India, Canada, USA and Australia. The cassettes are returned for erasure followed by recording of the next issue.

The service is available to all handicapped persons for an annual subscription of £5. In order not to deter those with financial hardship, the subscription is voluntary. There is a 'Sponsor a Member' scheme to help such members. The cassettes are sent post free to blind or partially sighted persons under the Articles for the Blind service of the Post Office. In other cases there is postage to pay.


As a registered charity, QTI Talking Newspaper Association is always in need of funds to cover running costs and to purchase materials and equipment. So donations, large or small are always gratefully received. As the Association is run by volunteers, there are no salaries or perks to fund so any donations are fully used.

For further information, contact Harry Longley, QTI Talking Newspaper Association, 7 Anderson Close, Lancaster LA1 3JE. Tel: (0524) 33207.

#### Purpose Built

Homelodge is a timber-framed structure, freestanding, fully insulated and double glazed that could possibly be used as a shack if the house

no longer has the space for you and your radio gear. A simple intercom provides communication with the house, mains wiring and telephone cables as well as a separate earth can be installed. The price for a Homelodge includes delivery and building, internal decoration, external decoration, double glazing, carpet, lights, power points, electric heating, blinds for the window and door



and all the guttering, etc. The smallest size available is 3.6 x 3.6m and the cost is £8450. If you would like details of the Homelodge range, contact: **Homelodge Buildings Ltd., Kingswell Point, Crawley, Winchester, Hants SO21 2PU. Tel: (0962) 881480**.

#### **Parish History**

Michael O'Reagan is helping set up an Interpretive Centre in the Parish of Goleen, West Cork - formerly the Parish of Kilmoe. One of the aims is the research of the past history of the Parish. As their main project, they hope to research into Marconi as Marconi's base was at Bron Head near Crookhaven.

They would be glad of any information readers could give them, no matter how little. Contact Michael O'Regan, Corelacka,

Goleen, Co. Cork.

#### North Yorkshire Moors Railway

The Scarborough Special Events Group commence their summer season on June 27/28 when they will be on the air as **GBOYMR** during the Silver Jubilee Gala weekend celebrations to mark the 25th Anniversary of the North Yorkshire Moors Railway.

Operation will be around 3.725 and 7.055MHz in the h.f. bands plus 144MHz s/s/b/ and f.m. The usual full colour QSL cards will be available to commemorate the occasion and further details can be obtained from **G4SSH. 9 Green Island, Irton, Scarborough, North Yorkshire YO12 4RN.** 

#### **Station Name Tuning**

Listeners using the new Sony ICF SW55 compact short wave radio can get the station of their choice by simply recalling the station name. The 25 Station Name memory feature is incorporated in this new travel-sized radio allowing consumers to tune into the station of their choice more easily.

The memory holds up to 125 different frequencies, with 50 stations pre-programmed and the facility to store 25 station names. The ICF SW55 offers f.m. stereo, l.w., m.w., s.w. and s.s.b. reception, with continuous a.m. frequency coverage and 100Hz step tuning and a four-way tuning option including presets, manual tuning, auto-scan and 10-key direct tuning. A digital World Time clock/alarm, sleep function and world map display feature are also included.

The new easy-to-use tuning feature, compact size, full wave band reception and a wealth of features make this a radio suitable for holidays and travel abroad. The SW55 should be available from your local Sony dealer for £249.99

## news

#### World Service Back in New Zealand

BBC World Service has restarted its 'round the clock' radio broadcasts in New Zealand. The new BBC Service can be heard in Auckland on 1.386MHz a.m. and in Wellington on 1.233MHz a.m. twentyfour hours a day.

The BBC has always had a small band of devoted short wave listeners in New Zealand. However, in January 1991 during the Gulf War, local test transmissions on f.m. started up in New Zealand. But they had to be abandoned eight months later when long term access to frequencies could not be guaranteed.

Programmes travel the 12 000miles from BBC HQ in Bush House to Auckland by digital satellite circuit. The BBC Service for New Zealand radio listeners will be basically identical to that which can be heard anywhere else on the globe. But for weekday breakfast and drive time audiences, the schedule is going to be reinforced with additional news and current affairs material plus a special headline service of New Zealand news.

The BBC and WS New Zealand Ltd expect the service to have a third transmitter in Christchurch within six months. There are plans to expand to other parts of the country too.

#### Scanner Aid

Scanner radio enthusiasts who monitor anything more that a few local channels can soon find they have difficulty managing all the frequency and related information, especially if they don't own a computer.

Scanner Forms is a set of ten 'master' forms designed to help manage all this information and make scanner monitoring more efficient and effective. The masters can be photocopied or reprinted in quantity. The package includes:

Memory Channels Record - enter the channel number, frequency and user of each channel in the scanner. Memory Channels/Bank PL Form - record bank number, channel number, frequency PL tone and user information

for each channel programmed into the scanner.

PL Tone Check-Off Sheet - helps locate the tone of a PL user on a specific frequency.

PL Tone User ID Sheet - record the names of the user of a specific frequency and PL tone.

Travellers' Form for Local Frequencies - record frequencies for local utilities.

Travellers' Form for County/State Frequencies - similar to the local frequency form only for county/state use.

Emergency Services Form - Over 20 categories that might be involved in an emergency, with room for up to eight frequencies for each.

Railroad Radio Frequency List - lets user record frequencies for some 23 different types of railroad communications - up to three each.

Airport Radio Frequency List - Use to record the many frequencies used at airports, according to user type.

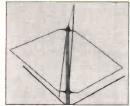
Marine Radio Frequency List - Use to record marine radio frequencies of various user in coastal and waterway areas.

All forms are on white card stock and are ready to take to a printer or copying service. Scanner Forms is \$10 plus \$3 overseas post and packing and can be ordered using Visa or Mastercard. Tiare

Publications, PO Box 493, Lake Geneva, WI 53147, USA



## **Aerial Systems for serious listeners** Lôôk to Lowe



#### **DX-One Electronic Antenna**

The World Radio TV Handbook said of the DX-One "... the best of its type available anywhere in the world." It has a frequency range of 50kHz - 50MHz (\*3dB) and 10kHz - 75MHz (\*6dB); it is both horizontally and vertically polarised, so low-angle (DX) signals suffer less selective fading. The output level from the antenna is adjustable in steps from +6dB to -40dB for optimum matching. The extremely high intercept point (+66dBm 2nd order, +40dBm 3rd order) and a very low noise figure (12.8 dB)

ensure optimum performance. The indoor unit contains a mains power supply, a step-wise attenuator and a very effective medium wave suppression filter. It also has two receiver outputs for feeding two receivers without mutual interference.



#### SP-2 Antenna Splitter

#### £152 inc VAT

£36 inc VAT

£249 inc VAT

A growing number of radio enthusiasts have two receivers, but no space for two separate antennas. The SP-2 is the answer for connecting two receivers to one antenna (be it active or passive). The SP-2 offers a very high degree of isolation between the two receivers (<30 dB). The SP-2 ensures that, within the frequency range of 50kHz - 50MHz), no unwanted mutual interference, heterodynes or signal loss will occur as a result of connecting a second receiver.

With a single receiver, the SP-2 offers a precision step-attenuator (0 - 40 dB) which helps to reduce receiver inter-modulation. Included is a very effective switchable medium wave suppression filter.

For those with space for a second antenna (e.g. one horizontal, one vertical), the SP-2 offers a simple way to switch between the two for comparison purposes.

#### Magnetic Longwire Balun



This balun has been described in the trade press as the "most revolutionary development for shortwave listeners in the last 25 years". Quite a claim! But this antenna device does solve one of the most severe problems associated with random long wires; the input cable. An MLB allows you to use highly screened co-axial cable between the antenna and receiver WITHOUT energy loss due to impedance mismatch. Computers, light-dimmers, televisions, and fluorescent lights no longer cause interference

problems. We recommend RG58/u 50ohm co-axial cable.

The MLB has been designed so that a very short length of antenna wire can be used and still be perfectly matched to the 500hm antenna input of the receiver. Even an antenna of just 12.5 metres (41 feet) provides good results from 100kHz - 40MHz without the need for an antenna tuner. Static build-up on the antenna is allowed to leak away to earth potential - excellent for protecting receivers with FET front end circuitry. Static noise levels on long, medium, and the tropical short wave bands of 60 & 90 metres are considerably lower. The MLB is easy to mount on existing longwire or "T" antennas.

#### MLB Antenna: Mark I

A complete passive wire antenna with a built-in MLB, the MLB Antenna: Mark I has excellent performance on long, medium, and short waves. It is 12.5 metres in length and can be mounted vertically or horizontally. Frequency range 100kHz - 40MHz.

The MLB Antenna: Mark I offers all the advantages of the Magnetic Longwire Balun like: coaxial feeder, broadband performance without an antenna tuner and static decoupling. Heavy duty and completely water-proof, it comes complete with nylon support cord, heavy-duty insulator, high-quality plastic covered antenna wire, PL 259 connector and a water-tight rubber sleeve to cover co-axial/MLB connection.

#### MLB Antenna: Mark II

£67 inc VAT

£56 inc VAT

Similar to the Mark I, but 20 metres long. The MLB Antenna: Mark II offers improved performance at medium and long wave frequencies, although the high frequency performance above 30MHz is reduced.

#### THE LISTENERS' BOOK OF THE YEAR GETS EVEN BETTER

The new 1992 issue of 'Passport to World Band Radio' is now with us and it's even better than before. The 200 pages have risen to almost 400 and every section carries the unmistakable authority of the world's best short wave companion.

Broadcasts are listed as before; not only in frequency order but also by language, country of origin AND the times of broadcasts. There are no less than 56 pages of receiver reviews, including the latest NRD-535 and Drake R-8, together with news, views and general information. If you own a short wave radio, you MUST have the 'Passport' by its side. The price last year was £12.95; we have kept the price the same this year at £12.95 (plus £1.55 p&p.). Send off today.

LOWE ELECTRONICS LIMIT Chesterfield Road, Matlock, Derbyshire DE4 5LE Telephone: 0629 580800 Fax: 0629 580020

## For the very best in Communications Receivers Lôôk to Lowe

## **Communications Receivers from KENWOOD**

#### **R-2000**

- 150kHz 30MHz 118MHz - 174MHz (optional)
- LSB, USB, CW, AM, FM - Digital VFO with execellent stability
- Dual 24hr quartz clocks
- 10 memories (tunable by VFO)
- Memory/band scans
- 3 built-in IF filters
- Quality audio with 4in. speaker
- 375mm(W) x 115mm(H) x 210mm(D)
- **Optional** accessories
- On demonstration at all Lowe Regional Centres

R-2000 £549 inc VAT



### **R-5000**

- 100kHz 30MHz
- 108MHz 174MHz (optional)
- USB, LSB, CW, AM, FM & FSK
- 10Hz step Dual Digital **VFOs**
- Superb Interference Reduction
- 100 memories with full data storage
- Dual 24-hour quartz clocks
- Keyboard frequency selection
- RS-232C interface for use with 'CONTROL' software

R-5000 . . . £925.00 inc VAT

## The NRD-535 General Coverage Receiver

Latest in the line of NRD receivers, the NRD-535 is a triumph for facilities for the dedicated listening enthusiast.

The smooth tuning is the first thing you notice and JRC has developed a direct digital synthesiser (DDS) system which tunes in 1Hz steps. The accuracy and stability are of laboratory standard. There is of course the front panel keypad for swift frequency setting.

All mode reception covers AM, USB, LSB, CW, FM, RTTY and even FAX with IF filter bandwidths to suit the modes.

For winkling out the weak stations, the NRD-535 excels. Pass stration at Matlock and the regional centres . band shift enables you to slide the IF filter around the signal so as to eliminate the adjacent signal and a totally new notch system gives tunable rejection with a 40dB notch depth. There is also an optional Bandwidth Control board.

For the keen broadcast DXer, There is also an optional plug-in ECSS JRC and represents a true step forward in features, performance and board for locking on to an incoming AM signal and then picking off either sideband.



There are 200 memory channels, each of which stores, frequency, mode, bandwidth, attenuator and AGC settings, comprehensive frequency sweep facilities and no less than 16 different functions which can be programmed from the front panel by theuser.

For the advanced user, the NRD-535 is fitted with a RS-232C interface for 28 computer controlled receiver functions. Available for demon-

<b>NRD-535</b> HF Receiver
CMF-78 ECSS option £229 inc VAT
CFL-243 BWC option£359 inc VAT



BOURNEMOUTH: 27 Gillam Road, Northbourne Tel: 0202 577760

BRISTOL: 6 Ferry Steps Ind Estate Tel: 0272 771770 CAMBRIDGE: 162 High St, Chesterton Tel: 0223 311230 CUMBERNAULD: Cumbernauld Airport Foyer Tel: 0236 721004 LONDON (HEATHROW): 6 Cherwell Close, Langley Tel: 0753 545255 LONDON (MIDDX): 223/225 Field End Rd, Eastcote Tel: 081-429 3256 NEWCASTLE: Newcastle Intn'l Airport Tel: 0661 860418 9

#### Feature

## Marconi and the South Wellfleet Wireless

Little has been published in the UK about the Marconi wireless station located at South Wellfleet, Cape Cod, Massachusetts in the USA, which became fully operational in 1903. In this article F.C. Judd G2BCX, outlines the history of the birthplace of United States transatlantic wireless.

Practical Wireless published my article 'The Early Work of Marconi', in the May and June '84 issues. This covered the period from the time of Marconi's first experiments, in about 1885, to the installation of wireless stations in the UK and at Glace Bay in Nova Scotia for 'transatlantic' wireless service in 1902. The article includes details of his major achievement, the first wireless signals across the Atlantic in 1901. Marconi's next venture was to set up a station in the USA. A suitable site was found on Cape Cod. but shortly after the station had been installed gale force winds completely demolished the antenna. An alternative site, South Wellfleet, was chosen and here the whole station was rebuilt.

#### South Wellfleet - The First Transmission

On 18 January 1903 the official communiqués of the American President Theodore Roosevelt and King Edward VII were exchanged between South Wellfleet and Poldhu in England. Using the American callsign 'CC', this was also the first transmission from the United States of America and Great Britain and another Marconi achievement. Within a few months this new wireless station was regularly sending American news, through Poldhu, to The Times newspaper in London and news from Europe, via a telegraph link from South Wellfleet direct to the New York Times.

#### Technical Details - The Antenna

Following the disaster that destroyed Marconi's original circular antenna system a four tower arrangement was erected as illustrated in F**ig. 1**. This was similar to that used at Glace Bay (Nova Scotia) and Poldhu in Cornwall (UK). Each tower was 64m high, 7.3m square at the base and 2.4m square at the top. The towers were set in a square each 61m apart.

The antenna itself was made up of large gauge stranded copper wire (the top was square section) with 200 lead down wires to form the inverted pyramid shape. These were all connected together at the base to a large

ring from which the main leadin was taken, through the roof of the building beneath, to the transmitter. A counterpoise was used for r.f. earthing as the sandy soil on which the station was built made an unsatisfactory 'ground'.

#### The Transmitter

This was powered by a generator delivering 2.5kV stepped up by a transformer to the 25kV required by the rotary spark system. The

> general circuit of the transmitter is illustrated in Fig. 2 in which the various main components can be identified by the 'letter' annotations. The 'heart' of the transmitter was "A three foot diameter whirling spark-

> > gap

rotor. The spark-gap was not 'muffled' and with 30000 watts of power the crashing spark could be heard four miles downwind!". To prevent destructive arcing and secure a clean break at the spark-gap, compressed air jets 'blew out the arc' as the circuit opened. Although the operational 'wavelength' was estimated as about 1800 metres, the bandwidth probably extended over the whole of today's long wave broadcast band!

Not surprisingly there were problems with interference. "The tuner was not too efficient and had to be improved because of its tendency to interfere with other transmitters". This presumably meant that the 'transmitter' was interfering with reception by other stations!

#### The Operators Room

This room had a sound-proof door leading directly to the transmitter building and which was fitted with a glass port so that the operator could 'see' the spark-gap. "It was rarely, if ever, that anyone entered the transmitter building while the spark rotor was spinning. Such a move would have proved dangerous. The operator had to sit on an insulated wooden stool to work the telegraph key using a 'pump handle' which required much effort!". The pump handle (?) was later replaced by automatic Wheatstone keying and perforated tape equipment. Pre-punched tapes of news items, etc., taken from



overland telegraph lines, could be used to key the transmitter directly. A change no doubt welcomed by the operators. The news service operated from 2200 to 0100 hours local time, found to be the most reliable period for transmission to England, but private messages could be sent at other times for 50 cents per word. (You paid your money and hoped that propagation conditions held good!).

#### The Receiver

The basic receiver circuit, illustrated in Fig. 3 employed a 'coherer' detector. According to the original explanation of the circuit this had to be consistently shaken by means of a mechanical 'tapper' to maintain sensitivity. The received Morse dots and dashes could be heard by means of a headphone and/or recorded by a paper tape 'printer'. The receiver was presumably 'tuned' to the same wavelength (1800 metres) as the transmitter and used the same antenna

#### Conclusion

For 15 years the South Wellfleet station continued with 'commercial' operations but its end was inevitable. The sea cliff where the station was located was eroding away at a rate of 3 feet a year and by 1916 the eastern towers were threatened with collapse. The station was closed the following year by the US Navy to ensure security and news censorship during World War I. The station was never reopened and in 1920 was scrapped altogether. In 1919 the RCA company of America had bought out what was the American Marconi Co. and later built a new wireless station at Chatham, on Cape Cod. With the callsign 'WCC' it eventually became the most used of all the ship-to-shore stations on the East Coast of the USA.

The author in indebted to Dr L.P. Todd, a leading American historian and radio amateur WA1STP, of Cape Cod, Mass, USA, for much of the information concerned with The Marconi South Wellfleet Wireless Station.

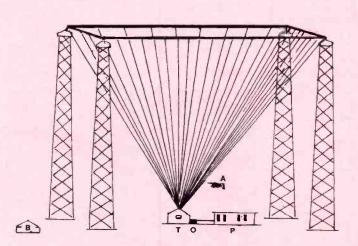


Fig. 1: The South Wellfleet transmitter site. (A) The main antenna assembly; (B) Personnel living quarters; (T) The transmitter house; (O) Wireless operator's hut; (P) Transmitter power house.

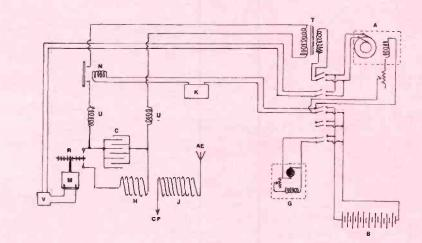


 Fig. 2: The transmitter circuit. (A) 60Hz Alternator. (B) 110V storage battery, (C) High tension condensor, (G) 110V battery charging generator, (H)
 Oscillating circuit inductance, (J) Antenna coupling inductance, (K) Morse key, (M) Rotary spark-gap motor, (N) Main high voltage keying relay, (R) Rotary spark-gap, (T) Main high voltage transformer, (U) Radio frequency chokes.

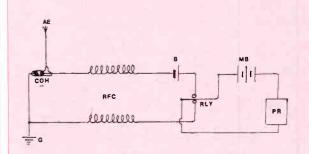



Fig. 3: The receiver circuit. (AE) Connection to main antenna, (B) Coherer battery, (COH) Coherer detector, (MB) Receiver battery, (PR) Morse printer, (RFC) RF chokes, (RLY) Relay.

> Fig. 4: South Wellfleet (Marconi) station 'CC' 75th Anniversary postal sticker.



## Fred Judd G2BCX

#### An era in amateur radio ended with the passing of Fred Judd G2BCX on 10 April 1992.



F.C. Judd A Inst E, **G2BCX** demonstrates his working replica of the apparatus used by Heinrich Hertz for the 'discovery of wireless waves' experiment in 1880. The demonstration took place at the **University of East** Analia, School of **Physics and Fred later** presented the replica apparatus to the School.

Fred Judd G2BCX was well known throughout the world of amateur radio, hi-fi and science. Although Fred would have been 78 years old in June, he was still keeping himself busy by writing articles for Short Wave Magazine and Practical Wireless. One of his articles about Marconi, thoroughly researched in Fred's inimitable manner, appears in this issue. Fred would ring me up in the office with suggestions for future articles, either about some historical event or something to do with his involvement in the hobby.

Although Fred was the subject of the 'Other Man's Station' in the August 1947 issue - everything in the shack was built by Fred, even the microphone - his first article in Short Wave Magazine, as far as I can ascertain, appeared in the January 1950 issue and was titled 'Experiments with Scale Model Aerials'. He later had a major disagreement with Austen Forsyth and refused to write for the magazine, only returning as a result of my repeated overtures.

Probably best known for his antenna designs, in particular

the Slim Jim and ZL Specials, he was very active in almost every sphere of radio. Radio control of models interested him and I remember a series of articles by Fred in *Model Engineer* in the fifties, later turned into a classic book on the subject.

He constructed several interesting replicas of historic electrical machines including a Wimshurst machine and Heinrich Hertz's spark transmitter, which he wrote about in great detail for the pilot issue of *Vintage Radio*. The replica Hertz apparatus was later presented by Fred to the University of East Anglia School of Physics.

A visit to Fred's shack at Cantley, near Norwich, was always interesting. Fred would enthuse about the experiments he was continuing to perform with what was probably the only amateur built and operated ionospheric sounder in the UK. This interesting experimental equipment was built by Fred and operated in the 49m band using one of the last remaining G9 Test & Development licences. Then there would be the latest ideas on antennas and how he was modelling them using his own u.h.f. scale-model aerial performance testing system, described in detail by Fred in *Out of Thin Air*.

#### Artificial Aerial Licence

Fred's interest in radio started at the age of twelve when he built a crystal set. By the age of 15 be

August

1947

saw

Fred's

featured in

shack

The other

man's

station'.

by Fred.

Everything

seen was built

had constructed valved receivers for the reception of short wave broadcasts and by 1934, just five years later, he had obtained an Artificial Aerial transmitting licence with the callsign 2BCX - latter to incorporated into his amateur callsign - G2BCX. Most of Fred's working life

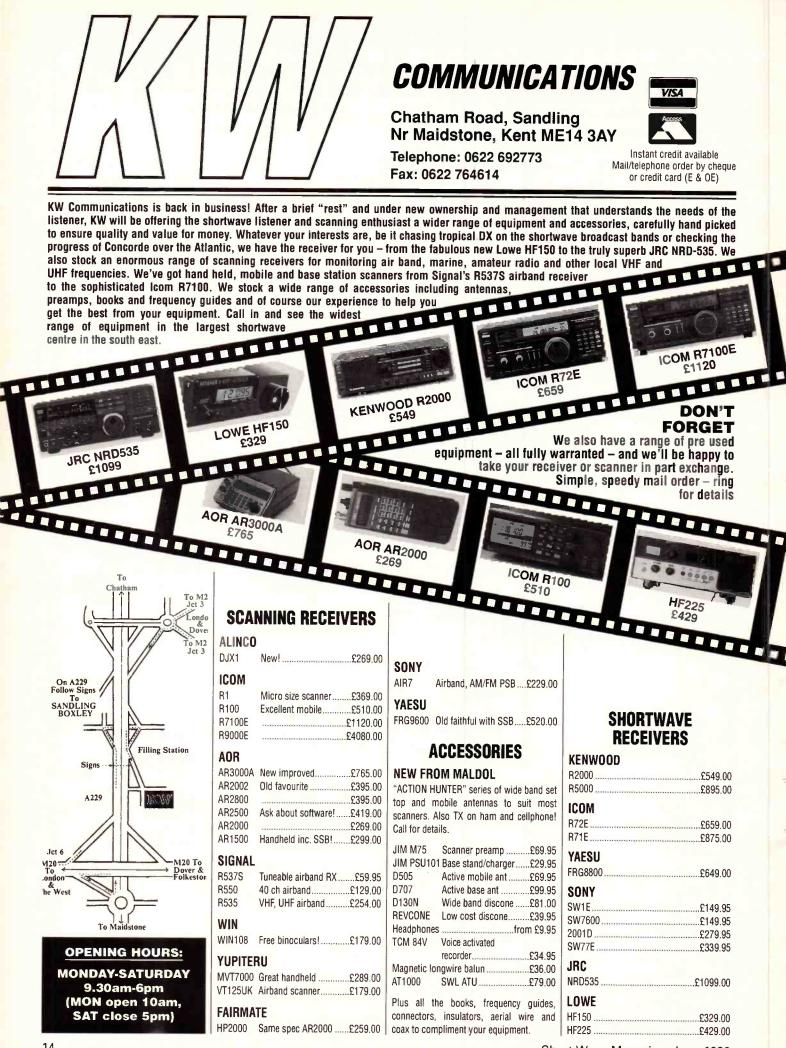
was entwined with radio - as a Maintenance Engineer with the Metropolitan Police and during the War with the RAF,

station

the other

G2BCX





#### Fred Judd G2BCX

followed by R & D on tape recorders and marine radar and then running his own recording studio creating special sound effects for film and television. Fred enjoyed writing technical articles and ended his 'working' life as Technical Editor of *Hi-Fi & Audio News* with IPC Magazines before 'retiring' to Norfolk.

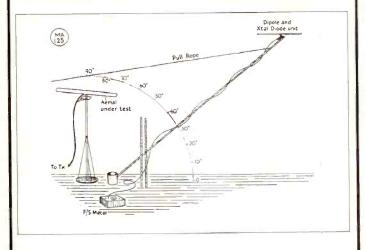
The funeral, attended by many friends, former colleagues and the Editors of Short Wave Magazine and Practical Wireless, took place at the Norwich Crematorium on Thursday April 16. The staff



MAUNTED HOUSE, MYSTERY SOUNDS AND MUSIC

#### Fred ran his own recording studio creating special sound effects, one of the covers is shown here.

of Short Wave Magazine and its readers, extend their deepest sympathies to his wife Freda and his family. **Dick Ganderton G8VFH** 



Arrangement devised by G2BCX to plot vertical patterns. Taken from SWM January 1950.

# **First Aid**

As a newcomer to this fascinating hobby, I have just acquired a second-hand communications receiver - namely a SMC-73, mainly for u.s.b. listening particularly to aircraft.

Having hastily connected a temporary makeshift antenna, a 7m wire hanging from the bedroom window to a tree, I can received good quality signals of conversations between aircraft and ground controllers on New York Oceanic at around 8.95MHz.

I wonder if anyone could enlighten me with regards to the origin and age of this receiver.

Richard Foster, 25 Bodmin Close, Scunthorpe, South Humberside DN17 1TW.

I own a Realistic PRO 2021 scanner. I would be grateful if anyone knows of a way of having 'switchable a.m.'. Now you only have a.m. for the airband, this can be tiresome.

G.P. Jones, 74 Joseph Luckman Road, Bedworth, Warwickshire CV12 8BQ.

I am looking for a manual for the Prinzsound R999 solid-state 26 8-band radio. I will pay any costs, etc. I.N. Solly. 32 The Centre, Newington, Ramsgate, Kent

I.N. Solly. 32 The Centre, Newington, Kamsgate, Kent CT12 6LE. Tel: (0843) 595574.

Recently I have acquired the working 'head' of a Collins SWR/ PWR meter. Research shows its part number is 302C-1 and it was fitted into the Collins speaker console, part number 312B-4. Can anyone help with a circuit diagram of this 'head' wiring to its meter and the switching circuitry involved? All costs paid. **Bob Leask. The Birches, 80 Mill Road, Sharnbrook, Beds MK44 1NP.** 

I would like to know if anyone could give me some information about aircraft flying the North Atlantic Tracks. Does anyone know if American aircraft have company high frequencies to inform their companies of their arrival times back to the USA or Canada? I know that American and Delta flights use Rainbow Radio on

13.285MHz, but what frequencies on h.f. would Air Canada or Canadian aircraft use. What company frequency does Aer Lingus use or does it use Portishead?

Darren Heaney. 14 Ashgrove Avenue, Lurgan, Co. Armagh, N. Ireland BT67 9EA.

## THE UP-TO-DATE NEWS & INFORMATION SERVICE FOR THE LISTENING ENTHUSIAST



Calls charged at 36p per minute cheap rate, 48p per minute at all other times.

0000

#### YUPITERU MVT 7000

HANDHELD PROBABLY THE UK'S MOST POPULAR

- HANDHEID SCANNER ★ Receives 8 to 1300 MHz
- 100kHz-1300MHz
- (at reduced sensitivity) 200 Memory channels
- + Rotary or keypod freq. control
- \* AM/FM/NFM
- ★ Large display with signal strength meter EACH SET IS SUPPLIED COMPLETE WITH:-

Full set of high power NiCads, AC charger, DC power lead and carry £289 strap ....

#### MVT 8000 MOBILE/BASE

This new model is the mobile version of the popular MVT 7000 Handheld above

- ★ Receives 8 to 1300MHz
- 100kHz to 1300MHz
- (at reduced sensitivity) THIS RADIO IS ESPECIALLY SENSITIVE

AT UHF FREQS. Set is supplied with £299 mains power unit.....

#### MVT 6000 MOBILE/BASE

An economy version of the new MVT 8000 above -housed in the same case.

- Receives 25-550MHz, \*
- 800-1300MHz 100 Memory channels

SPECIAL PRICE £CALL

#### **AIRBAND RADIOS**

#### is month we are pleased to introduce THE WORLDS FIRST DEDICATED **CIVIL/MILITARY AIRBAND** RECEIVER. THE VT225.

A powerful pocket

scanner that leaves the competition standing. - A super sensitive set designed for optimum performance on the Civil/MilitaryAirbands Receives 108-142 MHz Civil Airband

222-391 MHz Military Airband 149.5-160MHz Marine Band

- 100 Memory channels \*
- AM/FM on VHF \*
- Priority channel functio

EACH SET IS SUPPLIED COMPLETE WITH :- NiCads, earphone, carrying strap and mains

#### £229 charger .....

VT-125 UK CIVIL AIRBAND RECEIVER Using the same technology as the VT-225, this set covers the full Civil

Airband - hearing distant signals that are inaudible on some other scanners. ★ Covers 108-142MHz +

30 Direct entry memories Search steps 25, 50, 100kHz

16

SUPPLIED COMPLETE WITH NICADS AND UK CHARGER £149

#### FAIRMATE HP2000

STILL ONE OF THE MOST POPULAR HANDHELD SCANNERS ON THE MARKET.

Over the last year the HP2000 has outsold almost all other models

Continuous coverage \* from 500kHz to

- 1300MHz 1000 channels of memory
- Keypad or rotary
- control
- AM, FM and WIDE FM modes Search steps from 5 to 995kHz \*

#### EVERY SET COMES COMPLETE WITH:-

Full set of high power NiCads, 2 antennas, carrying case, earphone, DC cable, belt clip and strap, UK £269 charger .....

#### MS1000 BASE/MOBILE SCANNER

MOBILE VERSION OF THE HP2000



SEVERAL ADDITIONS:-

- Switchable audio squelch \* Tape recorder output socket \*
- Automatic signal operated tape
- recorder switching ÷ All metal case for improved EMC
- compatibility Receives: 500kHz 600MHz 805 1300MHz. Supplied with \* mains power supply.....£279

#### **AOR SCANNERS** AR1500

HANDHELD Covers 500kHz to 300MHz receiving NFM, WFM, AM, and SSB (using a BFO). Now in £279 stock ...

#### AR2002

#### **BASE/MOBILE**

Receives 25 - 550MHz, 800 -1300MHz,AM, FM, WFM Supe 

#### **AR2500 BASE/MOBILE**

Receives 5-550MHz, 800-1300MHz AM, NBFM, WFM.1984 Memory Channels, Fast 36 CH/SEC Scan. Resolves SSB with BFO control £399

#### AR2800 +

(INCLUDES A £2 VOUCHER)

- Receives 500kHz 600MHz 800 - 1300MHz AM, FM, WFM. SSB capability with BFO.

SEND IN £2 FOR OUR NEW 72 PAGE COLOUR CATALOGUE

#### **SCANNERS**

#### ALINCO DJ-X1

- HANDHELD SCANNER Covers 500kHz to 130MHz
- 100 Memories \*
- AM/FM/WFM \*
- 3 Scanning speeds PLEASE NOTE

ALINCO DO NOT INCLUDE BATTERIES AND CHARGER AT THIS PRICE ... £269

#### **ALINCO ACCESSORIES**

Set 6 high power NiCads	£11.40
UK Charger	£17.95
Alinco EPP16N NiCad Pack	£29.95
Alinco EDC25 Drop-in Charger.	£18.95
Alinco ESC15 Battery Case	£10.95
Alinco Soft Case	£9.95

#### **BEARCAT 200XLT**

200XLT HANDHELD SCANNER Still one of the easiest to use, and the most reliable scanners on the market, easy to program, sensitive receiver. 200 Memories \*

66-88, 118-174, 406-512, \*

806-956MHz UK Charger/NiCad Pack supplied £229

#### BEARCAT 760XLT

A mobile/desktop version of the 200XLT above but with 100 memories. Supplied complete with mains adapter

#### **NEW FROM SONY** SW55 MULTIBAND RADIO

Complete with hard case and all accessories, antenna, earphones, mains adaptor.

Probably the very best from Sony. This radio is a real winner, with dual conversion receiver and a host of features:-

- \* 150-30MHz
- ★ 76-108MHz
- \* AM/FM/SSB
- \* 125 memories
- \* Digital world time clock/alarm
- \* World map display ★ Four way tuning system – 125 memory presets,
  - Manual tuning,
  - Auto scan, 10 key direct tuning
- Now in stock for immediate

#### 

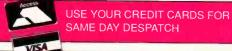
#### AR3000A NEW MULTIMODE SCANNER £765


#### AOR's top of the range model now improved.

★ Receives 100kHz - 2036MHz. Modes:- USB, LSB, CW, AM, FM, WFM. \* Computer control is also available via the RS232 socket, Software for IBM PCs & clones is also available.

#### INTRODUCTORY OFFER SUPPLIED WITH FREE WIDEBAND DISCONE WORTH £49.95

Note: This is a UK version from AOR and not a foreign grey import.





EVERYTH

As a Sony Shortwave Centre we stock

the complete range of Sony Shortwave

products - here is a selection of the

A full coverage shortwave, VHF, and

airband radio (150kHz to 136MHz).

One of the new additions to the Sony

range, the SW77 covers 150kHz to 30MHz plus76-108MHz. With a

rotary tuning dial, 125 scan memories, reception of AM, FM, USB, LSB, CW,

tape record facility, this is a superb all

A pocket size VHF and Shortwave

radio, covers 76-108MHz, 3.7

for programming .....

17.9MHz Shortwave. With 60

Pocket shortwave plus VHF radio

supplied with headphones, case and shortwave guide. This model won't hurt

your pocket.!....£149

One of Sony's most popular VHF and

Shortwave radios, 76-108MHz

FM, 150kHz - 30MHz Shortwave

receives AM, FM, SSB......Well

Very popular, sensitive Airband

handheld radio - lovely audio quality &

large easy to use key board ..... £229

Combined Shortwave VHF handheld.

Complete with add on converter for

Booklet. Excellent S/Wave Results

UHF Airband. This model comes also

with the usual Handy Frequency Guide

Rated.I....

memories and credit card style facilit

£99.99

£149

rounder....£349

Receives AM,FM, and SSB .....£299

SONY

popular models.

ICF2001D

**SW77** 

SW800

SW1E

SW7600

AIR 7

**PRO 80** 

#### AN3

Active antenna for Aircraft and VHF reception, suitable for Sony Air 7 and others. £54



## ING FOR THE RADIO ENTHUSIAST HUGE STOCKS - FAST DELIVERY - PERSONAL SERVICE NEVADA COMMUNICATIONS, 189 LONDON ROAD, PORTSMOUTH P02 9AE TELEPHONE HOTLINE: (0705) 662145 FAX: (0705) 690626

#### SCANNER ACCESSORIES

#### LOW NOISE PRE-AMPLIFIERS

These new pre-amplifiers are a must for the scanner enthusiast and will allow reception of signals that were inaudible without them.

#### MODEL M75

- For base and handheld scanners
- ★ 25-2100MHz★ Low noise
- GaAs FET Selectable filters for
- optimum performance

★ Variable gain/attenuation control £69.95

#### MODEL M100

#### TWO-WAY REMOTE MASTHEAD SWITCH

Uses one coax feeder to the mashead and remotely switches between 2 antennas with this unit. Very low loss up to 1.3GHz. Uses Greenpar N type connectors **£44.95** 

#### JIM PSU101 MK IV

#### JIM BHA3

Desktop stand for handheld scanners

#### JIM CH-A4

Mobile holder for use with handheld scanners in the car ......£6.95

#### SCANNING ANTENNAS

#### ANTENNAS NEVADA SCANMASTER (500 kHz - 1500MHz)

(SOU KHZ - I SOUMITZ) New high quality wide band receiving antenna uses fibre glass/stainless steel, with 4 small radials. 'N' type connector. Length 1.1 metres. £39.95

#### WB1300 DISCONE

(25-1300MHz) Stainless steel top of the range 'N' type connector. Complete with short mounting pole and clamps...£49.95

#### MICRO-SCAN (180-1300MHz)

New low cost ground plane antenna.....£12.00

SKYBAND (25-1300MHz) Stainless steel economy wideband Discone £24.00

#### Discone....£ WB500 (50-500MHz)

Mobile scanner antenna on a magmount complete with cable......£27.95

#### LOG PERIODIC BEAM (105 - 1300MHz)

20-element wideband beam - can be used for transmit on VHF/UHF amateur

#### bands. 12dB fwd. gain. ....£135.00 DIAMOND D707 (500kHz - 1500MHz)

A base antenna with 20dB pre-amp 3.5ft long fibreglass with mounting kit. Requires 12V DC supply......£99.00 DIAMOND D505

#### (500kHz - 1500MHz)

Mobile version of the D707 superb antenna £69.00 TELESCOPIC SCANNER ANTENNA

#### (BNC) .....£5.75 RUBBER DUCK SCANNER ANTENNA

#### ICOM

ICOM We carry a varied selection of the loom range of Amateur radio products including all of their latest models. However should you want something which is not in stock PAUL can get most things within 24 hours! (subject to availability). Icom have been known over the years for their Quality ond Performance, here is just a small selection of their vast range!

#### IC R7100

Covers 25 - 2000/MHz. Includes 900 memory channels with all mode capability. Five different scan options and an automatic record facility, what more you ask? Full brochure available. £1500

#### IC R72

#### IC R1

Icom's most popular pocket-sized wideband scanner Frequency from 150kHz to 1300MHz with 100 programmable memories. AM, FM and WFM Modes. Sleep timer and clock facility Optional NiCads, carry cases, and fast chargers are available. **NEW LOW PRICE**......£329

#### IC R100

Mobile or base extra wideband scanning receiver covering 500kHz to 1.8GHz with 100 memory channels and receives AM, FM & WFM Modes £475

#### BOOKS...BOOKS...BOOKS...BOOKS Shortwave Confidential Frequency List.

Shortwave Confidential Frequency List.	£8.95
Lists 0-30MHz Freqs.	s £5.95
Lists 0-30MHz Freqs. VHF/UHF Frequency Guide A real must for serious use VHF/UHF Frequency Guide Near the coast? Ideal book.	£4.95
VHF/UHF Frequency Guide A real must of deal book. Marine Frequency Guide Near the coast? Ideal book. Marine Frequency Guide At last, now back in print	£0.73
Marine Frequency Guide At last, now back in print VHF/UHF Airband Guide At last, now back in print	£8.95
Comparts 2 by Peter Kouse, boilt boot	£10.95
Chart Wave Communications	£8.95
Short Wave Communications. Renowned contributor to the popular Short Wave Magazine Air Traffic Radio 1991 [updated for '92]	£3.95
Air Traffic Radio 1991 updated for 92	£2.95
	£4.95
Flight Routings Guide Book	

#### KENWOOD

#### **R2000 RECEIVER**

A good 'Middle of The Road' Receiver giving general coverage receive from 150kHz to 30/MHz. Built in clock ond timer facility. Ten user programmable memories Optional VHF Converter (Secondhand models usually available) £529

#### **R5000 RECEIVER**

Based on the receive section of the TS440S HF Transceiver both in looks and design this model covers 100kHz to 30MHz all mode, 100 memories and facility for optional filtering. **PECOMMENDED £ CALL** 

#### SHORTWAVE RECEIVERS

#### LOWE HF-225

Receiver (30kHz - 30MHz) Optional extras inc FM/AM detector, Ni-cads, Speaker, Case & Active Ant. **5439.00** 

#### LOWE HF-150

Receiver Economy model but with an excellent set of ' **EARS'.** LCD display. Portable or Mains Power ...**£329.00** 

#### NRD-535

#### DRAKE R8E

New American top class receiver, 100kHz - 30MHz, supplied with all filters as standard. Really outstanding

#### performance - see recent reviews£965

DRAKE R8 VHF CONVERTER (35 - 55MHz) (108 - 174MHz) £195

#### GRUNDIG SATELLIT 500

A full coverage receiver with 42 memories, receives LW, MW, FM and SW bands £299

#### SANGEAN ATS803A

Full short wave coverage portoble receiver with FM stereo. 14 memory channels, 12 shortwave broadcast bands.....£109.95

#### PHILLIPS D1875

Shortwave receiver covering all the major shortwave broadcast bands SPECIAL PRICE £49.95

#### STEEPLETONE SAB9EP



Multi-band Radio. This radio will appeal to both Aircraft Enthusiasts and

the Morine Monitors. The multi-band 'jumba' radio has almost everything you need to monitor



these bands. LW, MW, & SW plus the Marine and Aircraft Bands......Good Starter!

#### TRADING POST

only.Ex.Cond
Marc2 'Hipster' Receiver 1 50kHz-520MHz all-
mode Boxed V.G.C £199.00
Trio R1000 S/W Receiver. Digital Display with
timer V. Clean£350.00 Trio R2000 Rx. Good middle of the rood
receiver.Avg. Cond
Bargain
Yaesu FRG7 Good old FaithfulReceiverStill
Going £175.00
Realistic Pro37 200 Channel H/Held
Scanner As new. £175.00
Sony Air7 Handheld Airband Receiver. offers around£185.00
around£185.00
Nevada MS1000 Base/Mobile Scanner. Exc.
Cond. G/Tee
Sensitive Radio£215.00
Fairmate HP2000 'The ultimate' in handheld
scanners full 1000 memories. v.g.c. but tatty box
£215.00
AOR AR3000A The best base station scanner
money can buy All mode 150kHz - 2.1GHz Ex-
dema model
Yupiteru MVT-7000 c/w PSU101
supply/stand. Avg.cond G/teed fully tested
model
Alinco DJ X1 The latest model in excellent
condition with bax and all manuals incl. Frequency
book. G/teed
Wanted-Wanted-Wanted:
Considering a new Drake
DO2 We are effering the
R8? We are offering the
best PX deals on the
following ICOM 71Es,
72's, 7000 s & 7100's,
KENWOOD R2000 s &
KENWOOD R2000 S &

R5000 s, YAESU FRG7 s,

7700 s & 8800 s.

**CALL US NOW!** 

#### Directory of Military Aviation Communications.

Space Shuttle operations, War games, in-flight refuelings, interception of Soviet **BEAR** Recon-Bombers, Military Airshows, secret coded transmissions, these are only a taste of what's in store in this publication. Frequency, Locations & some maps for Europe & North Africa are included for reference .....£17.95

## TELEVISION

## **A Replica Televisor**

The feature on John Logie Baird, the television pioneer in the January 1991 issue of Short Wave Magazine, written by R. J. Harry, mirrored J. A. Pearson's association with television during the period between 1926 and 1934. Like many other wireless bods. he became interested again and has now built a replica Televisor.

to Russia to work on the Danepier Dam project.

Having made a good job of the wireless set and not being allowed to be untidy, or careless, seeing by wireless came about with the statement "we will build a Televisor." And so we did! Lots of bits and pieces were obtained as scrap from the factory and other parts were bought from the usual sources, Telsen, Cossor, Peto Scott, etc. With the exception of the Nipkow disc, which was cut from an insulation material not unlike Tufnol. What the name of it was, though, I cannot remember.

#### **Problems**

From now on the problems started. The production of the disc was a laborious and time consuming project. All sorts of methods were employed,

cords, tangents, lines accurately drawn on white paper by my uncle. How accurate R. J. Harry was in his article - from now on his story is my story! We did run our Televisor for test purposes in London and I think we imagined that we got a picture! I cannot remember any exciting moments, having taken it, very laboriously, to a pub in Shooters Hill, London, where other builders were using the test transmissions from Alexandra Palace at predetermined times. My grandfather and I returned to Stafford a little disheartened, having seen a female singer on a professional CoS set. The project was shelved and later sold to a local wireless enthusiast, who also had no success with it.

However, I entered engineering as a precision gauge maker and after a

J. A. Pearson's replica

lifetime of accurate work I retired. Having the feeling that if I sat down I might get corns on my backside just waiting for my 'box', I made up my mind to do something interesting. Yes, you have guessed it! Why not make a Televisor from memory? So I have, as well as an early wireless set and my own loudspeaker.

Let's get back to the Televisor. This time the disc, with its spiral track of 30 holes, 1/32 in diameter, was the easy job. The Director of the company I worked for before I retired invited me to supply the 1/16 in thick aluminium blank, which he would then get machined and jig bored to my dimensions. I jumped at the offer and now have a replica Televisor to show for my efforts. The motor is not correct and has to be stepped down by means of synchronising gear to 750r.p.m. So far I have had no luck as the original motors are no longer in existence and I don't think I could make a copy of the original motor, either from memory or an illustration. My set provides for either a Telelux beehive type neon bulb or a flatelectrode neon tube. I have both, but the flat-electrode tube needs repairing as the sealing tit has been broken off.


Most of the rest of the set has been constructed by myself, having gained much experience in making what you can't buy - the main table, lens housing, motor mounting, Zenite resistance, etc., The only thing I have not attempted is the metal casing. One reason for this omission is that one day both the

I was born in Kingston upon Hull in April 1915. My father, who was an electrical engineer, died in 1926. The General Strike ruined him and the difficulties that arose forced my mother to return to her parents in Stafford with my sister and I. In short, my grandparents came to the rescue. My grandfather and his two sons worked for the English Electric Co. of Stafford, formerly Siemens.

Grandfather leaned towards the old Victorian ways of bringing up children and after being with the family for a few months, I was instructed to take part in a hobby of some sort. Grandfather was interested in wireless and it became obvious that I was going to be enlisted to help him to build a wireless set. His crystal set was in no way satisfactory, so we started to build a one-valve set. There was only gas in the house, no electricity, so battery power had to be used. Wet, low tension battery, 9V grid bias and umpteen 4.5V torch batteries connected in series to provide the 120V h.t. supply. Oh, the number of times I had to uncouple them, check the batteries, take out the duds and recouple was no one's business.

My two uncles were both very clever electrical engineers in the factory, but had no interest in wireless. Both were football and sport mad. So, being younger and in no way able to rebel, I continued with the exercise forced on me. However, I must say that both of the uncles did veoman service for the Company. One was sent to Poland on installation work and the other

18



## TELEVISION






J. A. Pearson has also built a replica vintage wireless set and loudspeaker.

Televisor and wireless will end up in a museum and the metal casing would prevent the insides being seen.

#### Luck

I must add that in more than one way luck helped in my lost projects. When I took the aluminium for jig boring, a mill operator said "Oh, my Dad made a Televisor and still has some books. I will get some copies that may help." He was as good as his word. Another disc was made for me by Truform, Walsall and given to an enthusiast in Croydon.

## Listen With Grandad By Leon Balen and David Leverett



Enjoy the antics of our newest addition to the Short Wave Magazine staff. 'Grandad' and his family will be appearing regularly from now on.

Do you relate to any of the situations the old chap gets into? If so then why don't you let the Editor know, there must be loads of strange and funny experiences you could share with our readers. £5 SWM "Gift Vouchers for any published.

Grandad! Come quickly! Alex thinks he's found a cat's whisker for your crystal set.



## TELEVISION Loewe ART 21 Multi-standard, Stereo, Colour Television

Many TVDXers will have started their hobby with a small black and white set or perhaps an external tuner like the DX100 connected to the domestic TV. Myself, I started with a Plustron TVR5D. Like our fellow s.w.l.s, who perhaps start with an old ex-MOD valved receiver, we soon hanker for something bigger and better as we wonder what all those test cards from Sweden and Russia would look like in colour. We wonder if we could identify more stations if we could receive Teletext. The s.w.l. might look at dream receivers such as Icom's R9000 or the NRD-535 from JRC, the TVDXer would be hankering after a larger screened multi-standard set. One such set I considered was the ART 21 made by Loewe, after much thought and a quick check at the bank, I purchased one to add to the TVDX system.

#### **General Description**

The ART 21 is a 20in FST, stereo, multi-standard set in the modern, black, monitor style. There are speakers either side of the screen and the only visible control on the front is the on/off switch, all other set controls are on a small, horizontal slide-out panel under the bottom right of the screen. These controls are station search, standards selection, fine tuning, memory store, volume, stereo sound balance, bass, treble, picture definition, hue (for NTSC), contrast, programme selection and service mode enable. A small panel above the control panel, but behind the antiglare front glass, has a range of green l.e.d.s that indicate channel/memory number, the selected system, cable channels, stereo sound, base width extension, right or left channel (dual language broadcasts) and satellite receiver (if added to the set). Just below this panel is a stereo headphone jack. On the rear of the set are two SCART sockets and 2 DIN sockets for

There is a plethora of portable v.h.f. mono TV sets, some even equipped for the French system L, on the market suitable for the reception of foreign TV stations. There are also many types of colour set for the TVDX enthusiast from 2in l.c.d. pocket sets through to giant 36in NICAM sound, multi-standard sets. Tim Anderson G0GTF looks at the Loewe ART 21 set in this review.

external speakers and, of course, the v.h.f./u.h.f. antenna socket.

Virtually all controls are duplicated on the remote control which also includes controls for Loewe video recorders. The set measures 26 (w) x 14 (h) x 16in (d) which is fairly large but not as big as some other 20in screen sets. Overall the set has a tidy. modern, no fuss look.

#### **Facilities**

The set is capable of resolving all colour systems, PAL, SECAM, NTSC and all sound systems, including the stereo systems used by the Netherlands and Germany. The set has 34 memories, the first 27 can be allocated to any channel and/or system. A comprehensive channel chart in the well laid out instruction manual makes the loading of all your favourite DX channels into memories very easy. Several of the more unusual channels, such as the Italian and Albanian IC, are already programmed into the set. Other channels such as the East European R3, 4 and 5 can be reached by fine tuning from some of the cable channels. Although the chances of receiving Australian or New Zealand TV are diminishing as the sun spot cycle peak is past, these channels can be resolved by fine tuning up or down from the lowest Irish channel which is already in the set.

NTSC reception is only possible on pre-programmed channels (E-channels) when



Test card created by Tim using a paint program on his Amiga 500 computer.

you buy the set, not too good if you want to receive American Forces Network TV from Rotterdam, which is on the American channel A80, well above our own channel 69. However, I was lucky enough to receive the service sheet with the set. On the service sheet is a comprehensive chart listing all the parameters of the set that can be changed when the set is switched to 'Service Mode'. One part of the list leapt out at me, 'NTSC channels enable/disable'. with my heart in my mouth in case I lost some other facility on the set, I followed the instructions to enable NTSC channels. In fact the instructions are very easy to follow, if you are not sure of what you are doing just don't press 'memorise' and the set will revert to its default settings when you turn it off. So, a few moments later I tried programming A80 into the set, it worked. Doing this also allows you to programme any American channel into a memory, useful for finding channels A3, 4, 5, & 6 during the occasional Transatlantic Sporadic-E opening. Making this alteration to the set does not lose you any of the other reception facilities.

The correct sound for each system is selected when you select the colour system on the main control panel, however the Art 21 will still tune automatically in some instances. If, for the sake of argument, you have selected the British system I and then decide to tune across u.h.f. and find a signal from, say, Belgium the set will automatically select the Belgium sound if there is no system I signal on that channel!.

The stereo sound is excellent, I have received stereo from the Netherlands and Germany for long periods during tropo and it certainly adds another dimension to DX viewing. During the day Dutch TV transmitters radiate dual channel sound on test transmissions, two Dutch radio services I believe, and either channel can be selected


## Television

from the remote control. Tone can be set for 'speech' or 'music' from the handset but bass and treble can be altered independently on the set controls. Stereo balance is adjustable only on the set.

The picture definition control has quite a wide range, working in the same way as enhancers to sharpen up pictures when doing video tape copying, varying the picture from soft and blurry to very sharp. Personally, I did not find this control of much benefit when watching off-air signals, it is useful for (apparently) sharpening up detail when watching poorer quality video tapes.

Moving round to the back of the set brings us to the two SCART sockets which between then allow you to connect just about any form of v.c.r., video disk player, camera/ camcorder, computer, etc., to the set. Outputs from audio/ visual devices, to use the trendy term, can be fed into the SCART sockets at video or RGB with or without blanking/ synchronising pulses and the voltages that some v.c.r.s, etc., output to switch a TV into monitor mode, such as v.c.r.s that have a SCART plug on the back too. What does all this mean on the ART 21? It means the set will cope with PAL, SECAM or NTSC being fed into the SCART. By selecting the appropriate memory you can replay North American system video tapes (providing you have the right sort of v.c.r.). Memory 33 is for applying 60Hz Teletext signals to SCART socket 2, does anybody use 60Hz text generators in this country? Sound inputs and outputs can be stereo or mono. RGB inputs from computers can be fed into SCART socket 2 and you then select either memory 29 or 31 depending on whether your computer supplies the breaking voltage or not. I have connected my Amiga 500 computer to the TV at both video and RGB, the results at video are mediocre but at RGB extremely good. Having stereo sound on the TV helps with the Amiga as that has stereo sound too.

External speakers can be connected to this TV via the DIN sockets on the back and the manual quotes  $4\Omega$  for the speakers and a 20W per channel output.



Another test card created by Tim.



Close-up view of the ART-21's slide out control panel.

One other facility mentioned above that is extremely useful is the Service Mode. There are no external or internal controls for vertical and horizontal hold. In fact, the only thing you can 'twiddle' inside the set is the focus, all the usual service functions can be altered electronically from the remote control with the set in service mode. Virtually all TVDXers like to photograph their DX reception and if you have gone to the expense of a large multi-standard set it is a shame to have you viewing and photographs marred by non-linear, pear-shaped test cards! Switch the set into the service mode whilst watching a test card and you can put everything exactly right. It doesn't say much for Loewe's quality control, when lining up the set is so easy, that I had to alter the linearity and height to get a perfectly shaped test card.

#### Teletext

Teletext was fitted to the set when I purchased it. All the usual functions are included in the Teletext controls. There is no Fastext facility, however, there are eight memories for each channel which can all be reviewed on a 'contents' page. Four of the memories are user programmable and the other four are always the page previous to the last page viewed, present page and two pages for 'turning' forward.

#### Operation

Operation of the ART 21 is fairly straightforward and made even easier by the clear, easy-to-read operator's manual. When I first got the set home I wanted to programme all the memories and this didn't take too long, about half and hour to allocate the first 9 memories to various Band 1 channels, 10-13 for local TV, 14-19 to the six French stations and 19-27 for various Dutch and Belgian services, including AFN, that quite often appear here in even the slightest lift. It would have taken even less time if I had remembered to press 'store' each time I loaded a memory channel! Anything can be memorised for any channel, so you can even have different volume, colour and contrast settings for PAL and SECAM channels.

Once you have programmed all the memories it's time to sit back and wait for the DX to roll in!

#### In Use

The ART 21 works well as a domestic and a DX set, gain is quite reasonable and vertical and horizontal hold cope fairly well with unstable DX signals. Having said that I have found from past experience that all larger colour sets seem to have less gain and poorer sync locking than black and white sets and the ART 21 copes better than some makes of colour set I could mention!

Sporadic-E picture locking depends very much on the signal, weak stable pictures lock quickly, after that it depends very much how many signals are on one channel and what conditions are like. On the whole sync locking in Sporadic-E is good and colour pictures were received from many parts of Europe and Morocco this summer.

I did have a chance to try out the set during a couple of F2 openings and the set coped fairly well - it's a wonder any unmodified set can cope with F2 pictures with their attendant multiple images, smearing, phase reversals and sometimes, due to differential propagation over the bandwidth of the picture, disappearance of syncs and low frequency information whilst the colour sub-carrier is still there! Suffice it to say, F2 pictures did lock when strong enough. One could be forgiven for thinking that colour reception is impossible during F2, I must admit it has not happened much, but I did have the odd burst of colour on test cards from Iran.

Colour reception is good on tropo signals. From Germany the colour usually came on at about a P3 picture, sometimes even P2. Pictures locked easily in tropo, the only real problem during tropo, as with any set, were when two or more signals were present on one channel at similar signal strength - but even this can be overcome to a large extent on this set, explained later.

Colour reception on the 'local' French signals here is very good. Noise on the chroma signal is more noticeable on SECAM signals, but this is due to the SECAM transmission system rather



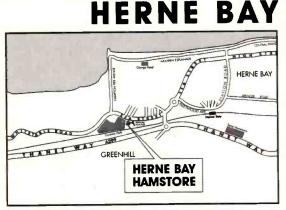
- All HF Bands Tx •General Coverage Rx Speech Compressor Passband Tuning Direct Digital
- **Synthesizer**

PAY A VISIT TO

- 26 Memories
- Handmic Supplied

The exciting NEW IC-728 represents excellent value at only £825.00 inc. VAT. The IC-728 is at Hamstores NOW! •3 Scanning Functions Come along and put ICOM's newest rig through it's paces.

HAMSTORES stock a wide range of new Amateur gear plus a large selection of second-hand and ex-demo stock including; BARENCO, DIAMOND, COMET, SONY, AOR, LOWE, DRAE, CUSHCRAFT, KANGA KITS, DEECOMM, ALLGON, TOYO, AEA, CDR, MET, MFJ, AKD, ICOM, YAESU, KENWOOD, ALINCO, JRC ETC. Watch this space for more news, 73 s, Chris G8GKC, Gordon G3LEQ & John G8VIQ. BOTH STORES NOW OPEN TUESDAY - SATURDAY. 09:00 - 17:00 WEEKDAYS. 09:00 - 16:00 SATURDAYS.



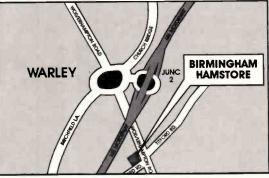
Unit 8, Herne Bay West Industrial Estate, Sea Street, Herne Bay, Kent CT6 8LD Telephone: (0227) 741555, Fax: (0227) 741742

exchanges welcome, finance can easily be arranged (subject to status). Interest free credit is available on selected new ICOM products.

If you cannot visit an ICOM HAMSTORE in person we operate an efficient, co based Mail computerbased Mail order service. Stock Items normally despatched within 24Hrs.



## Payment by Access, Visa and Switch. Part-BIRMINGHAM



SEE US AT THE NEC ON STAND A1

International House, 963 Wolverhampton Rd. Midlands B69 Oldbury, West 4RJ Telephone: 021 552 0073, Fax: 021 552 0051

## TELEVISION

than the set itself. PAL reception from British and European signals is good. Unfortunately, since I have had the ART set reception of AFN has never been strong enough colour, but I would guess from the standard of the set it would be very good, at least I do know that 525 line, system M pictures can be resolved very well.

Stereo reception from both the Netherlands and Germany has been excellent in tropo. The stereo indicator usually switches on at about a P4 picture and makes listening to some of the classical and pop concerts on Dutch TV rather special. The ART 21 has a control labelled 'basewidth' which is supposed to make the stereo sound seem as if it is coming from speakers several feet either side of the set. I was rather sceptical when I read about this in the manual but having tried it during reception of stereo signals was very impressed.

Teletext reception can be a real boon for TVDXers and as this was my first Teletext set for DX reception I was very keen to see how useful it would be. Having read in several technical books how strong, and more importantly how ghost and distortion free, a TV signal has to be to give good text reception without dropouts. I couldn't wait to try out the Teletext. Teletext reception on the local BBC1, 2, TVS & C4 is, of course, faultless. The French station Antenne 2 transmits Teletext, rather than the French Antiope system, and Teletext reception on A2 from Boulogne is also faultless at about 72km

Many TVDXers are all too aware that test cards, and therefore easy identification of signals, are becoming a thing of the past. If you are watching a strong Sporadic-E signal on programme switching to Teletext can help. Given the variable signal strengths and distortion of Sporadic-E pictures, hoping to receive a whole page of Teletext with no corruptions is asking a lot, however the header (title line) can often be resolved very quickly and most Teletext headers contain the station identification. If you keep the Teletext on you will see more and more of the details on the page as it is updated every few seconds and with a little patience most of the page can be resolved! This worked well

on the ART 21.

Teletext reception during tropospheric openings was extremely good on this set with many pages resolved from the Netherlands, Belgium and Germany with hardly a drop out!

As mentioned several times in this piece much DX reception is marred by weak signals being too unstable to lock - this is where a Teletext set can really come into its own - tune in a weak P1-2 picture or those difficult tropo signals mentioned earlier and switch the Teletext on ( if doesn't matter whether the service you are trying to watch has Teletext or not, then switch on the 'mix' (mix picture and Teletext), so you only have the page number showing over the picture and, lo and behold, you have a fully locked picture, making identification of weak signals much easier! This works very well on the ART 21, occasionally very weak pictures 'float' slightly but the syncs are stable making it much easier to read any test cards or logos on even a P1/2 picture. I don't know enough about the technicalities of Teletext sets but I think this amazing facility

is due to the fact that when you switch Teletext on the set re-inserts its own syncs, giving you your own built-in syncprocessor!

#### Conclusions

All in all a very nice set with the good quality pictures you expect from an FST. set. The various sound facilities make this an almost 'hi-fi' set for domestic and strong tropospheric reception. As the set includes all TV systems it is also an almost ideal colour TVDX set. The facilities that would make this an absolutely perfect TVDX set can not be found on any TC set on the market, i.e. variable i.f. bandwidth down to 0.5MHz. So, run this set alongside a good, modified i.f. bandwidth variable monochrome set and you would have a TVDX station capable of coping with all forms of TVDX reception.

My own set was purchased from a small company in Eastbourne, Sussex and cost £529. There are many Loewe dealers around the country and I have heard of Comets and Dixons stocking some of the Loewe sets, so finding one shouldn't be too hard.

## **Baird Television Remembered**

Arthur Bishop's father was a television experimenter for a few years prior to the closing down of the Baird television transmissions at the end of March 1934. Although quite young when the transmissions were discontinued, he still has a fairly clear recollection of his father's Televisor and the pictures it produced.

The Televisor built by my father was very similar to a design published by Camm<sup>1</sup> and created considerable interest among friends and neighbours, some of whom were occasionally present during the transmission periods.

Television signals were, I think, transmitted twice weekly at about tea-time on Saturday afternoons and late on Wednesday evenings. The London Regional Transmitter at Brookmans Park radiated the vision signals and the Midland Regional Station, then near Bromsgrove, transmitted the accompanying



Magenta AC/HL valve (left) and a Cossor triode type D336 or similar. sound. A separate receiver was, of course, necessary for the reception of the sound channel. Both stations gave good reception at our home in Rotherham.


#### **Prominent Part**

The scanning disc was the most prominent part of the Televisor. This was made from thick paper and was about 450mm (18in) in diameter. It had six broad, radial spokes supporting the rim. The rim, about 60mm (2.5in) wide and painted matt black was perforated with 30 square holes arranged in a spiral. The

## TELEVISION



The 'TI' mercury discharge projection lamp.



The neon indicator light source in the typical bullseye lens.

angular and radial position of each hole would have been located using an engineer's dividing head and a lead screw. The holes were cut with a square punch similar in design to that shown by Camm<sup>2</sup>. The upper and lower sides were parallel with its respective radius line.

The accurate shaping and positioning of the holes in the spiral were vital for good picture quality. If their angular positions had been incorrect, laterally adjacent picture elements would have been misplaced resulting in blurring of the picture detail. If the holes' radial positioning had been incorrect, either or both of two other types of picture defect would have been apparent. The overlapping of the circles traced by adjacent holes would have produced bright vertical lines in the picture. Conversely, if spaces had existed between adjacent circles, dark vertical lines would have been seen.

The central boss of the disc was clamped in a large metal bush carried on the motor shaft, which also carried an eight-toothed phonic wheel.

The phonic wheel revolved between the poles of an electromagnetic yoke carried on the motor body. The pole pieces of the yoke were tapered to match the width of the phonic wheel teeth. Magnetising coils on the poles were energised with alternating current derived from the 50Hz mains supply. This combination of phonic wheel and yoke formed the synchronising gear; framing of the picture was achieved by adjusting the angular position of the yoke on the motor body.

The series-wound motor operated from a low voltage

Short Wave Magazine, June 1992

50Hz supply, a rheostat being used to set its speed to the required 750 r.p.m. prior to synchronisation.

#### **Light Source**

The light source was a small Philips neon indicator lamp with a probable rating of about 2W from which the current limiting resistor normally contained within its cap had been removed. The electrode system of the lamp consisted of a metal disc about 18mm (0.75in) in diameter surrounded by a ring-shaped metal electrode. Viewed end-on and with the disc connected to the negative of a suitable d.c. supply, this electrode was seem to be surrounded by the pink glow of the neon discharge. Contemporary circuits shown by Camm<sup>3</sup> show that the lamp would have replaced the loudspeaker in the receiver used in conjunction with the Televisor to supply the vision signal.

Variations in the lamp current when the receiver was reproducing either sound or vision signals caused changes in the brightness of the neon discharge. The lamp was enclosed in a light-tight housing carrying a large, frontal bullseye lens which produced a circular area of light about 38mm (1.75in) in diameter. The lamp housing was positioned behind the right limb of the disc.

#### **Small Picture**

The picture was viewed by looking through the rotating disc directly at the light from the bullseye lens and was roughly the size of a large postage stamp. The picture height was greater than its width and its sides were slightly curved to the left. Because of the small picture size, viewing was through a 'viewing hood' which carried a lens giving a magnification of perhaps three or four times. My father also attempted to project his Televisor pictures on to a screen, using a special mercury vapour discharge lamp supplied by Television Instruments Ltd., in which a pigtail shaped section, internally coated with a phosphor, emitted white light. The accompanying data sheet describes it as a Type 480/30 and shows an operating voltage range from 200 to 480V: at the higher voltage the current is stated to be 30mA. I found in some later tests that the light output increases steeply with increases in current; at voltages above about 350V the lamp's light output is too intense for direct viewing. Because of its voltage

requirements the lamp would not operate successfully in conjunction with a receiver in which the internal high voltage supply was about 250V. The Baird transmissions were abandoned before a power supply could be constructed which would have enabled the lamp to operate correctly.

A small, rather battered photograph remains to show what 'our' Televisor looked like. Some of its parts, however, still survive. The motor, which saw wartime service pumping water from our air-raid shelter now drives a model maker's lathe. A single Philips neon indicator, which may have been used in the Televisor, is in my collection of radio valves. The Television Instruments Ltd. lamp survives as a relic of exciting times.

#### **Fiftieth Anniversary**

At the end of 1984 I was a guest at the Conversazione, held at Pebble Mill by the Royal Television Society, to mark the 50th anniversary of the abandonment of the Baird television service. Many guests were present, all of whom had been associated in some way with Baird television. Several Televisors were exhibited with at least one operating from a tape recording of Baird television signals. These signals must have been copied from one or more of the 78 r.p.m. disc records made at the time of Baird's experiments. No doubt if any reader were interested in constructing and operating a Televisor, the Royal Television Society might be persuaded to supply a copy of the tape recording.

#### References

1: Camm, F. J. Newnes Television & Short Wave Handbook 1934 Pages 60, 61 and facing 68 2: As above page 63 3: As above page 79 - 83

#### **Further Reading**

1:von Ardenne, M. Die Kathoderstrahlrohre (The Cathode Ray Tube) c 1934

# MARTIN L NATIONWIDE FORCE IN AMATEUR RADIO

#### WHO'S KIDDING WHO?

Over the last few months I've been reading with interest my competitors referral to the recession and how they are going to be around in 150 years to serve you for various strange reasons. Another point raised is the question of discounting. Yes, I will agree that it is not possible to offer "discounted prices" and still maintain a level of back up and after sales service that you deserve. No doubt in some of the most recent events in amateur retailing, those who continued to heavily discount finally screwed themselves so hard it all caught up with them. I don't agree however, that you should be dictated to on price, so much so that whether you are spending £5 or £5000, you will not get a penny off. I have never thought that way, neither has my mentor (7). I am always prepared to "talk turkey", provided the deal is



# YNCH...

#### Sales = Service = Second User = Mail Order =

sensible and still leaves me enough margin to continue offering you the best possible "after sales" service in the UK. If you can get a better offer, phone and tell me. If I can match it and know that I can look after you in the event of something going wrong, we've got a deal.

On the subject of who's kidding who, when you next spend your cash on a new rig, make sure you know who you are buying from. The name on the the door or indeed the adverts does not always give you the answer. As an independent retailer I will always be able to offer objective advice on all products sold. I won't be biased towards one particular brand, because I don't have to. Watch out for the ever growing "supermarket" chains – they may offer you good deals at present, but what would happen if all the independents disappeared? Food for thought. **Martin G4HKS** 





248 Tottenham Court Road, London, W1P 9AD Tel: 071-637-0353/0590 Fax: 071-637-2690

#### SONY £134.95





**ULTRA-COMPACT SHORTWAVE RADIO WITH** PLL SYNTHESIZER CIRCUITRY

FM/LW/MW/SW reception • PLL synthesized circuitry • FM steree • Continuous AM frequency coverage • 4 way tuning: 10 memory presets, auto scan, manual tuning, 10 key direct tuning • Programmable timer • Sleep function • Digital clock and alarm • LCD display with light function • Dual conversion system • 2 step tone control • Key protection • Record out socket • Supplied with stereo earphones, shortwave guide and compact aerial • Power: 2×AA size battery.

ICF-SW800	£94.95
ICF-SW1S KIT	£195
ICF-SW20	£59
AN-1 ANTENNA	



**SONY ICF-SW55** 

"SUPERADIO"

World time zones
 SSB

• Full digital p/sets

Multiband



#### HIGH PERFORMANCE PORTABLE RECEIVER WITH PLL SYNTHESIZER CIRCUITRY AND CONTINUOUS AM FREQUENCY COVERAGE

LW/MW/FM/SW/SSB reception • PLL synthesized circuitry • FM stereo • Continuous AM frequency coverage • 4 way tuning: 10 memory presets, auto scan, manual tuning, 10 key direct tuning . Sleep function . Digital clock . Programmable timer • 2 step tone control • Antenna input socket • Headphone socket • Key protection • LCD display • Dual conversion system • Supplied with compact antenna, sterea earphones and AC power adaptor . Power: 4×AA size battery. ICF-PR080 Air/marine

band scanner	£275
ICF-AIR7	£229
WA-8800 Full SW M-band	
stereo cassette recorder	£199
CR-V21 world band receiver -	£2600

SONY SPECIALISTS 071-637-03531 071-637-0590 Fax: 637-2690

#### SONY CAR "DISCMAN"

	Full range£2:	29
D802K	Ê] E]	89

YOUR SONY SPECIALIST Full Worldwide Guarantees from SONY! CALL THE SONY SPECIALISTS 071-637-0353/0590!! Mail Orders Welcome. 071-637-0590/0353 Fast – Efficient – Convenient. To your doorstep!!

£249 only

## FOR IMMEDIATE DESPATCH! MAIL ORDER



PROFESSIONAL W/BAND RECEIVERS .....£2699 WORLD BAND RECEIVER WITH MULTIBAND/SATELLITE RECEPTION AND **RTTY/WEATHER FAX PRINTOUT** 

FM/LW/SW/SAT reception • Reception and print out of weather fax and RTTY weather satellite information with optional AN-P1 200 aerial • Built-in printer • Triple loop PLL synthesized circuitry • 5 way tuning: 421 of signal strength), manual tuming with jog dial, 10 key direct tuning • Continuous waveband coverage AM 9.29999.99 KHz, FM 87.5, –108 MHz, SAT

• Size: 1.25m×2m×1.5m (w×h×d) .....£1599 137.62/141.12 MHz 

Synchronised detection system 

Auto memory input for easy automatic storage of up to 10 stations 

Priority reception 

Bragramme/1 week timer 

TCX0 (Temperature Compensated Crystal Oscillator) for ultimate stability of the reception frequency 

Active search system 
Memory list 

Sleep function 

Cassette player /computer interface for data storage and other uses 

Built-in high resolution 

termal printer

System 

Active search system 

Computer interface for data storage and other uses 

Built-in high resolution 

Hermal printer

System 

Computer interface for data storage and other uses 

Built-in high resolution 

Computer interface for data storage and other uses 

Built-in high resolution 

Computer interface for data storage and other uses 

Built-in high resolution 

Computer interface for data storage and other uses 

Built-in high resolution 

Computer interface for data storage and other uses 

Built-in high resolution 

Computer interface for data storage and other uses 

Built-in high resolution 

Computer interface for data storage and other uses 

Built-in high resolution 

Computer interface for data storage and other uses 

Built-in high resolution 

Computer interface for data storage and other uses 

Built-in high resolution 

Computer interface for data storage and other uses 

Built-in high resolution 

Computer interface for data storage and other uses 

Built-in high resolution 

Computer interface for data storage and other uses 

Built-in high resolution 

Computer interface for data storage and other uses 

Built-in high resolution 

Computer interface for data storage and other uses 

Built-in high resolution 

Computer interface for data storage and other uses 

Built-in high resolution 

Computer interface for data storage and other uses 

Built-in high resolution 

Computer interface for data storage and other uses 

Built-in high resolution 

Built-in high resolution 

Computer interface for data storage and other uses 

Built-in high resolution 

Built-in using 110mm paper with horizontal resolution of 860 dots • Printer with enlargement capability • Dual power supply - AC adaptor/rechargeable battery pack • External active antenna • AF filter • Digital quartz clock • Large LCD display with contrast control • Squelch control • Key protection • nuator, dual conversion system • RF gain control • Record out • External aerial sockets • Supplied with AC adaptor: Rechargeable battery pack, AM oth battery charger, active antenna with bracket and cable kit, dust cover, printer paper, shortwave guide, fax guide and operation table • Power: NP22.

MULTI-BAND RADIOS/SCANNERS/TRANCEIVERS



#### ROBERTS

R727 5 bands - FM/MW/SW/LW/SW1-4.	£79.95
<b>R747</b> 3 bands	£92.95
RF-M3 Tiny	£59.95
RP-26 FM/MW/LW	
RP-14 Cassette radio 4 FMs	
RC-30 Mono cassette radio	£51.95

#### **AWARD WINNERS** 071-637-0353/0590

AN AWARD WINNING MASTERPIECE

ICF-2001D Kit ......£319.95 ONLY Finest all-round pro-receiver in the business

FW/LW/MW/AIR mulit-band reception • 32 station preset synthesiser circuit digital/analogue tuning • 2-way scan tuning (memory, broadcast, define) • 2-position tone control
 Direct metre band access • 4-event programmable time • AM attenuator SSB reception + External antenna for AM FM and AIR band • 288×159×52mm (w/h/d) 1.7kg. 2001 DSYSTEM-ICF-2001D with active antenna AN-1 in one complete package.

NEW ICF-SW77 Similar specification to 2001 D but with jog-shuttle dial tuning for £329 occurocy .....



**AN P1200** 

satellites

Offset Parabolic antenna and frequency converter . Designed

to augment the CRF-V21 •

broadcasts from meteorological

SALE

PANASONIC

RF-B900 W/BAND RECEIVER

Capable of receiving fax



SATELLIT 650	£459.00
SATELLIT 500	£275.00
SATELLIT Cosmopolit	£91.90
YACHT BOY 220	
YACHT BOY 230	
CONCERT BOY 225	

PLEASE MAKE ALL **CHEQUES PAYABLE TO ASK ELECTRONICS AT:** 248-250 TOTTENHAM COURT ROAD, LONDON, W1P 9AD, UK

#### PHILIPS

D2345 • Portable Radio • LW/ MW/FM/2 x SW + Fine Tuning Control • Mains/ .£24.95 battery supply

#### D1875

 Compact 12-band Portable Rodio = LW/MW/FM/9 shortwave . Large tuning control . Tuning LED indicator Telescopic and ferroceptor aerial
 DC supply connection • Earphone connection • Wrist strap

£49.95 Attractive pouch .....

## DAT

digital audio tape

	-		
Sonv TCD	3		£425
Casio DA	7		£425 £575
<b>Casio DA</b>	100		£389
• All electrical (	diaital world	стит	

TUPITEKU	AIR-POWER AT YOUR FINGERTIPS
VT-125 II	£169.95
MVT-7000	£289.95

#### PANASONIC

RF-B10 World band receiver - pocket size ......£59.95 RF-B65 S/pro multi band digital radio - memories preset ...£169.95 RF-B45 Digital m/band radio .....£129.95

071-637 0353/0590

ICOM SCANNERS/TRANCEIVERS IC-R1 15-1300 MHz 100 memories ... Only £359.95 IC-2SET .....£289 ICR-7000 .....£899 **FULL RANGE STOCKED** 

receptio switching display VIIDITEDII

**GOVT. AND LOCAL AUTHORITY** ORDERS ARE WELCOME. TAX-FREE EXPORT! MAIL ORDER IMMEDIATE DESPATCH

## TELEVISION

## Some Television Books Available To Further Your Reading

#### WORLD RADIO TV HANDBOOK 1992

Country-by-country listings of I.w.,m.w.& s.w. broadcast and TV stations. Receiver test reports. English language broadcasts. The s.w.l.'s "bible". *576 pages.* **£18.95** 

#### A TV-DXERS HANDBOOK (BP176) R. Bunney

Information on transmission standards, propagation, receivers including multi-standard, colour, satellites, antennas, photography, station identification, interference etc. Revised and updated 1986.

87 pages. **£5.95** 

## GUIDE TO WORLD-WIDE TELEVISION TEST CARDS

#### Edition 3. Keith Hamer & Garry Smith

Completely revised and expanded, this is a very handy and useful reference book for the DXTV enthusiast. Over 200 photographs of Test Cards, logos, etc., world wide. 60pages. £4.95

#### THE ATV COMPENDIUM Mike Wooding G6IQM

This book is for those interested in amateur television, particularly the home construction aspect. There is not a 70cm section as the author felt this is covered in other books. Other fields, such as 3cm TV, are covered in depth. A must for the practical ATV enthusiast. 104 pages. £3.00


#### AN INTRODUCTION TO SATELLITE TELEVISION (BP195) F. A. Wilson

Answers all kinds of questions about satellite television. For the beginner thinking about hiring or purchasing a satellite TV system there are details to help you along. For the engineer there are technical details including calculations, formulae and tables.

104 pages. £5.95

#### THE SATELLITE EXPERIMENTER'S HANDBOOK 2nd Edition

Martin Davidoff K2UBC The book is divided into four main sections - History, Getting Started, Techincal Topics and Appendices. It provides information on spacecraft built by, and for, radio amateurs. In addition, it discusses weather, TVbroadcast and other satellites of interest to amateurs.313 pages £14.50



Comprehensive (uservise) and the second of t

#### SATELLITE TELEVISION A layman's guide Peter Pearson

Pictures from space, that's what satellite television is all about. Orbiting satellites 35 000km high receiver TV signals from stations on the earth and retransmit them back again. This book explains all you need to know to set up your own satellite TV terminal at home, dish and accessories, cable and tuner. *73pages.* £1.00

#### SATELLITE TELEVISION INSTALLATION GUIDE

#### **2nd Edition. John Breeds**

A practical guide to satellite television. Detailed guidlines on installing and aligning dishes based on practical experience. *56pages.* £11.95

## THE SATELLITE BOOK (A complete guide to satellite TV theory and practice) John Breeds

This book deals almost exclusively with television broadcast satellites and is a comprehensive collection of chapters on topics, each written by a expert in that field. It appears to be aimed at the professional satellite system installer, for whom it is invaluable, but it will be appreciated by a much wider audience - anyone interested in satellite technology. *280pages.* **£27.00** 

## All available from the SWM Book Service on page 74 & 75

#### **GAREX ELECTRONICS** GAREX VHF PREAMPLIFIERS £14.56 GAREX HPA-2 HIGH PERFORMANCE 144-146MHz PREAMPLIFIER RF switched (35 watt max. power), 3 band pass stages for improved selectivity 16dB gain, fitted in die-cast box with BNC sockets..... £49.95 **GAREX OC/DC INVERTERS** GARLEA UC/JUC INVERTIERS A popular line for many years. Economy package: chassis section cut from commercial R/T gear, rewired & tidled up to make free-standing unit, no expensive cabinet just basic value for money. 12V DC input. 250V 150mA DC output. £11.50 12V DC input 400V 200mA DC output. £12.50 (24V versions to order) £12.50 £12.50 **4 METRE RX CONVERTER** High quality PMR front end by famous manufacturer, modified to make a 4m converter: 10-11MHz output. Full data. Requires xtal. approx 15MHz ..... £17.32 4 METRE 0.5 WATT FM TX Tx low power driver unit matching above Rx, with modulator, ready aligned, with data: Or + xtal for 70.45MHz. £20.35. Suitable PTT fist microphone £16.30 12V operation, handles 50 watts up to 200MHz £1.99 5+: £1.53 each WESTMINSTER FM BANDWIDTH CONVERSION KITS 50MHz 10 WATT FM PA Solid state assembly, 0.25 walt drive, 10.15 walts output. Also available: matching driver and modulator assemblies for complete 50MHz Tx. REVCO 50MHz mobile antennas available. .£16.95 SPECIAL OFTER CAREX VHF FM MONITOR RECEIVERS Single channel NBFM monitor receiver, any spot frequency from 27-200MHz in neat cabinet 180x140x50mm. Built-in speaker. Requires 12V DC supply. Includes crystal for your choice of frequency (allow 4 weeks delivery). Ideal for Packet, RAYNET and other Emergency frequencies. Special price £59,95. Many options available, including multi-channel, ask for details. £59.95 GAREX ELECTRONICS STATION YARD, SOUTH BRENT, SOUTH DEVON TQ10 9AL Phone: (0364) 72770 Fax: (0364) 72007 VISA



Why not pay us a visit and watch the aeroplanes at the same time. We have two shops, one on the first floor by Mag-Lev (have a free ride to BR station and back) and one in the airport's viewing gallery (viewing gallery open everyday – admission 30p).

Airband radios from  $\pm 9.95$  and scanners from  $\pm 149$  plus a variable selection of good secondhand and part exchange models.

We stock radios by Fairmate, Jupiter, Icom, Steepletone, Texet etc., models and prices to suit you.

Come and see the finest range of books on aircraft and associated subjects there is; by publishers such as Ian Allan, Airlife, Putnam, PSL, Haynes, MCP and many more. Air maps, frequency charts, books on ATC, even books on how to fly a Cessna or a Jumbo Jet, we stock 'em all. Books for the student pilot and PPL, checklists, flight cases, current topo charts always in stock, nav-flight computers and much more. We also stock aviation postcards, posters and badges (callers only). Can't visit? Then send £1 for our mail order catalogue or telephone us on:

#### 021 782 2112 or Fax: 021 782 6423

We accept all major credit cards and cheques with bankers card number (up to £500 for personal callers with I.D.)

ALSO: Why not take advantage of our **SPECIAL OFFER:** Our most popular multi-band radio with a 'rubber duck' aerial – Airband – FM – PSB, batteries included, 12 months guarantee – **£24.95** POST FREE!

# TWO GREAT OFFERS FROM IELEVISION

## the magazine that gets inside televisions, satellites and videos

Television magazine gives you servicing solutions, TV fault finding, new products, VCR clinic, Satellite TV, equipment reviews, Readers' letters, CD Players casebook, components, news & comment and much, much more !

In fact TELEVISION is everything anybody interested in television related electronics could possibly want !

We at TELEVISION believe that many of the readers of Short Wave Magazine would also enjoy reading our magazine therefore to encourage you to do so we have two exclusive readership options for you !

#### The "if you believe me option"

CREDIT CALL — a full years subscription for \$18.60 that's \$5 off the normal price a saving of over 20%

Simply call our special HOTLINE number on

## 0789 200255

quoting the reference SWM

2 The "I'm not convinced option"

We will give you one FREE trial issue of TELEVISION plus the opportunity to subscribe for just 20 for a further 12 issues — that's over 15% less than the normal price.

Simply call Kathy on 081-652 3139 or write to her at Television, FREEPOST, Reed Business Publishing, Room H320, Quadrant House, The Quadrant, Sutton, Surrey SM2 5BR

To subscribe after your trial issue...DO NOTHING, we will send an invoice with the first issue of your new subscription

To cancel simply contact us in the same way as before telling us that you do not want to subscribe to TELEVISION any more



## TELEVISION The Nordmende Galaxy 25 Multi-band Colour Television Receiver

Normende is a name wellknown in Europe for quality and this specific example maintains this tradition. The Galaxy features a 10in screen in an attractive housing (either black or white) and other than the front panel on/off pushbutton is completely devoid of main user controls, functions via the remote control handset, used in conjunction with pre-set buttons behind a concealed flap are set into memory and thereafter the receiver operates completely as a stand-apart remote system.

Indicative of the quality, the chassis weighs in at 10kg - a good solid TV! For the traveller, the marine user for example, it operates on d.c. from 10-30V, or 220-230V a.c. Power connection is via a twin access sockets are a standard Bulgin 0.25in audio jack for headphones and a further socket for an external speaker. Adjacent is the SKART/Peritel baseband video/audio in-out socket (21-pin), video/audio control at baseband is via another button on the remote handset.

The cabinet, in either matt plastic black or white, features a sturdy concealed carrying handle. The receiver kit includes a smoke tinted filter screen that clips over the picture tube face. Essential dimensions are 255 (h) x 265 (w) x 330mm (d) and weight at 10kg.

The illustration shows a series of front panel push buttons which operate in parallel with the remote handset, normal operation is via the handset, the adjacent large 2-digit l.e.d. readout indicates standard (initially) and then the programme channel/memory. Up to 39 channels can be stored and the receiver will include changes in colour/sound standards within this storage profile. Options in fact are available for PAL or SECAM colour standards via pushbutton selction and sound spacings at 5.5, 6 or 6.5MHz

The Galaxy 25 colour TV by Nordmende offers much scope to TVDXers and the foreign traveller/ yachtsman with its very full complement of dual-standard colour (PAL/SECAM), operation over several transmission standards and a very wide-band coverage v.h.f/u.h.f. tuner. Here is a receiver that will work anywhere in Western Europe, the Mediterranean and Middle East and Roger Bunney has tested it for us.



(the latter for system L French only - not OIRT East European 'R' channels) - thus the Galaxy 25 will resolve full sound and colour vision on Systems B/G/ I/L and pictures on the OIRT channels (no sound). Its versatility indicates almost a world-wide use for much of Africa, the Middle East, India, the Far East and Australasia. Frequency coverage is, perhaps, one of the Galaxy's main assets. Featuring a cable standard tuner it will tune from 45MHz through ALL Band I, II and III upwards to 300MHz. This means, to the DXer, that all Sporadic-E channels are included (the difficult channels such as R3, 4, 5, Italian Ch. IC and - if you're in Australia - the channels below Band III). Coverage at u.h.f. is the standard 450-860MHz Channels 20 - 69. As mentioned before, the two large l.e.d. red digit readout will indicate the oerator what and where he is going in both setting up (memory) and tuning. Handset control remains in all modes the latter powered by two AAA cells.

Two antennas come with the receiver package, an integral 7-section 'whip' extending from a closed 165 to 838mm extended, and a clipon or stand-apart u.h.f. bow tie. Both feed into a Belling Lee antenna input socket. For sensible DXing one would expect to use an external wideband Band I antenna, etc. The weak signal performance is truly excellent with no problems of overload adjacent to high powered, local TV channels, thanks to the m.o.s.f.e.t. tuner design.

If you're used to scanner programming, then you'll enjoy the programming of the TV channels, if like me, weaned on the joys ofd EF80s, turret tuners and 405 lines then setting-up needs thought. Reading the instruction slowly and carefully a couple of times, a little experiment and memory setting becomes easy. Once set, DXing really does become armchair copy! I find it best to set the receiver up on Band I/II Sporadic-E channels e.g. Ch. E2, R1, IA, E3, R2, etc., in ascending frequency order - this is the beauty of direct channel access.

The Galaxy 25 is a very well-made, quality TV receiver capable of Continental reception in either a DXing or travelling capacity, easy to use and giving an excellent picture on both colour standard. At £329 including VAT, it's an expensive receiver, but the price reflects the quality and versatility. The review set was supplied by

Aerial Techniques, 11 Kent Road, Parkstone, Poole, Dorset BH12 2EH. Tel: (0202) 738232.

#### Footnote

Just when you think that you've found the ideal set the manufacturers decide to cease production! However, Dave Martin at Aerial Techniques has found a replacement for the Galaxy 25 in the shape of the Swiss made Stag CTV 9400 Multi-standard. This is an almost identical set offering the same features as the Galaxy 25 at, would you believe it, exactly the same price -£329!



## Waters & Stanton Electronics UK's largest stockist of specialist receivers



1MHz - 2.4GHz

With 25 Watts

Simply switch

... WOW!

connect an

aerial to read

on and

Can read a 2W signal

frequency at over 100ft!

#### **MVT-5000** £199 scanner 25-550MHz & 800-1300MHz AM/FM The MVT-5000 is a superb

budget priced scanner with amazing sensitivity added to which it is very simple to use. The only gap in its range is the TV broadcast band and if you can live with 100 memories it offers incredible value! Hundreds are in use, many by professional users and like all Yupiteru equipment it has proved to have unsurpassed reliability. Available from stock with our 12 month parts and labour warranty.

100000

£149.95

£289

frequencies from local

transmitters. This is like no other unit you have ever seen. It's absolute magic!

HIGHLY ACCURATE COUNTER

BNC AERIAL SOCKET • INTERNAL

NI-CADS • AC CHARGER • VARIABLE

**GATE TIME • HOLD FUNCTION** 

AMAZINGLY SENSITIVE!

The Yupiteru MVT-7000 is the very latest scanning receiver to leave the factory, being a complete

update of the MVT-5000. Its sensitivity is un-

surpassed and its logical controls and beautiful

design make it one of the smartest and slimmest scanners around. Our professional customers love it and you will too when you try it. Fully featured it has

200 memories, extensive scanning features, is fully programmable and even has an adjustable contrast

control on the LCD. To try it is to buy it, so be

**YUPITERU MVT-7000** 

1MHz-1300MHz FM/AM/WBFM

Includes ni-cad pack and charger

"It's Fantastic!"

Optoelectronics

2300

#### **SONY SW-7600** £149 200kHz-30MHz + FM BROADCAST

SSB/CW/AM Includes free AC supply aerial and case!

The classic portable for those on the move who want to keep in touch

with the world broadcasts. In addition it gives good reception of SSB and is a travellers joy! All our stocks are genuine UK Sonv.



SONY ICF-2001D 150kHz-30MHz + FM + airband USB/LSB/CW/AM (sync)

If you want a truly portable communications receiver that performs as well as base station models yet fits

estic scene. look no further. At £399 it would be good value. At £289 it's an absolute



Includes free universal AC adaptor

into the dombargain.



#### YUPITERU VT-225 Military & Civil Airband Monitor

The VT-225 is the new exciting monitor from Yupiteru. It covers the full VHF and UHF airbands with a sensitivity that leaves its competitors standing! This dedicated receiver is surely going to become the reference from which all others will be judged. Our stocks are direct from the factory with English handbooks and of course an officially backed factory warranty. Phone or write today for the full information on the new "industry standard" receiver.



162

AR-1500 2MHz-1300MHz FM/AM/SSB/CW £299

Yes it's true, a hand held scanner that gives you SSB and CW reception. We are hoping to have supplies available by March of this self contained all mode receiver. New from AOR, this promises to be the most comprehensive scanner yet. If you want full details, phone or write for the full specification. And remember as the UK's largest stockest of receivers, we can offer you the kind of back-up service that such an advanced product needs.

Retail and Mail Order: 22 Main Road, Hockley, Essex SS5 4QS. Tel: (0702) 206835/204965 Fax: (0702) 205843 Retail Only: 12 North Street, Hornchurch, Essex. Tel: (04024) 44765 VISA & ACCESS MAIL ORDER. 24 Hour Answerphone. Open 6 Days a Week 9am-5.30pm Rail: Liverpool St./Hockley or District Line/Hornchurch

#### we can recommend for those on a budget. Make no mistake, this receiver really does perform. Give us a call for more information.

£329

Ν€Ш

The HF-150

receiver is a

performance

receiver that

£349

short wave

high

Lowe HF-150

30kHz-30MHz

12vDC/230V AC

USB/LSB/CW/AM (sync)

#### SONY ICF SW77 150kHz-30MHz + stereo FM AM/SSB/CW

£229

The SW-77 is the latest short wave portable from Sony. It integrates computer technology to provide a programmable data base of station names in its memory



warned

# ALINCO's "Professional Grade" St **DJ-X1. 500kHz-1.3GH**

## "A Scanner of Unrivalled Performance

#### **Specification:**

AM/Narrow FM/Wide FM Modes: 5, 9, 10, 12.5, 20, 25, 30, 50, 100kHz Steps: Antenna: **50Ω BNC** Supply: 24mA (Battery save.) Dimensions: 110 x 53 x 37mm Weight: 370g Configuration: Sensitivity: AM -2dB (10dB S/N)

Memories:

6-15V DC (Internal 9V AA) AM/FM Triple conversion NBFM -8dB (12dB SINAD) 100 in banks.

Up until now most handheld scanners have been large and cumbersome with low grade plastic cases using technology that has been around for several years. The arrival of the ALINCO DJ-X1 has changed all that. This brand new receiver is ruggedly built, compact, and above all, ultra sensitive. ALINCO are the first major manufacturer of communications equipment to produce a new generation of scanning receiver. All of a sudden its competitors seem drab, old fashioned and lacking in sparkle and performance.

The new exciting DJ-X1 should be available now at your local dealer. Try it out for yourself, experience the superior design and performance. Compare it with "yesterday's" models and find out just how far advanced the new ALINCO scanner is! But just to whet your appetite, here's a few of its features:

 $\star$  3 scanning speeds  $\star$  3 scanning modes  $\star$  100 memories in 3 banks  $\star$  Auto memory loading  $\star$  Priority channel  $\star$  Dual rate battery saver  $\star$  Large battery pack  $\star$  Rotary frequency control  $\star$  Illuminated key pad  $\star$  Auto illumination mode \* Dual antennas \* 5 programmable bands \* Widest range of frequency steps  $\star$  Super front end sensitivity  $\star$  Memory lockout  $\star$ Mode scanning  $\star$  Auto power off  $\star$  Wide range of battery packs  $\star$  Wide range of accessories \* Intelligent mode programme \* Rapid tuning rates of IMHz/10MHz.

\*Each unit now comes with the UK Gold Seal Warranty. Look for the sign on the box!

#### ALINCO STOCKISTS:

AVON: G4TJB (0934) 512757 : Uppington Tele-Radio Ltd (0272) 557732 : Amdat (0272) 699352 BUCKINGHAMSHIRE: Photo Acoustics Ltd (0908) 610625 CAMBRIDGESHIRE: Link Electronics (0733)

AVON: 04 1JB (0954) 312157 - 109hligton Ldt (0212) 5132 - 1 Andar (0212) 059333 346770 CHESHIRE: Photo Acoustics Ldt (0908) 610625 CAMBRIDGESHIRE: Link Electronics (0733) 346770 CHESHIRE: CB37 Communications (0270) 588440 : Flightdeck Ltd 061-499 9350 CORNWALL: RV Heming Ltd (0637) 872191 : Marine Instruments (0326) 312414 COUNTY DURHAM: Border Communications 011 4109 6969 DORSET: Poole Logic (0220) 683093 EIRE: Intronics 010-35321 631007: Long Comms 010 3537337152 ESSEX: Waters & Stanton (0702) 206835 : Selectronics (0268) 691481 HAMPSHIRE: Famborough Communications (0252) 518009 : Siskin Electronics (0230) 20155 : Nevada Communications (0705) 662145 HERTS: Potters Bar Radio 0707 49456 ISLE OF MAN: Audio & Domestic Spares (0624) 815889 LANCASHIRE: Holdings Amateur Electronics (0254) 59595 : Stewarts Radio (0253) 21163 LONDON (CENTRAL): Pali-Fones 071-436 0022 : Lee Electronics 071-723 5521 : Ask Electronics 071-637 0590 : Ramsons 071-724 2373 LONDON (EAST): Dressler Communications 081-558 0854 : Waters & Stanton (04024) 44765 LONDON (NORTH): Radio Shack 071-624 7174 LONDON (WEST): Martin Lynch 081-566 1120 MERSEYSIDE: Amateur Radio Comms (0922) 29881 NORFOLK: Eastern Communications (0692) 650077 : DP Hobbs Ltd (0603) 615786 NORTH HUMBERSIDE: Heatherlite Communications (0964) 5590212 NORTHERN IRELAND (LONDONDERRY): Omnicomm (0504) 48295 NORTHERN IRELAND: Tyrone Electronics (0662) 242043 NOTTINGHAMSHIRE: RAS Nottingham (0602) 280267 SCOTLAND: Jace Electronics (0244) 549563 : Electronatt (0792) 37287 SUSSEX: BREDHURST ELECTRONICS (0444) 400786 TYNE & WEAR: Alyntronics 091-2761002 WALES: TMP Electronics (0384) 390063 WEST YORKSHIRE: Fish Communications (0484) 420774 WORCESTERSHIRE: Johnson Sound Services (0905) 25740 : SRP Trading (0562) 730672 YORKSHIRE: Air Supply (0532) 50981.

**UK Distributors:** 

Waters & Stanton Electronics 22 Main Road, Hockley, Essex Tel: (0702) 206835 Tel: (0702) 206835




ALINCO

WIDE BAND RECEIVER

EWLOW





Ron Ham's 'Propagation' column is deservedly popular with readers, offering useful hints which Ron has gleaned from a lifetime of the study of the weather and how it affects radio propagation. While we probably cannot aspire to equipment such as Ron's recording chart barometer, modern electronics makes a weather station easy to install.

I have long admired R&D Electronics range of electronic weather stations and have been trying to get one for review since they first appeared at rallies. They prove to be so popular, however, that it is only recently that they have been able to provide one. The model that I have recently installed is their WM-BDST which offers wind speed - in m.p.h., knots and Beaufort and direction, external temperature - Celsius or 'Fahrenheit at the push of a button - and barometric pressure in inches and millibars. The unit also stores in its memory the maximum and minimum temperature and the maximum wind speed is also recorded.

#### **Pleasantly Styled**

The Indicating Unit is well designed with the rectangular dial unit housed in a pleasantly styled mahogany case you can have either light or dark , which should satisfy the domestic authorities if you want to install it on the lounge wall! The unit has two keyholes in the backplate to locate it on two screws in the wall and the six-way cable from the Measuring Head can either be buried in the plaster to make a nice clean installation or passed into the unit through a couple of small holes which you need to drill in the side of the box. Power is supplied from a small mains adapter with the cable fitted in the same manner as the sixway cable. I must admit that I have not yet decided on the unit's final position and at present it is sitting on the top of an ex-GPO regulator that

was restored by Ron Ham. This needs a mains unit to keep the battery topped up and it would be convenient to take power from a specially made dual supply fitted inside the regulator.

#### Measuring Head

The measuring head needs to be mounted, according to the instruction leaflet, 'on an aerial mast of 25 - 50mm diameter as high and as far away as possible from chimneys, roof peaks, buildings, trees and transmitter aerials which may cause local wind turbulence." This appeared to leave nowhere at as far as my house is concerned. The cable attached to the sensing head is long - very long - so this was not going to place restrictions on just where it was to be positioned. In the end I bought a wall bracket and 25mm diameter aluminium pole with a suitable bend to clear the barge boards. The ladder was manoeuvred from its hiding place and two suitable holes drilled in the end wall as near to the apex as I could reach. The bracket was screwed to the wall and the measuring head mounted on the pole. The head 'must be secured to point to the NORTH' directed the instructions, so I arranged the arm carrying the weather vane and speed sensor on what would be the northern side of the pole, climbed the


## R&D Electronics Electronic Weather Monitor

Radio propagation is inextricably tied up with the weather, so even a simple study of meteorology could make chasing that DX easier. Dick Ganderton has installed an electronic weather monitoring station and reports on what he has found.

ladder and tried to clamp the pole to the bracket. Unfortunately the pole proved to be about 25mm too short and the cups of the speed sensor fouled the ridge of the house. Down the ladder for a rethink and put the lot back in its box until I could get either a longer pole or an extension. Remembering that the instructions mentioned avoiding roof peaks I decided to extend the pole by about a metre and bought a suitable extension piece to plug into the original pole. Up the ladder again with the extended pole and measuring head assembly this time success. The cable from the head was taped to the pole and clipped to the wall using suitable plastics cable clips.

#### **Holes**

But how to get the cable into the house? The unit lounge is the favoured room for the indicating unit and the regulator is right alongside the patio doors so I decided to drill a hole for the cable through the patio door frame. The patio doors are upvc and the frame is about twice as thick as a drill bit is long! Attempts to drill from measured positions inside and out met with failure to meet - the construction of the frame is very complex and no way did the two holes want to even get close to meeting. To think that tunnellers can dig from both



The Indicating Unit with the back removed. The battery is in the bottom left.

ends of a tunnel tens of kilometres long and meet in the middle with an error of only a few millimetres and I couldn't get two drill holes to meet over a distance of a few millimetres! The answer lay in a session in the workshop to make up an extended drill to enable me to drill the hole in one go from the outside.

#### **Connecting Up**

The cable was fed through the patio door frame and into the lounge. Now, I thought, I'm home and dry - just connect up the cable, plug in the mains adapter and start to record the weather. Not quite! The noise and activity surrounding the drilling of the hole through the patio door frame had alerted Brown Owl to the fact I was knocking holes in the house to do something related to radio and I had not yet done anything about the half-adozen photographs that she claimed I had promised to hang on the dining room wall for her! After struggling to hammer some picture hooks into walls that seem to be made from solid rock I was finally able to connect the cables to the Indicating Unit. The instructions are quite explicit regarding connecting the 6-core cable - except that the WM-BDST unit only has four marked terminals, plus the two for the 12V d.c. supply. There were another pair of unmarked terminals so I utilised these to take care of the two wires left over. Next came the power supply. As I needed to temporarily extend the wires from the adapter I looked for the marking on the cable to indicate polarity. Oh dear! The adapter was marked 12V a.c. on the top and 9V 300mA ~ on the bottom. Out came the trusty bench power supply - made some twenty years ago to a Practical Wireless design of course and 12V d.c. applied to the unit. Success! I had even got the weather vane pointing in the correct direction.

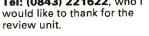
### Battery

I telephoned R&D Electronics to get clarification on the mains adapter and the spare pair of wires. The unit will run happily on 12V a.c. and as the current drawn is so small the mains adapter actually produces 12V. As for the spare pair of wires, these don't matter and can simply be cut off or just tucked out of the way. I also discovered that there is a battery lurking around inside the unit. The instructions make no mention of this so I asked how long it should last before replacement is needed. Apparently it provides back-up for the temperature module and as this only draws microamps and the battery is only needed when the mains supply is off the life of the battery should be years. However, it will need replacing during the lifetime of the unit and I think that it should be mentioned in the instructions.

The unit is well made, looks good and should be a useful addition to any shack. The only problems that I had were as a result of the rather inadequate instruction leaflet. I think that this could be greatly

improved upon, particularly in the installation department. R&D Electronics offer a one year guarantee from the date of purchase. The WM-BDST **Electronic Weather Monitor** costs £229 inc VAT plus £10 carriage from **R&D** Electronics, Unit 19.

St. John Workshops, Margate, Kent CT9 1TE. Tel: (0843) 221622, who l





ook **Review** 

### **SECRET SIGNALS** -THE EURONUMBERS MYSTERY

by Simon Mason published by Tiare **Publications**, PO Box 493, Lake Geneva, WI 53147, USA. Tel: 010 414 248 4845. Price \$9.95 plus \$3 postage. Visa/Mastercard welcome. ISBN 0-936653-28-0 The ending of the Cold War hasn't brought a corresponding end to those mystery stations sending out coded numbers night and day, all over the short wave radio bands! Here's a fascinating look at the numbers stations of Europe from a man who has studied them for years, monitoring thousands of transmissions in the process. Learn about 'Bulgarian Betty', 'Papa November', 'The Lincolnshire Poacher', 'Swedish Rhapsody', 'The Russian Man' and many more. The book includes numerous traffic excerpts, identifiers, schedules and clues turned up by hearing mistakes in transmissions. Includes a full, by-frequency log with over 300 entries,

complete with notes on

formats and schedules.

### THE SATELLITE BOOK A Complete Guide to Satellite TV Theory and **Practice 2nd Edition John Breeds**

### published by Swift Television Publications Available from SWM Book Service 282 pages, A4, £26.95 plus £1 P&P ISBN 1 872567 02 9

This is the 2nd edition of the John Breeds work that rapidly sold out in its first edition perhaps a year or so ago. Unlike the few UK produced books on the general theory and practice of satellite TV, John's book differs in that it's a compilation of 29 chapters each written by a specialist - each orientated to the West European market and aimed for the professional system installer or very keen enthusiast. John's background is in the professional satellite world previously employed at Salora (UK) and now runs his own publication house specially aimed at the satellite/TV market.

The book is written entirely on the practical side and covers all necessary information on how satellites are launched, slotted into orbit, transmission standards (including MAC and encryption), how to use an installation ladder. methods of dish support and mounting, cables, a detailed description of each part of the receiving chain from the dish, feed assembly through to the receiver and how to calculate noise and path loss. Even the flat plate antenna, Polyrod lens and the design of a small distribution system is discussed. Footprint maps, elevation and pointing instructions are given for the dish installation and tracking (when used with an actuator arm) complete with elevation detail for towns across the UK and Western Europe. There are many photographs, maps, drawings and illustrations.

#### EASY SHORTWAVE ANTENNAS by Frank P. Hughes VE3DQB published by Tiare Publications, PO Box 493, Lake Geneva, WI 53147, USA. Tel: 010 414 248 4845.

### \$9.95 plus \$3 postage overseas - Vias & Mastercard welcome

Short wave listeners who aren't satisfied with the 'skywire' they're now using and those who like to experiment with antennas will find a wealth of possibilities in this book.

Hughes discusses more than 50 antennas and variations for short wave listening use including longwires, balanced and unbalanced, slopers, verticals, grounded, beams, 8JKs, squares, cubical quads, apartment antennas, magnetic loops and indoor antennas.

The book also contains a wealth of practical information on antenna patterns, interference, the nuts and bolts of putting up an antenna, the ionosphere, etc. Incudes diagrams on each antenna showing layout or construction points.







- WIND SPEED
- **GUST ALARM**
- **GUST SPEED** ► RAINFALL Þ
- SUNSHINE
- **OUTSIDE TEMPERATURE** ►
- Please note new address: R&D ELECTRONICS
- MAHOGANY CABINET VISA MAINS & 12-24V DC COMPUTER OPTIONS AVAILABLE

Send for colour brochure Prices from only £179 inc. VAT

12 Percy Avenue, Kingsgate, Broadstairs, Kent CT10 3LB, England • Tel. (0843) 866662 Fax (0843) 866663

**RELATIVE HUMIDITY** 

**BAROMETRIC PRESSURE** 



Short Wave Magazine, June 1992

# SWM SUBSCRIBERS' CLUB

If you have a subscription then you will know all about the *Short Wave Magazine* Subscribers' Club. If you don't then read on. Membership is free and automatic for all subscribers to this magazine and is our way of saying thank you to all those who have had faith to pay for it 'up front'. Each month there are Special Offers and occasional competitions with some really useful prizes to be won.

This month we are offering SWM Subscribers' Club Members the chance to buy a Sangean ATS 803A world band receiver.

### **SPECIFICATIONS**



Frequency coverage:

Filters:

Modes:

Memories: Clock :

Power: Dimensions: Weight: 150kHz - 29.999MHz (a.m.) 87.5 - 108MHz (f.m.) Wide 6kHz Narrow 2.7kHz s.s.b.; u.s.b.; l.s.b.; c.w.; a.m.; f.m. 14 Digital with alarm and sleep function. Battery or mains adapter 292 x 160 x 60mm 1.7kg

The Sangean ATS 803A world band radio is deservedly popular, offering respectable performance at a reasonable price. We are offering it to Subscribers' Club members at a very favourable price.

As a member of the SWM Subscribers' Club, you can buy your Sangean ATS 803A for £94.95 inc. P&P, You would expect to pay around £115 for this radio.

This offer closes on 30 June 1992

Sorry, but this offer is not available to overseas subscribers

Be sure of your copy every month and qualify for the Subscribers' Club as well. Special offers and discounts normally available to all members. Please indicate the type of subscription required: SHORT WAVE MAGAZINE 1 YEAR □ £21.00 (UK) □ £23.00 (Europe) □ £25.00 (Rest of World)

 PRACTICAL WIRELESS 1YEAR

 □ £21.00 (UK)

 □ £23.00 (Europe)

 □ £25.00 (Rest of World)

SPECIAL JOINT SUBSCRIPTION 1 YEAR ONLY £36.00 (UK) £39.00 (Europe) £41.00 (Rest of World)

Prices current at May 1992 Subscription to commence with issue dated.....

Name....

Address....

□ Please send me a Sangean ATS 803A at the special *SWM* Subscribers' Club price of £94.95 inc. P&P.

To: PW Publishing Ltd., FREEPOST, Subscriptions Dept., Enefco House, The Quay, Poole, Dorset BH15 1PP

\_\_\_\_

□ I enclose cheque/PO (Payable to PW Publishing Ltd) £......

Charge 1	 -						
Card No.							

Valid from ...... to ......

If you do not want to deface your SWM a photocopy of this coupon will be accepted.

**Credit Card Orders** 

can be taken on

(0202) 665524.

## Review

# **PCGOES/WEFAX 3.3** Weather Satellite Software

This latest version of PCGOES is designed to decode both satellite a.p.t. telemetry and FAX signals (the latter can be in true colour) when connected to suitable receivers. The package includes hardware to connect the audio signal from either receiver to the computer, and comes in a small interface 'dongle', together with an excellent book written by John E Hoot of Software Systems Consulting (USA), which describes the software and its installation. Also included is a sample cassette tape of FAX data with commentary, and either 3.5 or 5.25 inch disk containing the software. The hardware is a 25-way 'D' type female connector which plugs into the serial port of your PC - so you need to check that yours is connected. Some decoding systems require the computer casing to be removed and a board to be fitted into an expansion slot. Although that is not difficult to do, it is nice to be able to quickly connect this hardware to an external port.

### Minimum Hardware

The program requires 640Kb RAM in which to run, but it can also use up to 1Mb of EMS memory (expanded memory which can be added to a PC's RAM), and all of the usual monitor displays are catered for (CGA, Hercules to SVGA). For this review I used an 80286 SOTA (IBM clone) computer with a 40Mb hard drive and Tystar SVGA monitor running DOS 4.01, but the program will run on DOS 2.1 or above. With a VGA monitor but no EMS you will obtain an image resolution of 640x800 pixels with 16 grey levels. Using the extra memory (and an SVGA monitor) you can increase resolution to 1280 x 800 with 64 greys. Several printers are supported including Epson 9and 24-pin, and colour, to provide hard copy. In fact one can print colour images of 350x460mm with suitable printers. PCGOES will run on floppy disk but it is much easier to use when installed on a hard drive. The installation program does this automatically and the procedure is well documented in the book.

### **Program Contents**

PCGOES/WEFAX is menu driven and includes image

Short Wave Magazine, June 1992

Our 'Info in Orbit' columnist, Lawrence Harris has been looking at the latest version of PCGOES/ WEEFAX 3.3 weather satellite software written for IBM compatible computers.

collection (called data capture), image enhancement facilities, a satellite predictions and world map section, printing, animation and comprehensive FAX software. After installing the software on a suitable disk, running the program produces the Main Menu from where all options are selected. This Menu is divided into four sections: Capture options - used to capture images; an automatic scheduler is included. Display options - used to configure the display, and also to view, zoom and print; an orbital calculator for predicting satellite passes is included. File options - used to select or save an image, and to mark files. Control options - used to configure the hardware before using the program for day-today running.

### Configuring the Program

Before jumping into the nice bits like image capture and display, you must configure your system using the Hardware configuration option. This tells the program what graphics card, monitor and serial port you are using. The name of your port is important - mine is COM2. If you don't do this, the program may not work. If you are not sure, check your computer manual, or you can try using the alternatives suggested.

### Sample Pictures

Now for the fun! To have a look at the capabilities of the system some sample pictures have been included - there were three on my disk. Using the File management option (you need only press 'f') you jump to another menu from where you can pick a picture to load. The screen instructions are adequate and the date and file size are also shown. On-screen instructions help you to perform some operations but the manual must be studied carefully to

get the best results. When viewing an image, several keys are programmed to provide instant facilities. For example f2 (function key 2) produces hard copy on your printer, so have it switched on and loaded with paper before pressing f2. Contrast adjustment can be changed with f8 and ALT+f8; f3 flips the image over, and other active keys are described in the manual. Some keys are mainly for use with FAX pictures.

### **Back to Configuring**

After sampling the facilities available for image enhancement the book returns to program configuration, in which you provide more details about your display and printer. Finally, to check that your answers are correct, there is a test tape which includes recorded FAX signals. The software has a 'tuning oscilloscope' facility to allow the optimum adjustment of the input signal. This is used for both h.f. and satellites and really does allow you to see what is going on. If nothing appears here, then you have probably given the wrong number to the serial port. The manual explains how to proceed when problems occur. You will need to spend some time setting up your system carefully in order to get the best possible quality images - it will be time well spent.

### Antennas

After explaining about the various types of polar and geostationary weather satellites (there is no mention of the OKEAN series of Russian satellites) details are given for the construction of suitable antennae. Surprisingly no mention is made of antenna phasing (the connecting together of the upper dipoles to the lower reflectors) - a wrong connection and you may not hear a signal, or at best it may be poor. The section on preamplifiers may be applicable to the USA but I would recommend caution before fitting one in Britain. Pre-amps may amplify the near-band paging frequencies which can swamp the relatively small satellite signal.

### **Capturing the Image**

As mentioned, the system caters for both satellite a.p.t. and FAX and there are separate cables for each signal a black lead for FAX and grey for a.p.t. I used my roof mounted crossed-dipole, feeding a Dartcom receiver for the polar orbiters, and a dish with a Microwave Modules down-converter feeding an old **Timestep Weather Systems** 137.50MHz receiver for the geostationary satellites. From the Main Menu you select the required Mode ie which satellite, or HF FAX utility broadcast you are receiving, and the line rate and other parameters are then automatically set for you. Version 3.3 has two new modes, HF Press and Satellite Press. The tuning scope can automatically analyse the incoming signal for its black to white dynamic range and ideally you would use this on each occasion. In practice, repeated use is not necessary.

### North or Southbound?

One important facility absent is the option to select the direction of the satellite's pass - or scan - whether northbound or southbound. I did not like seeing all scans start from the top. Watching a mid-day NOAA 11 pass move from the top of the screen to the bottom gave me a feeling of disbelief that such an elementary facility was not included. I have been able to pass this query to John Hoot who comments that to allow a choice of scan direction would have considerably increased the program's size. METEOSAT images are also presented upside down, though in automatic capture mode they are then reversed before saving. Image reversal can also be done separately. When the screen has filled with the image it scrolls, but when the RAM buffer holding this image has filled, the screen simply freezes without warning. I would prefer to see the entire pass scroll by, rather than have to either save the data or restart the program. If you wish to save the pass, you



must watch carefully and save it as soon as the picture stops. I understand that this may be modified by the author. When the image first appears it may not be correctly synchronised. Pressing the 's' key will slide the phasing bars on the polar orbiters and this can be repeated until the image is suitably positioned. Strictly speaking, if you are going to save the image for later viewing this adjustment is not necessary, because in the view mode one can actually slide the picture sideways - a useful innovation! In METEOSAT mode there is an automatic synchronise option. Because the software (in the basic configuration) only stores 16 grey levels per pixel, the total amount of data is about one-quarter that of an equivalent 64 grey level picture and so saving is much faster.

### **Picture Quality**

The ultimate test of any weather satellite system must be the quality of the pictures that it can produce. Facilities to enhance or otherwise change the basic picture should, in my view, be considered to be of secondary importance. I feel that there is a marked difference between these pictures (which on a VGA system have 16 greys) and software that produces 64 greys. You can add some EMS memory to obtain 64 levels, which may add some £50 to the cost. It is worth doing this if possible. The use of the zoom mode will instantly show the pixels that make up the picture.

### Animation

The software includes an option to produce animated sequences from METEOSAT. You can select the area required from each image but it cannot be set in advance. This version (3.3) has new facilities to aid alignment but it is time consuming. I found that the best results were from whole images.

### **Tape Recordings**

The use of cassette recorders to store a.p.t. data is fairly common. I often leave mine on for recording data overnight, eg., when looking for OKEAN passes, and so I like to have software which can cope with tape speed variations. This software cannot, but this may not be of importance to everyone. It is possible to adjust the clocks per pixel (using the hardware configuration option) in order to obtain a partially synchronised picture, but all of the tape speed fluctuations will show.

### Synchronisation

Satellite decoding software can be written to use reference information from the signal itself, which has the advantage of giving perfect synchronisa tion from both live data or from a tape recorder. The disadvantage is that you may lose synchronisation if the signal fades or if the transmis sion format changes. PCGOES/ WEFAX uses the computer's own clock, and includes a facility to set the scanning rate for any live satellite signal. The advantage is obvious you are guaranteed a synchronised picture. The disadvantage is that Doppler changes caused by the satellite's motion may cause the picture to tilt during the pass. However, I did not find this to be a problem. I was impressed with the way in which the pictures stayed locked even during temporary signal loss which occurs near AOS and LOS.

### **Tracking Software**

As well as decoding all satellite picture formats, the software includes a comprehensive selection of programs to predict satellite tracks and update the orbital elements. After selecting the Orbital calculator from the Main Menu, you should then set your own station parameters in the Station data option. You can then see where all the satellites are, using the Realtime display. This section is more than adequate to enable you to identify which satellites are in current use. There is a map display as well so if you hear an unexpected transmission, then, assuming that your Kepler elements file is up-to-date (and if it isn't then send me an s.a.e. for the latest list) you can check which known satellites are above your horizon. By comparing the decoded picture with information from this program you should be able to identify the source. The Kepler elements can be updated to produce a NASA 2-line element file. If this file is edited every six weeks or so using the latest elements then the Import satellite option can be used. You can also edit the data for each satellite - the choice is yours. The database can hold the elements for several satellites, but it should be edited carefully. Add too many satellites and you will overload the software.

### FAX

All FAX modes seem to be catered for and the appendices in the book include FAX schedules listed by frequency,

station, and geography. My computer does emit some r.f. interference but the real limit to good reception was my lack of a proper site for my HF antenna. I use a simple dipole which is not ideally situated, but I was still able to use several FAX stations in the 100kHz to 5MHz region. I set up a schedule to collect all transmissions from Offenbach during an afternoon while I was away, and I was delighted with the result, finding 12 images properly titled and stored on the disk. I loaded each one, adjusted the framing and saved them, and then printed a couple for inclusion in this review. If you keep a record of individual settings for your favourite stations then the system is easy-to-use. I could have spent days just using the FAX section to see what was being transmitted around the world. The only problem seemed to be that, as with the satellite section, if you want to simply watch images, you still have to save them. There doesn't appear to be a method of just leaving images to come and go.

receive the three images - cyan,

magenta and yellow - they can

images corresponding to red.

green and blue, and by using

sequence a true colour image is

The advantage of being able to

use your dot matrix printer with

a program is the production of

instant hard copy. Photography

of the monitor can be enhanced

by the use of artificial colour.

printing facilities included with

this program. You can print by

using the Zoom facility you can

produced some very acceptable

printouts from my Epson 9-pin

printer. I also borrowed my son

Tim's 24-pin printer and got an

improved image showing detail

print to a good resolution. I re-

but you will appreciate the

pressing the F2 key, and by

inked an old ribbon and

in the bright clouds.

**Desk Top Publishing** 

Many satellite enthusiats will

have access to DTP programs

changes the data file into PCX

and GIF file formats. I used this

option to export an image that

Timeworks DTP program or

publication. There are other

facilities that are worthy of

mention, eg., temperature identification (which requires

one known temperature to be

input) and latitude/longitude

The book is well-written and

contains useful background

software, it gives the current

**GOES transmission schedule** 

and some historical informa-

tion, plus a comprehensive

listing of the parameters for

devoted to listing FAX sched-

ules on a very detailed basis, so

the beginner would not need to

an excellent book which tells all

purchase another book for this

information. There is some

you need to know.

duplication but overall this is

most video display cards.

About half of the book is

information. Apart from

covering the use of the

Word Perfect for use in a

and this software includes a

conversion section which

could be loaded into

grids.

The Manual

be converted to positive

the correct function key

obtained!

Printing

### Advanced Image Enhancement

There are often occasions when the image will not show all the detail present, and so there are enhancement options. Pressing CTRL+F1 takes you to the Pixel histogram screen on which there are three graphs displaying the contrast and brightness statistics for that image. The book explains how to change the dynamic range of the pixels to improve the display. Again, time used for learning these procedures is well spent, but if you don't want to learn the technicalities of image enhancement - don't worry! You can see the effect of using the programmed function keys and never actually use the histogram screen.

### **Adding Colour**

While in the View mode key F6 allows preset colours to be added to the picture. On all monitors there are four palettes, with an extra one for EGA and VGA, which can be manually set to your own preference. The new version (3.3) can display press images in true colour! When you

Conclusions

This software will run on any PC with 640Kb RAM and a serial port and provides a good selection of facilities - enough to allow you to identify satellites using the predictions section, provide basic animation sequences from METEOSAT, a good FAX section, image enhancement and good quality printouts. I feel that it is a little highly priced but it is comprehensive. My thanks to Andy Hancock of **PC Maritime Ltd, The Computer Complex, Somerset Place, Stoke, Plymouth PL3 4BB** for supplying me with this latest review copy. I was sorry to have to return it! Price £250.00 inc VAT from PC Maritime Ltd and also from Comar Electronics, Unit 10, Samuel Whites Estate, Medina Road, Cowes, Isle of White PO31 7LF.

## Project

# A Novel 3.5MHz Receiver with Reaction

## Part 2

This month lan Hickman continues with the final circuit design for this novel receiver.




### The Final Circuit

The full circuit diagram of the receiver is shown in Figs. 2.1 & 2.2. S1 couples the antenna input either direct or via a 22pF capacitor C1 to the oneturn coupling coil associated with the receiver's one and only tuned circuit, L1 and C2 -C7. C4 is the main tuning capacitor whilst C7 provides a band-spread or fine tune facility, which is almost essential when tuning s.s.b. signals. The r.f. amplifier consists of the long-tailed pair Tr1 and Tr2, which is linearised by the  $1.2k\Omega$  resistor R4 coupling the emitters. This also has the effect of raising the input impedance of the stage to such a high value that it can be connected directly to the hot end of the tuned circuit without adding any significant damping. The amount of reaction applied via the threeturn feedback winding is adjustable by means of R1; the amount of feedback is limited by R3 and the shunting effect of C11.

The most difficult design problem in developing the receiver was finding a suitable way of coupling a detector to the r.f. stage. With most detectors, the loading on the previous stage is heaviest at very small signal amplitudes, resulting in the loop gain actually rising slightly with increasing signal amplitude. This has the effect of converting the desired Fig. 1.5 (e) characteristic of the r.f. stage into a flattened version of Fig. 1.5 (c), giving reaction 'backlash' - on increasing the

reaction the circuit suddenly plops into oscillation and won't stop again until the reaction has been wound back to the point where it no longer provides much benefit. In the end the problem was solved using a once popular circuit, the 'infinite impedance detector', Tr3. R8 and C13 form the one-pole, low pass filter and IC1d is the first 35dB amplifier stage; R8 and C14 provide a 6dB per octave rolloff below 300Hz. The meter M1 is entirely optional, but can be quite useful. On the onset of oscillation as the reaction is advanced, the d.c. level at the emitter of the detector Tr3 shifts negative, and this shift appears unchanged at the output of IC1d, which has a gain of unity at d.c. The meter thus provides an indication of whether the circuit is

oscillating and if so, how hard. Unlike the case with a.m. signals, to receive s.s.b. or c.w. signals, the r.f. stage must actually be oscillating, though sensitivity is at its greatest when only just oscillating. M1 makes it simple to judge the degree of oscillation, though due to the linearisation employed in the r.f. stage, the gain does not decrease again nearly so drastically with increasing oscillation level as is the case in many receivers with reaction. Any small meter or tuning indicator is suitable, and RX should be chosen accordingly. I used a little 200uA f.s.d. indicator labelled STEREO 0 - 5, bought for £1, with a 5.6kΩ resistor. IC1c & a are both two-pole filter circuits, forming the 5-pole elliptic lowpass filter with R8, C13. IC1b is the 35dB gain



The prototype receiver with the case top removed.

output amplifier, R23 and C21 providing a further 6dB per octave If roll-off. The  $680\Omega$ series resistor buffers off excessive loading when using low impedance headphones. Thanks to the heavy l.f. roll-off I found a modestly priced pair of mono/stereo headphones from a high street store (switched to mono) entirely satisfactory. R23 is a volume control, the signal from the wiper of which normally passes to IC1b via R24; it is also applied via R29 to the state-variable bandpass filter IC2a & b. Tuning of this is by means of R27 and when S3 is closed the output from IC2a pin 8 is routed directly to the output amplifier, the output via R24 then has no effect, being over-ridden by the low output impedance of IC1a's output buffer. Resistor R34 sets the Q or selectivity of the c.w. filter and you can experiment with its value. This can be increased to raise the selectivity; it can even be omitted entirely, but then the Q of the filter is so high that the dots and dashes of a c.w. signal are smeared into one another.

### Performance

The selectivity of the 5-pole low pass filter and of the tunable c.w. filter have already been mentioned. The effective sensitivity and selectivity of the set as a whole are what really matter though, and these were measured using a Marconi 2018 signal

Short Wave Magazine, June 1992




generator. In particular, selectivity will be limited by the 'crystal set effect'. Throw a large enough signal at the circuit and even if off tune, its limited linear signal handling range will result in some rectification of the signal in the r.f. stage itself.

With S1 at position B (direct) and the reaction suitably adjusted for c.w. reception, a 4.0MHz signal of  $0.25\mu$ V gave a 10dB signal to noise ratio: this corresponds to a 10dB noise figure, about typical of a professional communications receiver. With the same receiver setting, the generator was then set to 30% a.m. and offtuned. To give a receiver output 3dB above noise, the signal generator output had to be increased by 55dB at 30kHz off tune, and by 65dB at 90kHz off tune. The selectivity is thus poor compared with a professional communications receiver, but nevertheless very creditable for a set with but one tuned circuit.

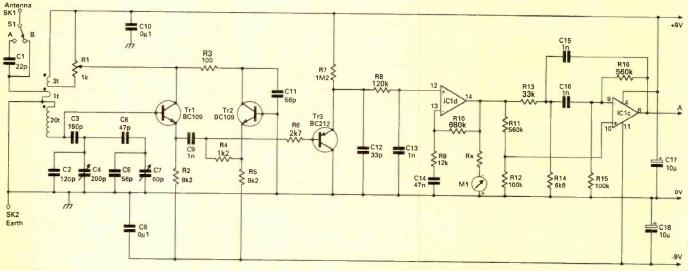
### Construction

We will start the contruction with the case rather than the printed circuit board. The case used for the prototype receiver is from the Minfford Engineering range of equipment cases. This is a low-cost, yet pleasing solution to the perennial problem facing the home constructor of how to make a project look



Track side of the prototype printed circuit board.

reasonably professional, yet not need a second mortgage. The case chosen is coded J24 and measures 204(w) x 153(d) x 127mm (h) and a suggested layout for the front panel is shown in **Fig. 2.3**. In Part 3 we will deal with the printed circuit board and finish off with operating the set.





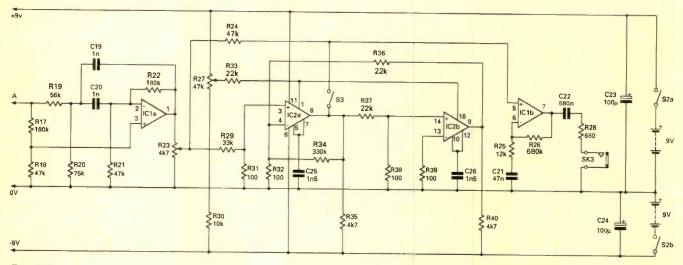


Fig. 2.2.

# Project

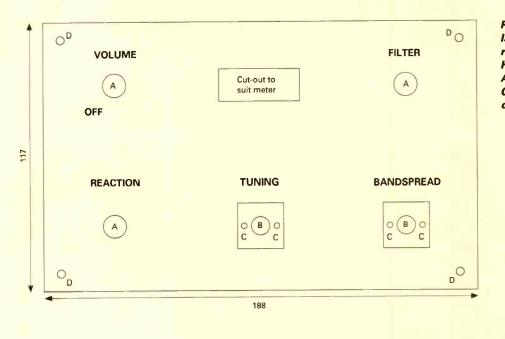


Fig. 2.3: Front panel layout of the receiver. Hole sizes. A=10mm; B=8mm; C=2.5mm on 14mm centres; D=3.5mm.


### You Will Need

Resistors			Polyester Film		
0.25W 5% Carbo	n Film		1nF	6	C9, 13, 15, 16, 19, 20
100Ω	1	R3, 31, 32, 38, 39	1.5nF	2	C25, 26
680Ω	1	R28	47nF	2	C14, 21
1.2kΩ	1	R4	680nF	1	C22
2.7kΩ	1	R6			
4.7kΩ	2	R35, 40	Disc Ceramic		
6.8kΩ	1	R14	0.1µf	2	C8, 10
8.2kΩ	2	R2, 5			
10kΩ	1	R30	Tantalum Bead		
12kΩ	1	R9, 25	10µF 16V	2	C17, 18
22kΩ	3	R33, 36, 37			
33kΩ	2	R13, 29	Miniature Electrolytic		
47kΩ	3	R18, 21, 24	100µF 16V	2	C23, 24
56kΩ	1	R19			
75kΩ	1	R20	Variable		
100kΩ	2	R12, 15	60pF	1	C7 (see text)
120kΩ	1	R8	202pF	1	C4 (see text)
180kΩ	2	R17, 22			
330kΩ	1	R34			
560kΩ	2	R11, 16	Semiconductors		
680kΩ	2	R10, 26	Transistors		
1.2MΩ	1	R7	BC109	2	Tr1, 2
			BC212	1	Tr3
Potentiometers					
1kΩ lin	1	R1	Integrated Circuits		
4.7kΩ log	1	R23 (with S2)	LM13600	1	IC1
47kΩ lin	1	R27	TL 084	1	IC2
Capacitors			Switches		
Sub-miniature Pl			Min. Toggle	0	61.2
22pF	1	C1	s.p.d.t.	2	S1, 3
33pF	1	C12	Miscellaneous		
47pF	1	C6		d aire	cuit board; Knobs (4); Slow motion
56pF	2	C5, 11	vernier dial drive; Me		
120pF	1	C2 C3	vernier utai urive; Me	ter (S	
150pF	1	63	l.		

# **SPECIAL OFFERS**

# Save £6

Special Offer Price UK £11.00 post free Overseas £12.00 inc. surface post. Normal SWM Book Service Price £17.00 inc P&P



The Eleventh Edition of the Klingenfuss *Guide to Facsimile Stations* has been extensively revised. Sections deal with new FAX equipment, regulations and techniques, meteorological satellites and schedules of 86 press and meteo stations as well as 300 sample charts and interpretations. This is a must for all FAX enthusiasts.

# Save £1.25

Special Offer Price UK £4.25 post free Overseas £5.25 inc. surface post. Normal SWM Book Service Price £5.50 inc P&P



The Eighth Edition of Air Traffic Radio has been extensively revised by its compiler Ken Davies, making it one of the most comprehensive publications on UK airband communications available. If you are an aircraft enthusiast, or listen to airband radio then this is a book that you really ought to have by your radio at all times.

(1) To: <i>Short Wave Magazine</i> Special Offer (June), FREEPOST, Enefco House, The Quay, Poole, Dorset BH15 1PP Please send meGuide to Facsimile Stations @ £11.00 each post free. Please send meAir Traffic Radio @ £4.25 each post free.
Name
Address
Postcode
I enclose cheque/PO (Payable to PW Publishing Ltd) £
Charge to my Access/Visa Card the amount of £
Card No.
Valid fromto
Cimentum
Signature
Tel:

## HOW TO ORDER

Complete both coupons, in ink, giving your name and address clearly in block capitals. Coupon (2) will be used as the address label to despatch your book(s). Send the coupons, with your cheque, to: SWM Special Offer (June), FREEPOST, Enefco House, The Quay, Poole, Dorset BH15 1PP. If you wish to pay by credit card (Access, Mastercard, Eurocard or Visa only), please fill in your card details and sign the coupon where indicated.

(2)	
Name	
Address	
Postcode	
you do not want to cut your co ash from the foot of the Content	py of SWM, you must send the Special Offer

Offer closes 30 July 1992. PW Publishing Ltd., Poole, Dorset (Reg. No. 1980539, England)

Γ

propagation

by Ron Ham Faraday, Greyfriars, Storrington, West Sussex RH20 4HE

During February, Ron Livesey (Edinburgh), with his 2.5in refractor telescope and 4.0in projection screen, identified 4 active areas on the sun's disc on days 5, 6, 13, 20 & 21; 5 on the 10th, 11th & 22nd, 6 on the 3rd and 7 on the 23rd, 26th & 28th.

Despite often cloudy skies, Henry Cmdr Hatfield using his (Sevenoaks). spectrohelioscope, located 1 sunspot group, 14 filaments, 9 quiescent prominences and an active plage close to the eastlimb at 1220 on March 6, 1grp, 15fs and 6 very small qps at 1420 on the 18th, 2grps, both slightly active, 16fs and 5qps at 1237 on the 19th and 4grps, one very active, 17fs and 2 minute prominences at 1448 on the 31st. Ted Waring (Bristol) counted 10 sunspots on the 23rd and Patrick Moore (Selsey) sent me a drawing of the sunspot groups that he projected through his telescope at 1505 on the 27th, Fig. 1. There is little doubt in my mind that activity associated

with one or more of these groups were responsible for the atmospheric disturbances around that time. Further evi-

dence of activity came when Henry's radio telescopes recorded individual bursts of solar noise, at 136MHz, on the 26th and a medium continuous noise storm on the 31st. In addition, **Fred Pallant** (Storrington) reports a high noise level, on 28MHz, on days 11, 13, 15, 18 and 23.

### Auroral

In February, Ron Livesey, the auroral co-ordinator for the British Astronomical Association, received visual reports of 'glows' during the overnight period on the 1st, 3rd, 7th, 9th, 11th,

		Fe	brua	ary						_							rcł						_					_	
Beacon	26	27	28	29	1	2	3	4	5	6	7	8	9	10	11	12	13	-14	15	16	17	18	19	20	21	22	23	24	1
DFOAAB		Х			Х	Х	Х	Х	Х	Х	Х	Х	Х	Х		Х	Х	Х	Х	Х	Х	Х	Х	Х		Х	Х	Х	1
DLOIGI	х	х	х	х	x	х	Х	Х	х	х	х	х	х	Х	х	Х	х	х	х	Х	х	Х	х	х	Х	Х	Х	х	
Y4M	х	х			x			х	х	х	х	х	х	X		Х	х	х	X	Х			х	х	Х	Х	х	х	
(B9DJA											Х			х		х	X	X					х	х					
(C4DPC	х				x	х	х	х	х	х	X	х	х	X	х	X	X		X	х			X	X	х	Х		х	
CD4EC		х	x	-	X	X	X	X	X	X	X	X	X	X	X	X	X	X	X	X			X	X	X		X	X	-
F4MS	x	<sup>~</sup>	~		X	~		~	X	X	X	X	~	X	X	X	X	x	X	X			X	X		х	X		
GSYB	~				1				~	~	~	~		~	~	~		~		X					· ·			х	
LIAX	v	v.	х	v		v	¥	v	v	Y	Y	¥	¥	x	Y	¥	х	х	x	x			х	х		х	х	~	
W7Y	^	^	^	^		Ŷ	^	^	^	x	^	^	^	^	^	^	x	Ŷ	^	^			^	^		^	^		
ASTEN	-	-		-	-	^				^	-				-	x	X	x	-	х	-	х	¥	-	-	-	-		-
X20	х		Y	х	Y	х	х	х	х	х	х	х	¥	x	х	Ŷ.	Ŷ.		х	Ŷ		^		¥	х	¥			
12JNT	^		^	^	^	^	x	â	x	x	Ŷ	^	^	^	^	x	Ŷ.	Ŷ	^	^			x	Ŷ	^	~			
IZJINI IAMW	х	х				v	Ŷ		Ŷ	x	Ŷ	v		х	х		â		v	х			â	Ŷ		X			
H2TEN	Ŷ	â	v			^	^	^	^	^	^	^		^	^	^	^	^	^	^			^	^		~			
TTTBCN	X	x		Х	x	_	X	X	X	X	Y	~	v	X	X	v			-	-			х	Х	v	_			-
TBAA	â	^	^	^	â		Ŷ	Ŷ	Ŷ	Ŷ	^	^	^	^	^	Ŷ.							^	^	^				
YZAM		х	х	х	â		x	x	Â	â	х	х	х	v	х		v	х	~	х	~	v		х		х	х	~	
	X	Ŷ	Χ.	Â	x	х	~	x	Ŷ	Ŷ		x		X	^			x				â	~		v	x			
K5TEN	х	A		×	×	X		×	^	^	^	^	^	^	v		^	×	^	^		^	×	^	^	^	^	^	
EIMUF	v		_	-	v	v	v	v	v	v	v	~		-	X	v	х		-	-			х	X	-				
E2HOT	X				X	X	X	X X	X X	XX	X	X X	х	v	X	XX	x	v						â					
ESTEN	X				Х	Х	x	Ŷ	Ŷ	x	x	x	Ŷ	X	X	x	^	X	X	x		х	X	â			~	~	
K2RSY						Х	×	x	^	x	Â	×	×	^	x	x	x	Ŷ	^	x		^	x	â			X		
K5WI		v				v	v	X	v			v	х				^			Ŷ			Ŷ	â			^	^	
KGRWA	_	X		м	-	X	X		X	Х	X	X	~		Х		м	X	-		х		^	x	-	v	v	х	
KOVF		Х		Х		X	Х	Х	X		X	X		X		X	X	X		X	X					Х	X		
VA4DJS	X	X	х	х		Х	х	Х	Х	Х	Х	Х	Х	X	Х	X	Х	Х	X	X			X	X	х	Х	X	Х	
VA6APQ	х				х	х	х	Х	Х	Х	Х	Х		х	х	х	х	X	Х	Х			Х	Х		Х	Х	Х	
<b>VB4JHS</b>	1							Х	Х	х	Х							Х	Х	х			х						
VC8E	X	Х			X	Х	Х	Х	Х	Х	Х		Х	Х		X	Х		Х	Х			Х	Х	X			X	
N3VD	Х		Х	Х	Х	Х	Х	Х		Х	Х	Х		Х				Х	X				Х	Х	Х	Х		Х	
V7JPI									Х					Х				Х											
VOUR					X	х	х	х	х	х	Х	х	Х	Х	х	X		Х	х	х				х					
V9UXO			Х		Х	Х	Х	Х	х	х	х	Х	х	х	х			Х	х	X			х	X				Х	
02X	X	_	_	X			_	_	_	_	X	X		_	_	Х	X	X	-	X	_	_		-	X			_	
SILA	х	х	Х	Х	X	Х	Х	Х	Х	Х	Х	Х	Х	Х	х	х	Х	х	X	Х	х	Х	Х	х	Х	Х		Х	
S5VHF	Х	х			1									Х	х			х	Х								Х		
S6PW	Х	Х	Х	х	Х	Х	Х	х	Х	х	Х		х	Х	х	Х	Х	Х	X	Х	Х	Х	Х	Х		Х			
21ANB	Х	Х	Х	Х	X	Х	Х	х	Х	х	Х	Х	х	Х		Х	х	Х	Х	х	Х	Х	Х	х	Х	Х	х	х	
BACY	Х	Х	Х	Х	X	Х	Х	Х	Х	Х	Х	Х	Х	X	Х	X	Х	х	X	Х	Х	Х	X	Х	Х	х	Х	Х	

25th, 27th & 29th, 'ray bundles' on the 1st, 2nd, 3rd, 9th, 26th & 27th, 'active moving storm' on the 20th & 26th, 'corona' on the 20th & 26th and 'all sky' on the 2nd & 26th, at various times from observers mainly in Northern England and Scotland. However on the 1st & 2nd reports also came in from Chicago, Ottawa and North Dakota. Ron receives regular reports from meteorologists at airports, the weathership Cumulus, Fishery Protection vessels and officers and men of the British Volunteer Observer Fleet and, don't forget readers, he is also pleased to have details of both optical and radio

auroral observations from non-BAA sources at Flat 1/2, East Parkside, Edinburgh EH16 5XJ.

Tony Hopwood (Upton-on-Severn) and Doug Smillie (Wishaw) between them heard auroral reflected radio signals on February 1-4, 8-10 & 24-28 inclusive. Gordon Foote (Didcot) heard the German beacon DK0WCY (10.144MHz) give weak auroral warnings at 1624 on February 26 & 27, 0919 on March 1, 1315 on the 21st and 1620 on the 24th.

### Magnetic

The variety of magnetometers used by Tony Hopwood, Karl Lewis (Saltash), Ron Livesey, David Pettitt (Carlisle) and Doug Smillie recorded some form of magnetic disturbance, almost daily, throughout February with very active and/or storm conditions on days 2, 3, 4, 8, 9 and, apart from the 23rd, daily from the 20th to 29th. These 'storm' figures fit well with the radioaurora days mentioned earlier. "A peculiar month [March] with no real magnetic storm," wrote Tony Hopwood, having logged disturbed conditions on days 1, 4, 5, 23, 29, 30 & 31. "The outstanding magnetic feature was the predominant westerly deviation throughout the month," said Tony, adding, " especially the last 3 days when diurnal deviation reached about 30min 'W' about 1400 on the 30th and 31st.".

### **Propagation Beacons**


First, my thanks to Gordon Foote, Henry Hatfield, Ted Owen (Maldon), Fred Pallant, Ern Warwick (Plymouth), Ted Waring and Ford White (Portland) for their 28MHz beaconslogs which, as usual, their combined efforts enabled me to produce the monthly chart seen in Fig. 2. Ern Warwick copied the 10W signal from LU2HDX/Beacon on 28.283MHz at 1050 on March 12 asking for reports to be sent to CC 266, 5152, Villa Carlos Paz, Argentina. Ted Owen, Fred Pallant and Ted Waring added N4MW/B to this months list and on the 5th, Fred Pallant logged all 3 PT/PY beacons before 0900 and then again at 1700. However, he found the band sparse of the 'DX' beacons on the 18th.

### Tropospheric

The atmospheric pressure readings, recorded at my home in Sussex, for the period February 26 to March 25 can be seen in my television column elsewhere in this issue. Reports about those February

tropos are still coming in, P.R. Guruprasad (Boputhatswana), using a Sony ICF-7600DA with its own rod antenna, received signals on various spots in Band II from stations in the Republic of South Africa on the 12th and 15th. Michael Larsson (Cheadle Hulme) listened to programmes from France on the 5th, France and Germany on the 6th, Wales on the 7th, Belgium, France and Holland on the 8th and Germany and Ireland on the 18th. Michael also heard stations in Holland (NOS2) on March 7.

Simon Hamer (New Radnor) logged Lincs FM, on 102.2MHz, on the 12th and on the 15th, George Garden (Edinburgh) was DXing with his car radio high on Garvoch Hill, near Laurencekirk and heard a new station, from Scotland, Heartland Radio, on 97.5MHz. Many years ago a colleague from north of the border told me that there were parts of the highlands where the reception of radio and TV signals was almost impossible. I was reminded of this when David Glenday (Arbroath) sent me a local press cutting which reports that Scotland's smallest group of broadcasters took to the airwaves....when Heartland Radio began transmitting from a curling club in Pitlochry'. The station is designed to serve "a potential audience of just 5500 in a 30 square mile area of Highland Perthshire...a notorious TV and radio blackspot".





Graham Tanner, 42 David Close, Harlington, Middlesex UB3 5EA.

During late March I was on holiday in the USA. I came back with several interesting books and leaflets about various receivers that may appear over here quite soon. When I returned I found a pile of letters waiting to be answered, and this column waiting to be written. I have started to reply to some of the letters, please excuse the delay in answering.

### NASA

You are probably aware that the Space Shuttle was in orbit during late March. For the first time I actually managed to hear some of the Shuttle communications which were relaved by WA3NAN from Maryland in the USA. The Shuttle audio is relayed by a number of amateur stations on h.f. frequencies: I listened on 21.395 MHz USB, although several other frequencies are used (see below). WA3NAN is the Radio Amateur Club of NASA at the Goddard Space Flight Centre (PO Box 86, Greenbelt, Maryland, 20768, USA). The Shuttle audio is relayed on (or near) the frequencies shown in Table 1.

You will note that all these frequencies are within the defined 'Amateur band' portions of the h.f. spectrum, so the actual frequencies used will vary depending on availability. Some are l.s.b., some are u.s.b.

NASA also use various high frequencies themselves for terrestrial communications. Soon after launch the Shuttle drops its two solid rocket boosters (SRBs) which land in the Atlantic Ocean. These are recovered by ships that have been heard on 6.708 and 19.149MHz during the past few launches. Also, NASA has large tracking station on Ascension Island in the South Atlantic and Antigua, which sometimes use h.f. to contact other NASA stations; in the past they have been heard on 5.190, 5.810, 9.043, 10.780 and 13.600MHz (all u.s.b.).

Various other high frequencies are used by NASA and supporting agencies, including the US Air Force and US Navy. Most of the radio activity is on 'NASA frequencies', including: 5.246, 20.186, 20.192 and 20.198MHz. WA3NAN, (Goddard Space flight Control, Maryland) 3.860, 7.185, 14.295, 21.395 & 28.650MHz

W5RRR, (Johnson Space Centre, Texas) 3.850, 7.227, 14.280, 21.350 & 28.495MHz

W6VIO, (JPL, Pasadena, California) 3.840 & 21.280MHz

### Table 1.

Shuttle audio has also been heard on these last three. There are thought to be nearly 200 high frequencies used by NASA, not all are used during every launch. If anyone hears any NASA frequencies in use, either during exercises or during missions, please write in.

If the above interests you, there should be a Shuttle launch during during mid June (planned for June 16). These dates are likely to change (i.e., launch later than planned) due to problems near launch time. Several NASA centres have recorded telephone messages which give updated information on Shuttle flights; prelaunch information is available from the Kennedy Space Centre on (407)-867-2525 (don't forget to add the '010-1' international dialling code when phoning from the UK).

### **New Equipment**

On my recent trip to America I saw several advertisements for a new receiver from Sony. Their new SW-55 model is the 'little brother' to their SW-77 model, and they both have several common design features.

The new SW-55 covers 0.15 - 30MHz in a.m. and s.s.b. and 88 - 108MHz in stereo f.m. There are 125 memories, and the ability to store a station name with the frequency in 25 of the memories. There are five 'soft function' buttons that are used to control many of the functions of the radio, their action depends upon another key press which changes the i.c.d. above the keys to show what each key-press will do. It looks and sounds quite complicated, but after only 5 minutes I was able to

quickly tune to radio.

Tuning can be accomplished using direct entry push-buttons, scanning, manual tuning, or by using the memories. There are two tuning speeds available when tuning manually, and to prevent unexpected frequency changes all the keys can be locked.

One 'novel' feature of the SW-55 is its internal speaker. This is in the form of a long narrow recess above the l.c.d. display. For such a small speaker, it is surprisingly effective. There is also a headphone socket for more private listening. A telescopic antenna slides neatly into the top of the set, and there is an external antenna socket on the side of the set which connects neatly with the usual Sony connector block. Another innovative idea is a world-map which can be changed to show various time-zones, or the day and night portions of the globe. This allows you to determine if the station that you are listening to is in darkness, or if a park of darkness exists between you and the transmitting station.

The receiver comes with a Sony frequency guide, mains adaptor, stereo earphones and carrying belt, all in a stylish grey case.

Several US radio magazines have recently reported that Sony (USA) have had to recall some SW-77 models to fix minor problems with receiver overload and internal micro-processornoise. The most noticeable problem was a distinct audio 'chugging'. The problems have been overcome, and 'new' models are on sale again with better sensitivity, reduced noise and a longer telescopic whip. As yet, there are no indications that the UK models are suffering from the same problems.

### 'A MARS a day..' or 'GI Phone Home'

In the USA and Canada radio amateurs are allowed to take and pass thirdparty messages, so several networks have been established to allow military personnel deployed away from North America to contact their family and friends using amateur radio-like systems. For American Services personnel there is MARS - the Military Affiliated Radio System, and the Canadians have CFARS - Canadian Forces Amateur Radio System. The networks use either standard amateur equipment or military radios on frequencies that are just outside the recognised amateur band allocations. One particular busy set of frequencies is 14.440 - 14.485MHz u.s.b. Most evenings have several nets operating within this range. There are other frequencies used in the ranges 4.000 -4.050MHz and 7.340 - 7.400MHz.

The United States is divided into regions. Each US MARS station covers particular states within the region, and operates on a certain set of frequencies. Military personnel must contact the US MARS station on the relevant frequency for the area that they wish to contact in the USA.

To avoid revealing the location of military forces, military ships and bases are allocated a callsign. The US Navy and US Marines ships callsigns all begin 'NNNOC' or 'NNNON' and are followed by a three-letter code to identify the ship: for example 'NNNOCVG' is the nuclear powered aircraft carrier USS Dwight D. Eisenhower. US Air Force callsigns all start with 'AGA' and are followed by a single-digit region code '0' to '9', and then a two-letter code for the location: for example 'AGA1AD' is Andrews AFB. Once a contact is taking place, the prefix is usually dropped by the operators. CFARS callsigns generally start with either 'CIS' or 'CIW', and are followed by a number: for example 'CIW91' is Lahr in Germany. The radio discipline is extremely good in these nets, many amateurs would learn a thing or two!

Printed circuit boards for *SWM* constructional projects are now available from the SWM PCB Service. The boards are made in 1.5mm glass-fibre and are fully tinned and drilled. All prices quoted in the table include Post and Packing and VAT for UK orders.

Orders and remittances should be sent to: PW Publishing Ltd. FREEPOST, Enefcc House, The Quay, Poole, Dorset BH151PP, marking your envelope SWM PCB Service. Cheques should be crossed and made payable to PW Publishing Ltd.

When ordering please state the Article Title as well as the Board Number. Please print your name and address clearly in block capitals and do not enclose any other correspondence with your order. You may telephone your order using Access or Visa. A telephone answering machine will accept your order outside office hours.

Please allow 28 days for delivery. Only the p.c.b.s listed here are available.

# SHORT WAVE MAGAZINE PCB SERVICE

### Telephone orders: (0202) 665524

Board	Title of Article	Issue	Price £
SR008	Experimental VHF Receiver	Jun 91	5.81
SR007	VLF Receiver	Dec 90	5.24
SR006	Medium Wave AM Radio	Nov 90	3.34
SR005	R210 Converter	July/August	6.87
SR004	PRO-2004 Modifications	Oct 89	6.63
SR003	HF to VHF Converter	Aug 89	5.22
SR002	Weather Satellite Reception	Jun 88	3.88



## PK-232 MBX Multi-Mode Terminal Unit £339.95

The most popular terminal unit ...ever. Receive and transmit Fax, RTTY, Amtor, Sitor, CW, ASCII, Morse, Navtex and Packet on your IBM-PC. Unique Signal Identification and Acquisition (SIAM) mode plus the best HF demodulator there is. Very easy to use.

### Other Outstanding Amateur Radio Products from ICS:

DSP-2232	DSP Data Modem	£949.50
PK-88	Packet TNC	£149.95
PCB-88	TNC on IBM-PC Card	£149.95
AMT-3	Amtor Modem	£179.95
MM-3	Morse Trainer/Keyer	£169.95
AEA	Isoloop Antenna	£299.95
FAX-1	HF Fax Decoder	
	HF Fax for IBM-PC	
ICF-SW55	Sony HF Receiver	£249.99
MET-2	Weather Satellite Receiver	£939.94

All data modems include superb terminal software for the IBM-PC and connecting leads as standard. Software support for other computers also available.

### Send now for our free catalogue for full details of our product range. Free colour catalogue also available on our new weather station range.

Prices include VAT at 17.5%. Add £6.00 Postage & Packing. Our products are available direct and from dealers throughout Europe.

Callers by appointment.

ICS Electronics Ltd. Unit V, Rudford Industrial Estate, Ford, Arundel, West Sussex BN18 0BD Tel:(0903) 731101 Fax:(0903) 731105









37.8%. Located next to Hanger Lane Tube Station (Central Line) and on the junction of the A406 & A40. DON'T DELAY PHONE TODAY on 081-997-4476



### AUSTRALIA Greg Baker

C

Ummer has given way to autumn and winter here and the predicted bad fire season did not eventuate. I've been training people in the use of our bushfire brigade base radio station and working on an operators' manual. My own listening has been curtailed too by a few solid months on a book for science teachers to use in their class during International Space Year. But communications news doesn't stop for all that.

### **Time Zones**

A network radio scheduler's nightmare developed here in March when we were treated to five time zones for a period of a fortnight.

Australia's constitution leaves the control of time firmly in the hands of the various state governments. According to my contact in the Australian Survey and Land Information Group (AUSLIG) in Canberra, legally time is defined by colonial legislation and is framed in terms of mean solar time at the standard meridian of the appropriate time zone. Thus the New South Wales time zone is defined on 150° east and is usually 10 hours ahead of UTC.

The upshot of this is that over summer, the states are the authorities that decide on whether to have daylight saving or summer time and the period it will operate for. The states try to negotiate the dates for the start and finish of daylight saving time so that they coincide with other states. However, political considerations meanthat these negotiations are not always successful in yielding the same start and finish dates. For a fortnight in March, for example, Australia had five time zones: New South Wales, Victoria, Queensland and the Australian Capital Territory were on Eastern Standard time (Zone K or UTC + 10) their daylight saving times having finished. South Australia and Tasmania were still on daylight saving time and thus were at UTC + 10.5 and UTC + 11 respectively. Northern Territory and Western Australia were not on daylight saving time at all and are on UTC + 9.5 and UTC + 8 respectively.

Time zones in the Australian Antarctic Territories add a few more zones. Macquarie Island is on Tasmanian time, Casey station is on UTC + 8, Davis station on UTC + 7 and Mawson station on UTC + 6. I make that a grand total of seven time zones in Australia and territories during that fortnight.

For most of the year Australia has three time zones. Thus radio and television networks like the Australian Broadcasting Corporation (ABC) have arrangements in place for networking programmes originating in the different time zones. During the two week period when there are five time zones, however, the schedulers' task becomes more difficult particularly when



it comes to scheduling sporting broadcasts from interstate. There has been some push to get Australian government control over time zones but realistically the schedulers' difficulties are likely to continue. Recent referendums in Queensland and Western Australia firmly rejected daylight saving for future years meaning that those states are unlikely to relinquish control of time and also meaning at least four time zones during our summer.

### Aboriginal Radio and Television

I promised last time to bring a few details of Australia's Aboriginal radio and television networks. The radio network is operated by the Central Australian Aboriginal Media Association (CAAMA), which was established in 1980. In 1980, CAAMA went to air in Alice Springs for half an hour each week on the commercial a.m. station 8HA and also on ABC radio. In 1981, CAAMA went to an hour and a half daily on Alice Springs f.m. radio station 8CCC and by 1983 this had built up to six hours a day. In 1984, CAAMA was granted its own public broadcasting licence and constructed a small network of four transmitters for its 8KIN f.m. radio station, Later, in 1984, the ABC granted CAAMA access to its short wave transmitters and today CAAMA radio can be heard across a large part of the continent.

The Aboriginal owned television company Imparja Television started broadcasting in January 1988. Since then it has grown so its footprint extends via satellite into four states and territories over one third of the Australian continent. Across these states there are over 100 facilities that retransmit the Imparja signal. Though Imparja is responsible for some of these sites, most are the responsibility of community groups where they are located. To date, Imparja has not been able to broadcast a lot of Aboriginal programmes not only because of the expense of production but also because of the need to put English subtitles to match the audio on the Aboriginal programmes.

The CAAMA radio schedule is 2130 -0830UTC 4.835MHz and 4.910MHz and 0830 - 2130UTC 2.310MHz and 2.325MHz. N E Suffolk G1ZYN tells me he has been listening but has so far had no luck with these frequencies. I would be interested to hear from anyone else, successful or otherwise.

QSL to CAAMA, PO Box 2924, Alice Springs, Northern Territory 0871, Australia.

### Radio Australia

G12YN also wanted to know whether the Radio Australia transmission that he hears on 13.755MHz from around 1500 to 2030UTC is a relay. The answer is that it is not. Radio Australia does not relay any of its programmes, but operates from four transmitting sites on the Australian mainland. They are at Shepparton in Victoria, Carnarvon in Western Australia, Darwin in the Northern Territory and Brandon in Queensland.

### Bougainville

Since 17 May 1990, when the Bougainville Republic declared itself independent of Papua New Guinea, the Papua New Guinea government has been maintaining a communications blockade on rebel held parts of the island. To help overcome this blockade the International Amateur Radio Network has recently set up on the island a radio station called Radio Free Bougainville.

Spokesman Sam Voron VK2BVS will not comment on the equipment being used but Australia's commercial amateur radio magazine Amateur Radio Action says that "it is obvious that the equipment used is a converted amateur rig". Because the target area is Papua New Guinea, Australia, New Zealand and the Pacific the antenna system is omnidirectional.

From 0800 to 1100 or 1200UTC Radio Free Bougainville operates on 3.88MHz with programming in Pidgin and English. English language news is at 1000 and 1100UTC. Targetted on Europe the frequency 21.49MHz has been in use after 1300UTC according to Amateur Radio Action but Sam Voron says that 21.49MHz is not currently in operation. Nonetheless it may be worth an ear from time to time.

If you hear anything on either frequency, QSL with \$5.00 to Sam Voron VK2BVS Roseville N.S.W. 2069 Australia. Sam will send a QSL, a copy of what he says is the radio licence and a certificate.

### **Radio New Zealand**

Radio New Zealand has replaced its 15.120MHz channel with 11.735MHz from 4 May 1992. This makes their current schedule:

Times (UTC)	MHz
2138-0758	17.770
0758-1206	9.700
1650-1850	9.675
1850-2138	11.735

The station is closed between 1206 and 1650UTC. In addition to the above frequencies, 9.510MHz is occasionally used for sports broadcasts. According to their programme guide and frequency schedule Radio New Zealand broadcasts a mix of Radio New Zealand International (RNZI) programming and relays of Radio New Zealand's domestic National Radio network. RNZI is principally for Pacific listeners 1700-2140UTC and 0400-1000UTC weekdays and the National Radio network can be heard during the remainder of weekdays and at weekends. News bulletins are on the hour in English. Sports news is on the half hours from 1830 to 2130UTC weekdays while full coverage of major sports events is carried at weekends.

Programmes of wider interest are Mailbox with Tony King and Travel Pacific with Susan Buckland. These programmes alternate and are on Mondays at 0430UTC, Thursdays at 0830UTC and Fridays at 1930UTC.

QSL to Radio New Zealand International, PO Box 2092, Wellington, New Zealand. For a prompt response RNZI suggests sending 3 IRCs.

### Your Input

I welcome any news and comments. In particular I am interested in any s.w.l. information on Australian stations heard by *SWM* readers so I can chase up more details and interesting snippets from this end. My addressis PO Box 208, Braidwood, N.S.W. 2622, Australia. For personal replies please send 2 IRCs.

Short Wave Magazine, June 1992

Roger Bunney, 33 Cherville Street, Romsey, Hants SO51 8FB

satellite

Gorrection in last month's column a new Sri Lankan based satellite channel was mentioned, we now learn that the proposed channel will in fact start August '92 but operate terrestrially and with high powers intending to cover parts of South India, more on the project in the TVDX news section!


Another letter from Bindu Padaki in Bangalore, India who writes of a TVR0 (TV receive only) boom in the sales of satellite equipment, now that Star TV from AsiaSat 1 is operational - so much so that the government has been unable to legislate for the dish growth and has opted to licence all receiving terminals. Interesting to see that the prices of C Band equipment are relatively cheap, a complete C Band package with an 2.4m diameter dish, LNB, feeds, receiver, etc. costing 25 000 Rupees (about £500 UK) - cheaper than you'd buy it in the UK! INSAT-2 should launch by end June '92 according to the Times of India March 6, **'92**.

Odd the discussion about Star TV since nearby Maurice Hillier (Romsey) has just returned from a Hong Kong trip (the home of the Hutchvision Star TV) armed with various satellite leaflets. Comparing prices a 2.1m mesh dish, feed-horn, 27k Gardiner LNB, stereo receiver, cable as a complete package costs \$25 000 HK including installation on your prepared concrete base. Many blocks of flats now sport large mesh antenna for the Star TV service which comprises 5 services -Star Plus, English language general entertainment; BBC World Television Service; Prime Sports; MTV Music Television; a Mandarin language general entertainment channel. The Asian media rumour that a 6th channel in the Hindu language is now under consideration.

Jean-Louis Dubler (Montreux, Switzerland) mentions that RTL+ may optfor transponder facilities on Intelsat VI F2 (60°E) to downlink a Swiss orientated commercial TV service, RTL+ have offered cable operators a bonus system for each subscriber taking the channel plus 15 000 S Fr. as an installation payment. Both MBC and RTL4 are cable carried in Switzerland though very unpopular, TRT International is however popular amongst the large Turkish community living there.

Moving South into Botswana and satellite enthusiast **Ken Kirkley** has seen the newly established 'Brightside World TV' service ceased transmissions during March and still off-air end March when he wrote to us. Ken hears that the 'M NET' service now carried scrambled over Intelsat V F566°E may move to Intelsat VI F1 27°W, an easier downlink less subject to weather variation.

Arabsat 1c is now in service at 31°E carrying right-hand circular CNN, Saudi TV 1 & 2, Indian TV and left-hand



55V/

circular a further 3 Indian services + Omani TV, Ian Waller (Lincoln Satellite) reports. Whereas most European services in the Ku band operate with linear polarisation (i.e. vertical or horizontal), most C Band telecomms birds operate in circular, the main exception being the TV programme satellites for North America that operate linear polarisation. A rare catch for lan was on pre-election night April 8 with a Sky News SNG circuit (Satellite News Gathering) with ident 'Sky 2 Barry I' at 11.60GHz over the aged and highly inclined Intelsat V F2 18°W (being replaced with Intelsat Konce launched).

My own orbital sightings up to mid April have been varied. The new French Telecom 2a bird, now run in from her Winter Olympics coverage duties at 3°E has now shuffled back along the orbital arc and was testing at 8°W from early April. The last week of March brought the real space drama of the marooned •Russian cosmonauts onboard the Mire space lab, Olympus 19°W 12.56GHz carried prolonged news feeds over this period with detailed pictures of the 'rescue' and with control room action.

### **Orbital News**

Piles of press releases this month and a quick summary of the main points the French language entertainment channel - TV5 Europe carried over Eutelsat II F1 13 has now gone to an 18 hour a day schedule through from 0700 hours. Poland has now been formally accepted as the 28th member of the Eutelsat organisation, and another Eastern Bloc country Rumania is now operating her new Earth station at CHEIA, some 60km North of Bucharest, keep a look out her test pattern. Other states applying for Eutelsat membership have been received from Hungary, Czech + Slovak, Armenian and Azerbaijamn republics.

Intelsat meanwhile have been offering discount facilities for broadcaster using digital audio distribution (DAB) for a 1 year period. With digital compression techniques a radio marketing group can reduce its space segment costs up up to 4 times, whilst maintaining CD quality on the radio circuit - or 4 complete CD quality stereo radio circuits can be fitted into the bandwidth used for a conventional transmitted channel. Use of digital techniques also allows for a much more compact receiving dish package again reducing costs.

Intelsat have also confirmed orders for 3 extra rockets to launch their series VII/VIIA satellites over the 1995/6 period, one being via the Chinese Long March rocket from the China Great Wall Industry Corporation. The rapid expansion of communications across the Pacific basin has caused Intelsat to seek approval for additional orbital slots at 91 and 95°E. The latest series VI F1 bird has now been slotted at 27°W - the incumbent VI F4 has now been moved into an Indian Ocean venue at 60°E for operation early June. Meanwhile late starter VI F3 at the time of writing is low orbiting pending the arrival of NASA's Shuttle Endeavour to move her into a correct orbit - this happening early May.

Mewys

Interesting to note that CNN International is now providing pan European coverage from Astra 1B (in the clear) and will drop her European footprint ex Intelsat VI F1 27°W from early Autumn '92 when her Intelsat contract expires - this relates to CNN's Ku Band coverage only, C Band circuits will continue unaltered.

Interesting developments with SNG (satellite news gathering) linking possibilities - the London Starbird communications company have recently successfully transmitted Kuwait -London news material (1st anniversary of the Gulf War) but using Ka band (30GHz) via the Olympus satellite at 19°W, one problem experienced was rain fade. This particular high powered bird will allow access via only 1.2m dishes suggesting even smaller SNG a possibility in the future - and access also being possible from the Gulf directly into the Eastern 'States.

Another new European satellite channel is planned - Thames TV in conjunction with BBC Enterprises will launch an entertainment channel (subscription and commercial though initially free to air) via Astra during 1993 and depending on EC funding will double illuminate in 16/9 D2MAC. And earlier this year the Egyptian International Satellite Space Channel transferred onto Arabsat 2 from A'sat 1, the latter having developed a serious fuel leak preventing the stabilising of her operating slot- this resulted in itmoving from its 19°E slot over Eastward.

### Explict

With the news that New Zealand is planning her own satellite born TV service across the West Pacific/East Asia, other satellite operators are lining up to exploit the region. Alpha Lyracom (PanAmSat) are preparing for their OrbX-2 bird that will have up to 14 individual beams with transponder cross switching with both C and Ku band trdrs covering the Pacific rim launching late '94; TRW is diversifying from US defence into commercial satellite operation with their PaficiCom-1 craft using a lighter C Band only payload - launching 1995; Unicom /Matra Espace hope to launch their satellite into 1 of 2 Tonga registered slots Spring 1994 with another bird locating over the Indian Ocean. Pacstar (Pacific Satellite Inc.) after early problems in raising financial backers hopes to launch Pacstar 1 into a 167.5°E slot Autumn 1994 and will cover between the US West Coast, Pacific Islands and East Asia.

And the final word, following the increase of satellite lease time and the expansion of her TV transmitter network, Tibetan TV, Lhasa has now extended its TV hours to 14 hours daily.



Paul Essery GW3KFE, PO Box 4, Newtown, Powys SY16 1ZZ

ello again! During the past month, I received a letter from a potential listener who is seriously disabled, wondering how to get started.

First, get in touch with the Radio Amateur Invalid & Blind Club at 78 Durley Avenue, Pinner, Middlesex HA5 1JH. Secondly get to know at least some of the locals. Thirdly, if this doesn't provide a complete answer to your difficulties, try contacting your local REMAP group. There are around 100 of these, covering almost all the UK. Each comprises a mixture of engineers and paramedical people such as occupational therapists, etc. The aim of the Panels is to find a solution to problems created by disability, by designing and making special-purpose aids. The cost to a client is zero. The National Organiser will tell you how your nearest Panel can be reached: Mr J. J. Wright, Hazeldene, Ightham, Sevenoaks, Kent TN159AD. Do please enclose an s.a.e. with your letter; it helps keep REMAP's costs down. Knowing RAIBC and local amateurs helps REMAP 'get it right'. Incidentally, any readers who are themselves engineers might like to get involved in their local REMAP group.

### Letters


Matt Spencer of Redhill asked about protecting an antenna from lightning. Using insulated wire in the part that is outside is no help. What matters is that when thunder is about the static buildup is prevented by having a good earth connected to the whole system. My own practice is to ensure that every antenna has a direct current path to ground designed into the normal operating state. Then, if one is away, there still is some protection. For a dipole, one can use a high resistance (say, about a  $1M\Omega$ ) across the feeder either at top or bottom; while a folded dipole of course has a d.c. connection between the legs of the feeder anyway.

If you use an end-fed wire, an oldfashioned knife switch can connect it to earth if you do it early - leave it to the last moment and you might get a nasty surprise!

### **Changing Tack**

All this having been said, nothing at all can cope with a direct hit, or even a very near miss. Changing tack, Matt's list shows a new Sangean ATS 803A, giving Top Band and DL8NBE, HG73DX, ĽX1GO, LÝ1BK, OK1DOT, OY9JD, OZ3SK & Y32HE. On 80m before the new box came Matt heard EA8AMT & UF7FXC, while the Sangean picked up OY1HJ (QSL via the Club station OY6FRA), TA4A, UA00GN (Box 2229, 670040, Ulan Ude), VK6RO, YA5MM (via LZ1HA), 4U1UN, 7X2BK, 7X5AB, 9K2HF, 9K2WR, N6AR, Eastern Ws & VE1-2. 7MHz yielded EA9UK, FF6KFV, PY30C, PY7AZN, PY7ZK, TK5A, UV6ASK,

Short Wave Magazine, May 1992



OSL card from US Army MARS station AAR4CSS. The station operated in the Persian Gulf during Desert Shield and Desert Storm handling over 16000 calls.

UB5FFC & K3ZO. 14MHz was used for CE3DNP, HZ1AB, J8/W8KKS, L8H, LU2F, PY2APQ, RW9C, TX4B, VQ9IO, ZV5A, 5Z4BI (via W4FRU) & 7Z2AB (for whom cards via AA0BC). Turning on 21MHz it was FM5CD, KG4DD, T1IC, V2/G6QQ & ZPOY; with 28MHz band giving AZ9F, IU9A, LU1HOO, PU4B (via PY4BA), UF6VM, ZW5B, 8R1JV (via PO Box 10867, Georgetown, Guyana), K6KS, W6PU, KA2KPA/P7 and most of the rest of USA, notforgetting of course the Europeans.

### Phone And CW

Gerald Bramwell lives at Swinton, and on Top Band, the c.w. notched up YL2DX, RA4NBG, OL7UCW, LA4RJS, DK2PWJ, G0ETV, G0EBW, GM0RMM/ P, while s.s.b. managed RA3DFI, LY1BYK, RA9FNN, UC2AJV, RT5UO, UC2IP, OK1DOT, ED2BFM, PAOTUK, DL7UDG, Y42MK, PAOIJM, GM3DXU, DL7UCW, OK1KQJ, OZ8ABE, FE6FAI and a gaggle of G stations. On 3.5MHz the c.w. included GI4BBE, OZ3FI, GOAUQ, HA7LD, F1LGE, SM5BOK, G3MCK, s.s.b. gave AA2DU, NF2L, NR1R, W1FC, N1CQ, VE3RM, UF6FAL, SUIDT, T77C, EA8BTA, YA5MM, ON4AV0/5N0, VK60K & 9V1XQ & Europeans. Next 7MHz where he found K1PCA on c.w., XJ1XX, YA5MM, EA8YG, HL2IUL, JA4MWZ, HL1IUA & a mass of phone and c.w. Europeans. Gerald went straight to 14MHz and found JA4DZ, WA4WKY & Europeans on c.w., plus s.s.b. from EA8BXQ, EA8TE, EP2MHB, 9K2CS, TJ9JN, 9L1TH, ZV1Z, VK4WIE, JY3ZH, LU7HJM, YV5EVI, VE3FGL, VE2NB, VE2AFU, VE3RFA, VE3NOS, VE3EE M/M, VE1VCT, VO1MP, VO1XC, VE3PLC, NT9U, K3WW, WY9V, NZ9R, N2KPJ, N2MEA, AK1N, W3KH, W5XQ, KZ4C, KR2R, K8MBH & W2ELT & Europeans. On 18MHz, Gerald found VE7IM, K6SMF, W7RDE/P, W1-5, VE1-3, RW9FW, JR1SHE, YV5ENI & 9K2MU. 21MHz accounted for all parts of W other than Six-land, VE1-3, ZF1HJ, G3TEK/P/ZL2, ZL1UFP, ZS6EZ, 5B4YX, 7X2WCK, C08MA, J37XC, VP8CEH, ZP0Y, PY5BUL, ZZ9A, EA9UK, IKP4KY, 4X6YY, 8R1UN, PY3BD, LU1VZ, PJ9Y, plus A47RS, PR7BNS & W8BKP both on c.w. On 24MHz, s.s.b. produced 12 N. Americans, plus CE3LEI, KP2J, ZD7CW, 7X2VXK, PJ8AD & KP4DAL. That leaves 28MHz, where N1KWR was using n.b.f.m., G3KAF was keying, & W10UW, V01WD, KM4BW, KA5W, N8ATR, K8CX, KS1L, KS9Z, VE3CUE, KA3SZR, K0TT, VE3HBF, W3GG, K2TR, W9RE, WF2W, K800L & W9RE were all booked in on s.s.b.

### Site Problems

Simon Griggs in Chelmsford answers Frank Herrmann by suggesting that location has considerable bearing on the problem; in general, I agree, but it is also true to say that the site problem is usually one that can be overcome unless it includes a factor called 'other peoples computers, fruit machines or domestic apparatus'! Simon logged PZ1AP in c.w. contact with Gl0PCU, J88BW, KA1EFO, ZA1TAJ, then reverting to s.s.b. for EP2MHB, HZ1MM, CT1BOP/CT3, 9K2VV, ZV5A, YV5AZR, AL7AF, J37K, 7X2BK, 7X2WCK, JY3ZH, YV1JV, JY9ZK, 9K2HF, VE1KC, all on 14MHz, plus VY2TD on 3.5MHz & 7X2BK on 21.

Llandyssul, Dyfed is home to **Don Martin** who wonders where to find a list of prefixes, countries, etc. The best thing is to drop a line to Geoff Watts, 62 Belmore Road, Norwich NR7 0PU. Geoff does various lists, covering countries and prefixes, plus an up-todate list of the former USSR callsign structure.

### Dear John

Nextto John Scott in Glasgow 44. John uses a Kenwood R2000 receiver, 30m wire, and a G5RV, all switched and fed via an antenna coupler. Some FAX pictures, taken with a Kantronics allmode TNC and a program called Autofax that runs on a PC using MS-DOS, came with John's letter. On 14MHz s.s.b. John noted VK7VV, KC40WI, 8P9CT, WB9SBD (a weather station, this, via a weather balloon), KB3KP, 5H3RH, VU2DK, ES10V, WB9VCH, VC1PBM (a 'special' for Canada), EA6AAD, KE4KC, VE1AQA, KA4ROK, KA2DRH & Europeans; on 28MHz John netted KA2KAU, W2RO, A92BE, 9K2TC, OY2VO and of course Europeans. John is looking to expand his range of visual modes, by acquiring a Robot or other SSTV converter - anyone out there able to help, get in touch with John direct, at 70 Montford Avenue, Kingspark, Glasgow G44 4PA.

### **Chinese Activity**

G. R.Cawthra lives in N. Mundham and notes the signs of increased individual - as against club station - activity in China, with as many as three stations, BZ4RBX, BZ4RBO, BZ4RBC all from Nanjing. Of course, most activity in China comes via the club stations, with their BY prefixes. He reckons that the best times for Chinese stations seem to be 10-1200UTC, and around 28.47 to 28.5 or 21.24MHz. Other interesting ones noted were assorted ZAs, FH8CB for Mayotte, 707LA in Malawi, YA5MM in Afghanistan, the VP8SSI effort on South Sandwich and WZ6C/S2 in Bangladesh, albeit I wouldn't waste a report on this one until the dust clears. as if Jim Smith could have a licence there but yet be refused permission to use the station, I doubt whether this one will be any good. Of 'proper' countries the only one still needed is Hawaii. KH6 - finding this one would also complete the tally of USA states.

Another first letter comes from Adrian Rees who runs AR88D and FR50B receivers, and notes that he is searching for a service manual for the latter, and for an Apricot F1 computer some software and a manual too. Anyone who can help, please get in touch with: Adrian Rees, 60 Eldon Grove, Liverpool, Merseyside L3 6HF. Turning to the list, 3.5MHz s.s.b. from Europeans, WB20, W3BGN, W4JJ, T7, WA1APR, VK5XI, VK3SPV, VK5VC, 9K2HF, WX8S, KD2CI, ZL1AVB, 3A2HB, VK3AXJ, VK5WP, KB4RDH, N2AK, 9K2WR, ZL1BDS, ZL0CGT, ZL3BTJ, ES1WW & VK7RM. On 28MHz, KD4AF was noted using f.m. and on 21MHz I note KA1LQE, OX3KM/F6FNU and an assortment of Europeans.

### **Report Dates**

So-there it is for another month; space has run out! For next time, the dates look like May 6, June 7 and July 10. That is for your letters to arrive with me, at the address at the top. dxtv round-up

### Ron Ham, Faraday, Greyfriars, Storrington, West Sussex RH20 4HE

ike many of the new readers of this column, John Sitton (Stevenage) finds the references to 'E', 'R' and 'I' channels a bit confusing, especially as the tuning dial on his receiver is scribed in channel numbers, 2-4, 5-12 & 21-69. This type of marking is quite common on imported multi-band receivers, however, I did see one in a shop with the two lower ranges marked with letters instead of the figures 2-4 and 5-12. This set was most likely intended for sale in Ireland where 'A', 'B', 'C', etc., is used to identify their channels. A prospective TVDXer need not really bother about dial markings because the important thing is to find a set that has the required 'overseas' frequency ranges built in.

First, John ,do keep in mind that television is world-wide and requires a lot of space in the limited radio frequency spectrum. Second, all these channels must be shared nationally and internationally to enable millions of viewers around the globe to receive good quality colour pictures. Third, take a look at the television section of the World Radio TV Handbook and you will see the extent of this problem. You should find a copy in the reference section of your public library or the 1992 edition can be purchased from the SWM Book Service at the Editorial Offices in Poole, price £18.95 plus £1 P&P.

### Band I

Now, with the aid of Fig. 1, I will try to clarify this understandable confusion with a few positive statements.

A: The television Bands I, III, IV & V, are names given to specific ranges of frequency just like the wave-bands on a short wave set. There are four lines of letters and numbers under the heading of 'Channel Idents.' in Fig. 1 to show the international character of this Band for television broadcasting. For example. Line 1, Ireland has Chs. 'A' (45.75MHz), 'B' (53.75MHz) & 'C' (61.75MHz): Australia has Chs. A0 (46.25MHz), A1 (57.25MHz) & A2 (64.25MHz); parts of Europe and Scandinavia use Chs. E2 (48.25MHz), E3 (55.25MHz) & E4 (62.25MHz); Eastern European countries and Russia have Chs. R1 (49,75MHz) & R2 (59.25MHz) and Chs. Ia (53.75MHz) & Ib (62.25MHz) are used in Italy. The spots indicated in line 2 are for New Zealand 1 (45.25MHz), 2 (55.25MHz) & 3 (62.25MHz). Allocations for the USA are shown in line 3, Ch. A-2 (55.25MHz), A-3 (61.25MHz) & A-4 (67.25MHz) and line 4 has the Chinese channels C1 (49.75MHz), C2 (57.75MHz) & C3 (65.75MHz).

### DXing

Over the years readers have proved that it is possible to receive smeary and distorted pictures from Australia,

China, New Zealand & the USA, in the UK, on the frequencies shown, at times when the upper ('F2') region of the ionosphere is disturbed. Also verv strong pictures from Europe, Italy, Ireland, Scandinavia and Russia can be received while sporadic disturbances are taking place within the 'E' region of the ionosphere. This is known as Sporadic-E, which can occur at anytime during the period of May to September with peak activity in June and July.

These events often begin and end suddenly and usually last for several hours. The most vulnerable frequency subject to Sporadic-E is around 50MHz., Therefore it is worth keeping a watch around the figure 2 on your dial because, at this point, Chs. E2 and R1 are so close together (48.25/ 49.75MHz) that you should see the start of an event and quickly know whether the pictures are coming from the direction of Scandinavia or Russia, or both. When it's both you have some very careful tuning to do!

Higher in the spectrum, Bands III (175 to 230MHz), IV (471 to 608MHz) & V (615 to 856MHz) are also, like Fig. 1, divided into channels, however, for precise details it is best to refer to the latest edition of a publication like the WRTH. Under normal atmospheric conditions signals in the v.h.f. Bands I and III travel further than those in the u.h.f. Bands IV and V. Note, I said 'normal' but, when a region is disturbed, signals behave very differently and are often seen at 10 times more than their intended range. That's where the DXer comes in, but do remember, the paths of signals transmitted in Band I are influenced by the 'F2' and 'E' regions of the ionosphere while those in Bands III, IV & V are subject to variations in the troposphere and that means the weather. Please keen all this in mind while you read the following reports from other television enthusiasts.

### **Band | Reports**

Between 1735 and 1835 on January 12 Lt. Col. Rana Roy (Meerut, India) received pictures from Russia, on Ch. R1, via a Sporadic-E opening. In this hour he saw dancing and pop-music, a marine film, interviews with a Bishop and Boris Yeltsin Fig. 2 and a news reader with a new ident on the top left Fig. 3. With some difficulty, during an 'F2' opening, Simon Hamer (New Radnor) identified pictures from Dubai and Iran on Ch. E2, at 1230 on March 12 and John Woodcock (Basingstoke) received pictures from Holland (NED1), on Ch. E4, for several hours on the 4th.

### **Picture Archives**

To give new readers an idea of what to expect during Sporadic-E and tropospheric openings, Bob Brooks (Great Sutton) and David Glenday (Arbroath)

42	44464850	52545658	86062.	.646668
Ch	annel Idents.			
1.	A, A0, E2, R1,	B, Ia, E3, A1,	R2, C,E4	,Ib,A2
2.	NZ1	NZ2	N	Z3
3.		A-2	A-3	A-4
4.	C1	C2		C5

### Fig. 1.

sent photographs of a station ident from Spain (TVE) Fig. 4 and a test-card from Germany Fig. 5.

### Weather

"The weather is pleasant now and in a months time we should be having warm weather. The temperatures here are between 26°C in the day and 12°C at night," wrote Rana Roy on March 12. The slightly rounded atmospheric pressure readings for the period February 26 to March 25, Fig. 16, were taken daily, at noon and midnight from the barograph that sits on my office mantelpiece at my home in Sussex. During March, I recorded 2.55in of welcome rain with over 1.0in falling in the last three days. This compares with 0.19in and 4.14in respectively for the same periods in 1990 and 1991.

### **Tropospheric**

The main tropospheric opening was on March 4 & 5 which Richard Gosnell (Swindon) reports was about 24 hours long. "There had been an anticyclone of about 1030mb [approx.30.4in] for 2 or 3 days," said Richard, adding, "This event had surprisingly warm air at the surface around 9°C over S. England at 1200 on the 4th". David Glenday (Arbroath) received test-cards and station idents from Denmark (TV2) and Germany (ZDF) on several spots in the u.h.f. band on the 5th.

On the same evening, Simon Hamer, received pictures from Belgium, Eire, France and Holland on the v.h.f and u.h.f. bands. On the 4th, David Ashley (Norwich) by patiently tuning his PYE 2040 portable, coupled to a high-gain distribution amplifier and a fixed antenna directed toward the Tacolneston transmitter, logged pictures from Belgium (BRT TV1 & TV2), Denmark (TV2), Germany (West3 & ZDF), Holland (NED1, 2 & 3) plus Central, on Ch. 61, from Waltham, mixing it with HTV from Mendip. Next morning, before the opening faded out he logged Denmark, Holland and Wales (HTV),

Richard Gosnell received weak signals, in Band III, from Ireland at 2254 on the 3rd and from France and Ireland during the evening of the 4th. John Sitton, using a Philips ART20 with an indoor antenna, added Norway to his u.h.f. score at 1900 on the 7th.

While tropospheric openings were | Fig. 6: Pakistan.



Fig. 2: Russia.



Fig. 3: Russia.



Fig. 4: Spain.




Fig. 5: Germany.






Fig. 7: Baluchistan.



Fig. 8: Via Eutelsat II F1.



Fig. 9: Via Eutelsat II F1.



Fig. 10: Via Eutelsat II F1.



Fig. 11. Swiss SSTV.



 Fig. 12: Austrian SSTV.
 Car

 Short Wave Magazine, June 1992



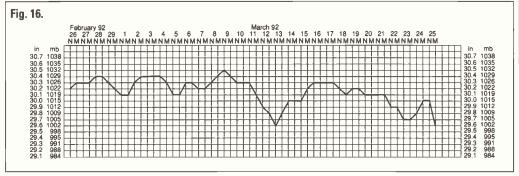
Fig. 13: English SSTV.





Fig. 14: Hungary.

Fig. 15: Sweden.



in progress, Rana Roy logged a caption (PTN) Fig. 6, from Pakistan TV on Ch. E11, at 0730 on January 3, a testcard from an unidentified Pakistan transmitter on Ch. E7 at 1635 on February 2 and saw a religious programme Fig. 7, from Mari (Baluchistan) on Ch. E8 at 1700 on the 26th. During the morning of March 6, Rana received pictures from Bhatinda (Ch. E12), Bhawalpur (Ch. E10), Delhi (Ch. E5), Faisalabad (Ch. E6), Kasauli (Ch. E6) and Jalandhar, with overlapping signais from Agra on Ch. E9. Breakfast TV and live cricket were among the programmes he watched.

With the return of much drier and settled weather today and a high ridge west of Ireland building up to a maximum this afternoon, I decided to try a bit of DXing," wrote George Garden (Edinburgh) on April 4. He approached the foot of his usual spot, high on Cairn O' Mounth and found a sign saying that the road was blocked by snow. So, he headed for the coast and parked in an an old road, not widely used, which gave him plenty of freedom to experiment with antennas and equipment from his pick-up truck. George was very keen to see the St. Helens/ Warrington live rugby match which he knew was a Granada production for ITV and was going out on 3 channels, 23, 49 & 59. By changing around the vertical and horizontal mode of his antenna, he received, often 'as good as a local', Borders TV and Tyne Tees TV and logged signals from Chatton, Eyemouth & Selkirk. However, his greatest surprise came at 1610 when he found that a fading black and white BBC2 picture, 'coming in waves' with sound at times, on Ch. 34, originated from the Caldbeck transmitter near Carlisle.

### Satellite TV

"It's a treat to see some stations we get during trops, duplicated to Astra", wrote Simon Hamer who, having installed an Astra satellite system has seen the Dutch RTL4 and the German ARD1 PLUS, NDR3, RTL PLUS and SAT1. Over in Holland, **Peter de Jong** (Leiden) received, in good colour, a test-card, **Fig. 8** and a couple of captions, **Figs. 9** and **10** from Deutsche Welle, via Eutelsat II F1 on April 1.

### SSTV


During March, David Glenday received several slow scan signals from stations in Germany around 14.230MHz. One transmitted the face of a tiger and another a photograph of the operator. Peter de Jong received a 'CQ' caption from a Swiss station, Fig. 11, during the late afternoon of the German contest on March 21. Among the slow-scan pictures copied by John Scott (Glasgow) during the month prior to April 5, around 14.230MHz, were various captions from stations in Austria, Fig. 12, England, Fig. 13 and France and a variety of 'CQ' captions from competitors in Czechoslovakia, Germany, Hungary, Fig. 14, Spain and Sweden, Fig. 15, received during the IVCA SSTV contest.

### **Early Transmitter**

I have a request from **Brian Head**, a researcher for The Royal Navy Submarine Museum, at Gosport, for a photograph of a Poulsen Arc unit and/ or a transmitter using that type of signal generator. Any help that you can give will be much appreciated by Brian, at 2 Winchester Drive, Pinner, Middlesex HA5 1DB.



Godfrey Manning G4GLM c/o The Godfrey Manning Aircraft Museum, 63 The Drive, Edgware, Middlesex HA8 8PS



This time it's the turn of Hawkinge, near Folkestone in Kent. In fact, this aerodrome is no longer active but, owing to its heavy involvement in the last War, it is of important historical significance. The plan is for 500 houses plus the inevitable industrial units, along with the necessary access roads. An outstanding feature of Hawkinge is a Battle of Britain Museum which is on the site, and the development would encroach right up to this and spoil its amenity.

Do you feel strongly enough to support a campaign to stop the development? If so, please write to Brenda Brooks (Seymour Place, 28 High Street, Wingham, Kent CT3 1AB). While you're at it, ask for a list of the aviation books that she sells.

### **Museum Piece**

Another Museum is to be found at Brooklands. Once the birthplace of British motor-sport, and later aviation, Brooklands at one time had an active aerodrome and was the site of a British Aerospace factory. Now, only the Museum remains although this includes aircraft ranging up to VC-10 in size. This latter was actually flown in.

Non-flyable, at least not in the true sense, is the Link Trainer Type AN-T-18 that dates from about 1942. Julian C. Temple (Brooklands Road, Weybridge, Surrey KT13 0QN. Tel: (0932) 857381) is the Curator of Aviation and Industrial History. If you can supply technical data and/or a source of spares for the Trainer then please contact him.

### Information Sources

Let me help Leighton Smart GWOLBI/ GW20049 (Trelewis) who wrote to the 'Letters' page in April. Where can he buy a list of n.d.b.s that will enable location to be found when only the callsign is known? I recommend the RAF *Flight Information Publication* and in particular the *En Route Supplement British Isles and North Atlantic*. There is also a *Northern Europe*volume. Both have a 'Navigational Aids by Identification' section. These are sold to the public by 1 AIDU, RAF Northolt, West End Road, Ruislip, Middlesex HA46NG (Tel: 081-845 2300 ext 209).

For airways charts and information on individual aerodromes, Aerad Customer Services are as good as any. Order from Building 254, PO Box 10, London (Heathrow) Airport, Hounslow, Middlesex TW62JA (Tel: 081-5620795). When you place your first order, ask Fokker Triplane replica.

for the Legend Booklet which explains the chart symbols. If you're lucky, you might be able to persuade them to send you samples of the company's other products.

To complete the list of main aeronautical information suppliers, there is also Jeppesen. Although this American company's European office is in Germany you can order via Oxford Airport Shop, Oxford Airport, Kidlington, Oxfordshire OX5 7RA (Tel: (0865) 841234, it answers as 'CSE Aviation').

Whereas the CAA also produce charts, they mainly seem to find application in producing the information listed above. Rarely are they found on the flight deck itself and I think they tend to be a little expensive for nonprofessional purposes. You might, though, avail yourself of four free charts: RAC 3-0-1; RAC 5-0-1; RAC 5-0-1.1 and RAC 5-0-2. These cover the various allocations of UK airspace types and show hazardous areas, etc. Why not obtain, study and see what you can learn from them? A self-addressed reply label saves time and is appreciated when you write off for your charts to: Chart Room, CAA House, 45-59 Kingsway, London WC2B 6TE (Tel: 071-832 5569). CAA publish or distribute other aeronautical documents, so write to Printing and Publication Services, Greville House, 37 Gratton Road, Cheltenham, Gloucestershire GL50 2BN (Tel: (0242) 235151) and enclose a reply envelope (with postage paid for 100g) asking for their Publications Catalogue.

### **More About NDBs**

This issue has become an impromptu n.d.b. speciall Dave Logan G4EZF (Hyde, Cheshire) would also benefit from the RAF publication mentioned previously. He had difficulty locating various beacons, so here they are by identity, along with location. The frequencies I give (in parenthesis, all kHz) are the official 'precise' allocations, and may be slightly different if read off a receiver due to various small tuning errors. BAE (325) Manchester (Barton); HAW (340) Hawarden (locator); LPL (349.5) Liverpool; MCR (388) Manchester (locator); ME (396) Manchester; OLD (344) Oldham; WFD (380) Woodford and WHI (368.5) Whitegate.

Locators are low-powered n.d.b.s along an approach path, often at the i.l.s. outer marker. Being short range, they are not recommended for *en-route* navigation. OLD is at N53°33.3' W02°03.0' which puts it on the northeastern fringe of the Manchester conurbation.

RAF Finningley, near Doncaster, has FY (408.5) which is located on the aerodrome. There's no difference between civil and military use of n.d.b.s. Finally, LEC (319) isn't an n.d.b. at all! This historical curiosity is the Consol station at Stavanger, Norway, and was fully described in the July 1991 issue.

## Frequency and Operational News

The CAA *AIC* 28/1992 lists widespread changes to coastal n.d.b.s. Although primarily intended for marine use, those listed in the *AIC* have sufficient range to be suitable for aeronautical navigation. The new plan affects much of Europe and is too detailed to list here but, if you have difficulty with any particular identification then do please write in and I'll try to print the details here. Importantly, each beacon now has its own frequency and all radiate unmodulated c.w. callsigns (so a b.f.o. is now needed).

GASIL (3/92), also from the CAA, announces 124.675MHz, a new approach frequency at Humberside.

Frequency-collector **Tim Christian** (North Walsham) sends local news about Norwich. The approach frequency is now 118.475MHz, after which the arriving traffic is handed off to the tower. Air craft transitting the zone but not landing are controlled by radar on 119.35MHz. Tim, who makes a point of keeping up to date with changes in frequency assignments, expects company operations (flight regularity) channels to appear above 136MHz eventually.

Did you know that all aeronautical radio transmissions falls into one of six categories? They are: Distress (i.e. 'Mayday'), Urgency (i.e. 'Pan Pan Pan'), safety (which is ordinary air-traffic control), Flight Regularity (company operations), Direction Finding and Meteorological.

Tim has been reading Unfriendly Skies (Revelations of a Deregulated Airline Pilot) by Capt. 'X' and Reynolds Dodson, ISBN 0 7474 0671 5 (Sphere Books). Tim doesn't say if this has put him off flying!

Low-flying helicopters make prison staff nervous! In Northern Ireland there previously were prohibited areas at Bessbrook, Crossmaglen, Forkhill and Newtownhamilton. These areas prevent helicopters from flying low over the associated prisons. Now these four areas have been replaced by one allencompassing larger area, called EG P436 South Armagh. It extends from the surface to 2500ft altitude (QNH) and is fully described in AIC 23/1992. Mainland prisons are listed in AIC 30/ 1992 but in this case there is no prohibited area - just a 'request' to avoid operating helicopters below 2000ft altitude when within 0.5nm of the prison.

### Scottish Airways

Local knowledge from Tom Wylie GM4FDM (Strathclyde) was held over from last issue. I am now able to summarise this, and I'm sure that all h.f. enthusiasts will be interested. Many North Atlantic tracks require that traffic overflies Scotland when going between the Oceanic entry/exit point and the London terminal. Typically, aircraft call Shanwick on 5.616MHz if registered west of 30°W, otherwise they call on 5.649. For routes too far north to be on the organised track system, 4.675MHz is likely. Inbound flights than call Scottish 135.85MHz at 10°W; the route is normally via Dean Cross and Pole Hill, with control handed off to LATCC on 131.05MHz at Dean Cross.

Glasgow and Prestwick arrivals remain with Scottish, changing to 127.275MHz on passing FL240. Note that 'QSY' is no longer used on the air - the correct phrase for calling up a new frequency is now 'Changing to'. Edinburgh arrivals often call 128.5MHz. Eventually, the flights are handed off to their respective destination terminals.

ed CONTINUED ON PAGE 56 ➡ Short Wave Magazine, June 1992

# IT'S AMAZING WHAT YOU CAN PICK UP FROM THE BBC WORLD SERVICE.



To get the best out of the BBC World Service, whether you are listening at home or travelling abroad, you need London Calling, our comprehensive monthly guide to programmes and frequencies.

For your subscription of just £12 you can also pick up one of three highly attractive free gifts – a sturdy

nylon travel holdall, a golf umbrella or a handsome World Service tie.

Fill in and return the coupon or

call us on 071-257 2211.



Please send me my free gift and start my London Calling

subscription immediately. Annual subscription costs £12 cheque payable to "London Calling" or by credit card. Please debit my Barclay, Visa, Access, Mastercard, Eurocard, Amex (cards) Card/No.\_\_\_\_\_\_\_ Name \_\_\_\_\_\_\_ Expiry date \_\_\_\_\_\_\_ Signature\_\_\_\_\_\_ (This offer is open to persons aged 18 and over.)

		Postcode	Date	
Plea	se tick the free	e gift you would	like to receive; A	1/SW/6/92
	Tie	Holdall 🗌	Umbreila	
Plea	se allow 6-10 w	eeks for your gift t	o arrive. Offer ends	1/7/92



# AOR – ALL IN ONE

The **AR1500** is the World's first true compact hand-held wide range receiver offering SSB as standard and has arrived in the UK. Coverage is from 500kHz all the way to 1300MHz without any gaps in the range. Channel steps are programmable in multiples of 5kHz and 12.5kHz up to 995kHz, the BFO will allow tuning between these steps for SSB operation. All popular modes are provided NFM, WFM, AM and SSB (USB, LSB and CW) with the BFO switched on.

The receiver is supplied with a comprehensive selection of accessories: DA900 wide band flexible aerial, NiCad pack, Dry battery case (for use with 4 x AAA alkaline cells), Charger, DC lead fitted with cigar lighter plug, Earphone, Soft case, Belt hook, 5 metres (approx.) of aerial wire terminated in a BNC connector for shortwave reception and Operating manual.

Versatility is excellent. The AR1500 may be powered from it's internal NiCad pack, spare dry batteries may be carried for extended operation and used with the dry battery case, the set may also be plugged directly into the cigar lighter socket of a motor vehicle (external input range 11 - 18V DC).

Although offering a long list of facilities and operating modes, the receiver remains easy to operate. Many facilities have been carried across for the well proven AR2000 receiver. The AR1500 has a new `automatic memory' feature which automatically stores busy channels from search bank 9 into the 100 memory channels of scan bank 9.

There are 1000 memories in total arranged in 100 memories x 10 banks, there are also 10 additional programmable search banks. Each memory will store frequency and mode (NFM, WFM or AM - not SSB) the search banks will also store the step increment. There is a massive EEPROM memory store for all memories and search banks so that no backup battery is required. The memories may be over-written time and time again.

The display often provides `prompts' for selected operations such as a flashing "CH" to invite the user to key in a new memory channel number. All information such as frequency, mode (except SSB), channel etcetera is presented via an easy to see Liquid Crystal Display (LCD). The display is fitted with a switchable light to increase visibility in areas of low level lighting.

The AR1500 can meet a number of requirements to satisfy Airband or Marine enthusiasts, Professional off air monitoring and of course casual listening too. The World's shortwave and Amateur bands can be monitored, even the longer range Oceanic Airband and ship to shore. Of course the performance of this compact hand-held receiver can not be directly compared to that of the AR3000A or dedicated General Coverage Receiver.

Amazing value, all for an extremely attractive.

### Recommended Retail Price of £279.00 including VAT.

The popular **AR2000** receiver continues. It has not been replaced by the new AR1500 receiver, the AR2000 remains a firm favourite with listeners and enthusiasts. Features include coverage from 500kHz - 1300MHz and reception of AM, NFM & WFM.

### Recommended Retail Price £269.00 including VAT.

The **AR3000A** base/mobile receiver is an evolutionary step forward from the highly acclaimed AR3000, many major improvements have been implemented at the requests of enthusiastic

listeners and commercial organisations. Search and scan speed has been increased to an unprecedented maximum of 50 increments per second.

Your listening horizons are truly extended with receive coverage from 100kHz all the way up to 2036MHz without any gaps in the range. The AR3000A offers

the widest coverage on the market today with a high level of performance and versatility from long wave through shortwave, VHF and onward to the upper limits of UHF and SHF.

Not only will the AR3000A cover this extremely wide range it will allow listening on any mode: NFM, WFM, AM, USB, LSB AND CW.

The high level of performance is achieved by using 15 band pass filters before the

GaAsFET RF amplifiers unlike other receivers which may rely largely on broad band amplifiers.

This ensures high sensitivity through the entire coverage with outstanding dynamic range and freedom form intermodulation effects.

An RS232 port is provided enabling full remote control via most computers. A rear panel switch changes control between the keypad and RS232 port. Two commercial IBM compatible software packages are available... ACEPAC3A & AOR Spectrum Coordinator.

The AR3000A is powered from 13.8V DC, a suitable mains power supply is provided with the receiver. Other accessories include a telescopic whip, DC lead and comprehensive operating manual.

Recommended Retail Price £765.00 including VAT.




If you are unable to obtain supplies of AOR products from your local dealer, you may order driectly – we have a fast mail order service.

Please send a large S.S.A.E. (34p) for further details.

**AOR**<sup>TM</sup> AOR (UK) LTD. Room 2, Adam Bede High Tech Centre,

Derby Road, Wirksworth, Derbys DE4 4BG. Tel: 0629-825926 Fax: 0629-825927 A subsidiary of AOR Ltd Japan E&OE





### Alan Gardener PO Box 1000, Eastleigh, Hants SO5 5HB.

recently had the opportunity to try out the latest version of AOR's top of the range scanner, the AR3000A. I don't want to describe all the facilities that are available, as I would guess that many of you have already seen, tried or purchased an AR3000. Instead, I will concentrate on the improvements that AOR have made.

At first glance the 3000A looks very much like its predecessor, the only outward sign of any major difference is the new liquid crystal display. This now occupies most of the upper portion of the front panel and replaces the l.e.d. memory bank and alarm mode indicators on the 3000. The right hand side of the display has two small press buttons which are used to select the dial tuning rate. On the rear panel a new switch has been added to enable the remote operation via the RS232 port. This is a vast improvement on the original method of selection which involved connecting one of the RS232 pins to ground. All the remaining controls are in the same position as before.

The next surprise is the rotary tuning knob, this no longer has mechanical 'click stops' and is therefore much smoother to use whilst tuning across the short wave bands. The tuning rate can be altered with push buttons to either tune at increments of 10 times the selected step size, or by pressing a 'slow' button the knob tuning rate is reduced by a factor of 5. The buttons operate independently so you can optimise the tuning rate for the reception mode in use. I must say that I found the 'smooth' action made tuning across the short wave bands much more enjoyable, but it does become rather tricky when tuning across the v.h.f. and u.h.f. bands which tend to be channelised so, I would suggest using the 'slow' rate during this type of operation.

One minor point is that if the x10 tuning rate is selected before a change of mode or memory bank is attempted with the tuning knob, the speed is so great that it is practically impossible to make select the correct option. As an alternative the up and down buttons can be used, butthere is still atendency to catch the knob with your finger. I would like to have seen the x10 facility automatically disabled and the 'slow' facility enabled whilst the knob is required to select options.

Looking at the scanning functions the receiver still has 4 banks of 100 memories and 4 separate search banks, however it now has the ability to lock-out up to 100 separate frequencies in each search bank. The lock-out frequency being stored with only two button presses. This is much better than the original 3000 which only has the provision to lock out 48 frequencies in total, and requires a large number of button presses to enter each one. The contents of all the memories can now be cleared, and the microprocessor control system reset from the front panel by holding down 3 and 6 on the key pad whilst switching the power on.

The scanning rate has also been increased to a very rapid maximum speed of 50 channels per second, this really does eat up the MHz when used in the search mode, and what's more it still manages to stop on active frequencies. In addition it is now possible to programme in a 'Priority' channel sampling rate of up to 19 seconds, 'Delay' period of up to 9 seconds and finally a 'Pause' time of up to 60 seconds, all of which make it a joy to operate.

The rear panel still sports the 25way 'D' connector for remote operation, and the ASCII command set has heen modified to make it easier to use. The S-meter readings now have to be requested instead of being sent continuously, this is an improvement as it simplifies the software requirements enormously, opening the way for more users to experiment with automated control and logging programs. New commands also permit the selection of specified memory banks, input of pass frequencies, output of pass frequencies, current dial setting and finally control of the external tape recorder socket.

The technical performance and circuitry of the receiver is practically the same as its predecessor. The sensitivity, adjacent channel selectivity, blocking and intermodulation performance was practically the same as that of my own AR3000, however the signal to noise ratio when used for s.s.b. reception was slightly worse. This is probably due to modifications to the p.l.l. circuits which have been made in order to speed up the scan rate. The drawback being that it appears to have worsened the 1st oscillator phase noise performance slightly. This manifests itself when monitoring c.w. as a slight 'harshness' on the received signal, but in most cases this would not be noticeable under average short wave reception conditions.

I was very pleased with the overall performance of the new AR3000A. It is nice to see a manufacturer taking note of users comments and incorporating them into designs, no doubt many of these suggestions were made by professional bodies who will probably be purchasing the new model in vast quantities. My thanks to AOR (UK) Ltd for the loan of the review model, which will, unfortunately, have to be returned.

### **UK Frequency List**

This item should appeal to all of those readers who have requested frequency lists. It is a 74-page, A4 sized book called *The UK Scanning Directory* which contains hundreds of individual UK frequency allocations. The price is a little steep at £14.95, espe-



cially when you consider that 15 pages just contain cellular telephone frequencies and channel numbers. However the bulk of the information is very enlightening. Although most of it has been circulating for several years in various 'private' photocopied lists this is the first time to my knowledge that such information has actually been published and sold openly. The law seems a little vague in respect of the publication of frequency lists, and it would seem that any prosecution would have to be brought privately, however I don't intend this column to become involved in a legal test case!

Although some of the information in the book is incorrect or rather dated the vast majority of it is accurate, with entries including the majority of British Police, Customs, Fire and Ambulance service allocations along with duplex splits, callsigns and channel numbers as well as UKAEA, BNFL, GCHQ, MOD, USAF, Army, Navy and RAF base security channels. In fact enough information to finally convince most of the services concerned to switch to encrypted equipment.

I strongly recommend buying this publication before it becomes unobtainable (for one reason or another). For further information contact: Interproducts, 8, Abbot Street, Perth, Scotland PH2 0EB.

### Resonant or Wideband Antennas?

Returning to the theme of antennas once again, **John Bidgood** of Southampton asks if an antenna cut for a specific frequency more efficient than a wideband antenna?

Generally speaking I would say yes, especially if it consists of more than one half wave element. Examples of which would be omni-directional collinear or directional Yagi arrays. If it is a choice between a simple antenna such as a dipole and discone there is probably very little difference between the two, however the discone will give more consistent results over a much larger frequency range. Atu.h.f.,where you really need additional gain and the size of an antenna is not so much of a problem, I would suggest using a resonant antenna. Ideally this would be tuned to the centre of the band you monitor most frequently. This has the advantage of more gain than a discone or dipole at its resonant frequency and provides comparable results over much of the remaining band. If you monitor a wide range of frequencies the only wideband antenna with a reasonable amount of gain is a directional log-periodic beam. Although this should ideally be mounted on a rotator to get the best results, you can save some money by just leaving it fixed in the one direction. My log-periodic tends to remain pointing the same way most of the time, as I find that signals are often just as strong off the side of the beam as those received with an wideband omni-directional antenna.

### Improving Reception

Along similar lines, Philip Murphy of Co. Louth in Eire writes to ask if a pre-amp would improve reception of the ground controller at Dublin airport which is approximately 50 miles away from his location. Unfortunately Philip doesn't say what antenna he is currently using but he does mention his receiver, which is an AR3000. As I have said previously, the first line of attack is to use an antenna with more gain. In many cases this means changing from a discone to some form of Yagi or directional antenna. This usually makes a large difference in received signal strengths and gives a new lease of life to many receivers. Having improved the antenna the next step is to change the coaxial cable to the best you can afford, Westflex 103, Pope H100 or their Japanese equivalents being amongst the most popular. Only when you have the best antenna and coaxial cable should you consider using a pre-amp.

This works by amplifying or boosting signals which are fed through it. Unfortunately this also includes any noise generated within the amplifier circuit itself, so for it to make any improvement the signal to noise performance of the pre-amp has to be substantially better than that of the receiveritisfeeding. This is more usual with older models of scanner, or where there is a long cable run between the pre-amp and the receiver. However with most modern designs the only way to improve the performance any further is to have an excessive amount of gain in the pre-amp, which usually causes problems with receiver overload, especially if it is used in an urban area.

In Philip's case the sensitivity of his AR3000 is likely to be just about the besthe could obtain, and adding a preamp may not make much of an improvement.

### Space Shuttle Communications

He also asks about the NASA space Shuttle frequencies which are frequently listed as being 259.7, 296.8 and 279.0MHz (the latter is used for EVA), and wonders if any special antenna is needed to receive them.

No special antenna is required, just a large amount of luck. It is several years since I last heard the Space Shuttle. The u.h.f. allocations are only a back-up for the satellite based main communications system, which would now seem to fully operational. If the u.h.f. channels are in use, the Shuttle is in a suitable orbit and the u.h.f. antenna is facing towards the earth you will be able to hear it. I can remember one particular week, around eight years ago, when I could hear the Shuttle nearly every morning as I drove to work. The signal was very strong and it was possible to hear the whine of the Shuttle ventilation system in the background. These days it is more likely you will hear transmissions from licensed crew members in the 144MHz amateur band rather than on any of the u.h.f. channels. However I still live in hope, and keep all three channels programmed into the scanner memory bank reserved for 'specials'. One day I am sure it will prove worthwhile.

### Short Range Communications

The 49MHz band seems to be becoming increasingly active as more short range radio devices become available. The equipment is relatively low powered and being type approved it doesn't need a licence. A typical use of this band is for cordless baby monitors. These can be found in many High Street stores and usually operate on one of two channels at frequencies around 49.9MHz using n.b.f.m. The range is usually limited to around 100m with the supplied receiver but a lot greater range (over 1km in some instances) can be achieved with a better one such as a scanner. A lot depends on the number of monitors in use in a particular area, and the degree to which they interfere with each other.

What most monitor owners don't realise is that the transmitter has very sensitive audio stages and can relay almost any conversation or noise in the house. In addition, most owners tend to just turn the receiver off when the monitor is not required, which leaves the transmitter running 24 hours a day. I suspect most owners would be more than slightly concerned if they thought that their house was being bugged, butthis is exactly what is happening when they leave the baby monitor transmitter switched on. You don't even need a scanning receiver to receive these transmissions, any other baby monitor will do, providing the transmitter part is switched off and there are other baby monitors operating on the same channel in the vicinity.

I seem to remember reading that in America 'monitor' monitoring has become something of a hobby in its own right. This seemed to start when a newspaper published a story about the Police arresting a couple for drug dealing from their home after transactions were heard via their baby monitor on a neighbours' baby monitor receiver. I have yet to see any newspaper reports of similar happenings in this country - but I'm sure it's only a matter of time.

### 49MHz Transceivers

In addition to baby monitors a number of low power transceivers are also available from companies such as Tandy or Nevada. As well as the very cheap models with super-regenerative receivers which are mainly sold to children there are several more sophisticated models available. These are often used by motorcyclists as passenger/bike-to-bike intercoms or on building sites for co-ordinating activities. Most models only operate on a single channel using n.b.f.m. with a transmitter power of around 100mW, but new versions are becoming available with up to five channels fitted as standard. These are ideal if you need short range radio communications, or as one reader suggested, for nearby scanner owners to chatto each other. The most popular channels are A -49.830, B - 49.845, C - 49.860, D - 49.875 and finally E - 49.890MHz. Channels C to E are extensively used by baby monitors so A and B are probably the best choice if you want to try it. Why not leave the channels programmed into your scanner if you want to check out activity in your area.

### Long Range Cordless 'Phones

Whilst tuning across the 49MHz band you may occasionally encounter an illegal, long range, cordless telephone, particularly in the region of 49.29 to 49.8MHz, which lies just above the onsite paging allocation of 49.0 to 49.4875MHz. These phones have been imported in large quantities in the past and proved to be very popular in rural areas amongst the farming community. However, their numbers are now declining as the DTI gradually manage to track them down or restrict their sale. David Hibberd of Staffordshire wonders if any companies have produced legal versions of these phones since the DTI allocated two UK exclusive channels for this purpose last year. As far as I am aware none have been offered for sale so far. This is probably because with a market limited to just the UK the type approval procedure is likely to eat up any profit remaining after the development costs have been recovered. But I may be wrong - does anyone out there know of one?

That's all folks! Until next month -Good Listening.

Folland Gnat XR991.

Photo Christine Mlynek.

### Airband 52 🖛

Outbounds from the south are often in contact with Scottish on 135.85MHz when passing Pole Hill. At the sametime, oceanic clearance must be obtained from Shanwick on 123.95 (aircraft registered west of 30°W) or else 127.65MHz. At the Dean Cross v.o.r or, on UB4, the MARGO reporting point, many flights are allowed to track direct to their oceanic entry points and, on passing 10°W, will of course transfer to h.f.

Access to the Scottish terminals from the south is usually by the route Pole Hill, Dean Cross and Talla (all v.o.r.s) with a call to Scottish on 128.5MHz before hand-off to the arrival terminal. Southbound departures from Scotland again call 128.5MHz, but 126.25MHz is available for flights to Northern Ireland.

AIC

b.f.o.

CAA

C.W.

FL

ft

q

h.f.

ils.

kHz

GASIL

The next three deadlines (for topical information) are June 5, July 9 and August 7. Replies always appear in this column and it is regretted that no direct correspondence is possible. Genuinely urgent information/enquiries: 081-958 5113.

### Abbreviations

Aeronautical Information Circular	LATCO
beat frequency oscillator	MHz
Civil Aviation Authority	N
continuous wave (Morse)	n.d.b.
flight level	nm
feet	QNH
grams	
General Aviation Safety Information Leaflet	RAF
high frequency	v.h.f.
instrument landing system	v.o.r.
kilohertz	W

CC	London Air Traffic Control Centre
Z	megahertz
	north
b.	non-directional beacon
	nautical miles
1	altimeter pressure setting, reads height above
	sea level
	Royal Air Force
ŀ.	very high frequency
r.	v.h.f. omni-directional radio range
	west

Lawrence Harris 5 Burnham Park Road, Peverell, Plymouth, Devon PL3 50B



hile still waiting for the launch of a new METEOR weather satellite I was surprised to receive a picture on 137.40MHz during the evening of March 23. This frequency has previously been used predominantly by the Russian oceanographic satellites (the OKEAN series), and yet the picture was a normal METEOR infra-red image, typical of a class three craft (such as a new METEOR 3-6). The picture was from a north-bound satellite and so after noting the details and recording the a.p.t. (picture) signal I had a look at the current positions of all the recent Russian meteorological satellites.

METEOR 3-5 was quickly identified, and it was also transmitting on the same frequency during the next pass. Brian Dudman is one of a number of SWM readers who keep a close watch on the WXSATs, and he rang just after that pass to check METEOR operations with me. This confirmed my thoughts that there are probably several people who hear each new operation. John Henry of Nottingham also reported the 1345UTC pass of METEOR 3-5 on 23 March, as did a letter with an unidentifiable signature which asked about the satellite and mentioned hearing it during this earlier pass.

On that occasion METEOR 3-5 was only operating for about 24 hours, but on the morning of 9 April, I had another call from Brian announcing that ME-TEOR 3-5 had been heard again during the early hours and should be on for the 0826UTC pass. And so it was, still on 137.40MHz. METEOR 3-4 has remained on 137.30MHz and so there was no interference. By April 10 ME-TEOR 3-5 had again stopped transmissions.

Before this event, the last occasion when METEOR a.p.t. was received on this frequency was when METEOR 2-16 was operating a few years ago. **Peter de Jong** of Leiden in Holland sends me regular reports and often includes pictures as well. A METEOR picture of Denmark and on the side can be seen the on-board scanner's aperture and phasing bars which are shown well in **Fig. 3**. The aperture bars are six columns representing binary numbers which indicate the illumination level below the satellite.

### Ice Around Greenland

For those readers who don't have any equipment for decoding WXSAT pictures but who take an interest in what is going on, the seasonal melting of the south-east coast of Greenland is now visible. METEOR 3-4 has been providing dramatic pictures of the layers of ice as they break-up and melt with the start of spring. I have kept some pictures to help monitor the different melting rates of the various parts of Greenland but at 512Kb per picture, I haven't saved very many! The other well monitored area is the Gulf of Bothnia which almost always grows a thick layer of ice during the winter months. Several weeks of cloud have stopped me seeing this region until a few days ago when large areas of ice became visible.

imfo in orbit

### Mount Etna Erupts

In recent months I have mentioned letters reporting plumes of emissions from Mount Etna, and this was vividly confirmed when, during mid-April, the lava flow started to threaten local villages. It has been possible to see the plumes above Mount Etna, using all of the NOAAS and the METEORS. NOAA infra-red has provided dramatic 'heat' views during the night, and METEOSAT pictures also provide regular coverage of the island of Sicily in the C03 format pictures.

### **METEOSAT 3**

Transmissions have been unusually irregular from METEOSAT 3 which is still located at longitude 50°W, over the continent of south America. It is due to be drifted further west in due course so get your pictures now!

### Kepler Elements

In response to many questions about these elements, a month or two back I started explaining about the different parameters used in these sets. A letter from John Spencer of Cocklake in Somerset asks for further clarification of the Epoch. The example that I gave was 9212.2206774. In fact, it might have appeared slightly ambiguous because the important space didn't show up properly. It should have been printed as 92012.2206774 i.e., the 12th day of the year 1992. In normal English date form this is written as 12/01/92, but Kepler elements may use the American form where the month is given first, so the epoch becomes 01/12/92 as I showed in the example. More on these



### Fig. 1: Iceland, METEOR 3-4 from Roger Ray.

elements next month.

If you want some recent Kepler elements - particularly the WXSATs please write and enclose an s.a.e. If you are desperate for other Keplers do mention which ones - I sometimes have updated elements for other satellites. I'm sorry, but those not enclosing an s.a.e. cannot be helped.

### **BBS** Correction

The number of the RIG/Timestep BBS for Kepler elements was wrongly printed recently. The correct number is (0440) 820002. My apologies for the error.

### New Shuttle E lements

There will be a new Shuttle manifest shortly, following a change to the published launch dates. When I receive a copy it will replace the previous one and will be available to readers of this column if you send an s.a.e. The previous one can still be used if the elements are slightly modified.

### Letters

The decoding of pictures from the satellites is often used as a project by university and college students, and over the years I have received letters giving details of such projects from a number of colleges. Currently in his final year at University College, Dublin is **Sean Hopkins**, who is doing an electronic engineering course. Their system has recently been upgraded to



Fig. 2: Northern Europe, NOAA 11 from Matt Taylor.

decode METEOSAT data with Timestep's dish and receiver system, with output feeding a Maplin decoder and then into a '386' PC with SVGA monitor. Sean is writing the software, and asks about distinguishing the two side-by-side pictures from the NOAA satellites - which is which?

### **NOAA Channels**

Several other correspondents have also asked about the different pictures that the NOAA satellites transmit. Anyone who has seen a NOAA picture, whether day-time or night-time, knows that there are two different pictures (channels) side-by-side. During certain months of the year (February and November) one of the channels can be seen to change during a pass. In fact one picture permanently displays an infra-red image (channel 4), but the other channel may change from visible (during the satellite's day) into another channel during the night-time part of its orbit.

There is a further complication of course - NOAA 9 is different! At the present time it continuously transmits visible light pictures from channel 2 and infra-red from channel 4. This means that during the darker days of winter and late autumn one of the pictures is virtually blank.

The remaining NOAA satellites (numbers 10 to 12) transmit channel 4 infra-red continuously, and channel 3 (the water vapour section of infra-red) during the night, switching to channel 2 (visible) during the day.

If you have seen a picture of the electromagnetic spectrum (often used to illustrate the allocation of radio frequencies) you may be interested to know the actual frequency bands used by the sensors on these satellites.

### Sensor Wavelengths

Channel 1 (visible) 0.55 to 0.68 micrometres (microns) Channel 2 (visible) 0.725 to 1.0 mi-

crons

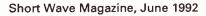
Channel 3 (water vapour) 3.55 to 3.93 microns

Channel 4 (infra-red) 10.5 to 11.5 microns

Channel 5 (infra-red) 11.5 to 12.4 microns

### Transmission Frequencies

I usually give these each month so that





info in orbit

newcomers can quickly identify the WXSATS. This time I will also list the beacon and h.r.p.t. frequencies. The beacons actually contain a considerable amount of information but not in an easily decodable form. They can normally be heard whenever the satellite is passing over your QTH. The high resolution pictures (h.r.p.t.) require a dish of about 1.2m diameter which has to track the satellite, and of course, special decoding hardware and software.

#### NOAA 9

a.p.t on 137.62MHz beacon on 137.77MHz h.r.p.t. on 1707.0MHz **NOAA 10** a.p.t. on 137.50MHz beacon on 136.77MHz h.r.p.t. on 1698.0MHz **NOAA 11** a.p.t. on 137.62MHz

beacon on 137.77MHz h.r.p.t. on 1707.0MHz **NOAA 12** a.p.t. on 137.50MHz beacon on 136.77MHz

h.r.p.t. on 1698.0MHz

Peter Burgess of Gloucester wrote to me about a problem that he has using tape recorded METEOR signals. I'm not sure how Peter decodes the signals but the METEORS are notorious for not having a stable sub-carrier frequency. For perfect synchronisation of a tape recorded METEOR signal you need to lock onto the phasing bars, rather than the varying sub-carrier. Class two METEORS such as METEOR 2-20 will not give a stable picture from a recording, unless the software uses the correct techniques. Class three METE-ORS, such as 3-4 have a stable subcarrier (2.4kHz) and so are as good as the NOAAS.

Mike Keeley of Bolton uses the Timestep PROsat receiver, pre-amp and crossed dipole, and tells me that he is getting good results, but the lack of a manual with Track2, the new satellite tracking program surprised Mike, though there is on-line help. As with all such programs, UTC (GMT) should always be used. I leave my DOS clock set to GMT permanently. Mike also asks me whether I have had any problems with PCSAT3 from Timestep. I haven't reviewed this program though I have had several requests for comments on it., I haven't had any significant problems with PCSAT3 but, as with all software, if a problem occurs the manufacturer will want to know about it. I would always suggest ringing them, since a quick response can usually be given.

### PC Noise

Brian Dudman has recently bought a new PC, a '386DX' running at 33MHz.. Sadly, Brian reports that the interference from his new computer is quite excessive, and stops him decoding live signals. That should not happen! I would recommend that Brian takes up the problem with the supplier because there are British Standards that specify maximum r.f. emissions. In environments where radio receivers are being used it is essential to check that a computer being considered for purchase, has a properly constructed metal casing, and ideally, ensure that the supplier will accept the return of the computer if it proves unsuitable for its intended purpose. Finally, Brian has sent me some excellent pictures from his new PROsatll software system, of which Fig. 4 is an example, though his original print is in colour. More will be included in future months.

### Dish or Yagi?

MrConnor of Harrow uses an ICS Met2 system with a PC running PROsatII software. He asks whether it is worth

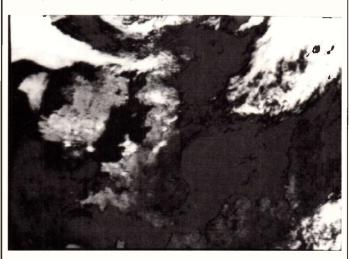
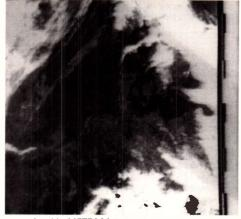


Fig. 4: NOAA 11, a sunny UK from Brian Dudman. Short Wave Magazine, June 1992



swopping his METEOSAT dish for a Yagi. In general, dishes usually give only a slight increase in signal, so if a Yagi is currently producing a good image (that is, one with minimal noise) then there may be no need to swop. In fact Yagis can be rather easier to use than a dish. If possible, I would suggest that a good low-noise pre-amp could be a better purchase than a dish.

Some more good photographs have been received from 'Info' readers. Matt Taylor of Woking used his (or father's?) Dartcom system to produce three photographs, of which one is included here. Matt also collected the weather map for that day for comparison purposes. Ron Harvey of Weston-super-Mare wrote to me with some more details of the BMK Multi decode software from Grosvenor Software. I hadn't heard of this software before so Ron has kindly sent me some notes. The program decodes utility signals such as RTTY, AMTOR, FAX etc., and so rather than invade my fellow columnist Mike Richards' territory I will just mention that Ron says that the program is very good but his comments and suggestions to Grosvenor Software remain unresponded.

Bev Marks of Battle in East Sussex has been short wave listening for some 36 years and currently uses an AOR1000 receiver which can tune into the WXSAT band of 137MHz. He is proposing to obtain some PC software to decode the pictures, so may I briefly remind anyone starting in this way that although the satellites can be heard quite easily, if you want to decode the picture data it is essential to have a suitable receiver, i.e.., one with a specially optimised i.f. bandwidth tailored for the WXSATs. It is possible to spend much money on good software etc., only to find that picture quality is poor because of unsuitable receiver design.

### **METEOSAT Primary Data**

METEOSAT (and the other geo-stationary weather satellites) transmit digital data which has a much higher resolution than our usual WEFAX pictures. WEFAX originates from the digital pictures after they have been degraded sufficiently to allow the transmission of a specific format to take place in a period of just a few minutes.

The first time that I saw METEOSAT primary data (asthis digital data stream is called) was some years ago at Plymouth Polytechnic, when I was shown around by Dr Graham Wade of their communications engineering departFig. 3: METEOR, Scandinavia from Peter de Jong.

ment. They were developing equipment to decode this primary data and I was very impressed with their work.

Out of interest, I made various enquiries around the country to see how much these systems cost, and found the typical range to be between £30000 and £90000. Then last autumn I was able to visit Timestep Weather Systems to see their various projects including the reception of digital data from METEOSAT. In early April I took delivery of their first PDUS system to be released, and a 1.8m dish. Until now, there were mostly professional Polytechnics and Universities operating PDUS systems, though some electronic experts, such as Peter Hayes, have built working systems.

The pictures that I am receiving, using the new dish, a P-HEMT preamp, METEOSAT receiver, card and software running in my new '386' computer are quite exceptional. I shall provide some pictures for this column shortly and I hope to produce a review of the equipment at some time.

As I have mentioned before, I welcome all information from WXSAT hardware/software suppliers about their new products.

### Frequencies

NOAAS 9, 10, 11 and 12 given above. METEOR 2-19 or 2-20 on 137.85MHz METEOR 3-4 on 137.30MHz METEOR 3-5 may use 137.40MHz. OKEAN 3 on 137.40MHz rarely on

### Reviews

My thanks to those correspondents who commented on the recent review of the PROSAT II software. I believe that a review of Track 2 will be published later. Do let me know of any areasthat you particularly want to see covered, though some requests are better aimed at the Editor!

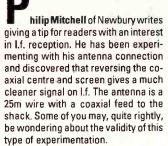
Many readers have sent in useful WXSAT and similar information. I retain the data in case other *SWM* readers request help, though it may not always be published here because of space limitations.

### Finally

PROSAT II upgrades are now available for (i) old Timestep equipment, (ii) All ICS MET2 systems and (iii) PC GOES users. Contact Dave Cawley of Timestep Weather Systems Ltd. Tel: (0440) 820040 for full details.



Mike Richards G4WNC 200 Christchurch Road, Ringwood, Hants BH24 3AS.



The reason why Philip's experiment has worked is related to the length of his antenna, A 25m antenna, although a good length for h.f. reception is well short of that required for l.f. signals. As an example, a half wavelength antenna for 130kHz would be 1.15km long! This needs to be considered with the reguirement for the antenna to ideally be at least 500m above ground! This is clearly difficult even for the commercial operator. If, like most of us, you're using a comparatively short antenna it's well worth taking a leaf out of Philip's book and experimenting. Obviously it's important to keep safety in mind so I would recommend you leave the earth connection well alone unless you're very confident. I'd be very interested to hear from other readers who've experimented with l.f. antennas.

A request for help next from Eric Simpson of Penrith. He owns a GX-2 FAX/SSTV unit that he runs with a BBC computer. Unfortunately, he's having a few problems getting the unit working. At the moment the best he can offer is a screen full of coloured dots! Is there anyone out there who can offer a helping hand? If so, please drop me a line.

David Thorndike of Reading has been left a Siemens Level Meter that's been converted to a receiver. David has asked what the meter would have originally been used for. Fortunately this is familiar ground for me as I've used one of these meters on many occasions in the past as part of my day-to-daywork. The main application of these high quality meters is the measurement of signal levels on land line and radio link based f.d.m (Frequency Division Multiplex) systems. The basic building block of these systems was a 4kHz speech channel. These were multiplexed in to groups of twelve channels occupying the frequency range of 60kHz to 108kHz. Five of these groups were subsequently multiplexed to make a Super-Group.

The final translation was made by combining sixteen of these Super-Groups into what was called a Hyper-Group. This Hyper-Group then contained nine hundred and sixty 4kHz channels requiring a total bandwidth of approximately 4MHz. This multiplexed signal was then transmitted over coaxial land lines between repeater stations or telephone exchanges. The basic 4MHz system survived for quite some time until it

became economic to combine three of these systems to make a 12MHz line system. It was for use these 12MHz systems that the Siemens 17MHz selective level meter was designed.

By using the Siemens meter maintenance and provision engineers could tune-in to any of the 960 or 2880 channels and take a precise measurement of the signal level. Because all the telephony channels were transmitted as s.s.b. signals, the Level Meter was simply a very accurate calibrated receiver. From this you can see that they have the potential to make a very good receiver. The main modification needed is to add a tuned front end to limit high power out-ofband signals from entering the first mixer. The only other addition is an audio amplifier to bring to low level audio signal up to a level that can bee applied to a loudspeaker.

If you've converted one of these measuring sets, I'd be very interested to hear of your experiences. Probably the best place to find these units is at radio rallies or government surplus stores. I would however, offer a word of warning before you part with your money. Spares for these units, if available at all, are likely to be very expensive. Because of this, secondhand measuring sets should be very cheap.

In his letter Dave also asks if any of the v.h.f. weather satellite images are re-transmitted on h.f. As far as I'm aware it's only the geostationary satellites such as Meteosat and NOAA that are re-broadcast. Probably the most reliable source of Meteosat images is Offenbach Meteo on 134.2kHz. However, if anyone out there knows different, please drop me a line.

Jack Baker of Bridlington is relatively new to short wave listening and is just starting out with utilities. He is

**DPA** weather chart.

running a Lowe HF-125 receiver with a 30m wire antenna and the popular ERA Microreader. He also has an interest in v.h.f. monitoring where he uses a Realistic PRO-2005. In addition to all this he has an Atari 520 STFM computer. To overcome the problems of the small display on the Microreader he'd like to feed the output of the ERA direct to the Atari. It's at this point that he's hit a problem - he can't find any suitable terminal software for the Atari. Can anyone help? If so, drop me a line and I'll pass on the details.

Another plea for help comes from **Bill Wilson** of Cramlington. He owns an Amstrad PCW8256 fitted with a serial interface and would like to use it for RTTY and SSTV reception. Unfortunately neither he or I know of any software for this computer. Once again, can anyone help? If you can, please drop me a line.

### **Bulletin Boards**

Over the pastfew months I've received several enquiries from readers asking about RTTY transmissions on 14.08MHz. These readers have stumbled across some of the many amateur bulletin boards that exist in the RTTY sections of the popular h.f. amateur bands. To the listener these services may seem rather odd, but they are generally well used by amateurs.

So what is a bulletin board, I hear you ask? In simple terms it's an electronic system for storing and recalling messages. A typical amateur system would comprise a computer that is left connected up to a RTTY terminal and transceiver. The bulletin board software will then automatically monitor the output of the RTTY terminal looking for a station sending the appropriate callsign. Once the callsign has been recognised the bulletin board software

1940 990 Vorhersage 1970 Satht 1970 Dublin B 1980 Satht 1980 S

1020

takes over and runs through an automatic response. In much the same way as a cash dispenser, the information is exchanged by the user going through a set of structured questions and answers. In addition to simple mailbox facilities the bulletin board also offers the facility to download computer programs in text form.

### Free Software

I have to admit I made a real blunder in the April 'Decode'. I listed a whole range of programs that Bill Nicoll of Aberdeen was offering freeto readers. What I failed to do was give details of the system Bill was using. So to put the record straight, the programs Bill has to offer are for the BBC Master Compact running a PK-232 terminal. The only disk format available is 3.5in. My apologies to all those readers who have been disappointed and especially to Bill for the inconvenience caused. Looking on the bright side, Bill has now had proof of the popularity of SWM!

### Swedish ARQ

This is not going to be an in-depth study, just an outline for those who've heard the term and wonder what it is! Well, as its name suggests its yet another variant of the basic ARQ or Automatic Repeat reQuest system. This particular variant has been developed for use by the Swedish diplomatic service. Being a synchronous Simplex ARQ system it's very like a simple SITOR system. The system operates between two stations one acting as Information Sending Station (ISS) the other as Information Receiving Station (IRS). I've used these two, slightly clumsy, terms solely because they've become the standard used in most documentation.

Instead of using the familiar SITOR alphabet (CCIR476-4) Swedish ARQ employs the ITA3 system. Another important difference comes with the repetition cycles employed. Whereas the SITOR system sends the message in three character chunks, Swedish ARQ has a number of options. The three prime repetition cycles are 3, 9 and 22 characters. This breaks down to give the following basic message timings:

Charac Total	ter Time	Pause
(ms)	(ms)	(ms)
210	210	450
630	270	900
1540	260	1800
	<b>Total</b> (ms) 210 630	(ms) (ms) 210 210 630 270

By the way, CRC is the acronym for Character Repetition Cycle.

For those who'd like to try their hand at receiving these transmissions here are a few active frequencies:

20.607; 20.6999; 20.9196; 20.9871; 23.0789; 23.593 & 23.5477MHz

These transmissions all use 100

Short Wave Magazine, June 1992





3. JIM CH-A4. Car mounting holder for handheld scanners- transceivers with BELT CLIP support. Safe and convenient use of scanner etc. in car, truck, boat etc. PRICE £7.00.

4. JIM BC-4H. Unique FAST Universal 4 hour + 14 hour Ni-cad charger. "auto-switch-off" timer (no more guessing). Ideal Fairmate, AOR, Yupiteru etc. Leads + 4 sizes of AA holders supplied. PRICE £19.50.

JIM SM-A1 High quality S meter for scanners CB. PRICE £26.95.
 JIM SM-A2 Signal meter for scanners CB. PRICE £16.00.
 Payment by postal order or cheque. Prices include postage

Further information on SSE products, send A4 SAE to:

SOLID STATE ELECTRONICS (UK) 6 The Orchard, Bassett Green Village, Southampton SO2 3NA Tel: (0703) 769598



# Weather Satellites

Timestep have been producing inexpensive weather satellite equipment for 7 years. Following our success in both the UK and North American education market, we are now bringing our expertise to the amateur satellite user. All of our equipment is designed, built and fully supported in Britain, by Timestep engineers.

Lawrence Harris uses Timestep equipment for his column in Short Wave Magazine. Les Currington who received the first Chinese Feng Yun image and presented it to Chinese Diplomats, also uses Timestep equipment.

### PCSAT III

This innovative package will receive NOAA, METEOR, OKEAN, FENG YUN, METEOSAT, GOES and GMS. All images are received automatically on any PC with CGA, EGA, VGA or SVGA display.

Zoom, Pan, Contrast Stretch, False Colour, and Laser Print are just some of the features this system offers. Extensive filtering and a precision A-D are used on an internal PC Half Card, for superior image quality.

Animation from Meteosat is no mere gimmick! The atmosphere is a fluid in constant motion. Follow the dynamic progress of storms and cloud cover, on up to 100 full frames continuously animated images!

The really important feature is the ability to display in 800 pixels 600 lines and 256 colours, all at the same time. Some other systems will display 256 colours but only in far less resolution. Nearly all VGA and SVGA graphic cards are supported.

Full Satellite Resolution is received and stored by the system in a massive 512Kb file. This enables the stunning image quality and image processing.

Only £199.00 inc VAT & postage

Upgrade for £99.00 and your PC GOES in exchange.

### Meteosat Receivers

Meteosat Yagi	£124.95
Metosat Preamplifier	£92.00
20m Meteosat cable	£16.00
Meteosat receiver	£199.00
PCSAT III cable	£9.95
PCSAT III system	£199.00

Complete Meteosat system as above only £640.00 inc.

### **Polar Systems**

We produce a professional scanning receiver for NOAA, METEOR, OKEAN and FENG YUN; and low cost antenna systems. INSTANT TRACK is the ultimate Polar tracking program for up to 200 satellites at £24.95 inc.

### Computers

We can supply PCs to any specification at really good prices. Call us if you need details or if you want to purchase a complete "turnkey" solution.

Call or write for a full catalogue.



# **RADIO SHACK**



### **AR3000A**

The latest full coverage receiver/scanner covering all frequencies from 100 kHz to 2036 MHz. Available from stock £765.00

## SCANNERS FROM RADIO SHACK

AR-950	Base/mobile scanner	£199.95
AR-2000	Series II 0.5-1300MHz, 1000 memories	£269.00
AR-1500	NEW - as above, with SSB	£299.00
AR-2002	25-550 & 800-1300MHz	£399.00
AR-2500	Base/Mobile 5-550 & 800-1300 MHz RS232	£419.00
AR-2800	Base/Mobile 0.5-600 & 800-1300MHz	£395.00
	ALL AOR PRODUCTS STOCKED	
PRO-38	10 Channel handy scanner	£79.95
PRO-2022	200 Channel search & scan	£199.95
PRO-2024	60 Channel search & scan )	£99.95
PRO-37	200 Channel SPECIAL PRICE UNTIL JANUARY 31 .	£169.95
PRO-2006	400 Channel 25-560 & 720-1300 MHz	£329.95
IC-R-1	Icom's min.100kHz-1300 MHz 100 Ch. scanner	£369.00
IC-R-100	High performance base/mobile	£485.00
IC-R7100	25-2000MHz high performance receiver/scanner.	£1120.00
BJ MK3	Black Jaguar	£179.00
DJ-X1	Alinco's latest	£269.00
UBC-2002	(LT 200 Channel Handy Bearcat	£229.00
	D Jupiter base/mobile station	
MVT-700	DLatest hand-held Jupiter	£279.00
HP-200E		
MS-1000	Nevada Base receiver	£279.00
R-535	Signal Airband Receiver	£199.00



### DRAKE R8 RECEIVER £965.00

HF-225	Lowe high performance compact receiver	£429.00
R-2000	Kenwood's HF receiver, 10 memories	
VC-10	VHF convertor for above	£165.00
R-5000	Kenwood's De-luxe HF set	£895.00
VC-20	VHF convertor of R5000	£170.00
FRG-8800	Yaesu HF Receiver	£649.00
FRV-8800	VHF convertor for above	£100.00
NRD-535	JRC-HF receiver	£970.00
IC-R71E	Icom HF receiver	£875.00
IC-R72E	Latest set, mains with internal battery pack	£589.00
IC-9000	The ultimate radio	£4080.00

Carriage free in U.K. Call us for our tax free export prices.

We will be pleased to quote you for anything you require in the communications and computer field. We are pleased to hear from you and see you. We aim to give you the attention you deserve, so please call before you come along.



Short Wave Magazine, June 1992

baud with a shift between 370Hz and 425Hz. According to the logs l've received, the best times to listen are between 1000 and 1600UTC. Mythanks to Robert Hall, Klingenfuss *Radioteletype Code Manual* and the Code 3 help files! If you'd like me to give a brief description of any other modes, just drop me a line.

### **DPA Press Transmissions**

Does anyone know what's happened to the 139kHz DPA transmission? The DCF39FAX transmissions are probably the most monitored of all the l.f. stations. The prime reason for this is the consistent signal strength combined with the interesting images. Ken Michaelson of Golders Green and John Igglesden of Horsham have both sent in charts received at the end of March. You should find an example of a DPA image in this column. Incidentally regular readers may have noticed my mistake in the April issue where I quoted the IOC as 288. It is in fact 352 sorry!

However, since April 1, the station has been conspicuously silent. The fact that transmissions stopped at the beginning of the month tends to indicate that the closure was planned and may well be permanent. Perhaps this is another example of a service migrating to the higher quality satellite system. If this is true, it's very bad news for **Noel Richins** of Derby. He was about to go out and buy a new FAX system primarily to receive DPA images.

If anyone out there has any details of the closure, I'd be very interested to hear so I can pass it on to other readers.

### **Confidential Frequency List**

Another new product for this month is the latest edition of *Ferrell's Confidential Frequency List*. This popular listing is now in its eighth edition and has adopted a new presentation style. The main change is that the book is now spiral bound with a generous metal spiral. This may seem a minor change but it makes the book a real pleasure to use.

One of my main criticisms of many reference books is that it's so difficult to keep them open at a particular page. The spiral binding completely overcomes that problem. The provision of such a generously proportioned binding means that you can even fold the book back on itself with no problems. It's this simple change that's completely transformed the convenience of this frequency list.

The content of the list has also been completely revised in response to requests from readers. The frequency coverage has been extended from the previous 4MHz down to 1.605MHz. This provides full coverage



Press photograph from DPA.

of the h.f bands. The list also covers all modes except broadcast and amateur so provides a useful reference for all forms of utility listening.

The frequency list takes up the lion's share of the book and covers 387 pages. The listing is extremely comprehensive giving full international coverage. Although this makes the book an excellent reference it can cause degree of confusion for the newcomer trying to find something to listen to.

The next largest section comprised a callsign index. Against each callsign was listed the location, type and mode along with a list of all the active frequencies.

In addition to these two core sections there were many other smaller sections with a wealth of useful information i.e. Frequency allocations, classified services, maritime service, callsign allocations, naval message indicators and a variety of useful charts.

So overall this new and much improved Ferrell's is well worth a look. It's available from the *Short Wave Magazine* Book Service, if you're quick you may even be able to catch last month's special offer.

### **AOR FAX Decoder**

I'm sure many of you will have noticed the recent adverts for a new FAX decoder from AOR. Although perhaps best known for their scanning receivers, the WX-2000 looks to be a very capable unit. Having got my hands on a review model I thought I'd give you a sneak preview. The full review will follow later.

One of the first points to note is that the WX-2000 is a self contained decoder. All you need is a receiver and 12V power supply. This level of convenience means that the unit will have an obvious appeal for the commercial user as well as the keen amateur.

To further enhance its convenience the WX-2000 features fully automatic image reception. This means that it recognises all the standard start and stop tone. The result is that, once tuned into a suitable station, it can be left unattended to get on with the business of FAX reception. For this to work successfully you need to have a receiver with very good frequency stability. The tuning of a FAX signal is critical if the best image quality is to be obtained. To simplify this operation the WX-2000 employs an l.e.d. bargraph tuning display. All you have to do is centre the signal on this display.

As I mentioned earlier the WX-2000 has a built-in printer to display the received images. The printer used was a thermal type and could be set to give either a sixteen-level gray scale or two-level black and white. For the reception of FAX charts the two-level option was by far the best. The sixteenlevel option came into its own when receiving photographs.

One big difference between the WX-2000 and many other decoders is its ability to decode a.m. satellite images. You still need a satellite receiver, but the audio output can be fed to the WX-2000 for decoding. This opens up a whole new world of polar orbiting satellite pictures to impress your friends with!

Your next question I'm sure is what do I think? Well, from what I've seen so far the WX-2000 seems to be very good indeed. The automatic reception has worked very reliably and the image quality when receiving charts is very good indeed. The resolution is good enough to allow all the important detail to be read. Photographs are ok but obviously limited by the sixteen-level grey scale. For more details and some examples look out for the full review. If I've already whetted your appetite you can contact AOR at: AOR (UK) Ltd at Room 2, Adam Bede High Tech Centre, Derby Road, Wirkworth, Derby. The phone number is (0629) 825926. My thanks to AOR for the loan of the review model.

### Frequency List

Here we go with this month's list which has been compiled thanks to contributions from: Robert Hall, **Day Watson**, **Andre Baertschi** and **Ted Rickett**.

As a point of interest, Day Watson has recently sentme a draft frequency list that's specially designed for newcomers. Rather than being compiled in frequency order, Day has listed the stations in operating time order. One of the most common complaints I hear from new listeners is the difficulty they have in finding active stations when using conventional frequency lists. This new list from Day should help to overcome that problem. In its present form, the list is restricted to RTTY and FEC stations but this could easily be expanded to include a few c.w. stations. In addition to the basic listing, Day has provided a few notes to explained some of the operating practices used.

### **Comments Please**

If you've any comments on this proposed list, I'd be very pleased to hear from you.

Getting back to this month's list, I've used the usual format, i.e. Frequency, Mode, Speed, Shift, Callsign, Time and Notes. If you'd like a copy of my standard frequency list then just sendthree firstor second class stamps to the address at the head of the column.

4.212MHz, ARQ, 100, 170, -, 1938, CR Marseille 5.7745MHz, FAX, 60, 352, LR026, 2351, **AP Buenos Aries - press** 6.446MHz, FAX, 120, 576, GYA, 1500, **RN** London 8.000MHz, FAX, 120, 576, GXH, 1507, USN Thurso 8.4285MHz, ARQ, 100, 170, ZSC62, 0620, Cape Town Radio 8.503MHz, c.w., -, -, SY1Z, 1841, SS Asphalt Leader 9.983MHz, FAX, 120, 576, ?, 2329, **Possibly Delhi Met** 11.476MHz, FAX, 60, 288, HMF52, 0011, KCNA Pyongyang press 12.874MHz, c.w., -, -, VCS, 2341, Halifax Radio 12.8985MHz, c.w., -, -, DAN, 0013, Nordeich Radio 13.397MHz, RTTY, 75, 400, DFZG, 0703, MFA Belgrade - press 16.34MHz, FAX, 120, 576, ZKLF, 0624, Auckland Met 18.1736MHz, RTTY, 50, 400, STK, 0601, Khartoum Airphotos 18.4884MHZ, FAX, 120, 576, -, 1200, SAAM Molodezhnaya Antartic 18.5537MHz, ARQ-E3, 100, 300, RFTJ, 0620, FF Dakar 19.592MHz, RTTY, 50, 400, -, 0653, ANSA Rome - press weather 20.734MHz, ARQ, 100, 170, -, 0709, UNID 22.6195MHz, c.w., -, -, VCS, 1543, Halifax Radio Antartica 23.0218MHz, Twinplex, 100, -, -, 1520, MFA Islamabad 24.4584MHz, ARQ-E3, 96, 400, FJY3, 1000, Dumont d'Urville



Brian Oddy G3FEX, Three Corners, Merryfield Way, Storrington, West Sussex RH20 4NS

### Medium Wave Chart

Long days and short nights may be ideal for those who enjoy the outdoor life, but they are not welcomed by long and medium wave DXers!

### Reports

Note: I.w. & m.w. frequencies in kHz; s.w. in MHz; Time in UTC (=GMT). Unless stated, logs compiled in the four week period ending April 1.

Some of the broadcasts received in Czechoslovakia during the evening (1750-2348UTC) were noted by **David Hertl** in Lenesice. Amongst his entries are the BBC on 198kHz, shared by Droitwich (500kW), Burghead (50kW) and Westerglen (50kW); also Atlantic 252 in Clarkestown, S.Ireland (500kW). David informs me that the performance of their Topolna transmitter is being considered and a reduction in power from 1500kW to 1000kW may be implemented.

Since the closure of Montala, Sweden on 189kHz, **Kenneth Buck** (Edinburgh) has noticed that a Russian station, possibly Tbilisi (500kW), can be heard on that frequency. By using a screened loop ahead of his receiver he has confirmed that the signal comes from the expected direction.

The signals from CJYQ in St.John's, NF on 930kHz are regarded by many transatlantic DXers as the pointer to propagation conditions. For several years now, **Eric Duncan** (St.Andrews, Fife) has monitored 930 each night from November 1 to March 31 until 0000UTC or later and his records show that this season has been one of the poorest he has experienced. The number of nights per month that he received CJYQ before 0000UTC was 1 in November, 20 in December, 16 in January, 1 in February, 25 in March. He says, "It is surprising that March proved so good. The outstanding feature of the season was the long periods when absolutely nothing was heard. Very few nights were good nights when a significant number of different stations could be heard".

Encouraged by his reception of CJYQ last month, Tim Bucknall (Congleton) has been searching the band. At 0130 he logged CJYQ as 33353, but he was disappointed by the lack of other DX signals. The key to success for **Ron Damp** in Worthing has proved to be the construction of the 'MW Hexagon Loop' designed by the late John Ratcliffe, see April 1989 *SWM*. Whilst testing the loop he heard CJYQ for the first time, logging it as 32232 at 0400. He also heard another Canadian station on 960, but it faded out before he could identify it and it didn't return.

Some nights, Jim Willett (Grimsby) found his DXing activities impaired by interference from a TV set owned by new neighbours. He used a giant 4m square fixed loop ahead of his receiver and logged CJVQ as SI0333 at 0020. At that time VOCM on 590, also in St. John's, was peaking SI0222. Later, CFRA Ottawa, ON became audible on 580, SI0222 at 0135. Two of New York's broadcasters were heard around 0150 - WINS on 1010 and WWRL\* on 1600. Both were SI0222. Although the Caribbean Beacon, Anguilla 1610 was SI0222 at 0135, signals from S.America were noticeably absent. (\*Subject to confirmation by QSt<sup>b</sup>).

Some of the sky wave signals from stations in N.Africa have also been reaching the UK after dark - see chart.

Further to the closure of some local radio m.w. outlets, you may have spotted my error in the April issue - it was, of course, the Trowell outlet of BBC R.Nottingham on 1521 that closed. R.Northampton are closing King Heath 1107. John Wells (East Grinstead) informs me that ILR R.Orwell and Saxon R. have amalgamated. It seems odd that their m.w. service via Foxhall Heath 1170 and Great Barton 1251 is now called 'SGR-FM'. Cyril Kellam (Sheffield) tells me that ILR

Listeners: A: Jana Arunachalam, Thumrait, Oman. B: Vera Brindley, Woodhall Spa C: Kenneth Buck, Edinburgh. D: Tim Bucknall, Congleton E: Ron Damo, Worthing F: David Hertl, Lenesice, Czechoslovakia.

Freq kHz	Station	Country	Power kW	Listener	Freq kHz	Station
520	Hof-Saale	Germany	0.2	D*,F,J*,K* F*	909	P. de Mallorca
526 531	Vatican City Ain Beida	Italy Algeria	5 600	K*	909 909	BBC-Lisnagarvey -Moorside Edge
531	Leipzig	Germany	100	C,F,J*,K,M*	909	BBC-Westerglen
531	Oviedo	Spain	10 150/50	J.K.	918	R.Inter't Madrid
540 540	BRT-2 Wavre Solt	Belgium Hungary	2000	C,J*,K,L,M*,P* F	918 927	R.Ljubljana BRT-1 Wolverter
540	Sidi Bennour	Morocco	600	J*,M*	927	Velke Kostolany
549	Les Trembles	Algeria	600	K,M*	936	Bremen
549 549	DLF Bayreuth Thurmau	Germany	200	C.J°.K.L	945 945	Liberec Toulouse
558	Valencia	Spain	20	J°	954	Brno
567 567	Berlin RTE-1 Tullamore	Germany	100 500	F°,J° B°,C,K,L	954 954	Al Arish RCE Madrid
576	Vidin	Ireland (S) Bulgaria	100	D ,0,N,L	954 963	Pori
576	Muhlacker	Germany	500	F		
576 585	Stuttgart Orf Wien	Germany Austria	500 600	C,J*,K*,L* F	963	Paris Tix Changeill
585	FIP Paris	France	8	K	963 972	Tir Chonaill Hamburg
585	RNE-1 Madrid	Spain	200	F*.J*.K*.L*.M*	972	M. de Lemos
585	Gafsa	Tunisia	350	K*	981	Alger
585 594	BBC- Dumfries Frankfurt	UK Germany	2 1kW/400	C,J* C,F,J*,K,L*,M*	990 990	Berlin BBC-Redmoss
594	Oujda-1	Morocco	100	K*	990	<b>BBC-</b> Droitwich
594	Muge	Portugal	100	B.	1062	Kalundborg
603 603	Lyon Koenigswihauser	France	300 20	K J*	1071	Praha Presov
603	Sevilla	Spain	20	K*	1071	Brest
603	BBC- Newcastle	UK	2	C,J*	1071	Lille
612	RTE-2 Athlone	Ireland (S)	100	C.K.L F*	1071	Rajkot
612 612	Lerida Tallinn	Spain Estonia	10 100	K*	1080 1089	Katowice Brookmans Pk
621	RTBF-1 Wavre	Belgium	80	C*,J*,K,L*,P*	1089	B8C-Westergien
621	Barcelona	Spain	10	K*	1089	Krasnodar
630 630	Dannenberg Viora	Germany Norway	100	C.F*,J*,M*	1098	Nitra RNE-5
630	Tunis-Djedeida	Tunisia	600	F*,K*	1107	AFN via Munich
639	Praha	Czechoslovakia		*لہ C,F	1115	Bari
639 648	La Coruna P. de Mallorca	Spain Spain	100 10	J*,K*,L*,M*	1125	La Louviere
648	BBC Drfordness	UK	500	J*,K*,M* B*,C,F*,J*,K,L,M,P*	1125	Stara Zagora Llandrindod Wel
657	Burg	Germany	250	F*,J*	1125	Tovarnik
657	Napoli	Italy	120	M*	1134	Zadar
657 657	RCE-2 Madrid BBC- Wrexham	Spain UK	20 2	J°,K°,M° J,L°,M	1143	AFN via Stuttgar RNE-5
666	Bodenseesender	Germany	300/180	F,J*,K*,L*,M*	1161	Strasbourg (F.Int
666	R.Vilnius	Lithuania	500	J*	1242	Marseille
675 675	Marseille Hilversum-3 Lopi	France	600 120	F*,J*,L C,H*,J*,K,P*	1251 1251	Marcali Huisberg
684	Hof-Saale	Germany	100	F	1260	VDA via Rhodes
684	RNE-1 Sevilla	Spain	250	D*,J*,K*,M*	1260	Szczecin
684 693	Beograd Berlin	Yugoslavia Germany	2000 250	F*,K*,P* D*,F,J*	1260	Valencia Neuminster
693	BBC-R5 Droitwick		150	C,F*,L,M	1209	Strasbourg
702	Banska Bystrica	Czechoslovakia	400	F°	1278	Dublin/Cork
702 702	Aachen/Flensb'g Monte Carlo	Germany Monaco	5 300	C J*	1287 1287	Litomysl/Liblice
711	Rennes 1	France	300	C*,J*,K,P*	1207	Melnik Kardzali
711	Heidelberg	Germany	5	D°,J*	1296	San Sebastian
720 720	Langenberg	Germany	200	F*.M*	1296	BBC Orfordness
720	BBC-Lisnagarvey Norte	Ireland (N) Portugal	10 100	C,M J*	1305 1305	Rzeszow Orense (RNE5)
720	BBC-R4 London	UK	0.5	K	1314	Kvitsoy
729	Leipzig	Germany	5	J.	1323	BBC Zyyi
729 729	RTE-1 Cork Oviedo	Ireland (S) Spain	10 50	C,J*,K*,L,M J*.K*.M*	1323 1332	R.Mos'w v Leipzi Brno (Domamil)
738	Paris	France	300	F, J*, P*	1332	Rome
738	Poznan	Poland	300	F,J*,P*	1341	Lakihegy
738 747	RNE-1 Barcelona Hilversum-2 Fleve		250 400	K B°,C,F°,H°لم°,K,L	1422	Heusweiler
141	THING SUIT-2 TIEN	rionalio	400	M° P°	1431	Dresden
756	Brunswick	Germany	800/200	J*,K*,M*,P*	1431	Nikolayev
756 765	BBC-R4 Redruth Sottens	UK Switzerland	2 500	K C*,F*,J*,K*,L,M*	1449	Squinanzo
774	Hradec Kratove	Czech	20	F	1467	BBC-R4 Redmos: TWR Monte Carl
774	Abis	Egypt	500	F*	1476	Wien-Bisamberg
774 774	BBC-Enniskillen San Sebastian	Ireland (N) Spain	1 60	J*,M K*,M* C*,F,J*,K*,L*,M*	1485 1485	AFN SER
783	Burg	Germany	1000	C*,F,J*,K*,L*,M*	1485	BBC-R4 Carlisle
783	R.Porto, Miramar	Portugal	100	7.	1494	Clermont-Ferran
7 <u>92</u> 792	Praha	Czech France	40 300	F	1494	St.Petersburg
792	Limoges Sevilla	Spain	20	J*,K K*,M* F*,J*,K*,L* J*	1503 1512	Stargard BRT Wolvertern
801	M'hen-Ismaning	Germany	300	F*,J*,K*,L*	1521	Kosice
801	Burgos	Spain	10	J* H*	1521	M. Hradiste.
810 810	RNE-1 Lugo SER Madrid	Spain Spain	20 20	J*	1530 1539	Vatican R. Rome Mainflingen
810	BBC- Burghead	UK	100	F*,1	1548	Trinc'lee(DW)
810	BBC-Westerglen	UK	100	C,G*,H*,J,K*,M,N,P*	1557	Nice
819 819	Toulouse Warsaw	France Poland	50 300	]*,M*	1566 1566	Nagpur Samen
819	San Sebastian	Spain	5	F*,K* K*	1575	Burg
837	Nancy	France	200	C*,J*,M*	1584	Tachov
837 846	R.Popular, Sevilla Rome	Spain Italy	10 540	J,K* B*,C*,F*,J*,K*,L*,P*	1584	SER R.Gandia
855	Berlin	Germany	100	B-,C-,F-,J-,K-,L-,P- F	1593	Langenberg
855	Murcia	Spain	125	J*,K*,L*,M*	1602	Zielona Gora
864	Usti nad Labem	Czecho	10	F	1602	SER R.Cartagena
864 864	Santah Paris	Egypt France	500 300	M* C,K,L*,M*	1602	Vitoria Vatican R
873	AFN via Frankfurt		300	C,J*,K,L*,M*,P*	1611 1620	Vatican R. Verona
873	Enniskillen	UK	1	J,M		
882	Wachenbrunn	Germany	250	F		
882 882	COPE Malaga BBC-Tywyn	Spain UK	5	J° M	Note 6	ntries marked * w
882	BBC-Washford	UK	100	C,J,K,L,P*		during daylight or
	Algiers	Algeria	600/300	F*.J*.K*.M*		
891						
	Hulsberg Pilsen	Holland Czech	20 40	J*,K* F		

Freq kHz	Station	Country	Power kW	Listener
909	P. de Mallorca	Spain	10	D*
909	BBC-Lisnagarvey	N.Ireland		M
909	-Moorside Edge	UK		F*,L,M*
909		UK		C
918	R.Inter't Madrid	Spain	20	J°.M°
918	R.Liubliana	Yugoslavia	600/100	F*
927	BRT-1 Wolvertem	Belgium		C,F*,H*,J*,K,L,M*
927	Velke Kostolany	Czech	40	0,1 ,11 ,0 ,N,L,191
936	Bremen	Germany		C,F*,J*,K*,M*,P*
945	Liberec	Czecho	6	L, F, J, K, N, F
945		France		C,F*,J*,K*,M*
954		Czecho	200	
	Al Arish	Qatar		J.
954				
954	RCE Madrid	Spain		J*,K*,M*
963	Pori	Finland	600	8*,C,H*,I,J*,L*,
		-		M*,P*
963	Paris	France		K*
963	Tir Chonaill	Ireland (S)		D,M
972		Germany		C,F*,J*,K*,L*,M*
972	M. de Lemos	Spain		8* 8°,F°,H°,K°
981	Alger	Algeria		
990	Berlin BBC Redmose	Germany		B,J*,M*
990	BBC-Redmoss	UK	1	
990	BBC- Droitwich	Uk	150	C*,F*,J*,K*,M*,P*
1062	Kalundborg	Denmark	250	C•.F•.J•.K•.M•.P*
1071	Praha	Czech	60	F.1*
1071	Presov	Czech		F*
1071	Brest	France	20	J*,K,M*
1071		France		B*,F*,M*
1071	Raikot	India	1000	A
1080	Katowice	Poland	1500	F°, J°, P°
1089	Brookmans Pk	UK		F.LM
1089		UK	60	C
1089	Krasnodar	USSR	300	J*
1098	Nitra	Czechoslovakia	1500	F,M*
1098	RNE-5	Spain	10	J°,M°
11056		Germany		F°,J°,M°
1115	Arn via Munich Bari		160	19 849
	D. C. C.	Italy	20	1 * K
1125	La Louviere	Belgium	20	J*,K C*
1125	Stara Zagora	Bulgaria		
1125	Llandrindod Wells			M
1125	Tovarnik	Yugoslavia		F.
1134	Zadar	Yugoslavia	1200	F*, J*, K*, L*, P*
1143	AFN via Stuttgart		10	F°,J°,M*
1152	RNE-5	Spain	10	J*
1161		France		F,M*
1242	Marseille	France	150	J*,L*,M*
1251	Marcali	Hungary	500	F*
1251	Huisberg	Netherlands	10	J*.M*
1260		Greece	500	J*
1260	Szczecin	Poland	160	F.
1260	Valencia	Spain		K*,M*
1269	Neuminster	Germany		C.F*,J*,K*,L.P*
1278	Strasbourg	France		F*,J*
1278	Dublin/Cork	ireland (S)	10	C,E,J*,K,L
1287	Litomysl/Liblice	Czech		C* K*
1287	Melnik	Czech	400	C*,K* F,P*
1296	Kardzali	Bulgaria		M*
1296		Spain		je
1296	BBC Orfordness	UK	500	F
1305	Rzeszow	Poland	100	C.0
1305	Orense (RNE5)	Spain	5	J*
1305	Kvitsoy	Norway		B*,C,F*,J*,K*,L,M,P
1314	BBC Zvvi			0,0,1,J,K,L,M,P
		Cyprus	50	E I MIR DR
1323	R.Mos'w v Leipzig			F.J.M°,P°
1332		Czech	50/25	
1332	Rome	Italy		F°,M°,P*
1341	Lakihegy	Hungary		H•
1422	Heusweiler	Germany	1200/600	C,F*,H*,J*,K*,L,
-	1000 C			M*,P
1431	Dresden	Germany	250	J*
1431	Nikolayev	Ukraine		F*
1449		Italy	50	J*,M*
1449	BBC-R4 Redmoss	UK	2	C,M
1467	TWR Monte Carlo		1000/400	C,F°,H°,J°,L°,M°,P° <u>B°,C,F°,J°,K°,L°,M</u> ° F°
1476		Austria	600	B*.C.F*.J*.K*.L*.M*
1485	AFN	Germany	1	F*
1485	SER	Spain		M*
1485		UK	1	r
1494	Clermont-Ferrand		20	J*,K*,M* C*,P* C*,F*,H*,J*,K*,M*
1494		Russia	1000	C* P*
1503	Stargard	Poland	300	Le Le He le Ne Tte
1503	BRT Wolvertern	Belgium	000	C*,F*,H*,K,L,P*
			600	C°,F*,H°,K,L,P* J°,M* F°
1521		Czech	600	N, N
1521	M. Hradiste.	Czech	50/25	
1530		Italy	150/450	F*.H*.J*.K*.M*.0*
1539	Mainflingen	Germany	700	C,F*,J*,K*,M*
1548		Sri Lanka	600	A
1557	Nice	France	300	J°,M° F°
1566	Nagpur	India		
1566	Samen	Switzerland	300	C*, J*, M*
1575	Burg	Germany	250	C,F°,J°,M°
1584		Czech	2	F
1304		Spain		j.
1584		Germany	100.000	DE O COLLIONA
	9			B*,U,F*,H,J*,K*, L*,M* F*
1584		Poland	2	F*
1584 1593	Zielona Gora		-	-
1584 1593 1602	Zielona Gora SEB B Cartagena		2	
1584 1593 1602 1602	SER R.Cartagena	Spain		D*
1584 1593 1602 1602 1602	SER R.Cartagena Vitoria	Spain Spain	10	D*
1584 1593 1602 1602	SER R.Cartagena Vitoria Vatican R.	Spain	10	

Note: Entries marked \* were logged during darkness. All other entriewere logged during daylight or at dawn/dusk.

long medium & short

### Local Radio Chart

R.Hallam now call their m.w. outlets on 1305 and 1548 'Great Yorkshire Badio' No doubt many people were surprised when Airport Information Radio ceased broadcasting on 1584. Despite cochannel interference in some areas it seemed to provide a much needed service for Heathrow and Gatwick.

Many short wave broadcasters altered their schedules at the end of March to allow for seasonal variations in propagation. The decision by R.Norway Int. and R.Denmark to cease operations in the 25MHz (11m) band was unexpected, because reports indicated that the transmissions were being clearly received in some areas. The remaining occupants include the Voice of the UAE in Abu Dhabi 25.690 (Ar to F.East 0900-1100) 44444 at 1010 by Chris Shorten in Norwich; DW via Julich on 25.740 (Ger to Japan, E/ SE.Asia, M.East, Europe 1100-1355) 33323 at 1108 by Ron Galliers in N.London: RFI via Issoudun 25.820 (Fr to E.Africa 0700-1550) 43444 at 1000 by Jana Arunachalam in Thumrait, Oman; R.Nederlands via Flevo 25.940 (Du 1030-1125, Sun Only) SIO355 at 1100 in Edinburah.

It seems likely that European broadcasters could provide a good 11m service for listeners in Canada and the USA because Alan Roberts (Quebec) logged DW as 42443 at 1340 & RFI as 45444 at 1530. He tells me that R. Havana Cuba intend to make a one hour long s.s.b.testtransmission(5kW) on 25.800 over one weekend. No doubt they will welcome your report!

Conditions in the 21MHz (13m) band have enabled three of R.Australia's broadcasts to reach the UK: Darwin 21.525 to C/SE Asia (Eng 0100-0800) 24532 at 0115 by David Edwardson in Wallsend; Carnarvon 21.775 to Asia (Eng 0100-0900) SI0344 at 0815 in Edinburgh; 21.720 to S.Asia, M.East (Eng 1000-1430) 33433 at 1120 by S. Hockenhull in E.Bristol.

Good reception from other areas has been noted. In the morning, R.Japan via Moyabi 21.575 (Eng, Jap to Europe, M.East0700-0830) was \$10433 at 0740 in Sheffield: BSKSA Rivadh, Saudi Arabia 21.670 (Ar [Holy Quran] to SE.Asia 0800-1000) 45555 at 0925 by Chris Haigh in Huddersfield; VoA via Kavala 21.455 (Eng to M.East, N.Africa 0800-1100) SIO444 at 1015 by Bryan Kimber in Hereford; AIR via Aligarh 21.735 (Eng to NE.Asia 1000-1100, Th to Thailand 1115-1200) 54333 at 1017 in Norwich; BSKSA Riyadh 21.505 (Ar [Home Service] to N.Africa 1030-1700) SIO444 at 1033 by John Coulter in Winchester; BBC via Ascension Is 21.660 (Eng to Africa 0700-1745) 32322 at 1053 in N.London; R.Pakistan, Islamabad 21.520 (Eng to Europe 1100-1120) 44444 at 1105 by Peter Polson in St.Andrews; HCJB, Ecuador 21.455 (world-wide u.s.b. + p.c.) SI0333 at 1156 by John Stevens in Largs.

Later, R.Denmark via RNI 21.705

Freq	Station	ILR		Listener	Freq	Station	ILR		Listener
kHz		BBC	(kW)		kHz		BBC	(kW)	
558	Spectrum R.		7.50	C,H*,K,L*,P	1161	R.Sussex	B	1.00	K,P
585	R.Solway	B	2.00	B,C,J,M	1161	R.Tay	1	1.40	В
603	Invicta Snd(Coast)	1	0.10	C,D,K,O*,P	1161	Viking R.(C.Gold)		0.35	C
630	R.Bedfordshire	B	0.20	C,D,K,L*,O*,P	1170	Ocean Sd.(SCR)	1	0.12	J*,K,P
630	R.Comwall	B	2.00	K.M	1170	R.Orwell (SGR-FM)	1	0.28	P
657	R.Clwyd	B	2.00	B,C,K,L*,P	1170	Signal R.	1	0.20	C.L*
657	R.Comwall	B	0.50	K	1170	TFM Radio (GNR)	T	0.32	B
666	DevonAir R.	Ĩ		C,K,P	1242	Invicta Snd(Coast)		0.32	0*.P
666	B York	8		A.B.C.P	1242	Isle of Wight R.	1	0.50	C*,E,K,P
729	BBC Essex	8		A*.C.K.L*.M.O*.P	1251	Saxon R. (SGR-FM)	1	0.76	C* P
738	Hereford/Worcester	B		C.K.L*.P	1260	GWR (Brunel R.)	1	1.60	G,I,J*,K,M,P
756	R.Cumbria	8	1.00	B,C,J,M*	1260	Leicester (GEM-AM)	L	0.29	C,L*,P
765	BBC Essex	8	0.50	A.C.E.K.L*,O*,P	1260		ì	0.64	C,J*
774	R.Kent	8	0.30	H,K,O*,P	1278			0.43	C
774	RLeeds	8	0.70		1305	R.Hallam (Gt Yks R)		0.45	A.C
				A,C,P	1305		i	0.15	J.K.P
774	Severn Sound (3CR)	1	0.14	C,D,K,L*	1303		B	0.20	B,C,J*,L*,P
792	Chiltern R.	1	0.27	C,K,L*,O*,P					
801	R.Devon	B	2.00	C,E,J,K,M*,P	1323			0.50	C*,K,P
828	Chiltern Radio	1	0.20	E,0*,P	1332	Hereward R.P boro	1	0.60	A,B,C,I,L*,P
828	R.WM	8	0.20	C,L*	1332	Wiltshire Sound	B	0.30	K,P
828	2CR	1	0.27	E,K,P	1359		-	0.28	0*,P
837	R.Cumbria	B	1.50	C	1359	Mercia Snd(Xtra-AM)	1	0.27	C,L*,P
837	R.Furness	B	1.00	C,J*,M	1359	R.Solent	B	0.85	J*,K
837	R.Leicester	В	0.45	A*,C,D,E,K,L*,O*,P	1368	R.Lincolnshire	B	2.00	C*,P
855	R.Devon	В	1.00	K	1368	R.Sussex	B	0.50	K,P
855	R.Lancashire	B	1.50	B.C.J.M	1368	Wiltshire Sound	8	0.10	J*,K
855	R.Norfolk	B	1.50	A,H,O*,P	1413	Sunrise R	1	0.125	H,I,K,P
873	R.Norfolk	B	0.30	C,H,K,M,P	1431	Essex R.(Breeze)	1	0.35	B,C*,H,I,P
936	GWR (Brunel R.)	1.1	0.18	C,K,L*,P	1431	R.210 (Cl. Gold)	1	0.14	C*,H,K,P
945	R.Trent (GEM-AM)	i i	0.20	A*,C,K,L*,P	1449	R.Peterboro/Cambs	В	0,15	C,K,L*,P
954	DevonAir R.	i	0.32	E*,K,P	1458	GLR	B	50.00	C* E.K.M.P
954	R.Wwem	ti	0.16	C,L°,P	1458	GMB	8	5.00	C
990	WABC (Nice & Easy)	1	0.09	C.J.L*.P	1458	R.Cumbria	8	0.50	B,J*
990	R.Devon	B	1.00	K,P	1458	R Devon	8	2.00	K.P
999	R.Solent	B	1.00	K.P	1458		8	2.00	B.M*
999	R. Trent (GEM-AM)	I	0.25	C.P	1458	Radio WM	8	5.00	C.L*
999	Red Rose R.	i	0.80	B.C.J.M	1476		Ĩ	0.50	C*,H,I,J*,K,P
1017	WABC Shrewsbury	L i	0.70	C,K,L*,M,P	1485		В	1.00	A
1026	Downtown R.		1.70	B.M	1485		B	1.20	C,J*,L*,M,N,P
1020		8	0.50	A.C.D*.P	1485	R.Sussex	B	1.00	H.K.P
1026	R.Cambridgeshire	8	1.00	A, C, D , F E, K, P	1503		B	1.00	C,J*,K,L*,M*,P
	R.Jersey				1503		0	0.64	E.H*.K.P
1035	Northsound Radio	1	0.78	B	1521		B	5.00	C.G.J*.K.L*.P
1035	R.Kent	8	0.50	H,K,O*,P			D	4.40	C C
1035	R.Sheffield	B	1.00	A.C	1548				B.C*
1035	West Sound	1	0.32	B,J	1548			2.20	
1107	Moray Firth R.		1.50	B.M*	1557			0.76	C,J*,L*
1116	R Derby	8	1.20	C,J*,L*,P	1557		1	0.50	C*,J*,K,P
1116	R.Guernsey	B	0.50	C*,K,P	1557		В	0.25	C,M*
1152	BRMB (Xtra-AM)		3.00	C,L*	1557		1	?	P
1152	LBC (L.Talkback R)	1		H*,K,P	1584		В	1.00	C,H,J*,P
1152	Piccadilly R.		1.50	C	1584		B	0.50	C,L*
1152	R.Broadland	1	0.83	J*,P	1584	R.Tay	1	0.21	B,M*
1152	R.Clyde (Clyde 2)	1	3.60	В	1602	R.Kent	В	0.25	C*,E,H,J*,K,L*,P
1161	GWR (Brunei R.)	1 i	0.16	C,K,L*,P			1	2	1
1161	R.Bedfordshire	8	0.10	P	Note: E	intries marked * were lo	gged d	uring dar	kness. All other
						were logged during day			

(Dato S.Asia, Australia 1230-1255) was 54554 at 1230 by Darren Beasley in Bridgwater; BBC via Limassol 21.470 (Eng to E.Africa 0430-1615) SI0333 at 1307 by Julian Wood in Elgin; UAE R.Dubai 21.605 (Eng to Europe 1300-

1400) 34233 at 1332 by Eddie McKeown in Co. Down; R.Austria Int via Moosbrunn 21.490 (Ger, Eng, Fr to SW.Europe, W.Africa 1400-1700) 44433 at 1358 by Rhoderick Illman in Oxted: VoA via Tinang 21.585 (Chin to E.Asia

### Long Wave Chart

- 1				
Freq kHz	Station	Country	(kW)	Listener
153	Donebach	Germany	500	A,B,C,D,G*,H,1*,J,K*,M*,N
153	Brasov	Romania	1200	B,C*,D,G*,J,N
162	Allouis	France	2000	A,B,C,D,F,G,H,I,J,K,M*,N
171	Kaliningrad	Russia	1000	B,C,G*,H,I*,J,M*,N
171	Medi 1-Nador	Morocco	2000	F*
171	Lvov	USSR	500	D
171	Moscow	Russia	500	C*,F*
177	Oranienburg	Germany	750	B,C,D,G*,I*,J*,K*,M*,N
183	Saarlouis	Germany	2000	A*,B,C,D,G*,H,I*,J,K*,M*,N
189	Tbilisi	USSR	500	B
198	BBC Droitwich	UK	500	A*,C,D,F,G*,H,I,K,L,M,N*
198	BBC Westerglen	UK	50	B,N
207	Munich	Germany	500	A,B,C,D,G*,H,I*,J,K*,N
207	Kiev	Ukraine	500	D*,N*
216	<b>RMC Roumoules</b>	S.France	1400	A,B,C,D,G*,H,I,J,K*,M*,N
216	Oslo	Norway	200	B,C*,F*,G*,N
216	Baku	Azerbaydzhan	500	N*
225	Konstantinow	Poland	2000	B,C*,D,G*,I*,J*,M*,N
234	Junglinster	Luxembourg	2000	A*,B,C,D,G*,H,I,J,M*,N
234	St.Petersburg	Russia	1000	B,C*,G*
243	Kalundborg	Denmark	300	A*,B,C,D,F,H,I,J,M*,N*
252	Tipaza	Algeria	1500	C*,D*,F*,M*,N
252	Atlantic 252	S.Ireland	500	A*,B,C,D,E*,F*,G*,
				H,I,J,L,M*,N
251	Burg	Germany	200	D,H,J,N
261	Moscow	Russia	2000	B,C,F*,G*,I*,J,M*,N
270	Topolna	Czechoslovakia		B,C,D,F*,G*,H,I*,J,K*,N
270	Orenburg	USSR	15	C*
279	Minsk	Byelorussia	500	B,C*,D*,G*,I,J,K*,M

Note: Entries marked \* were logged during darkness. All other entries were logged during daylight or at dawn/dusl

Listeners A: Vera Brindley, Woodhall Spa. B: Kenneth Buck, Edinburgh. C: Tim Bucknall, Congleton.

D: Bernard Curtis, Stalbridge. E: Ron Damp, Worthing. F: David Hertl, Lenesice, Czechoslovakia. G: S. Hockenhull, E.Bristol. H: Sheila Hughes, Morden. I: Rhoderick Illman, Oxted. J: Eddie McKeown, Co.Down. K: George Millmore, Wootton, IOW. L: Sid Morris, Rowley Regis. M: Hugh Quinn, Co.Kildare. N: Tom Smyth, Co.Fermanagh, 0: Phil Townsend, E. London. P: John Wells, East Grinstead.

1100-1600) SIO333 at 1532 by Philip Rambaut in Macclesfield; R.Sweden 21.500 (Sw, Fr, Sp, Eng to USA 1330-1600) SIO444 at 1545 by Sid Morris in Rowley Regis; WHRI Noblesville 21.840 (Eng to Europe, Canada 1500-1700) SI0333 at 1600 by Ted Walden-Vincent in Gt.Yarmouth; WCSN MN 21.545 (Eng to Africa, M.East 1800-2000) SI0333 by Phil Townsend in E.London; WYFR, FL 21.525 (Eng to Africa 2000-2200) 34333 at 2030 by Sheila Hughes in Morden; R.Pilipinas via Tinang 21.580 (Eng 0230-0330) 32332 at 0245 in Thumrait.

There is plenty to interest listeners in the 17MHz (16m) band! In the early morning R.New Zealand's broadcasts to Pacific areas have been audible in the UK. In Basingstoke, Ken Milne rated their 100kW Rangataiki signal on 17,770 (Eng 2130-0800) as 32332 at 0747. After midnight R.Australia's Darwin transmission to SE.Asia on 17.750 (Eng 0000-0400) has been heard here, rated 24432 at 0025 in Worthing.

In the morning R.Romania, Bucharest 17.805 (Eng to Pacific areas 0645-0715) was SI0333 at 0700 by Francis Hearne in N. Bristol; R. Pakistan, Islamabad 17.902 (Eng, Ur to W. Europe 0800-1100) 54444 at 0840 in Norwich; R.Beijing, China 17.710 (Eng to S.Pacific area 0900-1100) SI0434 at 0900 by Michael Osborn in Chelmslong medium short **R** 

### **Tropical Bands**

ford; AIR via Delhi 17.387 (Eng to Australia, NZ 1000-1100) SI0333 at 1000 in Sheffield; SRI via Schwarzenburg 17.670 (Eng, Fr, Ger to F.East 0900-1245) 42333 at 1004 in Co.Down; R.Tunis via Sfax 17.500 (Ar 0700-1800) SIO444 at 1110 in Winchester.

After mid-day, the Voice of Greece, Athens 17.515 (Gr, Eng to USA 1200-1250) was SIO444 in Hereford; R.Moscow 17.840 (Eng to Europe 1200-1600) SI0333 at 1315 in Elgin; BBC via Skelton 17.640 (Eng to M.East, E.Africa 0800-1500) SI0333 at 1415 in Rowley Regis; Voice of Israel, Jerusalem 17.545 (Heb to C/N.Am, W.Europe 1105-2200) SIO434 at 1430 by Cliff Stapleton in Torquay; Africa No.1, Gabon 17.630 (Fr, Eng to W.Africa 0700-1600) 45444 at 1455 in Brighton; R.Cairo, Abis 17.595 (Fr to W.Africa ?-1700) SI0233 at 1535 in Gt.Yarmouth; RCI via Sackville 17.820 (Eng to Europe 1600-1629) 33333 at 1611 in Oxted; RFI via Issoudun 17.620 (Eng to Africa 1600-1700) 44444 at 1627 in Thumrait; R.Algiers via Bouchaoui 17.745 (Eng to Europe, M.East) SI0334 at 1700 by Michael Williams in Redhill; BBC via Ascension Is 17.860 (Eng to C.Africa 1600-1745) SI0333 at 1700 by Bill Clark in Rotherham.

Later, R.Havana, Cuba 17.770 (So to E.Europe, N.Africa ?-2100) 35444 at 2042 in Huddersfield; WWCR, Nashville 17.525 (Eng to Europe 1600-2000) 43333 at 1947 in N.London; HCJB, Ecuador 17.790 (Eng to Europe 1900-2000) SI0344 at 1955 in Edinburgh; Voice of Israel, Jerusalem 17.575 (Eng to S.Am 2130-2200) 34222 at 2157 in Bridgwater; VOFC via Okeechobee 17.750 (Eng to Europe 2200-2300?) 34333 at 2200 in Morden; AIR via New Delhi 17.830 (Eng to SE.Asia 2315-0115) 53433 at 2315 by Richard Radford-Reynolds in Guildford

Judging by the reports, the 15MHz (19m) band is still the hub of activity for many listeners. R.New Zealand's broadcasts on 15.120 (Eng to Pacific areas 1845-2130) have reached the UK quite well during the first hour - typically 32323, as noted by Vera Brindley in Woodhall Spa at 1930, but reception has been marred by co-channel interference from 2000, RNZI therefore decided to transfer them to the 25m band on May 4 - 11.735 (same times). Potent signals have reached the UK from R.Australia during their Shepparton broadcast to Pacific areas on 15.240 (Eng 0000-0930) often 54444 as noted in Norwich at 0650. Their Darwin transmission to C.Asia 15.170 (Chin, Eng 0900-1400) was 44333 at 1100 in Co.Down; Shepparton to Papua New Guinea 15.320 (Eng 2100-0730) 33333 at 2205 by Robin Harvey in Bourne.

**Programmes for listeners in Europe** abound in this band. Those noted came from VoA via Munich 15.195 (Eng 0800-1100) 4433 at 1000 by Bernard Curtis in Stalbridge; WWCR 15.690 (Eng 1200-0000) SIO433 at 1530 in Rotherham; Voice of Vietnam, Hanoi 15.010 (Eng

_	-	ical Dallus		
	411.	Station	Country	UTC
2.	310	ABC Alice Springs	Australia	2051
2.	560	Xinjiang	China	0010
	200	TWR	Swaziland	1805
	210 215	R.Mozambique R.Orange	Mozambique S.Africa	1820
	240	TWR	Swaziland	1825
	245	R.Clube Varginha	Brazil	1953
	255	BBC via Maseru	Lesotho	1810
	270	SWABC 1, Namibia		1830
	295	Reykjavik	Iceland	2000
	315 315	AIR Bhopal SLBS Freetown	Sierra Leone	0048
	320	Pyongyang	N.Korea	1530
3.	325	FRCN Lagos	Nigeria	2300
	330	R.Kigali	Rwanda	1820
	355	R.Botswana	Gabarone	1829 1500
	355 365	AIR Kurseong R.Rebelde, La Julia	India Cuba	0606
	365	AIR New Delhi	India	1455
3.	365 380	GBC Radio 2	Ghana	2015
3.	380	R.Malawi	Malawi	1730
	905	AIR Delhi	India	1630
	915 940	BBC Kranji PBS Hubei Wuhan	Singapore China	1740 2200
	950	PBS Qinghai Xining		2350
3.	950	Xinjiang	China	2306
	955	BBC Skelton	England	2005
	960	Xinjiang, Urumqi RFE/RL Munich	China	2311
	960 965	RFL/RL Munich RFL Paris	W.Germany	2010 2010
	970	RFE Munich	France W.Germany	2247
	975	BBC Skelton	England	0538
	980	VOA Munich	W.Germany	2010
	985	R.Beijing, China	via SRI Bern	
	985 995	SRI Berne	Switzerland	2005
	010	DW (Julich) R.Frunze 1	W.Germany Kirghizia	2015 1820
	055	R.M'kva 1 (Kalinin)	Russia	2205
	220	PBS Xinjiang	China	1510
	485	R.Moskva (Ufa)	Russia	1630
	500	Xinjiang R.Moskva 2 USSF	China 1930	2329 Q
	520 545	Alma Ata	USSR	1935
	600	R.Baghdad	Iraq	2020
	635	R.Dushanbe	Tadzhikistan	
	735	Xinjiang	China	2334
	7 <b>40</b> 750	R.Afghanistan PBS Xizang, Lhasa	via Russia China	1757 2330
	760	Yunnan Kumming	China	1800
	760	AIR Port Blair	India	1630
	765	Brazzaville	PR Congo	1900
	770	FRCN Kaduna	Nigeria Afghanistan	1700 2135
	775 775	Kabul City Service RRI Jakarta	Indonesia	1630
	780	RTD	Djibouti	1900
4.	785	R.Baku	Azerbaijan	1920
	790	Azad Kashmir R.	Pakistan	0100
	790 795	TWR Manzini R.Douala	Swaziland Cameroon	1822 2005
4	795	AIR Shillong	India	2130
	795	R.Moscow (Kharkov		1730
	796	R.Nueva America	Bolivia	0300
	800	AIR Hyderabad	India	2142
	800 800	LNBS Lesotho	Maseru Siberia	1800 1935
	810	R.Moscow Yakutsk R.Orion, Jo'burg	S.Africa	0012
4.	810	R.M'kva 1 (Yerevan		1855
	810	R.Yerevan	Armenia	1930
	815	R.diff TV Burkina	Ouagad'gou 1956	2111
	820 825	R.Moskva 4 USSF R.Moscow (Yakuts)	Siberia	H,P 2009
	825	R.Moscow (Yakuts) Ashkhabad	Turkmenia	1814
	825	R.Kiev	Ukraine	0155
	830	R.Tachira	Venezuela	2300
	835 835	R.Tezulutian, Cobar BTM Bamako	Guatemala Mali	0133
	835 840	RTM Bamako AIR Bombay	India	1905 2017
	485	R.Kek'chi, Fray Bme		0200

DXer 0 T 0 J.U P 0 0 J,K,P,T 0 T 0 0 K,L J,T <u>ј,к,м,о,а</u> 0 K,0 0 T O D,J 0 D.J D,1,J B,D,I,J R,U D,I,K B,D,G,I,J 0 I,J G,L,O 0 G.J.O.O 0,0 6,H,0 J,0 HIJKLMOPO H,I,J,K,L,M,U,P,I J,K,L,N,O,P,Q,S M 0,Q G,M,O H,O O 0 M H,J,M,O,P M J,K 0 P NA. 0.0 H.O.F M,0 H,J,P,S C,M C,I,J,K,M,F H,J,M,T G,H,J,K,O O B,C,E,H,I,J,K,M,O,P,Q

Freq MHz	Station	Country	UTC	DXer
.845	RTM Kuala Lumpur	Malaysia	1345	A
.845	ORTM Nouakchott	Mauritania	1940	B.C.F.G,H,J,K,M,O,P,O
.850	R.Yaounde AIR Kohima	Cameroon India	2002	C,H,I,J,K,M,O M
.850	R.Tashkent 2	Uzbekistan	2256	0.P
.855	R.Sana Yemem	Yemen	0115	F
.860	AIR New Delhi	India	1645	J,0
.860	R.Moskva 2 (Chita)	Russia	1815	J
.860	R.Moscow PBS Lanzhou	Russia China	2112 2100	C,K,M C,H,I,J,K,P
.870	R.Cotonou	Benin	2004	C,H,I,J,K,L,M,O,Q
.875	R.Tbilisi	Georgia	1705	0
.885	R.Clube do Para	Brazil	0100	F.G.T
.885	Voice of Kenya	Kenya	1730 0140	M,0
.895	R.Bare, Manaus Voz del Rio Arauca	Brazil Colombia	0137	F.H.O.T
.895	R.Moscow (Kalinin)	Russia	1952	C.I.M
.900	V. of the Strait 2	China	2205	C,H,K
.900	SLBC Colombo	Sri Lanka	0033	0
.905	R.Nat.N'djamena R.Zambia, Lusaka	Chad Zambia	1807	C.H.J.K.L.M.O.Q M.O
.915	R.Ghana, Accra	Ghana	1749	C,E,J,K,M,Q,S
.920	ABC Brisbane	Australia	1945	M,O
.920	AIR Madras	India	1900	J,0
.930	R.Moscow	Russia	2010	C,H,I,J,M,P
.935	Voice of Kenya R.Afghanistan	Kenya via Russia	1800 2105	C,K,M,O,P
.940	R.Kiev 2	Ukraine	1910	C.I.J.K.M.O
.940	R.M'kva 2 (Yakutsk)		0025	F,H
.950	R.Nac.Luanda	Angola	1950	M
.950	RTM Kuching	Malayasia	1405	A
.958	R.Baku AIR New Delhi	A'baydzhan India	1945 2353	J.L.M.O.Q F.G.H.J
.960	R.Baku 2	Russia	2105	,0,11,0
.975	R.Uganda, Kampala		1915	K,0,S
.975	R.Dushanbe	Tadzhikistan	0025	H,O
.980	PBS Xinjiang Ecos del Torbes	China Venezuela	0035 2225	F,G,H,J,K
.985	R.Brazil Central	Brazil	0120	F,U,H,J,K
.990	FRCN Lagos	Nigeria	1930	K
.990	R.Ancash, Huaraz	Peru	0230	T
.000	YVTO Caracus	Venezueia	0450	N,T
.005	R.Nacional, Bata R.Garoua	Eq. Guinea Cameroon	0500 1936	T B,C,H,J,L,M,O,P
.010	R.Malagasy	Madagascar	2157	P
.015	R.Moskva 2 Arkhisk	Russia??	0003	ĺ.
.025	R.Parakou	Benin	2043	0.T
.025	R.Rebelde, Habana	Cuba	0215 2045	0
.025	R.Uganda, Kampala R.Banqui	Uganda C.Africa	2045	C
.035	R.Alma Ata	Kazakshtan	1938	H,O
.040	V. del Upano, Macas	Ecuador	2206	P
.040	R.Tbilisi 1	Georgia	1940	C,H,M,O,P
.045	R.Cultura do Para R.Togo, Lome	Brazil Togo	0007	K,0 — C,J,L,M,P
.050	R.Tanzania	Tanzania	2009	M,0
.052	SBC R-1	Singapore	1600	T
.055	Faro del Caribe	Costa Rica	0130	F,H
.055	Cayenne(Matoury)	Fr. Guiana	0510	J
.060	PBS Xinjiang R.Candip, Bunia	China Zaire	2322 1911	0 J,M
.090	R.Pakistan Isl'bad	Pakistan	0145	F
.260	R.Alma Ata 2	Kazakhstan	2000	L,T
.800	PBS Xinjiang	China	2300	Т
	Arunachalam, Thumra es Beanland, Gibralta			ed Pallant, Storrington ov Patrick, Derby,

B Charles Beanland, Gibraltar. Darren Beasley, Bridgwater. Kenneth Buck, Edinburgh. Bill Clark, Rotherham. C ň Antonio De Abreu-Teixeira, Evesham G: David Edwardson, Wallsend H: Ron Galliers, N. London I: heila Hughes, Morden J: Eddie McKeown, Co. Down K: Sid Morris, Rowley Regis L: John Nash, Brighton.

Roy Patrick, Derby. O: Peter Perkins, Hernel Hernostead, Hugh Quinn, Co. Kildare John Sargeant, Bolton. Chris Shorten, Norwich S: Darren Taplin, 8renchley. T: Jim Willett, Grimsby. U: Michael Williams, Redhill.

1800-1830) SIO444 at 1800 in E.London; RCI via Sackville 15.325 (Uk, Fr, Eng 1715-2159) 55555 at 1805 in Bridgwater; R.Korea, Seoul 15.575 (Ger, Fr, Russ, Eng, Sp, Port, lt 1800-2330?) 44433 at 1840 by Darran Taplin in Brenchley; RNB Brasilia, Brazil 15.265 (Eng, Ger 1800-2020) 23333 at 1928 in N.London; Vatican R, Italy 15.090 (Eng, Fr to Africa 2000-2100) SIO4343 at 2040 in Torquay; RAE Buenos Aires, Argentina 15.345 (Ar, Eng, It, Fr, Ger 1700-2200) 33444 at 2100 in Huddersfield; WYFR via Okeechobee 15.566 (Eng 2100-2200?, also to Africa) 54444 at 2105 in Worthing; R.Kuwait 15.505 (Ar 1800-2300, also to N.Africa), heard at 2130 by Roy Patrick in Derby; R.Damascus, Syria 15.095 (Eng 2110-2210, also to USA)

### SI0333 at 2145 in Sheffield.

444

4

444

4

444

4

4

4444444444

4444444

D

Some for other areas stem from R.Romania Int, Bucharest 15.380 (Eng to Pacific areas 0645-0715) SI0333 at 0645 in Gt.Yarmouth; BBC via Limassol 15.575 (Eng to E.Afric a 0300-1500) 35543 at 0735 in Wallsend: RFPI Costa Rica 15.030 (Eng 1800-1200) SI0344 at 0923 in Chelmsford; R.Tashkent, Uzbek 15.470 (Eng, Ur, Hi to S.Asia 1200-1500) 32222 at 1200 in Morden; R.Moscow 15.465 (Eng to Africa 1400-1500) 55555 at 1445 in Brighton; R.Pakistan, Islamabad 15.555 (Eng to M.East 1600-1630) SIO212 at 1612 in Macclesfield; DW via Julich 15.105 (Eng to S.Asia 1600-1650) 44333 at 1644 in Oxted; BBC via Woofferton 15.070 (Eng to E.Africa 0700-2315) SI0434 at 1750 in Rowley

Regis; FEBA Mahe, Seychelles 15.120 (Fa to Iran 1800-1830) 31342 at 1800 in Guildford; R.Yugoslavia, Belgrade 15.140 (Eng to S.Africa 1930-2000) 54544 at 1932 in St.Andrews; VoA via Tinang 15.185 (Eng to S.Asia 2100-0000) SIO222 at 2124 in Elgin; TWR Bonaire, Ned.Antilles 15.355 (Ger to Congo, Surinam 2325-0000) SIO433 at 2330 in Hereford; RFI via Montsinery 15.200 (Sp to C.Am 0100-0200) SI0322 at 0145 by Antonio De Abru-Teixeira in Evesham; VoA via Greenville 15.205 (Eng to Caribbean 0000-0230) 43444 at 0145 in Thumrait.

Good 13MHz (22m) DX reception has been noted. Writing from Hemel Hempstead, Peter Perkins says, "Radio Australia's broadcasts on 13.755\* seem to be almost predictably good -44434 at 1500". (\* Via Carnarvon - Eng to S.Asia 1430-2100). Three others via Carnarvon were also logged: 13.605 (Eng to N.Asia 0900-1000) 33333 at 0912 in N.London; 13.605 (Chin to C.Asia 1000-1100) 45343 at 1030 in Bridgwater; 13.705 (Eng to SE.Asia 2100-2300) SI0343 at 2150 in Torquay.

The occupants now include R.Kuwait 13.620 (Eng ?-2100) 45444 at 2000 in Derby. Also noted were WCSN 13.615 (Eng ?-1000) SIO4444 at 0950 in Winchester; ISBS Reykjavik 13.830 (Ic to Europe 1215-1245) SIO444 at 1235 in Macclesfield, also 13.855 (Ic to Europe 1855-1930) 55555 at 1900 in Norwich; DW via Julich 13.610 (Eng to S/E.Africa 1500-1550) 44444 at 1515 in Thumrait and 54544 at 1523 in Brighton; UAE R. Dubai 13.675 (Ar, Eng to Europe 0615-1640) 44444 at 1630 in Brenchley; KHBI Saipan 13.625 (Eng to SE Asia) S10 322 at 1710 in Rotherham; KSDA Agat, Guam 13.720 (Eng to S.Asia, E.Africa 1700-1900) 33222 at 1815 in Morden; WHRI Red Lion 13.760 (Eng to Europe, Canada 1700-0000) 33443 at 1905 in Worthing; WCSN 13.770 (Eng to Europe, M.East, Africa 2000-0000) SI0333 at 2108 in Redhill; R.Austria Int via Moosbrunn 13.730 (Engto Europe 1130-1200) 44444 at 1130 in Co.Down; also 13.730 (Eng to S. Africa 1830-1900) SIO434 at 1835 in Rowley Regis; R.Nederlands 13.700 (Du to S. America?) 3333 at 2242 in Bourne.

### Target

Many of the 11MHz (25m) broadcasts to Europe reach their target well: RFI via Allouis 11.670 (Fr, Eng 0600-1400) was 44444 at 1302 in Woodhall Spa; R.Romania Int, Bucharest 11.940 (Eng 1300-1400) 43333 at 1350 in N.London; Voice of Greece, Athens 11.645 (Gr, Eng 1500-1550) 44433 at 1536 in St.Andrews; R.Pakistan, Islamabad 11.570 (Eng, Ur 1700-1900) 55544 at 1703 in Brenchley; ISBS Reykjavik 11.402 (Ic 1855-1930) 54344 at 1900 in Norwich; AIR via Aligarh 11.620 (Hi, Eng 1845-2230) 44334 at 1935 in Basingstoke; R.Finland via Pori 11.755 (Eng 1930-2000) SIO434 at 1950 in Redhill; R.Portugal via S.Gabriel 11.740 (Eng 2000-2030) SIO434 at 2000 by Tom Smyth in Co. Fermanagh: R.Damascus, Syria 12.085 (Eng 2003-2105) 35233 at 2022 in Co.Down; VOA via Tangier 11.710 (Eng 2100-2200) SIO333 at 2145 in N.Bristol; Voice of Israel, Jerusalem 11.603 (Eng 2130-2200) 54544 at 2150 in Bridgwater; R.Japan via Moyabi, Gabon 11.735 (Jap, Eng 2200-0000) SIO444 at 2300 in Hereford.

Also logged were the BBC via Masirah Is 11.760 (Eng to M.East 0900-1400) 44445 at 1100 in Thumrait; Voice of the Mediterranean, Malta 11.925 (Eng, Arto N.Africa 1400-1600) 33333 at 1400 in Morden; KSDA AWR Agat, Guam 11.980 (Eng to C/E.Asia 1500-?) SI0333 at 1500 in Rotherham; R.Beijing,

### Transatlantic DX Chart

& short

Freq kHz	Station		cation	Time (UTC)	DXer
			USA		
1010	WINS	Ne	w York, NY	0140	D
1600	WWRL	Ne	w York, NY	0155	D
		Ca	anada		
580	CFRA	Ott	awa, ON	0135	D
590	VOCM	St.	John's, NF	0020	D
930	CJYQ	St.	John's, NF	0020	A,B,C,C
	C.An	Terica	& Caribbea	n	1
1610	Caribbean Bea	con	Anguilla	0135	D

DXers: A: Tim Bucknall, Congleton. B: Ron Damp, Worthing. C: Eric Duncan, St.Andrews. D: Jim Willett, Grimsby.

long medium

China 11.575 (Eng to E/S.Africa? 1600-1700) SI0433 at 1600 in Sheffield; KHBI Saipan 11.580 (Eng to N/SE Asia, India, Russia 1600-1800) 33343 at 1600 in Oxted; BBC via Kranji 11.750 (Eng to S/ SE.Asia 0900-1700) SI0333 at 1625 in Rowley Regis; R.Kuwait 11.990 (Ar to M.East, N.Africa 1315-1750) 32542 at 1640 in Brighton; Vatican R, Italy 11.625 (Eng to Africa 1700-1800) 43333 at 1756 by **Gordon Milton** in Emsworth; Wings ofHope, Lebanon 11.530 (Eng to M.East 2000-2200) SI0333 at 2020 in Edinburgh; AIR via Aligargh 11.715 (Eng to Pacific areas 2045-2230) 55555 at 2206 in Wallsend; R.Sofia, Bulgaria 11.720 (Port to S.Am 2200-2245) 55555 at 2200 in Bourne; R.Havana 11.930 (Eng to C.Am 2200-2300) 52444 at 2203 in Huddersfield; R.Veritas, Asia 11.790- (Chin 2100-2255) 44444 at 2211 in Guildford; R.Diff Nac, Bogata 11.822 (Sp 0930-0500) S10322 at 2326 in Evesham.

Good reception from distant places has been noted in the 9MHz (31m) band. R.New Zealand Int via Rangitaiki 9.700 (Eng to Pacific areas 0800-1205) rated 34323 at 0800 in Hemel Hempstead; R.Australia via Shepparton 9.580 (Eng to Pacific areas 0830-2100) was 33333 at 0943 in Co.Down; also via Carnarvon 9.860 (Eng to S.Asia 1400-2100) 44323 at 1431 in Basingstoke; Voice of Vietnam, Hanoi 9.840 (Eng to Europe 1900-1930) 43333 at 1912 in St.Andrews; R.Beijing, China 9.920 (Eng to Europe 2000-2200) 43444 at 2110 in Woodhall Spa: AIR Delhi 9.950 (Hi, Eng to Europe 1945-2230) 45554 at 2209 in Wallsend; R.Rumbos, Venezuela 9.660 (Sp 0855-0600) SI0322 at 2255 in Rotherham;

R.Nac. del Paraguay 9.735 (Sp 0800-0400) S10333 at 0040 in Evesham.

Some of the 7MHz (41m) broadcasts to Europe are in English: Polish R. Warsaw 7.285 (1500-1555) 44344 at 1500 in Morden; RAI Rome 7.275 (1935-1955) 43444 at 1950 in Woodhall Spa; Voice of Israel, Jerusalem 7.465 (2000-2030) SI0323 at 2000 in Co.Fermanagh; R.Czechoslovakia, Prague 7.345 (2100-2225) SIO434 at 2119 in at 0830 in Hereford; RFPI Costa Rica 7.375 (u.s.b.) SIO243 at 0835 in Chelmsford; ELBC Liberia 7.275 (Eng 0800-1000) SI0322 at 0930 in Evesham; VOA via Bethany, USA 7.405 (Sp to C.America 0930-1130) SIO212 at 1025 in Macclesfield; WSHB Cypress Creek, USA 7.395 (Eng to USA, Caribbean 0000-0200) 54444 at 0030 in Worthing

### 49m Band

Amongst the **6MHz (49m)** logs were FRCN Ibadan, Nigeria 6.050 (Eng 0430-2305) SI0222 at 0700 in Hereford and R. Nac Amazonia, Brazil 6.180 (Port 0800-?) SI0333 at 2340 in Evesham.

### **Equipment Used**

Jana Arunachalam, Thumrait, Oman: Panasonic RF B45 or Sony ICF-7600DS + 6m wire. Darren Beasley, Bridgwater: Philips D2935 + a.t.u. + 10m wire. Vera Brindley, Woodhall Spa: Sangean ATS803A + whip or r.w. Kenneth Buck, Edinburgh: Lowe HF-225 + r.w. in loft or screened loop. Tim Bucknall, Congleton: Sony ICF-2001D + AN-1. Bill Clark, Rotherham: Sony ICF-2001D + built-in whip. John Coulter, Winchester: Yaesu FRG-7 + r.w. Bernard Curtis, Stalbridge: Grundig Satellit 2100 + r.w. Ron Damp, Worthing: Racal RA17 + Hexagonal Loop or Sangean ATS803A + 30m inverted V dipole Antonio De Abreu-Teixeira, Evesham: Sony ICF-2001D + 9.5m wire. Eric Duncan, St.Andrews: Icom IC-R71E + a.t.u. + 30m wire. David Edwardson, Wallsend: Trio R600 + inverted V trap dipole. Ron Galliers, London: Philips D2935 + a.t.u. + 30m wire. Chris Haigh, Huddersfield: Lowe HF-225 + Lowe W-225 or 20m wire. Chris Haigh, Hudderstield: Lowe M1-223 + Lowe W-223 of 20m Wire. Robin Harvey, Bourne: Matsui MR4039 + s.w. loop. Francis Hearne, N.Bristol: Sharp W0T370 + r.w. S. M. Hockenhull, Bristol: HMV 1124 + 2m wire or Philips D2345 Sheila Hughes, Morden: Sony ICF7600DS + loop or Panasonic DR48 + 15m wire. Rhoderick Illman, Oxted: Kenwood R5000 + 17m wire. Cyril Kellam, Sheffield: Sony ICF-7600DS + AN-1 or 25m wire Bryan Kimber, Hereford: Zenith R7000 or Realistic SX190 + 25m wire. Eddie McKeown, Co.Down: Tatung TMR7602 George Millmore, Wootton, IOW: Tatung TMR7602 + loop or Racal RA 17L + v.l.f. converter + loop. Ken Milne, Basingstoke: Matsui MR4099 + 6m wire. Gordon Milton, Emsworth: Sony ICF-2001D + r.w. Sid Morris, Rowley Regis: Kenwood R5000 + 31m wire John Nash, Brighton: Kenwood R5000 + Datong A0370 or Lowe Balun <mark>+ r.</mark>w. Michael Osborn, Chelmsford: Yaesu FRG-8800 + r.w. Fred Pallant, Storrington: Trio R2000 + r.w. in loft. Roy Patrick, Derby: Lowe HF-125 + 22m wire Peter Perkins, Hemel Hempstead: Icom R-72E + a.t.u. + 17m wire. Peter Pollard, Rugby: Sony ICF-2001D + AN-1. Peter Polson, St.Andrews: Lowe HF-225 + indoor Joystick. Hugh Quinn, Co.Kildare: Lowe HF-225 + FRT-7700 + 25m wire in loft. Richard Radford-Reynolds, Guildford: Sangean ATS803A + 6m wire. Philip Rambaut, Macclesfield: Int.Marine Radio R.700M + r.w. Alan Roberts, Quebec, Canada: Lowe HF-225 + 31m, 19m or 11m dipole, or r.w. John Sargeant, Bolton: Lowe HF-225 + 20m wire. Chris Shorten, Norwich: Matsui MR4099 + 10m wire. Tom Smyth, Co.Fermanagh: Morphy Richards R191 or Vega Selena + whip. Cliff Stapleton, Torquay: Trio R1000 + dipoles or 25m wire. John Stevens, Largs: Hammarlund HQ 180 or Icom R-70 + loop or r.w. Darran Taplin, Brenchley: Yaesu FRG-7700 + FRA-7700 or FRT-7700 + 30m wire. Darran Tapin, Brenchiey: Taesa FRG-7/00 + FRA-7/00 + FRT-7/00 + 30m Wire. Phil Townsend, London: Codar CR 70A + PR40 + a.t.u. + r.w. or Pye Venturer portable. Ted Walden-Vincent, Gt.Yarmouth: Grundig Satellit 1400L + r.w. John Wells, E.Grinstead: RCA AR88D + loop, also I.w. converter. Jim Willett, Grimsby: RCA AR77 + 4m loop or Trio 9R-590S + a.t.u. + dipole. Michael Williams, Redhill: Realistic OX-400 + built-in whip Julian Wood, Elgin: Kenwood R2000 + Yaesu FRT-7700 a.t.u. + 6m whip.

### Station Addresses

BBC Greater Manchester Radio (GMR), PO Box 90, New Broadcasting House, Oxford Road, Manchester M60 1SJ.

ILR London Talkback/ Newstalk (LBC), Crown House, 72 Hammersmith Road, London W14 8YE.

Radio Rumbos, Ap. 2618, Caracas 1010A, Venezuela.

Worldwide Christian Radio (WWCR), 1300 WWCR Avenue, Nashville, TN 37218, USA.

Radio CIGO, Box 1410, Port Hawkesbury, NS BOE 2VO, Canada.

Radio WWRL, Woodside, New York, NY 11377, USA.





### Long Wave Maritme Beacon Listening **Brian Oddy G3FEX** Three Corners, Merryfield Way, Storrington, West Sussex RH20 4NS

ajor changes to the operation of the l.w. maritime radiobeacons around our shores and those of many other countries were introduced on April 1. By comparing the original system with the new, beacon DXers will be able to appreciate how these changes will affect their listening activities.

Until that date the radiobeacons operated either within a group (maximum of 6) or as a single beacon. Their transmissions were therefore either sequential or continuous. The carrier of each beacon was amplitude modulated (a.m.) with a tone, thereby producing a double sideband (d.s.b.) signal. Itwas keyed in Morse code (m.c.w), so that the beacon could be identified by its two or three letter callsion. The duration of each beacon signal was one minute. It consisted of the callsign keyed three to six times (22secs), a long dash (25secs), the callsign keyed once or twice (8secs) and a silent period (5secs).

### **New Frequencies**

Since April 1 the use of the modulating tone (m.c.w.) has ceased and only the carrier of each beacon is radiated. The beacons now operate individually and continuously. Each carrier is keyed in Morse code (c.w.) so that it can be identified by its callsign. The callsign is sent at least twice (13secs), followed by a long dash (47secs). To limit mutual interference, most of the beacons have been moved to new operating frequencies, but their callsigns remain unchanged.

The maritime radiobeacon band has been widened slightly and is now 283.5 to 315.0kHz. However, the long range Consul radiobeacon (LEC) at Stavanger is still operating on 319.0. Formerly the channel spacing was 2.3kHz, but it has now been reduced to only 0.5kHz. Quite a few of the original beacons have been closed down, but in order to accommodate the remainder it has been necessary to allocate shared frequencies to some beacons which are geographically well apart. So how then will these changes affect DXers?

### **Boat Frequency Oscillator**

Perhaps the most significant effect is that the beacon signals can no longer be received with a simple a.m. portable. An unmodulated keyed carrier (c.w.) will simply produce a change in the level of the receiver background noise. In order to decode a c.w. signal it is necessary to heterodyne the signal with the output from an oscillator prior to detection, so that an audible beat note is heard via the loudsneaker. In a superhet this is usually accomplished by coupling the output from a beat frequency oscillator (b.f.o) operating close to the receiver intermediate frequency (i.f.) into, or just ahead of, the detector stage.

The b.f.o. can be operated above or below the receiver i.f. and still produce the same beat note - for example if the last i.f. is 455kHz, then the b.f.o. could operate at 456kHz or 454kHz to produce a 1kHz beat note. This infers that an unwanted beacon signal on the high side of a wanted one could be avoided by simply moving the b.f.o. to the low side of the i.f. - this is especially true if the tuning of the b.f.o. and/or the main receiver is adjusted slightly so as to zero beat the unwanted signal.

It may be quite a simple matter to add a b.f.o. to an existing a.m. portable so that the radiobeacon signals can be received. The level of the signal from the b.f.o. should only be sufficient to provide a good beat note with an average beacon signal, otherwise an excessive amount of hiss will be evident, which will mask the weaker signals.

Because a c.w. signal has no sidebands it is possible to increase the selectivity of the receiver. This will enable the signals to be separated more easily, but an added advantage is that a marked improvement in signal to noise ratio will occur. A simple way to increase the selectivity of a superhet is to install a very narrow filter in the i.f. chain. Modern c.w. filters often consist of a number of quartz crystals connected in a lattice network so as to produce a response which has a narrow peak and very steep sides - filters with a bandwidth of 500Hz at -6dB and 1.5kHz at -60dB are frequently used.

### **Audio Filter**

An alternative approach is to employ an audio filter between the receiver headphone jack and the headphones. A number of filters are available on the market - some of them include a notch filter for removing an unwanted beat note and a peak filter to enhance a desired signal.

In view of the numerous frequency changes, deletions and additions it became necessary to prepare a completely new chart for this issue. My thanks to Kenneth Buck (Edinburgh), R. Connelly (Co.Down), Geoff Halligey (Bridgend), John Henry (Nottingham), Alan Jarvis (Cardiff) and A. Kent (Harwich) for sending along information which helped to make this possible. Also my thanks to the twenty-five DXers who sent along their logs for the chart. When searching the band please remember that the chart only shows the beacons logged by DXers - there are many more awaiting your attention!

kHz	Call sign	Station Name	Location	DXer
284.5	LZ	Lizard Lt	S.Cornwall	B.D.E.F.Q.Y
	NO	Cabo de la Nao Lt		
285.0			S.Spain	D,U
285.0	NP	Nieupoort W.Pier	Belgium	P
286.0	TR	Tuskar Rock Lt	S.Ireland	B,D,F,Q,S
286.5	NK	Inchkeith Lt	F of Firth	В
287.5	DO	Rosedo I t	France	Ÿ
288.0	нн	Hoek van Holland	Holland	Y
288.5	FI	Cabo Finisterre Lt	NW.Spain	D
288.5	YM	limuiden Front Lt	Holland	Q,Y
289.0	BL	Butt of Lewis Lt	Is of Lewis	B.Q
289.5	LO	Landsort S Lt	Sweden	D,U
289.5	SN	Ile de Sein NW Lt	France	Y
290.0	FD	Fidra Lt	F. of Forth	H.K.O
290.5	DY	Duncansby Hd Lt	NE Scotland	В
290.5	SB	S.Bishop Lt	Pembroke	A.B.D.E.J.K.P.Q.S.T.U.Y
290.5	VI	Cabo Villano Lt	N.Spain	D.S
291.5	SU	South Rock LV	Co.Down	B.J.K.S.U.Y
291.9	FG	Pt de Barfleur Lt	N.France	A.D.E.G.H.J.P.R*, S.T.U.X.Y
291.9	TI	Cap d'Antifer Lt	N.France	D,J,P,R*,Y
292.0	SJ	Souter Lt	Sunderland	B,I,K,M,U,Y
292.5	SM	Pt St.Mathieu Lt	France	A,D,J,P,X,Y
293.0	CP	St.Catherine's Lt	1.0.W.	A,D,E,F,G,J,P,R*,T,V*,X,Y
293.0	RN	Rhinns of Islay Lt		
			Is of Islay	B.W
293.5	RO	Cabo Silleiro Lt	N.Spain	D,0
294.0	PH	Cap d'Alprech	France	B,D,E,G,I*,J,K,M,P,Q,R*,S,
				T,U,V*,X,Y
204 E	BM	Prinhton Marine	E Sugar	
294.5		Brighton Marina	E.Sussex	LX
294.5	PS	#Pt.Lynas Lt	Anglesey	K,Q
294.5	PT	#Souter Lt	Durham	B,I*
295.5	CB	La Corbiere Lt	Jersey C.I.	A,B,D,E,F,V*,Y
			Denmark	
296 0	BH	Blavandshuk Lt		B,H,U,Y
296.0	GR	Georee Lt	Holland	Y
298.0	GX	Ille de Groix.	France	D,Y
298.5	RR	Round Is Lt	Is of Scilly.	A.B.D.G.P.Q.S.Y
299.0	AD	Ameland Lt	Holland	
				H,Y
299.5	NP	Nash Pt Lt	S.Wales	A,D,E,F,G,J,T,U,V*,Y
299.5	VR	Utvaer Lt	Norway	B.U
300.0	MZ	Mizen Head	S.Ireland	B,D,E,F,Q,Y
300.5	DU	Dungeness Lt	Kent	B.D.E.I*, J.L.M, P, R*, S, T, U,
				V*,X,Y
300.5	LA	Lista	Norway	LX
301.0	CA			
		Pt de Creach	France	D,P,Q,V*,Y*
301.1	CN	Cregneish	1.0.M.	C,K,M,W
301.1	WK	Wicklow Hd Lt	S.Ireland	K.M
301.5	KD	Kinnards Hd Lt	N.E.Scotland	B.D.K
301.5	OB	Hoburg	Sweden	U
302.0	RB	Cherbourg Ft W Lt	France	A,D,E,F,G,J,P,Q,R*,T,U,
				VXY
	FB	Flamborough Hd Lt	Yorkshire	B.D.E.H.I.J.M.S.T.U.Y
302 5			France	
				B,J,P,V,Y
303.0	YE	Ile d'Yeu Main Lt		
303.0		Falsterborev Lt	Sweden	B,U
303. <b>0</b> 303. <b>0</b>	YE	Falsterborev Lt		
302.5 303.0 303.0 303.5 303.5	YE FV BJ	Falsterborev Lt Bjornsund Lt	Norway	D,U
303.0 303.0 303.5 303.5	YE FV BJ FN	-Falsterborev Lt Bjornsund Lt Feistein Lt	Norway Norway	D,U K,M
303.0 303.0 303.5 303.5 303.5	YE FV BJ FN	Falsterborev Lt Bjornsund Lt Feistein Lt Llanes Lt	Norway Norway N.Spain	D,U K,M N*
303.0 303.0 303.5 303.5 303.5	YE FV BJ FN	-Falsterborev Lt Bjornsund Lt Feistein Lt	Norway Norway	D,U K,M
303.0 303.0 303.5 303.5 303.5 303.5 304.0	YE FV BJ FN IA PS	-Falsterborev Lt Bjornsund Lt Feistein Lt Llanes Lt Pt Lynas Lt	Norway Norway N.Spain Anglesey	D,U K,M N* B,M,S,U,Y
303.0 303.0 303.5 303.5 303.5 303.5 304.0 304.0	YE FV BJ FN IA PS SB	-Falsterborev Lt Bjornsund Lt Feistein Lt Llanes Lt Pt Lynas Lt Sumburgh Hd Lt	Norway Norway N.Spain Anglesey Shetland Is	D,U K,M N* B,M,S,U,Y B,K
303.0 303.0 303.5 303.5 303.5 303.5 304.0 304.0 304.0 304.5	YE FV BJ FN PS SB GY	Falsterborev Lt Bjornsund Lt Feistein Lt Llianes Lt Pt Lynas Lt Sumburgh Hd Lt Castle Breakwater	Norway Norway N.Spain Anglesey Shetland Is Guernsey C.I.	D,U K,M B,M,S,U,Y B,K Y
303.0 303.5 303.5 303.5 303.5 304.0 304.0 304.0 304.5 304.5	YE FV BJ FN PS SB GY MY	Falsterborev Lt Bjornsund Lt Feistein Lt Lianes Lt Pt Lynas Lt Sumburgh Hd Lt Castle Breakwater Cabo Mayer Lt	Norway Norway N.Spain Anglesey Shetland Is Guernsey C.I. N.Spain	D.U K.M N* B.M.S.U.Y B.K Y D
303.0 303.0 303.5 303.5 303.5 303.5 304.0 304.0 304.0 304.5	YE FV BJ FN PS SB GY MY C	Falsterborev Lt Bjornsund Lt Feistein Lt Llianes Lt Pt Lynas Lt Sumburgh Hd Lt Castle Breakwater	Norway Norway N.Spain Anglesey Shetland Is Guernsey C.I. N.Spain N.Spain	D,U K,M B,M,S,U,Y B,K Y
303.0 303.5 303.5 303.5 303.5 304.0 304.0 304.0 304.5 304.5 304.5 305.0	YE FV BJ FN PS SB GY MY	Falsterborev Lt Bjornsund Lt Feistein Lt Ulanes Lt Pt Lynas Lt Sumburgh Hd Lt Castle Breakwater Cabo Mayer Lt Cabo Priorino Lt	Norway Norway N.Spain Anglesey Shetland Is Guernsey C.I. N.Spain N.Spain	D.U K.M N* B.M.S.U.Y B.K Y D D Q
303.0 303.0 303.5 303.5 303.5 304.0 304.0 304.0 304.5 304.5 305.0 305.0	YE FV BJ FN PS SB GY MY C FP	Falsterborev Lt Bjornsund Lt Feistein Lt Llanes Lt Pi Lynas Lt Sumburgh Hd Lt Castle Breakwater Cabo Mayer Lt Cabo Priorino Lt Fife Ness Lt	Norway Norway N.Spain Anglesey Shetland Is Guernsey C.I. N.Spain S.E.Scotland	D.U K,M N* B,M,S,U,Y B,K Y D Q B,H,I,W
303.0 303.0 303.5 303.5 303.5 304.0 304.0 304.0 304.5 304.5 305.0 305.0	YE FV BJ FN PS SB GY MY C	Falsterborev Lt Bjornsund Lt Feistein Lt Ulanes Lt Pt Lynas Lt Sumburgh Hd Lt Castle Breakwater Cabo Mayer Lt Cabo Priorino Lt	Norway Norway N.Spain Anglesey Shetland Is Guernsey C.I. N.Spain N.Spain	D,U K,M 8,M,S,U,Y 8,K Y D G B,H,I,W A,D,E,F,J,M,P,R*,S,T,U,
303.0 303.0 303.5 303.5 303.5 304.0 304.0 304.5 304.5 304.5 305.0 305.0 305.5	YE FV BJ FN PS SB GY MY C FP AL	Falsterborev Lt Bjornsund Lt Feistein Lt Llanes Lt Pt Lynas Lt Sumburgh Hd Lt Castle Breakwater Cabo Mayer Lt Cabo Mayer Lt Cabo Prorino Lt Fife Ness Lt Pt d'Ailly Lt	Norway Norway N.Spain Anglesey Shetland Is Guernsey C.I. N.Spain N.Spain S.E.Scotland France	D.U K.M B.M,S.U.Y B.K Y D C B.H.W A.D.E.F.J.M.P.R*,S.T.U. V*,Y
303.0 303.0 303.5 303.5 303.5 304.0 304.0 304.5 304.5 304.5 305.0 305.0 305.5	YE FV BJ FN PS SB GY MY C FP	Falsterborev Lt Bjornsund Lt Feistein Lt Llanes Lt Pi Lynas Lt Sumburgh Hd Lt Castle Breakwater Cabo Mayer Lt Cabo Priorino Lt Fife Ness Lt	Norway Norway N.Spain Anglesey Shetland Is Guernsey C.I. N.Spain S.E.Scotland France Jersey C.I.	D,U K,M 8,M,S,U,Y 8,K Y D G B,H,I,W A,D,E,F,J,M,P,R*,S,T,U,
303.0 303.0 303.5 303.5 303.5 304.0 304.0 304.5 304.5 304.5 305.0 305.0 305.0 305.0 305.0	YE FV BJ FN PS SB GY MY C FP AL EC	Falsterborev Lt Bjornsund Lt Feistein Lt Llanes Lt Pt Lynas Lt Sumburgh Hd Lt Castle Breakwater Cabo Mayer Lt Cabo Priorino Lt Fife Ness Lt Pt d'Ailly Lt Elizabeth Castle	Norway Norway N.Spain Anglesey Shetland Is Guernsey C.I. N.Spain S.E.Scotland France Jersey C.I.	D.U K.M N* B.M.S.U.Y B.K Y D B.H.I.W A.D.E.F.J.M.P.R*.S.T.U. Y
303.0 303.0 303.5 303.5 303.5 304.0 304.0 304.5 304.0 304.5 305.0 305.0 305.0 305.5 306.0 306.0	YE FV BJ FN IA PS SB GY MY C FP AL EC FN	Falsterborev Lt Bjornsund Lt Feistein Lt Llanes Lt Pt Lynas Lt Sumburgh Hd Lt Castle Breakwater Cabo Mayer Lt Cabo Priorino Lt Fife Ness Lt Pt d'Ailly Lt Elizabeth Castle Walney Is Lt	Norway Norway N Spain Anglesey Shetland Is Guernsey C.I. N.Spain S.E.Scotland France Jersey C.I. Off Lancs	D,U K,M N* B,M,S,U,Y B,K Y D D B,H,I,W A,D,E,F,J,M,P,R*,S,T,U, V*,Y Y B,E,I,K,M,S,U,Y
303.0 303.0 303.5 303.5 303.5 304.0 304.0 304.5 304.5 305.0 305.0 305.0 305.5 306.0 306.0 306.5	YE FV BJ FN IA PS SB GY MY C FP AL EC FN UT	Falsterborev Lt Bjornsund Lt Feistein Lt Llønes Lt Pt Lynas Lt Sumburgh Hd Lt Castle Breakwater Cabo Mayer Lt Cabo Priorino Lt Fife Ness Lt Pt d'Ailly Lt Elizabeth Castle Walney Is Lt Utsira	Norway Ni Spain Anglesey Shetland Is Guerisey C.I. Ni Spain S.E.Scotland France Jersey C.I. Off Lancs Norway	D.U K.M B.M.S.U.Y B.K Y D C B.H.I.W A.D.E.F.J.M.P.R*,S.T.U. V*,Y Y B.E.I.K.M.S.U.Y B
303.0 303.0 303.5 303.5 303.5 304.0 304.0 304.5 305.0 305.0 305.0 305.0 305.0 306.0 306.5 306.5	YE FV BJ FN PS SB GY MY C FP AL EC FN UT MV	Falsterborev Lt Bjornsund Lt Feistein Lt Llanes Lt Pi Lynas Lt Sumburgh Hd Lt Castle Breakwater Cabo Mayer Lt Cabo Priorino Lt Fife Ness Lt Pt d'Ailly Lt Elizabeth Castle Walney Is Lt Utsira Morzhovskiy	Norway Norway N Spain Anglesey Shetland Is Guernsey C.I. N Spain S.E.Scotland France Jersey C.I. Off Lancs Norway SSR Artic	D,U K,M N* B,M,S,U,Y B,K Y D D B,H,I,W A,D,E,F,J,M,P,R*,S,T,U, Y Y B,E,I,K,M,S,U,Y B B,C,Y C
303.0 303.0 303.5 303.5 303.5 304.0 304.0 304.5 305.0 305.0 305.0 305.0 305.0 306.0 306.5 306.5	YE FV BJ FN PS SB GY MY C FP AL EC FN UT MV	Falsterborev Lt Bjornsund Lt Feistein Lt Llanes Lt Pi Lynas Lt Sumburgh Hd Lt Castle Breakwater Cabo Mayer Lt Cabo Priorino Lt Fife Ness Lt Pt d'Ailly Lt Elizabeth Castle Walney Is Lt Utsira Morzhovskiy	Norway Norway N Spain Anglesey Shetland Is Guernsey C.I. N Spain S.E.Scotland France Jersey C.I. Off Lancs Norway SSR Artic	D,U K,M N* B,M,S,U,Y B,K Y D D B,H,I,W A,D,E,F,J,M,P,R*,S,T,U, Y Y B,E,I,K,M,S,U,Y B B,C,Y C
303.0 303.0 303.5 303.5 303.5 303.5 304.0 304.0 304.5 305.0 305.0 305.0 305.5 306.0 306.0 306.0 306.5 307.0	YE FV BJ FN A SB GY MY C FP AL EC FN UT MV GL	Falsterborev Lt Bjornsund Lt Feistein Lt Llanes Lt Pt Lynas Lt Sumburgh Hd Lt Castle Breakwater Cabo Mayer Lt Cabo Priorino Lt Fife Ness Lt Pt d'Ailly Lt Elizabeth Castle Walney Is Lt Utsira Morzhovskiy Eagle Is Lt	Norway Norway N: Spain Anglesey Shetland Is Guernsey C.I. N: Spain S.E. Scotland France Jarsey C.I. Off Lancs Norway SSR Artic Ireland	D.U K,M B.M.S.U,Y B,K Y D D H,I,W A,D,E,F,J,M,P,R*,S,T,U, V*,Y B,E,I,K,M,S,U,Y B,E,I,K,M,S,U,Y B,E,I,K,M,S,U,Y B,W B,W
303.0 303.0 303.5 303.5 303.5 303.5 304.0 304.5 304.5 304.5 305.0 305.0 305.0 305.5 306.0 306.0 306.5 306.5 307.0 308.0	YE FV FN IA PS SB GY MY C FP AL EC FN UT MV GL RD	Falsterborev Lt Bjornsund Lt Feistein Lt Llanes Lt Pt Lynas Lt Sumburgh Hd Lt Castle Breakwater Cabo Mayer Lt Cabo Prorino Lt Fife Ness Lt Pt d'Ailly Lt Elizabeth Castle Walney Is Lt Utsira Morzhovskiy Eagle Is Lt Roches Douvres Lt	Norway Norway N Spain Anglesey Shetland Is Guernsey C.I. N Spain S.E.Scotland France Jersey C.I. Off Lancs Norway SSR Artic Ireland France	D.U K.M N* B.M.S.U.Y B.K Y O B.H.I.W A.D.E.F.J.M.P.R*,S.T.U. V*,Y Y B.E.I.K.M.S.U.Y B D.Y B.W J.P.R
303.0 303.0 303.5 303.5 303.5 304.0 304.0 304.5 305.0 305.0 305.0 305.5 306.0 306.5 306.5 306.5 306.5 308.0 308.5	YE PV BJ FN PS SB GY MY C FP AL EC FN UT GL RD NZ	Falsterborev Lt Bjornsund Lt Feistein Lt Llanes Lt Pt Lynas Lt Sumburgh Hd Lt Cable Breakwater Cable Mayer Lt Cable Mayer Lt Cable Priorino Lt Fife Ness Lt Pt d'Ailly Lt Elizabeth Castle Walney Is Lt Utsira Morzhovskiy Eagle Is Lt Roches Douvres Lt St Nazaire	Norway Norway N Spain Anglesey Shetland Is Guernsey C.I. N Spain S.E.Scotland France Jersey C.I. Off Lancs Norway SSR Artic Ireland France France	D,U K,M N* B,M,S,U,Y B,K Y D D B,H,I,W A,D,E,F,J,M,P,R*,S,T,U, V*,Y B,E,I,K,M,S,U,Y B B,E,I,K,M,S,U,Y B B,W J,P,R D
303.0 303.0 303.5 303.5 303.5 304.0 304.5 304.0 304.5 305.0 305.0 305.0 305.0 305.0 305.5 306.0 306.5 306.0 306.5 306.5 307.0 308.5 308.5	YE FV BJ FN IA PS SB GY MY C FP AL EC FN UT MV GL RD NZ WW	Falsterborev Lt Bjornsund Lt Feistein Lt Llanes Lt Pt Lynas Lt Sumburgh Hd Lt Castle Breakwater Cabo Mayer Lt Cabo Priorino Lt Fife Ness Lt Pt d'Ailly Lt Elizabeth Castle Walney Is Lt Utsira Morzhovskiy Eagle Is Lt Roches Douvres Lt St Nazaire Ventspils Lt	Norway Norway N Spain Anglesey Shetland Is Guernsey C.I. N.Spain S.E.Scotland France Jersey C.I. Off Lancs Norway SSR Artic Ireland France France Lativia	D.U K.M N* B.M.S.U.Y B.K Y O B.H.I.W A.D.E.F.J.M.P.R*,S.T.U. V*,Y Y B.E.I.K.M.S.U.Y B D.Y B.W J.P.R
303.0 303.0 303.5 303.5 304.0 304.0 304.5 304.0 304.5 305.0 305.0 305.0 305.0 305.0 306.0 306.0 306.5 306.0 306.5 307.0 308.5 309.0	YE FV BJ FN IA PS SB GY MY C FP AL EC FN UT MV GL RD NZ WW	Falsterborev Lt Bjornsund Lt Feistein Lt Llanes Lt Pt Lynas Lt Sumburgh Hd Lt Castle Breakwater Cabo Mayer Lt Cabo Priorino Lt Fife Ness Lt Pt d'Ailly Lt Elizabeth Castle Walney Is Lt Utsira Morzhovskiy Eagle Is Lt Roches Douvres Lt St Nazaire Ventspils Lt	Norway Norway N Spain Anglesey Shetland Is Guernsey C.I. N.Spain S.E.Scotland France Jersey C.I. Off Lancs Norway SSR Artic Ireland France France Lativia	D.U K.M B.M,S.U,Y B.K, Y Y D C B.H.W A.D.E.F.J.M.P.R*,S.T.U, V*,Y Y B.E.I,K.M,S,U,Y B.E.I,K.M,S,U,Y B.K.W J.P.R D S
303.0 303.0 303.5 303.5 303.5 304.0 304.0 304.5 305.0 305.0 305.0 305.0 305.0 306.0 306.5 306.5 306.5 307.0 308.0 308.0 308.5	YE PV BJ FN PS SB GY MY C FP AL EC FN UT MV GL NZ WW MA	Falsterborev Lt Bjornsund Lt Feistein Lt Llanes Lt Pt Lynas Lt Sumburgh Hd Lt Castle Breakwater Cabo Mayer Lt Cabo Prorino Lt Fife Ness Lt Pt d'Ailly Lt Elizabeth Castle Walney Is Lt Utsira Morzhovskiy Eagle Is Lt Roches Douvres Lt St Nazaire Ventspils Lt Marstein Lt	Norway Norway N Spain Anglesey Shetland Is Guernsey C.I. N Spain S.E.Scotland France Jersey C.I. Off Lancs Norway SSR Artic Ireland France France Latvia Norway	D,U K,M N* B,M,S,U,Y B,K Y D G B,H,I,W A,D,E,F,J,M,P,R*,S,T,U, Y*,Y Y,E,I,K,M,S,U,Y B D,Y B,V B,V B,V S B,J
303.0 303.0 303.5 303.5 303.5 304.0 304.0 304.5 304.0 305.0 305.0 305.0 305.0 305.0 306.0 306.5 306.5 306.5 306.5 307.0 308.5 308.0 308.5 309.0 309.5	YE PV BJ FN PS SB GY MY C FP AL EC FN UT FN UT SL BV MV GL RD NZ WW MA ER	Falsterborev Lt Bjornsund Lt Feistein Lt Llanes Lt Pt Lynas Lt Sumburgh Hd Lt Castle Breakwater Cabo Mayer Lt Cabo Priorino Lt Fife Ness Lt Pt d'Ailly Lt Elizabeth Castle Walney Is Lt Utsira Morzhovskiy Eagle Is Lt Roches Douvres Lt St Nazaire Ventspils Lt Marstein Lt Pt de Ver Lt	Norway Norway N. Spain Anglesey Shetland Is Guernsey C.I. N. Spain S.E. Scotland France France France France Latvia Norway N. France	D,U K,M N* B,M,S,U,Y B,K Y D D B,H,I,W A,D,E,F,J,M,P,R*,S,T,U, Y Y B,E,I,K,M,S,U,Y B B,E,I,K,M,S,U,Y B B,J D,F,J,P,R*,T,X,Y
303.0 303.0 303.5 303.5 303.5 303.5 304.0 304.0 304.5 305.0 305.0 305.0 305.0 305.0 306.0 306.5 306.5 306.5 306.5 306.5 306.5 308.5 308.5 309.0 309.0 309.0 309.0	YE PV BJ FN PS SB PS SB MY C FP AL EC FN EC FN UT WV GL RD NZ ER GD	Falsterborev Lt Bjornsund Lt Feistein Lt Llønes Lt Pt Lynas Lt Sumburgh Hd Lt Cablo Priorino Lt Fife Ness Lt Pt d'Ailly Lt Elizabath Castle Walney Is Lt Utsira Morzhovskiy Eagle Is Lt Roches Douvres Lt St Nazaire Ventspils Lt Marstein Lt Pt de Ver Lt Gidle Ness Lt	Norway Norway N Spain Anglesey Shetland Is Guernsey C.I. N.Spain S.E.Scotland France Jarsey C.I. Off Lancs Norway SSR Artic Ireland France France Lativia Norway N.F.Scotland	D.U K.M N* B.M.S.U.Y B.K. Y D C B.H.I.W A.D.E.F.J.M.P.R*,S.T.U. V*,Y Y*,Y B.E.I.K.M.S.U.Y B B.E.I.K.M.S.U.Y B B.W J.P.R D S B.J D.F.J.P.R*,T.X.Y B.H.K
303.0 303.0 303.5 303.5 303.5 304.0 304.0 304.5 304.5 305.0 305.0 305.0 305.0 305.0 306.0 306.5 306.5 306.5 306.5 306.5 307.0 308.5 308.0 308.5	YE PV BJ FN PS SB GY MY C FP AL EC FN UT FN UT SL BV MV GL RD NZ WW MA ER	Falsterborev Lt Bjornsund Lt Feistein Lt Llanes Lt Pt Lynas Lt Sumburgh Hd Lt Castle Breakwater Cabo Mayer Lt Cabo Priorino Lt Fife Ness Lt Pt d'Ailly Lt Elizabeth Castle Walney Is Lt Utsira Morzhovskiy Eagle Is Lt Roches Douvres Lt St Nazaire Ventspils Lt Marstein Lt Pt de Ver Lt	Norway Norway N. Spain Anglesey Shetland Is Guernsey C.I. N. Spain S.E. Scotland France France France France Latvia Norway N. France	D.U K.M N* B.M.S.U.Y B.K Y D C B.H.I.W A.D.E.F.J.M.P.R*,S.T.U. V*,Y Y*,Y B.E.I.K.M.S.U.Y B B.E.I.K.M.S.U.Y B B.W J.P.R D S B.J D.F.J.P.R*,T.X.Y B.H.K
303.0 303.0 303.5 303.5 303.5 303.5 303.5 304.0 304.0 304.0 304.5 305.0 305.0 305.0 305.0 306.0 306.5 306.5 306.5 306.5 307.0 308.0 308.0 309.5 309.5 311.0	YE PV BJ FN PS SB GY MY C FP AL EC FN UT MV GL NZ WWA ER GD NF	Falsterborev Lt Bjornsund Lt Feistein Lt Llanes Lt Pi Lynas Lt Sumburgh Hd Lt Cablo Mayer Lt Cablo Priorino Lt Fife Ness Lt Pt d'Ailly Lt Elizabeth Castle Walney Is Lt Utsira Morzhovskiy Eagle Is Lt Roches Douvres Lt St Nazaire Ventspils Lt Marstein Lt Pt de Ver Lt Girdle Ness Lt N.Foreland Lt	Norway Norway N Spain Anglesey Shetland Is Guernsey C.I. N Spain S.E.Scotland France Jersey C.I. Off Lancs Norway SSR Artic Ireland France France France Atvia Norway N France Norway N France Norway N France Norway N France N E.Scotland Kent	D,U K,M N* B,M,S,U,Y B,K Y D D B,H,I,W A,D,E,F,J,M,P,R*,S,T,U, Y Y B,E,I,K,M,S,U,Y B B,E,I,K,M,S,U,Y B B,J D,F,J,P,R*,T,X,Y
303.0 303.0 303.5 303.5 303.5 303.5 304.0 304.5 305.0 305.5 305.0 306.0 306.0 306.5 306.0 306.5 306.0 306.5 307.0 308.5 309.0 308.5 309.0 311.0 311.0	YE PV BJ FN PS SB GY MY C FP AL EC FN UT FN UT SB GV MV GL RD V V WW MA ER GD NF L	Falsterborev Lt Bjornsund Lt Feistein Lt Llanes Lt Pt Lynas Lt Sumburgh Hd Lt Castle Breakwater Cabo Mayer Lt Cabo Priorino Lt Fife Ness Lt Pt d'Ailly Lt Elizabeth Castle Walney Is Lt Utsira Morzhovskiy Eagle Is Lt Roches Douves Lt St Nazaire Ventspils Lt Marstein Lt Pt de Ver Lt Girdle Ness Lt N.Foreland Lt Loop Hd Lt	Norway Norway N. Spain Anglesey Shetland Is Guernsey C.I. N. Spain S.E. Scotland France Jarsey C.I. Off Lancs Norway SSR Artic Ireland France France France Rance Lativia Norway N. France N. E. Scotland Kent	DU K.M B.M.S.U.Y B.K Y D G H.I.W A.D.E.F.J.M.P.R*.S.T.U. V*.Y Y B.E.I.K.M.S.U.Y B.E.I.K.M.S.U.Y B.E.I.K.M.S.U.Y B.K D.F.J.P.R*.T.X.Y B.H.K C.D.G.J.R*.S.T.U.X.Y* D
303.0 303.0 303.5 303.5 303.5 304.0 304.0 304.5 304.5 304.5 305.0 305.0 305.0 305.0 305.0 306.5 306.5 306.5 306.5 306.5 307.0 308.0 308.0 308.5 308.0 308.5 309.5 311.0 311.0 311.0 312.0	YE PV BJ FN PS SB C FP AL EC FN MV GL RD NZ WW MA ER D SD NF LP OE	Falsterborev Lt Bjornsund Lt Feistein Lt Llønes Lt Pt Lynas Lt Sumburgh Hd Lt Cable Breakwater Cable Mayer Lt Cable Priorino Lt Fife Ness Lt Pt d'Ailly Lt Elizabath Castle Walney Is Lt Utsira Morzhovskiy Eagle Is Lt Roches Douvres Lt St Nazaire Ventspils Lt Marstein Lt Pt de Ver Lt Girdle Ness Lt N.Foreland Lt Loop Hd Lt Oostende	Norway Norway N Spain Anglesey Shetland Is Guernsey C.I. N.Spain N.Spain S.E.Scotland France Jarsey C.I. Off Lancs Norway SSR Artic Ireland France France Lativia Norway N.F.Scotland Kent S.Ireland Belgium	D.U K.M N* B.M.S.U.Y B.K.Y Y D D B.H.J.W A.D.E.F.J.M.P.R*,S.T.U. V*,Y Y*,Y B.E.I.K.M.S.U.Y B.E.I.K.M.S.U.Y B.U.Y B.K.S. B.J. D.F.J.R*,T.X.Y B.H.K C.D.G.J.R*,S.T.U.X.Y* D B.D.J.P.S.T.U.X.Y
303.0 303.0 303.5 303.5 303.5 304.0 304.0 304.5 305.0 305.0 305.0 305.5 305.0 306.5 306.0 306.5 307.0 306.5 307.0 306.5 307.0 308.5 309.5 309.5 309.5 310.0 311.0 311.0 311.2 312.0	YE PV BJ FN PS SB GY MY C FP AL EC FN UT MV GL RD NZ WW MA ER GD NF LP OE CS	Falsterborev Lt Bjornsund Lt Feistein Lt Llanes Lt Pt Lynas Lt Sumburgh Hd Lt Castle Breakwater Cabo Mayer Lt Cabo Priorino Lt Fife Ness Lt Pt d'Ailly Lt Elizabeth Castle Walney Is Lt Utsira Morzhovskiy Eagle Is Lt Roches Douves Lt St Nazaire Ventspils Lt Marstein Lt Pt de Ver Lt Girdle Ness Lt N.Foreland Lt Loop Hd Lt	Norway Norway N Spain Anglesey Shetland Is Guernsey C.I. N.Spain S.E.Scotland France Jersey C.I. Off Lancs Norway SSR Artic Ireland France France France France SSR Artic Ireland Kent S.Ireland Belgium France	DU K.M B.M.S.U.Y B.K Y D G H.I.W A.D.E.F.J.M.P.R*.S.T.U. V*.Y Y B.E.I.K.M.S.U.Y B.E.I.K.M.S.U.Y B.E.I.K.M.S.U.Y B.K D.F.J.P.R*.T.X.Y B.H.K C.D.G.J.R*.S.T.U.X.Y* D
303.0 303.0 303.5 303.5 303.5 304.0 304.0 304.5 305.0 305.0 305.0 305.5 305.0 306.5 306.0 306.5 307.0 306.5 307.0 306.5 307.0 308.5 309.5 309.5 309.5 310.0 311.0 311.0 311.2 312.0	YE PV BJ FN PS SB GY MY C FP AL EC FN UT MV GL RD NZ WW MA ER GD NF LP OE CS	Falsterborev Lt Bjornsund Lt Feistein Lt Llanes Lt Pt Lynas Lt Sumburgh Hd Lt Castle Breakwater Cabo Mayer Lt Cabo Priorino Lt Fife Ness Lt Pt d'Ailly Lt Elizabeth Castle Walney Is Lt Utsira Morzhovskiy Eagle Is Lt Roches Douvres Lt St Nazaire Ventspils Lt Marstein Lt Pt de Ver Lt Girdle Ness Lt N.Foreland Lt Dostende Calais Main Lt	Norway Norway N Spain Anglesey Shetland Is Guernsey C.I. N.Spain S.E.Scotland France Jersey C.I. Off Lancs Norway SSR Artic Ireland France France France France SSR Artic Ireland Kent S.Ireland Belgium France	D.U K.M N* B.M.S.U.Y B.K. Y D G B.H.I.W A.D.E.F.J.M.P.R*.S.T.U. Y*Y H.E.I.K.M.S.U.Y B D.Y B.J. D.F.J.P.R*.T.X.Y B.J. D.F.J.P.R*.T.X.Y B.H.K C.D.G.J.R*.S.T.U.X.Y* D B.D.J.P.S.T.U.X.Y B.D.J.P.S.T.V.Y B.D.Z.P.S.T.V.Y B.D
303.0 303.5 303.5 303.5 303.5 304.0 304.0 304.0 304.5 304.5 305.0 305.0 305.0 305.0 305.0 305.5 306.0 306.5 306.5 306.5 306.5 306.5 306.5 308.0 308.0 308.0 308.0 309.0 309.0 309.0 309.0 311.0 311.0 311.0 312.5	YE PV BJ FN PS SB C FP AL EC FN UT MV GL RD NZ WW WA ER GD NF C S VS	Falsterborev Lt Bjornsund Lt Feistein Lt Llanes Lt Pt Lynas Lt Sumburgh Hd Lt Castle Breakwater Cabo Mayer Lt Cabo Priorino Lt Fife Ness Lt Pt d'Ailly Lt Elizabeth Castle Walney Is Lt Utsira Morzhovskiy Eagle Is Lt Roches Doures Lt St Nazaire Ventspils Lt Marstein Lt Pt de Ver Lt Girdle Ness Lt N.Foreland Lt Costende Calais Main Lt Cabo Estay Lt	Norway Norway N'Spain Anglesey Shetland Is Guernsey C.I. N.Spain S.E.Scotland France Jersey C.I. Off Lancs Norway SSR Artic Ireland France France France Norway SSR Artic Ireland France S.Scotland Kent S.Ireland Belgium France N.Spain	D.U K.M B.M.S.U.Y B.K Y D C B.H.W A.D.E.F.J.M.P.R*,S.T.U. V*,Y Y B.E.I.K.M.S.U.Y B.E.I.K.M.S.U.Y B.E.I.K.M.S.U.Y B.E.I.K.M.S.U.Y B.L.J.P.R D.F.J.P.R*,T.X.Y B.H.K C.D.G.J.R*,S.T.U.XY* D B.D.J.P.S.T.U.XY B.D.J.R*,S.T.U.Y B.D.J.R*,S.T.R*,S.T.Z*,S.Z*,S.T.Z*,S.T.Z*,S.Z*,S.Z*,S.Z*,S.Z*,S.Z*,S.Z*,S.Z*,
303.0 303.0 303.5 303.5 303.5 304.0 304.0 304.5 304.5 305.0 305.0 305.0 305.0 305.0 305.0 306.5 306.0 306.5 306.5 306.5 306.5 306.5 307.0 308.0 308.0 308.5 309.0 309.5 311.0 311.5 312.5 312.5	YE PV BJ FN PS SB GY MY C FP AL EC FN UT MV GL NZ WMA ER GD NF UT SU WMA ER SD SF UT SB UT SB SB SB SB SB SB SB SB SB SB SB SB SB	Falsterborev Lt Bjornsund Lt Feistein Lt Llanes Lt Pi Lynas Lt Sumburgh Hd Lt Castle Breakwater Cabo Mayer Lt Cabo Priorino Lt Fife Ness Lt Pt d'Ailly Lt Elizabeth Castle Walney Is Lt Utsira Morzhovskiy Eagle Is Lt Roches Douvres Lt St Nazaire Ventspils Lt Marstein Lt Pt de Ver Lt Girdle Ness Lt N.Foreland Lt Coos Hd Lt Oostende Calais Main Lt Cabo Estay Lt	Norway Norway N Spain Anglesey Shetland Is Guernsey C.I. N Spain N Spain S.E.Scotland France Jersey C.I. Off Lancs Norway SSR Artic Ireland France France Latvia Norway N Facotland Kent S.E.Scotland Kent S.E.Scotland Kent S.Face Norway N Facotland Kent S.Face Norway N Face Norway N Face N Sociand Kent	D.U K.M N* B.M.S.U.Y B.K. Y O D B.H.I.W A.D.E.F.J.M.P.R*,S.T.U. Y*Y B.L.I.K.M.S.U.Y B D.Y B.V B.V B.V B.J.P.R D.F.J.P.R*,T.X.Y B.J.J.P.R*,T.X.Y B.H.K C.D.G.J.R*,S.T.U.X.Y* B.D.J.P.S.T.U.X.Y B.D.J.R*,S.T.U.Y B.D.J.R*,S.T.Z*,S.T.Z*,S.Z*,S.Z*,S.Z*,S.Z*,S.Z*,S.Z*,S.Z*,S
303.0 303.0 303.5 303.5 303.5 303.5 304.0 304.0 304.5 305.0 305.0 305.0 305.0 305.5 305.0 306.5 305.0 306.5 306.0 306.5 307.0 306.5 307.0 308.5 309.0 308.5 309.0 308.5 309.0 308.5 309.5 311.0 311.0 311.2 312.5 312.5 313.0	YE PV BJ FN PS SB GY MY C FP AL EC FN GL RD NZ WW MA ER GD F CS VS LB PB	Falsterborev Lt Bjornsund Lt Feistein Lt Lianes Lt Pt Lynas Lt Sumburgh Hd Lt Castle Breakwater Cabo Mayer Lt Cabo Priorino Lt Fife Ness Lt Pt d'Ailly Lt Elizabeth Castle Walney Is Lt Utsira Morzhovskiy Eagle Is Lt Roches Douvres Lt St Nazaire Ventspils Lt Marstein Lt Pt de Ver Lt Girdle Ness Lt N. Foreland Lt Oostende Calais Main Lt Cabo Estay Lt Liepaja Portland Bill Lt	Norway Norway Ni Spain Anglesey Shetland Is Guernsey C.I. Ni Spain S.E.Scotland France Seev C.I. Off Lancs Norway SSR Artic Ireland France France Latvia Norway N.France N.E.Scotland Kent S.Ireland Belgium France N.Spain Latvia Dorset	DU K,M B.M,S,U,Y B,K Y D G H,IW A,D,E,F,J,M,P,R*,S,T,U, V*,Y Y B,E,I,K,M,S,U,Y B,E,I,K,M,S,U,Y B,E,I,K,M,S,U,Y B,U D,Y B,U D,F,J,P,R*,T,X,Y B,J,P,R*,T,X,Y B,J,P,R*,T,X,Y B,J,P,R*,T,X,Y B,J,P,R*,T,U,X,Y* D,F,J,P,R*,T,U,X,Y* D,C,F,G,J,P,R*,V*,Y*
303.0 303.0 303.5 303.5 303.5 303.5 304.0 304.0 304.5 305.0 305.0 305.0 305.0 305.5 305.0 306.5 305.0 306.5 306.0 306.5 307.0 306.5 307.0 308.5 309.0 308.5 309.0 308.5 309.0 308.5 309.5 311.0 311.0 311.2 312.5 312.5 313.0	YE PV BJ FN PS SB GY MY C FP AL EC FN UT MV GL NZ WMA ER GD NF UT SU WMA ER SD SF UT SB UT SB SB SB SB SB SB SB SB SB SB SB SB SB	Falsterborev Lt Bjornsund Lt Feistein Lt Llanes Lt Pi Lynas Lt Sumburgh Hd Lt Castle Breakwater Cabo Mayer Lt Cabo Priorino Lt Fife Ness Lt Pt d'Ailly Lt Elizabeth Castle Walney Is Lt Utsira Morzhovskiy Eagle Is Lt Roches Douvres Lt St Nazaire Ventspils Lt Marstein Lt Pt de Ver Lt Girdle Ness Lt N.Foreland Lt Coos Hd Lt Oostende Calais Main Lt Cabo Estay Lt	Norway Norway N Spain Anglesey Shetland Is Guernsey C.I. N Spain N Spain S.E.Scotland France Jersey C.I. Off Lancs Norway SSR Artic Ireland France France Latvia Norway N Facotland Kent S.E.Scotland Kent S.E.Scotland Kent S.Face Norway N Facotland Kent S.Face Norway N Face Norway N Face N Sociand Kent	D.U K.M N* B.M.S.U.Y B.K. Y O D B.H.I.W A.D.E.F.J.M.P.R*,S.T.U. Y*Y B.L.I.K.M.S.U.Y B D.Y B.V B.V B.V B.J.P.R D.F.J.P.R*,T.X.Y B.J.J.P.R*,T.X.Y B.H.K C.D.G.J.R*,S.T.U.X.Y* B.D.J.P.S.T.U.X.Y B.D.J.R*,S.T.U.Y B.D.J.R*,S.T.Z*,S.T.Z*,S.Z*,S.Z*,S.Z*,S.Z*,S.Z*,S.Z*,S.Z*,S
303.0 303.5 303.5 303.5 303.5 304.0 304.0 304.0 304.5 304.5 305.0 305.0 305.0 305.0 305.0 306.5 306.0 306.5 306.0 306.5 307.0 308.0 308.0 308.5 309.0 309.5 311.0 311.2 312.5 312.5 313.0	YE PV BJ FN PS SB Y PS SB Y MY C FP AL EC FN AL EC FN AL EC NV GL NV GL NV GL NF DE C S S U T Y	Falsterborev Lt Bjornsund Lt Feistein Lt Llanes Lt Pt Lynas Lt Sumburgh Hd Lt Castle Breakwater Cabo Mayer Lt Cabo Priorino Lt Fife Ness Lt Pt d'Ailly Lt Elizabeth Castle Walney Is Lt Utsira Morzhovskiy Eagle Is Lt Roches Douvres Lt St Nazaire Ventspils Lt Marstein Lt Pt de Ver Lt Girdle Ness Lt N.Foreland Lt Coop Fd Li Oostende Calais Main Lt Cabo Esta Lt Liepaja Portland Bill Lt Tory Is Lt	Norway Norway N'Spain Anglesey Shetland Is Guernsey C.I. N.Spain N.Spain S.E.Scotland France Jarsey C.I. Off Lancs Norway SSR Artic Ireland France France France Artice Ireland Kent S.Ireland Belgium France N.Spain Latvia Dorset N.Ireland	D.U K.M N* B.M.S.U.Y B.K. Y D D B.H.I.W A.D.E.F.J.M.P.R*,S.T.U. Y*,Y Y B.E.I.K.M.S.U.Y B B.L.K.M.S.U.Y B D.Y B.K. S B.J D.F.J.P.R*,T.X.Y B.H.K C.D.G.J.R*,S.T.U.X.Y* D D.D.J.P.S.T.U.X.Y B.D.J.R*,S.T.U.Y R,Y O D.E.F.G.J.P.R*,V*,Y* B
303.0 303.0 303.5 303.5 303.5 303.5 304.0 304.0 304.5 305.0 305.0 305.0 305.0 305.5 305.0 306.5 305.0 306.5 306.0 306.5 307.0 306.5 307.0 308.5 309.0 308.5 309.0 308.5 309.0 308.5 309.5 311.0 311.0 311.2 312.5 312.5 313.0	YE PV BJ FN PS SB GY MY C FP AL EC FN GL RD NZ WW MA ER GD F CS VS LB PB	Falsterborev Lt Bjornsund Lt Feistein Lt Lianes Lt Pt Lynas Lt Sumburgh Hd Lt Castle Breakwater Cabo Mayer Lt Cabo Priorino Lt Fife Ness Lt Pt d'Ailly Lt Elizabeth Castle Walney Is Lt Utsira Morzhovskiy Eagle Is Lt Roches Douvres Lt St Nazaire Ventspils Lt Marstein Lt Pt de Ver Lt Girdle Ness Lt N. Foreland Lt Oostende Calais Main Lt Cabo Estay Lt Liepaja Portland Bill Lt	Norway Norway Ni Spain Anglesey Shetland Is Guernsey C.I. Ni Spain S.E.Scotland France Seev C.I. Off Lancs Norway SSR Artic Ireland France France Latvia Norway N.France N.E.Scotland Kent S.Ireland Belgium France N.Spain Latvia Dorset	DU K,M B.M,S,U,Y B,K Y D G H,IW A,D,E,F,J,M,P,R*,S,T,U, V*,Y Y B,E,I,K,M,S,U,Y B,E,I,K,M,S,U,Y B,E,I,K,M,S,U,Y B,U D,Y B,U D,F,J,P,R*,T,X,Y B,J,P,R*,T,X,Y B,J,P,R*,T,X,Y B,J,P,R*,T,X,Y B,J,P,R*,T,U,X,Y* D,F,J,P,R*,T,U,X,Y* D,C,F,G,J,P,R*,V*,Y*

### Note: Entries marked # are calibration stations.

Entries marked \* were logged during darkness. All other entries were logged during daylight.

DXers: A: Darren Beasley, Bridgwater.

#### B: Kenneth Buck, Edinburgh.

- Tim Bucknall, Congleton. Steve Cann, Southampton. John Coulter, Winchester. D
- F: Bernard Curtis, Stalbridge
- G: Ron Damp, Worthing. H: Chris Edwards, Inverurie I: David Edwardson, Wallsend.
- N: Pat Manning, Torpoint. O: John Macdonald, Thurso. P: George Millmore, Wootton, IoW. Q: Ron Newsome, St.Just. R: Fred Pallant, Storrington.

J: Ron Galliers, N.London. K: Chris Haigh, Huddersfield.

L: Colin Jermey, Ruislip. M: Cyril Kellam, Sheffield.

S: Philip Rambaut, Macclesfield. T: Taff Rees, Worcester Park. U: John Sargeant, Bolton. V: Cliff Stapleton, Torquay. W: John Stevens Largs X: Philip Townsend, E.London Y: John Wells, E.Grinstead.



### ICF-SW1E

Amazing is the only word to describe this ultra-compact radio. Measuring less than 5" x 3" x 1", yet packed with features and performance of a full-size portable, it covers long wave, medium wave and ALL of the short wave spectrum from 150kHz to 30MHz. It even covers FM stereo using the supplied earphones. You get keypad frequency entry, manual tuning and scan tuning for easy operation; whilst clear LCD digital readout (5kHz on SW) ensures accurate tuning. To keep your favourite stations, ten memories are provided and other features include dial lamp, Local/DX attenuator, keyboard lock, tone control and record output jack. To complete this total package there is even a built-in digital clock and alarm. A host of accessories including aerial, carrying case, manuals and others.

List price: £172 Lowe price: £149

### **ICF-SW7600**

This new SONY portable is a microprocessor controlled general coverage receiver with many advanced features packed into its 7.5" x 4.75" x 1.25" case. Direct access tuning from a clear keypad, manual tuning with UP/DOWN keys, 150kHz to 30MHz coverage plus FM broadcast (FM in stereo through supplied earphones), AM/FM/SSB modes, ten memory channels, auto scanning, tilt stand, keypad lock, 24 hour digital clock with timer and full facilities for tape recording.

List price: £172 Lowe price: £149



SONY has brought Short Wave Radio operating convenience to new dimensions with the new ICF-SW77 through the exclusive combination of quick access tuning, synchronous detection, pre-set station tuning, auto scan and more!

Try it at any of our centres!

### ICF-2001D

Top of the SONY range and a firm favourite. I use one myself at home. The 2001D is a full-feature portable receiver giving you coverage from 150kHz to 30MHz with USB/LSB/AM modes, 116Mhz to 136MHz for the airband enthusiast and full coverage of the VHF FM broadcast band. Dual PLL frequency synthesis ensures accuracy and stability and the readout on short wave is to 100Hz. Features include keypad frequency access op all bands plus manual tuning control, built-in ferrite bar for LW & MW plus whip for SW and VHF, 12/24 hour clock and timer, wide/narrow IF filters, SONY synchronous AM detector with selectable sidebands, 32 channel memory with direct keypad access and memory scanning. Every possible feature is provided. The 2001D comes complete with many useful accessories.

List price: £345 Lowe price: £279

### AIR-7

An unusual airband portable and truly showing the SONY individual approach to design. The AIR-7 is easy to use and the audio quality is excellent; not only on airband but on broadcasts as well since it covers the 108-136MHz airband, the FM broadcast band, the VHF high band from 144-174MHz and, believe it or not, the LW/MW and low SW bands from 150-2194kHz. Ten memory channels, memory scan, keypad lock and priority channel. A truly comprehensive package. Complete with accessories. List price: £287 Lowe price: £229

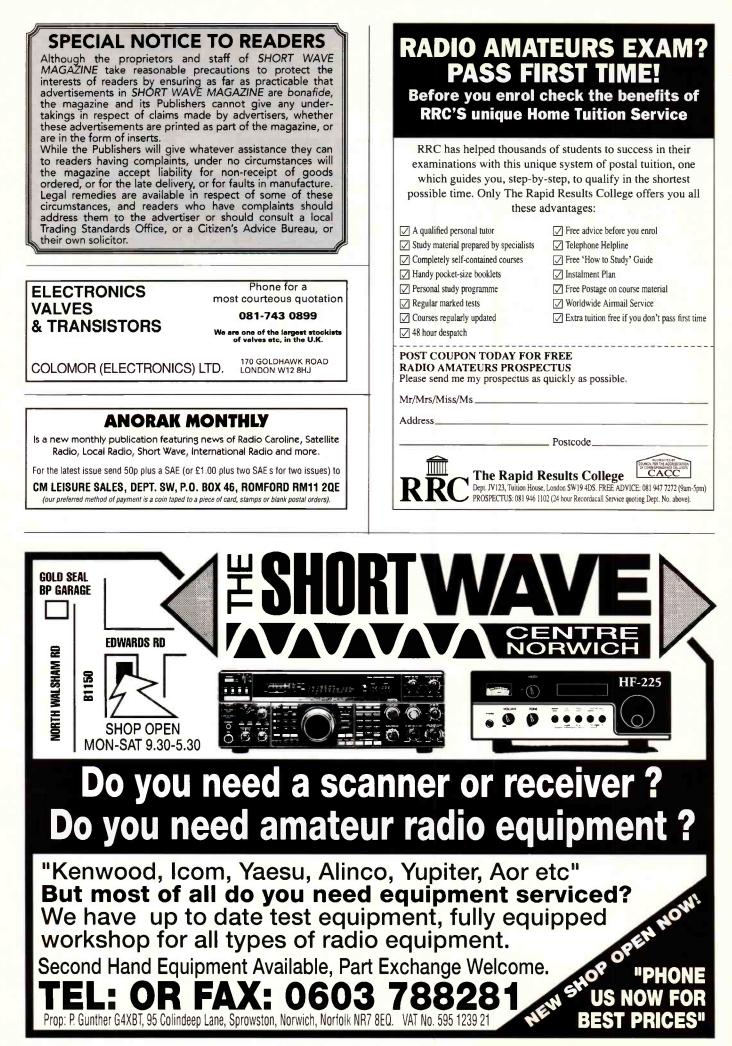
. ..

/e	Features:	Specifications:
ce	•AM & SSB (LW, MW, SW)	Frequencies:
ie	FM Stereo reception	•FM 76.5-108MHz
	•Synchronous detection for	•LW/MW/SW
e	less fading/interference	150kHz-30MHz
f	•Kevboard entry/manual	Antennas:
)-	tuning rate 50Hz/1kHz	•Telescoping SW/FM
n	Auto Scan Tuning	Ferrite Bar LW/MW
	•Up to 20 Memory 'pages'	Size:
	with 5 stations on each	•274mm x 165mm x 46mm
	•World Time Clock System	List price: £389
	•Full brochure on request	Lowe Price: £329

# LOWE ELECTRONICS LTD

Chesterfield Road, Matlock, Derbyshire DE4 5LE Tel: 0629 580800 Fax: 0629 580020

\*Bournemouth (Closed Mondays): 0202 577760 Bristol: 0272 771770 Cambridge: 0223 311230 Cumbernauld: 0236 721004 London (Heathrow): 0753 545255 London (Middlesex):081-429 3256 Newcastle: 0661 860418



# **RP** SPECIAL

Shortwave Receivers and Scanners! CASH PAID



## Now in stock £349

World receiver with microcomputer-controlled PLL frequency synthesizer tuning. DATA Monitor. RDS – Radio Data System. Indication of station name in the display. 64 station memory positions with 8 alternative fre-quencies (included). ROM chart. Direct frequency input. Last station memory. Copy function. Storecompare mode. Memory scan. LCD quartz timer clock with 2 time zones.

## SANGEAN ATS 803A

(Direct key-in world receiver with quartz alarm clock timer)

#### Specifications and features

Specifications and teatures \* 150-29.999 continuous tuning with no gaps. Phase locked loop-double conversion Superheterodyne \* Full shortwave/AM/SSB 150-29999kHz no gaps1 + FM87.5-108 mono/stereo \* Five tuning functions: Direct press button frequency input auto scanning, manual scanning memory recall and manual luning knob \* Built-in clock and alarm. Radio turns on automatically at preset time and frequency. \* Large digital frequency display. \* Fourteen memories – nine memory channels for your favourite station frequencies.



Sortim access to all 12
 Shortwave broadcast bands. \* Two power sources – battery or AC mains adaptor. \* General coverage of all AM bands in LW/MW/SW (dedicated broadcast band coverage on all AM bands in LW/MW/SW (dedicated broadcast band coverage on all excess and coverage on all second broadcast band coverage on all AM bands in LW/MW/SW (dedicated broadcast band coverage on all excess and coverage on all second broadcast band coverage on all antenna jack for better reception. \* Adjustable RF GAIN control to prevent overloading when listening close to other strong stations or if there is interference. \* New improved wide/narrow filter (6/2.7KHz) \* BFO control (Beat Frequency Oscillator) enables reception of SSB/USB/LSWB (single side band) and CW (Morse Code) transmissions. \* Illuminated display to facilitate night-time use. \* Designed for both portable and desk top use. \* Five dot LED signal strength indicator.

DIMENSIONS: 29.2cm×16.0cm (11.5in×6.3in×2.36in). OUTPUT: 1200mW (10%THD) WEIGHT: 1.7kg (3.75lbs) without batteries. Wide/narrow filter switch

£109.95 + £5 check, test and p&p.

#### SKY SCAN Desk Top Antenna Model Desk 1300

Built and designed for use with scanners. Coverge: 25 to 1300MHz. Total height – 36ins – 9ins at widest point. Comes complete with 4 metres of RG58 coax cable and BNC connector Compare with y metrics of the compare anterna and commercial fitted. Ideal indoor – high performance anterna and com also be used as a car antenna when your car is static. REMEMBER YOUR SCANNER IS ONLY AS GOOD AS YOUR ANTENNA SYSTEM! £49.00 + £3.00 p&p





£69.95 +

£5.00 p&p

Tunable BFO SSB/CW!

your favourite station frequencies. Last setting of mode and waveband stored in five memories. ★ Direct press-button access to all 12

\* Two

Most discones only have horizontal elements and this is the reason that they

are not ideal for use with a scanner. Most of the transmissions are not ideal for use with a scanner. Most of the transmissions that you are likely to receive on your scanner are transmitted from vertically mounted antennas. The Sky Scan V1300 discone has both vertical and horizontal elements for maximum reception. The V1300 is constructed from best quality stainless steel and aluminium and comes complete with mounting pole. Designed and built for use with scanners.

£49.95 + £3.00 p&p

#### SKY SCAN Magmount MKII

For improved performance, wide band reception, 25 to 1300MHz. Comes complete with protective rubber base, 4m RG.58 coax cable and BNC connector. Built and designed for use with scanners £24.95 + £3.00 p&p

Regulated 13-8V DC power supply SAMIJ (X 🖲 WITH SHORT CIRCUIT PROTECTION Model Model **RPS1210-RPS1215-**10-14 amp. 15-20 amp.

£49.95 +

£5.00 p&p

## P. TR

Manufacturers and distributors of communications equipment Unit 20, Nash Works, Forge Lane, Belbroughton, Near Stourbridge, Worcestershire. Telephone: (0562) 730672 Fax: (0562) 731002 Showroom opening times: Monday - Friday 9.00 - 5.30pm Saturday 9.00 - 1.00pm. Callers welcome.

VISA

#### Many Radio Amateurs and SWLs are puzzled. Just what are all those strange signals you can hear but not identify on the Short Wave Bands? A few of them such as CW, RTTY, Packet and Amtor you'll know – but what about the many other signals? HOKA ELECTRONICS HAVE THE ANSWER! There are some well-known CW/RTTY decoders with limited facilities and high prices, complete with expensive PROMS for upgrading etc., but then there is CODE3 from Hoka Electronics! It's up to you to make the choice - but it will be easy once you know more about Code3. Code3 works on any IBM-compatible computer with MS-DOS 2.0 or later and having at least 640k of RAM. The Code3 hardware includes a digital FSK Convertor unit with built-in 230V AC power supply and RS232 cable, ready to use. You'll also get the best software ever made to decode all kinds of data transmissions. Code3 is the most sophisticated decoder available and the best news of all is that it only costs £299! FEC-A - FEC100A/FEC101 FEC-S - FEC1000 Simplex Press DPA - 300 Baud ASCII F7BC Sports Info. 300 Baud ASCII F7BC Heliscreiber - Synch./Asynch. Diverse - Synch./Asynch. Morse - Manual/Auto speed follow. On screen WPM indicator RTTY /Baudot/Murray/ITA2/CCITT2 plus all bit inversions Sitor - CCIR 625/476-4, ARQ, SBRS/CBRS FEC, NAVTEX etc AR06-90/98 - 200 Baud Simplex AR0 SI-AR0/AR0-S - AR01000 simplex SWED-AR0/AR0-SWE - CCIR 518 variant AX25 packet with selective callsign monitoring, 300 Baud Facsimile, all RPM/IOC (up to 16 shades at 1024 x 768 pixels) Autospec – Mk's I and II with all known interleaves OUP-ARQ Artrac – 125 Baud Simplex ARQ Winplex – 100 Baud F78C Simplex ARQ ASCII – CCITT 5, variable character lengths/parity ARQ-E/ARQ1000 Duplex ARQ-N - ARQ1000 Duplex variant ARQ-83 - CCIR 519 variani Sitor RAW - (Normal Sitor but without synchronisation) POL-ARQ - 100 baud Duplex ARQ TDM242/ARQ-M2/4-242 CCIR 242 with 1/2/4 channels TDM342/ARQ-M2/4 CCIR 342-2 with 1/2/4 channels AR06-70 Baudot F788N All the above modes are pre-set with the most commonly seen baudrate setting and number of channels which can be easily changed at will whilst decoding. Multi-channel systems display ALL channels on screen **at the same time**. Split screen with one window continually displaying channel control signal status e.g. idle Alphas/Beta/RQ's etc, along with all system parameter settings e.g. unshift on space, **Shift on Space**, multiple carriage returns inhibit, auto receiver drift compensation, printer on, system sub-mode. Any transmitted error correction information is used to minimise received errors. Baudot and Sitor both react correctly to third shift signals (e.g. Cryillic) to generate ungarbled text unlike some other decoders which get 'stuck' in figures mode! Six options are currently available extra to the above specification as follows: 1) Oscilloscope. Displays frequency against time. Split screen storage/real time. Great for tuning and analysis. £29. 2) Piccolo Mk 6. British multi-tone system that only we can decode with a PC! £59. 3) Ascii Storage – Save to disc any decoded ascii text for later processing. £29. 4) Coquelet – French multi-tone system, again only on offer from Hoka! £59. 5) 4 Special ARQ and FEC systems i.e., TORG-10/11, ROU-FEC/RUM-FEC, HC-ARQ (ICRC) and HNG-FEC. £69. 6) Auto-classification – Why not let the PC tell YOU what the keying system is?! £59. NEW VERSION 4.00 JUST RELEASED - Now with improved user interface and even more features! Please add £5 to the above prices for carriage by fully insured First Class Postal delivery (default method). Call or write for our comprehensive information leaflet - there is just not enough room here to tell you everything about Code3! Professional users - please ask about our new CODE30 DSP unit available soon! (Piccolo down to -12dB S/N!!) Prices start from £1250. HOKA ELECTRON VISA 26 Bury Road, Shillington, Hitchin, Herts. SG5 3NY Phone (0462) 711600 or Fax (0462) 711769

#### NEW

#### FAX and WEATHER SATELLITES

Full resolution charts and greyscale pictures from any SPECTRUM computer to a dot matrix printer. Basic system £40 plus interface for FAX £40 or WX SATS £59.

#### APT-1 WEATHER SATELLITE MODULE

Enables all weather satellite signals to be displayed on any FAX system. Plugs into RX-8 system direct. £59 or £39 if ordered with RX-8.

#### **RX-8 8-MODE RECEIVE**

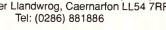
Every possible feature and performance to receive FAX, HF & VHF PACKET, COLOUR SSTV, RTTY, CW, AMTOR, UoSAT and ASCII on any BBC computer. Reviews Oct. 89 Ham Radio Today and July 91 Rad Comm. Complete system of EPROM, interface, instructions, leads and demo cassette £259.

#### **RX-4 RTTY CW SSTV AMTOR RECEIVE**

Performance, features and ease of use make this still a best seller. Needs TIF1 interface. BBC, CBM64 tape £25, disk £27. VIC20 tape £25. SPECTRUM tape £40, + 3 disk £42 inc adaptor board (needs TIF1 also) or software-only version 225. **TIF1** INTERFACE has 4-pole filtering and computer noise isolation for excellent HF and VHF performance. Kit £30, ready-made, boxed with all connections £40. Available only with software.

Also MORSE TUTOR £8, LOGBOOK £8, RAE MATHS £8 for BBC, CBM64, VIC20 and SPECTRUM. BBC LOCATOR with UK, Europe, World maps £10. Disk £2 extra for all. Lots of information available about everything, please ask. Prices include VAT and p&p by return.

#### technical software (SWM) VISA Fron, Upper Llandwrog, Caernarfon LL54 7RF



## SPECTRUM FA) TRANSCEIVE OR RECEIVE ONL

Our FAX programs now cater for the three popular line speeds, 60, 120 and 240 lines per minute. As always, received screens can be saved to tape, and/or sent to your printer.

Everything you need to receive FAX	£44.00
Complete Transceive System	£75.00

We offer a generous trade in allowance to customers wishing to up-grade their systems. Ring or write for details. Send large SAE (33p stamp) for details of all our products.

<b>J.</b> 8	.P. ELECTRONICS L	.TO.
VISA	Unit 45. Meadowmill Estate, Dixon Street, Kidderminster DY10 1HH Tel: (0562) 753893	Maste Card

FOR SALE: 4CX250B Eimac/ITT, ex-equipment but fully tested at high power - £30 plus VAT, post paid each. Discounts for 10 or more pieces. FOR SALE: 4CX350A Eimac, ex-equipment but unused appearance, fully tested at high

power – £60 plus VAT, post paid each. Discounts for 10 or more pieces. **WANTEO VALVES**: KT66, KT77, KT88, PX4, PX25 valve collections, klystrons, magnetrons, transistors. *Please post us list of what you have. Quick replies, cash waiting.* 

BILLINGTON EXPORT, Unit F2 Oakendene Industrial Estate, Near Horsham, RH13 8AZ. Callers by appointment only. Tel: (0403) 865105 FAX: (0403) 865106. Minimum order £50 + VAT. (UK/export).

G2VF LOOP ANTENNAS WITH ATU FOR HF HAM BAND TRANSMISSION (SWR One to One 40, 15 and 10 One Point Five to One 80 and 20) AND SWLs LONG AND MEDIUM WAVE FOR BCLs. Loops 21 inches square or triangle. No special skills required. Circuits, Parts Lists sources of supply assembly data. HIGH FREQUENCY LOOP 80 to 10 Metres £5. LONG AND MEDIUM WAVE LOOP FOR BCLs £3. LONG MEDIUM SHORT WAVE LOOP 1500 to 10 METRES FOR BCL SWL £8. SHORT WAVE ATU LOOP OR LONG WIRE £4. PRE AMP LW MW S WAVE £2 PHOTOCOPY HRO MANUAL £4. MW LOOP WITH PRE AMP ATU £3. PRE AMP FOR G2VF HF LOOP OR ATU £4. SHORT WAVE ATU BUILT-IN PRE AMP FOR LOOP OR LONG WIRE £7. SAE details. All projects D.I.Y. METAL DETECTOR £2. F. G. Rylands, 39 Parkside Avenue, Millbrook, Southampton SO1 9AF. Tel: (0703) 775064.





On hand to help you towards an interesting and rewarding pastime. Specialists in **AIR BAND RADIOS AND SCANNERS.** Hand held, mobile or base – AOR, Signal, Black Jaguar, Yupiteru, Icom, Uniden, Sony, Nevada: HF receivers from Sony, Icom, Lowe, Yaesu, Kenwood: wide range of accessories, aerials, plus CAA publications, maps, books, models from IMC, Wooster, Schabak, photos, souvenir products from British Airways and British Midland Airways. Large range of pilots products. Agents for Transair, AFE and Airtour. Plus lots more. *If you would like our info pack send large SAE and stamps to value of 50p.* 

Shop hours: 1000-1330: 1430-1700 (hours do vary) CLOSED WEDNESDAY



#### SERVICE MANUALS Colour & Mono Televisions, Cameras, Computers, Kitchen Appliances etc. Equipment from the 1930s to the present and beyond. Over 100,000 models stocked, originals and photostats. FREE catalogue Repair & Data Guides with all orders. MAURITRON TECHNICAL SERVICES (SWM), 8 Cherry Tree Road, Chinnor, Oxfordshire, OX9 40Y Tel: (0844) 51694 Fax: (0844) 52554

### PC HF FAX 6.0

RECEIVE and TRANSMIT FAX IMAGES This latest version of PC HF FAX not only enables you to receive weather charts, rebroadcast satellite pictures, amateur and press transmissions on your PC computer but also has the ability to

transmit your own fax messages. NEW FEATURES INCLUDE:

230 page manual with worldwide fax frequency and schedule list.

Integrated online fax broadcast schedules with multiple search fields.

Support for Super VGA displays as well as Hercules, CGA, EGA, VGA, LCD.

Standard capture resolution 640×800 with 16 grey levels, with VGA, and EMS memory images are saved at 1280×800 with 256 grey levels.

True colour press and satellite rebroadcast images in EGA, VGA and SVGA.


Printer support for 14" wide printers plus Epson compatible colour printers.

File compression, image cropping, Digital noise reduction, Pixel photometry, and Contrast control. Import of ASCII text files for conversion and transmission as fax files.

transmission as fax files. Installation is simple, both the demodulator and modulator plug

into the serial port of the PC and are powered by the computer. Upgrade for existing PC HF FAX users £39.95 p&p £1.50

£116.33 inc VAT p&p £3.25 Optional Transmit Modulator £59.80



All items come complete with a comprehensive manual, tutorial audio cassette and demodulator. They will work on any PC compatible computer from 8088 to 486 and notebooks. The demodulator plugs into the serial port of the PC and requires audio from a radio receiver. Suitable dedicated receivers and aerials are also available.



PC GOES/WEFAX PC GOES/WEFAX enables you to receiver both

VISA

FAX and SATELLITE images on your PC computer In FAX mode it will display weather charts, rebroadcast satellite images, press and matteur transmissions, in SATELLITE mode it will carure images from both METEOSAT and all Polar orbiting satellites. Some of its many advanced features are: Image resolution: 640x-600x-16 standard, 1260x-600x-256 with VGA and TMB EMS & Super VGA support - Display in blackwhite, monochrome grey scale, blue/grey • Colour or user programmable colour • supports all known FAX and satellite transmission modes: Start, stop, phasing tone recognition and tuning oscilloscope · Latitude and longitude gridding on Polar orbiting images · Interactive termed loft ed subject · Delar orbiting nerderibing program.

thermal infra red analysis • Polar orbiting prediction program • Multiframe animation • Image brightness • Contrast • Reversal and rotation control. Price only £199 inc VAT p&p £3.25



This new version contains the following facilities: • RTTY baudot 45, 50, 75 and 100, or user selectable rate • ASCII 75, 110, 150, and 300, or user selectable rate • FCC/AR0 including AMTOR/SITOR 75 and 100 baud • MORSE CODE with automatic or manual speed control • NAVTEX marine weather and navigational information • RAW HEX for manual decoding • Improved automatic signal analysis • Integrated shortwave statution log, to enable search, sort and store stations • New drop down menus, integration with PC HF FAX.

Upgrade for existing PC SWL users £39.95 p&p £1.50 £99 inc VAT p&p £3.25 Order PC SWL and PC HF FAX together for only £178 p&p £3.25

## SWM BOOK SERVICE



The books listed have been selected as being of special interest to our readers. They are supplied from our editorial address direct to your door. Some titles are overseas in origin.

**HOW TO ORDER** 

POST AND PACKING; add £1.00 for one book, £2.00 for two or more books, orders over £40 post and packing free, (overseas readers add £1.75 for one book, £3.50 for two or more for surface mail postage) and send a postal order, cheque or international money with your order (quoting book titles and quantities) to PW Publishing Limited, FREEPOST, Enefco House, The Quay, Poole, Dorset BH15 1PP. Please make your cheques payable to Short Wave Magazine, payment by Access, Mastercard, Eurocard or Visa also accepted on telephone orders to Poole (0202) 665524. Books are normally despatched by return of post but please allow 28 days for delivery. Prices correct at time of going to press. Please note: all payments must be made in Sterling.

O/P = Out of print, O/S = Out of stock.

#### **LISTENING GUIDES**

#### FERBELL'S CONFIDENTIAL FREQUENCY LIST

Compiled by Geoff Halligey Completely revised, much larger and spirally bound. Now covers 1.6-28MHz covered in great depth, with new reverse frequency listing. Who's using what frequency and mode, what's allsign? A very comprehensive book. 390 pages. £17 95

#### SOUNDS EASY (1991 EDITION)

Compiled by Ken Davies A complete guide to the numerous local radio stations throughout the UK. If you do a lot of travelling this book is invaluable. Itemised by area, it makes finding your kind of sounds easy. 52 pages £2.95

#### AIR TRAFFIC RADIO (8th Edition)

Compiled by Ken Davies Completely revised to make this one of the most comprehensive guides to the UK airband communications. Frequencies and abbreviations used in UK air traffic control. Where to listen for tower, ground and radar control in civilian and other airports. Includes a section on off-shore oil related use. 72pages. See Special Offer on page 42.

#### INTERNATIONAL RADIO STATIONS GUIDE (BP255)

New revision by Peter Shore

As in, 'Broadcast Roundup', his column in PW, Peter Shore has laid this book out in world areas. There are sections covering English language transmissions, pro-grammes for DXers and s.w.l.s. Along with sections on European m. w. and UK f.m. stations. 266 pages. £5.95

#### AIR BAND RADIO HANDBOOK (3rd Edition) David J. Smith

Listen to conversations between aircraft and ground control. The author, an air traffic controller, explain: more about this listening hobby. *174 pages*. **£7.50** ains

#### DIAL SEARCH

1991 Edition. George Wilcox The listener's check list and guide to European broad-casting. Covers m.w., l.w., v.h.f. and s.w., including two special maps. 54 pages. £3.95

#### FLIGHT ROUTINGS 1991

T.T. Williams Identifies airline flights, schedule, charter, cargo and mail, to and from the UK and Eire and overflights between Europe and America, 104 pages, O/P

#### **GUIDE TO BROADCASTING STATIONS**

20th Edition 1989/90. Philip Darrington Frequency and station data, receivers, antennas, Latin American DXing, reporting, computers in radio, etc. 240 pages. £10.95

#### GUIDE TO FACSIMILE STATIONS 11th Edition Joerg Klingenfuss This manual is the basic reference book for everyone

interested in FAX. Frequency, callsign, station name, ITU country/geographical symbol, technical parameters of the emission are all listed. All frequencies have been measured to the nearest 100Hz. 408 pages £16.00

#### **GUIDE TO FORMER UTILITY TRANSMISSIONS**

3rd Edition. Joerg Klingenfuss Built on continuous monitoring of the radio spectrum from the sixties until the recent past. A useful summary of the former activities of utility stations providing information for the classification and identification of radio signals. 126 pages. £8.00

#### GUIDE TO UTILITY STATIONS

10th Edition. Joerg Klingenfuss This book covers the complete short wave range from 3 to 30MHz together with the adjacent frequency bands from 0 to 150kHz and from 1.6 to 3MHz. It includes details on all types of utility stations including FAX and RTTY. There are 15802 entries in the fre-guency list and 3123 in the alphabetical callsign list plus press services and meteorological stations. 502 pages. £21.00

#### HF OCEANIC AIRBAND COMMUNICATIONS 3rd Edition. Bill Laver

HF aircraft channels by frequency and band, main ground radio stations, European R/T networks and North Atlantic control frequencies. 31 pages. £3.95

#### MARINE UK RADIO FREQUENCY GUIDE Bill Laver

A complete quide to the UK s w, and y h f, marine radio networks. Useful information, frequency listings and the World Marine Coastal Phone Stations, 62 pages,

#### NEWNES SHORT WAVE LISTENING HAND BOOK Joe Pritchard G1UQW

A technical guide for all short wave listeners. Covers construction and use of sets for the s.w.l. who wants to explore the bands up to 30MHz. 288pages. £14.95

#### **RADIO LISTENER'S GUIDE 1992 Clive Woodyear**

This is the third edition of the essential radio listener's quide. Simple-to-use maps and charts show the frequencies for all the radio stations in the UK. When travelling or at hone, the quie gives you all the frequencies you'll ever need. 56 pages. £2.95

#### THE COMPLETE VHEALINE FREQUENCY GUIDE

This book gives details of frequencies from 26-2250MHz with no gaps and who uses what. Recently updated, there are chapters on equipment requirements as well as antennas, etc. 88 pages £5.95

#### THE INTERNATIONAL WHE EM GUIDE 7th Edition. Julian Baldwin G3UHK and Kris Par-

tridge G8AUU The latest edition of this useful book gives concise

details of repeaters and beacons worldwide plus coverage maps and further information on UK repeaters. 79 pages. £2.85

#### THE POCKET GUIDE TO BTTY AND FAX STATIONS **Bill Laver**

A handy reference book listing RTTY and FAX stations, together with modes and other essential information. The listing is in ascending frequency order, from 1.6 to 27.1MHz. 60 pages. £3.95

#### SHORT WAVE LISTENERS CONFIDENTIAL FREQUENCY LIST Bill Laver

Covering the services and transmission modes that can heard on the bands between 1.635 and 29.7MHz. F8 95

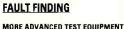
#### **VHF/UHF AIRBAND FREQUENCY GUIDE**

Fourth Edition A complete guide to the airband frequencies, civil and military, including how to receive these signals, the frequencies and services, VOLMET and much more about the interesting subject of airband radio. 124 pages. £6.95

#### WORLD RADIO TV HANOBOOK 1992

Country-by-country listings of I.w., m.w.& s.w. broad-castand TV stations. Receiver testreports. English language broadcasts. The s.w.l.'s 'bible'. *576 pages.* £18.95





#### CONSTRUCTION (BP249) **R.A.** Penfold

A follow on from Test Equipment Construction (BP248) this book looks at digital methods of measuring resistance, voltage, current, capacitance and frequency Also covered is testing semi-conductors along with test gear for general radio related topics. 102 pages. £3.50

#### HOW TO USE OSCILLDSCOPES AND OTHER TEST EQUIPMENT (BP267)

**R.A. Penfold** Hints and ideas on how to use the test equipment you have, to check out, or fault find on electronic circuits. Many diagrams of typical waveforms and circuits, including descriptions of what waveform to expect with particular faults, or distortion audio amplifiers. 104 pages. £3.50

#### ARE THE VOLTAGES CORRECT? Reprinted from PW 1982-1983

How to use a multimeter to fault-find on electronic and radio equipment, from simple resistive dividers through circuits using diodes, transistors, i.c.s and valves. 44 pages. £1.50

#### GETTING THE MOST FROM YOUR MULTIMETER (BP239) R. A. Penfold

This book is primarily aimed at beginners. It covers both analogue and digital multimeters and their respective limitations. All kinds of testing is explained too. No previous knowledge is required or assumed. 102 pages. £2.95

#### MORE ADVANCED USES OF THE MULTIMETER (BP265)

**BA** Penfold

This book is primarliy intended as a follow-up to BP239, Getting the most from your Multimeter. By using the techniques described in this book you can test and analyse the performance of a range of components with just a multimeter (plus a very few inexpensive components in some cases). The simple add-ons de-scribed extend the capabilites of a multimeter to make it even more useful. 85 pages . £2.95.

#### OSCILLOSCOPES, HOW TO USE THEM, HOW THEY WORK 3rd Edition tan Hickman

This book describes oscilloscopes ranging from basic to advanced models and the accessories to go with them. £14.95

#### TRANSISTOR RADIO FAULT FINDING CHART (BP70) C. E. Miller

Used properly, should enable most common faults to be traced reasonably quickly. Selecting the appropriate fault description at the head of the chart, the reader is led through a sequence of suggested checks until the fault is cleared. 635 x 455mm (approx). £0.95

#### **CONSTRUCTION**

#### **COIL DESIGN AND CONTRUCTION MANUAL** (BP160)

B.B. BabaniCovering audio to r.f. frequencies, this bookhas designs for almost everything. Sections cover such topics as mains and audio output transformers, chokes and r.f. coils. What is the required turns ratio? This book will show you how to find out. Text and tables. 160 pages. £2.50

#### SIMPLE ELECTRONIC CIRCUIT AND COMPO-NENTS (BP62) F.A. WILSON

Components, circuits, formulae and radio matters are dealt with in this book. A book to fill in the gaps that appear when taking the RAE or the Novice course. Also eminently suitable for anyone wishing to study at home. 209 pages. £3.50

#### SHORT WAVE SUPERHET RECEIVER **CONSTRUCTION (BP276)**

R.A. Penfold A general purpose receiver to build, from antenna to audio, described in understandable English. 74 pages. £2.95

#### HOW TO DESIGN AND MAKE YOUR OWN PCBs (BP121) R. A. Penfold

magazines, including photographic methods. pages. **£2.50** Designing or copying printed circuit board designs from

#### INTRODUCING ORP

Collected articles from PW 1983-1985 An introduction to low-power transmission (QRP). This book includes full constructional details of a variety of designs by Rev. George Dobbs G3RJV for transmitters and transceivers covering Top Band to 14MHz, to-gether with test equipment by Tony Smith G4FAI. 64 pages. £1.50

#### MORE ADVANCED POWER SUPPLY PROJECTS. (BP192) R. A. Penfold

The practical and theoretical aspects of the circuits are covered in some detail. Topics include switched mode power supplies, precision regulators, dual tracking regulators and computer controlled power supplies etc. 92 pages. £2.95

#### POWER SUPPLY PROJECTS (BP76) R. A. Penfold

This book gives a number of power supply designs including simple unstabilised types, fixed voltage regu-lated types and variable voltage stabilised designs. 91 pages. £2.50

#### PRACTICAL POWER SUPPLIES

Collected articles from PW 1978-1985 Characteristics of batteries, transformers, rectifiers, fuses and heatsinks, plus designs for a variety of mainsdriven power supplies, including the PW "Marchwood" giving a fully stabilised and protected 12V 30A d.c. 48 pages. £1.25

#### ORP NOTEBOOK 2nd Edition. Doug OeMaw W1FB

This book, enlarged and completely revised, deals with the building and operating of a successful QRP station. Lots of advice is given by the author who has spent years as an ardent QRPer. All the text is easy-to-read and the drawings large and clear. 180pages. £7.95



#### **TEST EQUIPMENT CONSTRUCTION (BP248) R.A.Penfold**

Describes, in detail, how to construct some simple and inexpensive, but extremely useful, pieces of test equip ment. 104 pages. £2.95

#### 50 (FET) FIELD EFFECT TRANSISTOR PROJECTS (BP39) F.G.Rayer

50 circuits for the s.w.l., radio amateur, experimenter or audio enthusiast using f.e.t.s. 104 pages. £2.95

#### MORSE

#### INTRODUCING MORSE

Collected Articles from PW 1982-1985 Ways of learning the Morse Code, followed by constructional details of a variety of keys including lambic, Triambic, and an Electronic Bug with a 528-bit memory 48 pages. £1.25

#### THE SECRET OF LEARNING MORSE CODE

**Mark Francis** Designed to make you proficient in Morse code in the shortest possible time, this book points out many of the pitfalls that beset the student. 87 pages. £4.95

#### INTERFERENCE

#### INTERFERENCE HANOBOOK (USA)

William R. Nelson WA6FQG How to locate and cure r.f.i. for radio amateurs, CBers and TV/stereo owners. 253 pages £9.50

#### TELEVISION

#### A TV-DXERS HANOBOOK (BP176) R. Bunney

Information on transmission standards, propagation, receivers including multi-standard, colour, satellites, antennas, photography, station identification, interfer ence etc. Revised and updated 1986. 87 pages. £5.95

#### **GUIDE TO WORLD-WIDE TELEVISION TEST** CAROS Edition 3 Keith Hamer & Garry Smith

Completely revised and expanded, this is a very handy and useful reference book for the DXTV enthusiast. Over 200 photographs of Test Cards, logos, etc., world

#### wide. 60pages. £4.95 THE ATV COMPENDIUM

#### Mike Wooding G6IQM

This book is for those interested in amateur television particularly the home construction aspect. There is not a 70cm section as the author felt this is covered in other books. Other fields, such as 3cm TV, are covered in depth. A must for the practical ATV enthusiast. 104 pages.

#### MAPS

#### IABU LOCATOR MAP OF EUROPE DARC

This multi-coloured, plastics laminated, map of Europe shows the AIRU ('Maidenhead') Locator System. Indispensible for the v.h.f. and u.h.f. DXer. 692 x 872mm. £5.25

#### NORTH ATLANTIC ROUTE CHART

This is a five-colour chart designed for the use of ATC in monitoring transatlantic flights. Supplied folded. 740 x 520mm £5.00

#### OTH LOCATOR MAP

This full-colour map has been produced by the Hungar ian Amateur radio clubs for v.h.f. And u.h.f. amateurs in Europe. The map is based on the 'Maidenhead' Locator System and also the main v.h.f. and u.h.f. beacons with thier locator, power output, height above sea level and modulation system. 970 x 670mm. £5.95

#### RADIO AMATEUR'S MAP OF NORTH AMERICA (USA)

Shows radio amateur prefix boundaries, continental boundaries and zone boundaries. 760 x 636mm. £3.50

#### RADIO AMATEUR'S PREFIX MAP OF THE WORLO (USA)

Showing prefixes and countries, plus listings by order of country and of prefix. 1014 x 711mm. £3.50

## RADIO AMATEUR'S WORLD ATLAS (IISA)

Seventeen pages of maps, including the world-polar projection. Also includes the table of allocation of international callsign series. £4.50

#### **SATELLITES**

#### AN INTRODUCTION TO SATELLITE TELEVISION (BP195) F. A. Wilson

Answers all kinds of questions about satellite televi-sion. For the beginner thinking about hiring or purchasing a satellite TV system there are details to help you along. For the engineer there are technical details including calculations, formulae and tables. 104 pages. £5.95

#### THE SATELLITE EXPERIMENTER'S HANDBOOK 2nd Edition

Martin Davidoff K2UBC The book is divided into four main sections - History, Getting Started, Techincal Topics and Appendices. It provides information on space craft built by, and for, radio amateurs. In addition, it discusses weather, TV-broadcast and other satellites of interest to amateurs.313 pages £14.50

#### SATELLITE TELEVISION A layman's guide Peter Pearson

Pictures from space, that's what satellite television is all about. Orbiting satellites 35 000km high receiver TV signals from stations on the earth and retransmit them back again. This book explains all you need to know to set up your own satellite TV terminal at home, dish and accessories, cable and tuner. 73pages. £1.00

#### SATELLITE TELEVISION INSTALLATION GUIDE 2nd Edition, John Breeds

A practical guide to satellite television. Detailed guidlines on installing and aligning dishes based on practical experience. 56pages. £11.95

#### THE SATELLITE BOOK (A complete guide to satellite TV theory and practice) John Breeds

This book deals almost exclusively with television broadcast satellites and is a comprehensive collection of chapters on topics, each written by a expert in that field. It appears to be aimed at the professional satel-lite system installer, for whom it is invaluable, but it will be appreciated by a much wider audience - an interested in satellite technology. 280pages. £27.00

#### WEATHER SATELLITE HANDBOOK 4th edition

Or Ralph E. Taggart WB8DQT This book explains all about weather satellites, how they work and how you can receive and decode their signals to provide the fascinating pictures of the world's weather. There are plenty of circuit diagrams and satellite predicting programs. 192pages. £14.50

#### RADIO

#### AIR & METEO CODE MANUAL

10th Edition. Joerg Klingenfuss Detailed descriptions of the World Meteorological Organisation Global Telecommunication System operating FAX and RTTY meteo stations, and its message format with decoding examples. Also detailed descrip-tion of the Aeronautical Fixed Telecommunication Network amongst others. 289 pages £15,00

#### HIGH POWER WIRELESS FOUIPMENT Articles from Practical Electricity 1910-11 Edited by Henry Walter Young

A reprint of interesting practical articles from the very early days of radio. 99 pages. £6.85

#### PASSPORT TO WORLD BANO RADIO 1992


This book gives you the information to explore and enjoy the world of broadcast band listening. It includes features on different international radio stations, receiver reviews and advice as well as the hours and languages of broadcast stations by frequency. 384pages £14.50

#### **RADIOTELETYPE CODE MANUAL** 10th Edition. Joerg Klingenfuss

This book gives detailed descriptions of the characteristics of telegraph transmission on short waves, with all commercial modulation types including voice frequency telegraphy and comprehensive information on all RTTY systems and c.w. alphabets. 96 pages. £8.00

#### RESCUE Paul Beaver & Paul Berriff

This book follows the life and conditions of rescue helicopter crews. This is not drama, this is real life and it makes a true impression of the rescuervices for the reader. There are transcriptions of air/ground and be-tween crew dialogues, a summary of the main distress and resuce radio frequencies and helicopter base locations. 192pages. £9.99



#### SCANNERS (Third Edition) Peter Rouse GU1DKD

A guide for users of scanning receivers, covering hardware, antennas, accessories, frequency allocations and operating prodedures. 245 pages. £8.95

#### SCANNERS 2

Peter Rouse GUIDKD The companion to *Scanners*, this provides even more information on the use of the v.h.f. and u.h.f. communications band and gives constructional details for accessories to improve the performance of scanning equipment. 216 pages. £10.95

#### SHORT WAVE RADIO LISTENERS' HANDBOOK Arthur Miller

In easy-to-read and non-technical language, the author guides the reader through the mysteries of amateur, broadcast and CB transmissions. 207 pages. £7.99

#### WORLDWIDE HF RADIO HANOBOOK Martyn R. Cooke

This book lists high frequencies used by aircraft and aeronautical ground stations. Divided into sections Military, Civil etc. The book should be easy to use. £6.95

#### 1934 OFFICIAL SHORT WAVE RADIO MANUAL

Edited by Hugo Gernsback A fascinating reprint from a bygone age with a directory of all the 1934 s.w. receivers, servicing information, constructional projects, circuits and ideas on build vintage radio sets with modern parts. 260 pages. £10.15

#### BEGINNERS

#### AN INTRODUCTION TO RADIO OXING (BP91) R.A. Penfold

How to find a particular station, country or type of broadcast and to receive it as clearly as possible. 112 0ages, £1.95

**BEGINNER'S GUIDE TO RADIO** 

#### 9th edition Gordon J. King Radio signals, transmitters, receivers, antennas, com-

ponents, valves and semiconductors. CB and amateur radio are all dealt with here. 266 pages. £12.95

#### ELECTRONICS SIMPLIFIED - CRYSTAL SET CONSTRUCITON (BP92) F.A. Wilson

Especially written for those who wish to take part in basic radio building. All the sets in the book are old designs updated with modern components 72 pages £1.75

#### SIMPLE ELECTRONICS CIRCUIT & COMPONENTS Book One (BP62)

The aim of this book is to provide an inexpensive but comprehensive introduction to modern components. 209 pages. £3.50.

#### COMPUTING

#### AN INTRODUCTION TO COMPUTER COMMUNICATIONS (BP177) R. A. Penfold

Details of various types of modem and their applications, plus how to interconnect computers, modems and the telephone system. Also networking systems and RTTY. 96 pages. £2.95

#### NEWNES AMATEUR RADIO COMPUTING HAND BOOK Joe Pritchard G1UQW


Shows how radio a mateurs and listeners can 'listen' to signals by reading text on a computer screen. This book also covers the application of computers to radio 'housekeeping' such as log-keeping, QSL cards, satel-USL cards, satel-lite predictions and antenna design as well as showing how to control a radio with a computer. 368pages. £14.95

This is only a small selection of our Book Service selected as being of particular interest to SWM readers. See last month's issue for further titles. **Our sister publication, Practical Wireless, carries** titles for the radio amateur.



#### RADIO TECH MODIFICATIONS NUMBER 3

This book is intended as a reference guide for the experienced radio technician. Produced for the US market, it contains modification instructions for a wide range of scanners, CB rigs and amateur equipment, including Alinco, Icom, Kenwood, Yaesu and other makes. 160pages. £9.95



#### SHORT WAVE COMMUNICATIONS Peter Rouse GU10K0

A new book from the wordprocessor of this best-selling author, Covers a very wide area and so provides an ideal introduction to the hobby of radio communications. International frequency listings for aviation, marine, military, space launches, search and rescue, etc. Chapters on basic radio propagation, how to wok your radio and what the controls do, antennas and band plans. 187 pages. £8.95





# YORKSHIRE KENWOOD Alan Hooker Radio Communications YAESU 42 Netherhall Road, Doncaster. O Tel: (0302) 325690 Open: Mon-Sat 10-5pm & most Closed Thursdays. Scanners

		Index to Ac	lvertisers		
Aerial Techniques	53	ERA	46	Nevada Communications	Cover ii, 16, 17
Air Supply	73	Flightdeck	73	Pixel Plus Developments	76
Alan Hooker	61, 76	Garex Electronics	30	Practical Wireless	79
Alyntronics	76	Hoka Electronics	72	R & D Electronics	35
AOR (UK)	54	Holdings Amateur	73	Radio Research	76
ARE Communications 92	46	Icom (UK) Limited	Cover iii, 23	Radio Shack	62
ASK Electronics	28	ICS Electronics	45	Rapid Results College	70
Aviation Hobby Centre	30	Interproducts	76	Rylands, F. G.	72
Axdon Books	46	J & J Enterprises	76	Short Wave Centre, The	70
BBC World Service	53	J & P Electronics	72	Sigma Euro Comm	20
Billington Valves	72	Javiation	78	Sky View Systems	58
C. M. Howes	78	KW Communications	14	SMC	13
Cirkit Distribution	45	Lake Electronics	53	Solid State Electronics	61
CM Leisure Sales	70	Lee Electronics	20	SRP Trading	71
Colomor	70	Link Electronics	61	Technical Software	72
Comar Electronics	73	Lowe Electronics	Cover iv, 8, 9, 69	Television Magazine	30
Dewsbury Electronics	<mark>58</mark>	Martin Lynch	26, 27, 61	Timestep Weather System	ns 62
Dressler	79	Mauritron	73	Waters & Stanton	32, 33
Elliott Electronics	20	Modulations Comms	73		

PUBLISHED on the fourth Thursday of each month by PW Publishing Ltd., Enefco House, The Quay, Poole, Dorset BH15 1PP. Printed in England by Southernprint (Web Offset), Factory Road, Upton Industrial Estate, Poole, Dorset BH16 5SN. Tel: (0202) 622226. Distributed by Seymour, Windsor House, 1270 London Road, Norbury, London SW16 4DH. Tel: 081-679 1899, Fax: 081-679 9807, Telex: 881245. Sole Agents for Australia and New Zealand – Gordon and Gotch (Asia) Ltd.; South Africa – Central News Agency Ltd. Subscriptions INLAND £21, EUROPE £23, OVERSEAS (by ASP) £25, payable to SHORT WAVE MAGAZINE; Subscription Department. PW Publishing Ltd., Enefco House, The Quay, Poole, Dorset BH15 1PP. SHORT WAVE MAGAZINE is sold subject to the following conditions. namely that it shall not without the written consent of the publishers first having been given, be lent, re-sold, hired out or otherwise disposed of in a mutilated condition or in any unauthorised cover by way of Trade, or affixed to or as part of any publication or adversising, literary or pictorial matter whatsoever.



Fill in the order form on page 80 in BLOCK CAPITALS - up to a maximum of 30 words plus 12 words for your address - and send it, together with your payment of £2.35, to Trading Post, *Short Wave Magazine*, Enefco House, The Quay, Poole, Dorset BH15 1PP. If you do not wish to cut your copy of *SWM*, or do not wish to use the order form provided, you must still send the corner flash or your subscription number as proof of purchase of the magazine. Advertisements from traders, apparent traders or for equipment which it is illegal to possess, use or which cannot be licensed in the UK will not be accepted.

FOR SALE video transfer, 8mm films, slides, photos, titles plus sound track onto VHS. Send s.a.e. for details or Tel: (0570) 481076. Swn-y-Nant, Drefach, Llantbther, Dyfed SA40 9YB.

FOR SALE Realistic 2006 25-1300 scanner, AA4 Howes active antenna, car adaptor, headphones,£250. Too complicated for OAP. Also loop antenna system for near deaf,£20. All boxed, new mint C. Yates. 63 Greenfield Road, Colwyn Bay, Clwyd LL29 7PU.

WANTED h.f. transceiver around £350 to £400. NRD-525 or NRD-535 or R5000 or Racal in good condition. Also good active antenna, cash waiting. FRG-7000 and AOR 2001 for sale. Offers? Tom. Tel: (0536) 522007 any time, Kettering.

FOR SALE Thorn EMI metal halide discharge lamps six CS1 99-0221 three CID 99-0222 lkW, £20 each. Richard. Tel: (0582) 661047 after 6pm.

FOR SALE SEM multi filter, 4 modes of operation, this is a very versatile and effective audio filter, as new, with instructions,£60 plus carriage.John G6BGY. Tel: (0275) 871039 Clevedon.

WANTED good condition unmodded receiver, SX28, S36A, DST100, Eddystones, Heathkit, HFW1 sweep genny, data books for ST160 valvetester, UX valves HRO, good, or duff for spares, good valve i.f.t.s. M.J. Shehers. 66 Westerland Avenue, Canvey Island, Essex SS8 8JS.

FOR SALE YU3UMV f/store with 256K memory (4-page), LOK board, zoom facility, etc. Also Dartcom scanning receiver with frequency readout, S-meter, speaker, etc., housed in one unit, v.g.c.,£375.o.n.o. More information. Tel: (0602) 731072 after 6pm.

FOR SALE Universal M-7000 all mode decoder with video FAX, £700. SEM Multi Filter, £40. ERA BP34 audio filter, £40. Tel: (0772) 704009 after 6pm.

FOR SALE Yaesu FR-101, rare RX with 144MHz, 50MHz, broadcast, ham bands, superb order, £175 o.n.o. MFJ random wire tuner, excellent, £30. Tel: (0444) 241567.

FOR SALE Fairmate HP2000 500kHz to 1300MHz no gaps, 100 memories, 3 months old, £195. Also Tatung TME 7602, similar to Sangean ATS803A, v.g.c., £50. Tel: (0226) 764545 Barnsley.

FOR SALE Icom IC-R1 hand-held communications receiver, 12 months old, BP90battery pack and chargers, etc., hardly used, bargain, £295. Tel: (0444) 881456 West Sussex.

WANTED Yaesu FRG-9600 scanner with 0-30MHz fitted internally. Will EXCHANGE my Yaesu FRG-9600 60-905MHz (standard), Yaesu FC-700 a.t.u., Canadian 52 set 1.7-16MHz, all in good condition. Also Amiga contacts wanted, interested? Keith Heselton. 18 Westbury Road, Penhill, Swindon, Wiltshire SN2 50A.

WANTED R1116 and any other ex-service valved receivers. Tel: (0702) 522929.

Short Wave Magazine, June 1992

FOR SALE ICS FAX-1 facsimile decoder with manual plus printer with spare ribbons and paper, cost over £450 new, must sell hence only, £125 the lot. Tel: (0934) 750391.

WANTED SEM Transmatch, KW E-Z Match, KW107 or KW109, also Heathkit linear amplifier, cash waiting for above any condition considered. Tel: (03986) 215 anytime.

FOR SALE Yaesu FRG-8800 complete with tuner, headphones, excellent condition, one careful owner, £450 o.n.o. Michael Osborn. Tel: (0245) 420930 or 021-972 3864 Chelmsford or Birmingham.

FOR SALE Panasonic DR-48 communications receiver, six s.w. bands with digital readout, plus l.w., m.w., f.m. and shipping band, noise limiter, b.f.o., good condition, real beginners DX machine, only £80. David Head. Tel: (0684) 572686 Malvern, Worcs.

FOR SALE Racal RA17L, £130. Racal I.f. converter, £30. Racal s.s.b. converter, £30. Infotech M800 FAX converter a.m./f.m., grey scale, £200. Amstrad 1640 mono 30Mb hard drive with Amstrad printer, £250 with a host of software. Tel: (0535) 600667 evenings, Keighley.

FOR SALE Alinco DJ-X1, as new, including NiCads and a charger, boxed (can't program), £200. Cliff. Tel: (0380) 813745 evenings.

FOR SALE Kenwood RZ1,£260 o.n.o. Excellent performer, reason for salehand-held wanted. Also free two 430MHz beams, no brackets, must collect, might EXCHANGE for IC-24ET with extended RX, Charles. Tel: 071-987 2296 evenings or 071-836 4289 days.

FOR SALE Sony ICF-2001D excellent condition, accessories, p.s.u., boxed with instructions,£180. Sony AN-1 active antenna, as new, boxed, accessories, instruction, p.s.u.,£40. Lowe LMB antenna, as new, £30. Charlie. Tel: 061-794 8842 after 6pm or weekends, North Manchester area.

FOR SALE Tatung TMR7602, 150kHz to 29.999MHz, u.s.b., l.s.b., b.f.o., £50. Datong low frequency converter 30kHz to 500kHz, £20. Amstrad PC1640, Hercules monitor, 20Mb hard drive, £250. Star LC10, £50. Tel: 081-440 0211 North London.

FOR SALE Yaesu FRG-8800 receiver and FRT-7700 a.t.u. offered at £400 for quick sale, v.g.c. Tel: (0484) 530664.

FOR SALE Eddystone 840A general coverage h.f. RX excellent condition, £80. WIN 108 airband RX boxed, mint, £75. Tel: (0384) 211744 Dudley, West Mids.

FOR SALE Sony ICF-2001D receiver in excellent condition, boxed and complete with manual and accessories, £150. Tel: (0295) 87239 Edge Hill, Banbury.

FOR SALE Sony ICF-2001D all accessories, p.s.u., boxed, instructions, excellent condition, £180. Sony AN-1 active antenna, as new, boxed, accessories, p.s.u.,£35. Lowe LMB antenna, as new, £35. Charlie. Tel: 061-794. 8842 after 6pm or weekends, North Manchester area. FOR SALE Sony AN-1 active antenna, boxed, new, unused, £35. Tel: 081-992 8143 Ealing, London.

WANTED Yaesu FRG-7700 receiver. Will collect any area Midlands/South. Tel: (0525) 60207 evenings, Bedfordshire.

WANTED Mk123 TX/RX (working) with accessories. Also five capacitors JB40SK2 (16µF 350V) military number 2145506. Tel: (0366) 500867 evenings, Norfolk.

FOR SALE Sony PR080, 8-way tuning, airband, 40 pre-sets, boxed, as new condition, £175. Tel: (0483) 770890 Woking.

EXCHANGE £800 stereo. Kenwood 200W amplifier, Technics tape deck, Aiwa tape deck, Technics CD player, 13 CDs, 160W Pioneer speakers for 400 or 1000 channel base scanner. Dave Bartlett. 243 Wensley Road, Reading, Berks RG1 6EE.

FOR SALE Panasonic RF-3100L, 32 band digital receiver, 150kHz to 30MHz, lovely condition,£120.Lowe SRX-30receiver, good condition, £90. Bob. Tel: (0244) 310271 Chester.

FOR SALE Kenwood R5000 communications receiver, extra filters, manuals, etc., mint condition, £625. Tel: (0964) 533044 East Yorkshire.

FOR SALE AEA Pakratt PK232MBX multimode data controller with all documentation and manual. Driver programs for BBC and IBM PC included, £250 post paid. G3RDG. Tel: 081-455 8831 QTHR.

FOR SALE Regency digital airband scanner 108-136MHz, 16 channel programmable memories, I.e.d. readout, wooden cabinet, front facing speaker, mains/12V, original packing, instructions and Regency service manual, excellent condition, £125 cash, buyer to collect. Tel: 081-299 0544 S.E. London.

WANTED scanner. Prefer base/mobile, tatty but g.w.o., must go down to 40MHz; max outlay, £85, w.h.y? Medium wave loop with on-board pre-amp, £30, s.a.s.e. for more details, OX/TV 'BB' grid, wideband/u.h.f. 8 bay, plus all hardware, cost £60, asking £25 buyer collects, or P&P extra. M.B. Evans. 120 Loughtons Way, Buckhurst Hill, Essex 169 6AR.

FOR SALE Grundig Satellit 650 approx 25 hours use, lost interest, bought on impulse, absolute mint condition,£230 o.v.n.o. (cash). Jamieson. 3 Millersfield, Acomb, Hexham, Northumberland NE46 4RG.

FOR SALE Avometer Model 8 Mark 5, good condition in leather case, £100 or PART EXCHANGE for Grundig Satellit 500 or similar. Tel: (0204) 72704 Bolton, Lancs.

FOR SALE Racal RA17L v.g.c. with handbook, £185 o.n.o. WANTED v.h.f. converter plus Icom base speaker to match IC-720. Cash waiting. Tel: (0767) 315579 Bedfordshire.

FOR SALE Yaesu FRG-7700 0-30MHz a.m., f.m., s.s.b., as new, a.t.u. matching, £220. Books, magazines, digital multi-meter, £30, new. Olivetti organiser, new, £30. Phillips monitor green screen, £25. Prefer buyer collects or postage extra. **EXCHANGE** Amstrad 2086 computer. Tel: (0636) 77944 Newark

FOR SALE IC-2E plus new c/case, charger, v.g.c., £115. IC-2A c/case, good condition, £85. Bearcat BC50XL as new, boxed, £65. Siemens 80/col ink jet printer, Epson/IBM emulation v.g.c., £75. All o.n.o. Peter. Tel: 081-804 4565 after 6pm.

FOR SALE collectors clear-out. Eddystone 870, as new, including original packing and instruction. Several old Philips from 1928 onwards including Ovaltiney, 730, 830A, etc. PART EXCHANGE Kenwood 5000VC20, ERA 2 possible. Tel: (0285) 885725 Glos.

FOR SALE AOR2000 scanner (Aug91) 500kHz-1.3GHz, p.s.u., mains and 12V, soft leather case, NiCads, plus Jim PSU-101, mint condition, £210. Tel: (0803) 851506 Devon.

FOR SALE Sony ICF SW-7600 receiver, powerful compact, easy to use, cost, £150. New condition, original packing with accessories and manuals, £95. Tel: (0270) 811745 South Cheshire.

FOR SALE R532 airband scanner, 100 channels, fully synthesised, 110-139.975MHz, portable accessories, NiCads and charger, excellent condition, £90. J. Scaramuzza. Tel: (0222) 790762 Cardiff.

WANTED Telereader with RTTY c.w., the one with built-in screen and keyboard as seen on cover of 1992 CallBook. Tel: 081-317 8296.

FOR SALE Yaesu FRG-8800 communications receiver, Yaesu FRT-7700 tuner, ZX Spectrum Plus computer with Morse reader tape, all excellent condition, £325 cash. Buyer collects. Tel: (0305) 784481 Weymouth.

FOR SALE AR1000 hand-held scanner, excellent condition, boxed with charger and 12V power lead, covers 500kHz to 600MHz, 805 to 1300MHz, a.m., f.m., w.f.m., £150 o.n.o. Tel: (0273) 515500 Newhaven, Sussex.

WANTED CFL-218A, CFL-251 and e.c.s.s. unit, CMF-78 for JRC 535. Tel: 051-709 2168 after 6pm.

FOR SALE Sony 2001D, boxed, new, tested, unused. Prefer buyer collects, £170 cash. Tel: (0438) 354857 Stevenage.

FORSALE Icom R-71E, £250. Kenwood R2000, £200. AOR 2001 scanner, £120. Pocom 1000 decoder, £80. Transmatch 10-160, £30. Telereader decoder, £40. FL2 filter, £30. Buyer inspect and collects. Tel: (0274) 670329 Bradford.

FOR SALE Eddystone 830/7 good condition, £180. Mr Cumming. Tel: 081-656 3137 Croydon.

WANTED Barlow Wadley radio and Zenith Trans-Oceanic radio, 12 band or 11 band. Also have FOR SALE Sony CRF330K, £495, no exchange. Tel: (0462) 441867.

**More Trading Post on Page 80** 

# JAVIATION

## THE VHF/UHF AIRBAND SPECIALISTS

## AT LAST

Our new combined VHF/UHF frequency listing running to over 100 pages is now available. The new publication is in the same format as our previous individual lists and is updated with the same regularity. Not only have we joined both lists together but added some extra information as well. Compiled by enthusiasts for enthusiasts (sorry about the cliche!) - The best available or so we would like to think.

**VHF/UHF Frequency Listing:** 



£6.50 + £1p&p

### **AR-2000**

In stock, £269.00 supplied with FREE leather carry case worth £14.99

## **MVT-7000**

Excellent performance, easy to use, supplied with all accessories – £289.00

## **ICOM IC-R1**

The smallest hand-held available. Special offer until end of March – £330.00

## **AOR AR-2500**

We have a small number of units available at a special price of £399.00 including IBM PC software

Carlton Works, Carlton Street, BRADFORD, West Yorkshire, BD7 1DA Telephone: 0274-732146 Facsimile: 0274-722627

## **C.M.HOWES** COMMUNICATIONS EASY TO BUILD KITS!

Building your own equipment is not only interesting and fun, but enables you to build up your station facilities without having to spend a fortune. You could update an older receiver with our new DFD4 Digital Read-out, or build yourself an excellent little rig for holiday and portable use. All our amateur band receivers have matching transmitter kits, so you can start with a simple receiver and build up your station in easy stages.



Novice kits housed in optional "hardware packs

#### DFD4 ADD-ON DIGITAL READ-OUT

The HOWES DFD4 enables you to add modern digital read-out accuracy to analogue type receivers and transceivers. The 100Hz resolution will enable you to find stations accurately - be on the right frequency ready to catch those brief messages that you would otherwise miss whilst tuning randomly. The DFD4 can accommodate any IF frequency offset, and VFOs that tune normally or "backwards". We have designed this kit to be as versatile as possible. Why not give me a ring to discuss its use with your radio?

DFD4 Kit: £39-90 Assembled PCB modules: £59-90

#### ASL5 DUAL BANDWIDTH FILTER

Add extra selectivity to your receiver with the HOWES ASL5. The dual filters provide a narrow (300Hz) CW filter and sharper roll-off than crystal filters on SSB or other speech modes. A great addition to reduce noise and interference with all the popular general coverage receivers. No mods are required to the set, the ASL5 connects in-line with the external 'speaker or headphone socket.

ASL5 Kit: £15-90

Assembled PCB Module: £24-60



Mail Order to: Eydon, Daventry,

Northants NN11 6PT

The HOWES DXR10 is a super little receiver. It can receive signals from amateurs on three DX (long distance) bands, and makes an ideal receiver for those who would like to take up amateur radio with the new Novice Licence. Matching transmitter kits are available to convert it into a transceiver for 10 and 15M to give World-wide SSB and CW contacts.
DXR10 Kit: £26-60
Assembled PCB module: £39-90

#### SOME OTHER ACCESSORY KITS

		Kit	Assembled	
AA2	HF Active Antenna 150kHz to 30MHz.	£8-50	£12-90	
AA4	25-1300MHz Active Antenna for scanners	£19-80	£26-80	
CBA2	Buffer to connect DFD5 to our receivers	£5-90	£9-50	
CSL4	Additional SSB/CW filtering for our receivers	£10-50	£17-40	
CTU30	HF Bands ATU for RX or 30W on TX	£31-50	£38-40	
CV100	HF Converter for VHF Scanners	£26-50	£37-90	
DCS2	"S Meter" for our receiver kits	£9-20	£13-80	
DFD5	Digital Readout for use with our receivers	£41-50	£64-50	
SPA4	Wide-band Receiver Pre-amp 4-1300MHz	£14-90	£20-90	
ST2	Morse Practice/Side-tone Oscillator	£8-90	£14-30	
SWB30	SWR/Power Indicator & load	£12-90	£18-50	

PLEASE ADD £1-20 P&P for kits or £3-00 for hardware

ANTENNA INTERFACE CA30M Hardware Pack plus CTU30, SWB30 & ST2 Kits. CA30M: £28-90



HOWES KITS are produced by a professional RF design and manufacturing company. They contain good quality printed circuit boards with screen printed parts locations, full clear instructions and all board mounted components. Sales and technical advice are available by phone during office hours. Please send an SAE for our free catalgue or specific product data sheets. Normally all items are in stock and delivery is within seven days.

72 & 73 from Dave G4KQH, Technical Manager.





Worried about the Morse test? Are you all 'keyed up' about Morse? Does the prospect of getting an 'A' licence 'bug' you? Do you want to put that final 'polish' on your 'keying'? And do you then want to have the opportunity to take your test, while you're enjoying a 'short break' weekend holiday?

If so, why don't you put your name down for the *Practical Wireless* Morse Weekend? For around the £160 mark, we're planning to provide meals and accommodation in a good quality, comfortable Hotel. The weekend will start on the Friday evening, and finish after lunch on the Sunday. You will have the opportunity to have some Morse tuition, before you take the Morse test itself. You'll also have the chance to see and try all the latest aids for c.w. working in amateur radio, meet the experts, other 'key' enthusiasts and have fun at the same time.

#### OTHER ATTRACTIONS

Originally planned for the late spring, we're now

looking at a weekend in September. There will be other attractions for friends and family members not joining in with the amateur radio events. Don't forget that we're very close to the delights of the New Forest, the Hampshire and Dorset sea-side resorts and some delightful 'Stately Home' attractions. With that in mind, we plan to organise some coach trips so that the weekend will have something for everyone.

#### **EXCELLENT COMMUNICATIONS**

Communications to this part of the UK are excellent. We've got superb train services from the north and Scotland and even abroad if need be! If you're interested, please send a fully refundable deposit of £25 per person to:

#### PW Morse Weekend, Enefco House, The Quay, Poole, Dorset BH15 1PP. Tel: (0202) 678558.

Alternatively, if you want to hear more about the Morse Weekend, why not call Rob Mannion G3XFD to talk about it? (Between 3 and 4pm please!)

FOR SALE Fairmate HP200E, 11 months old, boxed with accessories, mint condition, £180 o.n.o. Tel: (0823) 279336 after 5pm or weekends, Taunton.

FOR SALE one Trio R2000 receiver, £400. WANTED one good Yaesu FRT-7700 a.t.u. Mr Wood. Tel: (0343) 550401.

FOR SALE Sony ICF-7600A f.m., m.w., 7 s.w. band receiver, manual tuning, very portable, excellent reception, condition as new, one owner! Sent by post for, 335. Tel: (0934) 743993 Cheddar, Somerset.

FOR SALE R210 receiver complete with mains p.s.u., g.w.o., £75. Mk328 spy receiver, complete with all accessories, boxed, mint, £85. Barlow Wadley receiver, portable, needs attention, £30. Aerial tuner unit, 1 -30MHz, £30. Tel: 081-985 2500 London.

FOR SALE Kenwood R2000, boxed with manual, first class condition, £300 o.n.o. Genuine reason for sale. Mick. Tel: (0258) 820860 after 7pm.

FOR SALE AOR2000 (Aug 91) scanner 500kHz-1.3GHz p.s.u., mains, soft leather case, plus PSU101 unit, £220, mint condition. Tel: (0803) 851506.

FOR SALE Trio R1000 general coverage receiver, £200. Hammerlund HQ170 amateur band receiver, £50. KW Vespa Mk2 h.f. transmitter, £50. Osker SWR200 power meter, £20. Drae power supply 13.5V 4A continuous, £20. G30XV, QTHR. Tel: Daventry (0327) 702265.

FOR SALE Yaesu FRG-8800 with FRA-7700 active antenna, boxed with manuals, mint condition, prefer buyer collects, £325 o.n.o. Tel: 091-237 2742 after 6pm and weekends, Tyneside.

FOR SALE PR02005 scanner 400 channels with breakdown and accidental damage insurance until October 1084 plus discone aerial with fittings plus cable, £250 o.n.o. Tel: (0502) 568694 evenings or weekends, Lowestoft, Suffolk. FOR SALE WWII collection. R109, WS19, MCR1, T1154, R1155, all good working order. Tel: (0845) 567519 North Yorkshire.

trading post

FOR SALE Drake R7 updated to R7A 2.1 1.8, 0.5 c.w., s.s.b. filters 6000 4000 a.m. filters general coverage v.l.f. to 30MHz noise blanker notch filter passband tuning will transceive with TR7, £650. Tel: (0225)753166.

FOR SALE Kenwood R1000 receiver, good condition, any trial, £190. Tel: (0254) 231804 Accrington.

FOR SALE Yupiteru VT-12511 airband scanner (2months old) with JIM PSU-101 and Howes v.h.f/ u.h.f. active antenna, £120. J.S. Trutwein. Tel: (0628) 27505 Maidenhead.

FOR SALE AR3000 scanner needs no description v.g.c., £535 Plus P&P. Tel: (0292) 311926.

WANTED Zenith Royale 3000-1 receiver in good condition. Please call. J. Duckworth. Tel: 081-449 3921 Barnet.

FOR SALE ZX Spectrum computer with RX4 program, recorder and games, £65. Pair 7MHz traps, £12. Murphy home base 40 channel CB,£25. Sanyo VTC 9300 Beta video, £20. Alba stereo with speakers, £16. Sharp 40-channel a.m. CB, £10. Tel: (0253) 392410 Blackpool.

FOR SALE Eddystone receiver Cat no S870A, serial no F05774, 5-band 150kHz to 24MHz, glass front cracked but still in working condition. Reasonable offer accepted. Tel: 021-353 2665 Sutton Coldfield.

FOR SALE Computer items - computer automation CP/M system with manuals,£45. Pericom terminal, 2400 baud, £15. Creed model 7B teleprinter, 18M Displaywriter (both semi-intact) offers. WANTED Manual/ photocopy for Avo valve tester. Tel: (0440) 703042 Cambridge area.

FOR SALE Sony ICF2001D h.f. RX, fitted Murata CFM455J1 2.6kHz s.s.b. filter complete with AN1 active antenna, £175. Yaesu FT-411 144MHz hand-held with 600mAh NiCad pack, 6 x AA battery case, charger, £175. Both very good condition. Andy G1JVY. Tel: (0462) 816610 after 5.30pm.

FOR SALE Lowe HF-225 a.m./f.m. sync detector, keypad, whip and pre-amp, excellent condition, £350. Sony PR080, £150. ERA Microreader MkII, £90. Trio HS5 de luxe headphones, £25. All gear in excellent condition. Tel: (0602) 332327 evenings.

FOR SALE Icom R7000 receiver 25-2000MHz TV-R7000 TV/f.m. receiver adapter almost new, £600 Eddystone 940 v.g.c., £140. Grundig 3400 PRO last and best from Grundig, £230. Grundig 600 PRO memories computer control tuning mint condition, £200. WANTED Eddystone 880/1-2-4 958/ 7/5 EXCHANGE radio only. Tel:081-571 5759 Middlesex M4.

FOR SALE FRG-7700 perfect condition all wave mode excellent performer surplus, £200 o.n.o. Bargain 0-30MHz 12V. M. Allen. 636 Wordsworth Avenue, Parsons Cross, Sheffield S5 9JH.

FOR SALE Panasonic radio cassette recorder excellent condition 4 wave band radio 12V,£600.n.o. Bargain twin speakers. M.Allen.636 Wordsworth Avenue, Parsons Cross, Sheffield S5 9JH.

FOR SALE ERA Microreader MkII c.w. RTTY Morse tutor and ERA R\$232 display large 160 character back-lit screen for the Microreader, £190. Datong autonotch filter and c.w., £38. Tel: (0384) 378119 Stourbridge.

FOR SALE Yaesu FRG-8800, £400 o.n.o. Steve. Tel: (0444) 482034 West Sussex.

FOR SALE Grundig Satellit 500 less than one year old, mint, u.s.b./l.s.b., synch detection, excellent sensitivity, boxed with all standard accessories, £190. Tel: (08284) 362 after 6pm.

FOR SALE Fairmate HP100 scanner, boxed,

with all original extras, £160. Or EXCHANGE for Realistic PR02004 scanner. Tel: (0733) 68721.

FOR SALE ICS FAX-1, instant radio facsimile charts on your dot-matrix printer, interfaces directly between RX audio and printer, includes leads, as new, £95. Tel: (0734) 787457.

WANTED memory unit for Yaesu 7700. Tel: (0432) 263295.

FOR SALE Yupiteru MVT-5000 scanner, mint condition, rarely used, boxed with all accessories including quality leather case, £140 including insurance post to buyer. Tel: (08284) 362 after 6pm.

FOR SALE active antennas unused 1MHz to 1300MHz h.f., v.h.f., u.h.f., boxed, £30. Tel: (0209) 843217 Cornwall.

FOR SALE Realistic PRO-2-24 base scanner, 68-512MHz, 60 channels, good condition, boxed with manual, £60. Tel: (0623) 551045 Sutton-in-Ashfield, Notts.

FOR SALE Kenwood R2000 RX brand new, unused and in original box, £440 o.n.o. G3NJP. Tel: (0872) 501487 Truro.

FOR SALE Sony 2001D receiver plus AN-1 active antenna, mint condition, still in box, £200 o.n.o. A. R. Martin. Tel: (0633) 814904 day, (0291) 629784 evenings. Gwent or Middlesex.

FOR SALE Microwave Modules RTTY decoder 45.5 to 100 baud outputs for v.d.u. or TV, £100. Also Hamgear PMX a.t.u./ preselector includes pre-amp and crystal calibrator, £70. Or EXCHANGE either for good, recent manufacture, dumb terminal unit. John G7CEC, QTHR. Tel: (0706) 874055 anytime, Rochdale area.

FOR SALE PR034 scanner receiver 200 channel,£150 o.n.o. One 40 channel, one 2 channel Realistic CB transceiver, £60 the two. R.T. Walton. Tel: Chingford 524 7254.

### TRADING POST ORDER FORM PLEASE WRITE IN BLOCK CAPITALS

Please insert this advertisement in the next available issue of Short Wave Magazine.

I enclose Cheque/P.O. for £.....(£2.35). (Cheques and Postal Orders should be made payable to Short Wave Magazine).

A photocopy of this form is acceptable,
but you must still send in the corner
flash below, as proof of purchase.

Name	
Address	
VISA	(30)
Signature Expiry date of card	
SWM JUNE 92 TP	(42)

## THE WORLD AT YOUR FINGERTIPS



IC-R9000 State-of-the-art communications receiver. There is no better way to listen to the world than with the ICOM IC-9000, a worldwide communications receiver in a class of its own.

The receiver has continuous all-mode, super wideband coverage of 30kHz to 2GHz, 1000 memory channels and a highly advanced CRT display that shows you a wide variety of important information.

- All mode capability.
- Multi-function CRT display.
- Icom's innovative DDS system.
- Visual signal confirmation by spectrum scope.
- CI-V system for computer control.
- 8 advanced scan functions.

and may be used as a spectrum scope for spotting random signals that pass unnoticed with ordinary receivers. It also allows easy editing of the 1000 memory channels and by connecting an RTTY/Packet terminal, data received can be displayed on the screen. The list of innovations available to you on the IC-

The list of innovations available to you on the IC-9000 is truly impressive and to appreciate them fully we would suggest a visit to your nearest ICOM dealer.

- IF shift, notch filter and noise blanker.
- Dual clock plus sleep and daily timers.
- Excellent sensitivity & frequency stability in all ranges.

COM

- Wide variety of tuning steps.
- Optional UT-36 voice synthesizer.
- 424(W) x 150(H) x 365(D) mm.



For further information about ICOM products and the location of your nearest authorised dealer please contact: Icom (UK) Ltd. Dept SW Sea Street Herne Bay Kent CT6 8LD Telephone: 0227 741741 (24hr). Fax: 0227 741742





whole

t b e

world


over



From the longest of long wave to the top limits of the short wave spectrum, the HF-150 is designed to give you everything you needed in a real radio receiver.

There has quite literally never before been a receiver like the HF-150, because only now have technology and engineering been combined in such an effective package.

This is innovation at its very best.



LOWE ELECTRONICS LIMITED (HEAD OFFICE) . CHESTERFIELD ROAD . MATLOCK . DERBYSHIRE . DE4 5LE . ENGLAND . TELEPHONE (0629) 580800 . FAX (0629) 580020