

ISSN 0037-4261

Magazine

£1.60

NOVEMBER 1989

PHILIPS D2935 WORLD RECEIVER REVIEWED



RIGHT THE FIRST TIME part 2
George Dobbs's beginners' series

Plus
ALL THE REGULAR FEATURES

for The Radio Listener

SEE US AT THE LEICESTER SHOW STAND S36

SONY

| AIR-7 | £229.95 |
|--------------|---------|
| | |
| PRO-80 | £299.95 |
| 7600A | £109.00 |
| 7600DS | £149.00 |
| 2001D | £299.95 |
| SW1S SPECIAL | £209.95 |
| AN-1 antenna | |
| AN-3 antenna | £44.95 |



RAYCOM is an approved SONY short-wave centre and is able to offer a complete sales and after sales service.

SCANNERS

CHOOSE A FREE ANTENNA!

| AR900 handheld | £235.00 |
|--|---------|
| AOR 2002 base25-550/800-1300MHz, 20 memories | £469.00 |
| AOR 3000 base0-1-2036MHz, 400 mems, LSB/USB/CW/WFM | |
| STANDARD AX700 base | £499.00 |

| CHALLENGER BJ200 handheld | £199.00 |
|--|---------|
| 26-30/60-88/115-174/210-260/410-520MHz | |

| COBRA SR925 base | £159.99 |
|-------------------------------------|---------|
| 29-54/118-174/406-512 inc. FREE PSU | |

YUPITERU MVT-5000 handheld £299.99 25-550/800-1300MHz

CHOOSE A FREE ANTENNA! Either a free broadband mag-mount with BNC adaptor or a free Skyscan mastmount scanner antenna covering 60-525MHz with your scanner - just call with your credit card number for same day shipment. Offer valid white stocks last.

ACCESSORIES

| ROYAL 1300 discone 25-1300MHz | £59.50 |
|--|--------|
| ROYAL 700 discone 70-700MHz | £19.95 |
| SKYSCAN colinear 60-525MHz | £14.95 |
| BB145S broadband mag-mount | £14.95 |
| Sandpiper mobile colinear 50-600MHz | £17.95 |
| Gutter mount for SO239 fitting | £7.95 |
| VHF/UHF Frequency Guide | £5.95 |
| VHF/UHF Airband Guide | £5.95 |
| Flight Routings Guide to Airline Flights | £4.00 |
| HAS-1 mast mount antenna switch | £49.95 |
| | |

BEARCAT SCANNERS

| UBC 50XL 66-88/136-174/406-512MHz 10 memories, channel review, including FREE charger worth £4.95 | £99.95 |
|--|---------|
| BC 55XLT 29-54/136-174/406-512MHz | £99.95 |
| BC 70XLT 29-54/136-174/406-512MHz | £149.99 |
| BC 100XLT 29-54/118-174/406-512MHz | £199.99 |
| UBC 100XLT 66-88/118-174/406-512MHz | £199.99 |
| UBC 200XLT 66-88/118-174/406-512/806-956MHz | £229.99 |



100/200XLT

SPECIAL SPECIAL OFFER!!! In the continuing tradition of offering the best package deals on the market we are offering the choice of either a FREE BB145S broadband mag-mount antenna or a FREE SkyScan mast-mounted wideband scanner antenna covering 60-525MHz. Each is worth £14.95 and is yours free when you order your scanner. Offer valid while stocks last.



ICOM IC-R7000



Listen to weather, fire, coastguard, TV, airband and many, many more. Wide frequency coverage provides you with all the channels you need to become a VHF and UHF listener. Frequency coverage is guaranteed from 25 to 1300MHz, but may extend on individual units to 2GHz! Features

- O USB, LSB, FM, FM-N, AM
- O 99 memory channels, keypad entry
- O optional infra-red remote control
- O variable speed scan and delay
- O optional voice synthesizer
- O six tuning steps
- O sensitivity < 0.3µV for 10dB SINAD

Save £123! Raycom price £925 including Royal 1300 discone worth £59.50!

CHARGE IT!

Why not take advantage of the RAYCOM credit card and spread the payment for that scanner you've always wanted. Example: Yaesu FRG9600 MKV package £70 deposit and £27 per month (APR 32.9%). Call for a quote and written details! Licensed credit broker.

YAESU FRG9600



| 9600 standard 60-905MHz £469.00 |
|-----------------------------------|
| 9600 MkII 60-950MHz £499.00 |
| 9600 MkII pack 60-950MHz £545.00 |
| 9600 MkV 0.2-950MHz £625.00 |
| 9600 MkV pack 0.2-950MHz £699.00 |
| Standard to MkII U/G £40.00 |
| Standard to MkV U/G £149.00 |
| MkII to MkV U/G£129.00 |
| Packs include PSU and ROYAL 1300! |

RAYCOM COMMUNICATIONS SYSTEMS LIMITED, INTERNATIONAL HOUSE, 963 WOLVERHAMPTON RD, OLDBURY, WEST MIDLANDS 869 4RJ. TEL 021-544-6767, Fax 021-544-7124, Telex 336483 IDENTI G.



RAYCOM gives you more BUYING POWER

ALL MAJOR CREDIT CARDS ACCEPTED. BC, ACCESS, DINERS. INSTANT CREDIT UP TO £1000 (SUBJECT TO STATUS) WITH RAYCOM CREDIT CARD (APR 32.9%), IN-TEREST FREE CREDIT ON CERTAIN ITEMS AT MRP. CALL FOR MORE DETAILS.

ORDERING INFORMATION

WE STOCK ICOM, YAESU, BEARCAT, MFJ, BUTTERNUT, CUSHCRAFT, AEA, TONNA, NAVICO, TEN-TEC AND WELZ AMONG MANY OTHERS. CALL FOR FULL LIST.

TEL: 021-544-6767

PHONE BEFORE 4PM FOR NEXT DAY DELIVERY BY COURIER (£15.00) - OR 2PM FOR DELIVERY BY POST (£10.00). PLEASE ALLOW TIME FOR CHEQUES TO CLEAR. MANY OTHER ITEMS IN STOCK. PLEASE CALL FOR MORE INFO AND FOR EXTRA SPECIAL DEALSI

NFOLINE 0836-771500 5-9pm (

OPENING HOURS 9-5.30 MON TO SAT LATENIGHT FRIDAY TIL 7 PM. 73 DE RAY G4KZH, JIM G8ZMP AND JULIAN.

VOL. 47 ISSUE 11

NOVEMBER 1989

ON SALE-OCTOBER 26th

DECEMBER ISSUE ON SALE NOVEMBER 23

|28| Philips D2935 World Band Receiver



Cover John Waite has put the Philips D2935 world band receiver through its paces. Due to pressure of space. Starting Out and Antennas part 10 have had to be held over until next month.

EDITOR: Dick Ganderton, C.Eng., MIEE, G8VFH ART EDITOR: Steve Hunt FEATURES EDITOR: Charles Forsyth EDITORIAL ASSISTANT: Sharon George TECHNICAL ARTIST: Rob Mackie

Editorial & Advertising

Enefco House, The Quay, Poole, Dorset BH15 1PP Poole (0202) 678558 (24hrs) FAX (0202) 666244 Prestel MBX 202671191

ADVERTISEMENT DEPARTMENT ADVERTISEMENT MANAGER Roger Hall GATNT (01-731 6222) Dave Gadsden GANXV ADVERTISEMENT PRODUCTION Marcia Brogan

© COPYRIGHT

PW Publishing Limited 1989 Copyright in all drawings, photographs and articles published in Short Wave Magazine is fully protected and reproduction or imitation in whole or in part is expressly forbidden. All reasonable precautions are taken by Short Wave Magazine to ensure that the advice and data given to our readers is reliable. We cannot however guarantee it and we cannot accept legal responsibility for it. Prices are those current as we go to press.

Short Wave Magazine

16

21

24

16

28

31

Right the First Time
Part 2

Hot Rodding the ICF-2001D

Part 3

Passive MW & LW Signal Booster

SWM Review

Lake Electronics TU1 Mk2 ATU Kit

SWM Review

Philips D2935 World Band Receiver

DX Letter from America

Rev George Dobbs G3RJV

Steve Whitt

P. B. Buchan

Rev George Dobbs G3RJV

John Waite

Gerry L. Dexter

REGULARS

2

5

6

7

7

17

18

33

52

53

54

56

A Word in Edgeways 2

What's New

Services

Grassroots

Trading Post

First Aid

PCB Service

Scanning

Airband

Rallies
Advertisers' Index

Book Service

Subscriptions

Your Letters

Latest News & Products

Important Information

Club News

Readers' Adverts

Your Radio Problems

PCBs for SWM Projects

For the Scanning Enthusiast

Aeronautical Radio News

Where to Go

Find that Advert

Order Your Technical Books

Save Some Money

SEEN & HEARD

Amateur Bands Round-Up

Decode 37

Info in Orbit 38

Band II DX 40

Television 41

Long Medium & Short

LW Maritime Radio Beacons

Paul Essery GW3KFE

Mike Richards G4WNC

Lawrence Harris

Ron Ham

Ron Ham

Brian Oddy G3FEX

Brian Oddy G3FEX

44

A WORD IN EDGEWAYS

Sir

I feel I must take issue with George Millmore of Ryde, IOW (A Word In Edgeways, Sept SWM) when he disputes that battery receivers ever used 6-volt accumulators. In fact several makes of early sets of the mid to late 1920s did, such as Marconi andTMC for instance.

Instance.
Up to four years ago I had in my vintage collection a "straight 8" Marconi 81 receiver, which was an 8-valve t.r.f. monster of 1925/6 vintage. This used 6 volt filament valves and the total I.t. consumption was only 0.68amp at 6 volts d.c.. The set also originally used 4 x 42 volt h.t. batteries and a 16 volt grid-bias. battery.

IF YOU HAVE ANY POINTS OF VIEW THAT YOU WANT TO AIR PLEASE WRITE TO THE EDITOR. IF YOUR LETTER IS USED YOU WILL RECEIVE A $\pmb{\epsilon}$ 5

VOUCHER TO SPEND ON ANY SWM SERVICE.

The Editor reserves the right to shorten any letters for publication but will try not to alter their sense. Letters must be original and not have been submitted to other magazines.

From 1925 to 1936 a range of seven types of 6 volt battery valves were made by Marconi, Mullard, Cossor & Six Sixty and I have all the data on them plus the fact that I still hold three of the PM 6 output valves in my collection. These normally worked on 100/150 h.t. although there was a "super power" PM256 which could operate up to 250V on the anode if required with an anode current of 20mA. DONALD HEWLETT WILLSBRIDGE BRISTOL

Sir

Most of my reports to LM&S have been logged using a home brew one-valver. It's a pity that home brew, like melodic music, is a lost art. Although not au fait with all aspects of radio theory, I get a lot of pleasure constructing and squeezing the DX from my simple receivers. The following QSL cards were obtained using an O-V-O on the Broadcast Bands recently: Syria, Ghana, NIgeria, Brazil, Malta, Vletnam, Korea, India, Pakistan & Australia. The one-valver performed equally well on the amateur bands, pulling in VK3AW, JA2CC, 5B4T, V31BB, 4X4DK and many W's. In fact, as I scribe this letter, I am listening to a QSO on 20m between the radio officer (W5ESI) from a bulk carrier in the Western Mediterranean. to amateurs in various parts of the USA, all of them coming in loud & clear through my 955 one-valver.

Admittedly, much patience and a little skill is required to drive the O-V-O, but the end results are much more rewarding than pressing the memory button on that £1000 set.

A quote from the Short Wave Listener, circa 1953, is just as true today as it was then. "Allow me to introduce you to the thrills of genuine single-valve listening. Thrills they are - far more than those obtainable from the big sets. For if you use a 14-valve superhet, complete with twin carburetter, superchanger & all refinements, you tend to become blase. When you hear that VR4 or AC3 station, you say to yourself: "Well. and so I should, with a receiver like this" But when you find him for the first time on your O-V-O, it really is an achievement.

There are of course plently of simple transistor circuits that can be constructed. But for me, the one-valver is a symbol of a bygone age when everyone rolled their own, and hopefully, like the Big Bands, will someday return.

RON PEARCE BUNGAY, SUFFOLK

CQ "Camm's Comic" Readers

Did you read *Practical Wireless* in the years leading up to the war? Veteran *PW* readers, especially those with memories stretching back to the 1930s, are sought by the new editor, Rob Mannion G3XFD.

Hopefully, pre-war readers will be able to share their experiences with present-day readers of *Practical Wireless* as the magazine approaches its 1000th edition in July 1990.

If you can help, particularly with recollections and pictures of *PW* projects, then write to him at *Practical Wireless*, Enefco House, The Quay, Poole, Dorset BH15 21PP.

WHAT'S NEW

Standard Dealership

ADITI Communications of Hurstpierpoint, Sussex has been aproved as an area dealer for the Standard range of amateur radio equipment. They will be stocking the complete range of mobile v.h.f./u.h.f. transceivers from this well-known manufacturer as well as the new scanning receiver with its unique panoramic display.

As part of a policy for giving service to their customers Alec Parsons G4WNX and James Kearney G0IWA open the ADITI showrooms at **46 High Street, Hurstpierpoint, West Sussex Tel: (0273) 833311** on Saturdays and Sundays and stay open late until 8p.m. on Wednesdays. A free newsletter, easy payment terms and trade-ins on second-hand gear are other ways in which they assist the radio amateur.

Esperanto and Radio

The Lithuanian Esperanto Association, banned by Stalin in 1940, has just been refounded in the city of Vilnius. Their old magazine, *Litova Stelo*, will be published once again and Vilnius Radio will be organising two short broadcasts each week in Esperanto.

Details are: Tuesday: 2200 - 2230UTC on 31, 19 and 16m Thursday: 2130 -2200UTC on 451 and 49m.

Did you know that in 1988 eleven radio stations broadcast 4912 programmes in Esperanto?

For further information contact;

The Esperanto Centre, 140 Holland Park Road, London W11 4UF. Tel: 01-727 7821.

BBC World Shop Now Bigger

The well-known *BBC World* shop at Bush House in The Strand, has just re-opened after a complete refurbishment which has also added nearly 30 per cent more sales and display space.

As a result it has now started selling short wave radios as well as books, magazines and other items of interest to anyone who listens to international short wave broadcast stations.

"Anyone who travels abroad should visit BBC World," reckons John Tusa, Managing Director BBC World Service. "With the latest pocket-sized short wave radio sets, tuning in to the BBC while on holiday or on business is no longer a chore. Our shop can help by offering one of the widest selections of books and information - not just about the BBC but about the whole international broadcasting scene," he added.

BBC World is at Bush House, Strand, London WC2B 4PH.

WHAT'S NEW

Dixon Murders

On the July 5 this year the bodies of Peter and Gwenda Dixon were found, brutally murdered, on the Pembrokeshire Coastal Path. Peter Dixon was a keen radio amateur with the callsign GOHFQ and he was also a c.b. enthusiast.

The Police are anxious to talk to anyone who had contact with, or listened to, G0HFQ whilst he was operating in Pembrokeshire as GW0HFQ/M on 144MHz s.s.b., 28MHz f.m./ s.s.b. or 7MHz s.s.b. between 19 and 29 June 1989. It is also believed that he also had a contact with another mobile operating in the area on 28MHz f.m. on the morning of 28 June and another on Sunday 29 June with an operator called "Tom". The frequency of this contact is not known. The Police are particularly anxious to trace the other stations involved.

At about 2.00 p.m. on Sunday 25 June two men in a boat fishing on the Hellwick Bank off Worms Head on the Gower Coast overheard a conversation on the boat's c.b. radio. The set was tuned to Channel 33 and

the man transmitting could well have been Peter Dixon from the details he gave over the radio. He said that he was middle aged, from the Oxford area and had been holidaying in Pembrokeshire for the last 16 years. As he was using a complicated callsign such as a radio amateur would use, the Police believe that he was an experienced amateur like Peter Dixon rather than a c.b. radio user, The QSO was being conducted with an

The QSO was being conducted with an unknown man believed to have ben called Tom and who was also in a fishing boat but off the Pembrokeshire coast. Tom had a broad Pembrokeshire accent and during the QSO agreed to met the other operator (Peter Dixon?) somewhere at a later date. As Tom appeared slightly disinterested the Police do not know if the meeting actually took place. They are, however, very keen to talk to Tom as he may be able to give them further information on the movements of Mr. and Mrs Dixon in the days immediately prior to their murders on 29 June 1989.

If any reader heard any of the QSOs made

by Peter Dixon as either G0HFQ or GW0HFQ/M, or if you actually worked him then please contact the **Murder Incident Room, Haverfordwest Police Station. Tel: (0437) 763355** or their local Police Station.





Scottish Tourist Board Radio Amateur Expedition Group

This group has been operating a whole series of Special Event Stations throughout Scotland during 1989. The last one for this year is **GB2SPC**: Tulliallan Castle, Scottish Police College, Kincardine, Fife. on 28-29 October.

They will be back again in 1990 at Balmoral Castle (by Royal Permission), Edradour Distillery (Scotland's smallest) and Crathes Castle, Aberdeenshire. Short Wave Magazine will, of course, give you the full details when we have them.

The following stations count for the Tartan Banner Award and the Thistle Award: GB2STB, GB2DWR, GB2RB, GB2RBC, GB2NTS, GB2SSD, GB2NTS (again) and GB2SPC. The Tartan Banner Award will be available at the end of October but the Thistle Award must be claimed first. Both Awards are ongoing and all STB/RADEG Awards are dealt with by Robbie, GM4UQG, PO Box 59, Hamilton, Scotland ML3 6QB

Top Young Radio Amateur of 1989

Sixteen-year-old Warwick schoolboy, Ted walker, has been named as the UK's top young radio amateur for 1989. Rachel Oakley from Gateshead and Paul Moss from Evesham were chosen as runners up.

Ted received a £250 prize and certificate for winning the DTI-sponsored Young Amateur of the Year Award and these were presented to him at the RSGB's HF Convention by Mike Coolican, Head of Licensing at the Department of Trade and Industry.

Chosen from a shortlist of six, Ted is a keen user of radio and has restored radio equipment and constructed his own antennas. He is also very active in radio clubs and in RAYNET.

Rachel, 14, of Low Fells, Gateshead, was the first Guide to qualify for the new Girl Guide Radiocommunications Badge. She has coached other guiders and taken part in the Guides' "Thinking Day on the Air". She passed the RAE and Morse test when she was only 12 years old and has built her own radio equipment.

Seventeen-year-old Paul, from Badsey, Evesham, is a successful competitor in radio callsign collection competitions. He has built his own antennas and uses computers for communications via radio.

The Young Amateur of the Year Award is organised by the RSGB as part of its "Project Year" which aims to introduce more young people to the hobby.

Normal Radiophile Service Resumed

The Radiophile is now back under the sole editorship of its founder, Chas E Miller. A host of interesting features, covering servicing, restoration, nostalgia and constructional projects, will be appearing in the magazine. Existing subscribers will have their subscriptions honoured in full, but new UK subscriptions will cost £10. Full details from *The Radiophile*, "Larkhill", Newport Road, Woodseaves, Stafford ST20 0NP.

WHAT'S NEW

Panasonic RF-B65D

Panasonic has just introduced a multi-band portable radio equiped to receive single sideband signals. This will be vital in the future when short wave broadcast stations turn to s.s.b to allow more stations to be crammed onto the overcrowded dial. As the RF-B65D can be tuned continuously from 1.615 to 29.999MHz it will also allow the s.w.l. to receive amateur s.s.b. signals as well as many other interesting stations.

The set is a double superheterodyne with a microcomputer-controlled phase locked loop

synthesiser and digital frequency readout.

Tuning is either by using the numeric keypad to enter the exact frequency desired or by calling up the lowest frequency of a particular band and then using the rotary tuning control to find the station. The rotary tuning control has two selectable modes - fast and slow. In the slow mode tunning steps are 1kHz. An auto scan function is provided which automatically moves to the next frequency on which a station is detected, speeding up the tuning process

Nine memories for each band 36, in all, can be used to store station frequencies for later recall

at the press of a couple of buttons.

The dual time clock can be set to two different times to give useful information on the time of day elsewhere in the world. Sleep and standby functions allow the radio to used as an alarm clock.

The RF-B65D tunes over 87.5 - 108MHz f.m.; 153 - 519kHz; 522 - 1611kHz in 9kHz steps and 1.615 - 29.999MHz.

Accessories supplied as standard include an earphone, carrying case, antenna cord, handstrap, a.c. adaptor and a s.w. frequency guide. The set costs £179.95 from Panasonic dealers.



World DX Club

At this year's ANARC convention at St Petersburg, Florida, held over the weekend of 14 - 17 July, The representatives of the memeber clubs of the Association of North American Radio Clubs recognised and acclaimed Arthur Ward as International Short Wave Broadcast DXer of 1989. This award

was made for the promotion of the hobby by the World DX Club through its bulletin Contact.

To celebrate the World DX Club has announced a number of memberships are to made available at £7.50 to allow interested s.w.l.s or DXers to join in and share the benefits of a top DX club with a difference.

For further information send an s.a.e. or i.r.c. to Arthur Ward, 17 Motspur Drive, Northampton NN2 6LY.

Kit News

We have received the latest issue of Kit News from Cambrige Kits. This issue, as well as describing each kit produced by the company, gives the reader some useful hints and tips. Example: No tuning drive cord? Use Dental Floss. They also collect used postage stamps to help Mother Teresa in Calcutta and would be pleased to receive any you can send them.

You can get your free copy by sending a 225 x 100mm stamped addressed envelope to Cambridge Kits, 45 Old School Lane, Milton, Cambridge CB4 4BS. Tel: (0223) 860150 and mentioning Short Wave Magazine.

Wireless at Brixham Breaks

Feel like a short holiday in a South Devon hotel which will also give you the opportunity to play radio at the same time? Then the Wireless at Brixham Courses will interest you. You could also take the XYL as there will be plenty for the ladies to do if they don't want to get involved with the wireless!

The courses commence on the Friday afternoon with talk-in provided from 2p.m. on 144.525MHz from SX95 square. After dinner you could drive around the South Devon countryside or try the hotel radio shack.

Saturday is scheduled for Dartmoor Hay Tor (SX77) being suggested as the spot for listening and playing radio from. Veveral unusual squares will be activated for the ocasion subject, of course, to conditions and stray sheep!

On Sunday there is a guided tour of Brixham Coastguard Hi-tech Communications Centre followed by visits to the Sherman Tank Memorial and Dartmouth.

Monday, weather permitting, there will be a visit, a la pied, to the Doppler VDR beacon on Berry Head.

The Courses finish on the Tuesday with a visit to North Hessary Tor transmitter station and mast.

Courses, which can be either two or four-nights long, are scheduled to commence on 16 November and 1 December 1989 and 16 February and 6 April 1990. Full details from Tor Haven. Hotel, King Street, Brixham, South Devon TQ5 9TH. Tel: (0803) 882281.

New Zepp Antennas

Waters & Stanton will shortly be introducing two new h.f. antennas in the Sagant "ZEPP" range

Zepp antennas are end-fed, half-wave wires terminated in an insulator/matching unit for direct feed with 50Ω coaxial cable. This gives them some practical advantages over the traditional centre-fed dipole with its hanging feeder and thay have a v.s.w.r. of near unity at resonance. Current models in the range cover 3.5, 7 and 14MHz and the 7MHz version was recently tested very successfully by GB5SN from the top of Ben

One of the two new antennas is a halfsize version for 3.5MHz measuring 20m long - ideal for the smaller garden. Just stretch the antenna between two points 20m apart and feed at the house end with a short length of 50Ω coaxial cable. For difficult locations part of the antenna can be bent vertically or horizontally.

The other model is a purpose-designed antenna for top band. This will be quite expensive but should provide the sort of performance hitherto reserved for those with mansions and estates!

For further details contact Waters & Stanton, 18-20 Main Road, Hockley, Essex \$\$5 4QS. Tel: (0702) 206835.



BOOK BARGAINS



VIDEO FILM MAKING

by Keith Brooks

First published in 1985, this 176-page book describes how video film making is done and what you can do yourself. Practical step-by-step instructions are given for making your own films.

Originally £9.95 our bargain price is just £2.95 including P&P.

SATELLITE TV - A LAYMANS GUIDE

by Peter Pearson

This book, first published in 1987, explains all about setting up your own satellite TV terminal at home. Originally sold at £4.95 it can be yours for just £1.50 including P&P.

Send your orders to:

PW Publishing Ltd. FREEPOST, Enefco House, The Quay, Poole, Dorset BH151PP

SERVICES

Subscriptions

Subscriptions are available at £19 per annum to UK addresses £21 1n Europe and £22 overseas. Subscription copies are despatched by Accelerated Surface Post outside Europe. For further details see the announcement elsewhere in this issue. Airmail rates for overseas subscriptions can be quoted on request. Joint subscriptions to both *Short Wave Magazine* and *Practical Wireless* are available at £30 (UK) and £35 (overseas).

Components for SWM Projects

In general all components used in constructing SWM projects are available from a variety of component suppliers.

Where special, or difficult to obtain, components are specified, a supplier will be quoted in the article.

The printed circuit boards for *SWM* projects are available from the *SWM* PCB Service. See page 17 for full details.

Back Numbers and Binders

Limited stocks of most issues of *SWM* for the past ten years are available at £1.65 each including P&P to addresses at home and overseas (by surface mail).

Binders, each taking one volume of the new style SWM, are available price £3.50 plus £1 P&P for one binder, £2 P&P for two or more, UK or overseas. Please state the year and volume number for which the binder is required. Prices include VAT where appropriate.

Orders for p.c.b.s, back numbers, binders and items from our Book service should be sent to PW Publishing Ltd., FREEPOST, Post Sales Department, Enefco House, The Quay, Poole, Dorset BH15 1PP, with details of your credit card or a cheque or postal order payable to PW Publishing Ltd. Cheques with overseas orders must be drawn on a London Clearing Bank and in sterling.

Credit card orders (Access, Mastercard, Eurocard or VIsa) are also welcome by telephone to Poole (0202) 665524. An answering machine will accept your order out of office hours.

HAVING DIFFICULTY GETTING YOUR COPY OF SHORT WAVE MAGAZINE?

Then place a regular order with your newsagent

NOW!

| & |
|--|
| Dear Newsagent, Distributed by Seymour please reserve / deliver my monthly copy of SHORT WAVE MAGAZINE |
| NAMEADDRESS |
| |
| Signed |

GRASSROOTS

Lorna Mower

Rugby ATS meet Tuesdays, 7.30pm at the Cricket Pavilion, outside Rugby Radio Station. October 31 is an ordinary general meeting, November 7 is Satellite TV G0JEW and the 21st is Escape From Norway G4DDW. Kevin Marriott G8TWH on Coventry 441590.

Hornsea ARC have their AGM on November 1, a Committee meeting on the 8th, Video Recorders Part I G8EQZ on the 15th and Part II on the 22nd. Wednesdays, 8pm at the Mill, Atwick Rd. Jeff G4IGY on (0964) 533331.

Dunstable Downs RC have an RAE Open Evening on October 29, Test Equipment GOCPN on November 10 and DDRC Birthday Dinner on the 18th. Fridays, 8pm in Room 3 of Chews House, High St. South, Dunstable. Tony GOCOQ on Luton 508259.

Aylesbury Vale RS have Transverters vs Black Box Rigs G3OSS on November 1 in Hardwick Village Hall, 8pm. Contact Geoff Groo, G3YLC on (0280) 517496.


Stourbridge & District ARS meet at the Robin Woods Centre, Scotts Rd, 7.45pm. November 6 is On Air/Natter Night and the 20th is a Winter Surplus Sale. Clive Williamson G4IEB on Stourbridge 392006.

Helensburgh ARC meet Thursdays, 7.30pm in the basement of the Cairndhu Nursing Home, Lower Rhu Road, Helensburgh. Barrie Spink on Dumbarton 64401.

Coventry ARS meet Fridays, 8pm at Baden Powell House, 121 St. Nicholas St, Radford. October 27/ November 10 are Nights on the Air with Morse Tuition, November 3 is Guy Fawkes Supper and the 17th is St. Kilda, Island on the Edge of the World - an illustrated talk. Jonathan Ward G4HHT on Coventry 610408.

Acton, Brentford & Chiswick ARC meet at Chiswick Town Hall, High Rd, 7.30pm. November 21 is Traps, theory and construction. W. G. Dyer G3GEH at 188 Gunnersbury Ave, Acton, London W3 81 B.

Verulam ARC have an Activity Evening on November 14 and their annual Great Erg Race (orginally scheduled for October 24). 2nd & 4th Tuesdays at the RAF Association HQ, New Kent Rd, St. Albans. Andy Ince G0BZS at Cottage No. 1, Rounton, 28 Nascot Wood Rd, Watford WD1 3SD.



Biggin Hill ARC have Stereo Photography on November 21. 3rd Tuesdays, 7.30pm at The Victory Social Club, Kechill Gardens, Hayes. Geoff Milne G3UMI on 01-462 2689.

Yeovil ARC have a Junk Sale on November 9, Photography by Mr C. Pursey on the 16th and RF Resistance G3MYM on the 23rd. Thursdays, 7.30pm at The Recreation Centre, Chilton Grove, Yeovil.

The Radio Society of Harrow meet Fridays, 8pm at The Harrow Arts Centre, Uxbridge Rd, Hatch End. October 27 is an Activity Evening and November 3 is a Bring & Buy Sale. Chris Friel G4AUF on Ruislip 635522.

Chelmsford ARS have Sporadic E Propagation G3YLA on November 7.1stTuesdays in Marconi College, Arbour Lane, 7.30pm. Roy G3PMX on Chelmsford 353221 Ext. 3815.

Stevenage & District ARS have Portable Radar African Style G1ZZH on November 7 and CW Customs Techniques & Practice G4ISO on the 14th. Ground Floor Lecture Room, "D" Block, Ridgemond Training Centre, Telford Avenue., 7.30pm. Pete G0GTE on Stevenage 724991.

South Bristol ARC have 144MHz Activity Evening on November 8, 28MHz Activity Evening on the 15th and Free Ice-cream Evening G4YZR on the 22nd. Wednesdays at the Whitchurch Folkhouse, Bridge Farm House, East Dundry Rd. Len Baker G4RZY on Whitchurch 832222.

Braintree & District ARS have a Junk Sale/Bring & Buy on November 6. 1st & 3rd Mondays, 7.30pm at The Braintree Community Centre, Victoria St. (next to Bus Park). Margaret Andrews on Braintree 27431.

The Amateur Radio Club of Nottingham meet Thursdays, 7.30pm at the Sherwood Community Centre, Mansfield Rd, Sherwood. Paul G1WBX on Nottingham 733740.

Cambridge & District ARC meet Fridays, 7.30pm in the Audio Visual Aids Room of the Coleridge Community College, Radeguard Rd, Cambridge. October 27 is a Junk Sale, November 3 is an Informal, the 10th is a talk by G4BAO and the 17th is The Business of Air Traffic Control by Alan Godfrey, Cambridge Airport. Brian Davy G4TRO on Cambridge 353664.

Brighton & District ARS have a Construction Contest on November 1 and their AGM on the 15th. 1st & 3rd Wednesdays at the Roast Beef Bar, Brighton Racecourse, 8pm. Harold Lunson G3WR on Brighton 501100.

Trowbridge & District ARC have the Judging of Constructor Cup Entries on November 8 and a Social Evening on the 22nd. TA HQ, Bythesea Rd, 8pm. Ian Carter GOGRI on Bratton 830383.

Wimbledon & District ARS have a Surplus Equipment Sale on October 27 and Fibre Optics G4AWZ on November 10. 2nd & last Fridays, 7.30pm in St. Andrews Church Hall, Herbert Rd, London SW19. Nick Lawlor G6AJY on 01-330 2703.

Loughton & District ARS have How not to Write Computer Programs G1DJI on November 3 and a Junk Sale, 10% to club funds on the 17th. Room 14 of Loughton Hall, Rectory Lane, 7.45pm. John Ray G8DZH on 01-508 3434 (after 7pm).

Wirral ARS have a Chairmans Night on November 1. 1st & 3rd Wednesdays, 7.45pm at Ivy Farm, Arrowe Park Rd, Birkenhead (opp Landican Cemetry Gates). Alec Seed G3FOO on 051-644 6094.

Bath & District ARC have HF Night on the Air on November 8 and a Video Night on the 22nd. Alternate Wednesdays, 8pm at Englishcombe Inn, Englishcombe Lane. Eric G4GEV on Combe Down 832156.

Cheshunt & District ARC have Natter Nights on November 1/15,

a Junk Sale on the 8th and their AGM on the 22nd. Wednesdays, 8pm at The Church Room, Church Lane, Wormley. Roger G4OAA on Hoddesdon 464795.

Thornbury & District ARC have an Amateur Radio Video on November 1 and Project Evening on the 15th. 1st & 3rd Wednesdays, 7.30pm in the United Reform Church, Chapel St. Tom Cromack G0FGI at Rose Cottage, The Naite, Oldbury-on-Severn, Bristol, Avon BS12 1RU.

Nene Valley RC meet Wednesdays, 8pm at the Prince of Wales Pub House, Well St., Finedon. November 15 is a Home Brew Competition. M. P. Byles G6UWS on Wellingborough 71189.

Todmorden & District ARS have Sun, Earth and Radio G3LEQ on November 6 and a Natter Night on the 20th. Queen Hotel, 8pm. Mrs E. Tyler G0AEC on Halifax 882038.

Darenth Valley RS have a Natter Night on November 8 and DF Hunts - talk & film by G4CDM of Dartford Heath Direction-Finding Club on the 22nd. 2nd & 4th Wednesdays, 8pm at Crockenhill Village Hall, Nr Swanley, Kent. Sheila Hillman G1NMX on Orpington 26951.

Dragon ARC have a Film Night on November 6 and Sale of Surplus Equipment on the 20th. 1st & 3rd Mondays, 7.30pm at the Four Crosses, Menai Bridge. Tony Rees on Bethesda 600963.

Farnborough & District RS have a Surplus Equipment Sale on November 8 and their AGM on the 22nd. 2nd & 4th Wednesdays, 7.30pm at the Railway Enthusiasts Club Premises, off Hawley Lane. Tim FitzGerald G4UQE on Camberley 29231.

Fylde ARS have an Equipment Sale of November 9 and a Construction Competition on the 23rd. 2nd & 4th Thursdays at South Shore Tennis Club in Midgeland Lane. Frank Whitehead G4CSA on St. Annes 720867.

Mid-Warwickshire ARS meet 2nd & 4th Tuesdays, 8pm at 61 Emscote Rd, Warwick (St. Johns Ambulance HQ). November 14 is an RSGB Video Night GOGLU. Mike Newell G1HGD on Kenilworth 513073.

Lothians RS have a Junk Sale on November 8 and talk by GM4DIJ on the 22nd. 2nd & 4th Wednesdays at Orwell Lodge Hotel, Polwarth Terrace, 7.30pm. P. J. Dick GM4DTH at 21 West Maitland St., Edinburgh EH12 5EA.

FIRST AID

Nagesh Upadhyaya is looking for information on the communications blackout that occured on the h.f. band on August 16 from 0100 to 0500UTC. Nagesh Upadhyaya VU2NUD, Technical Physics ISRO, Bangalore, India.

A circuit diagram for a GEC BRT402D receiver is being sought by Mr S.J. Coines, 62 Furnival Street, Crewe CW2 7LH. If you can help, please drop him a line.

John Vernon has been looking for a ZX Spectrum program for the OSCAR satellites. He has been given some programs but cannot adapt them for the Spectrum, can anyone

If "First Aid" can help you with a radio query or a search for information, drop us a line and it will be published in the next available issue of *SWM*. Make sure you send us enough information for other readers to contact you.

help? John Vernon, 9 Waterson Avenue, Moston, Manchester M10 9BY.

In May 1983, Brookes Electronics Ltd advertised their FDU7 - a frequency display unit to replace the dial on an FRG-7. Mr Whayman fitted this and until now it has been satisfactory. Now only the hundreds digit is indicating, erratically "0" or "9" with or

without a signal input. He can't find Brookes Electronics any longer, can anyone help with either their address or how it works? J. Whayman. 95 Elizabeth Avenue, Little Chalfont, Amersham, Bucks HP6 6RS.

Peter Wessels would like to construct his own spark transmitter and coherer detector. Does anyone has construction details about these subjects, or does anyone know the titles of suitable books? He is also looking for a circuit diagram of a Novak valved receiver, probably from the 1950s. Peter Wessels PA3FLG, Middelstraat 20, Nieuw Beijerland, 3264-ZH Holland.

TRADING POST

FOR SALE ICS Fax 1 terminal and SC1200 printer, both in very good condition, allows demodulation of Fax and some RTTY, both for first offer of £250. Paul Harrison. Tel: Blackburn 582546.

FOR SALE £650 - complete RTTY, Morse etc., station Tono 550 terminal. Kenwood R2000, 14in v.d.u. p.s.u. also Klingenfuss *Guide to Utility Stations* and many more books. Mr J. Wingrove, 114 Wakehurst Rd, London SW11 6BT, Tel: 01-228 4835.

FOR SALE Trio TM-211E v.h.f. compact mobile £220. Yaesu FT-73R u.h.f. handy with two NiCad packs £170. MR-4099 world band synthesised RX 150kHz-30MHz. All boxed. C. Edwards. Tel: Swansea 467384.

FOR SALE Realistic PRO-34 200 channel hand-held scanner, £175. Realistic PRO-32 200 channel hand-held scanner, £120. Both as new. Mr Oakton, Tel: Poole 673384.

FOR SALE Icom ICR-7000 scanner £550. Perfect working order, reason for sale recent divorce. **Will swap** for AOR AR-2002 + £150. I. Spiers, 67 Skellery St, Butt Lane, Stoke-on-Trent ST7 1NW. Tel: Stoke-on-Trent 446709.

FOR SALE New, one month old, Sony ICF PRO-80, 150kHz-108MHz, 115.15-223MHz, boxed, never been used, receipt. £200. J. Havard, 5 Broughton St., Preston, Lancs PR1 7US. Tel: Preston 736302 after 6pm.

FOR SALÉ ARA-30, 2 months old, £50 o.n.o. Timestep weather satellite réceiver, dish colour framestore, down-converter, pre-amp and instructions, £385 o.v.n.o. Genuine reason for sale, buyer collects. Graham Cockshutt. Tel: Sheffield 351709 between 6pm and 8pm.

FOR SALE KW-2000E in superb clean condition, complete with handbook, mic, phones, re-aligned and checked for sale, £250 o.n.o. Paul Cullen. Tel: Winkfield Row, Berks 885656 days or Yateley 879115 evenings.

FOR SALE Yaesu FRG-8800 communications receiver fitted with FRV-8800 v.h.f. converter, excellent condition, manual included, £400. Arthur Boston. Tel: 051-259 2456.

CLEARANCE Offers for, 18 AVT/WB all-band h.f. vertical. AR-40 rotator, little used. All-band h.f. trap dipole, new. Small a.t.u. with s.w.r. metering. 144MHz collinear, new. 144MHz groundplane AM10D Cambridge. Paul Cullen. Tel:Winkfield Row, Berks 885656 days or Yateley 879115 evenings.

WANTED Yaesu FR-400DX Receiver, genuine enthusiast, appearance not important if working. Reasonable price. E. Rowe, 11 Thorstone Drive, Irby, Wirral, Merseyside L61 4XR. Tel: 051-648 3031.

FOR SALE Decode with Spectrum 128+2, fitted mic/ear, in/out sockets, Epson P80 printer, programs include RX4 for c.w., RTTY, SSTV, AMTOR, J&P FAX with sync module, cost new £420, offers. Mr M. Hajdukiewicz. Tel: Frampton Mansell, Glos 76488.

FOR SALE Drake 2-B with I.s. Q/mult £160. Radio & Television Servicing 1967-1976 £12. Ferranti a.c. test set with two dials. Collectors £10. AVO 8X as new with case £70. C. M. Lindars. Tel: Crewkerne 76143.

FOR SALE Trio Kenwood R2000, hardly used and in immaculate condition, closest examination welcomed. Reason for sale return to model engineering. Prefer buyer collects, £425 (cost £595). Edgar Lane. Tel: Thanet, Kent 45561.

FOR SALE Grundig International 400 (manuals) superbradio £140 o.n.o. Eddystone 940 500kHz-30MHz good condx overhauled £120 o.n.o. Ten Tec Century 22 c.w. transceiver £250 o.n.o. T. Wood G4MIZ Tel: Haywards Heath, West Sussex 241567.

FOR SALE Icom R71E communication receiver, f.m. unit fitted, as new, boxed, £600 o.n.o. Icom IC3200E 144/430MHz dual-band, v.g.c. £275. Consider part-ex. Icom R7000, log-periodic beam, £35. Spectrum 128K computer £55. Tel: Dunstable, Beds 668648.

FOR SALE Receiver R209 ex-WD, with instruction book and 12V powerlead, 1-20MHz fully waterproof. **Wanted** C11 ex-MOD transmitter.R.Butlin.Tel:Wolverhampton 338316

FOR SALE Realistic PRO-2003 a.m./f.m. scanner, 68-88, 108-136, 138-174, 410-512MHz, fifty memories, as new with manual, £125 o.n.o. Mr A. Goold. Tel: Bedford 852642 evenings.

EXCHANGE my Uniden UBC-200 XLT handheld scanner, only two months old. **For** Trio R600 or Yaesu FRG-7700 gen. cov. RX or w.h.y? Trevor Binns. Tel: Halifax 361635.

FOR SALE Racal RA17 0.5-30MHz, 30 45ft band on film scale, 6 band widths 100Hz - 8.5kHz, b.f.o., xtal cal, tuning meter, int. speaker, mounted vertically in wood cab on castors, £175 o.n.o. Reg Andre, 45 Covertside, West Kirkby, Wirral. Tel: 051-625 9006.

FOR SALE Yaesu FRG-8800, FRT-7700, FRV-8800 + YH77 headphones, manuals and boxes, covers 150kHz-30MHz + 118-174MHz, cost £800. Yours for £600 o.n.o. Delivery within 100 miles considered. G6XOU QTHR. Tel: Maldon, Essex 772418.

FOR SALE Matsui MR-4099 world-band receiver, with manual, as new, £60. I. Dewynter. Tel: 01-679 1477.

Write out your advertisement in BLOCK CAPITALS - up to a maximum of 30 words plus 12 words for your address - and send it, together with your payment of £2.30, to Trading Post, Short Wave Magazine, Enefco House, The Quay, Dorset BH15 1PP Advertisements will be published in the earliest available issue and SWM reserves the right to exclude any advertisement not complying with the rules. You must send the flash from this page, or your subscription number as proof of purchase of the magazine.

Advertisements from traders, apparent traders or for equipment which it is illegal to possess, use or which cannot be licensed in the UK will not be accepted.

SWM NOV 89 TP

When you are ready to graduate to real listening Look to Lowe



The R-2000 from Kenwood

150kHz-30MHz. SSB/AM/CW/FM VC-10 converter 118-174 MHz

R-2000 £595 VC-10 £162



The R-5000 from Kenwood

100kHz-30MHz. SSB/AM/CW/FM/FSK

VC-10 converter 118-174 MHz

R-5000 £875 VC-20 £167



The NRD-525 from JRC

Simply the best receiver you could buy . . . £1095

What do I mean by "When you are ready to graduate"? Well, like all hobbies or pastimes, short wave listening is a progressive hobby, and many people come to it almost by accident when they hear an unusual broadcast station on their ordinary domestic radio, particularly if the radio has a short wave band. Interest is aroused, and before long the listener begins to wonder why there are some signals he cannot resolve. He may well turn to the pages of Short Wave Magazine for advice, and become familiar with terms such as SSB, RTTY, selectivity, propagation, and so on.

It is at this point that our worthy listener takes his first step in upgrading his equipment, and comes out of primary education into more advanced listening. Many people at this same point rush along to their nearest High Street multiple retail store and buy what they are told is a "Short Wave Radio", bristling with push buttons and coloured knobs. Sadly, the so-called "Short Wave Radio" is often no more than a domestic portable with a fancy front panel, and the performance when used for anything other than casual listening is no better than the old radio with which he started — in fact it's often worse.

So — these push button portables are excellent for taking on holiday, or carrying to the river bank during a fishing trip, but for real listening — no, no, no.

Our listener is about to graduate from the University of Short Wave Listening, and armed with the knowledge of what he really needs for his hobby will proceed to find a suitable receiver for his purposes. Now it is true that the cost of a properly designed short wave receiver will be higher than the domestic portables; but not so much higher as to be prohibitive, and by going to a specialist (and I mean a true specialist, not someone who talks about "Tranny Radios"), the listener will get good advice based on years of experience in the field, and access to not only new receivers but usually a range of guaranteed second hand units as well. The specialist will also stock and sell a full range of necessary accessories, ranging from simple aerial insulators to complex morse and RTTY decoders for more advanced enthusiasts.

You may get the impression that I am referring to Lowe Electronics when I talk about a specialist dealer, and of course I am. After 25 years of specialising, it is generally accepted that we are without equal, and this is re-inforced by the fact that we have been appointed by so many leading manufacturers to represent their products. As a final point, how many other companies in the UK have designed, built, and sold a real short wave receiver to 17 countries around the world. WE HAVE.

The receivers shown on this page are representative of the best in the world, and are on show at all our branches and at selected dealers throughout the UK. For full information on how to choose your short wave radio, just send off for our "Listeners Guide" (details below), or call and ask. We are happy to help, and we know what we are talking about.

FREE

Send £1 to cover the postage and we will send you, by return of post, your FREE copy of "THE LISTENER'S GUIDE" (2nd edition), a commonsense look at radio listening on the LF, MF and HF bands. Its unique style will, I am sure, result in a "good read" but underneath the humour lies a wealth of experience and expertise. You will also receive detailed leaflets on our range of receivers and a copy of our current price list.

LOWE ELECTRONICS LIMITED

Chesterfield Road, Matlock, Derbyshire DE4 5LE Telephone 0629 580800 (4 lines) Fax 580020 Telex 377482

25 YEARS IN SHORTWAVE

There has never been a more exciting time for the VHF listener than right now. With the leading manufacturers making VHF and UHF receivers, and using microprocessor control which would have been impossible even five years ago, the keen listener can carry in his pocket the kind of receiving power that used to take up a nineteen inch rack, and consume enough electricity to light a small house.

We at Lowe Electonics have made it our task to seek out the best of these amazing radios, and bring them to you at attractive prices. We are the sole factory appointed importers for Signal, AOR, and WIN; all of whom represent the very best in scanning monitor receiver design and manufacture, and we show a small selection on this page. Not only do we stock and sell all these radios, we also offer you the best advice in the business, and we carry a full range of listeners' accessories from a humble egg insulator to RTTY and Morse decoders.

Let's start with what is acknowledged to be the finest wide range monitor receiver ever made; the AR-2002 from AOR. This receives in all modes, on frequencies from 25 to 550MHz, and also from 800 to 1300MHz, so there isn't much you cannot receive: airband both VHF and UHF, marine, amateur, FM broadcasts and TV sound, cellular radio, land mobile radio and so on. The AR-2002 is in use in professional installations all over the world, but is available at a price that the amateur can afford.






The established favourite hand held scanner from AOR is the AR-800E. This mighty midget covers 75-105, 118-174, 406-495, and 830-950MHz, and you can have AM or FM reception on any frequency in the tuning range. 20 memories, scanning, frequency searching, all the facilities you need, and it comes complete with rechargeable batteries, mains charger, and flexy aerial for an attractive price of only £199.

Brand new from AOR is the AR-900; a delightful hand held scanner with more than a hint of airband in its specification. AM/FM reception in the bands 108-136MHz, 137-174MHz, 220-280MHz, 300-380MHz, 406-470MHz, and 830-950MHz, give the AR-900 a wide appeal, particularly to the UHF airband listener. New slim and elegant styling, an attractive price, and a wide range of facilities including 100 memory channels make the AR-900 unbeatable in the market.

AR-900 £235 Carr. £8 (Securicor) Signal Communications have always specialised in receivers for the airband, and we have often said that Mr. Hayakawa is one of those rare men who truly understand how to design VHF AM receivers. The audio quality which comes from any Signal airband receiver is outstandingly good, and the operating facilities are equally excellent. Top of the Signal range is the R-535, which covers not only the VHF airband from 108 to 136MHz (also 136 to 143MHz), but also the UHF airband from 220 to 380MHz. No less than 60 memory channels can store any frequency within the range of the receiver, and scanning takes place at very high speed, so you don't miss any of the action.



R-535 £249

Carr. £8 (Securicor)

Signal also make the ideal starter receiver, the R-537S, which combines fully tunable operation for searching around the VHF band and two channel crystal control for spot-on accuracy when you need it. A special version of the R-537S is in use by most parachute clubs where the instructor can talk directly to a falling pupil — helps to advise them that they should have opened the 'chute.

Our most successful airband receiver has been without doubt the WIN-108. Designed to incorporate all the features asked for by UK users over the years, the WIN-108 is the most convenient, powerful, and feature packed dedicated VHF airband receiver ever made available. Simply cannot be described in this space, but details of the WIN-108 and all our other models are available on request, enclosing £1 to cover post and packing. You will also receive our "Listeners' Guide" and "Airband Guide" free of charge.

Send right away, and see why you should "look to Lowe" for all your listening requirements.



R-537 £69.51 Carr. £8 (Securicor)



WIN-108.....£175 Carr. £8 (Securicor)

Shops in **GLASGOW** Telephone 041-945 2626, **DARLINGTON** Telephone 0325 486121, **CAMBRIDGE** Telephone 0223 311230, **BARRY** Telephone 0446 721304, **LONDON** Telephone 01-429 3256, **BOURNEMOUTH** Telephone 0202 577760 All branches are closed all day Monday.

RIGHT THE FIRST TIME

Rev. George Dobbs G3RJV Part 2

Building The Crystal Set

The practical circuit diagram for the crystal set is shown in Fig.2.1 while the layout diagram for building it is shown in Fig. 2.2a & b. Notice that the coil (inductor) is somewhat different from that shown in Fig. 1.3. The practical circuit has a tapped coil, that is a coil which has a connection coming from a point along the winding. The tapping has be introduced to aid matching with the detector part of the circuit. Impedance match, which is what this is, will be explained later in the series. It is sufficient to say here that the circuit works better with the diode (D1) connected a little away from the top of the coil.

Before the components are added to the Veroblock some preparation is required. Perhaps the most difficult part of this for the beginner is winding the coil on the ferrite rod. The coil is not wound directly onto the ferrite rod but onto a paper sleeve which can slide up and down the rod. Cut a piece of paper (typing paper or photocopying paper is fine) about 40 x 40mm and roll it into a tube around the ferrite rod. The paper which overlaps the first layer around the tube is glued (I used Pritt Stick glue) to hold the sleeve in place (see Fig. 2.2). Do not make the tube too tight as it should be able to slide along the rod with a gentle push

The coil is wound with 26s.w.g. (standard wire gauge) enamelled copper wire which can be bought in 2oz reels. The metric equivalent of 0.45mm diameter is also suitable. Begin the winding near one end of the paper sleeve. Allow at least 40mm of free end before the winding begins. Secure the start of the winding with a small piece of Sellotape and then begin winding a helical coil around the paper sleeve, placing the turns side by side. Keep the winding tight by holding the portion already wound with the thumb of the hand holding the rod. After 40 complete turns of the wire have been made, secure the end with another small piece of Sellotape.

The tapping is now made. Pull out about 80mm of wire and loop it back on itself and then twist the loop to form the tapping point (see Fig. 2.2a). Complete the winding by making a further 20 turns of the coil. The end of the coil is also secured with a piece of Sellotape. It is possible at this stage to make the winding more secure by adding a coating of polystrene modelling glue over the whole winding. The old seasoned constructors often use a layer of beeswax, melted with a soldering iron to secure coil windings. It should still be possible to slide the paper sleeve, with its winding, along the ferrite rod.

The wire is enamelled, that is, it has a coating of varnish to prevent short circuits between the turns as they touch. This

Here is all the practical help needed to get you building your first crystal set - what you need and how to put it all together.

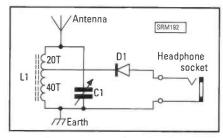


Fig. 2.1

means that no electrical contact can be made to the wire until the enamel coating is removed. So, using a pen knife, or modelling knife, carefully scrape the enamel coating off of about 10mm of the free ends of the winding. Remember to rotate the wire to remove the enamel all around its surface. Cut the loop at the end of the tapped wire, making a pair of twisted wires and also remove the enamel from these ends. The tuning coil is now ready.

Wire connections have to be made to the variable capacitor. Ideally these should be soldered onto the tags on the capacitor but at this stage in the series soldering has not been introduced. Suitable wire for these connections, and the link connections on the Veroblock, is bare or tinned copper wire of about 22s.w.g. If this is not available, use 5A

fuse wire or remove the pvc coating from single strand "bell wire". The connections for the variable capacitor are shown in Fig. 2.2. Simply twist a little of the copper wire around the two usable tags and leave about 20 or 30mm of spare wire. A 3.5mm mono socket is required for the crystal earpiece and a similar wire connection can be made to the solder tags of this socket.

The crystal set is build as shown in Fig. 2.2(b) on a Veroblock. In my prototype a front panel was used for the Veroblock. The panels are supplied with holes for mounting controls and the variable capacitor was mounted in the centre large slotted hole. The control shaft passes through the hole but two small holes have to be drilled on either side to take 3mm screws (M3, 6mm long) to hold the capacitor. The quarter inch shaft on the variable capacitor takes a standard control knob. In the prototype the ferrite rod and coil were mounted on top of the variable capacitor casing and held in place with a blob of Blutack.

Hints and Tips

When building the Crystal Set, remember the following points:

The wires must be pushed into the CORRECT HOLES

Push the wires firmly into the hole. A very gentle pull will show if the connection has been properly made.

The holes shown linked are joined underneath the board but there is a gap down the centre of the Veroblock. D1 goes across that gap and a link wire on Line 13 in Fig. 2.2b.

The ends of the coil winding wire

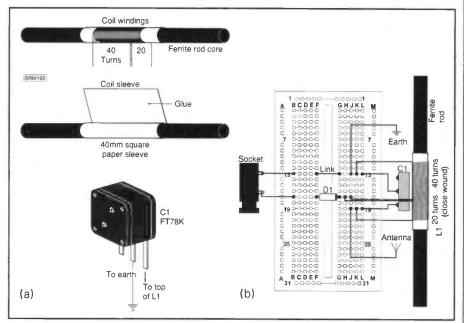


Fig. 2.2: (a) Coil winding and tuning capacitor details. (b) Layout and wiring diagram of the complete crystal set.

RIGHT THE FIRST TIME

must be scraped clean of enamel (bright copper) before insertion.

The two wires left after the coil tapping point has been cut and the enamel removed are pushed into adjacent connecting holes (Line 17 in Fig. 2.2b)

Check the completed Veroblock against the circuit diagram in Fig. 2.1, following the connections between the components on the circuit, not forgetting, of course, the underboard links.

Useful Addresses

Maplin Electronics, P.O. Box 3, Rayleigh, Essex. SS6 8LR. Tel: (0702) 554161 Catalogue is available from W.H. Smith.

Electrovalue Ltd, 28 St. Judes Road, Englefield Green, Egham, Surrey TW20 0HB. Tel: (0784) 33603. Catalogue is available free on request.

Crystal Set Parts List

| | Component | Electrovalue | Maplin |
|----|--------------------------------|---------------|--------|
| C1 | Variable Tuning Capacitor | F118G | FT78K |
| D1 | Germanium Diode AA119 | AA118 | QB00A |
| L1 | Ferrite Rod 100 x 8mm dia. | 5"x3/8" | YG22Y |
| PH | Crystal Earpiece | C3.5 | LB25C |
| | Veroblock and Panel | 21092 + 22276 | YL11M |
| | 3.5mm Mono Socket | LS35 | HF82D |
| | Enamelled Copper Wire 26s.w.g. | EC222 | BL27E |
| | Tinned Copper Wire 22s.w.g. | TC422 | BL14Q |
| | Antenna & Earth (See text) | | |

| | Abbreviations | kHz MHz | kilohertz megahertz |
|------|---------------------|------------|------------------------|
| A | ampere | mm | millimetre |
| a.c. | alternating current | OZ | ounce |
| d.c. | direct current | pvc | poly-vinyl-chloride |
| Hz | hertz | s.w.g. | standard wire gauge |

Frequency & Wavelength

We speak of RADIO WAVES and they are, indeed, waves because the radio signal is an a.c. (Alternating Current) Signal. A battery supplies d.c. (Direct Current) electricity. It has two POLARITIES which are called POSITIVE and NEGATIVE. An a.c. supply (e.g. domestic electricity) alternates between positive and negative. We might say it "waves about" or OSCILLATES between the two polarities. It could be compared with the oscillation of a pendulum: the pendulum oscillates between left and right, the a.c. signal oscillates between positive and negative.

The drawing shows a diagramatical representation of the movement of the a.c. signal: the centre line is zero, the top is positive and the bottom is negative. The wave shown is a SINE WAVE, the purest form of oscillation but there are many other waveforms.

Each complete movement from zero to the positive peak through zero to the negative peak and back to zero again is called a complete CYCLE. The number of cycles which occur in one second is called the FREQUENCY of the oscillation. If it

takes one second to go through one cycle, then the frequency is 1 cycle per second: called one HERTZ after the famous German physicist and written "1Hz".

Radio waves travel very quickly: three hundred million metres every second (300000000m/s). They also oscillate very quickly, so quickly that the frequency is expressed in thousands (kilohertz: kHz) or millions (Megahertz: MHz) of Hertz. There are two common ways to locate a radio signal, it can be measured in frequency or wavelength.

The frequency is the number of cycles of oscillation per second (Hz)

The wavelength is how far the signal has travelled during the execution of one cycle. The relationship between the two is simple. Take the speed (velocity)

Sinewave SRM194

Axis

1 cycle

of the radio waves and divide it by the number of cycles which occur in a second and the result is the wavelength of the radio signal.

The simplest example is a radio signal with a frequency of 1MHz (1000000Hz):

Velocity = 30000000m/s Frequency 1000000 Hz

= 300 metres

So a frequency of 1MHz is the same as a wavelength of 300 metres.

Usually these days radio sets are calibrated in kHz or MHz but some of the older sets may have "metres" which indicates the use of wavelength. The conversion is easy, as you will be able to see from the calculation above:

Frequency (in MHz) = wavelength (in metres) divided by 300.

Wavelength (in metres) = 300 divided by the frequency (in MHz). When using kHz: 1000kHz = 1Mz. To put this into perspective:

The Medium Wave Broadcast Band covers 545 to 1580 kHz or 190 to 550 metres.

Radio 4 on Long Wave is 198kHz or 1500 metres.

ICF 5100 SMALL MULTIBAND RADIO £69.95


SW5 15.0- 15.5MHz SW4 11.6-12.1MHz SW3 9.4 - 9.9MHz SW2 5.85 - 6.35MHz SW1 3.7-4.2MHz FM/MW/SW/x7

* LED tuning Indicator SW6 17.55 - 18.05MHz

* Built-in speaker

*Black Finish * Size: 144 × 76 × 25mm

*Weight: 245g (inc. batteries) * Power: 2 × AA batteries, 3V DC (AC adaptor ACD 2M and DC car cord DCC 127A op.)



ICF 7601 SMALL MULTIBAND RADIO £89.95

- *FM/MW/SW 1.10 (7601), FM/LW/MW/SW 1.9 (7601L) 12 band reception * Dual conversion circuit for all SW bands
- * AM sensitivity switch (DX/LOCAL) * Electrical feather touch power and band switch
- * LED tuning indicator
- * REC OUT/DC IN earphone jack
- * Large (7.7cm) speaker antenna supplied built in SW compact
- * Size 192 × 122 × 35 * Weight 570g



ICF 7600 DA MULTIBAND RADIO £ 129.95

WITH DIGITAL PRECISION AND ANALOGUE SIMPLICITY

- *Easy to use shortwave radio *FM/MW/LW/SW (12 bands)
- *Rotary tuning system *PLL synthesizer receiver
- *Dual conversion SW tuner * LCD frequency readout
- *Black Finish * LCD dial pointer * LCD band indicator
- *15 station presets *Built in clock *Sleep timer *Stand by **function**
- * Key protection compact aerial
 * Size 192 × * Rec. out socket

* Weight 607g

 117×32

* DC in socket

* Supplied

COMPONENTS CENTRE

7 Langley Road, Watford, Herts, England WD1 3PS DISTRIBUTORS OF HIGH QUALITY AUDIO & VIDEO ACCESSORIES Telephone: 0923 245335 Facsimile 0923 249787

Sony approved Short Wave Centre

ICF2001D


£299.95

ULTRA SOPHISTICATED DIGITAL MULTIBAND RADIO

- * Dual PLL synthesized circuitry * Analogue and 10 key tuning
- *32 memory presets * Full continuous waveband coverage AM 153-29995kHz; FM 76-108MHz; Air 116-136MHz
- * Digital clock * Programmable timer * Variable speed tuning
- * RF gain adjustment * Air band reception
- * Black finish * Synchronised detection system (SW)
- * External aerial socket
- * Supplied with waveband manual and shoulder strap

- * Size 288 × 159 × 52

* Weight 1.7Kg



- *Air band/FM/AM reception
- *Quartz PLL synthesizer digital tuning *Compact hand held design
- *Microprosessor control of direct, scan, preset tuning, plus the program, priority and delayed scan functions for AIR band
- *30 station preset memory (10 per band)
- *Front panel oval speaker
- *Rubber booted helical antenna
- *Carrying belt and earphone
- *Size 80 × 166 × 48 *Weight 600g

welcome M.T.T.F.S. 9.30-5.30. Phone add P/P £3.00 on all radios. Callers All sets guaranteed prices incl VAT. Please 0923) 245335



ICF PRO 80

£299.95

- *Super wide coverage (PRO 80_150-108MHz plus 115.15 - 223MHz)
- *Pro-feel 8 way tuning system
- * 40 station random preset memory
- *2 position AM selectivity SSB and narrow FM reception
- * Size 90 × 182 × 50

*Squelch Controller (auto and manual)

- * Weight 650g



£ 159.95

PLL SYNTHESIZED MULTIBAND DIGITAL RADIO

ICF7600 DS

- fine tune controls *Tone control External aerial socket *Rec. out *Full continuous waveband coverage 153- 29995kHz; FM *4 way tuning *10memory presets, 10key auto and manual scan 76— 108MHz *Direct frequency LCD readout *Single side band and
- * 12/24 hour LCD clock socket
- * 65 minute sleep timer * Supplied with
- * Size 179 × 117 × 31 case and wrist strap waveband manual,
- * Weight 640g (inc. batteries)

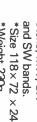


Now witness ICF SW 1. ICF SW 1E RADIO ONLY **ICFSW1S**


£149.95

£249.95

Sterio, MW, LW drift free signal into a global listening reception in FM tuning assures precise post. PL synthesized that turns any location multi band receiver compact cassette case size Sony's newly developed ultra







HOT-RODDING THE ICF-2001D

Steve Whitt Part 3

Reciprocal Mixing

A number of reviews of the 2001D, including the *RDI White Paper* [5], have commented that the receiver suffers from noticeable phase noise or reciprocal mixing problems. Indeed the *RDI White Paper* states that receiver dynamic range was unmeasurable due to local oscillator phase noise limitations.

Reciprocal mixing is a phenomenon that has only been generally appreciated in recent years, largely paralleling the widespread introduction of frequency synthesised oscillators into receivers.

An ideal local oscillator is a pure, single frequency used to mix the received r.f. signal down to the i.f. frequency. If the oscillator signal contains unwanted additional frequencies these will mix with unwanted r.f. signals to produce undesired signals in the i.f. Similarly, if the oscillator moves its frequency due to frequency instability or phase modulation, then the receiver will behave as if it is being continually retuned around the wanted frequency of reception; again interference results.

Serious Problems

The 2001D exhibits some very serious reciprocal mixing problems due to its decidely poor local oscillator spectrum. The unmodified output of the main local oscillator (VCO1) shown in Fig. 3.1 reveals the presence of massive, discrete sidebands at 25kHz intervals away from the oscillator centre frequency. These spectral components, generated by the phase detector in the p.l.l., will mix with signals separated by multiples of 25kHz from the station to which the receiver is notionally tuned. Although the problem was investigated in a laboratory, it readily manifests itself in real operation. The easiest way to observe reciprocal mixing

This month Steve Whitt looks at phase noise, or reciprocal mixing, problems and offers some practical solutions

in the 2001D is to tune into a very strong local signal on a generally quiet band (e.g. your m.w. local station received on an external antenna during daylight hours).

Under such circumstances try tuning the receiver slowly (with the DX/Local switch set to DX and the r.f. gain at maximum) to points 25, 50 and 75kHz either side of the strong signal, where weak spurious reception of the strong signal will probably be noticed. If this is the case, imagine you wanted to hear a weak signal on one of these adjacent frequencies then the chances are it will suffer interference from the strong signal. Since the interference is purely an artefact of the receiver the problem can be minimised by suppressing the undesired local oscillator sideband noise.

In the case of the 2001D this turns out to be possible through some simple modifications to the two phase locked loops used in the synthesiser; simple in principle but somewhat trickier in practice due to the cramped construction style of the receiver. This is one modification that should be left to the expert if you are at all unsure about your ability, since it involves adding three new capacitors to the receiver circuit in places where there is almost no available space!

Three new capacitors, Cx, Cy and Cz, are added to the p.l.l. filters located between the digital phase detectors and the voltage controlled oscillators in the frequency synthesiser. It is recommended that the following capacitors are used as space is at a premium.

Cx: 22nF from junction of R106, R113 & R118 to ground

Cy: 470pF from gate of Q22 to ground; Cz: 470pF from gate of Q31 to ground;

All three capacitors should be subminiature ceramics rated at 16V or more. As the values are not too critical 20 per cent tolerance components will suffice.

Before attempting this somewhat tricky modification you would be justified in asking how much improvement is possible. Fig. 3.2 shows the spectrum of the local oscillator after modification revealing that the discrete sidebands have been reduced by at least 25 to 30dB. This means that interference due to reciprocal mixing heard at 25kHz multiples off channel will be reduced by a similar amount. Whereas the original unmodified receiver could easily be made to demonstrate this problem outside the laboratory, field operation of the upgraded 2001D confirms that a dramatic improvement has been made.

Recommended Reading

[5] RDI Evaluates the Sony ICF2010/ICF-2001D Receiver - by Lawrence Magne; published by Radio Database International, March 1987.

| | Abbreviations | |
|---|---|--|
| dB DX i.f. kHz m.w. MHz nF p.l.l. pF r.f. V | decibel long distance intermediate frequency kilohertz medium wave megahertz nanofarad phase locked loop picofarad radio frequency volt | |

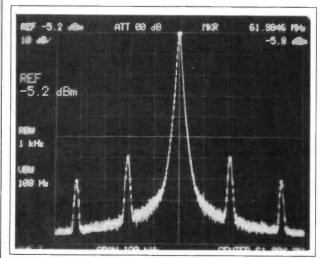


Fig. 3.1: Unmodified local oscillator spectrum. Scales: Horizontal 12kHz/div. Vertical 10dB/div. RX tuned to 6.15MHz; v.c.o. 61.995MHz.

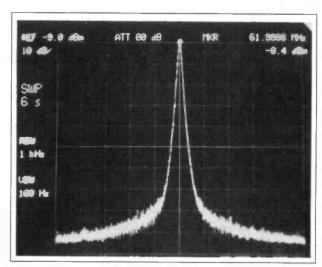


Fig. 3.2: The modified local oscillator spectrum. Scales: Horizontal 12kHz/div. Vertical 10dB/div. RX tuned to 6.15MHz; v.c.o. 61.995MHz.

YOUR ONE STOP LISTENER SERVICE!

Established 1973

HUGE STOCKS — BEST PRICES — GOOD BACKUP — FREE SECURICOR ALMOST EVERY ITEM IN THIS MAGAZINE FROM STOCK!

SONY AIR-7 HAND-HELD AM/FM 108-176MHz + LW/MW/FM UNBEATABLE VALUE

The best VHF monitor there is. That's a fact! 108-176MHz plus LW/MW/FM broadcast. Covers air, marine, PMR, etc. Covers air, marine, PMR, e LCD display, memories, scanning, lockout, priority. etc. Supplies are short but we are the UK's largest stockist. so check with us!



£227 FREE SECURICOR

SONY ICF2001D RECEIVER SUPER PORTABLE AM/SSB/C + AIR BAND COVERAGE

Described as "the best portable on the market" by a recent reviewer, it covers 150kHz-30MHz AM/SSB/CW plus AM VHF air band and FM broadcast. Memories scanning, etc. are all included. The SSB performance is superb and can match many base station receivers. 230/110V AC power supply included



SPECIAL £289 FREE SECURICOR

OTHER SONY PRODUCTS

| IFC7600DA Analogue SW receiver | £129.00 |
|---------------------------------------|---------------------|
| ICF SW1S Micro short wave receiver | £249.00 |
| ICF PR080 SW/VHF receiver | €299.00 |
| AN1 Active SW antenna | €49.00 |
| AN3 Vertical for Air-7 receiver | £45.00 |
| BP23 Ni-cad battery pack | £16.95 |
| ACD4 Mains PSU/charger | £19.95 |
| DCC 127A 12V car PSU | £24.95 |
| the Country of the section and do not | have enried numbers |

All our Sony stocks carry UK cards and do not have serial numbers etc removed from boxes

NEW **PANASONIC** RF-B65D **POCKET** SSB/AM SW RECEIVER



We are pleased to be able to announce the new Panasonic RF-B65D portable short wave receiver with AM & SSB. Measuring 198 x 118 x 33 mm it is highly compact, yet an excellent performer. Covering 153kHz to 30MHz plus FM broadcast it is ideal for the traveller. Electronic or manual tuning in 1kHz steps with SSB fine tune is a first in a receiver of this size. 36 memories, clock, and auto-scan add to its attractions. Supplied with AC adaptor, external antenna, case, etc., this is just the job for the bedroom, office or hotel.

£179 including free delivery

AOR 2002 SCANNER VHF/UHF MONITOR

From AOR the famous From AOR the famous VHF/UHF monitor that covers 26-1300MHz AM/FM. Highly compact. 230V or 12V DC with LCD. memories and scanning. Ideal for the serious user. A wide range of facilities and 230V AC or 12V DC.



£475 FREE SECURICOR

AT 1000

SWL

VHF/UHF AIRBAND MONITOR



SIGNAL R535 £249 Carr. Free

This latest receiver covers both civil and military bands.

Coverage is 108 143MHz & 220 380MHz AM. Featuring a 60 channel memory, the receiver will enable you to monitor virtually any air traffic. The 12 volt requirement makes it ideal for base, mobile or portable work

Bearcat BCX 200XLT £235

A popular handheld at a realistic price. Comes complete with ni-cad pack, mains charger and carry case. Frequency coverage is 66-88; 118-174; 406-512; 806-956MHz. 200 channel memory in banks with 10 priority channels and both scan and search modes. Rugged construction and well respected, as usual our customers get a genuine 12 month warranty. Free insured carriage this month!



AOR 900 SCANNER!

We are approved stockists of this latest model. Look at the range! AM/FM 108-174MHz /220-280MHz/ 300-380MHz/406-470MHz/830-950MHz. At last a decent monitor that covers military airband!

SHORT WAVE

LISTENER'S

CONFIDENTIAL **FREQUENCY LIST**

£235 + £2 p&p





This ATU has been designed for the SWL who wants the best out of his aerial system handles all forms of

£69 + £2.50 p&p

aerials and simple to install.

VHF-UHF

FREQUENCY GUIDE



The 1989 Short Wave Listeners Confidential Frequency List (previous editions published under the title UK Listeners' Confidential Frequency List) is now well established as the foremost economically priced guide to general world short wave frequencies. Published in the UK it is totally relevant to listeners resident in Europe, unlike some of the American publications costing much more! Superbly produced and laid out, you will find everything at your finger-tips. The first section contains some useful editorial and the main body contains world listings in frequency order. Large A4 format has been necessary to contain all the information and the manual runs to 160 pages! It's all there: broadcast, military, naval, air, shipping, press etc., with listings for CW, SSB, RTTY, TOR, FAX. Callsigns and time schedules are all included. Tremendous value, even the news media are purchasing it. In the unlikely event of you not being totally satisfied we offer a full refund if returned within 7 days of purchase. How's that for confidence!

£7.95 plus £1 post & packing.



famous airband guide published by Spa Publications. Not the normal budget kind of

by Spa Publications. Not the normal budget kind of publication produced by competitors on a home computer, this is professionally prepared and laid out. All the information is taken from official sources, both military and commercial, and is undoubtedly the most complete airband listing generally available for the UK enthusiast. There is plenty of editorial and explanations, photographs and of course very complete frequency listings. Entries are listed both alphabetically and numerically for cross checking. The list also includes company and airway frequencies. Essential reading for any airband enthusiast and a reference book that is great value. The news media and many sectors of the aircraft industry purchase it as a quick reference. What better recommendation! Now available from stock, this July 1989 edition is bang upto-date.

£5.95 Plus £1 Post & Packing

LISTENER ANTENNAS

| D 130N Discone 25-1300MHz | £82.00 (3.0) |
|---------------------------------|---------------|
| CLP5130 Log-peridic 105-1300MHz | £89.00 (3.00) |
| Revcone Discone 70-500 MHz | £32.95 (2.50) |
| Slim Jim 2m vertical | £8.95 (2.00) |
| G5RV 80-10m dipole 102ft | £16.95 (1.50) |
| G5RV 40-10m dipole 51ft | £14.95 (1.50) |
| Royal Blue Monopole 2-30MHz | £29.95 (3.00) |
| Sony AN-1 150kHz-30MHz | £49.00 (2.00) |
| Sony AN-3 VHF vertical | £45.00 (2.00) |
| Datong D370 Active antenna | £77.00 (2.00) |
| AT1000 ATU. 150kHz-30MHz | £69.00 (2.50) |
| AN3 3 way coax switch | £7.95 (1.50) |
| Airband Groundplane 118-136MHz | £19.95 (2.50) |
| PVC wire per metre | 0.20(1.00) |
| Egg insulators | 0.75 (0.20) |
| S0239 dipole centre insulators | £2.95 (0.75) |
| Self Amalgamating Tape | £5.95 (0.75) |
| FRA7700 Yaesu active antenna | £49.00 (2.00) |
| FRT7700 Rx ATU 1500kHz-30MHz | £59.00 (2.00) |

RECEIVERS (Free delivery)

| R5000 Short Wave 150kHz-30MHz | €875.000 |
|--|----------|
| R2000 Short Wave 150kHz-30MHz | €595.00 |
| VC20 VHF conv. for R5000 | £167.00 |
| VC10 VHF conv for R2000 | £161.95 |
| FRG8800 150kHz-30MHz | €639.00 |
| FRV8800 VHF converter | £100.00 |
| IC-R71 Short wave 150kHz-30MHz | €825.00 |
| Sony 7600DS Short wave | £159.00 |
| Sony ICF2001D band Short wave + air band | £299.00 |
| Lowe HF 225 Short wave | £395.00 |
| FRG9600 Scanner 60-950MHz | €499.00 |
| IC-R7000 Scanner 25-2000MHz | £957.00 |
| AOR 2002 Scanner 25-1300MHz | €475.00 |
| Sony Air-7 VHF scanner | £227.00 |
| Sony Pro-80 VHF + SW scanner | £299.00 |
| R537S Air band monitor | €69.50 |
| R535 Air band scanner | €249.00 |
| R528 Air band xtal scanner | £125.00 |
| WIN 108 Air band scanner | £175.00 |
| | |

NEW INSTANT "HP" BY MAIL ORDER

If you are unable to travel to us we can now offer excellent credit facilities by mail order. Simply write or telephone for application form and subject to acceptance, you will receive a "Waters & Stanton" instant credit card. After that you need only telephone your order for immediate despatch. Initial purchase is subject to 10% minimum deposit. From then on your repayments are flexible to suit your own pocket. And should you go into credit, then you will receive interest! Send for full details. Large SAE please.



RETAIL & MAIL ORDER 18-20 Main Road, Hockley, Essex SS5 4QS. Tel: (0702) 206835 204965 Visa and Access by telephone 24hr Answerphone

JUPITER **NEW WORLD LEADER IN SCANNERS?**

Don't take our word for it — read what Short Wave Magazine's Alan Gardener says:

"Sensitivity is very good" — "I like the simple method of keyboard entry" — "Good circuit design and 705MHz IF also helps to ensure freedom from unwanted image signals" — Referring to whip reception Alan Gardener said "I found it difficult to believe it was possible to receive some transmissions" — "I don't think I have had so much fun from using a scanner since I first got my hands on an AOR-2001" — "looks set to dominate the handheld scanner market in the immediate future" — If that does not convince you fully, then perhaps the specification will!

General Features

- Switchable AM/FM
- 25-550MHz & 800-1300MHz.
- Proper manual up/down electronic tuning.

- 100 memories in 5 banks of 20. Selective bank scanning. 10 programmable band segments.
- Priority channel.
- Any memory channel can be temporarily passed.
- Steps of 5, 10, 12.5, 25 or 30kHz.
- Auto frequency correction for step changes. Band Search or Memory Scan.

- Carrier or audio locking.
 Permanent/temporary hold
- Slow/Fast speed (20 steps per second).
- Battery saver circuit.
- Large speaker for good audio. BNC Socket.
- Proper English manual for UK market. Not an American import
- Key lock.
- Telescopic antenna.
- 12V DC or 240 Volts AC.

- Aerial attenuator switch.
 Size approx 7" × 2.5" × 1.5".
 Comprehensive LCD display with backlight.





- External 12V DC
- Internal: 4 x HP7 batts
- Telescopic whip
- BNC socket
- Carry strap Direct 12V charging
- Proper Handbook
- Illumination switch
- 12 month warranty

JUPITER BASE



- Keypad illumination
- Mobile mounting kit
- 12V Cigar lighter lead
- Comprehensive handbook





SPECIAL OFFER! FREE INSURED DELIVERY ON ORDERS PLACED THIS MONTH

FEATURES COMMON TO BOTH MODELS

Direct up/down control

A feature that most scanners do not have but should. Just punch in a frequency and use the up/down arrowed buttons to freely tune around the spectrum.

AF Scan

No more of those annoying blank carriers for the receiver to lock onto. Simply tell it to ignore silent carriers and it will.

One Button Memo Read

Just press one button and you are in the memory bank. Press up/down to move through the memory channels or use direct access to go straight to a memory.

Battery Saver

For long term single channel monitoring select this mode. The battery drain will be reduced dramatically, about the same as a car electric clock.

Skip Function

If you want to bypass a single memory channel or a whole block of memory channels, this can be done at the touch of a couple of buttons. Just tell the receiver what to ignore.

High Speed Scan

No other receiver offers a faster scan rate. The 20 steps per second means you can hunt through the spectrum quicker with this receiver than any other model.

Fast Memory Write

Enables you to quickly write into the memories, no need to select a number, the receiver finds the next empty memory.

User Friendly Search Programme You can search in either direction and change direction at the press of a button. Total agility with a speed that will amaze VOU.

Unique Multiband Programme

No less than 10 separate band segments can be stored in the receiver's memory. You can instantly select the band of your choice for closer inspection.

RETAIL ONLY 12 North Street, Hornchurch, Essex RM11 1QX Tel: (04024) 44765 **Open 6 Full Days**



LAKE ELECTRONICS TU1 Mk2 ATU KIT

Rev. George Dobbs G3RJV

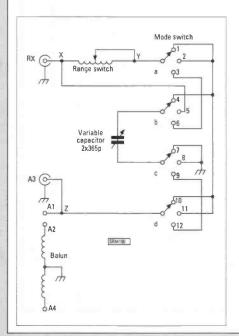
In the first issue of the "revamped" Short Wave Magazine, April 1987, I described the building of a simple L Match Antenna Tuner. Quite a number of readers did build it because several wrote to me about their results. In that article I stressed the importance of an a.t.u. for any short wave monitoring station. I said that using a receiver without an antenna tuner was "rather like forgetting to tie your shoe laces - you may get somewhere but it won't half be sloppy."

Recently I met a listener who claimed that, because he had restricted space, he had to use an active antenna. He was experiencing all manners of local interference problems. In fact, although he had a modest back garden, he would have been much better with a simple end-fed wire running down that garden and matched to his receiver with an a.t.u.


There are a number of commercial a.t.u.s available on the amateur radio market and most of them work very well: they ought to, there is very little electronics in an a.t.u.! My earlier article described how to build an a.t.u., but not every listener is an experienced constructor of electronic equipment.

Some time ago I was asked to look at an a.t.u. kit, the TU1, produced by Lake Electronics of Nottingham. I asked them not to send me a complete unit but to send the kit, so that I could build it up myself and test both its usefulness as a tuner and as a project that could be tackled by a non-experienced constructor.

My first reaction, on opening the kit, was that it contained good quality components. I spotted a Jackson Brothers variable capacitor and they are not cheap! The kit comes complete with everything that is required down to the last nut and bolt and an attractive case



An a.t.u. is an essential part of the short wave listeners station. George Dobbs reckons that the Lake TU1 is an antenna tuning unit kit that anyone can build.



completed with printed facias for the front and back panels. Nothing else is required to build this kit except a soldering iron and a few simple hand tools.

The Circuit

The circuit of the TU1 is based upon the L Match Tuner. The circuit diagram is shown in Fig. 1. The diagram may appear to be complex but this is only because switching options have been shown for three types of tuner. Essentially, the a.t.u. is very simple and contains only two components: a switched coil (or inductor) and a Variable Capacitor. One extra component provided is a Balun: a matching transformer for antennas which use balanced feeders. The use of a balanced feeder by short wave listeners is rare, it is more commonly used by amateur radio transmitting stations. It is possible to use the TU1 for low-powered transmissions and the balun could be used in this application.

The a.t.u. circuit without the switched options included is shown in Fig. 2. There are three modes. Fig. 2(a) is the conventional L match circuit used to match random end-fed lengths of wire to the typical 50Ω impedance found on most receiver inputs. Fig. 2(b) shows the L Match reversed. This configuration is useful for matching very long wires to a receiver. Fig. 2(c) shows a series tuned

Fig. 1: Circuit diagram of the a.t.u.

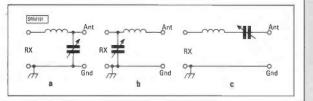
Fig. 2: (a) conventional L Match, (b) reversed L Match, (c) series tuned circuit. circuit which may be used in some cases of wide impedance mismatches between antenna and receiver. In most cases, the configuration in Fig. 2(a) will be required by the short wave listener.

Building the Kit

The absolute essential starting point for any electronic kit is being able to solder properly. Never expect good results from any home built equipment that has not been put together with good solder joints. Over the years I have "picked up the pieces" of many a failed electronic project and 99 per cent of the time the problems have been caused by bad solder joints. The kit does contain some good advice on how to solder but if in doubt, practice first before building the kit.

The kit does require quite a lot of soldering because the coil is made in an unusual way. It consists of four 20-way flexible cable forms which are soldered onto the provided printed circuit board in such a way that they make a 40-turn coil. Full and simple instructions are given for making this coil. If the instructions are followed with careful soldering, it is quite easy to make up this coil.

The constructional information given is good and well illustrated. Every connection to be made is described stage by stage and shown in a drawing. The beginner should have no difficulty



LAKE ELECTRONICS TU1 Mk2 ATU KIT

following the instructions and getting it right first time. Experience has shown that such kits are more often built incorrectly by someone who has some electronic construction experience and happily works along without following the full instructions. Electronic knowledge is not needed to build this kit.

The case does require a few holes to be drilled but these can be tackled with a normal household power drill. A full size drilling template is provided showing all the required drill sizes. I prefer to drill such holes slightly undersize, enlarging them to the correct size with a reamer.

Plastics facias are supplied for the front and back panel. These are quite easy to mount - if the instructions are followed. All the hardware, including knobs and sockets are provided. Building the TU1 is an easy, one evening job.


Results

Instructions are given for using the TU1 which can be used for random length wires, antennas with unbalanced coaxial feeder or, using the balun, antennas with balanced twin feeder.

Simple wire antennas do require tuning against earth. A good external earth will give the best results. Connect the earth (or GROUND or GND) terminal to the designated earth termination the receiver. Direct connection to the chassis of some types of receiver can be dangerous.

Working out the correct setting for particular frequencies is a matter of experimentation. A suggested method of determining the correct settings of the controls is given in the instructions. It is advisable to keep a note of the appropriate settings for preferred frequencies and bands for future use.

I tried the TU1 with two end fed wires: one just over 30 metres long, the other about 10 metres long. The TU1



coped well with both antennas at all frequencies from 3 to 30MHz. My chief interest is the amateur bands but I used it with my general coverage receiver on all the main broadcast bands and it worked well. I also tried the TU1 with my double antenna which has a balanced twin feeder. With the balun in the circuit, it tuned every amateur band from 3.5 to 30MHz. I also used it with a low power (5 watt) transceiver on 3.5 and 14MHz and had several successful contacts on both bands.

The TU1 is a successful Antenna Tuner Unit which will be most useful for the short wave listener or radio amateur who uses low power transmissions. The kit is of high quality and contains everything that is required to build the unit. The instructions are clear enough for a beginner to build the unit. I recommend the TU1 to those who do not want to buy a ready built commercial a.t.u. but are not experienced enough to make up an a.t.u. from scratch.

The TU1 is available from Lake Electronics, 7 Middleton Close, Nuthall, Nottingham NG16 1BX. Tel: (0602) 382509. The cost is £36.80 including postage within the UK. Full details may be had for a stamped, addressed envelope.

My thanks to **Lake Electronics** for supplying the kit for evaluation.

SHORT WAVE MAGAZINE PCB SERVICE

Printed circuit boards for SWM constructional projects are now available from the SWM PCB Service. The boards are made in 1.5mm glass-fibre and are fully tinned and drilled. All prices quoted in the table include Post and Packing and VAT for UK orders.

Orders and remittances should be sent to: PW Publishing Ltd, FREEPOST, Enefco House, The Quay, Poole, Dorset BH15 1PP, marking your envelope SWM PCB Service. Cheques should be crossed and made payable to PW Publishing Ltd.

When ordering please state the Article Title as well as the Board Number. Please print your name and address clearly in block capitals and do not enclose any other correspondence with your order. You may telephone your order using Access or Visa. A telephone answering machine will accept your order outside office hours.

Please allow 28 days for delivery. Only the p.c.b.s listed here are available.

| Board | Title of Article | Issue | Price £ |
|-------|---|--------|---------|
| SR004 | PRO-2004 Modifications HF to VHF Converter Weather Satellite Reception Audio Filter | Oct 89 | p.o.a. |
| SR003 | | Aug 89 | 5.22 |
| SR002 | | Jun 88 | 3.88 |
| SR001 | | Jul 87 | 6.00 |

Telephone orders: (0202) 665524





SCANNING

Alan Gardener

Tiny Scanner From Icom

Well, we didn't have to wait long before another manufacturer announced their answer to the Jupiter II scanner featured in last month's column. I had been hearing rumours about another continuous coverage hand-held scanner for some time but the size and frequency coverage of the unit that was described to me seemed rather unbelievable. I almost choked on my cornflakes when I first saw the specification of Icom's proposed IC-R1 as featured in the "What's New" pages of last months SWM. I don't want to bore you by repeating all of the details but to my mind the most amazing aspects are a proposed frequency coverage of 150kHz to 1300MHz with selectable a.m., n.b.f.m. and w.b.f.m. and all in a case about the size of the recently announced IC-2S amateur hand-held transceiver which at just 50 x 100 x 25mm, is tiny!

Design

Producing such a receiver raises quite a lot of design problems particularly when you consider all of the circuitry that has to be crammed into such a small package. Icom must be considering using some very innovative construction techniques to achieve the required component packing density.

Another problem is one of power consumption, most designs of frequency synthesisers (one of the most important circuits in continuous coverage scanners) draw quite a large amount of current from the power supply. This is not too big a problem when the power source is a car battery or mains supply but tends to be a limiting factor when only a small battery pack is available. Yet another question that springs to mind is what sort of antenna will be supplied with the receiver? It is going to be particularly difficult to produce an antenna that is capable of giving good performance over such a large frequency range without dwarfing such a small package. Let's hope that this model makes it beyond the prototype stage and appears in the dealers showrooms - I eagerly await the first sighting, which if rumours are to be believed, may not be that far away.

If this wasn't enough Icom have also announced the IC-R100 mobile/base station scanner covering 100kHz to 1856MHz and an h.f. receiver, the IC-R72, covering 100kHz to 30MHz. It all seems rather like Icom making plans towards total domination of the short wave listening market, a fact that is likely to be emphasised by very competitive pricing.

This would seem to leave Icom's traditional competitors some way behind in the scanning market. Both Kenwood and Yaesu seem reluctant to update

This month Alan takes a look at Icom's proposal for a hand-held scanner. He also has news of expansion in the cellular telephone system and continues ever upwards in his review of the radio spectrum.

their existing models, both of which have been available for some time now - or perhaps I will be in for another surprise!

CT2 Cordless Phones

The new CT2 cordless telephone service finally seems to be getting underway around a year later than expected, due to problems with certain aspects of the system. CT2 is intended to be a halfway house between the current generation of cordless and cellular telephones. The system uses a digital method of speech transmission which permits greater usage of the 40 channels allocated between 864-868MHz than would be possible with conventional analogue modulation techniques. The first base stations have already been installed in London with Manchester Birmingham to follow shortly. The range of each base station is likely only to be in the region of a few hundred yards with both base and handset operating on the same frequency. The system uses a novel digital "ping-pong" technique to quickly switch between transmit and receive. This gives the user the impression of a normal two-way telephone conversation, whilst at the same time, providing a high degree of protection against eavesdropping.

Cellular Expansion

The success of the cellular telephone system has led to peak-time congestion problems in Central London. The situation has improved slightly by the government releasing extra channels to each of the system operators just for use in the London area. These channels are referred to as ETACS (Extended Total Access Communications System) and were in a block of frequencies used by the Ministry of Defence for various purposes around the country. The cellular services being permitted to use 915-933MHz for their base station transmit frequencies paired with receive frequencies at 870-888MHz.

Cellular telephones are proving so popular that ETACS channels are now being allocated in areas outside London. This is particularly true along major routes from the city, with several new sites being commissioned each month. In a way the success of the system is proving

to be it's own downfall as it was anticipated that the introduction of the next generation of digital cellphones would have started by the time demand had reached the present level, thus relieving some of the strain on the network. The new Pan-European Digital Cellular System known as GSM (Groupe Special Mobile) is still a few years away but pressure must now be on to speed up development. Two bands of frequencies at 905-915 and 950-960MHz have been set aside for the new system and, as time goes by, increasing pressure may well be put on the government to release these frequencies temporarily to the existing cellular operators. If this was to happen it would of course make introduction of the new digital system more difficult, not to mention the reaction it would cause amongst the other European countries involved in the project.

System 4 Closure

Isn't it always the way! - No sooner had I said in the August *SWM* that BT's System 4 (the predecessor of the cellular telephone service) was to remain operational for the next few years than I hear details of its closure.

This is due to the rapid expansion of the cellular network which now serves the majority of the areas originally covered by System 4.

It is intended that all the System 4 zones in England and Wales will close down in July 1990, with Scotland following in the next year. Remaining users of the system will be offered a trade-in package to help them to change over to the cellular system.

Closure of the system will leave two very useful chunks of the radio spectrum (158.525-159.925MHz and 163.025-164.425MHz) in BT's hands. Quite what they intend to do with it remains a bit of a mystery, however I would guess whatever is decided upon will be based on the very extensive network of System 4 base stations already in existence. Perhaps BT will announce a service to compete with the trunked networks in Band III, or alternatively, offer some form of digital electronic mail service, similar to ones now being introduced in the US. I await BT's press release with interest.


Oops

A small error slipped into the August column when I referred to the v.h.f. marine band "Marina" channel as 156.850MHz, it should of course have been 157.850MHz.

My thanks to the eagle-eyed readers who pointed this out to me - nice to hear that you enjoy reading the column so much!

OCTOBER 1989

NEWS



- Over 3000 product lines
- Many new kits including **RF Frequency Counter** 2 Power Supplies 3.5MHz Converter
- Construction feature -2 watt Stereo Amp
- Latest Books
- Competition £180 **Audio Signal Generator** as 1st Prize
- £10 worth of Discount Vouchers
- Full details of the new range of Multimeters.

Only £1.50 (inc p&p)

SALES COUNTERS AT:

Park Lane, Broxbourne. Herts EN10 7NQ. Telephone: (0992) 441306

53 Burrfields Road. Portsmouth, Hants PO3 5EB Telephone: (0705) 669021



Cirkit's new range of Digital Multimeters offer a quite unbeatable combination of features and value:



- Ranges include: frequency, capacitance and temperature
- Housed in strong ABS cases
- Overload protection on all ranges
- Full one year warranty
- 3½ digit, auto zero, auto polarity LCD, plus low batt indication
- 200 hour battery life
- All meters supplied with test leads, battery and manual

TM5315B

- Remarkable value
- 18 ranges
- 10A dc current

Price £19.99

dc volts: 200mV-1kV ac volts: 200V, 750V dc current: 200uA-10A

resistance: 200Ω - $20M\Omega$

Continuity and diode test Basic dc accuracy: ±0.8% Size: 128 × 72 × 33mm

TM5375

- Frequency measurement to 20MHz
- ac/dc current to 10A
- 24 ranges

Price £36.75

dc volts: 200mV-1kV ac volts: 200mV-750V dc current: 200uA-10A

ac current: 200uA-10A

Resistance: 200Ω - $20M\Omega$ Frequency: 2kHz-20MHz Continuity, diode and HFE test Basic dc accuracy ±0.5%

TM5365

- 30 ranges Frequency and
- capacitance measurement
- Compact size

dc volts: 200mV-1kV ac volts: 200mV-750V dc current: 200uA-10A

ac current: 200uA-10A

Resistance: 200Ω - $2000M\Omega$ Frequency: 2kHz-200kHz Capacitance: 2nF-20uF

Logic, continuity, diode and HFE test

Price £37.90

TM175

- Frequency measurement to 10MHz
- Capacitance measurement from 1pF to 20uF
- 39 ranges

dc volts: 200mV-1kV ac volts: 200mV-750V

dc current: 200uA-10A ac current: 200mA-10A Resistance: 200Ω - $2000M\Omega$

Capacitance: 2nF-20uF Frequency: 2kHz-10MHz Continuity, diode, HFE, logic & LED

test.

Price £57.49

TM135

- Temperature measurement Capacitance measurement
- 40 ranges

Price £45.95

dc volts: 200mV-1kV ac volts: 200mV-750V

dc volts: 200mV-1kV

ac volts: 200mV-750V

dc current: 200uA-10A

dc current: 200uA-10A ac current: 200uA-10A

Resistance: 200Ω - $2000M\Omega$ Temperature: 200°-750°C Capacitance: 2nF-20uF Diode, HFE and continuity test

Resistance: 200Ω - $2000M\Omega$

Basic dc accuracy ± 0.5%

Continuity, diode and HFE test

TM115

- 0.5% accuracy
- Transistor HFE test
- 26 ranges Price £33.60

Prices inc VAT. Please add 90p for p&p.





Cirkit Distribution Ltd.

Park Lane, Broxbourne, Herts EN10 7NQ. Telephone (0992) 444111.

GAREX ELECTRONICS WEATHER SATELLITE SYSTEMS

000000000

SPECTACULAR NEW ATARI ANIMATED SYSTEM

Garex are proud to announce that they are the first appointed dealer for this incredible new Timestep product. Following on from Timestep's phenomenal success in the education market a special low cost Atari ST version of their animation system is now available. Simply plug in your existing receiver to view amazing pictures. For the ultimate, add a Meteosat receiver for unbelievably smooth 14 frame animation that is completely automatic once set up. Just watch the clouds roll by New pictures are added twice an hour if required the oldest the clouds roll by! New pictures are added twice an hour if required, the oldest being discarded automatically. This sophisticated package will run on any Atari ST1040 and compatible colour monitor, comes complete with all software and colour-keyed Atari interface unit.

Optional 16 grey scale adaptor for colour monitor

£24.95
For those who would like a one-stop-shop, we offer the complete package of a

ready-to-run system:

Meteosal Dish and receiver, Atari interface unit, Grey scale adaptor, 14in Colour Monitor, Atari ST1040 computer, software (including demo-disc) AND, OF COURSE, ALL PLUGS AND CABLES.

On your doorstep £1,695.00

NEW COMMODORE "AMIGA" INTERFACE AND SOFTWARE

Superb high resolution pictures 600 pixels x 400 lines. Compatible with "PIXmate" THE fully featured image processing program. £299.00

COMPACT FRAME STORE SYSTEM

The basic MICROWAVE METEOSAT system, no complications, a complete plug in and go package requires no computer, no software, and can be up and running, including dish alignment within 10 minutes. Nothing more to buy: Dish, Microwave Receiver, Frame Store, 12in b/w Monitor AND ALL PLUGS AND CABLES. Designed by Timestep, supplied by Garex

SATELLITE ACCESSORIES

| Meteosat Receiver, Dish input and 2 watt audio output | £270.25 |
|--|---------|
| Meteosat Preamp, 15dB gain 0.6dB noise figure GaAs FET | £92.00 |
| NOAA 10 channel VHF Receiver | £155.25 |
| NOAA BASIC Turnstile antenna | £34.95 |
| NOAA BASIC Preamp, 3 pole filter, boxed, 14dB gain | £24.95 |
| SAE for full details and prices of other 'separates' | |
| * * * * | |

GAREX VHF RECEIVERS

- * A simple but versatile design capable of covering spot frequencies in the range 25-200MHz.
- * Excellent sensitivity (typically 0.4uV for 12dB SINAD)

 * Double superhet (10.7MHz and 455kHz IFs)

 * Choice of IF bandwidths from "W-SAT" to "12.5kHz" PMR standards.

- ★ The basic receiver is single channel crystal controlled.
- * Multichannel option.
- ★ 2 watt audio output stage having a low quiescent current
- * Requires 10-14v DC supply Size: 153 x 33 x 13mm PRICES Stock Versions: (fully assembled, aligned and tested boards) 6m, 4m, 2m and weather sat

Crystals extra, prices on request.

★ Mains power supply module Other frequencies, special options, cased versions

GAREX VHF PREAMPLIFIERS

* MINIATURE — GENERAL PURPOSE *
* Compact size: 34 x 9 x 15mm

★ Up to 26dB gain

* Can be made for any frequency in the range 40-200MHz * 3dB bandwidth ±3MHz (at 145MHz) * Input and output impedance 50 ohms

★ Low noise

£15.50

★ Saturated output +15dBm

★ 1dB compression ±10dBm ★ Supply voltage 8-17v DC at 5-10mA

Stock Versions (fully assembled, aligned and tested boards) 6m, 4m, 2m and

Airband 118-136MHz (reduced gain)
Other frequencies in the range 40-200MHz

★ HIGH PERFORMANCE ★ 2 metre PRE-AMPLIFIER

* 3 band-pass stages for improved selectivity * 16dB gain with 1dB NF * RF switched (fail-safe action): gas-filled relays

* Switches 35 watts

Assembled, tested pcb

£49 95

Boxed version Gas-filled Relays as used in pre-amp

MAIN DISTRIBUTORS FOR REVCO ELECTRONICS LTD

Prices include UK P&P and 15% VAT Ask for details of our interest Free Credit

GAREX ELECTRONICS

HARROW HOUSE, AKEMAN STREET, TRING HP23 6AA
TEL: TRING (044282) 8580
and CHEDDINGTON (0296) 668684

VISA

Callers by appointment only



COMPUTERS AND RADIO
Improve computer decoding of RTTY, CW & SSTV signals with our audio filter RTTY only (unboxed but fully built & tested £7.00 CW only (unboxed but fully built & £7.00 CW only (unboxed but fully built & constant adjustment of volume .. £7.00 £13.50 RTTY super. This unit has an adjustable output £19.50 CONSTANT LEVEL AMPLIFIER.....£8.00 constant level ouput. No need for

RMS-3THE FILTER RTTY/CW/SSTV with AGC in one superb unit. £35.00 When ordering above units, please state software supplier. This will enable us to supply correct filter.

correct filter.

TERMINAL UNITS RECEIVE ONLY (RTTY/CW). £45.00
The above units provide Audio, TTL and OCL outputs on Rx. The output level is constant, and full output is achieved with inputs between 10mV and 1v of audio.

SPECTRUM 128+2 CASSETTE PORT ADD ON. This unit enables owners of the Spectrum 128+2 to run existing decoding programmes which require the audio signal being fed into the cassette port. The guarantee is not affected, as there is no need to open the computer, simply connect to the expansion port. £19.50

For further details of these and our other products send a S.A.E., or see earlier advertis

Unit 45, Meadowmill Estate, Kidderminster DY10 1HH VISA

Tel: (0562)753893

IT HELPS US GREATLY WHEN REPLYING TO ADVERTISEMENTS IF YOU WOULD PLEASE MENTION SHORT WAVE MAGAZINE

MARITIME RADIO HANDBOOK



Tune Into the World's Shipping!

Monitoring the marine bands you will hear anything from an emergency distress call to a weather report. The new 3rd edition will show you which frequency to tune into, the time, mode and more. To make monitoring easier it is divided to separate parts covering Europe, Africa, Middle East, Australia/ Pacific and Americas.

It will open up a whole new world to you.

£13.75 incl. UK postage. Overseas postage £2.00



is the magazine to provide full spectrum coverage of both broadcast and utility stations around the globe, and will TIMES- improve your radio monitoring. Recent

issues have featured Monitoring the Shuttle launch, Satellite TV, Radio Wars in Nicaragua, Greenpeace, Swiss Army radio communications, Broadcasting's Secret Frequencies, Voice of Iran and more. Regular articles cover Maritime, Aeronautical, Utility World, Short Wave Broadcasting, technical subjects, etc. in over 100 pages. Send for a copy today. Only £2.20 per copy (incl. post). Ask for subscription details.

INTERBOOKS, SM11, 8 Abbot Street, Perth, PH2 0EB. Tel. 0738-30707

SCANNING

What Can I Hear? (Part 8)

Lack of space in last month's column prevented our usual look at the radio spectrum so let's continue from where we last finished at 225MHz and the start of what is commonly referred to as the u.h.f. military airband, although this title is a little misleading as the band has many other uses.

One of these is radio astronomy which has a small allocation slotted between 326.5-328.5MHz.

Another small portion of the band between 328.6-335.4MHz is allocated to aeronautical radio navigation and is used to provide an indication of aircraft glide slope during landing.

The u.h.f. channels are usually paired with other channels at around 108-112MHz which give bearings for the runway centre line and marker beacons at 75MHz which give the distance to run.

These three elements are the basis of an aircraft instrument landing system and can generally be heard within a few miles of most major airports.

However, the main use of the band right up to 400MHz is for military airground and air-air communications. The operating mode is a.m. and channels are spaced at 50kHz intervals.

Most communication is very brief and your chances of finding frequencies by searching across nearly 200MHz of the band in one go are very limited. This makes a frequency list almost essential.

I do not intend to list the many hundreds of frequencies used in the UK in this column but one good one to leave in a memory is 243.00MHz which is the international distress frequency.

If you are interested in this band good guides are available from *SWM* Book Service or Javiation, Carlton Works, Carlton Street, Bradford, West Yorkshire BD7 1DA. Tel: (0274) 732146.

Another use of the band is for military satellite up/down links. These are generally fairly weak as the signals have to travel 36 000km to reach the earth from their geostationary orbit over the equator.

However, they are audible in the UK providing you have a reasonable antenna and receiver. Although you may think that such transmissions would be top secret the frequencies used are openly published as the military take precautions digitally encript communications. One example of this is a "Fleet Broadcast Channel" on 250.55MHz which is digitally encripted and transmits 24 hours a day. I find that this is a good test signal to use when evaluating receivers or antennas for the u.h.f. airband as it is always present and tends to be the same signal strength regardless of your location in the UK. The frequencies used by such satellites are

detailed in a very interesting book called *Communications Satellites* by Larry Van Horn which is available from: Interbooks, 8, Abbot Street, Perth PH2 0EB. Tel: (0738) 30707.

Another favourite of many listeners is the NASA Space Shuttle which has been heard many times in the past using frequencies in this band as a backup to normal satellite links. Two frequencies to put in your memory banks are 259.70MHz and 296.80MHz a.m. Shuttle communications on these two frequencies have been a little infrequent during recent missions. This may be due to the Tracking and Data Relay Satellite (TDRS) network now being fully operational or because of the military nature of current payloads. When a mission is flying it is worthwhile leaving a tape recorder connected to your scanner, with the squelch operating the remote stop/start jack. In this way it is possible to maintain 24-hour monitoring and may give a pleasant surprise when you check the tape in the morning.

If you have success with these two frequencies you may also like to try 279.00MHz n.b.f.m. This has been used for many years as a communications channel during Extra Vehicular Activity space walks to you and me. Although

only very low power is used it should be possible to receive the signals if the spacecraft is in a good orbit during the walk. With the recent announcement by the US Government of its intention to step up the space programme it is likely that these frequencies will see more activity during the next decade - so be prepared.

Satellite signals also occupy a small band around 400MHz. These are not in geostationary orbits and so exhibit doppler shift of the transmitted signal as they approach and then move away from your location. By monitoring the signals from more than one of these satellites it is possible to calculate your position although accurate frequency measurements and complex mathematics are involved. Accuracy is further improved by each satellite transmitting at around 150MHz in addition to the 400MHz channel. This helps to counteract some errors which can be introduced as a result of ionospheric propagation disturbances.

Strange musical tones may occasionally be heard in the band 400.15-406.00MHz as a meteorological "Sonde" floats by. These are usually lightweight packages attached to helium filled balloons and are released into the

Frequency Allocations 225-410 MHz

| Frequency (MHZ) | Service |
|--------------------------|---|
| 225.000 | |
| 326.500 | UHF military airband single frequency simplex operation |
| 200 500 | Radio astronomy (secondary allocation) |
| 3 28. 5 00 | UHF military airband single frequency simplex operation |
| 3 28.600 | |
| 335.400 | Radio navigation satellites |
| 200.000 | UHF military airband single frequency simplex operation |
| 3 99.900 | Radio navigation satellites |
| 400.050 | |
| 400.150 | Standard frequency and time satellites (400.100MHZ) |
| | Meteorological satellites |
| | Meteorological sondes Government telemetry |
| 406.000 | Low power amorganic position indicating radio because |
| 406.100 | Low power emergency position indicating radio beacons |
| | Radio astronomy (primary allocation) Government services |
| 406.500 | Government services |
| | Radio astronomy (primary allocation) Radio positioning systems (north sea only) |
| | Government services |
| 409.500 | Radio astronomy (primary allocation) |
| | Government services |
| 410.000 | |

SCANNING

atmosphere from several sites in the UK. They relay data such as air pressure, temperature and wind speed back to the ground in the form of audio tones, which alter in frequency as the measured parameters change. The Sonde also carries a light-weight radar reflector which permits tracking from the ground as the package travels higher in altitude. As it rises, the balloon, which is only partially inflated on launch, starts to increase in size as the outside air pressure decreases. Finally, the balloon bursts and the Sonde falls back to earth - where someone reports a UFO landing in their back garden!

A little higher in frequency at 406.025MHz is an international allocation for emergency locator beacons. These are used as position markers for rescue teams when ships or aircraft run into difficulties. The system, known as Search and Rescue Satellite Aided Tracking (SARSAT), was initiated in the early 1980s as a joint US/Russian project. The signals are received by one of several special

satellites orbiting the earth monitoring both this frequency and the traditional emergency channels at 121.500 and 243.00MHz. The signals are retransmitted on 1.5445GHz back to one of the many world-wide monitoring stations participating in the scheme. The system works rather like the navigation satellites I mentioned previously, in fact

| Abbreviations | | |
|---------------|-------------------------------------|--|
| a.m. GHz | amplitude modulation gigahertz | |
| h.f. | high frequency | |
| kHz | kilohertz | |
| km | kilometre | |
| MHz | megahertz | |
| n.b.f.m. | narrow band frequency modulation | |
| u.h.f. | ultra high frequency | |
| v.h.f. | very high frequency | |
| w.b.f.m. | wide band frequency modulation | |

the SARSAT equipment very often shares the same satellite. By measuring the doppler shift present on the received signal and by knowing the position of the satellite at that particular moment it is possible to determine the location of the beacon with a high degree of accuracy. A fact to which many hundreds of people who have been rescued as a result of the SARSAT system will testify.

Finally, the last segment 406-410MHz is allocated to radio astronomy with several observatories in the UK making use of this band. Some strange signals may occasionally be encountered from more terrestrial sources however, as a few radio positioning systems in the North Sea are permitted to operate on a non-interference basis with radio astronomy in this segment of the band.

More next time when we continue our look at the u.h.f. spectrum.

The end of another column, keep those letters coming in to the same address: PO Box 1000, Eastleigh, Hants SO5 5HB. Until next month - Good Listening.

Tidy up that pile of mags!

SWM BINDERS Only £3.50 each

(plus £1 p&p for one binder, £2 p&p for two or more. UK or overseas)

Are you tired of sifting through cardboard boxes and carrier bags to find that useful item in SWM?

Our smart binders, covered in blue plastics, are a must for your library, keeping your radio magazines in good condition and easily accessible.

Plus!

Tidy up those other mags too. Plain binders to take any A4 size magazines - no names, no pack drill !!!

HOW TO ORDER

Send a postal order, cheque or international money order with your order stating number and type required to PW Publishing Limited,


FREEPOST, Enefco House, The Quay, Poole, Dorset BH15 1PP. Payment by Access, Mastercard, Eurocard or Visa also accepted on telephone orders to Poole (0202) 678558. Normally despatched by

return of post but please allow 28 days for delivery.

Prices include VAT where appropriate.



0202 678558 (24 hour Answer Service)



AERIAL TECHNIQUES

NEW low cost 41/2" screen TV/Monitor with full VHF/UHF coverage.

£69.95



Frequency Coverage: Band 1: 47-68MHz; Band 3: 175-230MHz; Bands 4/5: 470-860MHz.

Three way power source: 240v AC; 12v DC (lead included) or dry batteries. A unique charge unit featured within this TV will charge rechargeable

Telescopic whip antenna together with 75 ohm aerial input socket. This TV is ideal for home and mobile use, perfect for the TV-DXer and Amateur alike.

This model is fully guaranteed for 12 months, and costs just £69.95 inclusive of VAT, carriage & insurance to any UK destination is £5.50.

Aerial Techniques, the company that knows the TV-DXing hobby, carry a comprehensive range of aerial equipment for every type of installation - and with a huge range of filters, amplifiers, cables, rotators, masts and supporting hardware. We specialise in Multi-standard TV's & Video recorders, it's all featured in our comprehensive 29 page illustrated Catalogue priced 75p, why not send for your copy today?



ACCESS & VISA Mail and Telephone orders welcome.

(24hr. service) BARCLAYCARD

Delivery normally 7-10 days.

11. KENT ROAD. PARKSTONE, POOLE. DORSET BH12 2EH Tel: 0202 738232

BBC WORLD SERVICE SHOP

Visit the World Service Shop for the UK's best range of Radio Books

Specialist sections include:

Shortwave radio World Service Books Amateur radio World Service Merchandise Radio training...... BBC Books Satellite Television.....BBC Radio Collection Television training......BBC Videos Media studies...... BBC Language Courses BOOK OF THE MONTH:

Shortwave Radio Listening with the Experts... Gerry L. Dexter £22.50 (including post and packing) 516 pages.

25 seasoned listeners show their experience of ..FM DXing...

VHV/UHF action bands MW Listening....European Radio Recognizing languages...Radioteletype

Allow 28 days for delivery in UK. Pay by cheque to 'BBC World' or by credit card (quoting card number and expiry date) BBC World Service Shop (Dept SW-Nov) Bush House, Strand, London WC2B 4PH 01-257 2575 for phone orders with credit card.

VISIT SHOP Mon-Fri 10-6 Sat 10-4



PASSIVE MW & LW SIGNAL BOOSTER

P.B. Buchan

Searching through the medium and long waves is not something that I do regularly but when I do I am reminded that the broadcast band 0.1 to 1.6MHz on my Icom IC-745 has always been a little deaf. Using these bands recently prompted me to look into the sensitivity of the receiver in a.m. mode on these frequencies the specification gives:

0.1 to 1.6MHz 20 μ V for 10dB S/N 1.6 to 30MHz 1 μ V for 10dB S/N

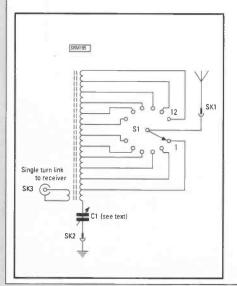
An Advance SG200 r.f. generator confirmed that 20dB more input was necessary to obtain an S9 reading on 1MHz than on 10MHz, giving the impression the receiver was working to specification on the m.w. and l.w. band. Input impedance is given as 50Ω , however, a glance at the circuit diagram of the SG200 revealed that a 10Ω resistor is shunted across the 0.1 to 1.6MHz antenna input for the long and medium waves. A series resistor of 39Ω was placed between the SG200 and the 745's antenna terminal to allow the generator to "see" a load of 50Ω .

Despite the use of a moderately long antenna, about 41m in length the signals on the l.f. band (m.w. and l.w.) were considered to be lower in strength than one might expect for a receiver of this kind.

As an experiment it was decided to make an antenna tuning unit to see if signals could be coupled more efficiently into the receiver on these low bands.

Ferrite Rods

A search though the junk box brought to light a couple of ferrite rods about 200mm long by 10mm in diameter which had been purchased at the Leicester rally in October. These were complete with m.w. and I.w. coils. and it took but a moment to make up a series coupling



It would seem that the long and medium wave bands on some midmarket, general coverage receivers were added as an afterthought. This little project could perkup even the most lethargic m.w. front end.

unit for the antenna and link it to the receiver.

The results were better than expected giving an increase of 20dB on many signals, but the Q of the circuit fell off as more capacity was used on the lower end of the m.w. band.

It became clear that two units would be better, one for the range between 0.1 to 0.6MHz and the other for 0.6 to 1.6MHz.

Quite a lot was known already about the 41m antenna because it had served for some years as the 3.5MHz half-wave end-fed. One of the characteristics known was the capacity to earth, which measured about 230pF. This measurement can be easily made using the *PW* "Itchen" *LCR* Bridge (1), connecting the antenna across the bridge against the station earth.

Using the well known formula for resonance:

$$F_{\circ} = \frac{1}{2\pi\sqrt{LC}} \quad (Hz)$$

and by arranging L as the subject of the formula:

$$L = \frac{1}{4\pi^2 F_o^2 C}$$
 (H)

we can calculate the inductance needed to resonate with the 230pF antenna capacity which, by the way, is in series with the capacity of the coupling unit. The intention is that the coupling unit should have a high Q and therefore the L/C ratio will also be high. A high L/C ratio means the tuning capacitor will have a relatively low value. Antenna impedance will be very low because a 41 metre antenna is only 0.08l to 0.2l over the frequency range involved. Working with

Fig. 1: Circuit diagram of the Passive Signal Booster unit. Both the l.w. and m.w. versions use the same basic circuit.


Fig. 2: Coil winding details for the m.w. version of the booster.

a value of about 200pF (the coupling unit is in series with the antenna capacity) gives a total of around 100pF; to resonate at 1MHz, an inductance of at least 2.5mH will be needed

Winding the Inductance

It was decided to wind an inductance using one of the ferrite rods but reducing it in length to 100mm. The rod may be broken cleanly by first scoring across with a sharp file. Lay onto the 100mm length a single layer of plastics tape, this may be done by simply cutting a 100mm length of the tape laying it on the rod end to end. This serves as a base for the winding which may be started at one end, trapping the wire under the tape, wind on ten turns, then fold the wire back upon itself for about 25mm, twisting it together, thereby making a tail. Tin this first tail with a hot soldering iron and continue winding for another 110 turns. pausing every ten turns to form a tapping. The wire used to wind this inductance is 28 s.w.g. enamelled copper wire (see

A bridge should indicate an inductance close to 1mH which when used in conjunction with a 500pF variable capacitor will tune the entire m.w. band.



PASSIVE MW & LW SIGNAL BOOSTER

This value of capacitor is a little difficult to obtain, but the 365pF dual-ganged Jackson capacitor or Poly-Varicon type (available from Cirkit) with both sections wired in parallel should suffice.

Should you use a metal box to house the unit the ferrite rod must be at least 20mm from any metal surface to avoid damping by stray capacity. A plastics box would be much better. Construction of the unit requires no special consideration apart from that mentioned earlier. As for coupling the antenna tuning unit to the receiver, a single turn of insulated connecting wire serves this purpose. Any more than one turn will load the tuned circuit and reduce its Q. The advantage of a coupling unit for receiving only is that the Q can be made very high thereby enhancing the selectivity.

A histogram showing the performance of the unit using two antennas both with and without the coupling unit is shown in Fig. 4. Readings were taken during the period 1000 to 1230 so that m.w. and l.w. propagation gave steady signals and there would be little, if any, sky wave.

Earthing

An earth of some kind must be used, probably a connection to a cold water

pipe would be sufficient if your property is of the older type. However, with so many properties being fed with plastics water pipe this type of earthing can be unreliable. A word of warning, do not attempt to use a.c. mains earth or gas piping as an earth system, one could lead to electrocution and the other to an explosion.

The alternatives to using the cold water system as an earth is to either run a

counterpoise conductor (the same length of wire as the antenna run on, or below ground level beneath the antenna), or to drive 1m of 20mm copper pipe vertical into the ground. Either approach should provide a reasonable earthing system, the latter will of course need watering from time to time. The length of the connection between the earthing system and the a.t.u. is unimportant at these low frequencies.

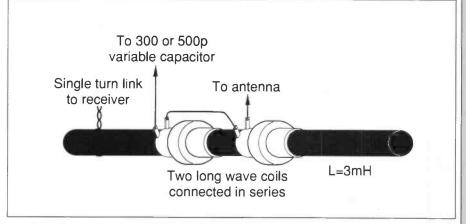




Fig. 3: Coil winding details for the l.w. version of the booster.





Two views of the completed Passive Signal Booster showing how it is constructed and fitted into the plastics box.

PASSIVE MW & LW SIGNAL BOOSTER

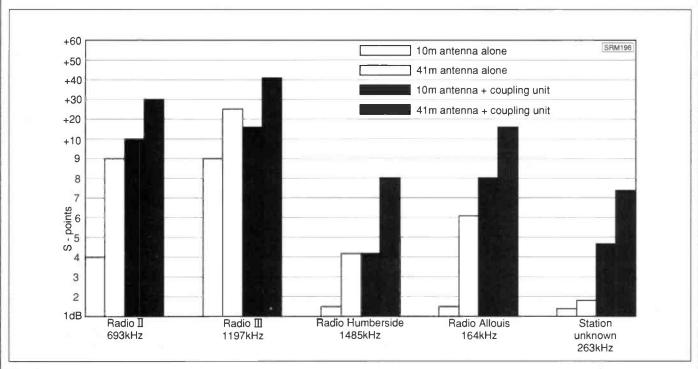


Fig. 4:

In Use

Using the coupler/a.t.u. is straight forward. After connecting the antenna and earth connect the output to the receiver, tune the receiver to a mid-band m.w. station, set the coupling unit capacity to about one third of maximum, and then switch through the range of inductance. At one point the signal will peak, leave the switch in this position and fine tune with the capacitor. Shorter antennas will need more inductance, this unit should work with lengths down to 4 or 5m.

If overloading from strong signals is a problem, try moving the single turn output

winding away from the ferrite rod. This should alleviate the problem, although it will make all the signal on the band a little weaker.

For the long wave two suitable tuning coils are placed side by side on the remaining half of the ferrite rod and connected in series. Be careful to connect the the two coils in phase ie, the series link being made between the end of the first coil and the start of the second. If this were not to be done then two coils in antiphase would cancel out each other's effect and will not tune correctly on low frequencies. A similar capacitor will suffice.

A second antenna, 10m in length, mounted at about 2m above ground has a capacity of about 85pF to ground and will need the 3mH or so provided by the two l.w. coils connected in series to tune it. No switched taps are required for this a.t.u. as the capacitor stated has enough spread to tune the unit right down to 130kHz were the German Meteo station can be peaked to average well over S-9.

References

(1) PW "Itchen" LCR Bridge by John Thornton Lawrence GW3JGA April 1987.

YOU WILL NEED

Capacitor

Jackson Dual-gang [06-05250] or Poly-Varicon [06-26102]

Ferrite rod F14 type 140mm [35-14147]

Inductors

Medium wave version see text and Fig.1. Long wave version uses 2 long wave coils [35-00108]

Miscellaneous

Rotary switch 1 pole 12 way (S1) [53-51024]; ABS plastics enclosure [21-06043]; Sk1, Sk2, 4mm chassis mounted sockets with matching plugs; Sk3 chassis mounted SO239 or BNC coaxial connector; 28s.w.g. enamelled copper wire; pvc insulated connecting wire.

All numbers in square brackets refer to Cirkit part numbers. Cirkit Ltd., Park Lane, Broxbourne, Herts EN10 7NQ.

Tel: (0992) 441306 (enquiries) or (0992) 444111 (sales).

Abbreviations a.m. amplitude modulation antenna tuning unit a.t.u. dB decibel λ wavelength I.f. low frequency long wave Iw. m metre medium wave m.w. millihenry mH MHz megahertz millimetre mm pF picofarad 0 a measure of the goodness of a tuned circuit s.w.g. standard wire gauge S/N signal to noise microvolt μV ohms

PHOTO ACOUSTICS LTD

Telephone

58 High Street, Newport Pagnell, Bucks. MK16 8AQ

0908 610625

PHOTO ACOUSTICS LTD — YOUR ONE STOP SHOP FOR ALL YOUR RECEIVER REQUIREMENTS: —

NEW - NEW - NEW **REALISTIC PRO-2005**



400-Channel Programmable Scannel Automatic and Manual Mode for AM, FM (narrow) and FM (wide). Continuous Tuning from 25 – 520MHz and 760 – 1300MHz. ONLY £339.95 p&p £5.00.

NEW!!
JUPITER II VHF/UHF HANDHELD SCANNER

Features:

- COVERAGE 25-550 and 800-1300MHz AM/FM SELECTABLE

- 100 MEMORY CHANNELS 10 PROGRAMMABLE BAND SCANS SUPPLIED WITH TELESCOPING
- **ANTENNA**
- **REQUIRES 4 x 'AA' SIZE DRYCELLS** OR NICADS CAN BE RUN DIRECT OFF 12v (DRY

CELLS MUST BE REMOVED) PRICE £299.00 p&p £4.00

TELESCOPING AERIAL



Extends the range of portable scanners. 9-sections, centre loaded. Frequency coverage 25-1300MHz. Connector is

ONLY £6.99 p&p £1.00.

NFW - NEW NEW **ACTIVE ANTENNA**

Covering 0-40MHz. Aerial comes complete with power supply and bracket. The Active Antenna is powered up the coax by the power supply. This aerial can be used indoors or out and is only 3' in length. ONLY £45.00 p&p £4.00.

— NEW NEW ICOM IC-R9000



Wideband Receiver. Covers 100kHz – 2000MHz. All modes: LSB, USB, CW, AM, FM, FM(wide) and FSK. The IC-R9000 also has Icoms unique state-of-the art multifunctional CRT display with display with Memory £3995.00. Spectrum Scope. 1000 channels!

NEW NEW NEW **REALISTIC PRO-2022**



A Direct Entry Scanner with 200 memories which covers 68 – 88MHz, 108 – 136MHz (AM), 136.005 – 174MHz, 380 – 512 AND 806 - 960MHz.

£239.95 p&p £5.00.



AOR 900

VHE/UHE Handheld Scanner. Guaranteed Scanner coverage 108-1/4000-220 - 280MHz, 300 -406 - 470MHz 220 – 280MHz, 300 – 380MHz, 406 – 470MHz and 830 – 950MHz. Most AR900s cover 108 – 174, 220 – 470MHz and 830 – 950MHz. Comes complete with nicad pack, charger and aerial. £235.00 p&p £4.00

KENWOOD R5000



HF General Coverage all mode Receiver. One of the best receivers available! Complete with FREE ACTIVE ANTENNA which covers 0 – 40MHz. £875.00 p&p £12.00.

ICOM IC-R7000



VHF/UHF Scanner. Covers 25-2000MHz. All modes. Excellent scanner. Comes complete with FREE DISCONE ANTENNA. £939:00 p&p £12.00.

NEW - NEW - NEW

Icom IC - R1 Handheld All Band Receiver 150kHz - 1300MHz. 100 memory channels. Size approx. 49(W) x 102.5(H) x 35(D)mm including mode in each channel. Multi scan function: - Program scan, memory scan, Auto memory write scan and Priority scan.

NEW - NEW - NEW

ICOM IC - R100 Mobile All Band Receiver 500kHz - 1800MHz. Small and compact. Direct keyboard entry. Multi-scan 121 Memory channels Internal 15dB gain Pre-amp between

NEW - NEW - NEW

ICOM IC - R72 Budget HF Receiver. 100kHz -30MHz. Small and compact. 99 memory channels. Modes SSB, AM, CW with optional FM. Direct frequency entry with keyboard.

HF125



General Coverage Receiver. Covers 30kHz – 30MHz. USB, LSB, CW with FM and Asynchronous AM optional. SPECIAL OFFER ONE ONLY £355.00 p&p £5.00.

NEW NEW NEW HF 225

50-905MHz.



General Coverage Receiver. Covers 30kHz – 30MHz, USB, LSB, CW, FM and Asynchronous AM optional extra. ONLY £395.00 p&p £12.00.

RING US NOW FOR FURTHER INFORMATION AND PRICES ON THE NEW RANGE OF ICOM RECEIVERS. **ORDER NOW** FOR CHRISTMAS! JUST PHONE US YOUR **CREDIT CARD DETAILS AND** WE WILL DO THE REST.

AUTHORISED AGENTS FOR KENWOOD, ICOM & YAESU. FULL SERVICE FACILITIES AVAILABLE

SPEND UP TO £1,200 INSTANTLY WITH A PHOTO ACOUSTICS LTD, CREDIT CHARGE CARD — APPLY FOR DETAILS PART EXCHANGE WELCOME, ASK FOR KERRY G6IZF OR ANDY G4YOW RETAIL SHOWROOM OPEN MONDAY-FRIDAY 9.30-5.30, SATURDAY 9.30-4.30

Goods normally despatched within 24 hours. Please allow 7 banking days for cheque clearance. Prices correct at time of going to press—E&DE

PHILIPS D2935 WORLD BAND RECEIVER

John Waite

The D2935 World Band receiver from Philips could be the ideal set to appeal to the newcomer to short wave listening. so let's see how well it performs.

The D2935 from Philips is a high quality "World Band" portable receiver featuring continuous coverage from 146kHz to 29.999MHz and the v.h.f. band from 87.5 to 108MHz. In addition to normal a.m. and f.m. reception modes, a b.f.o. is included allowing reception of single sideband transmissions and a variety of utility modes, providing of course you have the appropriate decoding equipment.

Instructions

The instructions are an important part of the package and those for the D2935 comprised a 37-page A5 booklet which included eight languages - English, French, German, Flemish, Spanish, Italian, Swedish and Norwegian. The inclusion of so many languages meant that the English section comprised just four pages supplemented by two pages of fold-out diagrams which were used to identify the various controls and connection ponts.

Despite the small size of the instructions I found them to be adequate as the D2935 was a very easy receiver to get to grips with.

In addition to the main manual there was the usual circuit diagram which seems to be standard practice with virtually all Philips products. The final document was a very informative 28-page A4 book called *World Receiver*. As with the instruction manual, this was a multi-lingual production resulting in about three pages of English. Philips seem to be supplying this book with all their short wave receivers and I must admit I thought it was a very useful aid, particularly for the newcomer to short wave listening.

Powering-up

The D2935 is very versatile in its power requirements and has several options. The first area that needed attention was to fit the memory back-up batteries - three AA-size cells which were fitted in a compartment on the rear panel. These back-up batteries are required regardless of the main power source if you want to preserve the memory contents.

As the D2935 is primarily designed as a portable receiver, it was no surprise to find that it could be powered by six D cells which fitted in a battery compartment on the rear panel.

When operating with reach of a mains outlet it is useful to be able to take advantage of this and the D2935 has a versatile built-in mains power unit. This

can handle 120V 60Hz in addition to the UK standard of 240V 50Hz. The changeover from battery to mains power occured automatically when the mains lead was inserted into its socket.

The final power option was to use an external low voltage d.c. supply. The D2935 can handle any voltage between 9 and 14V via a socket on the side panel - ideal for connecting to a 12V vehicle supply.

No self-respecting short wave receiver would be complete without the facility to use an external antenna. The D2935 handles this problem with three screw connectors on the side panel. The centre of these is for the ground connection whilst the other two are for connection of a v.h.f. and s.w. external antenna. The only snag with the external antenna implementation is that the internal telescopic antenna cannot be disabled. This means that if you are suffering local interference, perhaps from a computer. that is being received via the telescopic antenna you may find it difficult to overcome. Having said that, you may well find that the increased strength of the wanted signal, when using an external antenna, reduces the effect of any local interference.

I must admit I would have preferred to see coaxial sockets for both external antennas with an automatic switch to disable the internal antenna.

Having covered the basic essentials of the connections there were some optional facilities provided.

For private listening there was a standard 6.3mm jack which was suitable for a wide range of headphones from 8 to 600Ω , including electret types. As usual with this type of socket, the internal loudspeaker was disabled when this socket was used.

Finally there was a LINE OUT socket which provide a low level audio output independant of the volume control setting. The prime use of this socket is for the connection of a tape recorder, though it could of course be used for many things including the connection of utility station decoding equipment.

Tuning

As with a lot of modern all band receivers the D2935 is provided with two basic methods of frequency selection. The first and most common is by means of a rotary control on the front panel. This control operated in steps rather than continuously, the steps being 1kHz on long, medium and short wave whilst



v.h.f. used 10kHz steps. One particularly useful feature was that these tuning steps automatically increased by a factor of ten when the tuning control was turned quickly. This was obviously very convenient when trying to change frequency quickly.

The second main tuning method was to use the direct entry keypad. This was of the membrane type and was very positive in use. Abbreviated frequency entry was catered for in this mode, meaning that only the significant digits needed to be entered and trailing zeros could be omitted.

The band selection was also achieved using the membrane keypad and on selection of a particular band the frequency changed to the lower end of that band. A useful additional feature for the short wave enthusiast was that the initial press of the SW button select the I.f. end of the 90m band and subsequent presses of this button selected the next higher band. This was obviously handy for quickly selecting the required short wave band.

One of the fringe benefits of the use of a microprocessor to control frequency selection is that programmable memories can be included quite easily. Philips call the memories pre-sets and the D2935 is equipped with nine of these pre-sets. These are grouped into three sets of three called A1 to 3, B1 to 3 and C1 to 3. The storing of a displayed frequency into

PHILIPS D2935 WORLD BAND RECEIVER



a pre-set was very simple involving just a couple of key presses.

The idea of grouping the memories into three sets of three may at first seem a little odd, but it was in fact very useful. You could, for example, store v.h.f. frequencies in one group and s.w. in another, etc, making it very quick and easy to swop listening modes.

The reception of s.s.b. signals was also catered for with the provision of a b.f.o. This was activated by a simple push-button on the front panel. Tuning of the b.f.o. was by a small control also on the front panel and the range matched the main tuning frequency steps well. The general rule here is that the b.f.o. range should be larger than the main tuning steps.

When receiving signals using the b.f.o., the automatic gain control was disabled and the r.f./i.f. gain could be adjusted manually using the a.m. gain control on the front panel.

The final operational feature was the provision of a local/DX switch which was actually anr.f. attenuator. This was useful for reducing distortion caused by very strong signals.

Performance

For the on-air performance tests I initially used the D2935 "barefoot", i.e. using the supplied internal and telescopic antennas. One of the problems with this

mode of operation is that you tend to pick up a lot of local interference from colour televisions etc. My solution to this was to move out into the garden and enjoy the remains of our Indian summer whilst checking out the performance of the D2935!

I found that operating this receiver portable was quite straightforward with all the controls well placed - at least for the right handed user. On the short wave bands I was soon pulling in a number of interesting broadcast stations. The audio quality proved to be very clear and careful adjustment of the tone controls enabled interfering whistles and growls to be minimised, whilst maintaining maximum intelligibility.

On the medium and long waves, the results were equally good and the sound quality, particularly of local broadcast stations, was very good.

For medium wave DXing the ferrite rod antenna gave some directional control, which can often useful for reducing the interference from adjacent stations.

Moving on to v.h.f., as you would expect, the audio quality was significantly better than the other bands. The tone controls worked well under these conditions, making it very easy to achieve your own preferred sound balance.

The sensitivity on v.h.f. also seemed very good with the supplied telescopic antenna and a good range of stations could be received with minimal noise.

The next step was to evaluate the D2935's performance when receiving s.s.b. signals. The starting point I used was amateur s.s.b. on 14MHz. Of course with only the telescopic antenna, the DX performance was somewhat limited, but nevertheless I did receive a number of stations

I must admit that my initial attempts at s.s.b. were spoilt somewhat by the poor quality of the recovered audio. The solution proved to be very simple - back off the a.m. gain control! In fact I found that a very successful way to resolve s.s.b. was to revert to the old technique of setting the volume control to near maximum and using the a.m. gain control to adjust the audio level. Using this

technique the recovered audio was very good indeed.

Having completed the basic tests using the internal antennas I connected the D2935 to my nest of dipoles to see how it fared when presented with an external antenna. I'm pleased to say it actually handled the increased signal strengths very well. I found that the inclusion of the attenuator and a.m. gain control to be very useful, particularly when dealing with some of the very high signal strengths that can occur on the h.f. bands.

As there seems to be a rapidly growing interest in utility station monitoring, I took the opportunity to connect up my decoding equipment to test out this aspect of the D2935's performance. The result was very successful and I was able to receive RTTY, AMTOR, Packet, c.w. and FAX with no problems. As was to be expected the tuning was very critical when receiving the narrow band modes such as 170Hz shift RTTY and AMTOR. If you are thinking of using the D2935 for FAX reception you may find that the frequency stability of the v.f.o. is not good enough for unattended operation. This was only a minor deficiency as correction meant just occasional small adjustments to the b.f.o. setting.

Summary

The Philips D2935 slots well into the market between the domestic portable radio and the more serious communication receiver. The inclusion of a b.f.o. meant that in addition to conventional broadcast stations the D2935 could be used to receive a whole range of utility and amateur stations, making it very versatile.

The general performance of the D2935 was also very good for a receiver of this class, making it very attractive to the newcomer or those who need a dual-purpose receiver.

So finally, I thought that the D2935 was a fine medium-size portable receiver offering a very respectable performance.

The Philips D2935 costs £129.95 and can be obtained from any good Philips outlet. My thanks to Philips UK for the loan of the review model.

| | Abbreviations | l.f. | low frequency |
|---|---|--|---|
| a.m. b.f.o. c.w. d.c. DX f.m. Hz i.f. kHz | amplitude modulation beat frequency oscillator continuous wave (Morse) direct current long distance frequency modulation hertz intermediate frequency kilohertz | MHz mm r.f. s.s.b. s.w. V v.f.o. v.h.f. | metres megahertz millimetres radio frequency single sideband short wave volts variable frequency oscillator very high frequency |

WE'VE GOT THE LOT!

WE CARRY THE LARGEST STOCKS - WITH THE LOWEST PRICES

JUPITER MVT - 6000 MOBILE/BASE RADIO



Now in stock this superb mobile version of the Jupitar 11 Handheld Radio. Covers 25-1300MHz supplied complete with 240V AC £379 supply and mobile bracket. (Incl carriage)

JUPITER 11 H/HELD SCANNER



Covers 24-1300MHz (24-550MHz) (800-1300MHz) Including the full military air band.

- * 100 Memories £299
- Selectable AM/FM (Incl carriage) High Speed Scan

JUPITER 11 ACCESSORIES

| Case and Belt Hook | £9.95 |
|-----------------------------|-----------|
| Cigar Lighter DC Lead | £4.95 |
| 4 High Capacity N.Cad Cells | £6.00 set |

BEARCAT SCANNERS

| UBC 50XL(10 CH MEM.)£99 |
|---------------------------------------|
| (66-88 MHz, 136-174 MHz, 406-512 MHz) |
| BC 55XLT.(10 CH MEM.)£99 |
| (29-54 MHz, 136-174 MHz,406-512 MHz) |
| BC 70XLT(20 CH MEM.)£149 |

(29-54 MHz, 136-174 MHz, 406-512 MHz) UBC 100XL (16 CH MEM.) ONLY£169 (66-88 MHz,118-174 MHz, 406-512 MHz)

BC 100 XLT (100 CH MEM.) £199 (29-54, 118-174, 406-512MHz)

UBC 200XLT (200 CH MEM.)£229 (66-88, 118-174, 406-512, 806-956 MHz) UBC145 XLT NEW LOW PRICE£99

(66-88, 136-174, 406-512 MHz) BC175 XLT (16 CH MEM.)£169.99 (29-54, 118-174, 406-512 MHz)

BC210 XLW (40 CH MEM.) SPECIAL OFFER ... £149 (29-54, 136-174, 406-512 MHz) BC590 XLT (100 CHMEM.)£199

(29-54, 118-174, 406-512 MHz)

(29-54 MHz, 118-174 MHz, 406-512 MHz, 806-912 MHz) UBC760 XLT (100 CH MEM.) NEW£229 (66-88 MHz,118-174 MHz, 406-512 MHz, 806-952 MHz)

PLEASE NOTE THAT ALL OUR SCANNERS ARE SUPPLIED WITH CHARGERS OR U.K **MAINS ADAPTORS!**

SEND £2 FOR OUR NEW BUMPER CATALOGUE **INCLUDES £2 VOUCHER**



WE ARE MAIN SONY SHORT WAVE STOCKISTS SONY ICF 2001 D (150kHz-136MHz).....£299.95 SONY ICF 7600 DA Pocket Short Wave S/Held£129.85 SONY ICF 7600 D Pocket Short Wave S/Held£99.00 RING FOR DETAILS OF THE SONY RANGE

SCANNING RECEIVERS

AOR 3000 (call for info).....£765 AOR 2002 Base with Full Coverage.£487 AOR 900 Handheld with 900MHz .£235 SONY AIR 7 Airband H/held£229 SONY PRO 80 Wideband H/held.£299 SONY AN1 Active Antenna£49 COBRA SR 925 Base Airband (29-54, 118-174, 406-512 MHz).....£149 STANDARD AX700 (50-905MHz).....£575

£79.95

NEW

LOW NOISE PRE-AMPLIFIER

- * Covers 25-2100 MHz
- * Low Noise GaAs FET
- * Switchable Band Pass Filters
- * Variable Gain Control

This new amplifier is a must for the scanner enthusiast and will allow reception of signals that were inaudible without it.

Some Pre-amplifiers cover from 100kHz upwardsbut this causes the shortwave bands to be amplified creating intermodulation problems at VHF/UHF. Our new ABIS pre-amplifier uses switchable filters to give optimum performance on the band in use and starts from 25 MHz avoiding the





NEVADA WB1300 Discone (25-1300 MHz) Stainless Steel top of the range....£59.95

NEVADA DISCONE (50-700 MHz) 8 Element High Quality£24 NEVADA PA 15 (100-960 MHz)

A new Collinear Ant, with over 9dB

gain at 900 MHz£49.95

NEVADA MOBILE ANT. (50-1300 MHz) MAGNETIC MOUNT Complete£27.90 GUTTER MOUNT Complete£24.90

LOG PERIODIC (105-1300 MHz)

20 El. Beam with over 12dB gain£89

MASTHEAD ANTENNA

For Scanning Enthusiasts Select 2 antennas at the mast-head remotely from one cable.

Frequency: DC to 1.3 GHz

Connectors: 'N' Type £49.95



LOW LOSS JAPANESE COA

Essential for optimum performance with wideband UHF scanners. We have directly imported this cable which has exceptional low loss and is good for frequencies up to 3GHz. Loss at 1GHz for 10 mtrs is 1.87 dB - 5D, 1.3 dB - 8D, 1.05 dB - 10D

| MODEL 5D (8.1mm Dia) | £0.56 per MTR |
|-----------------------|-----------------|
| MODEL 8D (11.1 mm) | . £1.40 per MTR |
| MODEL 10D (13mm Dia.) | £1.99 per MTR |

USE YOUR CREDIT CARD FOR SAME DAY DESPATCH



uniden



DX LETTER FROM AMERICA

Gerry L Dexter

Cuba is said to have provided funds to the Panamanian government so that it can purchase two short wave transmitters (50 and 100kW) which will be used by the government's Radio Nacional.

The project is still in its very early stages so it's quite likely to be two years, or even more, before any such station gets on the air.

Hawaii

The US State of Hawaii, considered as a separate radio country by many, has also been without a short wave broadcaster for many years but it looks like that, too, is to change. LeSea Broadcasting, which operates religious short wave station WHRI in Indiana, has filed an application for a short wave station in Hawaii.

If LeSea is as efficient in getting the new station on the air as they were with WHRI it's not unreasonable to expect the Hawaii outlet to be active sometime in 1990.

Radio Canada International

Some of the other news is not so happy. Most readers are aware of the sword hanging over the future of Radio Canada International. Canadian budgetary restrictions may mean the closure of RCI completely.

At the time of writing RCI was still hoping that a deluge of protest mail would salvage some, or all, of the service. So at present the question remains open. Some Canadian DXers say they think things look very bleak for RCI, however.

WSZO in the Marshall Islands has been off the air since October 1988, though not by choice. The transmitter is in need of some replacement parts and until they are at hand the station won't be heard on its usual 4.940 and 6.070MHz spots.

Tonga Back Again

Lack of spare parts forced Tonga's short wave off the air for a while as well, but that's said to be history now. Tonga is reported to again be active on its old 5.030MHz frequency, leaving North American DXers having to tangle with Radio Impacto, though that station doesn't fully block the Tonga reception window.

Tonga is an extremely difficult catch and only three or four DXers in North America have managed to hear the station. Panama, once home to half a dozen short wave broadcasters, has had no voice on the higher frequencies for at least a decade. But that may change in a couple of years.

Deutsche Welle, which is withdrawing its financial support from Radio Antilles in Montserrat and the associated relay installation, has now discontinued using Montserrat as a relay site. DW prefers to devote those funds to making improvements elsewhere. Various Caribbean broadcasters are discussing ways in which the Radio Antilles operation might be continued.

Latin America

It seems there is always short wave news happening in Latin America:

Bolivia has two new short wave stations in operation: Radio Horizonte is La Paz is on 6.005MHz and being heard with Spanish language programming from 1000UTC sign on.

Another new one is in Cobija. La Perla del Acre operates on 4.600MHz at around 0130, though the modulation is so poor it's nearly impossible to understand, even with a fairly good signal.

Chile

In Chile, Radio Universidad de Concepcion is being heard again on its 6.135MHz frequency. Listeners have heard it relaying the commerical Chilean station, Radio Mineria, and that confused things a bit but there's almost no doubt the transmitter is the university outlet. It's being logged around 1100.

Several listeners have reported picking up signals from Chilean time station CBV at Valparaiso on 8.677MHz. The signals are on for only five minutes at a time, about four times per day. North American DXers are hearing it from 0055-0100 and one has already received a QSL card.

Costa Rica

In Costa Rica, Adventist World Radio's Radio Lira at Alajuela has been coming in well on the 25m band around 0000 and 1300 with all Spanish programmes. The frequency is 11.780MHz, although that tends to slip down by as much as 3kHz.

A couple of listeners have reported

the reactivation of La Voz de Guatemala on 6.180MHz, although we haven't been able to confirm this with a reception of our own. It may be active only on a sporadic basis.

Emisoras Paraguay, inactive for about two years, has returned to its former 6.015MHz position about 0830. Radio Nacional de Paraguay has been coming through with signals of very good strength around 0000 and later on 9.735MHz.

There appears to be a new religious station on the air from Ecuador but so far the station on 4.860MHz, with a sign on at about 1110UTC has not been identified.

Back to Hawaii briefly: the National Bureau of Standards time station WWVH is now airing propagation reports at :45 past the hour. These are the same as heard on WWV at :18 past the hour.

1989 DX Championships

In other news the 1989 North American DX Championships, sponsored by two SWBC DX newsletters, *Numero Uno* and *Fine Tuning*, was won by veteran DXer Jim Young of Wrightwood, California. Young logged 337 stations in 123 countries to give him 925 points and first place. Young also took the top place in the first NADXC held during 1988.

1989 Convention

The 1989 convention of the Association of North American Radio Clubs, held in Florida in mid-July, drew somewhere between 110-150 people, only about a third of the number the convention was drawing two or three years ago. Attendence was also down at the 1988 meeting in California.

That's hard to explain when all the indicators show that interest is short wave in the US is stronger today than at any time since World War Two!

Short Wave Radio Week

An idea designed to further increase the public's awareness of short wave radio, particularly in North America, is Short Wave Radio Week which will be held during 12-18 March 1990 and the second full week of March in following years.

Sponsored by radio book publisher, Tiare Publications, the week is designed to call media attention to short wave and generate newspaper, magazine, radio and TV stories about the medium.

That's it for this time. Comments are always welcome. Till the next letter, in three month's time, good listening!



JOHNSONS SHORTWAVE RADIO

KEEP YOUR RADIO'S TUNED IN AND YOUR BRAIN SWITCHED ON!

REVIEWED FEBRUARY 1989 BY THE BBC WAVEGUIDE PROGRAMME ON THE **WORLD SERVICE**

TMR 7602

GENERAL COVERAGE
COMMUNICATIONS RECEIVER TATUNG/DECCA

GAVE IT FOUR OUT OF FIVE FOR PERFORMANCE & QUALITY

SPECIFICATIONS & FEATURES

 ★ 150-29.999 continuous tuning with no gaps. Phase locked loop-double conversion
 Superheterodyne ★ Full Shortwave/AM/SSB 150-29999kHz No Gaps! + FM 87.5 –
 108 Mono/Stereo ★ Five Tuning Functions: Direct Press Button Frequency Input Auto Scanning, Manual Scanning Memory Recall and Manual Tuning Knob * Built-in Clock and Alarm. Radio Turns on Automatically at preset time & Frequency. * Large digital frequency display. * Fourteen Memories — Nine Memory Channels For Your Favourite Station Frequencies. — Last Setting of Mode & Waveband Stored in 5 Memories. * Direct Press-Button Access To All 12 Shortwave Broadcast Bands. * Two Power Sources — Battery or AC Mains Adaptor. * General Coverage of all AM Bands In LW/MW/SW (Dedicated Broadcast Band Coverage on all Versions) Plus of Course The FM Band for Quality Sound Broadcasts in Headphone Stereo. * SLEEP Function Turns the Radio On or Off After an Adjustable Time of 10-90 Minutes. * Separate BASS & TREBLE Controls for Maximum Listening Pleasure. * External Antenna Jack for Better Reception. * Adjustable RF GAIN Control to Prevent Overloading When Listening Close to Other Strong Stations or if There is Interference. * New improved wide/narrow filter (6/2.7kHz) * BFO Control (Beat Frequency Oscillator) Enables Reception of SSB/USB/LSB (Single Side Band) and CW (Morse Code) Transmissions. * Illuminated Display to Facilitate Night-Time Use. * Designed for Scanning, Manual Scanning Memory Recall and Manual Tuning Knob * Built-in Clock Transmissions. * Illuminated Display to Facilitate Night-Time Use. * Designed for Both Portable and Desk Top Use. * Five dot LED Signal Strength Indicator. * Dimensions:— 29.2cm x 16.0cm (11.5in. x 6.3 in. x 2.36 in.)

Output: - 1200mW (10% THD). ★ Weight: - 1.7kg. (3.75lbs) Without Batteries.

Wide/Narrow Filter Switch.

NORMALLY

£149 99 £99.99

OUR PRICE (Subject to availability!)

MAKERS APPROVED POWER SUPPLY

£8 CHECK/TEST/PACK & DELIVERY FULLY CHECKED & TESTED PRIOR TO DESPATCH IN ALL MODES - IN OUR WORKSHOP. **VAT FREE EXPORT SCHEME ***

FULLY DETAILED CATALOGUE & LARGE S.A.E. FOR ALL AND ANY CORRESPONDENCE OR GIVE US A CALL ON THE DOG & BONE

Plus 50p postage

"SHORT WAVE" "MULTIBAND" ANASONIC

RF B60DL

A compact multi-band PLL quartz synthesized digital tuner, with clock/timer and 36 station pre-set memories.

Multi-band reception F M / M W / L W / S W (1.615-29.999MHz).

Double Superheterodyne system on LW/MW/SW.

36 channel pre-set with memory back up (up to 9 stations per band).

Two tuning methods: rotary electronic dial or 2-way direct access (frequency or meter band). icn multi-colour information display including dual time clock. Operation hold switch.

AC adapter, earphone, carry case and long range shortwave wire antenna

84 Page

Shortwave Frequ



Market researched Price 179.95 (Radio Nederlands) our price £129.95 cash

> DIMENSIONS: WEIGHT: POWER SUPPLY: 198 (W) x 118 (H) x 33.5 (D) mm 650g (without batteries) 240V ac 50Hz (via adapter supplied) or 4 x UM-3 batteries (not included.) 2 x UM-3 batteries required for clock and memory (not included).

Radio Nederlands gave this radio a superb review •

"Richer audio than Sony ICF7600DS"

(Radio Nederlands) (Read WRTH" '89 receiver guide)

VISA

Remember, if you're spying out for a good radio, Czech us out first and that way you won't get caught.

JOHNSONS SHORTWAVE RADIO 43 Friar Street, Worcester WR1 2NA Tel: 0905 25740



ICOM

ICOM R71 General Coverage Receiver £855



FIRST CLASS SHORT WAVE RECEIVER. BUY THIS FOR £855 AND RECEIVE AN ARA 30 FREE. WORTH £129. Also R7000 complete with ARA 900 £999.



ICOM R9000 100kHz-2GHZ £3,999

Inc ARA900+ARA30 Active Antenna

KENWOOD

| TS680 HF + 6m inc Mike | £895 |
|------------------------|------|
| R5000 | £799 |
| VC20 converter. | £160 |



STANDARD AX700 PANADAPTOR DeLuxe £575.00

COMMUNICATIONS LTD.

191 FRANCIS ROAD **LEYTON · E10 6NQ · LONDON**

TELEX 8953609 LEXTON G PHONE 01-558 0854 01-556 1415 FAX 01-558 1298

DRESSLER ACTIVE ANTENNAS

ARA 900 ACTIVE ANTENNA

50MHz to 1300MHz Gain 17dB Typical TECHNICAL SPECIFICATIONS FOR ARA 900

| Gain | 17dB Typical (14-17dB) | Frequency Range | 50-1300MHz | 14dB at 50-180MHz | 14dB at 50-180MHz | 1.0dB below 300MHz | 2.0dB below 300MHz | 2.0dB below 300MHz | 2.0dB below 500MHz | 2.0dB below 500MHz | 2.0dB below 500MHz | 1.0dB bel



Intercept Point 3rd Order + 18dBm a
Post £3.00 or Securicor £7.00 extra

ARA 30 ACTIVE ANTENNA 50kHz . . . 40MHz WITH LIMITED PERFORMANCE UP TO 100MHz

Professional electronic circuitry with very wide dynamic range. Meets professional demands both in electronics and mechanical ruggedness. 1.2m long glass fiber ord. Circuit is built into watergroof 2.5mm thick aluminium tube. Ideal for commercial and swl receiving systems. F129. See review in Practical Wireless August 1985 issue p.35. Both antennas come complete with 7 metres of cable, interface, prover sumply and brarkets. power supply and brackets.



AOR 2002 ... £ 475 AOR 2515 5 – 1500kHz ... POA

SONY

SONY ICF 2001D

4 Star Buy *

76-108 MHz 116-136 AIRBAND 153kHz-29.995MHz FM - AM - SSB 32 MEMORIES INC PSU, CARRY STRAP & EARPHONE Complete ICF2001D system including all above, plus £349 AN1.... Sony AIR7 £229 Sony Pro 80-150-kHz, 115-224MHz, AM—FM—SSB Sony AN1 Active Antenna . . £299 . £55 Sony AN3 Airband Antenna. . £53 SONY ICE 7600DS 76-108MHz

FM/AM/SSB 76-108MHz 153kHz-29.995MHz Complete with case, mains power supply, earphone and



frequency list YAESU



FRG 8800

FRG 8800

HF RECEIVER £585.00

VHF CONVERTER £ 100.00



FRG 9600 50 - 950 MHz £500.00

AIRBAND

Godfrey Manning G4GLM

I'm not so sure that "apparent wander" really relates to gyros. I think it's what happens when you walk out to the grass in search of your aeroplane, only to find that it was last left parked on the main apron! If you've any "alternative definitions" for aeronautical terms, then send 'em in and let's all have a giggle. Flying can be a serious subject at times, but it's also fun!

Follow-Ups...

Callsigns featured in the October issue. I have one more to add: "Teastar" is TEA (UK), a new offshoot of the better known TEA in Europe. Another bit of news from a few months ago concerned a proposed airport development at Sheffield. In fact this now looks like being another "STOLport" for short take-off aircraft only. The London (City) airport is still battling to be allowed to take jet equipment (that means the BAe 146) so I wonder what will happen at Sheffield? Would any local reader like to keep the news coming on this one?

The last word on the V1505 triode valve comes from **Graham Bedwell** (Wokingham). Despite being rated up to 1.5MHz the intended application is as a push/pull audio amplifier. Curious. Thanks to everyone who has gone out of their way to supply information on this device; I think that we can now close a very comprehensively filled file on that one.

...and Foul-Ups

In fact the next unfortunate item was nobody's fault. As I have mentioned before, there's never any peace when the Vulcan (XH558) is due to fly, as Christine, our "Airband" photographer, invariably drags me (willingly!) off to see it. That's why we ended up in the pouring rain at Abingdon airshow in mid-September. However, the last flying Vulcan didn't make it - due to cracked engine intake skins (again). Now, many of you will have seen the Vulcan Display Flight in action but I regret that after next season it will be grounded unless funding can be found. Make Chris happy-support her favourite aircraft - by joining The Vulcan Association, 207 Weoley Castle Road, Weoley Castle, Birmingham B29 **5QW**

Of greater consequence is the report of an uncontained engine failure on a Boeing 747 prior to V1 at Gatwick in early September, thanks to **Bob Parkes G3REP** (Steyning, West Sussex) for spotting this in the local press. Uncontained means that bits of exploding engine broke out of the engine cowling; and V1 is the speed during the take-off run acceleration after which it is impossible to stop the aircraft on the remaining runway and lift-off is essential

Let's get airborne with a good crop of your letters plus all the usual features.

(even with an engine out). As with all accidents I reserve judgment until I see the full report from the Air Accidents Investigation Branch.

In the September issue the abbreviations section is slightly wrong; an a.d.f. is an automatic direction finder whether airborne or not! To **Geoff Halligey** (Bridgend, Mid-Glamorgan) who spotted this, I say I cannot tell a lie - the editor prepares the abbreviations panel! Geoff tells me that he spent 11 years sat in front of an a.d.f. for BEA; I'm intrigued to know in exactly what you were sitting in! Could be an aeroplane or a helicopter - I give in, do tell us.

Agony Column

In agony this month is Alec Pacey (Yeovil, Somerset) whose AR-900 receiver seems to be misbehaving. Various frequencies can be selected but, on entering them into the memory, they change "up or down a few kilohertz. Alec noticed that all such mischievous frequencies had a two or a seven as their second decimal (tens of kilohertz) place. Well, I'm sure that I can explain this and suggest, Alec, that you persevere with the receiver and try out my suggestion. All airband communication channels are spaced by 25kHz. So, valid digits after the decimal point (frequencies in MHz) are .000, .025, .050, .075, .100, .125, .150, .175, .200 etc. etc. Note that whenever there is a two or a seven in the middle place, the last digit is a five. Now look at the frequency selection box in many cockpits (e.g. as shown in my "Aeronautical Radio" article, May 1987). It only displays two decimal digits! Not

only that, but frequency lists also give frequencies this way. So London (Gatwick) a.t.i.s., for example, is listed as 128.47MHz and is selected as such in the cockpit. But its real frequency is 128.475MHz and your receiver probably allows for this, giving a truly accurate readout on its display. It's not that the airborne equipment is tuned wrongly it's simply that there is no ambiguity even if the last decimal place isn't quoted. Pilots (and airborne radio designers) know about this convention. So should your dealer - and that he didn't is, to my mind, disappointing. Let me ask you to go back to your set with this new-found knowledge. Perhaps you will write again when you've tried this out?

Can You Help?

Now over to you to provide help to **John Fawke** (Birmingham). He is trying to obtain two things. Firstly, a parachute seat cushion, brown colour, with pressstud fasteners, dating from the late 1940s. Secondly, any mementos or equipment dating from the Battle of Britain and suitable for use in a display being mounted by an air training corps. All offers of help to me via the editorial office address please.

You Write

It's strange the way the non-technical press views aeronautical matters. **L. M. J. Mitton** (Nottingham) was reminded of this on reading a Sunday colour supplement. Apparently, F-111 fighters land at RAF Croughton, near Brackley, alongside the A43 road. In fact this installation is an antenna farm - not ideal for landing an aircraft! Mustn't believe all

I'm glad that **Michael Ellard** (Cork) enjoys and looks forward to this column.



Approaching Runway 26L at Gatwick. The threshold is quite a bit beyond the apron. Note the glideslope antenna off to the left of the threshold, also the precision approach path indicator lights. *Photo Godfrey Manning*.

AIRBAND

The PRO-80 has been found good apart from broadcast breakthrough from the v.h.f. band. Michael is puzzled that 132.940 and 132.945MHz seem to be different frequencies allocated to the same thing. Note that they are only 5kHz apart.

I suspect that 132.950MHz is the correct 25kHz channel (see my remarks above in the Agony Column) but the ground station might be a relay. As several relays transmit on the same nominal channel they are all offset from each other by a few kHz to avoid mutual interference.

I must say that this is not usually listed in the various publications because airborne receivers have wide enough selectivity not to be affected by small offsets. Some scanning receivers, though, have sharper selectivity and the frequency difference will need to be taken into account.

"I have recently returned to the hobby... SWM has been a great help" says **Bob Biggart** (Redhill, Surrey) who works in flight operations control and hence uses h.f. radio almost daily.

Airline companies have h.f. u.s.b. networks for their own operational purposes, operated for example by Air Radio Inc. (ARINC) in the USA and British Airways in the UK.

Maritime stations such as British Telecom's Portishead Radio can also arrange to 'phone patch from aircraft.

Most of these frequencies have been covered in "Airband" but an update would always be welcome. Bob also reminds us of some of the *en route* h.f. allocations he comes across: Africa AF1-3 11.300MHz; Africa AF1-1 8.861MHz; New York/Gander Volmet 13.270MHz; Honolulu Volmet 8.828MHz, all u.s.b.

Frequency and Operational News

The Civil Aviation Authority (CAA) continues to provide helpful information through the *General Aviation Safety Information Leaflet* (GASIL) 8/89. At RAF Kemble the Tower frequency of 122.1 MHz has been replaced by 118.9 MHz. The Cranfield n.d.b. on 850 kHz has a new ident (CIT: dah-di-dah-dit, di-dit, dah); the Stornoway n.d.b. on 669.5 kHz will now identify as SWY (di-didit, di-dah-dah, dah-di-dah-dah).

Also reported is a proposed change of rules concerning secondary surveillance radar transponders (the device that identifies the aircraft on radar through selection of the appropriate "squawk" number).

All aircraft flying above flight level 100 (ten thousand feet on the standard altimeter pressure setting) must carry a transponder; with four digits making up the squawk number, and each digit ranging from 0 through to 7 inclusive, there are 4096 identity codes which operate in what is known as mode A. Also required is the ability to send the flight level - this is known as mode C.

Both of these bits of information appear on the radar screen. It is now suggested that a 4096 code + mode C transponder will be mandatory for flights above FL50.

To change the subject, nobody believes me when I tell them that, in my Museum, I have a transponder which allows each squawk digit to go up to eight rather than seven (see "Airband," April 89, page 33)! Can anyone shed light on this device, made by Cossor for fitting in the VC-10?

The GASIL of 8/89 carried extracts

F - G F B Z

So William 2

So William 2

Total real Units

Total real Units

Saab 340A F-GFBZ (083) of Brit Air approaching Runway 26L at Gatwick. Descending through 60ft on the QFE 1008mb, threshold speed 115kts almost achieved. Wind 295° 12kts hence drift correction as seen on the h.s.i. (i.l.s. is tuned in). Gear down and locked. *Photo Godfrey Manning*.

from *Notams*, the official NOTifications to AirMen (and AirWomen) published by the regulatory authority in each state (the CAA in the UK). Staverton's runway 18/36 has been withdrawn. At Halfpenny Green prior permission is now required by all aircraft.

Dave Taskis (Romford, Essex) has sent in details of the assignment of 136-137MHz to the aeronautical mobile service. Although this becomes the primary service starting on 1 January 1990, there will still be allocations to Transit (136.65MHz) and NOAA (136.77MHz) satellites.

Above 137MHz there are plenty of examples of spot frequencies especially in Europe though fewer in the UK. In 1974 St. Athan Radar was in the 144MHz amateur band on 144.81MHz and I well remember that my amateur radio licence of around that time forbade operation on certain spot aeronautical frequencies.

The next big upheaval (see "Airband," June 1989) will be the central control function to be implemented at the London Air Traffic Contol Centre. If any reader has more details, please make them known to us all.

Information Sources

John Davies (Solihull, West Midlands), co-author of *High in the Sky*, has written about the new edition which is available from The Aviation Hobby Shop, 4 Horton Parade, Horton Road, West Drayton, Middlesex UB7 8EA. This contains useful lists of SelCals, routes, frequencies, etc. Price to be confirmed.

I often take the technical jargon for granted, and don't explain it each time it appears in this column. Otherwise, the same explanations would come up month after month! However, I'm sure that most readers must find things that need explaining from time to time.

If so, don't let it pass; write in and ask for an explanation to appear in the next issue. That way, I can give exactly the balance that you, the reader, want. Till we meet next time.

The next three deadlines (for topical information) are October 13, November 3 and December 1.

| | Abbreviations | | |
|---------------|--|--|--|
| a.d.f. | automatic direction finder | | |
| a.t.i.s. | automatic terminal information service | | |
| h.f. | high frequency | | |
| i.l.s. kHz | instrument landing system kilohertz | | |
| kts | knots | | |
| mb MHz | millibar | | |
| n.d.b. | megahertz non-directional beacon | | |
| u.s.b. | upper sideband | | |
| v.h.f. | very high frequency | | |

AMATEUR BANDS ROUND-UP

Paul Essery GW3KFE PO Box 4, Newtown, Powys SY16 1ZZ

Over the past few months, I have tried to persuade you that you don't HAVE to spend lots of money to set up a receiving station, or to expand it's use from just receiving telephony to covering the other modes. Now, let's go the other way at it. Imagine I have a simple receiver and a super one side by side and that I am well skilled in "driving" them both. In general, I will find that both receivers will hear most signals; for one reason or another there will be a few signals that "favour" one receiver or the other. How then can we improve our DX returns?

First, if I am using an "antenna plus an earth" arrangement I can spend time and energy in improving the earth side. Second, I can use an antenna tuning unit to try and extract from the system all the signals it is picking up.

Third, I can get my main span of the antenna higher up in the air. If I am using a dipole type of arrangement, I can measure the s.w.r. or I can get a local transmitting type to come along and do this measurement; following up in either case by "pruning" to get the best s.w.r. in midband; and then I can try and get my dipole up higher.

So - a dipole is a dipole is a dipole; what's the point? Just imagine that by tweaking everything up "on the nose" I win back 6dB's worth of losses. What will this do? First, if we look at the times when the band is open to some part of the world, we will find more signals there; I have in fact uncovered a new layer of DX, because in effect our receiver will now hear signals that were previously below audibility. Second, when I find our receiver front-end being overloaded by big stuff outside the band, I can put in 6dB of attenuation and still be no worse than I was before I tweaked the antenna. For an I.f. band listener on, say the 3.5 MHz band, this is manna indeed. Third, when the band starts to close, your man will be audible just that bit longer. Haven't you often noticed the local Big Guns still swapping reports when to you the band is dead? That is a function of their antenna, not their receiver.

If you could imagine a dipole which could run up and down a track between say, ground level and 40m high, without losing tune, and tune it to a steady DX signal, you would find that for the first 20m of height you would be in profit all the way, with a smaller profit as you went up the last part of the track to the top. At the same time it would be noticed that as the DX signals improve, so the local EUs either don't gain so much or even fall away a little. Twenty-odd years ago G3NMH, then living Swindon way, demonstrated the truth of this, and afterwards when we worked a South American station at RS59 with the beam at around the 27m mark, a nearby G station with a similar beam at fifty couldn't even hear the chap. To this other G station the band was already closed. Although yours truly knew that in theory this might be the case, it was

the first time that the proposition had been demonstrated quite so powerfully. What it boils down to is that the ideal antenna support is the highest possible, with preferable facilities to wind it down so that if say, European DX such as a genuine ZA popped up, one could adjust the height to suit the conditions and the pile-up. Additionally, there is no doubt that one sleeps better in a gale when the tower is wound down! To sum up, the difference between Big Guns and Little Pistols is all up in the air.

The Listening Period August 12/13

I was unable to take part, thanks to a minor domestic disaster, but those who entered seem to have had fun. Philip Davies of Market Drayton, for example. He tried eight bands in total, using 1.8, 3.5, 7, 14, 18, 21, 24 and 28MHz an 8m folded dipole in the loft is made of 300 Ω ribbon and fed with the same stuff. This is used "as is" on the higher bands, and on the lower ones, one leg is disconnected to make "Chinese long wire" and in the shack the Eddystone 840A is now 31 years old and seems as good as when it was first bought new. On 1.8MHz, G and GW were noted, frustratingly, Russians using Russian phonetics so their calls couldn't be copied. On 7MHz, 9L1VM was regarded as a Gotaway for the simple reason that the EU QRM was making him unreadable most of the time even though he was identified. Colombians were using the HJ prefix and CY0DXX on Sable Islands was a good one to catch. As usual Twenty was the place where it all happened and here FO5FO in Tahiti (QSL via F2BS) was perhaps the pick of the crop, though ZLs always give a thrill, and V44Kl, HR1FMH, and VK7KH in Tasmania were not to be sneezed at, 21MHz was also fine with J52US, 4U1VIC, ED5TIA, R4PWY in Oblast 094, Kazan, to celebrate 1100 years of Islam in the Soviet Union. Down on Ten ZD8, Ascension Island, TZ6VV, Mali Republic, welcomed. Turning to the WARC Bands, 18MHz gave ZD8 again, ZL2 and VK5, while 24MHz waited until the very end, before a DX station was heard working Europe, and after a scratch round the QRM it was logged as ZS8MI, on Marion Island. A pleasant way to finish! With a score of 228,288 points covering eight bands (no 10MHz) and 87 scoring countries, Philip tops the pile this time.

Our runner up was Andy Brown, of Barnet, who has a vertical half-wave on the roof for 28MHz, and random-length wire in the roof for the other bands; for v.h.f. there is the broadband scanner antenna, and a home-made dipole for 144MHz. These are tuned or matched by way of a Global AT-1000, and fed to which ever of the three receivers is in use; JR500S, Realistic DX-400, and Realistic PRO-2003 scanner, by way of a three-way switch; audio outputs are switched to a graphic equaliser for the benefit of the ears. Andy found

the band was a little flat - to the point where he began to wonder about his equipment! -on the Saturday morning. Saturday evening was a little better but still disappointing; but on the Sunday things livened up a little. In sum, an interesting SLP, but conditions weren't by any means memorable. Andy heard 55 countries in all, used ten bands (one contact each on 144 and 432MHz) and rattled up 188,100 points.

In third place came John Heath (Kirkby Mallory) who commented in his covering letter (referring to the previous SLP) that he didn't think it was in the spirit of things to have three receivers; as to that, I have been at this radio game for a long time, and has never yet found a serious way to tuning two receivers at once, or indeed lending his one remaining working ear to more than one receiver! Seriously, I think the use of more than one receiver gives little or no advantage, unless it adds coverage of more bands. To revert to his entry, John sticks to his FRG-8800 to which he has either a 37m wire, or a 5 vertical, ground-mounted. The audio is again processed, this time by means of a Datong audio filter. John notes that there was a spectacular loss of signals on Saturday afternoon and from later listening he understood it to have been a solar event. Eight bands were used, all between 1.8 and 28MHz, less 10MHz, and 67 countries.

Our old supporter N. Henbrey (Northiam) has been drawn out of hibernation by the SLP; Norman scored out 72 countries four bands and so clocked up 59616 points, for a fourth place.

Now for a spot of analysis. Everyone seems to have had fun and the scoring, as I intended, encouraged multi-band operation. Obviously the luck favoured those who avoided the bad patch on the Saturday morning, and equally, the extra multiplier favoured those who use home-brew antennas. Above all as far as the columnar point of view goes, the presentation of the logs this time was not far short of superb, for which my thanks to everyone!

Next SLP

Since everyone seems to like these, I'll set you another two: December 2/ 3 weekend, with the rules almost unchanged. Thus, choose your six hours anywhere within the 48 hours. between 0001UTC on the Saturday to 2359 on the Sunday; cover as many amateur bands as you like or can manage. Log as many QSOs as you can, and indicate the callsigns at both ends of the contact. Claim a point for each European logged, two points for logging a station in another continent. Double the points if you hear the station on a home brew antenna. Add up the points so scored, then multiply it by a multiplier comprising the total number of amateur bands used times the total number of countries heard, counting a country only once for multiplier

credit (e.g. if you hear, say VK on both 7 and 14MHz, only one multiplier point accrues). Send in your logs to meet the December deadline date. As for the second one, use the same rules but take up to twelve hours in as many sessions as you like, over the period between 0001 Christmas Eve and 2359 on 1 January 1990. That should help the Christmas Pud go down. Above all, have fun - that's what it's all about!

Letters

First Ron Pearce (Bungay) who stays with his one-valve job; on 21MHz this month Ron logged VO1SA, JRRCQ, and 5B4TI, while his favourite 14MHz gave 4X4DK, KD6USN, K1MAN, VK2PK, and W5ESI/MM the R/O on a bulk carrier in the Western Mediterranean. As he says - so who needs a black box!!

Mike Davis lives in Thornton Heath, and recently built an 3.5MHz direct conversion receiver to a design by R. A Penfold. Mike is highly impressed with what he hears, and echoes Ron Pearce's words. So far it's been W3JOR, VO1FG, RD5DX in Azerbaijan and VE1RCMP; and with the latter station it was interesting to note how while Mike was copying the VE without too much trouble, stations to the west of him were having more success, but those calling from Mike's east - Europe mainland - were having considerable difficulties.

John Court's letter oostmarked Birmingham; John also listened to the VE1RCMP signal on 3.5MHz. plus on 7MHz an enormous pile-up after GU3FJL, Stan, operating from Alderney, then OH2AQ/OH0 in Aland, F6FGY/TK in Corsica, EK2RF, a DX-pedition for whom the QSL address is UQ1GG all-same 1989 Call Book. V31BB was heard at 0230 from San Pedro, Belize, which he says is all the QSL address you need. John heard a station operating aeronautical mobile, which is quite legal for USA stations but not allowable in most cother countries. Another conundrum was the station claiming to be in Salt Lake City Utah rather than in Texas. This sort of thing arises from the current situation that in USA you are nowadays issued with a call where the digit refers to the area in which the licence was issued. Thus you can have a callsign issued in California, and retained when the owner moves, say to Maine, to the confusion of all and sundry. Portables however append the call area they are in to the tail of the call, for example W6AM/1.

Several of your letters note the time taken to positively identify a DX station under a pile-up. ZS8MI for example, took Philip Davies ten minutes to identify on 24MHz, while Mike Davis took nearly an hour before he was CERTAIN of his VE1RCMP on 3.5MHz. This is always a problem, and the fashion for partial calls has made the problem worse. Another thing, particularly prevalent among the non-DX amateurs is the habit of not giving their own call last. The

REVCO

WHEN QUALITY COUNTS

REVCONE



The UK's favourite discone composed of traditional British

The UK's favourite discone composed of traditional British quality engineering. The REVCONE works well without exaggerated advertising claims. It is designed to cover 50 to 500 MHz, and thousands of satisfied users will testify to its efficiency. Unlike some manufacturers we do not claim a wider frequency coverage, and we do not quote inflated figures for gain. A gain figure is meaningless unless the reference point is stated. Optional vertical whip feature: It is possible to fit a vertical whip section to a discone. We do not want to give you the "hard sell" where this vertical element is concerned, but there is some evidence that it may improve the performance of the antenna around the resonant frequency of the whip. That's why we make it an optional feature. Another option is the N-type connector instead of the popular SO239. N-types give a better UHF performance, but they cost a bit more. The choice is yours. Because the REVCONE is British-made by a Company which has been in business for 30 years, you buy with confidence, knowing that there is back-up should anything go wrong.

RADAC



This Wide-band antenna offers an interesting alternative to the discone. It is simply an array of dipoles, but the clever bit involves arranging the dipoles to maximise bandwidth and minimise interaction. The RADAC can be set up for a range of frequencies from 27MHz to 500 MHz, and because very good impedance matches can be obtained the user can specify any six frequency bands in this range for optimised performance, either for receiving, or more usefully, for transmitting. For example, all the Amateur Bands from 10m to 70cm can be covered in one antenna. If you are in the PMR business, the RADAC can be customised for your needs. Alroraft listening enthusiasts can specify VHF & UHF Airband coverage.

coverage.
What a versatile antennal Design and engineering excellence from REVCOI

WIDE-BAND PRE-AMPLIFIERS

WIDE-BAND PRE-AMPLIFIERS

The problem with omni-directional wide-band antennas is their lack of gain.

The REVCO PA3 range of wide-band pre-amplifiers complement the antennas and compensate for their short-comings.

The basic specification of the products is similar: coverage 20MHz-1GHz, at 1GHz: minimum gain 13dB, noise factor 5.5dB. Choose from a mast-head version PA3 or a standard die-cast box style (PA3). Best results are normally obtained from the masthead model which gives a boost to weak signals which would otherwise have been lost in the feeder cable. Also feeder cable noise is not amplified which is the case if the amplifier is mounted at the base of the feeder. On the other hand, the die-cast box version requires no special installation and is readily taken out of circuit. The masthead model is supplied with a special power unit which feeds the DC supply into the antenna feeder. No psu is provided for the PA31, as any 9-15v DC source is suitable (current requirement about 25mA). The PA3 finds application in instrument work, e.g. input to spectrum analysers, boosting the output from signal generators to give a low-power Tx.

The standard version of the PA3 has BNC sockets and is designated "PA3/B"; available to special order N-type sockets ("PA3/N") or SO239 ("PA3/S"). A special feature of the PA3 series is a high-pass filter to attenuate frequencies below 20MHz; high-power HF& MF broadcast stations can be very troublesomel

to attenuate frequencies below ZUMPIZ; high-HF&MF broadcast stations can be very trouble

ON-GLASS ANTENNAS

This type of antenna mount has been around for a long time, but they are very difficult to produce successfully at VHF. The Cellular Radio Industry has popularised the glass-mount, but there are fewer design problems at 900MHz, because the coupling assemblies are small. REVCO's extensive experience in making the UK's best Cellular On-glass has led to the production of superior quality VHF and UHF models. Here are a few facts which you should know:
Coupling efficiency: apart from the question of effective power transfer to the outside world, you don't want too much RF floating around inside the car, do you? Not healthy for vehicle electronic systems, and possibly not good for humans either. REVCO glass mounts feature very efficient power transfer.
Sticking power: no good if they fall off half way home. A properly installed REVCO stays on. Should you change your car, a refit kit is available.
Simplicity: Some of the competition has a mutitude of loose components: the REVCO has 2 pre-assembled parts: inside and outside. What could be simpler? Weather-resistance: REVCO antennas are made from corrosion resistant materials so you can leave them out in the rain with confidence. It is not necessary to plaster the product with silicone rubber to keep the water out.

The REVCO glass mounts do cost a bit more, which reflects these superior features.

features.

REVCO also make a full range of mobile antennas for frequencies from 27MHz to 950MHz, and new products are constantly under development. Contact your local Dealer or in case of difficulty write, phone or fax. Trade enquiries welcome. Revco Electronics Ltd, Old Station Yard, South Brent, S Devon TQ10 9AL Tel: 0364 73394 Fax: 0364 72007

Reg Ward & Co. Ltd.

1 Western Parade, West Street, Axminster, Devon EX13 5NY. Telephone: Axminster (0297) 34918

YAESU SONY

YAESU FRG 8800 £649.00



Super HF/VHF receiver (VHF option) LCD direct readout with 8-bit CPU function control, 21-button keypad entry

or V.F.O. frequency selection. Full general coverage 150kHz-29.999MHz. AM/FM/LSB/USB/CW. 12 memories Honor 29, 999min Am/rm/ 280/USb/ CW. 12 liles with back up. 100, 120, 220, 240V, plus 12V d.c. operation (optional). Clock and timer on/off control — fast/slow fune dial lock — computer control socket. FRV8900 VHF CONVERTIBLE £100.00 (118-174MHz direct read-out - plug in). FRVWFM £49.00 (wide band FM unit).

YAESU FRG 9600 £499.00
All-mode scanning receiver providing leatures never offered before covering 60 through 905 MHz continuously, with 100 keypad-programmable memory channels.

£855.00 IC-R71E HF Receiver

100kHz-30MHz CW/SSB/AM/RTTY/FM (optional). Direct frequency entry. 32 memories. Scanning. Remote control and 12 volt d.c. option.



IC-R7000 VHF/UHF £989.00

Continuous coverage receiver. 25MHz-2000MHz. FM/AM/SSB modes. Direct frequency entry. 99 memories. Scanning, remote control option.

KENWOOD

ICOM KENWOOD R5000 £875.00

The frequency range is continuous from 100kHz to 30MHz and its modes of operation are USB, LSB, CW, AM, FM and FSK. An optional VHF converter (VC20) extends the frequency range to include 108 to 174 MHz.



R2000 £595.00

This is an innovative all-mode SSB, CW, AM, FM receiver that covers 150kHz-30MHz. With an optional VC-10 VHF converter unit, coverage of the 118-174MHz frequency range is possible. New microprocessor controlled operating features and an "UP" conversion PLL circuit assure maximum flexibility and ease of operation.

NEWSONY * NEWSONY'

ICFPRO80

£299.00



Super-wide coverage (PRO80 – 150kHz-108MHz plus 115.15MHz-223MHz, PR070 – 150kHz – 108MHz**

- Pro-feel 8-way tuning system 40-station random preset
- memory memory 2-position AM selectivity SSB and narrow FM reception* Squelch controller (auto & manual)



Super-wide coverage (150-29999.9kHz, 76-108MHz, 116-136MHz) with the versatility of both digital and "precise-feel" analog tuning. There's also two types of scan modes, either auto-stop or 1.5 second hold. 2-position AM -selectivity, AM RFgain control, AM attenuator, 3-position tone control, direct meter band access, 4-event programmable timer and SSB' reception. Plus an external antenna for AM, FM and AIR Band. In short, everything an enthusiast could ever want in a high-performance receiver — and can only get from Sony!





Direct access digital keyboard and large, easy-to-read LCD Multi Display. Advanced quartz-locked PLL-synthesizer. With the memory preset, you can select once of your 10 favourite stations at the touch of a button. There's also auto-scan or manual tuning with the up/down keys. A sensitivity select switch for all bands, from 153 to 29998kHz and 76 to 108MHz, plus SSB fine-tuning reception, 2-position tone control, a built-in clock and timer, a sleep switch.

AIR 7

- AIR band/FM/AM reception
 Compact, hand-held
 - design

 Quartz PLL-synthesizer
 digital tuning

 Microprocessor control of
 - direct, scan, present tuning, plus the program, priority and delayed scan functions for AIR band 30-station preset memory
 - (10 per band)
 - Front-panel oval speaker Rubber-booted helical
 - antenna
 Carrying belt and earphone

AIRHANDY SKYVOICE REAL VALUE AT £129.00 carriage £3.00 (KE-3000), airband monitor 118-136MHz/AM720 channels
VHF HANDY RX superlow price £5

VHF HANDY RX

A lightweight but tough little monitor receiver 141.00-179.99MHz with accessories

HX850EREGENCY

20 Channel memory AM/FM selectable scanner 60-89MHz, 118-136MHz, 140-174MHz, 406-495MHz

AR900 VHF/UHF AIRBAND H/HELD SCANNER £235.00 carriage £3.00 AR800 VHF/UHF £199.00 carriage £3.00

Handheld scanner 75-105, 118-174 406-495 830-950MHz.



NEW LOWE HF-225

£395.00 carriage £5.00

Coverage is continuous from 30kHz to 30 MHz and operating modes are AM, USB, LSB and CW with an optional FM and synchronous AM board. A comprehensive range of bandwidth filters are standard: 2.5, 4, 7 or 10kHz. There is a 400Hz audio filter for CW reception. Controls are very simple and the frequency tuned is displayed on a large back-lit liquid crystal display. Power requirements are 12V d.c. at around 250mA and internal NiCad batteries give around 10 hours portable operation. The lithium battery gives back-up for the 30 memories for some ten years.

£229 00

OPEN TUES.-SAT. 9.00-5.30 (CLOSED MONDAYS) LUNCH 1.00-2.00

STOCK ITEMS USUALLY **DESPATCHED WITHIN 48 HOURS**



Instant credit available. Mail/Telephone order by cheque or credit card. Cheques cleared before goods despatched.

whole object of defining which way round to give callsigns is to avoid confusion; so the last callsign mentioned is always (in theory!) the one whose voice you are listening to. Partial calls of course are again the rules of any licence in any country, but there does seem to be a campaign among the columnists over this so perhaps it will go away.

A. G. Duck (Birchington) it will be recalled uses a Matsui receiver; however, he is seriously limited in the antenna line of country and has to try such things as window-frame mountings, and hope that something will prove to give adequate coverage. In such a situation it is probably a good idea to get hold of a great-circle projection world map based on

London - an old one will do for this purpose - and to stick pins in representing all the stations heard. If one takes care to arrange one's listening periods over a month such that the whole 24 hours of a day have been looked at, then the flags in the map will give a fair idea of the favoured directions. When a new antenna is tried the exercise can be

repeated and results compared. A suitable map was presented with this magazine back in the April issue, and a printshop could run off several copies. You could then do an exercise on the map for each band which might be very interesting. After all, you can lay a fine signal lobe into a blank lump of ocean, but you won't hear many amateur radio stations there!

DECODE

Mike Richards G4WNC 200 Christchurch Road, Ringwood, Hants BH24 3AS

Thank you all for supplying a bumper postbag this month - it's good to know that the column is read!

Interference Solution

Just for a change this month, I have a solution rather than a problem for you.

Rob Innes of Harwick is a keen utility listener who uses a Spectrum +2 computer running RX4 software from Technical Software. The problem he encountered was quite severe interference, which was making monitoring rather difficult to say the least. The source of the interference was identified as the connection between the computer and the television.

For those of you who may not be sure how to isolate the interference the process is quite straightforward. It's simply a matter of operating the system with various items disconnected. For example, to establish if the interference is coming from the connection between the computer and the television, you first set the system up as normal and note the level of the interference. Next you switch off the equipment, remove the lead between the computer and the television, then switch on the equipment again. If this lead was causing the interference you will find that the interference level will have reduced significantly.

Anyway, to get back to Rob's case. having isolated the source of the interference a cure was the next problem. For this Rob referred back to an earlier case where I had suggested that feritte beads can often prove useful in these cases. Having searched the junk box the only ferrite that Rob could find was some ferrite rings and a length of feritte rod. The rings were tried first, but unfortunately the plug on the computer to television lead was too big to fit through the hole. The next stage was to try winding the lead around the ferrite rod. You can imagine Rob's delight when he discovered that this significantly reduced the level of interference. Being a true experimenter he was not content to stop at this point, so decided to see if he could reduce the interference still further. He consequently discovered that the interference virtually disappeared when the rod was about three quarter way in. An alternative would be to gradually unwind the lead from the rod until a point of minimum interference was reached.

So, as you can see from this example, solving interference

problems is not necessarily a high tech process and it is well worth trying a few simple solutions.

If you have had any successful experiences solving interference problems, please drop me a line with the details so I can pass on the good news.

Readers Letters

Ivan Chadwick (1) of Wakefield writes with several points. The first software concerns for the Commodore C64, where Ivan has a number of programs for radio associated purposes such as distance, antenna and c.w. decoding. The programs are not for sale as such, but he is very happy to send out copies, providing you include a 5.25" or 3.5" disk and full return postage. I have included his address at the end of the column.

Ivan has maintained a keen interest in radio for many years, but has only recently combined this with his interest in computers to explore the world of utility monitoring. The current equipment line-up consists of a Trio R-1000 receiver which is fed by a modified Datong AD270 active antenna - the mod enabled the use of a vertical whip as opposed to a small dipole. Decoding is achieved with the popular RX4 program and TIFI interface from Technical Software. Ivan reports very good results from this set-up, including reliable reception of c.w. up to 40 words per minute.

One other piece of equipment in regular use by Ivan is a Datong FL3 audio filter. Ivan is very complimentary of this item and finds it invaluable for utility monitoring, as interference from adjacent stations can easily be reduced to a minimum. I have not used one of these filters myself, but I know of several people who use them and they all find it very useful.

To prove that his station is really effective, Ivan has sent in a selection of his recent loggings which have now been included in my main frequency list.

David Raybould has also sent me some interesting loggings which have been received using his lcom R-71E receiver and Spectrum computer. One interesting point about his station is that he has incorporated an audio amplifier between the receiver and computer to boost the low level "fixed" output from the lcom. Rather than try and locate a purpose built amplifier, David has used his ingenuity and utilised an old portable radio. This apparently was quite easy

to do by removing the r.f. circuitry and feeding the receiver audio in to the volume control of the portable radio. The output is then taken from the main speaker lead of the portable radio.

If you have any unusual or innovative ideas such as David's, please drop me line with the details.

Peter Lee of Acrington is comparatively new to utility listening and uses a Trio R-1000 receiver, Amstrad CPC464 computer and software from J&PElectronics. Peter has achieved some success and I'm sure this will improve with time there's is no real substitute for experience. One area where Peter would like to experiment is FAX reception, but unfortunately he hasn't been able to locate a source of FAX software for the CPC464. So if anyone out there can help, let me know and I will pass the information on to Peter.

Eric Jones of Bolton currently uses a Japan Radio NRD-525 receiver for his short wave listening and would like to be able to decode utility stations. His first choice would be to use the optional decoder that can be fitted to the NRD-525, but he has no details. Well, I have done some investigating and the RTTY adaptor for this receiver enables the decoding of 45 and 50 baud signals using shifts of 170Hz, 425Hz or 850Hz. The output is presented in the form of a standard Centronics printer port, so is designed for direct hard copy, which can of course be rather wasteful of paper. The terminal unit in the RTTY adaptor is of the filter type so the performance should be good.

So, the choice is yours Eric but if any readers have experience of this decoder I would be pleased to hear from them.

Leo Barr of Silksworth is a teacher at the local comprehensive school and together with the Head of Science have aroused an interest in utility monitoring for use in the Information Technology section of the National Curriculum in Science. At present they are using a Matsui MR4099 receiver and an ERA Microreader decoder, though they really need a larger display for use in the classrooms.

An obvious question from Leo iswhat types of RTTY signals can he legally receive. This is always a tricky point, though the Wireless Telegraphy Act is quite clear, the key statement being that you may only intercept or receive transmissions that you are authorised so to do. Looking on the positive side, it means that you can listen to anything provided you have been given authority!

As a school, you should not find it difficult to obtain permission from organisations like the Weather Centre at Bracknell. It may well be worth contacting the American Embassy to see if they can give you written authority - especially in the light of their freedom of information acts. The press agencies are perhaps a little more difficult, but if you write to the stations using the addresses I print in the column from time to time, you may well find that you can get authority, provided you can give assurances that the information will not be used for profit.

Robert Dashwood of London made me green with envy when I read his letter giving details of his new station! The set-up is of the standard that most of us can only dream of. The receiver is the new Icom R-9000, which is a very impressive piece of kit, this is fed by a G5RV antenna and an ATU-1000. For utility decoding, Robert has an AEA PK-232 intelligent terminal unit and a Wavecom 4010 decoder! His only complaint being that a set-up of that complexity is not simple to drive, so he is currently negotiating a very steep learning curve.

Mr A. Lindsay has recently started utility monitoring using a Trio R-2000 receiver with a CD660 decoder. The antenna is currently a Datong indoor active unit, which apparently performs very well. Mr Lindsay is suffering the problem that besets most newcomers - that of matching decoder settings with that required to demodulate the signal. Fortunately help is at hand in the form of the cassette tape available from Short Wave Magazine. This tape was launched in the October issue and contains a selection of interesting audio signals on side one whilst side two is of particular interest to the utility enthusiast. Although most of the signals are of amateur standards, they are very useful for checking out your equipment and generally familiarising yourself with the controls.

Schedules and QSL Addresses

I have received several letters this month asking me to include more QSL addresses in the column so who am I to argue!

Paramaribo Radio is part of the National Information Service of Suriname. One of the frequencies used is 13.046MHz where they transmit c.w. (A1A) running 5kW output into an inverted cone antenna. The callsign of this station is PZN4

and the QSL address is: PO Box 1139, Grote Combeweg 5, Paramaribo, Suriname, South America.

Next we have the American Naval Western Oceanography Centre. This station operates from Hawaii and transmits a variety of weather information including FAX. The QSL is: Naval address western Oceanography Centre, Pearl Harbour, Hawaii

Finar Sandoz from Revkiavik. Iceland recently managed to QSL with Pakistan Naval Radio in Islamabad on 19.473MHz c.w. The QSL comprised a simple card and a separate letter thanking him for the report. They obviously appreciate listeners' efforts. The address for this station is: Directorate of Signals, Operations Division, Naval Headquarters, Islamabad, Pakistan.

A popular news agency is the Sudan News Agency who operate on 19.463MHz using 50 baud RTTY with a 425Hz shift. The transmitter power is 10kW and this feeds a log periodic antenna with horizontal polarisation.

This station is known to QSL and the address is: Sudan News Agency, PO Box 1506, Khartoum, Sudan,

For weather enthusiasts the NOAA National Weather Service has a FAX station in Alaska. The FAX frequencies used are 4.298 and 8.459MHz. The transmission times are 0400, 1000, 1800 and 2200UTC on Mondays, Wednesdays and Fridays, The QSL address for this station is National Weather Service, Attn. Official In Charge, Box 37, USCG Base, Kodiak, AK99619, Alaska, USA.

Another interesting FAX station is the Canadian Forces unit in Vancouver. This station operates FAX on 4.268, 6.456 and 12.125MHz. The transmission times are 0245 (schedule), 0300, 0310, 0320, 1925, 1030, 1040, 1050, 1100, 1110, 1230, 1235, 1245, 1515, 1520, 1530, 2115, 2120, 2130, 2140, 2150, 2200, 2210, 2220 and 2230. The QSL address is Canadian Forces Vancouver, Attn. Chief Supervisor, Box 4000 Aldergrove BC, VOX 1AO, Canada. 4000,

The last lot of station details for

this month is another FAX station. This one operates FAX on six frequencies, 3.6225 (JMH), 7.305 (JMH2), 9.97 (JMH3), 13.597 (JMH4), 18.22 (JMH5) and 22.77MHz (JMH6). The transmission times are shown here, but only those marked with *

transmit every day. 0110, 0209*, 0220, 0310, 0320*, 0410, 0430*, 0529, 0551, 0602, 0621, 0640, 0710, 0729, 0810, 0849, 0910*, 0920, 0949, 1010, 1030*, 1110*, 1120*, 1135*, 1146*, 1310, 1510*, 1520, 1610, 1630*, 1731, 1753, 1910, 1949, 2049, 2110*, 2120, 2230*, 2318 and 2330. The QSL address is Japan Meteorological Agency, Forecast Department, Attn Head of the Office of Internal Communications, 1-3-4 Ote-machi, Chiyoda-ku, Tokyo 100,

Frequency List

As usual, my frequency list can be obtained by sending three first class stamps to the address at the head of

the column. I'm always interested to hear of other peoples equipment and achievements, so when you write asking for a list, why not include a few details - you may even get a mention in the column.

The frequencies I have for you this month have been sent in by Einar Sandoz, Jan Nieuwenhuis, Ivan Chadwick and Eric Sillick. The format is the usual frequency, mode, speed, shift, callsign, time and notes.

9.91MHz, RTTY, 50, ?, ?, 1624UTC, Bracknell

19.171MHz, RTTY, 50, 425, ?,

1635UTC, Rabat 12.212MHz, RTTY, 50, 425, ?, 1400UTC, Tanjug 7.625MHz, RTTY, 100, 425, HZN47,

18.279MHz, ARQ, 100, 170, HBD28, 1400UTC, MFA

20.56MHz, RTTY, 50, 425, ?,

1600UTC, Jana, Lby 15.923MHz, FAX, 120, 576, NPO, 1528UTC

20.085MHz, RTTY, 50, 425, ISX20, 1500UTC, ANSA

INFO IN ORBI

Lawrence Harris 15 Burnham Park Road, Peverell, Devon PL3 5QB

During the last few weeks I have received a large volume of information from readers and organisations so what can't be fitted in this month will be kept for next!

Cables

Last month I summarised the types of antennas used for satellite reception. Whatever type is used the received signal is quite weak compared with many terrestrial signals and it has to be fed to the receiver which may be several metres away. I use the low-loss H100 or UR67 cable to carry the signal from my roof-top 137MHz crossed-dipole down the 18 metres into my scanner.

Originally I fitted a pre-amp at the antenna to add some 10dB of gain to compensate for cable losses. However, when the radio paging systems were introduced they caused havoc with my pictures so I removed the pre-amp and also had my receiver modified by Dartcom leaving reception to be as good as I want. Attenuation losses at these frequencies are not excessive and with a sensitive receiver you should have a good signal with up to some 20 metres of quality cable. You can get away with the cheaper UR43 cable,




Fig. 1

indeed I use it on my second 137 MHz antenna, but you can't do better than to use the best.

Connectors

This was my first real problem when I needed to connect cables to equipment. followed recommendations and bought N plugs. Many years ago I was regularly assembling N plugs used on various professional installations - using instructions supplied with the plugs. In recent years I have found it almost impossible to get such instructions. So do remember, when you buy these connectors, confirm that there is a proper diagram included in the packet unless you are an old hand at the

Be aware that there are various makes of N plug some of which are good quality and include instructions so I have gradually replaced my own makeshift assemblies with properly assembled units. At 137MHz you will find u.h.f. connectors acceptable and of course they are a doddle to

When you go up in frequency to Meteosat and GOES which use 1691MHz you must use the best cables and connectors. At such high frequencies the losses in the thinner cables are big. Next month I'll include some notes on pre-amps.

Shuttle frequencies

Pat Gowen G3IOR sent me a computer print-out which originated from Fidonet and was forwarded to Pat by Nigel G1ULA. I have had a number of requests for details of shuttle transmission frequencies which I promised to try to locate so thanks to Pat for this listing:

Frequencies in kHz. 2622 6693 9042 13277 2678 6708 9132 13600

3850 7461 10780 14397 3860 7675 11205 14896 5180 7910 11407 20186 5190 8972 12160 20197 5350 8981 12277 20198 5810 7765 13170 20390

TV satellites

Pat also sent me a note about problems with the Astra TV satellite that happened in August. Apparently nearly every Astra channel needed re-tuning when some frequencies and signal polarisations were changed whether by design or accident Pat is uncertain. He comments that he was able to make the necessary adjustments to his own satellite TV system but his pensioner friend nearby couldn't do anything about it. Order was restored a little later!

Letters

Brian Pemberton writes from Merseyside to tell me that he has recently bought the Maplin antenna, receiver and decoder kit and is looking forward to completing construction. He also has an Atarl ST computer and so will be able to use it to plot satellite tracks using suitable software. Brian also asked me a number of questions which could be of interest to new satellite enthusiasts.

Kepler elements

Brian asks how often these are produced. They result from radar measurements at various ground stations made on a regular basis. While working as a satellite controller with UK6 and other spacecraft we received Keplers from NASA (Minitrack) once per week and they enabled us to calculate the precise times that a satellite would be visible from our ground station.

Keplers for the most common

satellites ie the amateur and weather ones are generally available in various publications. Our Practical Wireless magazine includes them in alternate months. The Remote Imaging Group publish weather satellite elements sent by Max White of the Royal Greenwich Observatory, and other elements are available from other groups. This data is also freely available on various satellite bulletin boards. Those who decode the University of Surrey satellite UoSAT-2 telemetry will be able to collect several element sets and this is usually where I get mine from. This data is also received from RGO. Occasionally when I am keen to get the latest available I contact my friend Des Watson who has access to a bulletin board. The free transfer of information between amateurs and professionals is a mutually beneficial one.

MIR

Activities have once more started on MIR and Pat Gowen writes that the new two man crew used a new type of Sovuz TM-8 for transport to MIR and they are to stay for six months. Telemetry from TM-8 is on 166.138 MHz with voice on 121.750 MHz NBFM. Other frequencies for MIR




Fig. 2

DEWSBURY

ELECTRONICS



SWISS MADE BY POLY-ELECTRONIC

Communication decoders

AFR-1000 Automatic CW-RTTY Decoder



The microprocessor-controlled POCOM AFR-1000 CW-RTTY Decoder automatically processes radio teletype signals in accordance with Baudot No. 1 and No. 2. ASCII, ARQ/FEC (SITOR/SPECTOR/AMTOR) and CW (Morse telegraphy) standards and corresponds to the latest state of the art. The AFR-1000 Automatic Decoder is remarkable for its value for money. Its moderate price makes it particularly suitable for the cost-conscious RTTY beginner. Unlike the other models in the AFR series, however, it cannot be upgraded for special codes.

FEATURES

- Fully automatic recognition of CW, ARQ-FEC and BAUDOT No. 1 and No. 2 teletype signals with automatic decoding, independently of the shift position.
- Baud rate analysis in the range from approx. 30 to 250 bauds.
- Extremely fast phasing of ARQ-FEC signals (Typical: 1-5 seconds).
- Special narrow-band quadrature discriminator for all usual LF shifts of 50-1000 Hz and CW Morse telegraphy.
- Swiss technology and quality 1-year guarantee.

The POCOM AFR-1000 is extremely easy to use and very simple to operate. The AFR-1000 is simply connected to the loudspeaker outlet on the shortwave receiver. Operation is confined merely to choosing the mode required. No tiresome testing of the baud rate and shift position. Two LED's indicate the active operation states in each case.

The baud modulation rate measurement facility is a complete new innovation in a unit in this price range. Knowledge of the baud rate permits reference to special codes, specific radio services, etc., and makes it possible to shed light upon a radio teletype signal. The display is provided on the screen or printer linked to it to 1/1000 baud (e.g. 96.245 bauds) with quartz accuracy and within a measuring range of approx. 30 to 250 bauds.

STOP PRESS HF-VHF PACKET RADIO DECODER

available NOW!!

does not require computer
 S.A.E. for details of this and other products

AFR-2010 All Mode CW/RTTY Decoder



The technology of models AFR-2000 and AFR-2010 meets the highest demands. Their exceptional value for money will not be so easy to obtain in the near future. By choosing one of these units, you will be deciding in favour of the latest receiver on the market — enabling you to receive more and do less setting! Teletype reception has never been so easy!

The SW-reception system of the future on professional level for the serious DX-er!

POCOM® PFC-100

Intelligent Frequency-Controller for ICOM R-70/JRC NRD-515



PFC-100 FEATURES:

Nonvolatile memory for 100 complete operation settings — all functions can be programmed from the keyboard — versatile timer functions (on/off); 6 outputs can be switched separately — automatic memory channel and frequency scan modes with freely definable parameters — frequency offset mode for converter usage — alphanumeric liquid crystal display — intelligent selftest functions — 6KByte user ram, 16KByte operating program — low power consumption 8 Bit CMOS CPU — easy software adaption for future modifications — developed and manufactured in Switzerland by Poly-Electronic.

The efficient monitoring of the complete SW-range calls for the use of modern receivers which should offer a large amount of operating comfort. Recently good receivers such as the popular ICOM R-70 and the JRC NRD-515 have become available on the market, but they lack the optimal microprocessor-supported operating possibilities. These requirements are fulfilled by the intelligent programmable frequency controller POCOM PFC-100 from Poly-Electronic.

The use of up-to-date circuit technology contributes to the class of this innovation which meets the highest demands of all active SW-listeners. Together with one of the two receivers (ICOM/JRC) the PFC-100 permits an unsurpassed degree of operational ease due to the consequent use of a microprocessor and comfortable software.

Large S.A.E. for details

Price to be announced

Dewsbury Electronics offer a full range of Kenwood Equipment always in stock.

WE ARE STOCKISTS OF POCOM — JRC — TAR — DIAWA — MICROWAVE MODULES — BNOS — LOWE — STAR MASTERKEY — WAVECOM

Dewsbury Electronics, 176 Lower High Street, Stourbridge, West Midlands DY8 1TG

Telephone: Stourbridge (0384 390063/371228

Fax: (0384) 371228

Instant finance available subject to status. Written details on request.



VISA

include 166.125 and 166.170MHz. Thanks once more to Pat for a variety of interesting data, and I look forward to Pat sending a picture of himself at his QTH for inclusion in this column?

Voyager 2

No-one looking at the pictures from Voyager 2 could fail to be impressed by the outstanding quality of the images transmitted over a distance of some 2 billion miles. Lucky Jason Semmens, a member of the Plymouth Astronomical Society, was invited to be present at the Jet Propulsion Laboratory during the encounter. He was the winner of a competition last year in the New Scientist and the trip to JPL was the first prize.

Dishes

A letter from Bill Crozier G1VEH of Liverpool (he actually lives just along the road from where I was born) has given me an idea. He writes to say that he has been receiving satellite pictures for over two years using a Spacetech receiver, decoder and antenna plus a BBC computer. He has just purchased a Maplin downconverter but doesn't yet have a dish. Although I built my own first dish it still cost me about the same as the one that I later bought from Dartcom - which was rather better made! A home-made Yagi could be an alternative.

Recordings

Bill asked me to send him a tape recording of Meteosat data for which he enclosed a pre-paid package. He wanted to see if he could decode the tape using his equipment. I recorded signals from both Meteosat and GOES-E for Brian and trust that all went well. This raises a couple of points. Firstly, remember that most cassette recorders have a built-in a.l.c. (automatic level control) which will tend to reduce the number of grey levels present in the signal. This problem is easily overcome by fitting a suitable potentiometer across the input to reduce the signal level to below the a.l.c threshold. By experimenting with various settings you can find a suitable position which gives the maximum detail from recorded images.

Secondly, I shall be happy to do this for those of you that would like to see Meteosat and GOES data on your own system. Just send me an audio cassette in a pre-paid envelope and allow several days. I would appreciate your enclosing details of your current system together with any pictures that you have taken for publication in this column.

Weather Satellites

A note sent to me from **Geoffrey Falworth** gave August as the likely launch date for Okean2 but so far I haven't heard any transmissions. Meanwhile NOAAS 9, 10 and 11 continue to transmit as usual. NOAA 9 is off for a few days in mid-September while passes coincide with NOAA 11. They both transmit APT data on 137.62MHz. NOAA 10 uses 137.50MHz for APT data.

Whenever you wish to test a newly-built receiver or antenna system you can leave it on either of these frequencies because the satellites transmit throughout their orbits, visible and infra-red pictures in daylight, and water vapour and infra-red pictures in darkness. The night-time pictures will be of interest to Brian Pemberton, mentioned earlier, who wanted to know whether he could receive them on his system. If he can tune into 137.50 or 137.62 MHz then yes.

Special controls

If there is a "black-level" control on the decoder then this should be adjusted for the infra-red pictures to get the best results. If this control is not provided then the infra-red pictures may show fewer grey levels.

Russian Meteors

The Russian Meteor satellite series includes 2/16, 2/17, 2/18 and 3/ 2. Met 2/18 remains on 137.30MHz transmitting visible APT data only and is off in darkness. Met 2/17 is on 137.40MHz and is now back on after a period without transmissions. For much of August it was off although I heard one isolated pass on August 20th at 1554UT but then it was off until switched back on in early September. It is not now transmitting slow scan infra-red (SSIR) pictures. Met 2/16 also uses 137.40MHz and has continued to transmit SSIR pictures when in darkness.

Met 3/2 is transmitting pictures on 137.85MHz and remains in an unpredictable mode (mood?). It is providing good pictures with very good quality infra-red during some nights. On the evening of September 4th it was on, then it was off the next evening and then back on the



Fig. 3

Fig.4


following day! So you may hear it on some passes and not on others.

Meteosat and GOES

I have a tendency to simply gaze in wonder at the pictures from Meteosat. The signal is good and transmissions are regular allowing me to record the signal while I am absent. I use an electronic timer to switch the tape recorder on and off. This way I have been monitoring the Amazonian rain forest region, and it is very useful with GOES because the transmission times are not always accurate.

I have recorded some good pictures of the polar regions, those transmitted at 0745UTC. (See Fig 1.) While talking with Reverend James Brown who is an experienced satellite listener he asked me if I had noticed the improvement in the signal strength from GOES-E during the mornings. I hadn't noticed but of course he was correct. The quality had improved and this lasted for several days but it seems to have reverted again.

GOES users will have noticed that some pictures collected from the GMS satellite and then re-transmitted via GOES-E contain what seems to be corrupted data. The pictures of Australia are usually streaked. I don't have any details about the cause of the fault but Reverend James Brown and I swopped notes on this - I think we were pleased to hear that some one else had noticed it!



-- HET- 3) AM 1909 2133, ARI OTO

The screen dump shown in Fig. 1 is of the north pole taken in early September and the polar ice cap shows up quite well though I can't account for its shape! The picture originates from NOAA 11 and was broadcast from GOES-E in the 0745UTC slot previously mentioned.

Fig 2 is a screen dump of a section of the whole disc seen by Meteosat-4 last June. It shows Africa very clearly with clouds in black and oceans in white to avoid damaging the printer ribbon.

Fig 3 shows the August hurricane which fortunately didn't reach the UK. It is from Meteosat-4 using the visible C1D format.

Fig 4 is a picture of DTOT the Meteosat infra-red format of the whole disc. I added shades of pink to highlight warm (African) regions and blue for the oceans, leaving the clouds white but I'm afraid you'll have to take my word for that!

BAND II DX

Ron Ham

Faraday, Greyfriars, Storrington, West Sussex RH20 4HE

The Eclipse

At 0130UTC on August 17, the sky was clear and the brilliance of the almost full moon was illuminating the view of the South Downs from my office window at home. I say almost because The Handbook of the British Astronomical Association

gave it as full at 0307. So what, you may think, why all this accuarcay, well, the 1989 handbook also states that a total eclipse of the moon would begin at 0121 and end at 0455 and that totality would last from 0220 to 0356.

We can read about the precise calculations of our planetary system,

but, it's even better to actually see it happen, especially if the time is right to watch it from your own armchair. The moonlight gradually declined as the eclipse moved toward totality and, at about two thirds cover, I saw a lunar halo in the earth's atmosphere, a couple of random meteor trails and the stars of the "nearby" square of

Peagasus became more brilliant as the moon's light reduced.

Apart from the glow of my video recorder's clock, I sat in total darkness in front of my window which, for this event, became a giant cinema screen and as totality began, my clock said 0220. At 0307 the full circle of the moon appeared like a very dull orange





glow and remained like that until 0356 when the earth's shadow moved just enough to allow a sliver of the moons full glory to re-appear at the top left. Meanwhile the planetary mechanics continued and while the moon was, for me, setting toward the west the sun was rising in the east and the sky background was getting brighter. Once again it was a case of being in the right place at the right time with clear skies because had the weather been bad none of this would have been seen. Incidently, a lunar halo usually precedes rain and by 0900 the weather pattern was intermittent black clouds and heavy showers. You can see this most graphically in the sequence of photographs shown

Reports Sporadic-E

In Arbroath on August 8, David Glenday was listening to BBC Radio 4 from Blackhill when suddenly it was swamped by Spanish signals.





"Downstairs I searched through the band on my Sansui stereo tuner and found many Spanish stations, in stereo, up to 104MHz," said David. Later in the day he heard stereo f.m. from Eastern Europe in their broadcast band between 66 and 73MHz. I found six of these broadcast stations, at good strength, during a Sporadic-Eopening at 1945 on August 18. In addition I heard television synchronising pulses, although too weak to resolve a picture, on Chs. R3 and R4 (77.25 and 85.25MHz). I heard pulses on Ch. R3 again, plus a dozen of the East Europeans around 1900 on the 31st.

Tropospheric

Conditions were good for DX on August 20 when Simon Hamer (New Radnor) logged BBC Radios Devon and Cornwall, Radio Ulster, ILR Downtown Radio (Belfast) and Ireland's RTE FM 1, 2 and 3. Next day he heard stations from the Benelux






countries, both Germanys and Scandinavia and reports, "France all over Band II."

While the high pressure was falling early on August 30, I counted at least 10 continental stations plus a large number of inter-station and co-channel "warbles" throughout the band. French stations were still very strong at 1320 and 1601 when I was parked at different points in Sussex and tuned the band on my Plustron TVR5D with its own rod antenna. French signals, plus a few "warbles" were again prominent early on September 6 and I also heard three, using the Plustron, while parked under trees during the afternoon.

Mike Bennett (Slough) received very strong signals from The British Forces Broadcasting Service, in Holland, on 87.7MHz, during the midmornings of September 1 and 4. At 1940 and 1949 on the 7th, Barry Bowman (Prestwich), using a Realistic DX-400 receiver with its telescopic rod antenna, logged two Irish stations



These seven pictures of the lunar eclipse were taken by Ron Ham from his window.

at good strength around 100 and 104MHz respectively.

With a large elongated area of high pressure (30.5in) over northern-England on the 9th, George Garden (Edinburgh) considered conditions were right for a spot of DXing with his car radio up on Cairn O' Mounth, As expected, he found Band II more active than normal with BBC Radio York at full strength and a variety of different stations above 102MHz. He recognised Radios Clyde and Hallam and with patient listening to a football report which included many references to Preston North End and a spot of detective work with his frequency tables, he identified BBC Radio Lancashire from either the Winter Hill (1.8kW) or Lancaster (2.1kW) transmitters.

My thanks to Andrew Jackson (Birkenhead) for the info that the 0.25kW relay of ILR Signal Radio is located at Sutton Common and its antenna, beaming south west, is 460m a.s.l.

TELEVISION

Ron Ham Faraday, Greyfriars, Storrington, West Sussex RH20 4HE

A Special Day for David Glenday

"I had a splendid tour around Europe on August 10 - from the comfort of my amachair!" wrote David Glenday (Arbroath) and continued, "I checked Band I at 0940 and found teletext pages from Hungary, then test cards from Russia and Czechoslovakia, programmes in colour from regional networks in Yugoslavia, the ubiquitous Spanish TVE-1 progs and colour pics. from Austria before noon. In the afternoon I added test cards from Norway Sweden, Poland and Denmark and teletext pages from West Germany and Estonian SSR. Also programmes from Portugal and Italy. This wizard bout of Sporadic-E continued into the evening with more of the above plus Switzerland. A total of 14 countries.

A Good Start for David Hunt

"The results on Band I I've had this summer have been staggering with over 40 days of Sporadic-E reception encountered," wrote **David Hunt** from Brighton. David, a recent newcomer to DXTV, used a D100 converter, fed by a discone antenna, into a Philips u.h.f. receiver and identified test cards and programmes from Czechoslovakia, Iceland, Italy, five of the Norwegian regionals, Poland, Portugal, Spain, Sweden, Switzerland and the USSR. He found that Spain and Sweden were the most regular countries that appeared between June and August.

Such reports readers are the rewards of patience so keep a look out for activity in Band I, especally around Chs. E2/R1 (48.25/49.75MHz), during the coming winter months.

Picture archives

Although the general opinion among TVDXers is that the 1989 Sporadic-E season was not a good one, several of you have produced some fine results with their receiving gear, video recorders and camera. On June 16 and 17, John Woodcock (Basingstoke) received Sweden's


"KANAL1 SVERIGE" test card, Fig. 1 and the optic test pattern from the USSR, Fig. 2. Lt. Col. Rana Roy (Meerut, India) logged a programme presenter, complete with co-channel interference, at 0740 on May 26, Fig. 3 and a caption at 0743 on June 26, Fig. 4 from the USSR on Ch. R1. Also, at 1230, on May 26, David Glenday received the Leningrad TV test card from the Tallinn transmitter of Estonia SSR on Ch. R3, Fig. 5. Now take a close look at the top line and you will see the difference between this card and the one received by John Woodcock. Looking back to a couple of tropo-openings, David Glenday found West-Germany's Cuxhaven TV on Ch. 24, "sitting on Scottish TV programmes from Craigkelly!!" on May 23, Fig. 6 and Rana Roy received a strong signal in Band III from Lahore TV on June 15, Fig. 7. While visiting Brisbane last November, Norman Revnolds G8YXL (London) noted that the Australian amateurs have a TV repeater (VK4RTV) with an output on Ch. 35 in the u.h.f. band, Fig. 8. He also saw their Special Broadcasting Services (SBS) which transmits or

Ch. 28, Fig. 9 and is like a "super BBC2 type station" under the wing of the Australian Broadcasting Service. "It shows a lot of ethnic and minority intererest programmes and I found it mostwatchable compared with other channels," said Norman. I had the pleasure of meeting Norman, Fig. 10, when he visited the wireless exhibition at the Chalk Pits Museum, Amberley, Sussex in August.

Band I

lalso had the pleasure of meeting Edwina and Tony Mancini (Belper) when they visited the museum during the summer. In addition to a tour of the museum's vintage wireless exhibition, we had an interesting chat about DXTV and their Grundig multichannel and multi-system television receiver, Fig 11. Between August 10 and 31, they received test cards or programmes from Czechoslovakia (CSTISR-P), Hungary (MTV Cartoons), Italy (cycle racing), Norway (BREMANGER and MELHUS), Poland (TVP1 clock caption), Portugal (PORTO), Spain

NTERPRISE ADIO **PPLICATIONS** VISA



TO ORDER OR FOR MORE INFORMATION ON THIS OR ANY OF OUR OTHER PRODUCTS:-**ERA LIMITED**

PRICE £139.95 includes VAT & Postage.

26 CLARENDON COURT WINWICK QUAY WARRINGTON WA2 8QP Tel: (0925) 573118

ALSO AVAILABLE FROM

CRT: ST HELIER JERSEY ELECTROMART: NEATH HOWES KITS: DAVENTRY RAS: NOTTINGHAM. STAR: TYNE & WEAR WATERS & STANTON

WHAT IS A MICROREADER?

The Microreader is a small compact unit that allows anyone, equipped with a suitable SW receiver, to read Morse and radio teletype signals simply and without fuss. No computers, interfaces or program tapes are needed. Just connect the Microreader into the ear or speaker socket and switch on. It really is that easy. The decoded words appear on the built in 16 character LCD display.

The Microreader has all the necessary filtering and noise blanking included to allow reception even under bad conditions. This makes it suitable for use with lower cost or home made sets. Receivers such as the Lowe HF125/225 with their smooth tuning are ideal. Even the Sony 2001D with its 100Hz step size will still give very good results. A three colour bargraph tuning indicator makes precise station tuning simple,

while shift indicators take the guess work out of RTTY.

The main processor in the Microreader is an Intel 8032 running at 12MHz. This makes it fast enough to not only decode and display the text but also to measure and diplay the frequency a few thousand times each second. It's even fast enough to use its own dictionary to check and correct the text even down to punctuation. The RS232 port in the Microreader can if you wish be used to send decoded messages directly to the screen of a terminal unit or suitable computer. If a permanent record (hard copy) is needed, then just connect it direcly to a compatible serial printer.

The Morse tutor can send and receive Morse. No more

guessing what was sent at which speed. You see exactly what is being sent as it's sent and you may repeat it as many times as you like. The random characters are sent as ten groups of five characters with precise digital control over speed, spacing and type. Plug in a Morse key and see what your sending is really like. Even experienced CW operators find this feature extremely useful for showing up embarrassing keying faults (especially own name and callsign)

ERA Ltd. is a manufacturing facility and as such has no showroom. We do however accept personal callers who may like to find out more about the Microreader or try one on their own equipment without obligation. Due to limited parking during the week we must restrict this to Saturdays only, but please do ring us first.

RADIO - All

CALLING ALL 2001D OWNERS!

Armchair Listening from that Portable SW Radio



Operate from the comfort of your armchair without having to stand up to see the read-out, or to use two hands to operate.

Radio-Aid converts many portable SW Radios into table models, not only enabling easier oper-ation, but holding the

radio secure and at a readable 37° angle. Also it is finished in Ash Black and so is more acceptable to your good lady as a piece of furniture!!

* SIMPLE SELF ASSEMBLY *

Suitable for: Sony 2001D + Matsui MR 4099 -Sangean ATS 803A - Tatung TMR 7602 - Eska RX 33 Tandy DX 440 - Ambassador 202 - Siemens RK 641 -Supatech ST 16H

JUST FOR THE SMALL PRICE OF £11.00

Plus £2.00 P&P.

Please send postal address and cheque made payable to:

M. S. Rooke, 5 River Close, FORMBY L37 6DJ

Money refunded if not completely satisfied, providing goods are returned in good condition within 10 days.

S.E.M.

UNIT C, UNION MILLS, ISLE OF MAN Tel. Marown (0624) 851277

QRM ELIMINATOR

A unique design, which has revolutionised interference suppression. Connects in your aerial lead and phases out interference before it gets to your receiver. Any sort of QRM, it can be next to your RX (your computer?) or several miles away, e.g. power lines, 1.5-30MHz. £79.50. Ex-stock S.E.M. VHF CONVERTER

Plugs into any h.f. receiver aerial socket to give you coverage from 118 to 46MHz. Tune your receiver from 2 to 30 MHz.**£65.00**. Ex-Stock.

S.E.M. HF CONVERTER

Plugs into your v.h.f. scanner aerial socket and converts its range to cover IOOkHz to 60MHz. Gives you full I.f., m.f., h.f., v.h.f., u.h.f. coverage.£55.00. VERY WIDE BAND PRE-AMPS.

3MHz to 500MHz, 9dB gain, 1.5 dB N.F. and unprecedented performance. Basic Pre-Amp £37.00. Switched through when OFF £42 from stock.

AUDIO MULTIFILTER Gives variable selectivity 3kHz-20Hz, passband tuning, Hi or Lo pass filters and 2 notch filters. They say this is the best filter anywhere. £75 from

If you require more information on our products, ring or write. Prices include VAT and delivery. C.W.O. or CREDIT CARD by phone.

AVIATION ENTHUSIASTS-AVIATORS-LISTENERS AIR SUPPLY

83B High Street, Yeadon. Leeds LS19 7TA. TEL: 0532-509581.

AIR TRAFFIC CONTROLLERS - on hand to help 'Guide' you towards an interesting & rewarding pastime, AIR BAND RADIOS-SCANNERS, etc. from £9,95 to £487 00. Over 20 to choose from: AERIALS & ACCESSORIES: MAPS- BOOKS: CHARTS: CAA PUBLICATIONS: POSTCARDS: MODELS: TIE PINS & BADGES: AIRBAND TRANSCEIVERS: PHOTOS: AIRTOUR AGENCY. Information pack only 50p. Shop just two minutes from Leeds Bradtord Airport. (Closed Wednesday & Sunday).

ALL **VALVES** & TRANSISTORS

Call or phone for a most courteous quotation

01-743 0899

We are one of the largest stockists of valves etc, in the U.K.

COLOMOR ELECTRONICS LTD. LONDON W12 8HJ

170 GOLDHAWK ROAD



Fig. 1: Sweden



Fig. 4: USSR



Fig. 7: Lahore



Fig. 10: Norman Reynolds

(TVE cartoon, John Wayne film, a nature programme and TELEDIARIO), Sweden (SVT KANAL1), USSR (Teletext and singing) and Yugoslavia (JRT1).

Simon Hamer (New Radnor) logged stations from France (TDF), Italy (RAI UNO), Portugal (RTP) and Spain's TVE 1 and 2 on August 14 and added Albania (RTSH), Austria (ORF), Czechoslovakia (CST), Greece (EPT), Hungary (MTV), Poland (TVP), Roumania (TVR), Switzerland (+PTT/ SRG1 and +PTT/SSR), USSR and Yugoslavia (JRT) on the 18th, Iceland (RUV) and Norway (NRK) on the 19th and Estonia (ESSTI TV) and West Germany (ARD1) on the 23rd. Simon saw a distorted picture, possibly auroral, on Ch. R2 on the 24th and several of those already mentioned, via Sporadic-E, on days 25, 29 and 31 and September 4 and 8 and, possibly an 'F2' opening at 1200 on the 14th, when he found smeary unidentifiable signals on Ch. E2.




Fig. 2: USSR




Fig. 5: Estonia



Fig. 8: Australia



Fig. 11: The Mancinis

Jeremy Housman (Stourporton-Severn), using a Salora multistandard receiver and a 3 element wide-band antenna, reports that between May 6 and August 8, he received pictures from stations in Finland, Germany, Hungary, Italy, Norway, Poland, Portugal, Spain, Sweden, Switzerland, USSR, Yugoslavia and a number of unidentified signals. Among the latter was a programme about wildlife (June 5 and 15), a war film (July 12) and marine life (August 8), all with "TVZ" somewhere on the screen. David Glenday thinks this could be Yugoslavia (JRT TV Zagreb). Any ideas readers about the others Jeremy saw like "AOK" on June 12 and 16 and our old friend "ISR-P" on May 1 and 26, June 16 and 26 and August 10. "Dose anybody know the origin of "TVA" in the corner of picture, "ISR-P" TC-both on R1/2 and TVN5 on E4?" asks **Mike Bennett** (Slough). Between mid-July and

August 10, Mike had a good haul from the north by logging test cards from Iceland (RUV ISLAND), eight Norwegian regionals (BAGN, BREMANGER, GAMLEM, GULEN, HEMNES, KONGSBERG, MELHUS and STEIGEN) and Sweden (KANAL1 SVERIGE). Other specials included the Spanish caption 'TV2 SOMBREMESA' and 'JRT RTV LC' and 'RTV1 LJUBLJANA' test cards and a Programme schedule 'TV1 ZAGREB' from Yugoslavia. Bob Brooks (Great Sutton) had similar results during that period and added test cards from Denmark (DR DANMARKS RADIO, also received by David Glenday on Ch. E10 on July 6.), Hungary (MTV BUDAPEST), Portugal (RTP LISBON) and Spain (TVE MADRID) and watched Ballet, cycleracing, ice-skating, a Bob Hope film and news (TGI) from Italy, cartoons from Czechoslovakia, Italy and Spain, cycle-racing, folk-dancing, a John Wayne film, Hill Street Blues and news





Fig. 6: W. Germany




Fig. 9: Australia



Fig. 12: SSTV

from Spain, football from the USSR, puppets from Sweden, Teletext (MTV) and logo (TV1) from Hungary, tennis from West Germany (ARD 1) and weather from Italy, Portugal and Spain. During the morning of September 11, Bob saw the opening clock caption and a film about coffee from Sweden and a test card and digital clock from the USSR. Among the captions and logos seen by David Glenday during the first half of August were "A.L.F.", "CETODHR BMNPE", "KEPUJSAG", "KIREK...KIREC...", "LJETNI PROGRAM", "MOCKBA", "PRAHA", "TELEINFO", "TELEVIZNI NOVINY", "TVNS" (Novi Sad), "TV1 VASARNAP" and "VIDEOTEXT FUR ALLE".

Early on August 6, **Barry Bowman**(Prestwich), realising there was Sporadic-E about, hurriedly coupled a 27MHz dipole to his Philips portable and received weak pictures from Spain's TVE1 for about 10 minutes, but later, between 1815 and

1925, TVE was predominant and he was able to watch their news, weather and sport and the programme 'DOCUMENTOS TV' until that familiar Sporadic-E fade heralded the end of the opening.

Toward the end of a similar event at 1945 on August 18, I saw David Niven, in a balloon and part of the film "Around the World in 80 Days" on Ch. R1 plus the sound (56.25MHz), dubbed in a foreign language. A check at 1900 on the 31st, revealed fading pictures on Chs. R1 and R2 and weak sync, pulses on Ch. R3 (77.25MHz). John Woodcock saw an extract from the film Casablanca and a weather map from Spain's TVE1 at 1730 on August 14, cycle racing from Italy (RAI) at 1515 on the 23rd. I caught a glimpse of the NORGE (Hadsel) test card at 1025 on September 6 and John found weak pictures from Italy again at 1115 on the 9th.

Tropospheric

During the tropo-opening on July 29, Mike Bennett received pictures from Belgium and France in Band III and while the various openings were in progress from the 20th to the 25th, David Glenday logged stations in Belgium (BRT1&2), Denmark (TV2), East Germany (DFF2), France, many West German regionals, Holland (NED1,2&3) and Sweden (SVT2) in the u.h.f. band. John Woodcock

received pictures from France on August 21 and September 5, 6, 8 and 10 and around 1700 on the 9th, George Garden (Edinburgh), using a 46 element antenna, received ITV's 'BORDER NEWS' in good colour, with sound, on Ch. 59 from the Selkirk transmitter. George said that it is unusual to receive this station so easily, with clear sound, because of the close proximity to the strong local signal of ITV 'GRAMPIAN' from the Angus Transmitter. I logged a strong negative picture in Band III while the high pressure was falling at 0920 on August 30 and at 1045 a strong test card from Ireland (RTE) appeared. This opening went on most of the day because, while using my Plustron TVR5D at Turners Hill and Wakehurst Gardens, Sussex, at 1320 and 1600 respectively, I received three very strong negative pictures from France in Band III. These, plus a test card from Belgium appeared again during another opening around 1030 on September 6 and two of the French stations were still strong when I checked the band, while parked under trees, later in the afternoon. The Mancinis logged a test card from Belgium (RTBF) on August 14 and a variety of programmes, including the film "Ghostbusters", from France (CANAL+) on days 11, 14, 21, 23, 26, 29 and 30 and September 1, 5, 6, 7 and 8. On several of these days they also received both networks from RTE.

LongWave DX Chart

Freq

Station

Simon Hamer received "pings" of pictures in Band III, via meteor scatter, from Finland, Poland, Scandinavia and the USSR on August 16 and 17 and during the tropoopenings between the 18th and 22nd he logged idents, test cards and programmes in Bands III, IV and V from Belgium, France, Denmark, Holland including the AFRTS, Ireland (both networks), Luxembourg (RTL PLUS on Ch. E7 and the West German relay on Ch. E36), East Germany (DFF1) and the West German regionals ARD/WEST3, NDR1 and 3, Radio Bremen and WDR1

David Glenday received a SAT.1 programme on Ch. E52 from an unknown German relay station during the tropo-opening at 2218 on July 6. "On the 21st, the tropo started to gain some real strength," said David who included the ARD+, RTL+ and SAT.1 relays in his u.h.f. haul.

Satellite TV

The Mancinis tell me that a new satellite, EUTELSAT 1, is active with a station called 'NORDIC' which they think is an offshoot from SVT because it transmits a PM5544 test card with 'NORDIC' at the top and 'SVERIGE' at the bottom. They found another station on this satellite called GUADALAJARA with typical Spanish programme content like GALAVISION which they believe is intended for the

Power

DXer

Spanish Islands. Edwina and Tony report that Germany's ARD 1 and Portugal's RTP are running test transmissions on INTELSAT VA and soon TELE RADIO VERONIQUE (TRV) and TV10 from Holland will be added to ASTRA's output.

SSTV

Those of you who listen for worldwide DX on the 14MHz band may have wondered about the strong "twittering" noises that often appear around 14,230MHz. That lads and Lasses is the audio pulses from a slow scan television transmission. Many of you already resolve these pictures by attaching a computer, with the appropriate software, to the audio output of your receiver and watch the pictures build up on screen. Most computers will store these pulses and, when required, a hard copy can be printed out, like Fig.12, reproduced by Max Wustrau G7BLH (Houghton Conquest).

Les Hobson G0CUI (Rotherham) now has 286 first-time s.s.t.v. contacts to his credit and during the last two weeks of August he exchanged 8 seconds pictures on 14.230MHz with 12 stations in seven countries, Austria, Canada, Hungary, Italy, Poland, Spain and Yugoslavia. "OEIHAB, a newcomer to s.s.t.v. was impressed with our QSO on s.s.t.v. with 16 secs and 32 secs b/w," said Les.

LONG MEDIUM & SHORT

Brian Oddy G3FEX Three Corners, Merryfield Way, Storrington, West Sussex RH20 4NS

Location

Long Wave DX

Note: I.w. & m.w. frequencies in kHz; s.w. in MHz; Time in UTC.

The broadcasts on 254kHz from the new long wave station "Atlantic 252" in Clarkestown, S.Ireland have been attracting the attention of many listeners. In order to avoid interference to existing services on 254kHz in other countries, the operating schedule of this joint venture by RTE and Radio Luxembourg has been restricted to 0500-1800UTC daily. In addition, the power is being limited to 100kW at present, although the transmitter is rated at 500kW.

Since the commencement of their broadcasts in September some improvement in signal rating has been noted in many areas of the UK. Writing from Winchester, John Coulter says "Atlantic 252 has now blossomed into a very strong signal". The following extracts from the reports may provide some idea of the signal to expect in other areas of the UK: SIO 343 in Bridgwater by Darren Beasley; "very strong" in Malvern by Edward Broadsmith; SIO 444 in Wootton, I.O.W. by George Millmore; 44444 in Whitstable by Neil Oakley; SIO 344 in London by Phil Townsend; "very strong" in Cambridge by Mike Smith; 54444 in Leeds by Chris Nykiel; 33343 in Sunderland by Leo Barr; SIO 555 in West Kilbride by Roy Hill; SIO 444 near Pitlochry by Stewart Russell.

Although there was no mention of the transmissions from Atlantic

| kHz | o.L.t.o. | Location | (W) | DAC! |
|----------|--------------------------|---------------------------|------|---------------------------|
| 153 | Bechar | Algeria | 1000 | K*,5 |
| 153 | DLF Donebach | Germany (W) | 500 | |
| 153 | Brasov | Romania | 1200 | K,M,P,T,W,Y,Z,4 |
| 162 | Allouis | France | | K*,M*,Z* |
| 171 | | | 2000 | E,K,M,P,S,T,W,Y,4.5 |
| 171 | Medi 1-Nador | Morocco | 2000 | 5 |
| | Kaliningrad | USSR | 1000 | M*,T*,W*,Z* |
| 171 | Moscow | USSR | 500 | 4 |
| 177 | Dranienburg | Germany (E) | 750 | M*,P,T*,W*,Y,4 |
| 183 | Saarlouis | Germany (W) | 2000 | E,K,M*,P,T,W,Y*,4,5 |
| 189 | Motala | Sweden | 300 | M*,T*,W,4 |
| 198 | Ouargla | Algeria | 1000 | 5* |
| 198 | BBC Droitwich | UK | 400 | E,M,P,R,W,Y,Z,4,5* |
| 198 | BBC Westerglen | UK | 50 | K,S |
| 207 | DLF Munich | Germany (W) | 500 | M*,T,W,6* |
| 207 | Azilal | Morocco | 800 | M*,W* |
| 207 | Kiev | Ukraine | 500 | Z |
| 216 | Roumoules | Monaco | 1400 | E,K,M,P,T,W,Y,4,5 |
| 216 | Oslo | Norway | 200 | M* |
| 225 | Konstantinow | Poland | 2000 | G*,M*,T,W*,Y*,4 |
| 234 | Junglinster | Luxembourg | 2000 | E,K,M,P,T,W,Y,4,5 |
| 234 | Kishinev | USSR | 1000 | W* |
| 234 | Leningrad | USSR | 1000 | M* |
| 245 | Kalundborg | Denmark | 300 | D.M*,P.T.W.Y*,4.6* |
| 254 | Tipaza | Algeria | 1500 | E,K,M,P,T,5,6* |
| 254 | Lahti | Finland | 200 | M* |
| 254 | Atlantic 252 | S.Ireland | 500 | A,B,C,D,E,F,G,H,I,J,L,N,O |
| 201 | Attunité Ede | O.II Claria | 300 | Q,R,S,T,U,V,W,X,Z,1,2,3,4 |
| 263 | Burg (R.Volga) | Germany (E) | 200 | M,P,W,4 |
| 263 | Moscow | USSR | 2000 | E,M*,T* |
| 272 | Topolna | Czechoslovakia | 1500 | E*,K,M*,T*,W,4,5*,6* |
| 281 | Minsk | USSR | 500 | M*,T* |
| Note: En | tries marked * were logg | ed during darkness. All o | | were logged during daylig |

252 in the report compiled by Neil Wheatley while on holiday in Ibiza, he did receive the BBCR-4 broadcasts on 198, which are shared by Droitwich (400kW), Burghead (50kW) and Westerglen (50kW). While staying just outside Montreal, Canada Tom Mansfield (New Malden) picked up the 2000kW transmissions from Allouis, France 162 and Medi 1-Nardor, Morocco 171 around 0500. Both rated at S2, but no other signals were heard.

MW Transatlantic DX

Writing from Wakefield, Mark Thompson says he lost a good deal of valuable listening time because his room had to be re-decorated. He extended the random wire antenna used for transatlantic DXing so that it could be connected to his JRC NRD 525 receiver in another room, but the change resulted in an increase in the pick up of local electrical interference. Although he spent some time

DXers:-

A: Leo Barr, Sunderland.
B: Darren Beasley, Bridgwater.
C: Edward Broadsmith, Malvern.
D: Kennerh Buck, Edinburgh.
E: Andy Cadier, Folkestone.
F: Scott Caldwell, Warrington.
G: Jim Cash, Swanwick.
H: John Coulter, Winchester.
I: David Edwardson, Wallsend.
J: Roy Hill, West Kilbride.
K: Simon Holland, Douglas, I.O.M.
L: Cyril Kellam, Sheffield.
M: Matthew King, Hayes.
N: Dave Mayhew, Yapton.
O: Eddie McKeown, Co.Down. N.Ireland.
P: George Millmore, Wootton, I.O.W.
O: Chris Nykiel, Leeds.
R: Neil Oakley, Whitstable.
S: Ike Odoom, Glasgow.
T: Fred Pallant, Storrington.
U: John Parry, Northwich.
V: Roy Patrick, Derby.
W: Philip Rambaut, Macclesfield.
X: Stewart Russell, Nr. Pitlochry.
Y: Mark Selby, Aldershot.
I: Tim Shirley, Bristol.
I: Mike Smith, Cambridge.
I: Tim Swain, Tudweliog, N.Wales.
I: Der Mark Selby, Aldershot.
I: Mike Smith, Cambridge.
I: Tim Swain, Tudweliog, N.Wales.
I: Der Mark Selby, Aldershot.
I: Neil Wheatley, while in Ibiza,
I: Neil Wheatley, while in Ibiza,
I: Mike In Ibiza,
I: May Wustrau, Bedford. Leo Barr, Sunderland.

5: Neil Wheatley, while in Ibiza, 6: Max Wustrau, Bedford.

searching for signals from Canada and the USA he was unable to hear a trace of them and came to the conclusion that the conditions must have been poor. His suspicions were to some extent confirmed when he picked up the broadcasts from Radio Globo in Rio, Brazil on 1220 at SIO 333 around 0430, because he has noticed that when this station is heard fairly well the signals from N.America seem to be scarce.

Bredhurst





BREDHURST ELECTRONICS LTD. High St, Handcross, W. Sx. RH17 6BW (0444) 400786

SITUATED AT SOUTHERN END OF M23 — EASY ACCESS TO M25 AND SOUTH LONDON

| RECEIVERS | |
|----------------------|------|
| HF225 | £395 |
| ICR71 | £855 |
| R2000 | £595 |
| VC10VHF Converter | £161 |
| FRG8800 | £649 |
| FRV8800VHF Converter | £100 |
| R5000 | £875 |

| FRV8800VHF Converter R5000 | £100 £875 |
|--|---|
| HF TRANSCEIVERS | |
| TS940s TS440s TS140s TS680s FT767GX FT767GX2 FT747GX IC765 IC751A IC735 IC725 IC726 | £1995 £1138 £862 £985 £1599 £969 £659 £2499 £1500 £979 £759 |

| TenTec OMNI V | £ 1839 |
|--|---|
| 2M TRANSCEIV | ERS |
| TH25E TH205E TH205E TH215E TS711E TR751E TM231 FT23R + FNB10 FT290R FT211RH FT211RH FT212RH IC20E IC22BH IC275E inc PSU IC25E IC25E | £238 £199 £228 £898 £599 £289 £243 £259 £429 £349 £349 £265 £1069 £275 £275 |

| Ē | | |
|---|--|--|
| | 70CMS TRANSC | EIVERS |
| | TS811E TR851E TH405E TH415E FT73R + FNB10 FT711RH FT711RH FT712RH IC45E IC45E IC448E | £998 £699 £245 £268 £263 £499 £349 £375 £299 |
| 1 | 104400 | £429 |

| | DUAL BAND TRANSCEIVERS | |
|---|---------------------------|--------|
| 1 | TM721E | £699 |
| ĺ | TS790E | £ 1495 |
| ı | FT470R + FNB10 | £423 |
| ı | FT736R | £ 1359 |
| ı | FT4700RH | £675 |
| ı | IC32E | £399 |
| ı | IC3210E | £499 |
| ı | IC2400E | £635 |
| j | IC2500F | €675 |

| SCANNING RECE | VERS |
|-----------------|-------|
| ICR7000 | £989 |
| FRG9600M | £509 |
| RZ1 | £465 |
| AR2002 | £487 |
| R535 Airband | £249 |
| Standard AX700C | £575 |
| | |
| ANTENNA TUNER | UNITS |
| FRT7700 | £59 |

| ANTENNA T | UNER UNITS |
|-----------|------------|
| FRT7700 | £59 |
| FC757AT | £349 |
| AT230 | £208 |
| AT 250 | £366 |
| ICAT 100 | £379 |
| MFJ941D | £105 |
| MFJ949C | £158 |

| DATONG | E 25 W | P&P |
|----------------------|---------|------|
| AD370 Active Antenna | £77.62 | 3.00 |
| FL3 Multimode Filter | £145.54 | 2.00 |
| D70 Morse Tutor | £63.40 | 2.00 |
| ASP Speech Processor | £93.15 | 2.00 |

| COAXIAL SWITCHES | - 7 - 7 | |
|-------------------------|---------|------|
| SA4502waySO239 | £19.49 | 1.50 |
| SA450N 2way N | £26.99 | 1.50 |
| Drae 3way SD239 | £18.69 | 1.50 |
| Drae 3way N | £24.15 | 1.50 |
| C544wayBNC | £30.39 | 1.50 |
| MFJ-1701 6way SO239 | £30.72 | 1.50 |
| | | |

| POWER SUPPLIES | | |
|----------------|----------|------|
| BNOS 12/5E | £74.75 | 5.00 |
| BNOS 12/20E | £178.25 | 5.00 |
| DRAE 6amp | £78.72 | 3.00 |
| DRAE 12amp | £104.71 | 5.00 |
| DRAE 24amp | £ 151.34 | 5.00 |

| HAND HELD RECEIVE | RS | |
|---|---------|------------------------------|
| R537S Airband Sony Air7 Win108 Airband AOR AR900 | £175.00 | 2.00 2.00 2.00 2.00 |

SEE THE NEW RANGE OF PALOMAR ANCILLARIES IMPORTED FROM U.S.A. HERE NOW!

GOODS NORMALLY DESPATCHED WITHIN 24HRS — PRICES CORRECT AT TIME OF GOING TO PRESS — EBOE MAIL ORDER & RETAIL

| ANTENNA RANGE | 13 70 - |
|---------------------------------|---------|
| J Beam 'Minimax' Triband | £361.00 |
| J Beam TB3MK3Triband | £348.00 |
| Butternut HF6VX | £159.00 |
| Butternut HF2V | £142.00 |
| Cushcraft A3Tribander | £263.00 |
| Cushcraft 2M 215WB | £86.25 |
| Tonna 20505 5ele 50MHz | £50.72 |
| Tonna 20809 9ele 144MHz | £33,12 |
| G Whip tribander 10, 15 and 20m | £41.00 |

| MORSE KEYS | | P&P |
|------------------------|--------|------|
| Kent Morse key kits | £31.00 | 2.50 |
| Kent Twin-paddle kits | £39.50 | 2.50 |
| Hi Mound MK 704 | £20.00 | 2.00 |
| Hi Mound MK 706 | £22.00 | 2.00 |
| Vibroplex original std | £70.54 | 2.50 |
| Vibroplex lambic std | £66.33 | 2.50 |
| Bencher BY2Chrome Base | £76.97 | 2.50 |

| FILIENS | | |
|-------------------------|--------|------|
| AKDHPF1 | £6.75 | 1.00 |
| AKD Braid Breaker | £6.75 | 1.00 |
| AKD Notch Filter | £7.75 | 1.00 |
| BNOS Low pass filter 6m | £29.95 | 1.50 |
| LF30A Low pass filter | £32.25 | 2.00 |
| ANTENNA RITS | | 7 |

| ANTENNA BITS | | 1 |
|-----------------------------------|--------|------|
| HI-Q Balun 1:1 5kW PEP | £13.95 | 1.00 |
| Bricomm Balun 4: 1 1kW | £13.80 | 1.00 |
| Bricomm 7.1MHz Epoxy Traps (pair) | £10.95 | 1.50 |
| Self Amalgamating Tape 10m x 25mm | £4.25 | 0.75 |
| T-piece polyprop Dipole centre | £1.60 | 0.25 |
| Small ceramic egg insulators | £0.65 | 0.20 |
| Large ceramic egg insulators | £0.85 | 0.20 |

| CABLES ETC. | | |
|---|-------|------------------------------|
| URM 67 low loss coax 50 chm per metre UR 76 50 chm coax dia. 5mm per metre UR 70 70 chm coax per metre UR 95 50 chm coax dia. 2.3mm per metr | £0.35 | 0.25 0.10 0.10 0.10 |

BREDHURST ELECTRONICS LTD HIGH ST, HANDCROSS, W. SUSSEX. RH176BW (0444) 400786

Open Mon-Fri 9am-5pm except Wed 9am-12.30pm. Sat 10am-4pm

Practical Wireless NOVEMBER 1989 ISSUE

FREE TO ENTER COMPETITION



OVER £1500 WORTH OF PRIZES MUST BE WON

YOUR CHANCE TO WIN ...

THE STANDARD C528

Multiple memories, Various scanning modes

UNIDEN 10m MOBILE

One of the first, as yet un-released Uniden 2830 two-band mobile transceivers

COLOUR TV

Remote control portable and many more prizes to be won!

Motorola's One Chip Radio

Uses for the Motorola MC3362 & MC3363 n.b.f.m. Receiver Integrated Circuits

> PW Review Azden PCS-6000 144MHz Transceiver

> > also featuring . . .

Two Years At The Friedrichshafen

Amateur Radio Show

On Sale at your Newsagent NOW!

ICS

ICS Electronics Ltd

For the best in HF and VHF Amateur Data Communication

PK-88 HF/VHF Packet Radio TNC



- HE/VHE Modern
- Host Mode
- Receive only mailbox, 32K RAM
- TCP/IP and NetROM compatible

A superb value packet radio modem, packed with all the most needed features.

PK-88; £129.95.95 inc. VAT plus £2.50 p + p

Send for our free product catalogue

AMT-3 Amtor/RTTY Terminal Unit



- Excellent tuning indicator
- Full status display
- Host Mode
- CW ident
- Front end filter optimised for Amtor/RTTY

Amtor is by far the best mode for HF data communication. The AMT-3 gives uncompromising performance at an affordable price.

AMT-3; £169.95 inc. VAT plus £2.50 p+ p

ICS Electronics Ltd. Unit V, Rudford Industrial Estate, Arundel, West Sussex BN18 0BD **Telephone: 0800 525142 (Orders)** 0903 731101 (Enquiries) Facsimile: 0903 731105



SPECIALSISTS IN AIRBAND AND SHORTWAVE COMMUNICATIONS RECEIVERS. SETS BY SIGNALO AOR O SONYO REVCO O LOWE O KENWOOD 58-62 LOWER HILLGATE, STOCKPORT, CHESHIRE SK1 3AN (CLOSED THURSDAYS)



Telephone: 061-480 8080 Send 50p for illustrated catalogue from Dept SWM.

Fax: 061-480 3797

VISA

HAVE YOU NOTICED THAT THERE IS SO MUCH RADIO SPECTRUM TO SCAN, AND LITTLE OR NO INFORMATION AVAILABLE ON WHERE THE **REALLY** INTERESTING TRAFFIC IS? LOOK NO FURTHER — WE OFFER A WIDE RANGE OF FREQUENCY LISTINGS AND BAND PLANS.



FOR A FREE COPY OF OUR LATEST CATALOGUE JUST SEND AN A4 SAE TO S.S.C. P.O. BOX 71 BOURNEMOUTH DORSET BH9 1DT.

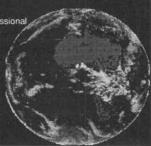
SPECIAL NOTICE TO READERS

Although the proprietors and staff of SHORT WAVE MAGAZINE take reasonable precautions to protect the interests of readers by ensuring as far as practicable that advertisements in SHORT WAVE MAGAZINE are bona fide, the magazine and its Publishers cannot give any undertakings in respect of claims made by advertisers, whether these advertisements are printed as part of the magazine, or are in the form of inserts.

While the Publishers will give whatever assistance they can to readers having complaints, under no circumstances will the magazine accept liability for non-receipt of goods ordered, or for late delivery, or for faults in manufacture. Legal remedies are available in respect of some of these circumstances, and readers who have complaints should address them to the advertiser or should consult a local Trading Standards Office, or a Citizens Advice Bureau, or their own solicitor.

THE WEATHER SATELLITE PODULE

At last, at an affordable price, a truly profession weather satellite image decoding and display package which matches and, in nearly all cases, exceeds the specification of the most sophisticated and expensive systems currently in use. The speed, flexibility, and raw processing power of the Archimedes are harnessed to give fully animated pictures from space with photographic clarity in colour or high resolution monochrome Avaiable now for all Archimedes systems.



SETS NEW STANDARDS FOR REAL-TIME DATA PROCESSING AND GRAPHICS ANIMATION. As seen at the Acorn User Show. Ask for a demo disc: Interactive, carousel or animation, £5,00 each refundable.

- Digital signal processing in hardware and software
- Automatic data capture
- Automatic receiver control
- Automatic printer dumping
- Automatic level settings from satellite calibration data
- Up to 200 compressed frame animation
- Up to 58 Hi-res frame animation
- Smooth fast pan and zoom to any level over entire image
- 256 colours or 84 grey levels at up to 512x640 resolution
- Advanced 'paint box' colour wash facility

spacetech

space science resources 21 West Wools Portland Dorset DT5 2EA



Write or phone for our latest list of satellite equipment and publications: books, posters, prints, slides, videos, etc. Demo discs for Atari ST also available; Atari system ready late summer.

Local Radio DX Chart

| kHz 585 | | BBC | (kW) | ri. |
|------------|--------------------|-------|-------|-----------------------------------|
| | D. Calinan | | | |
| 603 | R. Solway | В | 2.00 | G,S,V |
| | Invicta Snd(Coast) | l l | 0.10 | C,H,J,V,X |
| 603 | R. Gloucester | В | 0.10 | E*,J,W,X |
| 630 | R. Bedfordshire | В | 0.20 | F,H,J |
| 630 | R. Cornwall | В | 2.00 | L,S,U |
| 657 | R. Clwyd | В | 2.00 | D,G,J,L,M,V,W,X |
| 666 | DevonAir R | L | 0.34 | H,J,L,U,X |
| 666 | R. York | В | 0.80 | F,G,H,J,M,P,V,X |
| 729 | BBC Essex | В | 0.20 | C,J,L,O,R,V,X,Y* |
| 738 | Hereford/Worcester | В | 0.037 | E*,J,V,W,X |
| 756 | R. Cumbria | В | 1.00 | F,G,P,V,X |
| 756 | R. Shropshire | В | 0.63 | E*,J,L,V,W,X |
| 765 | B C Essex | В | 0.50 | C,E,F,J,L,R,V,W,X,Y* |
| 774 | R. Kent | В | 0.70 | C,J,L,R,X |
| 774 | R. Leeds | В | 0.50 | E.F.J.M.P.V |
| 774 | Severn Sound | 1 | 0.14 | V,W,X |
| 792 | Chiltern R | 1 | 0.27 | C,E,F,H,J,L,V,W,X |
| 792 | R. Foyle | В | 1.00 | S |
| 801 | R.Devon | В | 2.00 | C,J,L,D,S,U,V,W,X |
| 819 | Hereford/Worcester | В | 0.037 | E,0,T,V |
| 828 | 2CR | | 0.27 | L |
| 828 | R. WM | В | 0.20 | D,E |
| 828 | R. Aire | 1 | 0.12 | F.M.V |
| 828 | Chiltern R | 1 | 0.20 | H,J,R,V,W,X |
| 837 | R. Cumbria | В | 1.50 | G,V |
| 837 | R. Furness | В | 1.00 | M,U |
| 837 | R. Leicester | В | 0.45 | E,J,R,V,W,X,Y* |
| 855 | R. Lancashire | В | 1.50 | G,M,V |
| 855 | R. Norfolk | В | 1.50 | C.E*,H.J.L.R.V.W.X |
| 873 | R. Norfolk | В | 0.30 | C.E. F.H.J.M.R.V W X |
| 936 | GWR (Brunel R.) | I | 0.18 | C,E*,F,H,J,M,R,V,W,X J,L,V,W,X |
| 945 | R.Trent (GEM-AM) | | 0.20 | A*,E*,F,J,L,M,V,W,X,Y |
| 954 | DevonAir R | 11 | 0.32 | A*.11 V |
| 954 | R. Wyvern | J i I | 0.16 | V,W,X |
| 990 | Beacon R. (WABC) | | 0.09 | J,V,W,X |
| 990 | R. Devon | В | 1.00 | |
| 990 | Hallam R.(C.Gold) | Ī | 0.25 | J,L,V,X E,F,M,V |
| 999 | Red Rose R | Ĺ | 0.80 | G.M.U.V |
| 999 | R. Solent | В | 1.00 | C.J.L.R.W.X |
| 999 | R.Trent (GEM-AM) | I I | 0.25 | E*,V,X |
| 1026 | R. Cambridgeshire | В | 0.50 | E,H,J,M,R,V,W,X |
| 1026 | Downtown R | Ī | 1.70 | G.N.U |
| 1026 | R. Jersey | В | 1.00 | C,H,J,L,R |
| 1035 | R. Kent | В | 0.50 | C,J,L,R,V,W,X |
| 1035 | NorthSound R | | 0.78 | P |
| 1035 | R. Sheffield | В | 1.00 | E.M.V |
| 1035 | West Sound | Ī | 0.32 | N*,U |
| 1107 | Moray Firth R | l i i | 1.50 | 0 |
| 1107 | R. Northampton | В | 0.50 | C,E,H,J,L,R,V,W,X |
| 1116 | R. Derby | В | 1.20 | E,H,J,M,V,X |
| 1116 | R. Guernsey | В | 0.50 | B,C,H,J,L,R,W,X |
| 1152 | R. Broadland | Ĭ | 0.83 | U*,V,X |
| 1152 | R. Clyde | l i l | 3.60 | N.a |
| 1152 | LBC | H î H | 23.50 | C,H,J,L,R,W,X |
| 1152 | Metro R. (GNR) | Li J | 1.80 | D* |
| 1152 | Piccadilly R | | 1.50 | G,I,M,U,V |
| 1161 | R. Bedfordshire | В | 0.10 | |
| 1161 | GWR (Brunel R.) | l i | 0.16 | J,V,X |
| 1161 | R. Sussex | В | 1.00 | J,V |
| 1161 | R. Tay | I | 1.40 | C,J,L,R,V Q,U* |

| | Station | | Pow | |
|------|-------------------------|-----|-------|-----------------------|
| kHz | | BBC | (kW | |
| 1161 | Viking R. (Gold) | 1 | 0.35 | F.G.M.D.V.X |
| 1170 | R. Drwell | | 0.28 | C,X |
| 1170 | Signal R | l i | 0.20 | E.G.V |
| 1170 | Swansea Sound | l i | 0.58 | J*,Ú |
| 1170 | TFM Radio (GNR) | H | 0.32 | F.M.P*,V |
| 1170 | | | | |
| | Ocean Sound | | 0.12 | J,L,R,W |
| 1242 | Invicta Sound(Coast) | 1 | 0.32 | C,E,J,L,0*,V,W,X,Y* |
| 1251 | Saxon R | 1.1 | 0.76 | A*,C,H,J,D,V,X |
| 1260 | | 1 | 1.60 | H,J,L,P,W |
| 1260 | Marcher Sound | | 0.64 | V |
| 1260 | Leicester (GEM-AM) | 1 | 0.29 | E,J,V,X |
| 1260 | R. York | В | 0.50 | V |
| 1278 | Pennine R.(C.Gold) | Ιï | 0.43 | M,V |
| 1305 | R. Hallam (C.Gold) | l i | 0.15 | E,J,M,V,X |
| 1305 | Red Dragon R | Li. | 0.20 | J,L,U |
| 1323 | R. Bristol | В | 0.63 | P*,U,V,X |
| 1323 | Southern Sound | I | 0.50 | F , U, V, A |
| | | | | C,H,J,L,V,W,X |
| 1332 | Hereward R | 1.5 | 0.60 | C,E,H,J,V,X |
| | Wiltshire Sound | В | ? | H,J,L,V,W |
| 1359 | Essex R | | 0.28 | C,J,V,X |
| 1359 | Mercia Snd(Xtra-AM) | 1 | 0.27 | E,J,X |
| 1359 | Red Dragon R | 1 | 0.20 | V |
| | R. Solent | В | 0.85 | L,V,W |
| 1368 | R. Lincolnshire | В | 2.00 | E,M,V,X |
| | R. Sussex | В | 0.50 | C,H,J,L |
| | Wiltshire Sound | В | 0.50 | B,J |
| | Essex Radio | ı | 0.05 | |
| | | | 0.35 | C,J,V,X |
| | Radio 210 | l i | 0.14 | J,L,W |
| | R. Cambridgeshire | В | 0.15 | V,X |
| | R. Cumbria | В | 0.50 | U |
| 1458 | GLR | В | 50.00 | C,E*,H*,J,L,R*,U*,V,W |
| 1458 | R. Newcastle | В | 2.00 | K*,M,P*,V |
| 1458 | GMR | В | 5.00 | G,K*,N,V |
| 1458 | Radio WM | В | 5.00 | E |
| 1476 | County Sound Gold | 1 | 0.50 | C.H*.J.L.R*.V.W.X |
| | R. Humberside | В | 1.00 | E,M,V,X |
| | R. Merseyside | В | 1.20 | K*,U |
| | R. Oxford | В | 0.50 | W,X |
| | R. Sussex | В | 1.00 | |
| | R. Stoke-on-Trent | В | | H,J,L,U°,V |
| | | | 1.00 | E,G,J*,L,M,N,V,X |
| | R. Mercury | I | 0.64 | C,H,J,L,W,X |
| | R. Nottingham | В | 0.50 | V,X |
| | R. Essex | В | 0.15 | C,J,X |
| | Pennine R.(C.Gold) | 1 | 0.74 | G.M.V |
| | R. Wyvern | 1 | 0.52 | L,P,X K*,L |
| 1548 | R. Bristol | В | 5.00 | K*.L |
| | Capital Gold | | 97.50 | C,J,L,R*,U*,V*,W,X,Y* |
| | R. City | 1 1 | 4.40 | G.P |
| | R. Cleveland | В | 1.00 | M,N,P*,V |
| | R. Forth | | 2.20 | ALD OTHERVE |
| | | 4 | | N.P.Q.U*,V* |
| | R. Hallam | I | 0.74 | E,V |
| | R. Lancashire | В | 0.25 | G,V |
| | Chiltern R | | 0.76 | J,K*,P*,V,X |
| | Ocean Sound | 1 | 0.50 | C,E*,J,L,P,V |
| 1584 | R. Nottingham | В | 1.00 | E*,J,M,N,V,X |
| | R. Shropshire | В | 0.50 | G |
| | R. Tay | ĭ | 0.21 | G,K*,Q |
| | R. Kent | В | 0.25 | C,H,J,L,D*,V,W,X |
| 1602 | | D I | u.23 | U.H.J.L.U".V.VV.X |
| | ntries marked * were lo | | | A Land All of |

Listening in Bristol, **Tim Shirley** Picked up the broadcasts from CHTN in Charlottetown, PEI on 720kHz at 0200. Their QSL letter states that 7.5kW and two 92m towers are used at night, but 10kW and one tower provides the daytime coverage.

Other MW DX

Listening in Hayes, **Matthew King** picked up the broadcasts from
Duba, Saudi Arabia on 1521 at 2225.
He rated their 2000kW transmission
as 33433. Several stations in N.Africa
were also heard, including two in
Egypt: Batra 621 (2000kW), rated as
34333 at 2257 and Santah 864 (500kW)
- 35443 at 0100; also four in Morocco:
Laayoune 711 (600kW) - 44454 at 2231;
Oujda 594 (100kW) - 44444 at 2250;
Sebaa-Aioun 1044 (300kW) - 22442 at
0000; Sidi Bennour 540 (600kW) 55555 at 0255.

The broadcasts from Algeria were noted in several of the reports. The 34333 ratings noted at 0045 by Sheila Hughes in Morden are fairly typical for the transmissions from Ain Beida 531 (600/300kW) and Alger 891 (600/300kW). The broadcasts from Alger in Arabic on 891 and in French on 981 (600/300kW) have also been reaching Simon Holland in Douglas, I.O.M.

While checking the band at night in Ibiza, **Neil Wheatley** found that he could hear the BBC 648 broadcasts via Orfordness on 648 (500kW). He

also picked up BBC GLR via Brookmans Park 1458 (50kW).

MW Local Radio DX

There are some "long hauls" noted in the impressive first report sent along by **David Todd** in Basingstoke. Starting at 1700, it took just 45 minutes to compile, so perhaps this initial experience will encourage him to search the band at other times of the day!

The welcome first log from Simon Clarke in Tadcaster also commenced at 1700. Signals from far away BBC Essex via Chelmsford 765 and BBC Radio Cumbria via Carlisle 756 were heard. Simon says that the reception of ILR Radio Aire via Morley on 828 has always been poor due to interference - typically SIO 222. The sky wave signals from BBC Radio Bristol via Taunton on 1323 were noted in a first report from Brian Renforth in Newcastle-upon-Tyne. He used an HMV 1131 valve receiver (circa 1958) to compile his list, which just goes to show that the old sets still have a lot to offer!

Listening in Glasgow, **Ike Odoom** logged ILR Downtown Radio, Belfast on 1026 at 1830. During the early morning he has been hearing BBC Radio Stoke via Sideway on 1503. A holiday in Caister-on-Sea enabled **Roy Patrick**to hearthe ground wave signals from BBC Radio Aberdeen

via Redmoss on 990 for the first time. No doubt the long sea path helped!

Short Wave DX

Although the propagation conditions prevailing in the high frequency bands have been generally good, during some days they have been disturbed by the intense bursts of ultra violet and X-ray radiation emitted during solar flares. Dellinger fade-outs have occurred and sometimes reception has been impaired for a few days. Such events are likely to continue as we approach the peak of the present sunspot cycle.

Very potent signals in the 25MHz (11m) band have been reaching our shores from S.Africa during most days. The 250kW transmissions from Radio RSA in Johannesburg on 25,790 (Eng to Europe 1100-1155, French 1200-1255, Eng 1400-1600) often rate 55555 as noted by Ted Agombar in Norwich. The Voice of the UAF in Abu Dhabi 25.900 (Ar to Europe 0600-1600) is also well received here typically at the 44444 quoted by Leo Barr at 1300. A 6kW transmitter is employed by Radio For Peace International, Costa Rica on 25.945 (Eng to USA, Europe 2000-0000); consequently their signal seldom exceeds the 25333 noted at 2200 by David Wratten in Cambridge.

It seems that the broadcasts to the Middle East and Africa from the

DXers:
A Leo Barr, Sunderland.
B Darren Beasley, Bridgwater.
C Andy Cadier, Folkestone.
D Scott Caldwell, Warrington.
E Jim Cash, Swanwick.
F Simon Clarke, Tadcaster.
G Simon Holland, Douglas, I.O.M.
H Sheila Hughes, Morden.
I Cyril Kellam, Sheffield.
J Matthew King, Hayes.
K Eddie McKeovn, Co.Down.
L George Millmore, Wootton, IOW.
M Chris Nykiel, Leeds.
N Ike Odoom, Glasgow.
O Roy Patrick, Derby.
P Brian Renforth, Newcastle-upon-Tyne.
Q Stewart Russell, Nr.Pitlochry.
R Mark Selby, Aldershot.
S Tim Shirley, Bristol.
T Mike Smith, Cambridge.
U Tim Swain, Tudwellog, N.Wales.
V Mark Thompson, Wakefield.
W David Todd, Basingstoke.
X David Wratten, Cambridge.
Y Max Wustrau, Bedford.

BBC via Daventry, UK 25.750 (Eng 1100-1745) are also reaching their target well! Listening in Molepolole, Botswana **P.R.Guruprasad** rated them as 55555 at 1120. He has also been receiving good signals from Radio Moscow, USSR 25.780 (Eng, Swato Africa 0550-1300), noting them as 55534 at 0705; RFI via Issoudun, France 25.820 (Frto Africa 0900-1600) - 55444 at 1334; also BRT Brussels 26.050 (Eng, Fr, Du to Africa 0900-1030 and 1100-1130) - 55534 at 1117.

Reporting from Quebec, Alan Roberts says he noted particularly good conditions during two days of the month, but solar events resulted in poor reception during nine days. On 22 occasions he picked up the broadcasts from Radio RSA on 25.790, which at best he rated as 25333 and RFPI Costa Rica on 25.945. However the most potent signals stemmed from the Voice of the UAE in Abu Dhabi on 25.900 - over a 17 day period they averaged 25443. Alan also logged RTB Brussels 25.645 as 25343; Radio Norway Int., Oslo 25.730; Radio DW Cologne, W. Germany 25.740 (Ger to S.E. Asia 1100-1356); BBC on 25.750; Radio Yugoslavia 25.795 (Eng 1200-1250); also RFI on 25.820. In contrast, the transmissions from Radio Moscow on 25.780 and BRT on 26.050 were seldom heard, while those from Radio Denmark, Copenhagen on 25.850 were inaudible.

Good conditions have also been noted in the 21MHz (13m) band during most days, but there have been some disturbed periods. Radio Australia's broadcasts to the S.Pacific via Shepparton 21.740 (Eng 2200-0730) have often reached the UK at good strength - on one occasion Matthew King rated them as a remarkable 55545 at 2233. Their transmission to Indonesia, Malaysia and Singapore via Carnarvon 21.525 (Eng 0100-0900) was logged as 35553 at 0625 by John Parry in Northwich. Between 1300 and 1430 the same target area is covered by their station in Darwin on 21.525 and good reception of those transmissions was noted by Mike Smith.

Some of the many broadcasts to Europe were noted in the logs. They stemmed from Radio Japan via Moyabi, Gabon 21.690 (Eng, Jap 0700-0930), rated as 44333 at 0700 by Sheila Hughes; Radio Japan via Yamata 21.500 (Eng, Jap 0700-0900) - SIO 534 at 0726 by Alan Smith in Northampton; QBS Doha, Qatar 21.460 (Ar) - 43444 at 0810 by **John**

Medium Wave DX Chart

| Freq kHz | Station | Country | Power (kW) | DXer |
|--------------|----------------------------------|----------------------------|----------------|---------------------------------------|
| 531 | Ain Beida | Algeria | 600 | H*,J*,V |
| 531 | Leipzig | Germany (E) | 100 | D*,J*,W* |
| 531 540 | Oviedo BRT-2 Wavre | Spain Belgium | 10 150/50 | J*,L,Q* |
| 540 | Sidi Bennour | Morocco | 600 | 1* |
| 549 | Les Trembles | Algeria | 600 | J*,V |
| 549 | DLF Beyreuth | Germany (W) | 200 | J*,Q* S* |
| 558 558 | Espoo Valencia | Finland Spain | 100 20 | 1* \/ \/* |
| 567 | RTE-1 Tullamore | S.Ireland | 500 | J*,V,W* E*,G,H,J*,L,M,O*,Q*,V* |
| 576 | Stuttgart | Germany (W) | 300 | J*,Q*,R*,W* |
| 576 | Radio Metro | S.Africa (Rep) | 100 600 | F Q |
| 585 585 | Orf Wien FIP Paris | Austria France | 8 | L |
| 585 | RNE-1 Madrid | Spain | 200 | J*,W* |
| 585 | Gafsa | Tunisia | 350 | J* T |
| 585 | BBC-R3 Dumfries HRF Frankfurt | UK Germany (W) | 400 | J*,Q*,W* |
| 594 594 | Oujda-1 | Morocco | 100 | J*,V* |
| 303 | Sevilla | Spain | 20 | J* |
| 603 | BBC-R4 Newcastle | UK | 2 | G,L,M,T |
| 312 | RTE-2 Athlone | S.Ireland | 100 | C,E,G,J*,L,M,O*,Q*,W* |
| 612 621 | Sebaa Aioun RTBF-1 Wavre | Morocco Belgium | 300 | R* J*,L,Q |
| 321 | Batra | Egypt | 2000 | J* C,G |
| 321 | RNE-1 Santa Cruz | Tenerife | 100 | W* |
| 30 | Vigra | Norway | 100 | J* |
| 30 | Tunis-Djedeida | Tunisia Czechoslovskie | 600 1500 | U*,V Q* |
| 39 39 | Liblice La Coruna | Czechoslovakia Spain | 100 | J* |
| 348 | R.Lotus, Maraisburg | S.Africa (Rep) | 2 | F |
| 648 | Palma de Mallorca | Spain | 10 | J*,V |
| 348 | BBC Orfordness | UK | 500 | C,É*,H*,M,Q,U*,V* |
| 657 666 | RCE-2 Madrid Lisboa | Spain Portugal | 135 | J* |
| 375 | Marseille | France | 600 | K*,V |
| 375 | Hilversum-3 Lopic | Holland | 120 | J,L,Q,W* |
| 684 | RNE-1 Sevilla | Spain | 250 | A*,H*,J*,W* |
| 702 | Zamora | Spain | 5 | A*,J* |
| 711 711 | Rennes 1 Heidelberg | France Germany (W) | 300 | I* \\/* |
| 711 | Laayoune | Morocco | 600 | j* |
| 720 | BBC-R4 Lisnagarvey | N.Ireland | 10 | IG.M* |
| 720 | Norte | Portugal | 100 | J*,V* |
| 720 | BBC-R4 Lots Rd London | UK | 0.5 | C,J,L |
| 729 729 | RTE-1 Cork Oviedo | S.Ireland Spain | 10 50 | J* A*,J* |
| 738 | Paris | France | 4 | 2 ,3 |
| 738 | Poznan | Poland | 300 | J*.Q* |
| 738 | RNE-1 Barcelona | Spain | 250 | J* |
| 747 | Hilversum-2 Flevo | Holland | 400 800/200 | H*,J,K*,L,Q*,W* J*,W* |
| 756 765 | Brunswick Sottens | Germany (W) Switzerland | 500 | J*,R* |
| 774 | RNE-1 San Sebastian | Spain | 60 | H*.J* |
| 783 | Burg | Germany (E) | 1000 | J*,K*,Q* |
| 792 | Sevilla | Spain | 20 | A*,J*,V* |
| 792 | BBC R.Ulster | UK Germany (W) | 420 | T I* O* |
| 801 810 | BRF via Munich SER Madrid | Spain (VV) | 20 | J*,Q* A*,J*,Q*,W* |
| 810 | BBC-Scot.Westerglen | UK | 100 | C,J*,K*,M |
| 819 | Sud-Radio | Andorra | 900 | J* |
| 319 | Rabat | Morocco | 25 | A* |
| 828 | Barcelona B. Barrulas Covilla | Spain | 20 | J* |
| 837 846 | R.Popular, Sevilla Rome | Spain | 540 | A*,J*,L,Q*,V A*,J*,W* |
| 855 | Murcia | Spain | 125 | H*,J*,Q* |
| 864 | Santah | Egypt | 500 | J* |
| 873 | AFN Frankfurt | Germany (W) | 150 | C,E*,H*,J*,K*,Q*,W* |
| 882 | Wachenbrunn (SDDR) | Germany (E) | 250 | J* |
| 882 882 | Alicante BBC-Wales Washford | Spain UK | 70 | C,I,J,L,M,N,O*,Q,W* |
| 891 | Algiers | Algeria | 600/300 | A*,G*,H*,J*,Q*,U*,V,W |
| 891 | Hulsberg | Holland | 20 | C |
| 900 | Milan | Italy | 600 | A*,J*,Q*,W* |
| 918 | R.Intercont. Madrid | Spain | 600/100 | Q* |
| 918 927 | R.Ljubljana BRT-1 Wolvertem | Yugoslavia Belgium | 600/100 300 | J* E*,J*,K*,L,Q J* |
| 927 | Lleida | Spain | 5 | J* |
| 936 | Radio Bremen | Germany (W) | 100 | 1.1*.K*.O* |
| 936 | Lerida | Spain | 2 | J* |
| 945 | Toulouse | France | 300 | 110* |
| 954 | Dobrochov | Czechoslovakia | 400 600 | J*,K*,Q*,W* |
| 963 963 | Pori RRE Seixal | Finland Portugal | 10 | 7 'V 'M 'AA |
| 963 | Tunis-Diedeida | Tunisia | 200 | IV |
| 972 | NDR/WDR Hamburg | Germany (W) | 300 | J*,K*,Q*,W* G*,J*,Q*,V,W* J*,W* |
| 981 | Alger | Algeria | 600/300 | G*,J*,Q*,V,W* |
| 990 | SER R.Bilbao | Spain | 10 | J*,W* |
| 999 | R.Popular, Madrid | Spain | 400 | 1*,J*,W* |
| 1008 1008 | Hilversum-5 Flevo Malaga | Holland Spain | 400 | L,Q J* |
| 1008 | Wolfsheim | Germany (W) | 600 | J*,K*,Q* |
| | | | 10 | J* , , , _ |

Nash in Brighton; UAE Radio Dubai 21.605 (Ar, Eng 0615-1730) - 55555 at 1339 by David Edwardson in Wallsend; WHRI South Bend, USA 21.840 (Eng 1500-1700) - SIO 333 at 1503 by **Philip Rambaut** in Macclesfield; Radio Japan via Moyabi, Gabon 21.700 (Jap, Eng 1500-1700) - 22222 at 1630 by Derek Carter in Cambridge; RCI Montreal, Canada 21.545 (Eng, Ger 1600-1700) - SIO 544 at 1659 by Darren Beasley; Radio RSA Johannesburg, S.Africa 21.590 (Eng 1800-1900) - SIO 555 at 1810 by Kenneth Buck in Edinburgh; Radio HCJB Quito, Ecuador 21.470 (Cz, Ger, Eng, Sw, Norw, Dan, Fr, Sp 1800-2230 - 35343 at 1900 by David Wratten.

Quite a number of the broadcasts to other areas were also logged, including the BBC via Limassol, Cyprus 21.470 (Eng to E.Africa 0500-0730) - 35333 at 0536 by Kenneth Reece in Prenton; BBC via Rampisham, UK 21.710 (Eng to W.Africa 0700-1615) - 54444 at 0720 by P.R.Guruprasad (Botswana); BRT Brussels 21.810 (Du, Eng, Fr to Africa 0900-1130) - 34444 at 0927 by Andy Cadier in Folkestone; Radio Austria Int., Vienna 21.490 (Ger, Eng, Fr to Australia 0800-1100) - SIO 333 at 1000 by Cyril Kellam in Sheffield; Vatican Radio, Rome 21.485 (Fr to W.Africa 1000-1215) - 33323 at 1100 by Leo Barr; RFI via Issoudun, France 21.645

| kHz | Station | Country | Power (kW) | DXer |
|--------------------|--------------------------------------|-----------------------|----------------|--|
| kHz 026 | Graz-Dobl | Austria | 100 | J* |
| 035 | Prog.3 Lisbon | Portugal | 120 | J* |
| 044 | DDR-1 Burg | Germany (E) | 250 | H*,J*,Q,W* |
| 044 062 | Sebaa-Aioun | Morocco | 300 250 | J* J* |
| 062 | Kalundborg Cagliari | Denmark Italy | 25 | V |
| 071 | Prague | Czechoslovakia | 60 | w* |
| 071 | Brest | France | 20 | Q |
| 071 | Lille | France | 40 | J.L |
| 080 | Maputo | Mozambique | 5 | F* |
| 080 | Katowice | Poland | 1500 | J* |
| 089 | Adrar | Algeria | 5 | V* |
| 089 | Dresden | Germany (E) | 20 | A*,J* |
| 098 | Bologna | Italy | 60 | J* |
| 1 <u>07</u> 107 | AFN via Munich BBC-R1 Wallasey | Germany (W) | 0.5 | C.J* |
| 116 | Bari | Italy | 150 | H*,J* |
| 125 | La Louviere | Belgium | 20 | 1 |
| 125 | BBC Llandrindod Wells | UK | 1 | G,W* |
| 125 | | Yugoslavia | 200 | 10 |
| 134 | Zagreb Zagreb | Yugoslavia | 300 | J*,Q* E*,J*,W* J*,Q* J* |
| 143 | AFN via Stuttgart | Germany (W) | 10 | E*,J*,W* |
| 143 | Kaliningrad | USSR | 150 | J*,Q* |
| 161 | Strasbourg (F.Int) | France | 200 | J. |
| 170 | Bernburg | Germany (E) | 20 | j* |
| 179 | SER Murcia | Spain | 5 600 | 2* C* H* 1* K* |
| 179 188 | Solvesborg Kuurne | Sweden Belgium | 500 | E*,G*,H*,J*,K* J,L,Q* |
| 188 | Szolnok | Hungary | 135 | J,L, Q" |
| 197 | VOA via Munich | Germany (W) | 300 | G* |
| 197 | BBC-R3 Bournemouth | UK | 0.5 | C,K* |
| 197 | Minsk | USSR | 50 | J* |
| 206 | Wroclaw | Poland | 200 | J*,Q* |
| 215 | Lushnje | Albania | 500 | W* |
| 215 | Tartu | USSR | 50 | J* |
| 224 | COPE Madrid | Spain | 20 | J* |
| 233 | Prague | Czechoslovakia | 400 | J*,Q*,W* |
| 233 | Tanger | Morocco | 200 | L J* |
| 242 251 | Siofok | USSR Hungary | 150 | Q* |
| 251 | Tripoli | Libya | 500 | J* |
| 260 | Valencia | Spain | 20 | J*,W* |
| 269 | Neuminster | Germany (W) | 600 | E*.J*.K*.M*.Q*.W* |
| 278 | RTE-2 Dublin/Cork | S.Ireland | 10 | C.G.K* |
| 287 | Litomysl/Liblice | Czechoslovakia | 300/200 | H*,Q* |
| 296 | BBC Orfordness | UK | 500 | G*,M |
| 305 | Marche | Belgium | 10/5 | J* |
| 314 | Kvitsoy | Norway | 1200 | A*,E,G*,J*,K*,Q* |
| 314 | Madrid | Spain | 20 | J* |
| 323 | R.Moscow via LeipzigGe | | 150 | J*,K*,W* |
| 332 | Rome | Italy | 300 | J* |
| 341 | BBC-Ulst.Lisnagarvey | N.Ireland | 100 | B,C,D,H*,J*,L,P,W* |
| 350 359 | Nancy/Nice RBI Berlin | France Germany (E) | 100 250/100 | G*,J*,L,Q*,W* |
| 368 | Manx Radio, Foxdale | I.O.M20 | J*,K*,N | 2 14 |
| 377 | Lille | France | 300 | .1* 1 |
| 377 | Ukraine | USSR | 50 | J*,L J* |
| 386 | Kaunas | USSR | 1000 | |
| 395 | R.Tirana via Lushnje | Albania | 1000 | H*,J*,K*,W* H*,J*,K* J* |
| 395 | Alicante | Spain | .2 | J* |
| 395 | Leon | Spain | 5 | W* |
| 404 | Brest | France | 20 | J*,L |
| 404 | Komotini | Greece | 100 | W* |
| 422 | Heusweiler | Germany (W) | 600 | L.Q* |
| 422 | Saarbrucken | Germany (W) | 1200/600 | J*,K*,W* W* |
| 431 | Bernburg | Germany (E) | 20 | VV* |
| 431 | Dresden | Germany (E) | 250 | J*,Q* E*.G*.J*.K*.L.N.Q |
| 440 | Marnach P Tirana Luchnia | Luxembourg Albania | 1200 500 | E*,G*,J*,K*,L,N,Q J*,V* |
| 458 467 | R.Tirana, Lushnje TWR Monte Carlo | | 1000/400 | D.F*.J*.K* |
| 476 | Wien-Bisamberg | Austria | 600 | D,E*,J*,K* A*,J*,R*,W* |
| 485 | AFN | Germany (W) | 1.0 | J* , , , , , , , , , , , , , , , , , , , |
| 485 | BBC-R4 Carlisle | UK | 1.0 | Ğ |
| 494 | Leningrad | USSR | 1000 | LIN IN VA/N |
| 503 | Stargard | Poland | 300 | 1*, M* 1*, M* 1*, M* |
| 503 | Pamploma | Spain | 2 | J*,W* |
| 512 | BRT Wolvertem | Belgium | 600 | E*,J,L,M* |
| 512 | Jeddah | Saudi Arabia | 1000 | 7. |
| 521 | Kosice | Czechoslovakia | 600 | G |
| 1521 | Duba | Saudi Arabia | 2000 | J* |
| 1521 | Radio Manresa | Spain | 150/450 | W* A*,D,E*,G*,H*,J*,M*,Q |
| 1530 | Vatican Radio, Rome | Italy | 150/450 700 | |
| 1539 | DLF Mainflingen | Germany (W) France | 300 | G*,J*,Q* |
| 1557 | R.Vilnius, Kaunas | USSR | 75 | J* |
| 1557 1566 | | India | 1000 | F* |
| 1566 | Nagpur Sarnen | Switzerland | 300 | J* |
| 1566 | Sfax | Tunisia | 1200 | J*,U*,V* |
| 1575 | RBI via Burg | Germany (E) | 250 | H*.J*.Q*.W* |
| 1575 | Genoa | italy | 50 | H*,J*,Q*,W* |
| | Pampiona | Spain | 2 | J*,W* |
| 1584 | | | | |
| | Langenberg | Germany (W) | 400/800 | J*,K*,Q*,W* A*,J* |

- DXers:
 A: Leo Barr, Sunderland.
 B: Darren Beasley, Bridgwater.
 C: Andy Cadier, Folkestone.
 D: Scott Caldwell, Warrington.
 E: Jim Cash, Swanwick.
 F: P.R.Guruprasad, Botswana.
 G: Simon Holland, Douglas, I.O.M.
 H: Sheila Hughes, Morden.
 I: Cyril Kellam, Sheffield.
 J: Matthew King, Hayes.
 K: Eddie McKeown, Co.Down.

(Eng to C.America 1245-1315) - 23333 at 1300 by Chris Shorten in Norwich; Radio Pakistan, Islamabad 21.740 (Eng to Middle East 1600-1630) - 45544 at 1627 by **Darran Taplin** in Tonbridge; Radio DW Cologne,

- L: George Millmore, Wootton I.O.W.
 M: Chris Nykiel, Leeds.
 N: Ike Odoom, Glasgow.
 O: Brian Renforth, Newcastle-upon-Tyne.
 P: Stewart Russell, Nr Pitlochry.
 O: Mark Selby, Aldershot.
 R: Tim Shirley, Bristol.
 S: Mike Smith, Cambridge.
 T: Tim Swain, while in Tudweliog,

- Tim Swain, while in Tudwellog,
- N.Wales.
 U: Mark Thompson, Wakefield.
 V: Neil Wheatley, while in Ibiza.
 W: Max Wustrau, Bedford.

W.Germany 21.560 (Ger to Africa 1800-1956) - 45434 at 1916 by **Jim** Cash in Swanwick.

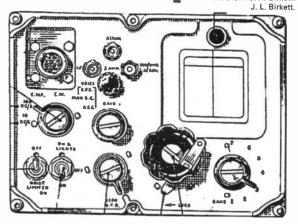
There is plenty to interest the Dxer in the 17MHz (16m) band! The 7.5 kW transmissions from Radio New

J. BIRKETT

RADIO COMPONENT SUPPLIERS



25 The Strait Lincoln, Tel: 20767 (LN2 1JF) Partners: J. H. Birkett.



EX-MILITARY COMMUNICATIONS RECEIVER R210. Frequency 2 to 16MHz in 7 switched bands AM, CW, SSB, FCo, Aerial inputs 80ohm balanced line, long wire or whip, CW filter, BFO, Noise blanker, complete with 240 volt AC power pack, loudspeaker, headphone jack and pair of lightweight headphones.

Price £79.80 carr. Mainland only £8.00.

EX-MILITARY COMMUNICATION RECEIVERS TYPE R210 unconverted £50 (carr £6.00).

Air Spaced Variable capacitors 15 + 15pF £2.50, 125 + 125pF £1.95, 10 + 10 + 20pF £1-50, 200 + 350 pF £2.50, 430 + 530pF £2.50, 200 +220 pF £2.50 200 + 300pF £2.50

Pye Westminster W15FM. 80-110MHz. 10 channel £15.00 (carriage £3.00).

Dymar 25W. 16 channel FM 80-110MHz £15.00 (carriage £3.00). With data to convert to 4M.



ACCESS AND BARCLAY CARDS ACCEPTED.

VISA

QRP KITS AT QRP PRICES!

A 3-BAND RECEIVER KIT FOR £63!

- ★ Complete in Every Detail!
- * 80-40-20m Bands!
- ★ Direct Conversion!
- ★ Fully Detailed Manual!

Other super kits include:

DTR3 TRANSCEIVER, ATUs, AUDIO FILTER etc etc ... all 'well styled' and complete!

For full details of the 'CARLTON' and the rest of our range, send a SAE to:

LAKE ELECTRONICS, 7 MIDDLETON CLOSE, NUTHAL, NOTTINGHAM NG16 1BX

or ring Alan G4DVW on (0602) 382509 (callers by appointment only).

JAVIATION

Specialists in VHF/UHF Airband equipment

We carry in stock one of the widest ranges of scanning receivers available and can offer expert advice on all matters aviation wise.

NEW MVT-5000 H/Held 25-550/800-1300 - Please call for price NEW MVT-6000 Base 25-550/800-1300 - Please call for price

AOR900 Leather carry cases and Spare Battery Packs also in Stock

Latest UHF airband frequency list: £2.00

VHF airband frequency list: £2.00



JAVIATION

SAE please for catalogue

Cariton Works, Cariton Street, BRADFORD, West Yorkshire BD7 IDA Telephone: 0274 732146 Fax: 0274 722627

STEPHENS-JAMES LTD.

47 WARRINGTON ROAD, LEIGH, LANCS. WN7 3EA

Telephone (0942) 676790

Turn at the Greyhound Motel on the A580 (East Lancs, Road).

£295.00





SHOP HOURS Mon - Fri 9.30-5.00pm Sat 9.30-4.30pm

24 HOUR MAIL ORDER SERVICE

ANTENNA RANGE CUSHCRAFT

| CUSHCRAFT | |
|--------------------------------------|---------|
| A3 3 Element Tribander Beam | £329.00 |
| A4 4 Element Tribander Beam | £353.35 |
| 10-3CD 3 Element 10m Monobander | £115.04 |
| 15-3CD 3 Element 15m Monobander | £139.70 |
| 20-3CD 3 Element 20m Monobander | £238.21 |
| AP8 8 Band Vertical 25ft High | £164.35 |
| AP5 5 Band Vertical 25ft High | £123.36 |
| 18 Element 2m Boomer Antenna | £106.59 |
| 15 Element 2m Boomer Antenna | £98.99 |
| Ringo Ranger 2m Vertical | £42.98 |
| New R5 5 Band half wave vertical | £259.00 |
| DW 10, 18, 24 MHz Rotary dipole | £159.00 |
| BUTTERNUT | |
| HF 6VX 6 Band vertical Antenna | £359.00 |
| HF 2V 80/40 metre Vertical | £142.00 |
| A 1824 HF6V 17/12m Add on kit | £30.99 |
| 20MRK HF2V 20m Kit | £33.39 |
| HY-GAIN | |
| TH2 Mk3 3 Element Tribander | £249.00 |
| 18AVT 5 Band Vertical | £146.00 |
| JAYBEAM | |
| TB3 Mk3 3 Element Tribander | £348.00 |
| TB2 MK3 2 Element Tribander | £234.00 |
| TB1 MK3 Rotary Triband dipole | £117.30 |
| VR3 MK3 Triband Vertical | £81.56 |
| DB44 & 6m Element Beam | £129.37 |
| 4Y/4m 4m 4 Element Beam | £44.46 |
| 4Y/6m 6m 4Element Beam | £54.05 |
| LW5/2m 5 Element 2m | £20.53 |
| LW8/2m 5 Element 2m | £26.28 |
| PBM14/2m Parabeam | £77.05 |
| 5XY/2m 5 Element Crossed | £39.68 |
| 8XY/2m 8 Element Crossed | £50.60 |
| HAND HELD SCANNING RECEIVERS | |
| WIN 108 Air band | £175.00 |
| AR80DE | £199.00 |
| AR90DUK | £235.00 |
| Base station Receiver AR2002 | £487.00 |
| NEW HF 225 general coverage receiver | £395.00 |
| NEW "Jupiter" Multi-Channel Handheld | |
| | COOF OO |

KENWOOD RANGE

| 15940s HF Transceiver | £199 | 5.00 |
|---|------------|------|
| AT940 Automatic Antenna tuner | £24 | 4.88 |
| SP940 Speaker with filters | 8 3 | 7.55 |
| TS440S HF Transceiver | £113 | 8.81 |
| AT440 Automatic Antenna tuner | £14 | 4.82 |
| PS50 20 amp power supply | £22 | 2.49 |
| TS140S HF Transceiver | £46 | 2.00 |
| PS430 Power supply | £17 | 3.78 |
| AT250 Automatic Antenna tuning unit | £36 | 6.00 |
| AT230 Antenna tuning Unit | £20 | 8.67 |
| SP230 Speaker with filters | £6 | 6.49 |
| TL922 HF Linear amplifier | £149 | 5.00 |
| MC50 Base station microphone | €4 | 6.00 |
| MC60A De Luxe desk microphone | £8 | 8.22 |
| TR751E 2m Multimode Mobile Transceiver | £59 | 9.00 |
| TR851E 70cm multimode transceiver | | 9.00 |
| TM231E 50watt 2m Transceiver | £28 | 9.00 |
| TM431E 35watt 70cms Transceiver | £31 | 8.00 |
| TM701E 25watt 2m/70cm Transceiver | £46 | 9.00 |
| TS680S HF Transceiver + 6Metres | £99 | 5.00 |
| TH25 2m FM Handheld Transceiver | £23 | 8.00 |
| TH205E 2m FM Heldheld Transceiver | £19 | 9.00 |
| TH215E 2m Handheld FM Transceiver | £22 | 8.00 |
| TH405E 70cm Handheld FM Transciever | £24 | 5.00 |
| R5000 General coverage receiver | £87 | 5.00 |
| VC20 VHF Converter 108-174MHz | £16 | 7.21 |
| R2000 General coverage receiver | £59 | 5.00 |
| VC10 VHF Coverter 118-174MHz | £16 | 1.95 |
| HS5 De Luxe headphones | £3 | 7.54 |
| TS790E Dual Bander Transceiver | £149 | 5.00 |
| LF30A Low Pass Filter | £3: | 2.26 |
| SP50 Mobile Speaker Unit | £2 | 0.40 |
| TH75E Handheld Dual Bander | | 8.00 |
| Full range of accessories stocked microph | iones. | SWR |
| meter, DC Leads, Antennas etc. | | |

Full size G5RV Antenna £16.50. Half size £14.50. High Power 7MHz Traps £19.50. Diople Kits £25.00. 3.7MHz traps £12.00. 200 watt. 8MHz traps £12.00.

TEN-TEC

We are pleased to announce we are now the official North West Stockist for the full range of the TEN-TEC range of HF equipment.

FULL RANGE OF ACCESSORIES AVAILABLE SEND S.A.E. FOR DETAILS

MFJ ACCESSORIES RANGE

ME I 1601 Random Wire Tuner

| THE PARTY OF THE P | |
|--|---------|
| MFJ 1701 6 way Antenna switch | £30.72 |
| MFJ 949C Versatuner | £157.75 |
| MFJ 941D Versatuner | £105.13 |
| MFJ 901B Versatuner | £63.00 |
| MFJ 300 watt dummy load | £28.35 |
| MFJ RF Noise Bridge | £63 10 |
| | 103.10 |
| | |
| | |

ROTATORS £169.00 G400RC £169.00 G6600RC £219.00 Diawa MR 750E £254.00 CDE AR40 £168.72 CD (5.118) £168.72

CD 451 1R £237.00 POWER SUPPLIES PS30M Heavy duty 30A, 22A cont £129.50 PS120M 3-15V variable 12A max £79.50

Postage/ carriage at cost.

We are also stockist for Global, Datong, and have a full range of publications by RSGB-ARRL and others. Our secondhand list is updated daily. Please send SAE for this or any information.

Tropical Band Chart

| Freq kHz | Staton | Country | UTC | DXer |
|-------------|------------------------|---------------|------|---------------|
| 2.485 | ABC Katherine | Australia | 2110 | 1 |
| 2.560 | Xinjiang | China | 2313 | B.C |
| | R. Vale do Rio Maderia | Brazil | 0156 | J |
| | R.Mozambique | Mozambique | 0300 | C.J.M |
| | R.HCJB Quito | Ecuador | 0400 | J.L |
| | ELWA Monrovia | Liberia | 2130 | B,J |
| | TWR | Swaziland | 0320 | J, |
| | BBC via Maseru | Lesotho | 2000 | Ď |
| | SWABC 1, Namibia | S.W.Africa | 0350 | J |
| 2 205 | SWABC Windhoek | S.W.Africa | 0355 | j |
| 2 200 | R.Cultural | Guatemala | 0320 | J . |
| | | India | 2235 | A |
| | AIR Bhopal | S.Africa | 2008 | Ô |
| | R.Orion | | | |
| | R.Suid Afrika | S.Africa | 0330 | j |
| 3.330 | Ondas del Huallaga | Peru | 0455 | J |
| | R.Kigali | Rwanda | 1945 | C'1 |
| 3.340 | R.Altura | Peru | 0455 | J |
| | GBC Radio 2 | Ghana | 2017 | A,B,C |
| | R.Malawi | Malawi | 1800 | D |
| 3.915 | BBC Kranji | Singapore | 1940 | B,C,H |
| | BBC Daventry | England | 2019 | B,J |
| 3.965 | RFI Paris | France | 2311 | B,E,F,J,K,M,O |
| 3.970 | RFE Munich | W.Germany | 2315 | F |
| 3.980 | VDA Munich | W.Germany | 0301 | B.N |
| | R.Beijing, China | via SRI Berne | 2100 | B,E,F,J,K,M,N |
| 3 995 | OW Cologne (Julich) | W.Germany | 2318 | B,E,F |
| | R.Ulan Bator | Mongolia | 2200 | L |
| | PBS Xinjiang | China | 2300 | Č |
| | Xinjiang | China | 2304 | B.C |
| | R.Perla del Acre | Bolivia | 0001 | G |
| | R.Santa Ana | Bolivia | 0115 | G |
| | Xinjiang | China | 2330 | č |
| | R.Afghanistan | via USSR | 0135 | J.0 |
| | Elwa Monrovia | Liberia | 2020 | H |
| | R.Moscow | via Cuba | 0203 | J |
| | FRCN Kaduna | Nigeria | 2030 | HJ |
| | | | | |
| | RTM Bamako | Mali | 2100 | H |
| | R.Baku | USSR | 2010 | H'Y |
| | R.Atlantida | Peru | 0145 | G |
| | LNBS Lesotho | Maseru | 1940 | D.H |
| | R.Nac.Amazonas | Brazil | 0210 | J |
| | R.Yerevan | USSR | 0120 | B,G,J |
| | R.diff TV Burkina | Ouagadougou | 1930 | F,G,H,J |
| | E.Prov.Huila | Angola | 2115 | G,J |
| | R.Paz Y Bien | Ecuador | 0336 | J |
| | La Voz Evangelica | Honduras | 0116 | G,J |
| | Khanty-Mansiysk | USSR | 0147 | J |
| 4.825 | R.Ashkhabad | USSR | 2050 | G,J |
| 4.830 | Gaborone | Botswana | 2030 | H,J |
| 4.830 | R.Tachira | Venezuela | 0055 | G,J |
| 4 835 | R.Tezulutlan, Coban | Guatemala | 0130 | G |
| | RTM Bamako | Mali | 2030 | B,C,E,F,G,H |
| | ORTM Nouakchott | Mauritania | 2030 | H |
| | R.Yaounde | Cameroon | 2000 | F.G.H.J |
| | R.Luz y Vida, Loja | Ecuador | 0520 | J |
| | | | | |

| Freq kHz | Staton | Country | UTC | DXer |
|-------------|-----------------------|---------------|------|-------------|
| 4.855 | R.Centenario | Bolivia | 0005 | G |
| 4.865 | PBS Lanzhou | China | 2054 | C,G |
| 4.865 | V of Cinaruco | Colombia | 0420 | j |
| 4.870 | R.Cotonou | Benin | 0512 | l j |
| 4.875 | R.Tbilisi | USSR | 0308 | j |
| 4.880 | SABC Radio 5 | S.Africa | 1940 | A,H,J |
| 4.885 | Voice of Kenya | Kenya | 1930 | G.H |
| 4.890 | RFI Paris | via Gabon | 0521 | F,J |
| 4.895 | R.Bare, Manaus | Brazil | 0343 | J |
| 4.895 | | Colombia | 0211 | G |
| | Voz del Rio Arauca | Brazil | 0319 | J |
| 4.905 | R.Relogio, Rio | | 2030 | |
| 4.905 | R.Nat.N'djamena | Chad | | G,H,J |
| 4.910 | V of People Kampuchea | | 2300 | C |
| 4.915 | R.Ghana, Accra | Ghana | 1930 | В,Н |
| 4.915 | Voice of Kenya | Kenya | 1920 | H |
| 4.920 | R.Quito | Ecuador | 0529 | J. |
| 4.920 | AIR Madras | India | 1450 | D |
| 4.930 | R.Moscow, Ashkhabad | USSR | 1930 | H |
| 4.930 | R.Moscow, Tbilisi | USSR | 2020 | J |
| 4.935 | Voice of Kenya | Kenya | 1930 | B,C,G,H,J,M |
| 4.940 | R.Kiev | USSR | 1930 | E,G,H,J |
| 4.945 | Caracol, Neiva | Colombia | 0454 | J |
| 4.945 | R.RSA, Johannesburg | S.Africa | 2054 | G |
| 4.958 | R.Baku | USSR | 1930 | H,J |
| 4.970 | R.Rumbos, Caracas | Venezuela | 0525 | J |
| 4.975 | R.Uganda, Kampala | Uganda | 1930 | H,J |
| 4.975 | R.Dushanbe | USSR | 1831 | C |
| | Ecos del Torbes | Venezuela | 0040 | G |
| 4.985 | R.Brazil Central | Brazil | 0136 | G,J |
| 4.990 | AIR via Madras | India | 0003 | E,G |
| 4.990 | FRCN Lagos | Nigeria | 2030 | A,B,C,G,H,J |
| | R.Nacional, Bata | Eq.Guinea | 0441 | J |
| 5.015 | R.Moscow Ashkhabad | USSR | 0124 | Ĵ |
| 5.015 | R.Moscow Vladivostok | USSR | 2030 | A.H |
| 5.020 | ORTN Niamey | Niger | 1940 | H |
| 5.025 | R.Uganda, Kampala | Uganda | 2030 | J |
| | | Costa Rica | 0532 | C.G.J |
| 5.030 | R.Impacto | Austria | 2059 | |
| 5.035 | Schulungssender | Brazil | 0128 | J G |
| 5.035 | R.Aparecida | C.Africa | 1950 | H"] |
| 5.035 | R.Bangui | | 2330 | F |
| 5.035 | R.Alma Ata | USSR | | |
| 5.040 | Vos del Upano, Macas | Ecuador | 0247 | J |
| 5.040 | R.Tbilisi | USSR | 1815 | |
| 5.044 | R.Impacto | Costa Rica | 0537 | J,L |
| 5.045 | R.Cultura do Para | Brazil | 0333 | 1 |
| 5.045 | R.Togo, Lome | Togo | 2034 | J |
| 5.050 | Em Jesus Gran Poder | Ecuador | 0115 | J |
| 5.050 | R.Tanzania | Tanzania | 2038 | J |
| 5.055 | Faro del Caribe | Costa Rica | 0523 | C,J |
| 5.055 | R.Catolica Nac, Quito | Ecuador | 0130 | J |
| 5.055 | RFO Cayenne (Matoury) | French Guiana | 0104 | G |
| 5.055 | TWR Manzizi | Swaziland | 0542 | J |
| 5.057 | R.Tirana Gjirokaster | Albania | 1930 | E.H.J |
| 5.065 | R.Candip, Bunia | Zaire | 1820 | H |
| 5.075 | Caracol Bogata | Colombia | 0341 | C,J |
| | ouracor boyata | COMMINIO | 3011 | 3,0 |

Zealand, Wellington 17.705 (Eng to Pacific areas 2345-0145; 0145-0330*; 0330-0730; Sat/Sun only) have been reaching our shores during some mornings. Listening in Coulsdon, Rea Wiltshire picked up their broadcasts at 0650 and rated them as 22222. The latest report from Dick Moon in George, S.Africa indicates that their signals have also been heard there around 0540.

Radio Australia's 16m broadcasts have also been heard in the UK during some mornings. Their transmissions to S.Asia via Carnarvon 17.715 (Eng 0100-0915) was rated as 24333 at 0614 by David Wratten and to E.Asia via Darwin 17.750 (Eng, Chin, Fr 0100-0800) as 23322 at 0500 by Chris Shorten. Kenneth Reece has been monitoring their transmissions to C.Pacific areas and W.USA via Shepparton 17.795 (Eng 2200-0800) and he noted daily variations ranging from inaudible to 24333 at 0312.

Some of the broadcasts to distant places were noted in the reports. They included the BBC via Mahe, Seychelles 17.885 (Eng to S.Africa 0500-0730), noted as 23222 at 0723 by Leo Barr; Radio Beijing, China 17.710 (Eng to S.Pacific 0830-1000) -34423 at 0911 by Darran Taplin; Africa No.1, Gabon 17.630 (Fr to W.Africa 0900-1600) - SIO 444 at 1519 by Philip Rambaut: RFI via Issoudun, France 17.620 (Eng to W.Africa 1600-1700) -44434 at 1600 by Andy Cadier; WSHB Cypress Creek, USA 17.555 (Eng to C.America 2000-2200), heard at 2100 by Mike Smith; BBC via Antigua, W.Indies 17.760 (Eng to S.America

2000-2115) - SIO 534 at 2102 by Alan Smith: BBC via Limassol, Cyprus 17.755 (Eng to S.Europe; N.Africa 2000-2300); heard at 2130 by Dave Mayhew in Yapton; Voice of Israel, Jerusalem 17.575 (Eng to USA 2130-2200) - 44444 at 2148 by Eddie McKeown in Co.Down.

There are many broadcasts to Europe, but few were noted in the logs: UAE Radio Dubai 17.775 (Eng 1330-1400) - 33333 at 1342 by Jim Cash: Voice of the UAE in Abu Dhabi 17.645 (Ar 1300-1600) - SIO 444 at 1350 by Kenneth Buck; Radio Surinam Int. via RNB Brazil 17.755 (Du, Eng 1700-1750) - 33232 at 1700 by Mark Selby in Aldershot; RCI via Sackville, E.Canada 17.875 (Eng 2100-2200) -54554 at 2100 by John Nash; Radio HCJB Quito, Ecuador 17.790 (Cz, Ger, SW, Norw, Dan, Fr, Eng 1800-2230) -44333 at 2135 by Sheila Hughes.

Good long distance reception has also been noted in the 15MHz (19m) band! The broadcasts from Radio New Zealand 15.150 (Eng to Australia, Papua New Guinea 2345-0145; 0145-0330*; 0330-0730; (*Sat/Sun only) have been audible in the UK during some mornings. Listening at 0330, Ted Agombar rated them as 22222. Although the majority of Radio Australia's broadcasts in this band are intended for listeners in other areas they have often been heard here too. Surprising as it may seem, their sports commentaries to Asia via Carnarvon 15.245 (Eng 1530-1830) were received on a home built two transistor set by Ron Pearce in Bungay, who rated them as SIO 333 at 1641. Their transmissions to the C.Pacific area via Shepparton on 15.160 (Eng 2100-0700) were rated as 44444 at 2100 by Matthew King and on 15.240 (Eng 2100-0730) as 23323 at 0645 by Reg Wiltshire. Their transmissions to E.Asia via Carnarvon 15.395 (Eng. Chin 0100-0900) have also been reaching our shores. Darran Taplin noted them as 33322 at 0840.

Equipment Used Equipment 0380 Ted Agombar: Grundig Yacht Boy 700 + 20m random wire. Leo Barr: Matsui MR4099 + internal

antenna. Darren Beasley: Steepletone MBR7 + 20m

random wire.
Kenneth Buck: Home-built superhet + random wire. Andy Cadier: Saisho SW500 + 40m

random wire. Derek Carter: Matsui MR4099 + random

wire. Jim Cash: Sony ICF 2001D. Simon Clarke: Sony ICF 7601L. David Edwardson: Trio R600 + trap dipole

22m long. Bill Eyre: Trio R5000 + random wire. P.R.Guruprasad: Sony 7600DA + built-in

in whip. Cyril Kellam: Sony ICF 7600DS + AN-1 or 5m vertical wire. Matthew King: Sony ICF 7600DS + ATU +

20m random wire Tom Mansfield: Panasonic RF1105LBE + internal ferrite rod.
Dave Mayhew: Grundig Satellit 1400 + built-in whip.
Eddie McKeown: Tatung TMR 7602

portable. George Millmore: Tatung TMR 7602 portable + random wire. John Nash: Kenwood R5000 + random

wire. Chris Nykiel: Realistic DX-260 + random

DXers:-

A: Andy Cadier, Folkestone. B: Jim Cash, Swanwick. C: David Edwardson, Wallsend. D: P.R.Guruprasad, Botswana. E: Sheila Hughes, Morden. F: Eddie McKeown, Co.Down G: John Nash, Brighton.
H: Fred Pallant, Storrington.
I: John Parry, Northwich.
J: Kenneth Reece, Prenton.
K: Mark Selby, Aldershot.
L: Tim Shirley, Bristol.
M: Chris Shorten, Norwich. Alan Smith, Northampton D: Max Wustrau, Bedford

Throughout the day there are many broadcasts to Europe in a variety of languages. Those noted emanated from Radio RSA Johannesburg, S.Africa 15.365 (Fr 0430-0630), noted as 44444 at 0424 by Kenneth Reece; Radio Moscow, USSR 15.585 (Eng 0800?-1756) - 54444 at 1500 by Ken Whayman in Bexleyheath (see Fig.1.); RNE Arganda, Spain 15.395 (Sp 1030-1555) - 54444 at 1523 by Max Wustrau in Bedford; Radio Pakistan, Islamabad 15.605 (Eng 1600-1630) - SIO 444 at 1600 by Kenneth Buck; UAE Radio Dubai 15.435 (Ar, Eng 0615-1645) 44333 at 1635 by Mark Selby; RHC Habana, Cuba 15.230 (Sp. Port 1800-2100) - SIO 433 at 1900 by Cyril Kellam; Voice of Israel, Jerusalem 15,640 (Eng. to W. Europe, USA 1900-1930) - 44444 at 1925 by David Wratten; WWCR Nashville, USA 15.690 (Eng 1700-0200) - 45444 at 1955 by John Nash; WCSN Scotts Corner, USA 15.390 (Eng 2000-2200) - 54444 at 2008 by Andy Cadier; Voice of Vietnam, Hanoi 15.010 (Eng, Russ, Viet, Fr, Sp 1600-2130) - SIO 433 at 2030 by Alf Gray in Birmingham; Radio Korea, Seoul 15.575 (Eng 2030-2130) - 34232 at 2035 by Eddie McKeown; RCI Montreal, Canada 15.325 (Eng 2100-2200) - SIO 533 at 2115 by Darren Beasley.

Although the majority of the broadcasts to distant places are in foreign languages, some include items in English. Those noted stemmed from Radio Japan via Yamata 15.270 (Eng, Jap to Australia 0500-1000) - 32232 at 0910 by Chris

Neil Oakley: Vega Selena 215 + internal

antenna. Ike Odoom: Steepletone MBR-7 or Ferguson Radio/Cassette. Fred Pallant: Trio R2000 + random wire in

Roy Patrick: Lowe HF 125 + 20m wire. Ron Pearce: Home built 2 transistor

straight receiver. Philip Rambaut: Int.Marine Radio R.700M random wire Kenneth Reece: Icom R9000 or Kenwood

+ random wire.

Kenneth Reece: Icom R9000 or Kenwood R5000 + delta Ioop.

Brian Renforth: HMV Model 1131 all valve set (Circa 1958).

Stewart Russell: Panasonic C39DL Radio/ Cassette + Sooper Loop.

Mark Selby: Realistic DX440 + ATU + 60m random wire.

Tim Shirley: Trio R600 + random wire.

Alan Smith: Matsui MR4099.

Mike Smith: Lowe HF-225.

Tim Swain: Ex RAF R1155B + 40m wire.

Philips 752 car radio while in Wales.

Darran Taplin: Eddystone 680X + Global ATU + 6m indoor wire.

Mark Thompson: JRC NRD525 + 1m Ioop or 20m random wire.


Phil Townsend: Panasonic RF1680L ortable or Lowe SRX.30 + random wire.

Ken Whayman: Panasonic RF2200 + 10m sloper or Vega 206 (See Fig. 1.).

Neil Wheatley: Sangean ATS 803 + builtin antenna.

Reg Wiltshire: Sony ICF 2001D + 14m antenna. eg Wiltshire: Sony ICF 2001D + 14m

random wire.
Julian Wood: Trio R2000 + random wire.
Julian Wood: Trio R2000 + random wire.
David Wratten: Philips D2999 + loop or
Trio R2000 + ATU + 30m random wire.
Max Wustrau: Datong PC-1 convertor +
FDK-750 2m transceiver.



Ken Whayman. Bexley Heath

Shorten; Radio Austria Int. via Moosbrunn 15.450 (Ger, Fr, Eng to Australia 0800-1100) - 44444 at 1036 by Leo Barr; TWR via Bonaire, Ned.Antilles 15.345 (Eng to USA 1115-1400) - 22222 at 1120 by Sheila Hughes; Radio Moscow via Komsomolsk, USSR 15.385 (Chin to C.Asia 0930-1600) - SIO 222 at 1420 by Philip Rambaut: Africa No.1., Moyabi, Gabon 15.475 (Fr, Eng to W.Africa 1600-2300) - SIO 534 at 1730 by Alan Smith; Voice of Greece, Athens 15.630 (Eng to Africa 1840-1850) - SIO 343 at 1845 by Jim Cash; AIR via Bombay, India 15.360 (Eng to E.Africa 1800-2000) - 54444 at 1900 by P.R.Guruprasad (Botswana); BBC via Ascension Island 15.260 (Eng to S.America 2000-0330), heard at 2030 by Dave Mayhew; KUSW Salt Lake City, USA 15.650 (Eng to Alaska, Greenland 1600-2200), heard at 2100 by Mike Smith.

The conditions prevailing in the 13MHz (22m) band resulted in good reception of the broadcasts from Radio Jordan, Amman 13.655 (Eng to Europe 0500-1315), rated as 44444 at 0813 by John Nash; SRI via Sottens, Switzerland 13.685 (lt, Eng, Ger, Fr to Australia, Pacific area 0745-1030) -54444 at 0840 by David Wratten; RBI Berlin, GDR 13.690 (Ger, Eng, Fr, Arto Middle East 1030-?) - 54444 at 1130 by Chris Shorten; Radio Pakistan, Karachi 13.665 (Eng 1600-1615) - SIO 333 at 1600 by Kenneth Buck; RBI Berlin, GDR 13.610 (Eng to E.Africa 1730-?) - 33423 at 1800 by Darran Taplin; Radio Baghdad, Iraq 13.660 (Fr, Ger, Eng to Europe 1800-2200) -SIO 333 at 1803 by Ron Pearce; WHRI South Bend, USA 13.760 (Eng to Alaska, Greenland, W.Europe 1700-0000) - SIO 433 at 1855 by Alan Smith: RCI Montreal, Canada 13.680 (Eng to

Africa 1800-2000) - 32222 at 1900 by Andy Cadier; KSDA Agat, Guam 13.720 (Eng, Chin to C. Asia 2000-2100) 34433 at 2002 by Jim Cash; Radio Austria Int. via Moosbrun 13.730 (Ger, Eng, Fr to Africa 1700-2100), heard at 2030 by Dave Mayhew; Radio Nederlands via Flevo 13.700 (Eng. to W.Africa 2030-2125) - SIO 444 at 2100 by Cyril Kellam; Voice of the UAE in Abu Dhabi 13.605 (Eng 2200-0000) -SIO 333 at 2220 by Alf Gray; WRNO New Orleans, USA 13.720 (Eng to USA, Europe 2100-0000) - 32333 at 2251 by Leo Barr; WSHB Cypress Creek, USA 13.760 (Sp, Eng to C.America 0000-0600 - 34433 at 0431 by Kenneth Reece.

Many broadcasters use the 11MHz (25m) band to reach listeners in Europe. They include WYFR via Okeechobee, Florida 11.580 (Ger, Eng, It 0400-0700), rated as 34433 at 0505 by Kenneth Reece; Radio Australia via Shepparton 11.910 (Eng 0400 0630) - 44544 at 0540 by David Edwardson; Radio HCJB Quito, Ecuador 11.835 (Eng 0700-0830) -45444 at 0810 by Sheila Hughes; Voice of Greece, Athens 11.645 (Gr. Eng. 1500-1550) - SIO 444 at 1500 by Kenneth Buck; Radio Pakistan, Islamabad 11.570 (Ur, Eng, Fr 1645-2015) - 55444 at 1725 by Chris Shorten; Radio Kuwait, Sulaibiyah 11.665 (Eng 1800-2100) - 43322 at 1802 by Mark Selby; Radio Yugoslavia, Belgrade 11.735 (Eng 1830-1900) - SIO 333 at 1854 by Tim Swain in Wilmslow; Radio Bangladesh, Dacca 11.510 (Eng 1815-1900) - 44444 at 1859 by Darran Taplin; Voice of Israel, Jerusalem 11.605 (Eng 1900-1930) - 53443 at 1900 by Ken Whayman; RNE via Aganda, Spain 11.790 (Fr, Eng 1800-2200), heard at 1900 by Julian Wood in Buckie; Radio Bucharest, Romania 11.940 (Eng 2000-2025) - SIO 433 at 2015 by Alf Gray; AlR via Aligarh, India 11.620 (Eng 1845-2230) - SIO 444 at 1935 by Darren Beasley; Radio Sophia, Bulgaria 11.720 (Tur, Ger, It, Fr, Eng 1600-2225) - 54444 at 2054 by Jim Cash; Radio Sweden, Stockholm 11.705 (Eng, Sp, Sw, Port 2100-2300) 42543 at 2113 by John Nash; Radio Japan via Moyabi, Gabon 11.765 (Jap, Eng 2100-0000) - 35333 at 2300 by Roy Patrick; Radio Finland, Helsinki 11.755 (Eng 2100-2125) - 55555 at 2115 by Andy Cadier; Radio Beijing, China 11.500 (Eng 2000-2215) - 55555 at 2119 by Eddie McKeown; RHC Habana, Cuba 11.705 (Eng 2200-2300) - 54444 at 2200 by David Wratten. Some of the broadcasts noted in

the 9MHz (31m) band stemmed from the Voice of Greece, Athens 9.425 (Gr, Tur to Middle East 0500-0615), rated as 55334 at 0530 by Max Wustrau; WYFR via Okeechobee, Florida 9.850 (Eng to Europe 0600-0745), heard at 0700 by Mike Smith; BBC via Antigua, W.Indies 9.640 (Eng to C.America 0545-0815) - 44554 at 0710 by John Parry; WCSN Scotts Corner, USA 9.840 (Eng to Europe 0600-0800) - 55545 at 0730 by Ken Whayman; Radio Australia via Shepparton 9.655 (Eng to Europe 0700-1030) - 34543 at 0732 by David Edwardson: Radio HCJB Quito. Ecuador 9.610 (Eng to Europe 0700-0830) - SIO 333 at 0829 by Philip Rambaut; Radio Pyongyang, N. Korea 9.977 (Kor, Eng, Fr to Africa 1400-2150) -55444 at 1528 by P.R.Guruprasad (Botswana); Radio Jordan, Amman 9,560 (Eng 1420-2200) - 54333 at 1814 by Mark Selby; VOIRI Tehran, Iran 9.022 (Russ, Tur, Ger, Eng, Sp to Europe 1530-2130), heard at 1945 by Dick Moon (S. Africa); Vatican Radio, Rome 9.645(Pol, Ger, tt, Eng, Fr, Sp to Europe 1900-2110) -44444 at 1950 by Sheila Hughes; Africa No.1, Gabon 9.580 (Fr, Eng to C. Africa 1600-2300) - SIO 433 at 2107 by Alan Smith; Radio Sweden via Horby 9.655 (Sw, Fr, Ger, Eng, Sp to Europe 1900-2200) - SIO 555 at 2120 by Tim Swain; Voice of Vietnam, Hanoi 9.840 (Russ, Viet, Fr. Sp. Eng to Europe 1600-0000). heard at 2130 by Dave Mayhew; SRI via Schwarzenburg, Switzerland 9.885 (Port. Eng, Sp to Africa 2030-2200) - SIO 222 at 2150 by Alf Gray; TWR Manzini, Swaziland 9.550 (Fr to C.Africa) - 33433 at 0358 by Req Wiltshire. Despite the congestion in the

7MHZ (41m) band some interesting broadcasts to Europe may be heard. Those noted stemmed from WYFR via Okeechobee, Florida 7.355 (Russ, Ger, Eng, Sp 0400-0720) - 33333 at 0728 by Eddie McKeown; Radio Australia via Carnarvon 7.205 (Eng. 1430-2030) - 45444 at 1710 by Darran Taplin; RBI via Nauen, GDR 7.260 (Dan, It, Eng Sw, Fr, Sp 1645-2245) SIO 455 at 1752 by Jim Cash; RCI Montreal via Daventry, UK 7.235 (Fr, Eng, Ger, Hung, Cz, Uk 1700-2030) -55545 at 1840 by Chris Shorten; AIR via Delhi, India 7.412 (Eng 1845-2230) 22222 at 1930 by Andy Cadier; RAI Rome, Italy 9.275 (Eng 1935-1955) -SIO 222 at 1935 by Alf Gray; Radio Budapest, Hungary 7.220 (Eng 2000-2030) - 43444 at 2025 by Graham Johnson in Nuneaton; IBRA Radio

Abbry Language Arabic Chin Chinese Cz Dan Czechoslovakian Danish Du Dutch Eng English Fr Ger French German Gr Greek Hung Hungarian Italian Japanese Jap Korean Norw Norwegian Port Portuguese Russ Russian Spanish Sp Sw Swedish Swa Swahili Tur Turkish Uk Ukrainian Urdu Vietnamese Viet

via Cyclops, Malta 7.225 (Eng 2045-2115) - 54444 at 2045 by David Wratten; Radio Yugoslavia, Belgrade 7.215 (Eng 2100-?) - SIO 222 at 2107 by Julian Wood; Radio Peace and Progress, Moscow 7.420 (Eng, Ger 2100-2159) - 55455 at 2120 by John Nash; Radio Polonia, Warsaw 7.270 (Ger, Fr, Eng 1900-2355), heard at 2300 by Dave Mayhew.

While monitoring the 6MHz (49m) band **Scott Caldwell** (Warrington) heard RFI via Allouis, France 6.175 (Fr, Eng to Europe 0500-2200) at 1600; John Parry logged the Voice of Lebanon, Beiruit 6.550 (Ar, Eng, Fr to Middle East 0300-2300) as 33553 at 1930; Matthew King rated Radio Australia via Carnarvon 6.035 (Eng to Europe 1530-2030) as 54545 at 2010; Graham Johnson noted RBI Berlin, GDR 6.115 (Eng to Europe 1945-2030) - 32222 at 2021.

Station Addresses

BBC Radio Solent, South Western House, Canute Road, Southampton, SO9 4PJ.

ILR Chiltern Radio, P.O.Box 1557, 73 Abington Street, Northampton, NN1 2HW

Radio Australia, P.O.Box 428G, Melbourne, Victoria 3001, Australia. Radio Korea, 46 Yoido-dong, Youngdungpo-ku, Seoul 150, Rep.

Radiodiffusion TV Gabonaise, Boite Postale 10150, Libreville, Rep. Gabon.

La Voz de Chile, Casilla 244 V, Santiago, Chile.

LW MARITIME RADIO BEACONS

Brian Oddy G3FEX Three Corners, Merryfield Way, Storrington, West Sussex RH20 4NS

Since the introduction of the l.w. maritime radio beacon chart in the November '88 edition of SWM, a number of readers have written enthusiastically of their interest in this less well-known aspect of our hobby. The chart this month shows reception of beacons along the coastline of some thirteen different countries - in addition, beacons on some of the many islands around our shores have been logged! Scandinavia features prominently in the reports and signals from as far

afield as Tunisia and the USSR have been recorded.

Some readers have noted that the sensitivity of their multi-band transistorised set, or expensive communication receiver, leaves a lot to be desired at these relatively low frequencies. Others have been disappointed to find that their set will not tune down to this part of the spectrum. Fortunately these problems can usually be overcome by employing a good v.l.f. convertor ahead of the receiver.

Ideally the convertor should employ a crystal controlled local oscillator so that the high degree of stability which exists in most sets can still be maintained. In this type of convertor a band of incoming signals, e.g. 10 - 500kHz, is up-converted to a convenient 500kHz wide segment in the h.f. region. To select any one of the incoming signals, the main receiver has simply to be tuned to the corresponding frequency in the h.f. region.

Almost any segment in the h.f.

region could be chosen for the output of the convertor, but a popular choice in commercial designs is the 28MHz amateur band, since it is devoid of multi-kilowatt broadcast and commercial transmissions. In a typical design, the incoming signals between 10 and 500kHz are selected on the main receiver by tuning between 28.010 and 28.500MHz.

David Edwardson (Wallsend) found the sensitivity of his Trio R600 communication receiver to be relatively poor in the l.w. region, so

The Next Three Deadlines are; November 20, December 18 & January 15

| Freq | | Location | DXer | Freq | Call- Station Name | Location | DXer | Freq | Call- Station Name | Location | DXer |
|---|--|--|---|---|---|---|---|---|--|---|--|
| kHz | sign | | | kHz | sign | | | kHz | sign | | |
| 285.0 287.3 287.3 287.3 287.3 | GY Castle Breakwater BC Bloscow Roscoff CM Cromer LH DG Douglas Pier LH FN Walney Island | Channel Is N.France Norfolk I.O.M off Lancs | G* G D,J D,E,I D,E,I | 296.5 296.5 296.5 296.5 296.5 | HM Hanstholm LA Lista LH MA Cabo Machicharo LH MY Cabo Mayor NK Inchkeith | Denmark S.Norway N.Spain Spain F of Forth | C,D,I A,C,D,I I,J* D,J* A | 308.0 308.0 308.0 308.0 308.0 | GL Eagle Island LH HE Hestehoved HK Texel MZ Mizen Head LH RR Round Island LH | W.Ireland Denmark Germany S.Ireland Nr Cornwall | A,C*,D,I I D,I*,J F* D,I.J |
| 287.3 287.3 287.3 287.3 287.3 | GA Outer Gabbard LV GR Goeree LV Dudgeon LV NR Noordhinder LV PS Point Lynas | off Suffolk Holland off Norfolk Holland Anglesey | D,F,H,I*,J D,J D,I,J D,F,I,J A.D.E.I* | 296.5 296.5 296.5 296.5 298.8 | NP Nash Point OH Old Head Kinsale SB South Bishop LH TR Tuskar Rock QS Casquets LH | S.Wales S.Ireland Pembroke S.Ireland Channel Is | D,J D,I,J D,I D,I D,I | 308.0 308.0 310.3 310.3 310.3 | TY Tory Island LH VL Vlieland AL Pointe d'Ailly LH DU Dungeness LH FP Fifeness Pt | N.Ireland Norway France S.Kent Fife | A,D I J B,D,F,H,J J |
| 287.3 287.3 289.6 289.6 291.9 | SK Smith's Knoll LV SL Sletterhage LP Loop Head TN Thyboron LH CP St.Catherines Pt | off Norfolk Denmark S.Ireland Denmark I.O.W | D,F,I*,J A D D,I D,F,J | 298.8 298.8 301.1 301.1 301.1 | RD Roches Douvres LH SP Start Point LH BN Svenska Bjorn CN Cregneish IB Bardsey Is LH | Channel Is S.Devon Sweden I.O.M N.Wales | D,I,J D,I,J D | 310.3 310.3 310.3 310.3 312.6 | FS Kalkgrund GD Girdle Ness PH Cap d'Alprech VI Cabo Villano FN Feistein | Denmark Aberdeen France Spain Norway | H A,C*,I* B,F,H,J F* |
| 291.9 291.9 291.9 291.1 291.9 | ER Pointe de Ver LH FG Pointe de Barfleur KD Kinnairds Head LH MR Montedor LH NR N.Ronaldsway LH | N.France N.France Aberdeen Portugal Orkney Is | D D,F,I,J A,C*,D,I* G*,I* A,C | 301.1 301.1 301.1 301.1 301.1 | NF North Foreland LH PY Point of Ayre LH SR Skerries LH SU South Rock LV WK Wicklow Head Light | E.Kent I.O.M Anglesey Co.Down Co.Wicklow | B,D,F,H,I,J A,C*,D,I A,D,I C,D,I A,C*,D,I,J | 312.6 312.6 312.6 312.6 312.6 | GU Geltungane KH Kish Bank MA Marstein PT Souter Pt UK Sunk LV | Norway E.Ireland Norway Durham off Essex | A D A A,C* |
| 291.9 291.9 291.9 294.2 294.2 | OM Stroma Pt LH SB Sumburgh Head TI Cap d'Antifer AH Altacarry Head LH DA Pladda LH | Caithness Shetland Is France Antrim Is of Arran | A A I A,C,D,I A,D,E,I | 303.4 303.4 303.4 303.4 303.4 | FB Flamborough Hd LH FP Fife Ness Point LM Isle of May LT Longstone LH PO Poole | E.Yorkshire Fife off Fife Berwick Dorset | A,C,D,I,J A,D D A,C*,D,I G | 312.6 312.6 313.5 318.5 319.0 | UT Utsira VR Utvaer BN Cap Bon SY Soerve LEC Stavanger | Norway Norway Tunisia USSR Norway | A A F* G* A.F*.J |
| 294.2 294.2 294.2 294.2 296.5 | DK Dunkerque ER Eierland LH MW Mew Island LH RN Rinns of Islay BH Blaavandshuk LH | France Holland off Co.Down Is of Islay Denmark | A,G I A,D,I* A,D C,D,I | 303.4 305.7 305.7 305.7 305.7 | SJ Souter Light CB Corbiere CS Calais Main LH FS Fall's LV QE Ostende | Sunderland Jersey C.I N.France off Kent Belgium | A,C,D,I*,J D,G,J D,F,J B,D,F,H,I*,J J | 344.0 414.0 Note: E | KUL Kullen High LH FK Frederikshavn Bkw ntries marked * were logged | Sweden Denmark | E* |
| 296.5 296.5 | BN Ballycotton FL Flatholm | S.Ireland Bristol Ch | E G | 305.7 308.0 | WH West Hinder BD Barra Head LH | off Belgium Is of Barra | D,F,H,J A,D | | er entries were logged during | | |

he installed a home built PW "Taw" v.l.f. convertor ahead of the set. This design was published in the November '86 Practical Wireless back issues and a printed circuit boards for the PW "Taw" are still available from PW Publishing in Poole. Kenneth Buck (Edinburgh) has

been experimenting with a homebuilt long wave t.r.f. receiver. He used it to compile his impressive list for the chart.

Writing from New Malden, Tom Mansfield has clarified the callsign of the maritime beacon at Point de Ver Light on 291.9kHz, which was listed

DXers:

- A: Kenneth Buck, Edinburgh. B: Andy Cadier, Folkestone.
- C: David Edwardson, Wallsend. D: Bill Eyre, Stockport.
- E: Simon Holland, Douglas, I.O.M.

in the chart in the August SWM as ER. It is in fact an accented E, which in Morse code is sent as "di-di-dah-diF: Matthew King, Hayes.

- G: Tim Shirley, Bristol. H: Alan Smith, Northampton. I: Mark Thompson, Wakefield.
- J: David Wratten, Cambridge.

dit", followed by R which is "di-dahdit". As Tom says, many weekend sailors must find this most confusing!

October 15: The Bishop Auckland Radio Rally will be held in the Sunnydale Leisure Centre, Shildon, Bishop Auckland. Ernie G4TYF, 64 Gurney Valley, Bishop Auckland, Co. Durham DL14 8RW. Trel: (0388) 607500.

October 15: ELHOEX89 in The Floral Hall, Hornsea, North Humberside. Doors open 11am, 10.30am for the disabled. Talk-in \$22, trade stands, club displays, cafe, bar, Bring & Buy, etc. G4IGY. Tel: (0964) 533331.

*October 27-28: The Leicester Amateur Radio Show will be held in the Granby Halls, Leicester. There will be a second hall in use this year to cater for the huge amount of interest in this rally.

*November 4-5: The 3rd North Wales Radio Rally will be held in the Aberconwy Conference Centre, Llandudno. The rally opens at 11am on both days. The entrance fee is £1 with OAPs and children under 14 free. Talk-in will be on S22 and 430MHz. There will be computer hardware and software, data transmissions, packet radio, satellite reception, TV and video, short wave listening, amateur radio, CB radio, marine radio, p.m.r. to mention but a few. More details from: Edward Shipton GW0DSJ. Tel: Rhyl 336939.

November 4: The 9th North Devon Radio Rally will be in the Bradworthy Memorial Hall, near Holsworthy. Doors are open from 10am to 5pm. All the usual attractions. Talk-in on S22. G8MXI, QTHR.

November 3: Bangor & District ARS are holding their Annual Surplus Sale in Bangor Technical College, Castle Park from 7pm. There will be traders, the QSL bureau, RSGB book stand in attendance. Talk-in on S22. Stewart GI4OCK, QTHR.

*November 19: The Bridgend & District ARC will be holding their 1989 rally at the Bridgend Recreation Centre, Angel Street, Bridgend, Mid-Glamorgan. Doors open at 11am.

November 19: The West Manchester Radio Club's Red Rose Winter Rally will be held in the Bolton Sports and Leisure Centre, Silverwell Street, Bolton, Lancs. (Not as shown in last month's SWM.) More details from: D.R. Camac. Tel: (0204) 24104.

November 19: The MARS Birmingham Radio Rally will be held in the Stockland Green Leisure Centre, Slade Road, Erdington. Doors are open from 10am to 5pm. There is free parking and the entrance fee is 50p. More details from: Pete Haylor G6DRN. Tel: 021-326 7515.

1990

*March 9-10: There will be an amateur radio show at Picketts Lock Centre, Picketts Lock Lane, Edmonton, London N9. Details from: London ARS, 126 Mount Pleasant Lane, Brickett Wood, Herts AL2 3XD.

*March 18: The Norbreck Amateur Radio, Electronics & Computing Exhibition will be at the Norbreck Castle Exhibition Centre, Blackpool. Details from: Peter Denton G6CGF. Tel: 051-630 5790.

*April 21-22: The RSGB are holding their Convention and Exhibition at the NEC, Birmingham.

May 13: The VHF Convention will take place at Sandown Park Racecourse.

*June 24: The Longleat Mobile Rally will be held as usual at Longleat, near Warminster,

July 1: The York Radio Rally will be in the Tattersall Building, York Race Course, The Knavesmire, York. Frank Webb G3ZKS. Tel: (0904) 625798.

* Practical Wireless & Short Wave Magazine in attendance

If you are organising a rally and would like it mentioned in Short Wave Magazine, then drop us a line, preferably as soon as you have fixed the date but no later than six weeks in advance (marking your envelope Rally Calendar) and we'll do the rest. Please make sure that you include all the essential details such as the venue, starting time, special features and a contact for further information.

RX-8 for the BBC Computer

Receives screen and printer FAX charts & photos, HF and VHF PACKET, Colour SSTV, RTTY, AMTOR, CW, ASCII. UoSAT 1 & 2.

Receive them all with every possible feature, superb performance and ease of use. Full printer and disc support. The best receive system ever. Complete system of EPROM, hardware interface with 2 demodulators and tuning display, comprehensive handbook and all connecting leads, only £259. FREE Klingenfuss Utility Guide for 1st 50 purchasers. DISCOUNT for RX-4 users. We can't begin to list all the features here so send for full Information.

RX-4 RTTY/CW/SSTV/AMTOR RECEIVE

Performance, features and ease of use make this still a bestseller. Text and picture store, disc and printer support . Needs TIF1 interface. BBC, CBM64 tape £25, disc £27. VIC20 tape £25. SPECTRUM tape £40, + 3 disc £42 inc adapter board (needs TIF1 also) or software-only version

TIF 1 INTERFACE Optimum HF and VHF performance with our software. 4-pole filtering and computer noise isolation for excellent reception. Kit £20, ready-made, boxed with all connections £40. Available only with software.

Also MORSE TUTOR £6, LOGBOOK £8, RAE MATHS £9 for BBC, CBM64, VIC20 and SPECTRUM. BBC LOCATOR with UK, Europe, World maps £10. All available



Fron, Upper Llandwrog, Caernarfon LL54 7RF Tel: 0286 881886

HAMGEAR ELECTRONICS

Our well-known PMX Preselector, an ATU and preamplifier combined, ideal for SWLs with restricted antenna space, covering 1.8 to 34MHz. Having a gain of 20 dB or attenuation when required. All metal cased in blue and brushed aluminium.

Unpowered PMX £69.00

Send for free, illustrated full-descriptive leaflets. 125 Wroxham Road, Norwich NR7 8AD. Tel: Norwich (0603) 405611.

GZVF LOOP ANTENNAS WITH ATU FOR HF HAM BAND TRANSMISSION (SWR One to One 40, 15 and 10 One Point Five to One 80 and 20) AND SWLs LONG AND MEDIUM WAVE FOR BCLS. Loops 21 inches square or triangle. No special skills required. Circuits, Parts Lists sources of supply assembly data. HIGHFREQUENCY LOOP 80 to 10Metres £5. LONG AND MEDIUM WAVE LOOP FOR BCLS £3. LONG MEDIUM SHORT WAVE LOOP 1500 to 10 METRES FOR BCL SWL £8. SHORT WAVE ATU LOOP OR LONG WIRE £4. PRE AMP LW MW S WAVE £2. PHOTO COPY HRO MANUAL £4. MW LOOP WITH PRE AMP ATU £3. PRE AMP FOR G2VF HF LOOP OR ATU £4. SHORT WAVE ATU BUILT-IN PRE AMP FOR LOOP OR LONG WIRE £7. SAE details. All projects D.I.Y. F. G. Rylands, 39 Parkside Avenue, Millbrook, Southampton 801 ASE Tail (2020) 3 G2VF LOOP ANTENNAS WITH ATU FOR HF HAM BAND TRANSMISSION details. All projects D.I.Y. F. G. Rylands, 39 Southampton 801 9AF. Tel: (0703) 775064).

REALISTIC SCANNERS

Save £40 on the PRO 2005

AM/FM 25MHz to 520 and 760 to 1300MHz 400 memories 240V or 12VDC

£299.95 FREE P+P (Price was £339.95) as reviewed in Sept '89



Link Electronics

228 Lincoln Road, Peterborough PE1 2NE (0733-45731) SAE for catalogue

VISA

Short Wave Receivers & Scanners



for the Radio Enthusiast

VISA

Instant finance available Written details on request.



RIGS, ANTENNAS, SWR BRIDGES, POWER SUPPLIES, TEST GEAR, COMPONENTS, MORSE KEYS, COAXIAL CABLES, ROTATORS, MICS, PLUGS AND SOCKETS, SWITCHES.





APPOINTED DISTRIBUTOR

QSY **OLD MAN TO**

Call us on LEIC, 553293 OR COME AND LOOK AROUND

AT

26/28 Braunstone Gate. Leicester.



TRIPLE S Spectrum 48/128k Software



AIRBAND LISTINGS WITH FREQUENCY SEARCH VOR BEACONS INC. MORSE I.D.- £2.99, VHF - £3. UHF - £4.99 OR ALL THREE ON ONE TAPE - £8.49

98B, Baker Road, Newthorpe, NOTTINGHAM. NG16 2DP Also available from Air Supply and Waters & Stanton

INDEX TO ADVERTISERS

| Aerial Techniques |
|--|
| Air Supply 42 |
| ARE |
| BBC |
| Birkett J |
| Bredhurst Electronics |
| Cirkit |
| Colomor Electronics |
| Component Centre |
| Dressler Communications 32 |
| Elliott Electronics 53 |
| FRA 42 |
| Flightdeck 46 |
| Sarex Electronics 20 |
| Hamgear 53 |
| CS Electronics 46 |
| com (UK) |
| nterbooks 20 |
| I. & P. Electronics 20 |
| laviation |
| ohnsons Shortwave Radio |
| ake Electronics 49 |
| ink Electronics |
| owe Electronics |
| levada Communications 30 |
| ractical Wireless |
| hoto Acoustics |
| laycom Communications Systems Cover ii |
| looke, M S 42 |
| lylands F G 53 |
| E M |
| SC |
| outh Midlands Communications Cover iv |
| pacetech |
| Stephens James 49 |
| echnical Software 53 |
| ripple S |
| Vard Reg & Co 36 |
| Vaters & Stanton 14.15 |
| |

0202 665524 SWM BOOK SERV

The books listed have been selected as being of special interest to our readers. They are supplied from our editorial address direct to your door. Some titles are overseas in origin.

HOW TO ORDER

POST AND PACKING; add 75p for one book, £1 for two or more books, orders over £25 post and packing free. (overseas readers add £1.50 for one book, £2.50 for two or more for surface mail postage) and send a postal order, cheque or international money with your order (quoting book titles and quantities) to PW Publishing Limited, FREEPOST, Enefco House, The Quay, Poole, Dorset BH15 1PP. Payment by Access, Mastercard, Eurocard or Visa also accepted on telephone orders to Poole (0202) 665524. Books are normally despatched by return of post but please allow 28 days for delivery. Prices correct at time of going to press.

* A recent addition to our Book Service.

O/P = Out of print, O/S = Out of stock.

<u>RADIO</u>

AIR & METEO CODE MANUAL

10th Edition

Joerg Klingenfuss

Detailed descriptions of the World Meteorological

Organisation Global Telecommunication System

operating FAX and RTTY meteo stations, and its message

format with decoding examples. Also detailed description

of the Aeronautical Fixed Telecommunication Network

amongst others. 289 pages £14.00

BETTER RADIO/TV RECEPTION
A. Nallawalla, A. T. Cushen and B. D. Clark
An Australian book giving guidance and advice to listeners
seeking reliable reception of distant radio stations, and to
DX listening hobbyists. 134 pages. £9.95

BETTER SHORTWAVE RECEPTION (USA)
W. S. Orr W6SAI and S. D. Cowan W2LX
Receivers, antennas, propagation, DX listening techniques
for the short waves and v.h.f. 158 pages. £5.50

NEW LOW PRICE

PASSPORT TO WORLD BAND RADIO 1989

This book gives you the information to explore and enjoy the world of broadcast band listening. It includes features on different international radio stations, receiver reviews and advice as well as the hours and languages of broadcast stations by frequency. 398 pages. £10.95

SCANNERS (updated)
Peter Rouse GU1DKD
A guide for users of scanning receivers, covering hardware, antennas, accessories, frequency allocations and operating prodedures. 177 pages. £7.95

SCANNERS 2

Peter Rouse GU1DKD

The companion to Scanners, this provides even more information on the use of the v.h.f. and u.h.f. communications band and gives constructional details for accessories to improve the performance of scanning equipment. 216 pages. £9.95

SHORT WAVE RADIO LISTENERS' HANDBOOK

Arthur Miller In easy-to-read and non-technical language, the author guides the reader through the mysteries of amateur, broadcast and CB transmissions. 207 pages. O/P

RADIOTELETYPE CODE MANUAL 10th Edition

This book gives detailed descriptions of the characteristics of telegraph transmission on short waves, with all commercial modulation types including voice frequency telegraphy and comprehensive information on all RTTY systems and c.w. alphabets. 96 pages. £8.00

THE SATELLITE EXPERIMENTER'S HANDBOOK

(USA)
A guide to understanding and using amateur radio, weather and TV broadcast satellites. 207 pages. £9.25

1934 OFFICIAL SHORT WAVE RADIO MANUAL

1934 OFFICIAL SHORT WAVE HADIO MANUAL Edited by Hugo Gernsback A fascinating reprint from a bygone age with a directory of all 1934 s.w. receivers, servicing information, constructional projects, circuits and ideas on building vintage sets with modern parts. 260 pages. £9.75

HIGH POWER WIRELESS EQUIPMENT

Articles from Practical Electricity 1910-11
Edited by Henry Walter Young
A reprint of interesting practical articles from the early
days of radio. 99 pages. £6.85

BEGINNERS

AN INTRODUCTION TO RADIO DXING (BP91)

R. A. Penfold

How to find a particular station, country or type of broadcast and to receive it as clearly as possible.

112 pages. £1.95

BEGINNER'S GUIDE TO RADIO
9th Edition
Gordon J. King
Radio signals, transmitters, receivers, antennas,
components, valves and semiconductors, CB and amateur
radio are all dealt with here. 266 pages. £6.95

ELECTRONICS SIMPLIFIED - CRYSTAL SET CONSTRUCTION (BP92)
F. A. Wilson
Especially written for those who wish to take part in basic radio building. All the sets in the book are old designs updated with modern components. 72 pages. £1.75

QUESTIONS & ANSWERS RADIO

Basics of electrical theory, radio and semiconductors, receivers, amateur and CB radio, and test equipment. 110 pages. £3.95

THE SIMPLE ELECTRONICS CIRCUIT AND COMPONENTS Book One (BP62)
The aim of this book is to provide an in-expensive but comprehensive introduction to modern electronics. 209 pages. £3.50

<u>TELEVISION</u>

AN INTRODUCTION TO SATELLITE TELEVISION

Answers all kinds of questions about satellite television. For the beginner thinking about hiring or purchasing a satellite TV system there are details to help you along. For the engineer there are technical details including calculations, formulae and tables. 104 pages. £5.95

A TV-DXERS HANDBOOK (BP176)

R. Bunney
Information on transmission standards, propagation, receivers including multi-standard, colour, satellites, antennas, photography, station identification, interference etc. Revised and updated 1986. 87 pages. £5.95

GUIDE TO WORLD-WIDE TELEVISION TEST CARDS

Edition 3
Keith Hamer & Garry Smith
Completely revised and expanded, this is a handy
reference book for the DXTV enthusiast. Over 200
photographs of Test Cards, logos, etc., world wide.
60pages. £4.95

SATELLITE TELEVISION INSTALLATION GUIDE

A practical guide to satellite television. Detailed guidlines on installing and aligning dishes based on practical experience. 56pages. £11.95

THEORY

COMMUNICATION (BP89) Elements of Electronics Book 5

F. A. Wilson
Fundamentals of line, microwave, submarine, satellite, digital multiplex, radio and telegraphy systems are covered, without the more complicated theory or mathematics. 256 pages. £2.95

FILTER HANDBOOK A practical design guide by Stefan Niewiadomski A practical book, describing the design process as applied to filters of all types. Includes practical examples and BASIC programs. 195 pages. £25.00

FROM ATOMS TO AMPERES

F.A.Wilson
Explains in simple terms the absolute fundament behind electricity and electronics. 244pages. £3.50

LEVEL II RADIO & ELECTRONICS THEORY lan Ridpath ZL1BCG

A sequel to Amateur Radio & Electronics Study Course, covers advanced theory to a level for most technician courses. The handwritten format aims to make the student feel these are his own notes. 169 pages. £6.70

PRACTICAL ELECTRONICS CALCULATIONS AND FORMULAE (BP53)

FORMULAE (BP53)
F.A. Wilson
This has been written as a workshop manual for the electronics enthusiast. There is a strong practical bias and higher mathematics have been avoided where possible. 249 pages. £3.95

SOLID STATE DESIGN FOR THE RADIO AMATEUR Wes Hayward W7ZOI and Doug DeMaw W1FB Back in print by popular demand! A revised and corrected edition of this useful reference book covering all aspects of solid-state design. 256 pages £10.95

The ARRL ELECTRONICS DATA BOOK
Doug DeMaw W1FB
Back by popular demand, completely revised and
expanded, this is a handy reference book for the r.f.
designer, technician, amateur and experimenter.
260pages. £8.95

<u>LISTENING GUIDES</u>

AIR BAND RADIO HANDBOOK

David J. Smith
Listen to conversations between aircraft and ground
control. The author, an air traffic controller, explains
more about this listening hobby. 174 pages. O/P

AIR TRAFFIC CONTROL

David Adair
A guide to air traffic control with maps, drawings and photographs explaining how aircraft are guided through crowded airspace. 176 pages. O/P

DIALSEARCH 5th Edition 1988/89

George Wilcox
The listener's check list and guide to European broadcasting. Covers m.w., l.w., v.h.f. and s.w., including two special maps. 46 pages. £3.25

FLIGHT ROUTINGS 1989

FLIGHT ROUTINGS 1989
T.T.Williams
Identifies the flights of airlines, schedule, charter, cargo and mail, to and from the UK and Eire and overflights between Europe and America. 104pages. £4.00

GUIDE TO BROADCASTING STATIONS

20th Edition 1989/90
Philip Darrington
Frequency and station data, receivers, antennas, Latin
American DXing, reporting, computers in radio, etc.
240 pages. £9.95

GUIDE TO FACSIMILE STATIONS 9th Edition

Joerg Klingenfuss
This manual is the basic reference book for everyone interested in FAX. Frequency, callsign, name of the station, ITU country/geographical symbol, technical parameters of the emission are all listed. All frequencies have been measured to the nearest 100Hz. 318 pages £12.00

GUIDE TO FORMER UTILITY TRANSMISSIONS 3rd Edition

Joerg Klingenfuss

Built on continuous monitoring of the radio spectrum from the sixties until the recent past. A useful summary offormer activities of utility stations providing information in the classification and identification of radio signals. 126 pages. £8.00

GUIDE TO UTILITY STATIONS

GUIDE TO UTILITY STATIONS
7th Edition
Joerg Klingenfuss
This book covers the complete short wave range from 3 to 30MHz plus the adjacent frequency bands from 0 to 150kHz and from 1.6 to 3MHz. It includes details on all types of utility stations including FAX and RTTY. There are 15802 entries in the frequency list and 3123 in the alphabetical callsign list plus press services and meteorological stations. 494 pages. £19.00

HE OCEANIC AIRBAND COMMUNICATIONS 3rd Edition

Bill Laver
Aircraft channels by frequency and band, main ground radio stations, European R/T networks, North Atlantic control frequencies. 29 pages. £3.50

INTERNATIONAL RADIO STATIONS GUIDE (BP255) INI ERNATIONAL RADIO STATIONS GUIDE (BP255) Revised and updated in 1988, this book shows the site, country, frequency/wavelength and power of stations in Europe, the Near East and N. Africa, North and Latin America and the Caribbean, plus short wave stations worldwide. 128 pages. £4.95

MARINE UK RADIO FREQUENCY GUIDE

Bill Laver
A complete guide to the UK s.w. and v.h.f. marine radio networks. Useful information, frequency listings and the World Marine Coastal Phone Stations. 622ages. £4.95

NEWNES SHORT WAVE LISTENING HAND BOOK

Joe Pritchard G1UQW
A technical guide for all short wave listeners. Covers construction and use of sets for the s.w.l. who wants to explore the bands up to 30MHz. 288pages. £12.95

THE COMPLETE VHF/UHF FREQUENCY GUIDE Updated 1988
This book gives details of frequencies from 26-2250MHz with no gaps and who uses what. Recently updated, there are chapters on equipment requirements as well as antennas, etc. 88 pages. £5.95

THE INTERNATIONAL VHF FM GUIDE

7th Edition
Julian Baldwin G3UHK and Kris Partridge G8AUU The latest edition of this useful book gives concise details of repeaters and beacons worldwide plus coverage maps and further information on UK repeaters. 70 pages. £2.85

THE POCKET GUIDE TO RTTY AND FAX STATIONS

A handy reference book listing RTTY and FAX stations, together with modes and other essential information. The listing is in ascending frequency order, from 1.6 to 27.1MHz. 46 pages £2.95

SHORT WAVE LISTENERS CONFIDENTIAL FREQUENCY LIST

Bill Laver
Covering the services and transmission modes that can be heard on the bands between 1.635 and 29.7MHz. £7.95

VHF/UHF AIRBAND FREQUENCY GUIDE (Updated) A complete guide to the airband frequencies including how to receive the signals, the frequencies and services, VOLMET and much more about the interesting subject of airband radio. 74 pages. £5.95

WORLD RADIO TV HANDBOOK 1989

Country-by-country listings of long, medium and short wave broadcast and TV stations. Receiver test reports. English language broadcasts. The s.w.l.'s "bible". 576 pages. E17.95

INTERFERENCE

INTERFERENCE HANDBOOK (USA)
William R. Nelson WA6FQG
Howto locate and cure r.f.i. for radio amateurs, CBers and
TV and stereo owners. 253 pages. £6.75

RADIO FREQUENCY INTERFERENCE (USA)

What causes r.f.i? Are all r.f.i. problems difficult, expensive and time-consuming to cure? These questions and many more are answered in this book. 84 pages. £4.30

TELEVISION INTERFERENCE MANUAL (RSGB)

B. Priestly
TV channels and systems, spurious-radiation TVI, strongsignal TVI, audio breakthrough, transmitter design.
78 pages. £2.94

AMATEUR RADIO

AMATEUR RADIO CALL BOOK (RSGB)
Winter 88/89 Edition
Now incorporates a 48-page section of useful information
for amateur radio enthusiasts. 310 pages. £7.00

AMATEUR RADIO LOGBOOK

Standard logbook for the transmitting amateur in horizontal A4format. 25 lines per page. 96 pages. £2.30

AMATEUR RADIO OPERATING MANUAL (RSGB)

A mine of information on just about every aspect of amateur operating. International callsign series holders, prefix lists, DXCC of 204 pages. £6.16 countries list, etc.

AMATEUR RADIO SATELLITES the first 25 years Arthur C. Gee G2UK
This souvenir publication mainly a pictorial account of the pattern of developments which have occurred over the last 25 years. 34 pages. £2.25

AN INTRODUCTION TO AMATEUR RADIO (BP257)

This book gives the newcomer a comprehensive and easy to understand guide through amateur radio. Topics include operating procedures, jargon, propagation and setting up a station. 150 pages. £3.50

CARE AND FEEDING OF POWER GRID TUBES (USA) This handbook analyses the operation of EIMAC power grid valves and provides design and application information to assist the user of these valves. 156 pages. O/P

HINTS AND KINKS FOR THE RADIO AMATEUR Edited by Charles L. Hutchinson and David Newkirk A collection of practical ideas gleaned from the pages of *QST* magazine. 152pages. £4.95

HOW TO PASS THE RADIO AMATEURS' EXAMINATION (RSGB)
Clive Smith G4FZH and George Benbow G3HB
The background to multiple choice exams and how to study for them with sample RAE papers for practice plus maths revision. 88 pages. £5.65

PASSPORT TO AMATEUR RADIO
Peprinted from PW 1981-1982
The famous series by GWJJGA, used by thousands of successful RAE candidates in their studies. Plus other useful articles for RAE students. 96 pages. £1.50

PRACTICAL IDEAS FOR RADIO AMATEURS Ian Poole G3YWX
Offers a wealth of hints, tips and general practical advice for all transmitting amateurs and short wave listeners. 128 pages £5.95

QUESTIONS & ANSWERS AMATEUR RADIO F. C. Judd G2BCX
What is amateur radio? The Radio Amateurs' Exam and Licence. Technology, equipment, antennas, operating procedures and codes. 122 pages. £3.95

RADIO AMATEUR'S GUIDE TO RADIO WAVE PROPAGATION

(NF) Bands)
The how and why of the mechanism and variations of propagation in the h.f. bands. 144 pages. £8.95

THE 1989 ARRL HANDBOOK FOR THE RADIO AMATEUR

AMATEUR
This is the 66th edition of this very useful hardback reference book. Updated throughout it has several new sections covering oscilloscopes, spectrum analysers, digital frequency synthesis, phase-noise measurement and new constructional projects.

1200 pages O/S

•THE ARRL OPERATING MANUAL
Another very useful book from the ARRL. Although writen
for the American radio amateur, this book will also be of
use and interest to the UK amateur.
684 pages £12.95

THE COMPLETE DX'ER

Bob Locher W9KNI
Now back in print, this book covers equipment and operating techniques for the DX chaser, from beginner to advanced. 187 pages £7.95

THE RAE MANUAL (RSGB)

GL.Benbow G3HB
The latest edition of the standard aid to studying for the Radio Amateurs' Examination. Updated to cover the latest revisions to the syllabus.

132 pages £5.65

THE RADIO AMATEUR'S DX GUIDE (USA)

The guide contains information not easily obtained elsewhere and is intended as an aid and quick reference for all radio amateurs interested in DX.

38 pages. £2.95

THE RADIO AMATEUR'S QUESTIONS & ANSWER REFERENCE MANUAL

REFERENCE MANUAL 3rd Edition

R. E. G. Petri G8CCJ
This book has been compiled especially for students of the City and Guilds of London Institute RAE. It is structured with carefully selected multiple choice questions, to progress with any recognised course of instruction, although is is not intended as a text book. 258 pages. O/P

VHF HANDBOOK FOR RADIO AMATEURS (USA) H. S. Brier W9EGQ & W. I. Orr W6SAI VHF/UHF propagation, including moonbounce and satellites, equipment and antennas. 335 pages. £7.95.

VHF/UHF MANUAL (RSGB)

THEORY MANUAL (RSGB)

Theory and practice of amateur radio reception and trransmission, between 30MHz and 24GHz.

520 pages. £8.94

MAPS

IARU LOCATOR MAP OF EUROPE DARC

This multi-coloured, plastics laminated, map of Europe shows the AIRU ("Maidenhead") Locator System. Indispensible for the v.h.f. and u.h.f. DXer. 692 x 872mm.

RADIO AMATEUR'S MAP OF NORTH AMERICA

Shows radio amateur prefix boundaries, continental boundaries and zone boundaries. 760 x 636mm. £2.50

RADIO AMATEUR'S PREFIX MAP OF THE WORLD

(USA)
Showing prefixes and countries, plus listings by order of country and of prefix. 1014 x 711mm. £2.95

RADIO AMATEUR'S WORLD ATLAS (USA)

Seventeen pages of maps, including the world-polar projection. Also includes the table of allocation of international callsign series. £3.50

DATA REFERENCE

DIGITAL IC EQUIVALENTS AND PIN CONNECTIONS (BP140) A. Michaels

Equivalents and pin connections of a popular selection of European, American and Japanese digital i.c.s. 256 pages. £5.95.

INTERNATIONAL DIODE EQUIVALENTS GUIDE

(BF 105)
A. Michaels
Possible substitutes for a large selection of many different types of semiconductor diodes. 144 pages. £2.25.

INTERNATIONAL TRANSISTOR EQUIVALENTS GUIDE (BP85) A. Michaels Possible substitutes for a popular selection of European, American and Japanese transistors. 320 pages. £3.50

LINEAR IC EQUIVALENTS AND PIN CONNECTIONS (BP141) A. Michaels

Equivalents and pin connections of a popular selection of European, American and Japanese linear i.c.s. 320 pages. **O/P**

NEWNES AUDIO & HI-FI ENGINEER'S POCKET

Vivian Capel

This is a concise collection of practical and relevant data for anyone working on sound systems. The topics covered include microphones, gramaphones, CDs to name a few. 190 pages. Hardback £9.95

NEWNES COMPUTER ENGINEER'S POCKET BOOK This is an invaluable compendium of facts, figures, circuits and data and is indispensable to the designer, student, service engineer and all those interested in computer and microprocessor systems. 203 pages. Hardback €8.95

NEWNES ELECTRONICS POCKET BOOK

5th Edition
Presenting all aspects of electronics in a readable and largely non-mathematical form for both the enthusiast and the professional engineer.
315 pages. Hardback £8.95

NEWNES RADIO AMATEUR AND LISTENER'S POCKET BOOK Steve Money G3FZX
This book is a collection of useful and intriguing data for the traditional and modern radio amateur as well as the short wave listener. Topics such as AMTOR, packet radio, SSTV, computer communications, airband and maritime communications are all covered.

160 pages. Hardback £8.95

NEWNES RADIO AND ELECTRONICS ENGINEER'S POCKET BOOK 17th Edition

Keith Brindley

Useful data covering math, abbreviations, codes, symbols, frequency bands/allocations, UK broadcasting stations, semi-conductors, components, etc. 201 pages. Hardback £6.95

NEWNES TELEVISION AND VIDEO ENGINEER'S POCKET BOOK Eugene Trundle

This is a valuable reference source for practitioners in "entertainment" electronic equipment. It covers TV reception from v.h.f. to s.h.f. display tubes, colour camera technology, video recorder and video disc equipment, video text and hi-fi sound. 323 pages. Hardback £9.95

POWER SELECTOR GUIDE (BP235)

This guide has the information on all kinds of power devices in useful categories (other than the usual alpha numeric sort) such as voltage and power properties making selection of replacements easier.

160 pages. £4.95

RSGB RADIO DATA REFERENCE BOOK
G. R. Jessop G6JP
The 5th Edition of an essential book for the radio amateur's
or experimenter's workbench.
244 pages. Hardback £8.56

SEMICONDUCTOR DATA BOOK

Characteristics of some 10000 transistors, f.e.t.s, u.j.t.s, diodes, rectifiers, triacs and s.c.r.s. 175 pages. £9.95

TRANSISTOR SELECTOR GUIDE (BP234)

J.C.J. Van de Ven
This guide has the information on all kinds of transistors in useful categories (other than the usual alpha numeric sort) such as voltage and power properties making seletion of replacements easier. 192 pages. £4.95

FAULT FINDING

ARE THE VOLTAGES CORRECT?
Reprinted from PW 1982-1983
How to use a multimeter to fault-find on electronic and radio equipment, from simple resistive dividers through circuits using diodes, transistors, i.c.s and valves.
44 pages. £1.50

GETTING THE MOST FROM YOUR MULTIMETER

(BPZ39)
R. A. Penfold
This book is primarily aimed at beginners. It covers both analogue and digital multimeters and their respective limitations. All kinds of testing is explained too. No previous knowledge is required or assumed.

102 pages. £2.95

OSCILLOSCOPES, HOW TO USE THEM, HOW THEY WORK Ian Hickman This book describes oscilloscopes ranging from basic to

advanced models and the accessories to go with them. 133 pages. £7.95

PRACTICAL HANDBOOK OF VALVE RADIO

PRACTICAL HANDBOOK OF VALVE HADIO REPAIR Chas E. Miller
The definite work on repairing and restoring valved broadcast receivers dating from the 1930s to the 60s. Appendices giving intermediate frequencies, valve characteristic data and base connections. 230 pages. Hardback £20.00

SERVICING RADIO, HI-FI AND TV EQUIPMENT Gordon J. King
A very practical book looking at semiconductor characteristics, d.c. and signal tests, fault-finding techniques for audio, video, r.f. and oscillator stages and their application to transistor radios and hi-fi.

205 pages. £10.95

TRANSISTOR RADIO FAULT FINDING CHART (BP70)

Used properly, should enable most common faults to be traced reasonably quickly. Selecting the appropriate fault description at the head of the chart, the reader is led through a sequence of suggested checks until the fault is cleared. 635 x 455mm (approx) €0.95

CONSTRUCTION

HOW TO DESIGN AND MAKE YOUR OWN P.C.B.s (BP121) R. A. Penfold

Designing or copying printed circuit board designs from magazines, including photographic methods. 80 pages. £2.50

INTRODUCING QRP

Collected articles from PW 1983-1985
An introduction to low-power transmission, including constructional details of designs by Rev. George Dobbs GSRJV for transmitters and transceivers from Top Band to 14MHz, and test equipment by Tony Smith G4FAI. 64 pages. £1.50

MORE ADVANCED POWER SUPPLY PROJECTS

(BP192)
R. A. Penfold
The practical and theoretical aspects of the circuits are covered in some detail. Topics include switched mode power supplies, precision regulators, dual tracking regulators and computer controlled power supplies, etc. 92 pages. £2.95

POWER SUPPLY PROJECTS (BP76)
R. A. Penfold
This book gives a number of power supply designs including simple unstabilised types, fixed voltage regulated types and variable voltage stabilised designs. 91 pages. £2.50

PRACTICAL POWER SUPPLIES
Collected articles from PW 1978-1985
Characteristics of batteries, transformers, rectifiers, fuses and heatsinks, plus designs for a variety of mainsdriven power supplies, including the PW "Marchwood" giving a fully stabilised and protected 12V 30A d.c.
48 pages. £1.25

QRP NOTEBOOK
Doug DeMaw W1FB
This book deals with the building and operating of a successful QRP station. Lots of advice is given by the author who has spent years as an ardent QRPer. All the text is easy-to-read and the drawings large and clear.

TEST EQUIPMENT CONSTRUCTION R.A.Penfold

Describes, in detail, how to construct some simple and inexpensive, but extremely useful, pieces of test equipment. 104pages. £2.95

50 (FET) FIELD EFFECT TRANSISTOR PROJECTS

F.G.Rayer
50 circuits for the s.w.l., radio amateur, experimenter or audio enthusiast using f.e.t.s. 104pages. £2.95

AUDIO FREOUENCIES

AUDIO (BP111)
Elements of Electronics Book 6
F. A. Wilson
This book studies sound and hearing, and the operation of microphones, loudspeakers, amplifiers, oscillators and both disc and magnetic recording. 320 pages. £3.50

ANTENNAS (AERIALS)

AERIAL PROJECTS (BP105)
Practical designs including active, loop and ferrite antennas plus accessory units. 96 pages. £2.50

ALL ABOUT CUBICAL QUAD ANTENNAS (USA)
W. I. Orr W6\$AI & S. D. Cowan WZLX
Theory, design, construction, adjustment and operation
of quads. Quads vs. Yagis. Gain figures.
109 pages. £5.50

ALL ABOUT VERTICAL ANTENNAS (USA)
W. I. Orr W6SAI & S. D. Cowan W2LX
Theory, design, construction, operation, the secrets of making vertical work. 191 pages. £7.50

AN INTRODUCTION TO ANTENNA THEORY (BP198)

AN INTRODUCTION TO ANTENNA THEORY (BP198) H. C. Wright
This book deals with the basic concepts relevant to receiving and transmitting antennas. Lots of diagrams reduce the amount of mathematics involved.
86 pages. £2.95

BEAM ANTENNA HANDBOOK (USA

W. I. Orr W6SAI & S. D. Cowan W2LX
Design, construction, adjustment and installation of h.f. beam antennas. 198 pages. 0/S

HF ANTENNAS FOR ALL LOCATIONS (RSGB)
L. A. Moxon G6XN

L. A. Moxon G6XN
Taking a new look at how h.f. antennas work, and putting theory into practice. 260 pages. £5.19

*NOVICE ANTENNA NOTEBOOK
Doug DeMaw W1FB
Another book from the pen of W1FB, this time offering
'new ideas for beginning hams". All the drawings are
large and clear and each chapter ends with a glossary
of terms. 130 pages £5.95

OUT OF THIN AIR

OUT OF THIN AIR
Collected Antenna Articles from PW 1977-1980
Including such favourites as the ZL Special and '2BCX 16element beams for 2m, and the famous "Slim Jim",
designed by Fred Judd G2BCX. Also features systems for
Top Band, medium wave/long wave loop designs and a
v.h.f. direction finding loop. Plus items on propagation,
accessories and antenna design. 80 pages. £1.80

SIMPLE, LOW-COST WIRE ANTENNAS FOR RADIO

AMATEURS (USA)
W. I. Orr W6SAI & S. D. Cowan W2LX
Efficient antennas for Top Band to 2m, including
"invisible" antennas for difficult station locations.

191 pages. £6.75

THE ARRL ANTENNA BOOK (USA) 15th Edition
A station is only as effective as its antenna system. This
book covers propagation, practical constructional details
of almost every type of antenna, test equipment and
formulas and programs for beam heading calculations.

THE ARRL ANTENNA COMPENDIUM (USA)

THE ARRL ANTENNA COMPENDIUM (USA) Volume One
Fascinating and hitherto unpublished material. Among the topics discussed are quads and loops, log periodic arrays, beam and multi-band antennas, verticals and reduced size antennas. 175 pages. £9.25

WIRES & WAVES
Collected Antenna Articles from PW 1980-1984
Antenna and propagation theory, including NBS Yagi
design data. Practical designs for antennas from medium waves to microwaves, plus accessories such as a.t.u.s s.w.r. and power meters and a noise bridge. Dealing with TVI. 160 pages. £3.00

W1FB'S ANTENNA NOTEBOOK
Doug DeMaw W1FB
This book provides lots of designs, in simple and easy to read terms, for simple wire and tubing antennas. All drawings are large and clear making construction much easier. 124 pages. £5.95

25 SIMPLE AMATEUR BAND AERIALS (BP125)

E. M. Noll How to build 25 simple and inexpensive aerials, from a simple dipole through beam and triangle designs to a mini-rhombic. Dimensions for specific spot frequencies including the WARC bands. 80 pages. £1.95 25 SIMPLE INDOOR AND WINDOW AERIALS (BP136) E. M. Noll

Designs for people who live in flats or have no gardens, etc., giving surprisingly good results considering their limited dimensions.

64 pages. £1.75

25 SIMPLE SHORT WAVE BROADCAST BAND AERIALS (BP132) E. M. Noll

Designs for 25 different aerials, from a simple dipole through helical designs to a multi-band umbrella. 80 pages. £1.95

25 SIMPLE TROPICAL AND MW BAND AERIALS E. M. Noll

Simple and inexpensive aerials for the broadcast bands from medium wave to 49m. 64 pages. £1.75

THE RADIO AMATEUR ANTENNA HANDBOOK William I. Orr W6SAI & Stuart. D. Cowan W2LX Yagi, quad, quagi, I-p, vertical, horizontal and "sloper antennas are all covered. Also towers, grounds an Also towers, grounds and rotators. 190 pages. £6.75

COMPUTING

AN INTRODUCTION TO COMPUTER
COMMUNICATIONS (BP177)
R. A. Penfold
Details of various types of modern and their applications,
plus how to interconnect computers, moderns and BTTV
Halphone perform. Also postparting agents and BTTV telephone system. Also networking systems and RTTY. 96 pages. £2.95

AN INTRODUCTION TO COMPUTER PERIPHERALS J. W. Penfold

Covers a wide range of computer peripherals such as

monitors, printers, disk drives, cassette recorders, modems, etc., explaining what they are, how to use them and the various types of standards.

80 pages. £2.50

MICROPROCESSING SYSTEMS AND CIRCUITS

Elements of Electronics Book 4 F. A. Wilson

A comprehensive guide to the elements of microprocessing systems, which are becoming ever more involved in radio systems and equipment. 256 pages. £2.95

MORSE

INTRODUCING MORSE
Collected Articles from PW 1982-1985
Ways of learning the Morse Code, followed by constructional details of a variety of keys including lambic, Triambic, and an Electronic Bug with a 528-bit memory. 48 pages. £1.25

THE MORSE CODE FOR RADIO AMATEURS (RSGB) Margaret Mills G3ACC
A guide to learning to send and receive Morse code signals up to the 12 w.p.m. required for the radio mateur aspiring to a Class A licence having passed the RAE.

19 pages. £2.88

THE SECRET OF LEARNING MORSE CODE Mark Francis

Designed to make you proficient in Morse code in the shortest possible time, this book points out many of the pitfalls that beset the student. 87 pages. £4.95

Fill in the Order form below and post it to: PW Publishing Ltd., FREEPOST, Subscriptions Dept., Enefco House, The Quay, Poole, Dorset BH15 1PP (no stamp required). Credit Card Orders taken on (0202) 665524.

Overseas subscriptions outside Europe are now despatched by Accelerated Surface Post for faster delivery.

| ir you aireday have a subscription you can still take | e davantage of our offer, but you must quote your subscription number. | | | | |
|---|--|--|--|--|--|
| Please indicate the type of subscription required | To: PW Publishing Ltd., FREEPOST, Subscriptions Dept., Enefco House, The Quay, Poole, Dorset BH15 1PP | | | | |
| SHORT WAVE MAGAZINE 1 YEAR | | | | | |
| □ £19.00 (UK) □ £21.00 (Europe) | Name | | | | |
| ☐ £22.00 (Rest of World) | Address | | | | |
| PRACTICAL WIRELESS 1YEAR \$15.50 (UK) \$18.00 (Europe) \$19.00 (Rest of World) | | | | | |
| PRACTICAL WIRELESS 3 YEAR | ☐ I enclose cheque/PO (Payable to PW Publishing Ltd) \$ | | | | |
| □ £40.00 (UK) | □ Charge to my Access/Visa Card the amount of £ | | | | |
| SPECIAL JOINT SUBSCRIPTION 1 YEAR ONLY \$30.00 (UK) | Card No. | | | | |
| ☐ £33.00 (Europe) | Valid from to | | | | |

Signature.....

☐ £35.00 (Rest of World) Prices current at October 1989

To commence with issue dated.....

OCOM

Count on us!

IC-R7000, 25-2000 MHz Commercial quality scanning receiver



With 99 programmable memories the IC-R7000 covers aircraft, Marine, FM Broadcast, Amateur Radio, television and weather satellite bands. For simplified operation and quick tuning the IC-R7000 features direct keyboard entry. Precise frequencies can be selected by pushing the digit keys in sequence of the frequency or by turning the main tuning knob. FM wide/FM narrow/AM upper and lower SSB modes with six tuning speeds: 0.1, 1.0, 5, 10, 12.5, 25KHz.

The IC-R7000 has 99 memories available to store your favourite frequencies including the operating mode. Memory channels can be called up by pressing the memory switch then rotating the

memory channel knob, or by direct keyboard entry. A sophisiticated scanning system provides instant access to the most used frequencies. By depressing the Auto-M switch, the IC-R7000 automatically memorises frequencies that are in use whilst it is in the scan mode, this allows you to recall frequencies that were in use. The scanning speed is adjustable and the scanning system includes the memory selected frequency ranges or priority channels. All functions including the memory channel readout are clearly shown on a dual-colour fluorescent display. Other features include dial-lock, noise blanker, attentuator, display dimmer and S-meter and optional RC-12 infra-red remote controller, voice synthesizer and HP 1 headphones.

Icom (UK) Ltd.

Dept SW, Sea Street, Herne Bay, Kent CT6 8LD. Tel: 0227 363859. 24 Hour.

Helpline: Telephone us free-of-charge on <u>0800 521145</u>. Mon-Fri 09.00-13.00 and 14.00-17.30. This service is strictly for obtaining information about or ordering Icom equipment. We regret this cannot be used by dealers or for repair enquiries and parts orders, thank you.

Datapost: Despatch on same day whenever possible.

Access & Barclaycard: Telephone orders taken by our mail order dept., instant credit & interest-free H.P.

"They said I couldn't work DX with just 100 watts. Especially with a radio that has less than 1000 switches on the front panel.

But the truth is, I'm working lots of DX, more than some of these blockbuster types, thanks to my Yaesu FT-747GX.

You see, my no-nonsense FT-747GX was designed with me in mind, so I can hop around the band fast to nail those DX stations. While the other hams are warming up their amplifiers, I'm working the new country!

My FT-747GX has a super receiver, with a directly-driven mixer for great overload protection. And, Yaesu included the CW filter in the purchase price

(I used the money I saved on postage for the QSL cards!).

And my FT-747GX is loaded with other features. The receiver works from 100kHz straight through 30MHz, and it's a fantastic shortwave broadcast receiver. I can use all twenty memories for that alone! Plus it's got dual VFOs. A noise blanker. Split frequency operation for the pile-ups. And scanning up the band helps me check out openings as they happen.

I just put in the optional crystal oven, and next month I'm going to pick up the FM board.

And with the money I saved when I bought my FT-747GX, I got a second ten-metre antenna for satellite work on the high end of the band. I use my personal

computer to tell me what satellites are going by, and the computer even sets the frequencies on the radio for me.

Now my friends are getting FT-747GX rigs, too. I knew they'd figure out my secret weapon sooner or later. But now I'm setting the pace!

Thanks, Yaesu. You've made a rig that makes sense, at a price I can afford."

South Midlands Communications Ltd S.M. House, School Close,

Chandlers Ford Industrial Estate,
Eastleigh, Hants SO5 3BY
Tel: (0703) 255111

UK Sole Distributor

YAESU

"They laughed when they saw my radio. Then they saw my logbook."

