

# FOR THE RADIO AMATEUR & AMATEUR RADIO



# SHORT WAVE MAGAZINE

#### (GB3SWM)

ISSN: 0037-4261

VOL. 42	FEBRUARY, 1985	No. 496

# CONTENTS

	1 uge
Editorial — 10, 18 and 24 MHz.	549
VHF Bands, by N. A. S. Fitch, G3FPK	550
A Horizontal Loop Antenna, by A. D. Taylor, G8PG	555
A Stable, Surefire VFO for the LF Bands, by Colin Turner, G3VTT	556
<b>Oblast Corner</b> , by Nigel Cawthorne, G3TXF	558
"Why Not Call It QHO?" by Jack Hum, G5UM	560
The "Mini-Monitor" Revisited, by Rev. G. C. Dobbs, G3RJV	561
<b>RTTY Contests — One Man's Pleasure</b> , by Ken Michaelson, G3RDG	562
A Simple Diode Tester, by P. C. Cole, G3JFS.	563
An Aerial Tuning Unit for the Yaesu FT-707 Transceiver, by Ian Keyser, G3ROO	564
Concrete Base Design for Self-Supporting Masts, Part 2, by D. J. Reynolds,	
G3ZPF	568
Communication and DX News, by E. P. Essery, G3KFE	571
"Practically Yours", with Glen Ross, G8MWR	573
Contemporary Briefs	575
Clubs Roundup, by "Club Secretary"	576

# Editor: PAUL ESSERY, G3KFE/G3SWM Advertising: Charles Forsyth

Published at 34 High Street, Welwyn, Herts. AL6 9EQ, on the last Friday of the month, dated the month following. Telephone: 04-3871 5206 & 5207

**Annual Subscription:** 

Home: £12.00, 12 issues, post paid Overseas: £12.00 (\$17.00 U.S.), post paid surface mail

*Editorial Address:* Short Wave Magazine, 34 High Street, Welwyn, Herts. AL6 9EQ, England.

Prices shown in advertising in this issue do not necessarily constitute a contract and may be subject to change.

#### AUTHOR'S MSS

Articles submitted for Editorial consideration must be typed double-spaced with wide margins on one side only of A4 sheets. Photographs should be lightly identified in pencil on the back with details on a separate sheet. All drawings and diagrams should also be shown separately, and tables of values prepared in accordance with our normal setting convention — see any issue. Payment is made at a competitive rate for all material used, and it is a condition of acceptance that full copyright passes to the Short Wave Magazine, Ltd., on publication.

© Short Wave Magazine Ltd.

E. & O. E. VAT Reg. No. 239 4864 25

541

Dago

# **ADVERTISERS' INDEX**

F	age
Amateur Radio Exchange Ltd inside fi	ront
cover, 582, 583, 584,	
Amcomm Services 581,	583
B. Bamber Electronics	546
J. Birkett	584
Black Star Ltd	583
Bredhurst Electronics Ltd	548
British National Radio and	
Electronics School	584
Colomor Electronics Ltd	586
Datong Electronics Ltd	547
Dewsbury Electronics	581
E.M.A.	585
G2DYM Aerials	586
G3HSC (Rhythm Morse Courses)	586
Hately Antenna Technology	585
D. P. Hobbs Ltd.	585
KW Ten-Tec Ltd.	583
Microwave Modules Ltd	543
MuTek Ltd.	582
Northern Amateur Radio Societies	
Association	580
P.M. Electronic Services	582
Quartslab Marketing Ltd.	584
Radio Shack Ltd.	546
R.A.S. (Nottingham)	586
F. G. Rylands	584
S.E.M	580
Small Advertisements 585, 586,	587
South Midlands Communications	
Ltd 544,	545
Spacemark Ltd.	586
Stephen-James Ltd	542
S.W.M. Publications back cover, inside l	back
<i>cover</i> , 587,	588
TAR Aerials & Communications	548
Uppington Tele/Radio (Bristol)	
Ltd	584
Used Equipment Centre	582
Geoff Watts	585
Wood & Douglas	547

COVER DESIGN: Allan & Co. Ltd., Welwyn

February, 1985



# MICROWAVE MODULES LICO

# **2 METRE MULTIMODE** TRANSVERTER MMT144/28-R

NEW ELEASE

# **FEATURES**

- 25 Watts Tx Output
- GaAsFET RF stage
- Transmit ALC Circuit
- 13.8V DC operated
- Repeater Shift (normal, simplex, reverse)
- High Level Double Balanced Rx Mixer
- LED Bargraph Power Meter
- RF VOX Adjustable Delay and PTT Override

144 MHz MULTIMODE TRANSVERTER

# SPECIFICATION

GENERAL INPUT FREQUENCY RANGE : 28-30 MHz OUTPUT FREQUENCY 144 – 146 MHz RANGE SSB, FM, CW, FSK, AM MODES OF OPERATION REPEATER SHIFT Simplex, Normal (- 600 kHz) Reverse (+600 kHz) INPUT/OUTPUT IMPEDANCE: 50 ohm SO239 (PTFE)

**RFCONNECTORS** ÷ **POWER CONNECTOR** DC POWER REQUIREMENTS: 13.8V DC at 6 Amps peak

TRANSMIT SECTION OUTPUT POWER INPUT LEVEL RANGE ALC RANGE LEVEL OF SPURIOUS : 25 Watts 1/4 mW to 300mW 1

5 pin DIN socket

- 20dB

: - 65dB or better

22dB +/- 1dB

2dB or better

### **RECEIVE SECTION CONVERSION GAIN**

OUTPUT

NOISE FIGURE **3rd ORDER INTERCEPT** 



VISA

.

HOURS: MONDAY-FRIDAY 9-12.30, 1-5.00 E. & O.E.

# DESCRIPTION

The MMT144/28-R is a high performance solid-state 2 metre multimode transverter, designed to allow users of existing HF band transceivers to establish a first-class transceive capability on the 144 MHz band

The transverter incorporates many new and exciting features previously not found on equipment of this nature, which combine to make this product simply superb.

The MMT144/28-R can be used with virtually any 28-30 MHz transceiver having a low level output power in the range 14 mW to 300mW. (An external attenuator can be used to allow a higher power level to be used if necessary.)

A noise-matched NEC GaAsFET preamplifier together with excellent filtering and a double balanced mixer produces a rugged receive converter, which has excellent strong signal handling characteristics and excellent immunity to overload and crossmodulation.

The transmit section produces a highly linear 25 watts output and incorporates an ALC circuit to ensure that a particularly clean signal is produced. This is an important feature which will virtually eliminate compressed signals and the resultant problems caused to local stations. A visual indication of relative output power is displayed by the front panel mounted LED bargraph display.

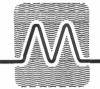
The unit incorporates the usual repeater features: - simplex, normal repeater (-600 kHz), and reverse repeater (+600 kHz) and is ideally suited for all modes of communication on the 2 metre hand.

The MMT144/28-R is housed in an aluminium extruded enclosure, which has both excellent electrical screening and thermal stability characteristics. Connectors are located on the rear panel together with the input level control and the DC supply fuse. Protection against reverse polarity is included. Antenna changeover at 144 MHz is achieved internally by a low-loss PIN diode switch.

This new design utilises 15 transistors, 4 regulator IC's, 3 other IC's and various diodes and PIN diodes.

All plugs are supplied.

# PRICE: £215 inc. VAT (p + p £3.50).



MICROWAVE MODULES LTD. Brookfield Drive, Aintree, Liverpool L9 7AN, England. Telephone: 051-523 4011. Telex: 628608 MICRO G.

#### THE SHORT WAVE MAGAZINE

February, 1985



FREE FINANCE <sup>•</sup>2 YEAR GUARANTEE BRANCHES AT: SOUTHAMPTON, LEEDS, CHESTERFIELD,

# YAESU' FOR H.F. EQUIPMENT - 'SMC' AT YOUR SERVICE



#### **GENERAL COVERAGE**

Continuous coverage from 150 KHz to 30 MHz. Two speed spin tuned VFO plus keyboard plus computer interface control.

#### ALL MODE

The FBG8800 demodulates SSB (USB and LSB). CW, AM (Wide and Narrow) and FM narrow as standard. This, complemented by an all mode squelch, produces the most practical receiver available. The FM narrow is useful for 10M, CB and for VHF with the optional VHF convertor.

#### MEMORY

The FRG8800 comes fully equipped with twelve memories programmed and scanned at the touch of a single button. Any of the memory channels will accept a frequency within the whole range of the receiver including the VHF range with the optional VHF unit). The mode is also stored in the memory eliminating the need for inconvenient manual mode change, when hopping from one memory to the next.

#### SELECTIVITY AND SENSITIVITY

Four filters are fitted as standard (SSB/CW, AM, AM-NAR and FM NAR) with bandwidths chosen for optimum performance, these combined with switchable AGC and variable tone control provides maximum enjoyment despite today's crowded bands.

High input sensitivities are obtained by the latest in RF stages, making the most of inefficient aerials and difficult locations, and a continuously variable RF antenuator control overcomes problems encountered with very powerful stations.

#### LCD DISPLAY

The back-lit green LCD display incorporates easy to read "any angle" 10mm digits. A twelve function display indicates the transceiver's status at a glance. It includes memory channel number, mode, and frequency to a resolution of 100Hz. Also included is a two dimensional LCD, graphical SIMPO and 'S' meter, which is conventionally calibrated at 1-5 and 0-9, + 20dB, + 40dB, + 60dB respectively.

# FRG8800 £525 inc.

# **KEYBOARD**

A 12 button keyboard is fitted as standard allowing quick accurate changes of frequency and band, (MHz and KHz programmed individually). The keyboard also has nine control buttons to allow rapid changes from memory to VFO, memory to memory and VFO to memory. Memory channels can also be recalled at the turn of a knob, ideal for storing calling/working channels or broadcast reception.

The keyboard is complemented by a optocoupled, two speed, VFO drive, fast for rapid tuning of a band or slow for accurately tuning in a signal. In addition a fine tune control compensates for drift in the received signal. The dial can be electronically locked preventing accidental change in frequency.

#### CLOCK/TIMEB

Dual accurate 12 hour clocks, with AM/PM indicators are ideal for log keeping (GMT/Local). The clock uses the main digital display and features full back-up facilities in the event of a mains failure or disconnection. The timer can activate the receiver or tape recorder via the relay contacts provided. A snooze facility allows up to 59 minutes of listening.

#### VHF CONVERTER (OPTIONAL)

The FRV8800 extends coverage to include 118-174 MHz all within the main frame, thereby allowing monitoring of: PMR, marine and air bands, as well as 2M.

The FRG8800 is operated as before via the keyboard or VFO, and the memory still holds any frequency and mode. The actual VHF frequency is displayed on the main LCD to a resolution of 100 Hz.

#### SPECIFICATION

#### WORLDWIDE

At 6.1 Kg (excluding convertor) the FRG8800 is ideal for taking on any trip. The power supply is easily adjustable from 240-220 VAC to 110-120V, 50/60Hz mains and 12VDC operation is available as an option.

# SPECIFICATION

South Midlands

FREQUENCY COVERAGE:

150 KHz - 29.999 MHz 118 MHz - 173.999 MHz\*

FREQUENCY RESOLUTION: 100Hz (Digital Readout)

ERECHENCY STABILITY:

<±300 Hz in 30 mins after 1 min on < 50 Hz in 30 mins after warm up

MODES OF RECEPTION: AM, CW, NBFM, SSB (LSB/USB) A3E, A1A, G3E, J3E

SELECTIVITY:

SSB/CW (J3E/A1A): 2.7 KHz @ - 6dB, 8.0 KHz @ - 50dB

FM (G3E) narrow: 12.5 KHz @ - 6dB, 30 KHz @ - 40dB

AM (A3EH3E) (standard/narrow): 6.0 KHz @ - 6dB, 15 KHz @ - 50dB 2.7 KHz @ - 6dB, 8 KHz @ - 50dB

SENSITIVITY

SSB/CW (J3E/A1A) @ 10dB S + N/N: <0.4uV into 50 ohm, 1.50 – 30 MHz <3.0uV into 500 ohms, 0.15 – 1.6 MHz <1.0uV into 50 ohms, 118 – 117 MHz \* FM (G3E) @ 20dB S + N/N:

<1.0uV into 50 ohms, 1.60-30 MHz <2.0uV into 50 ohms, 118-174 MHz\*

AM (A3E) @ 10dB S + N/N:

<1.00 minto 50 ohms, 1.60 – 30 MHz <3.00V into 500 ohms, 0.15 – 1.6 MHz <100V into 500 ohms, 118 – 174 MHz\* SQUELCH SENSITIVITY:

SSB/CW (J3E/A1A): <2uV, 1.60-30.0 MHz <4uV, 118-174 MHz\* FM (G3E) <0.5uV, 1.6 – 30.0 MHz <1.0uV, 118 – 174 MHz\* AM (A3E):

<2uV, 1.60 – 30.0 MHz <4uV, 118 – 174 MHz\*

# AUDIO OUTPUT:

1.4W in 8 ohms internal @ 10% T.H.D. - 16 ohms external speaker/phones Constant level line output (recorder)

#### POWER REQUIREMENTS

100/120, 220/240V @ 50/60 Hz 35VA Rx, 5VA standby 12VDC (nominal)\* 1A Rx, 0.020A standby

### DIMENSIONS (Ex/Inc. projections):

335/350 W, 120/130 H, 235/270 d, mm Weight 6.1/6.3 Kg (w/o, c/w VHF unit) \*OPTIONAL UNIT

SMC STOCK CARRYING AGENTS WITH DEMONSTRATION FACILITIES

John Doyle GW4FOI Transworld Communications, Neath. Eve. (0639) 2942 Day (0639) 52374

# SMC SERVICE

Free Securicor delivery on major equipment. Access or Barclaycard over the phone. Biggest branch agent and dealer network Securicor 'B' Service contract at £5.00. Biggest stockists of amateur equipment. Same day despatch whenever possible

FREE FINANCE On many regular priced items SMC offers Free Finance (on invoice balance over £120). 20% down and the balance over 6 months or 50% down and the balance over a year. You pay no more than the cash price!! Details of eligible items available on request.

## GUABANTEE

Importer warranty on Yaesu Musen products. Ably staffed and equipped Service Department. Daily contact with the Yaesu Musen factory. Tens of thousands of spares and test equipment. Twenty-five years of professional experience.
2 year warranty on regular priced Yaesu products.



Buckley, Clwyd Buckley (0244) 549563

**HEAD OFFICE** MAIL ORDER

9-5.30 Mon-Sat

FT 2700RH

FT2SYNTH

OMT 2700RH

sold as an extra is

speech processor

FT757GX

FC757AT

FP757GX FP757HD

FIF232C

LEEDS

FIF80

FIE65

S.M. HOUSE, RUMBRIDGE STREET, TOTTON, SOUTHAMPTON, SO4 4DP, ENGLAND Tel: Totton (0703) 867333. Telex: 477351 SMCOMM G. Telegram: "Aerial", Southampton

247A Freeman Street

SMC Scotscomm

23 Morton Street

St Helier, Jersey Jersey (0534) 77067

9-5 pm Mon-Sat

d Wed Close

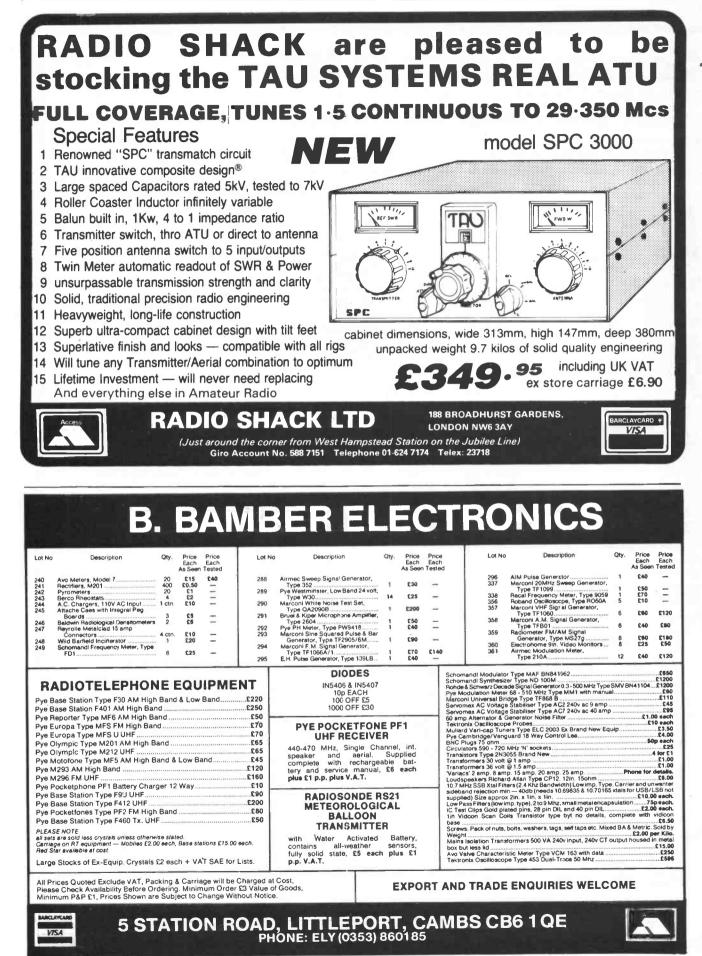
Edinburgh EH15 2HN Bangor Tel: 031-657 2430 County Down 10-5 Tues-Fri, 9-4 Sat 0247 464875

SMC (N. Ireland)

**10 Ward Avenue** 

545

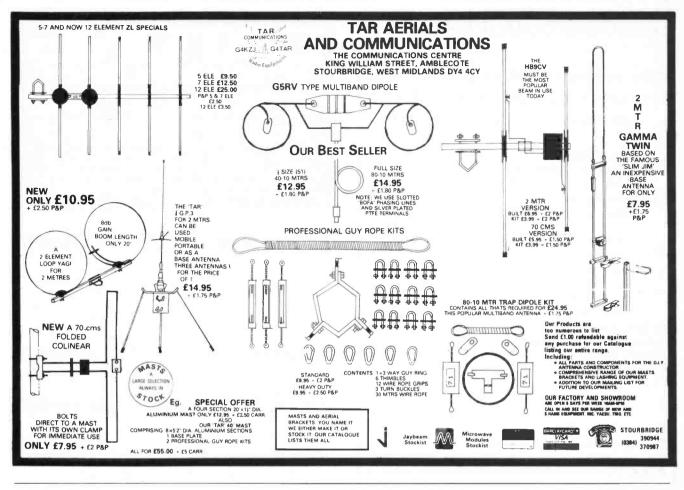
# THE SHORT WAVE MAGAZINE



546

547





Bredhurst	0444 400786 RH176BW	MAIL ORDER AND RETAIL MON-FRI. 9-12.30/1.30-5.00 SAT. 10.00-4.00 p.m.
	OMMUNICATIONS CENTRE OF THE SOU	
HF TRANSCEIVERS £	2M FM TRANSCEIVERS £ (c&p)	SPEAKERS É (côr
TRIO         T59305         1250.00         (-)           YAESU         FT980         1475.00         (-)           ICOM         IC751         1239.00         (-)           ICOM         IC745         898.00         (-)           TRIO         T58305         733.00         (-)           TRIO         T58305         793.00         (-)           YAESU         F757GX         759.00         (-)           TRIO         T55305         698.00         (-)           TRIO         T51305         598.00         (-)           YAESU         F77         479.00         (-)	TRIO         TM201A 25W Mobile         295.00 (-)           ICOM         IC27E 25W Mobile         359.00 (-)           YAESU         FT230R 25W Mobile         269.00 (-)           TRIO         TR250D Handheld         257.00 (-)           TRIO         TR250D Handheld         179.00 (-)           YAESU         FT209R Handheld         179.00 (-)           YAESU         FT209R Handheld         199.00 (-)           ICOM         IC2E Handheld         199.00 (-)           ICOM         IC2E Handheld         259.00 (-)           YM MULTIMODE TRANSCEIVERS         259.00 (-)	TRIO         SP230 (TS830, 530)         45.45 (1.50)           TRIO         SP430 (TS430)         32.40 (1.50)           TRIO         SP430 (TS130, 120)         29.27 (1.50)           YAESU         SP102 (FT102)         57.90 (1.50)           TRIO         SP40Mobile speaker         15.67 (0.75)           YAESU         SP55Mobile speaker         14.95 (0.76)           WORLD CLOCKS         TRIO         75.00 (2.00)           TCOM Gld Globe Clock – LCD readout         75.00 (2.00)
ANTENNA TUNER UNITS	TRIO TS780 2M and 70cm base 934.00 (-).	ICOM Gold Globe Clock—LCD readout. 59.00 (2.00 YAESU QTR 24D—Analogue guartz 34.50 (2.00
ICOM         IC-AT500         Auto.         429.00         ()           ICOM         IC-AT100         Auto.         299.00         ()           TRIO         AT250         Auto.         277.00         ()           YAESU         FC757         Auto.         246.00         ()           YAESU         FC102         High Power         185.00         ()           TRIO         AT230         150.00         (2.00)	YAESU         FT728R         2M fitted (70cm optional)         839.00         (-)           TRIO         TS711E         2M base         792.00         (-)           ICOM         IC271E         52W base         699.00         (-)           ICOM         IC2902 025W Mobile         469.00         (-)           TRIO         TR9130 25W Mobile         479.00         (-)           YAESU         FT290R         Portable         309.00         (-)           70cm         TRANSCEIVERS         309.00         (-)	ANTENNA BITS           HI-O Balun 1:1 Skw p.e.p.         11.95 (0.77           7.1 MHz Ral-Traps – Epoxy         pair           8.95 (1.50         5.96 (0.77           Self-Amalgamating Tape 10m x 25mm         3.95 (0.77           T-piece Polyprop, Dipole centre         1.50 (0.30           Polyprop Strain Insulators         0.50 (0.10           Small ceramic Egg Insulators         0.50 (0.10
YAESU         FC 700         103.85 (1.50)           WELZ         AC38         73.95 (1.50)           YAESU         FRT 7700 Short Wave Listening         48.25 (1.00)           TAU         SPC 3000         349.00 (-)           HF RECEIVERS         699.00 (-)	TRIO         TW4000A Mobile 2M/70cm	Large ceramic Egg Insulators         0.75 (0.11           75ohm Twin Feeder – Light duty.per metre         0.16 (0.0           300 ohm Twin Feeder – Light duty.per metre         0.14 (0.0           UR67 Low Loss Coax – Soohm.per metre         0.65 (0.2           UR70 70ohm Coax – Dia Smm.per metre         0.25 (0.0'           UR70 70ohm Coax – Dia Smm.per metre         0.30 (0.0'           4mm Polyester Guy Rope, strength 400Kg         per metre           0.16 (0.0'         0.16 (0.0')
ICOM R70	POWER SUPPLIES	50 Mtrs 16 swg Hard drawn Copper Wire . 6.90 (1.00
TRIO VC10VHF Converter for R2000. 122.00 (-)	YAESU FP757HD	WELZ SWR POWER METER
TRIO         R600.         285.00         (-)           YAESU         FRG8800 New receiver.         525.00         (-)           YAESU         FRV8800 VHF Converter.         95.00         (-)	YAESU         FP700.         145.00         (2.50)           TRIO         PS430S         136.00         (2.50)           TRIO         PS20.         59.95         (2.00)           ICOM         PS15.         135.00         (2.50)	SP15M         SWR-Power         HF/2M         200W         45.00         (1.0           SP45M         SWR-Power         2M/70cm         100W         65.00         (1.0           SP350M         SWR-Power         HF/2M/70cm         200W         75.50         (1.0
VHF RECEIVERS	ICOM PS20	COAXIAL SWITCHES
JIL         SX200N         299,00         (-)           AOR         AR2001 25-500 MHz         365,00         (-)           FDK         ATC 720         Handheid         Airband         179,00         (-)           FDK         RX40         Handheid         141-179         MHz         142,00         (-)	DRAE         4 amp.         34.00         ( - ).         12 amp.         79.50         ( - ).           6 amp.         53.00         ( - ).         24 amp.         110.00         ( - ).           BNOS         6 amp.         52.90         ( - ).         24 amp.         138.00         ( - ).           12 amp.         .95.45         ( - ).         .40 amp.         276.00         ( - ).	SA450         2 Way Diecast SO239 (500MHz).         12.95         (0.7)           SA450         2 Way Diecast N plug (500MHz).         16.95         (0.7)           CH20A         Way Weiz 50239 (900MHz).         21.95         (1.0)           CH20A         2 Way Weiz 50239 (900MHz).         21.95         (1.0)           CH20A         2 Way Weiz N plugs (900MHz).         38.75         (1.0)
BLACKSTAR Meteor Frequency Counter 141.00 (-)	NEW AKD WAVEMETER (VHF) £ 24.95	GW Brass Morse Key 34.50 (2.00

# FOR THE RADIO AMATEUR AND AMATEUR RADIO



# EDITORIAL

# 10, 18 and 24 MHz

These three bands, won after a great deal of very hard work by the RSGB, ARRL, the Russian Central Radio Club and many others, back in 1979 at WARC, seem not to be getting the use that they justify. At the time they were opened it was agreed that they would be CW-only allocations, and in the U.K. at least there are power restrictions too, and aerial limitations.

All this doesn't alter the fact that for some reason, both 18 and 24 MHz are grossly under-used, the latter disastrously so. However, by general agreement they are not used by the contesters, and so they are ideal bands for rag-chewing and casual contacts on the key.

To try and improve the situation, we propose that the first weekend of each month for the rest of the year should be designated a 'New Bands Activity Period' and that those stations worldwide which are equipped for these allocations come on the air, work a few people, and then report their results. Not in any way a contest activity, just a 'gathering of the clans' — with particular stress on 18 and 24 MHz. Please pass the word around.

Having just referred to the RSGB above, reminds me that I am sometimes asked what our attitude is with respect to the Society. Notwithstanding my own continuous membership for the last 33 years, it should be quite clear by now that *Short Wave Magazine* appreciates the importance of the Society to amateur radio, especially in these days of pressure groups (after all, it is *our* pressure group), and in particular recognises and applauds its many achievements over the years.

That is not to say, of course, that the RSGB has not made mistakes in its time (what individual or organisation hasn't?), and on such occasions — if our own independence means anything — we have felt bound to make what we consider to be appropriate comment. And naturally, this is a reciprocal situation.

Ideally, everyone active in amateur radio in the U.K. should be a member of the Society, prepared to make his or her criticisms known from within the system, and to vote at elections at each level.

In other words we are very much 'for' the RSGB — in principle, always, if not *quite* always in practice! After all, no one (not even *S.W.M.*) is always right all the time.

We rather appreciated, in an odd sort of way, the mistake the Society made in one of its recent News Bulletins, when it reported that 1985 was our 50th anniversary; actually, *Short Wave Magazine* is not 50 years old until 1987!

WORLD-WIDE COMMUNICATION

**VHF BANDS** 

NORMAN FITCH, G3FPK

# The 1984 Tables

THE general impression was that 1984 was not such a good year as was 1983 and this seems to be borne out by the final placing tables. There were fewer memorable tropo. *auroral* and *sporadic E* openings so it was easier for readers to miss out on some of those that did occur. Last year, fifty readers entered the Annual VHF/UHF Table, comprising 27 Class A licensees and 23 Class B.

Congratulations to Kelvin Weaver, GW4TTU, the outright winner with 244 points. Keith Hewitt, G6DER, came second and was the only other participant to pass the double century with 208 pts. In third spot was Gordon Emmerson, G8PNN, with 194 pts.

Fourteen readers used 4m. and Bill Hodgson, G3BW, headed the list with 52 pts. Next was Arthur Breese, GD2HDZ, with 48. In joint third place were Jerry Russell, G4SEU, and Tim Raven, G4ARI, with 46 pts. Only G3BW and G4SEU worked six countries. GW4TTU led the field on 2m. with a new record points total of 129. Runer-up was Mick Allmark, G1EZF, with 109 pts. with Mick Cuckoo, G6ECM, third with 107. The only other reader to reach the magic 100 in 1984 was G6DER.

It was a closer contest on 70cm. where Chris Easton, G8TFI, won with 81 pts. He managed 18 countries. GW4TTU was second with 78 and G6DER third with 75 pts. 12 of the 35 entrants worked ten or more countries. On 23cm. G8PNN amassed 51 pts. for first place, while G8TFI was next with 44. GW4TTU was third with 37 pts., shared with Adrian Chamberlain, G4ROA.

The Annual CW Ladder was a new table in 1984 and again, GW4TTU was a clear winner with 629 different stations worked using 2m., 70cm. and 23cm. Kelvin had 32 QSOs on the microwave band and was the only one of the 23 participants to use it. Ray Baker, G4SFY, only used 2m. in which he made 553 pts. to earn second place. Appropriately, Tim Raven, G4ARI, who proposed this table, was third with 416 pts. from 4m. and 2m. QSOs. He worked 87 different stations on 4m.

The 1985 annual tables will follow the same rules as for last year. The counties in

the four band one are the 78 administrative ones in G, GD, GI, GJ, GM, GU and GW, plus the 26 in the Irish Republic. The countries are the DXCC ones plus Shetland, GM, and Sicily, IT9.

# **Maidenhead Locators**

As most readers will kmow, for contest work the European Locator system has been replaced by the unique Maidenhead system. This was fully explained in the January, 1984 issue of the *Magazine*, while the July, 1984 isue carried an article explaining how to convert the old European primary squares, such as ZL, into the Maidenhead version, such as IO9I. For convenience, it makes sense to use the new locator codes in reports, as many readers have already. The new system makes no difference to our Squares Table or to the QTHCC, since both are based on the 2° by 1° squares.

### Awards News

Another VHF Century Club Certificate has been issued for 144 MHz. It is no. 372 awarded to Graham Gould, G6UMP, from Kenilworth, Warks. First licensed in January, 1983, his 2m. station comprises a Yaesu FT-480R with 50w to a 10-ele. Yagi antenna. He also operates on 70cm. using a Yaesu FT-790R running one watt. Graham hopes to be using 0-10 soon and is also building some gear for 3cm.

# **Telephone Interference**

Following publication of last month's "Funny Noises" notes, several 2m. operators have identified ORM from these BT Ambassador telephone handsets. Jim Rabbitts, G8LFB, is suffering from a very strong signal, or rather signals. He used his Icom IC-202 to track down the source which was a house on a hill three-quarters of a mile from his QTH in Whetstone, North London. Again it was a handset Type 8520, Gen. 84/1S causing these spurious emissions in the 2m. band. Characteristically, they radiate signals on four frequencies randomly spaced over about 100 kHz and wander up or down the band in the course of a day.

A BT source suggested there are about 7,000 of these instruments in use, but it should not be assumed that all are acting as radio transmitters. Hopefully the wizards of Martlesham will come up with a cure. Meantime, any lawyers among our readership might like to comment on the legal implications. These handsets are obviously behaving as illegal radio transmitters if they can be detected several miles away. If they are rented from BT, who is committing any offence? BT or the unsuspecting user? The *RSGB* is vigorously pursuing this matter with the *D.T.I.* 

# **CW for All**

News about the proposal to permit interested Class B licensees to use CW did not reach your scribe's desk until after his January copy was on its way to the printer, To recap, from April 1, for an experimental period of one year, they may apply for a waiver to vary their licence to allow them to transmit CW. This is the outcome of negotiations between the RSGB and the D.T.I. and was officially sanctioned on December 7.

This seems a logical step to help those learning morse code from slow morse transmissions. Now they will be able to send as well, so that their tutors can assess their progress under normal operating conditions. Provided sensible safeguards are included, this development is welcomed by your scribe. However, it seems the idea does not have universal approval, some dedicated CW users fearing the bands will be cluttered up with local CW OSOs at five words per minute when they are trying to work some choice DX. Therefore, it would seem appropriate to limit this facility to certain parts of the 2m. band in particular, say 144.440 to 144.495 MHz, using SSB mode for voice. This would be in line with current band plan and is not in a part of the band that is heavily used.

Requests for a variation of the Class B licence should be sent to the *RSGB* at Lambda House, Cranborne Road, Potters Bar, Herts. EN6 3JW. Envelopes should be marked, "Class B Variation" and two 17p stamps must be sent to cover the cost. Again it appears sensible that this minor administrative exercise be handled by our national society at negligible cost to anyone. It also suggest that *H.M.G.* 

national society can be trusted to carry out a degree of self regulation.

recognises that radio amateurs and their

# "VHF Bands" deadlines for the next three months:---

March issue — January 30 April issue — March 6 May issue — April 3

Please be sure to note these dates

# **Beacon Notes**

The 2m. beacon GB3VHF at Wrotham, Kent, has been re-programmed to give its Maidenhead locator JO01DH. The sequence is now; call twice, locator, call twice, locator, RTTY information, this cycle taking 125 seconds. the Cornish 2m. beacon GB3CTC also gives its new locator, IO70OJ. The 2m. Angus beacon, GB3ANG was still sending YO35c on Jan. 7, though. Serge Canivenc, F8SH, the I.A.R.U. Region 1 Es Coordinator, has confirmed the QTH of the OX3VHF beacons in eastern Greenland as Denmarkshavn (IO06PS). He advises via OZ8SL that the equipment was sponsored and built by a group of Danish amateurs.

# **Contest News**

The first VHF event of 1985 is the 70 MHz Cumulatives on Jan. 27, Feb. 10 and 24, and Mar. 10 and 24 from 1000 to 1200. These are "no separate sections" affairs for single operators with normal radial ring scoring. The 144 MHz CW contest is on Feb. 3, 0900-1500, and is also a "no separate sections" event. The 432 MHz Fixed contest is on Feb. 17, 0900-1500, and is Single-op. and Multi-op. All require exchange of RS(T), serial number and Maidenhead locator. Additionally, the Cumulatives require the OTH to be exchanged, e.g. 3km. north of York. The weekend Mar. 2/3 sees the 144/432 MHz event; details next month.

# **VHF Convention**

Geoff Stone, G3FZL, has provided details of this years *RSGB National VHF Convention* to be held on March 23 at the Sandown Park Racecourse, Esher in Surrey. Admission is £1.00 as last year with concessions for young people. As usual, there will be a big trade show with a number of specialist groups, such as *AMSAT-UK*, taking part. It is hoped to have an equipment testing facility again. At 1345, there will be an address by *RSGB* President Mrs. Joan Heathershaw, G4CHH, followed by the presentation of awards and trophies.

From 1415, there will be three streams of three, one hour lectures. Stream A starts with Dr. Ian White, G3SEK, giving a completely new talk on VHF/UHF receiver front end design. Next comes Geoff Brown, GJ4ICD, on the construction of high power VHF/UHF amplifiers, while the final session is a VHF Committee forum. Stream B starts with Chris Young, G4CCC, on getting a repeater going, followed by Graham Shirville, G3VZV, on ATV repeaters and the future, and ending with Ian Wade, G3NRW, on data and packet radio systems. Stream C is devoted to microwave topics starting with Mike Walters, G3JVL, on microwave measurements, followed by Dr. Ian Morison, G1GZC, on microwaves in radio astronomy, and ending with Dr. Steve Grenhaugh on satellite TV. More details next month.

#### Repeaters

The North Kent relay GB4NK on UHF channel RB4 was restored to service on Christmas Eve, following the fitting of a new bandpass filter in place of the original one which had "disintegrated." A 23cm. repeater Tx is now operating on 1,297.225 MHz, callsign GB3RU and sited to the west of Reading, Berks. It is on beacon mode only at present but the *Berkshire Downs Repeater Group* hopes to have it in repeater mode by the late Spring. Details from Chris Young, G4CCC. (QTHR)

# ANNUAL VHF/UHF TABLE

Final Placings at December 31, 1984									
	FOUR M	ETRES	тwо м	ETRES	70 CENT	IMETRES	23 CENT	IMETRES	TOTAL
Station	Counties (								Points
GW4TTU		_	92	37	62	16	29	8	244
G6DER	_	_	75	25	61	14	25	8	208
G8PNN	_	_	65	14	51	13	38	13	194
G4TIF	31	3	69	20	56	13			192
GIEZF		_	83	26	52	11	17	2	191
G3BW	46	6	63	23	35	9	16	5	182
G4ROA		_	61	12	54	1Í	32	š	175
GD2HDZ	43	5	58	12	37	8	8	3	160
G6XVV		_	79	14	54	цĭ	1	1	160
G4SEU	40	6	59	15	26	9	_	_	155
G6XLL		0	75	19	52	ģ	_	_	155
G6MGL	_	_	59	20	46	13	9	6	153
G4ZTR	17		54	16	38	10	22	6	146
G4ZTK G4MUT	37	4	52	17	29	7	~~~	0	146
G4ARI	42	4	72	20		_		_	138
G4VXE		4	67	16	44	10		_	130
G8ULU	_	_	58	18	32	13	8	7	136
G4HGT	14	2	57	10	-43	9		'	135
G8FMK	14		36	5	48	8	30	5	132
	_	_	30	5	63	18	32	12	125
G8TFI GW8UCO		_	60	17	40	18	32	12	125
	_	_	72	15	29	9	_	_	125
G6ZPN	_	_	61	9	38	7	_	_	115
G4XKR	6	3	56		21	5	8	4	110
GW3CBY	0	3	79	16 28	21		0	4	107
G6ECM	_	_	79	28 17	13	3	_	_	107
G6YIN	_	_			13	3 7	_	—	104
G6AJE	22	4	64 23	16 21	20	9	4		99
G4NRG				21	20		4	1	99
G3FPK	—	-	75	24 24	- 1	_		_	99
G4SFY	_	—			21	_	_		95 94
G6HFF	_	_	60	8	21	5 9	_	-	86
GM8YPI	_	_	40 59	16 20	21	9	_	_	79
G8RWG					-	_	_		75
G4LZD	_	-	60	15	_	_	_	_	75
G8XTJ	_	-	60	14 9	33	3	18	4	72
G8HHI	_		5 52	16	33		10		68
G8VFV	_			10	-	_	_	_	67
G6NVQ		_	60	12		4	_	_	63
G4WHZ	_	—	41		6	4	_		
G4YIR		_2	51	12			—	-	63
G2DHV	10		34	7	3	1	_	—	57
GU4HUY	_	_	49	8		_	_	-	57
GM4CXP	1	1	31	13	6	2	—	—	54
GW4HBK	29	4	6	3	7	2	-	—	51
G6XSU		_	_		41	8	—	-	49
G4CMZ	38	4	1	1	-	_	—	-	44
G4EZA	—	—	31	9	-	_			40
G3PBV	_	-	_	_	_		30	6	36
G6CSY		_	8	5	7	1	4	2	27
GW3MHW	16	2					_	-	18

Three bands only count for points. Non-scoring figures in italics.

# **DX-Pedition**

John Lemay, G4ZTR, is contemplating some 4m. operation this summer from Wales. He asks readers to suggest rare counties they would like to work and would also appreciate suggestions for suitable sites in northwest Wales. John's address is 280 Broomfield Road, Chelmsford, CM1 4DY; the 1984 Call Book address is *not* correct.

# The Satellite Scene

The latest information from AMSAT-UK concerning the Soviet amateur satellites is that RS5 and RS8 are on every day. As always, Mondays are QRP days and the Wednesdays are reserved for special experiments only. Generally, RS7 is robot only operation though sometimes its transponder may be working.

UOSAT-2, or UO-11 is now once again in a gravity gradient stabilised conditon. Its on-board computer — OBC in the jargon — initiated the necessary complex manoeuvres over the Dec. 8/9 weekend. Test images have been received from the CCD camera but further work is required on the ground station facilities at the University of Surrey before this experiment can be fully evaluated, to quote from UOSAT Bulletin no. 105. During the December Geminids meteor shower, a number of events were recorded in the Space Dust Experiment and this data is being analysed.

AMSAT-UK's Annual General Meeting is scheduled for Saturday, April 20 at London House, as in previous years; more details nearer the time. The supply of John Branegan computer software from AMSAT-UK has been discontinued. The last issue of Orbit Magazine - No. 19 has been published. A less costly replacement was promised, the first issue being on Jan. 15. There are no reports about activity through Oscar-10 this month, but Dave Robinson, G4FRE, (Suffolk) did ask, "Have you noticed the incredible correlation between an E-M-E weekend and ones inability to get into 0-10?" In Oscar News No. 50, mention is made of YU1AW who, on Oct. 14, said he was using 10w to a 12 metre dish giving about 16Kw e.i.r.p. No wonder the AGC on 0-10's Rx hit the 20 dB level when he came on.

# Six Metres

Very little news on 6m. activity. Martin Blythe, G4HFO, reckons he is the only Cornish station on the band. He uses a muTek 2m/6m. transverter which he thoroughly recommends. His antenna is a 5-ele. Tonna Yagi at 25ft but he suffers strong ORM from a faulty 11kV electricity pole 100 metres to the east. Martin finds that 6m. signals get over the local hills far better than do 2m. and 70cm. ones. His best QSO has been an SSB MS one with GM3WOJ (XR40a) completed in under ten minutes. The Gibraltar beacon ZB2VHF often comes out of the noise in an MS burst and is easier to hear than GB3NHO.

Derrick Dance, GM4CXP, (Borders) has not worked anyone yet, his transverter having been sent back for attention before Christmas. He has received some response to his sked requests. F8SC wrote that SM6PU copied OX3VHF between 1655 and 1909 last Nov. 20, presumably *via Auroral Es* scatter.

# Four Metres

G4ARI, (Leics.) worked 14 new CW operators in December to bring his 1984 total to 87. Kev Archer, G4CMZ, (Derby) added Cheshire and Lancs. to make it 38 counties for 1984. John Wilkinson, G4HGT, (Leeds) reckons he missed a lot on the band but, considering he used one watt to a 3-ele. antenna in the loft, did quite well. Ron Wilson, G4NZU, (Notts.) transverts from 2m. with a *Trio* TR-9130, also with a loft antenna, his being a 2-ele. *Quad.* 

Jerry Russell, G4SEU, (Warks.) lists G4CAX (Cheshire), G3BW (Cumbria), GW4ALG (Gwent), G3TSJ (Gtr. Mchstr.) and GW3MHW (Dyfed) all worked, with G3ZNU (Suffolk) heard. Ian Parker, G4YUZ, (Herts.) reports a successful SSB MS sked with GM3WCS (IO86) on Dec. 16 and a 4m/2m. crossband CW MS sked with F9HS (JN13) on the 14th in the *Geminids*. Ian got a 37 report and it was completed in 45 mins. He runs 40w from a home made 2N6084 amplifier with an *M.E.T.* 5-ele. *Yagi* at 50ft.

John Jennings, G4VOZ, (Ullesthorpe, Leics.) wonders why so few amateurs use

FOUR METRES ANNUAL TABLE							
Final Placings at December 31, 1984							
Station	Counties	Countries	Total				
G3BW	46	6	52				
GD2HDZ	43	5	48				
G4SEU	40	6	46				
G4ARI	42	4	46				
G4CMZ	38	4	42				
G4MUT	37	4	41				
G4TIF	31	3	34				
GW4HBK	29	4	33				
G4NRG	22	4	26				
GW3MHW	16	2	18				
G4ZTR	17	1	18				
G4HGT	14	2	16				
G2DHV	10	2	12				
GW3CBY	6	3	9				
GM4CXP	1	1	2				

4m. On Oct. 13/14, he operated GB2DOG, a special event station connected with fund raising for Guide Dogs for the Blind. 19 stations were worked. He runs 80w to a rotary dipole 420ft. *a.s.l.* and has late-evening, threeway QSOs with G4LDZ (Norwich) and G3CUN (Birmingham). Cross-mode contacts are frequent and he gets better copy from vertically polarised stations when the dipole is  $30^{\circ}$  off the true azimuth. John wonders who will be the first G0 station on the band.

#### **Two Metres**

Many readers took advantage of the excellent tropo. conditions around Dec. 10-12. David Whitaker (N. Yorks.) lists D, F, GD, GJ, GU, LX, ON, OZ and Y stations in some 26 widely assorted squares. In this period, G4ARI added many D, F, ON and PA stations on the key plus EA1KC, LX1JP and DL/JA3BAG. Tim found 64 new CW stations in the month. Paul Whatton, G4DCV, (Kent) worked OK1KFQ/P (HK) and Y42RK (FK) on CW and SSB respectively on Dec. 7. On the 10th, EA1XH and EA1CYE both in YD were new on SSB. The 12th brought D, Y and OZ QSOs in FM, GL, GM and GQ. Paul now has two 14-ele. M.E.T. Yagis.

Down in Somerset on the 10th, Ken Osborne, G4IGO, heard D, F, ON and PA stations into the D row of squares. On the 12th he worked SM6MNS (GR11), OZ1WT (EQ21) and OZ1BUR (EQ54). Ray Baker, G4SFY, (Norfolk) worked many D and PA stations in the D row of squares over Dec. 7-9. On the 10th, he got into AG, BI, DI, DJ, EK and ZI squares but, although beacon HB9HB was S5 most of the day, no Swiss stations were heard. Ds and Fs were heard working over to EI, but no Irish stations were heard in North Walsham. More Fs and Ds in similar squares were worked on the 11th but by the 12th, the lift brought in Y23OM (GL), OZ1HOS (EQ), SM6CEN (FR), DH6LAB (EN) and OZ1FOW (GO).

Ron Bentham, G4SHC, (Gtr. Mchstr.) suffers from TVI so went out portable in the period 10-12 Dec. to YN39d taking a Yaesu FT-726, 100w amplifier and 9-ele. Yagi. Over 150 OSOs were made in six hours. Best DX included DL9NBE (FJ), DL5NAG (FK), DD1YX (GI), Y23OM (GL), DF9OX (FM) and Y23BD (GM). LX1JX was an "end-stop" signal and worked many Gs, but no HB, OE or OK stations were heard. The most memorable QSO was with DG4NAE at 0110 on the 12th from EJ06a who was S9-plus 40 dB off the back of his beam. They both reduced power to 50-100 milliwatts and exchanged S7 reports.

Mike Johnson, G6AJE, (Leics.) came back home to find antenna/mast engineering in progress just as the lift started, so hastily re-erected a 6-ele. *Quad* at 20ft. G4FDX/LX (CJ) was a new all-

TWO METRES ANNUAL TABLE									
<b>O</b>	Final Placings at December 31, 1984 Station Counties Countries Total								
Station		Counties							
GW4TT	U	92	37	129					
GIEZF		83	26	109					
G6ECM		79	28	107					
G6DER		75	25	100					
G3FPK		75	24	99					
G4SFY		71	24	95					
G6XLL		75	19	94					
G6XVV		79	14	93					
G4ARI		72	20	92					
G4TIF		69	20	89					
G6YIN		71	17	88					
G6ZPN		72	15	87					
G3BW		63	23	86					
G4VXE		67	16	83					
G6AJE		64	16	80					
G8RWC	ì	59	20	79					
G6MGL		59	20	79					
<b>G8PNN</b>		65	14	79					
GW8UC	O	60	17	77					
G8ULU	•	58	18	76					
G4LZD		60	15	75					
G4SEU		59	15	74					
G8XTJ		60	14	74					
G4ROA		61	12	73					
GW3CB	Y	56	16	72					
G4ZTR		54	16	70					
G4XKR		61	9	70					
G4MUT		52	17	69					
G8VFV		52	16	68					
G6HFF		60	8	68					
G4HGT		57	10	67					
GD2HD	Z	58	9	67					
G6NVO		60	7	67					
G4YIR		51	12	63					
GU4HU	Y	49	8	57					
GM8YP	[	40	16	56					
G4WHZ		41	12	53					
G4NRG		23	21	44					
GM4CX	Р	31	13	44					
G2DHV		34	7	41					
G8FMK		36	5	41					
G4EZA		31	9	40					
G8HHI		5	9	14					
G6CSY		8	5	13					
GW4HB	K	6	3	9					
G4CMZ		1	1	2					

time country. Others worked were F, D and PA in BJ, DK, DL, CL, and CN. Mick Cuckoo, G6ECM, (Kent) worked Y31SM/A (GL53g) and Y42RK (FK25j) on the 7th. On the 10th, HB9BSL and 'MKV in DH, IW1DHH (FH) and OE9HHI (EH) were contacted. Byron Fletcher, G6HCV, (Staffs.) added Fs in BF and BG for two new squares on the 10th and now has 92 confirmed out of 109 worked.

Richard Mason, G6HKS, (Cambs.) managed Y31SM/A, DL4YBM (EM), GM8BDX (YP) and GI4GVS (XO) on the 8th. Over the period 23-28th, GI, GM and GW stations were worked. The best of Laurie Segal's, G6XLL, (London) December Top Ten was EA1CYE (YD) on the 11th. OZ1EKI (EP) on the 12th was new as was F6CKM (BG) on the 10th, DJ7UD (EI) on the 11th and DF9OX (FM) on the 12th. Pete Hizzey, G6YLO, (Kent) spent a little time on the band on Dec. 10to pick up Fs in BF, BG, BI and CG.

John Fitzgerald, G8XTJ, (Bucks.) made 101 QSOs in the Dec. 2 Fixed contest, best DX being GM4YXI. In the Dec. 10-12 lift operating time was at a premium and his best DX was DB2ZY (EK). LX1SR and G4FDX/LX were also worked. Arthur Breese, GD2HDZ, is one of several readers who reckoned that 1984 was a poor year overall. He thinks his points total might be his lowest ever. In the lift he added DK8KL on the 10th for his ninth 1984 country.

GM4CXP admits to having had only about 200 stations worked in 1984, even so, it did bring LX and GU for two all-time new countries, now at 33. Derrick has already worked 10 counties in 1985, the more distant ones being weak, on CW. Alex Scott, GM8BDX, (Borders) netted F6CYB (BH) for square no. 41 on Dec. 10, while another Borders operator Alex McCreadie, GM8YPI, says his best DX on the 11th was F6GCT (BI).

From Wales, Jonathan Eastment, GW4LXO, (Cardiff) worked OZ11WT (EQ) on Dec. 12 and is up to 213 squares on this band. GW4TTU took his gear to GW6OSM's site for the Fixed contest and made 381 QSOs. Kelvin went out -/P for the CW contest last November and made 93 QSOs in very bad conditions. Reg Woolley, GW8VHI, (W. Glam.) was at GW6KQC (XL40c) for the Fixed event and 235 contacts resulted. Best DX was only CM square. He noted few stations in YN, ZM and ZN squares, but lots in AL, AM, ZL, etc.

Other tropo. reports were received from the following readers:— Ron Wilson, G4NZU; Martyn Jones, G4TIF; Tim Kirby, G4VXE; Sue Frost, G4WGY; June Charles, G4YIR; Glenn Bates, G6HFF; Colin Morris, G6ZPN and Neil Clarke, G8VFV.

And now to the MS scene starting with David Whitaker who heard good bursts on Dec. 13 in the *Geminids* from F1JG (CD); OK3KCM (JI); OE5OMM (HI); YU2RSD (GF) and IV3GBO (GG). This was the first shower David had experienced. John Hunter, G3IMV, (Bucks.) thought the Geminids good on the east-west path and to the southeast, but not all that good in other directions. SM2JCP (KZ) was a new square and the Swede was only running about 60w. In the Quadrantids shower, which was exceptionally good this year, he at last completed with IN3TWX (FG) after many previous unsuccessful attempts. However, the true QTE of 130° was used for reception, but 160° for transmit periods as the Italian had got good bursts from John in earlier skeds when both stations beamed towards BD square. OH7MA (OW) and UR2RPZ (NS) were also new squares for John.

G4DCV tail-ended G4BSW's sked with SM5MIX (HS) on the 9th and completed on CW. On the 13th, G4IGO completed with OE7RKU (II63) on SSB in 70 seconds, thanks to a 35s. burst. Ken's figures for 1984 were 141 squares and 32 countries worked on 2m. by various modes. Paul Turner, G4IJE, (Essex) found the *Geminids* very good although many sked partners did not turn up. He completed on SSB with EB5EHX (ZZ).

G4SHC reports his only *Geminids* QSO of note as CT4KQ (WA21e) worked from 0000 on the 14th in 25 mins. using  $2\frac{1}{2}$  min. periods. This was Ron's first major

shower. Tim Kirby, G4VXE, (Gloucs.) heard some good reflections in the *Geminids* from I6CXD and Y22ME, with F1JG as good as ever. However, nothing was heard from YU at 2100. Graham Daubney, G8MBI, (Herts.) thought the *Quadrantids* quite good. On random SSB, he worked OK2BFH and SM5MIX.

Eric Gedvilas, G8XVJ, (Cheshire) found the Quantrids quite amazing. He heard little till 0800 on Jan. 3, then DL0PR (EN) came up in bursts. At 0835 he had a back scatter QSO with G4KTP with 48 and 39 reports, each beaming at about 25°. A "CO" at 0910 was answered by SM5MIX the QSO completed in 20 mins. Later, at 1733, I1ROI was worked with Eric beaming due south - no reflections when beaming at 130°. Again, beaming at 180° IONLK (GB) was worked in 33 mins. Other signals which came in well from the south were DH2NHF, OE6WIG and Y22RQ. At 1016, LA1K was loudest at 108°. Other readers have remarked, over the air, on way-off azimuths in this year's Ouadrantids.

GW4TTU had skeds with YU1ONB and YU7ECD in the Geminids, but only weak pings were received. On Dec. 13, a sked with Y22ME on SSB went through in 14 mins. on SSB and OK3KCM (JI) was worked on SSB in one burst. On the 14th, a CW sked with SM2JCP (KZ) took 65 mins. to complete. OZ1CFO (ER) was worked on SSB in one burst. None of GW8VHI's Geminids skeds came off. Reg advises G6XVV that the best way to arrange skeds is to seek the help of a cooperative Class A licensee, preferably operating his station on the 20m. VHF net. He has written to lots of people for skeds with less than 50% response. He says that DC7UT, (GM) who has four 16-ele. Yagis on 2m, is looking for MS skeds with 6m. operators, crossband.

G4YUZ had 15 skeds lined up for the *Geminids* between Dec. 12 and 16 and four were completed:— YU3TS (HF) on the 13th; YU7ECD (KF) on the 14th; YU3ZW (IG) and YU6AA (JC) on the 16th, all on CW. Nothing was heard from three stations, one sked suffered from QRM and the other seven were not completed. YU6AA at 1,780 kms. is Ian's best DX so far. On Dec. 22 he had a completed 75 mins. sked with I0KYG (GB03e) receiving 20b, 20p, the best being 3 secs. at S6.

Nick Peckett, G4KUX, (Co. Durham) sent a long letter covering the latter part of 1984. He reports a successful MS QSO in the *Perseids* in August with 9H1CD for a first G/9H contact. The QRB is 2,533 kms. Henry Souchet, 9H1CD, was on in the *Geminids*, his best QSO being with YU7AU, all over in 20 mins. His long haul skeds did not produce one ping, however. He is surprised how few people want sporadic meteor skeds during the week or even at weekends. He reserves the major showers for long distance skeds, preferring random skeds for distances below 1,500 kms.

# **Seventy Centimetres**

David Whitaker made good use of the Dec. 11/12 tropo. lift and listed about fifty stations heard in 24 squares. The most southerly were F1DUZ and F1FHI in ZH and the most easterly DL7QY in FJ. Denis Jones, G3UVR, (Merseyside) lists QSOs with F1HGU (AI) and F6DWG (BJ) on Dec. 10 and DL7QY the next day, all on SSB. He now has 92 squares worked. G4DCV did well on the 10th and 11th adding another 13 squares. Paul was F1HON's (DI) first G station. Other fine QSOs were with DL7QY, F1GXX (ZF), F1EFW (CG), HB9MIN/P (DH), DF9ZT (EK) and DL9AAK (FL). He specially thanks G4FDX/LX who came on specifically to give him LX on 70cms.

G4FRE mentions beacon Y41N (JO60JW) which he found on 432.033 MHz on Dec. 11. Also heard was DL7QY, "... fighting off a pile of G1s ..." G4HGT runs 10w to a 15-ele. Yagi. John worked F2LQ (ZI) on Dec. 10, the next day bringing DL7QY at 956 kms. for his best DX. F6GCT (BI) was also worked. Adrian Chamberlain, G4ROA, (Coventry) added ON4YG for a new 1984 country, and F1CYB (BH) for a new square on Dec. 10. G4SEU contacted GU3EJL on Alderney, which was new, and DL2KBB was Jerry's first German on the band.

G4TIF (Warks.) added G6WZA (Somerset), G3HHD (N. Yorks.) and GI6ATZ (Co. Down) for three new 1984 counties on the 12th. The previous day Martyn worked DL7QY for square no. 90.

Final Placings at December 31, 1984							
Station	Counties	Countries	Total				
G8TFI	63	18	81				
GW4TTU	61	16	78				
G6DER	61	14	75				
G4TIF	56	13	69				
G4ROA	54	.11	65				
G6XVV	54	11	65				
G8PNN	51	13	64				
GIEZF	52	11	63				
G6XLL	52	9	61				
G6MGL	46	13	59				
G8FMK	48	8	56				
G4VXE	44	10	54				
G4HGT	43	9	52				
G6XSU	41	8	49				
G4ZTR	38	10	48				
GW8UCQ	40	8	48				
G8ULU	32	13	45				
GD2HDZ	37	8	45				
G4XKR	38	7	45				
G3BW	35	9	44				
G6ZPN	29	2	38				
G4MUT	29	7	36				
G8HHI	33	3 9 9	36				
G4SEU	26	9	35				
GM8YPI G4NRG	21 20	9	30				
	20	9	29				
GW3CBY G6HFF	21	2	26 26				
G6AJE	14	27					
G6YIN	14	2	21 16				
G4WHZ	6	5	10				
GW4HBK	7	4					
GM4CXP	6	9 5 7 3 4 2 2	9 8				
GM4CXP G6CSY	7	2	8				
G2DHV	3	1	8 4				

8 9 8

8

4

4

**Countries Total** 

51

44

37

36

35

33 28

22

21 19

15

15 12

11

6 5 2

65864527

G6AJE found Dec. 11/1 Mike's best DX being worked were Fs in BH, B in CL and CN and Ds in was on for the fifth leg of working to GW, PA and

G6HKS is now ORV 790R and 17 metres of U HB9CV antenna at 32ft. Richard worked G4S G1HGJ and G4PEC (ZP) on Dec. 30 from JO02CO. G6XLL's best DX was F1CYB (BH20b) on Dec. 10. Other new squares on the 10th and 11th were F1HGU (AI), F6CTW (BI), ON5NY (BK) and ON5RU (CK) bringing Laurie's total to 32. After missing two previous openings, Roy Gibbons, G6XSU, (Herts.) did manage to get in on the act on Dec. 10/11 adding CI, DJ, EI, EK and FJ squares to make it 50 so far.

G6YJO lists OSOs with F1CYB, F6GCT, F6HEO (BG) on Dec. 10, and DL7QY, ON4YG (CK) and DC8VJ (DL) on the 11th. G6ZPN runs 10w from his FT-726R to a 19-ele. Yagi. On Dec. 11/12, Colin worked ON4YC, ON5RU and ON4YG all in CK; F1EHN and F6GCT in BI; DL2KBB (DK) and PE1ACB (DM). Emmerson's G8PNN, Gordon (Northumberland) only new one was G6IIA/P in Cumbria on the 8th to make it 51 counties for the year.

GD2HDZ added DL2KBB on the 12th for country no. 8 in 1984. GM8BDX found PA0HWM in CK on the same day for a new square. GM8YPI's best DX on the 11th was F1GCX (CI) and on the 12th, DL9AAK/P in FL. Over the period Dec. 10/12, GW4LXO worked F1CYB, F6HEO, F6HLD/P (CG), F1HGU (AI), G6SVJ/P (ZN) and DL6XA (EK), all new squares. Jonathan also worked DL7OY and DB1TP (EI) plus about 40 other D, F, ON and PAs in the B, C and D rows. On the morning of the 12th, beacon FX4UHF (IN93EH) on 432.866 MHz was S9 but no southern Fs were heard. EA2AWD (ZD) was heard.

# The Microwaves

G3UVR operated on 23cm. in the Dec. 10/11 lift and contacted DK8VR (DJ), F6DWG (BJ), ON1QJ (BK), ON5GF (CK) and F1DED (BI) all on SSB, plus DL7QY on CW. Denis now has 35 squares on the band. On Dec. 4 he worked G8ECI (AN) in Lincs. for a new county. On Dec. 11, John Quarmby worked to EK square for a new one and is now up to 59 on 23cm. G4ZTR was on 23cm. in the lift and, in contrast to the good all round conditions on 2m, found things much more selective on the microwaves. He contacted Fs in BI and BJ, PAs in CL and CM, and Ds in DJ and DL from Chelmsford.

G6YLO now has eight countries on 23cm. and, in the lift, Pete worked F1DED, F6GCT, DC8VJ and, nearer home, G8ECI and G8IFT (YM). He has started building a transverter for 9cm. and

12 very rewarding, g DL7QY. Also	23 CENTIMETRES ANNUAL TABLE Final Placings at December 31, 1984			
BI, BJ and CI, PAs	Station	Counties	Countries	
n DK and DL. He	G8PNN	38	13	
f the Cumulatives.	G8TFI	32	12	
	GW4TTU	29	8	
d GU.	G4ROA	32	5	
with a Yaesu FT-	G3PBV	30	6	
	G8FMK	30	5	
UR-43 feeder to an	G6DER	25	8	
, thus rather QRP.	G4ZTR	22	6	
SHC (YN) and	G8HHI	18	4	
· · ·	G3BW	16	5	
P) on Dec. 30 from	GIEZF	17	2	

G8ULU

G6MGL

G6CSY

G6XVV

G4NRG

GW3CBY

GD2HDZ

began collecting components last summer. However, he has not been able to find a source of 0.015" or 0.020" double-sided PTFE board, such as Duroid D5880, for making the capacitors, so would be most grateful if anyone can assist.

GW4LXO was on 23cm. in the Dec. lift and Jonathan's new ones were F1DED, ON5NY, ON4ASL (BL), DK1VC (DL) and F6ETI (YH), the latter a rare one by 2m. standards. ON5UHF beacon (JO10UN) on 1,296.880 was copied at S1. Other stations worked were F6DKW, F6CER and F6GCT all in BI, F6APE (ZH), DK8VR (DJ), DK8BG (EI) and GJ4ICD.

On Dec. 11, G4FRE, on hearing the good opening on 70cm., persuaded G8HPU to accompany him on a microwave portable expedition on 3.4, 5.7 and 10 GHz. They set off at 1950. On 10 GHz, no PA beacons could be heard, however on 3.4 GHz, DC8UG (DK) was copiable on a beer can at S5, so the signals were skipping over Holland. They both then worked DC8UG and then tried 5.7 GHz but the transverter seemed far too quiet. The problem was that, in the very low temperature, the prime mover, an FT-290 was not working.

By the time the problem was sorted out, conditions seemed to be fading. But PA0EZ in Hilversum, in a nice warm

			W LADI				
Final Placings at December 31, 1984							
Station	4m.	2m.	70cm	μWave	Points		
GW4TTU	_	493	104	32	629		
G4SFY	_	5 5 3	_	_	553		
G4ARI	87	329	_	_	416		
G4WHZ	—	334	7	_	341		
G4TVH	_	277	_	_	277		
G4NOZ	_	214	_	_	214		
G4NZU	1	190	1	_	192		
G4TON	_	161	5	_	166		
G4WGY	_	154	_	_	154		
G4UNL	_	137	—	—	137		
G4VXE	—	100	27	_	127		
G4EZA	—	117			117		
G2DHV	31	74	4	_	109		
G4YIR	_	80	—	—	80		
G4LZD	—	70	—	—	70		
G4OUT	_	55	—	_	55		
G4SGO	_	43	1	_	44		
G4CMZ	1	38	_	_	39		
GM4CXP	1	35	_	_	36		
G4PSS	—	32	_	_	32		
GU4HUY	_	31	_	_	31		
G3URA	_	30	_	_	30		
GW4HBK	27	—	—	—	27		
No. o	of differ	ent static	ons work	ed in 1984			
No. of different stations worked in 1984.							

shack, found he had not worked AL square on 3.4 GHz. However, nothing could be heard from him so they returned home. This foray in Arctic conditions seems to have resulted in a bout of 'flu for Dave, so he wonders whether one square on 3.4 GHz was really worth the effort.

# Moonbounce

In the December feature, it was reported that GW4LXO had heard a number of stations via E-M-E on 2m. Jonathan has since made OSOs with SM2GGF, DL8DAT, KB8RQ, K1WHS, K6MYC and VE7BQH. He has heard OK1MS, LA1TN, KD8SI, VE2DFO, RQ2GAG, WB5LBT, HB9SV, Y22ME, K9MRI, K9RX, KG6DX and UA6LJV, so obviously his receiving system with four 9-ele. Yagis and 3SK97 masthead preamp. is optimised.

# **Design Topic**

Pete Hizzey, G6YLO, has been experimenting with a high performance receiver system based on what he calls, the muTek front end philosophy. He has taken this to the logical conclusion by having the RF stage and all the filtering at the masthead. At the "shack" end, the signal is fed directly to the high level Schottky mixer and re-designed IF strip on an Icom IC-201. He says that the results compare very favourably with an IC-271 with muTek board. He has also been measuring the SSB phase noise 10 kHz away from the carrier and says it was minus 119 dB. He comments, "... a very good case for non-synthesised rigs on today's crowded 2m. band."

# Four Metres ORM

Paul Lewis, G4APL, and Ian Parker, G4YUZ, have mentioned the severe interference at times from illegal radio telephones operating in our 70 MHz band. Ouite often, those using them do not appreciate they are using illegal equipment so careful monitoring of the conversations, listening for names and numbers, could give a clue as to the operators. Preferably these conversations should be recorded with dates and times and the evidence offered to the D.T.I. with a request that the Department takes the appropriate action. Another reader has so sorted out a local case in this way.

# **Deadlines**

A lengthy column this month from a large mailbag in spite of the Christmas and New Year holidays and early deadline. See the box for forthcoming deadlines and make a note of the dates in your diaries. As always, send all your news, etc. to:-"VHF Bands," SHORT WAVE MAGAZINE, 34 High Street, WELWYN, Herts., AL6 9EQ. 73 de G3FPK.

# A Horizontal Loop Antenna

# EFFECTIVE, AND CAPABLE OF FITTING INTO THE AVERAGE BACK GARDEN

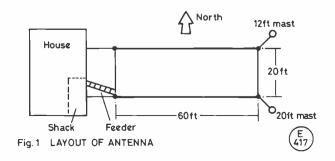
# A. D. TAYLOR, G8PG

THIS article is written in response to a number of requests, both over the air and by mail, asking for further details of the horizontal loop antenna in use at G8PG. For some time prior to erecting the antenna the writer felt that large, horizontal loop antennas would be worth trying, as a number of stations around the world have reported obtaining good results with such configurations. Unlike the quad, which is carefully tuned to resonance, large loop users try to get out as much wire as they can so that the area enclosed by the loop is as large as possible. Shape does not seem to be important. Squares, circles, rectangles and wires "bent to fit into the back garden" have all proved successful. A very long, thin shape is not recommended, however.

The shape of the antenna to be described is a rectangle. Antenna erection at the G8PG QTH presents some problems because of the combination of strong winds and heavy rain commonly encountered in winter. Winds in excess of 60 m.p.h. often occur, and the accompanying heavy rain turns the clay soil into a sticky goo out of which antenna stay pickets slide with monotonous regularity. Hard experience has shown that the antenna support most likely to remain erect during the winter is a light, 20-ft. high mast — but only provided lightweight wire is used for the antenna.

To meet this requirement the loop was made from light, plastic covered, stranded wire of the type that used to be used for broadcast antennas. Fig. 1 shows the dimensions, which are the largest that could be fitted into the back garden. One 60-ft. leg runs from the shack window to the lightweight mast mentioned above. From this a 20-ft. leg slopes to a 12-ft. high mast on the other side of the garden. The second 60-ft. leg runs from that mast back to the house, and the other 20-ft. leg runs back to the shack window parallel with the rear wall of the house; it is stood-off from the wall by a distance of about three feet. An additional 8-ft. of wire was left at each of the free ends, and with the aid of suitable spacers this was made into a short open-wire feeder and brought into the shack. The spacing of this feeder is not critical, six to eight inches being suggested. The actual feedpoint can also be moved to accommodate the conditions at other sites. The four corners of the loop are supported by halyards made from polypropelene cord. This material is an excellent insulator, rot proof, very strong, and does not stretch. Nylon cord should not be used as it will stretch and cause many problems.

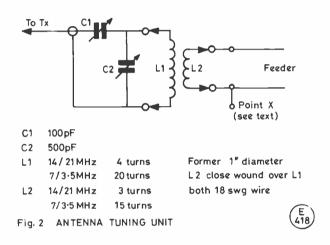
To feed the antenna the existing Z-match coupler was modified



to the configuration shown in Fig. 2. The purpose of connection 'X' in this diagram will be described later. All the results which follow were obtained using a Heath HW-8 QRP transceiver adjusted to give an output of 0dBw (1 watt RF) in the CW mode.

Initial tests on 7 MHz were extremely encouraging, distances up to 1,000 miles being worked without great difficulty. A second, and quite unexpected bonus on this band came when working other QRP stations at very short ranges (35-50 miles). Received signals from these stations were well up on the long wire antenna previously used, and in almost every case "best I have ever heard you" reports were received from them.

The first major test of the antenna on 14 MHz took place during the 1984 DL AGCW QRP Contest in January. Eleven hours of operating produced contacts with 26 different countries, including W, UL7 and UA9. Although not much time has been available for work on the band since January, other contacts include HH, VE, VK and additional Ws. On 21 MHz the loop has given a good account of itself when the band has been open to areas such as UA9/0, UM8, UL7, etc. During the CW part of the ARRL DX Contest 50 U.S. stations were worked in five hours, despite some time being spent in looking for (and working) a station in each of the States which the writer has actually visited.



The one band on which no improvement was initially obtained was 3.5 MHz. This was hardly surprising as the low height and the comparatively thin wire used meant that the radiation resistance was almost equalled by the ohmic losses in the wire (this is also found in mini-quads, but in that instance it is overcome by using a thick, tubular conductor to form the loop). When considering the problem it was suddenly realised that where the loop overall length is considerably less than one wavelength it might be better to treat it as an over-length horizontal folded monopole. To test this idea the station earth system (water pipe/central heating pipes/two counterpoise wires) was connected to point 'X' on Fig. 2. C2 had to be adjusted to re-resonate the system, but after this had been done checks on received signals indicated an improvement of an S-point or more. This also proved to be the case when transmitting, with good daylight contacts up to 250 miles and reasonable continental contacts after dark. On bands above 3.5 MHz connecting an earth to point 'X' causes a marked decrease of strength on both received and transmitted signals, so this connection should only be used when the overall length of the loop is considerably less than one wavelength.

From the results obtained it would seem that this type of antenna should be of considerable use to those who are faced with space and/or height restrictions. It seems very non-critical, and requires neither extensive pruning nor specialised test equipment to bring it into operation. The short range results obtained on 7 MHz when working close to the MUF for the path could also be significant for professional users in countries where official short range HF links have to be maintained. As a purely amateur venture it has proved extremely interesting and has given excellent results.

# A Stable, Surefire VFO for the LF Bands

# **COLIN TURNER, G3VTT**

**O**NE of the most often-heard requests in the writer's circle of QRP operators and constructors is "what do you recommend to make a really stable VFO?" The purpose of this article is to outline one way I have found to build stable VFO's and to offer a foolproof circuit building block which can be used in confidence for a transmitter or receiver project.

The swing in recent years to QRP operation has brought with it designs for a large number of simple transmitters. These are usually simple one or two-state rigs with crystal control which can give, in the right conditions, plenty of contacts — particularly if the crystal frequency can be altered by a series capacitor. The slight changes of frequency obtained by this VXO method are in the order of 2 to 5 kHz at most, and by using a VFO the number of QSO's can be increased due to the improvement in operating flexibility.

The circuit shown below, Fig. 1, is conventional and its secret of stability lies not only in the choice of components but also in the method of construction.

# **Mechanical Details**

Many years ago I read an article in S. W.M. which gave details to the novice constructor of a simple valve VFO (valves, remember those?) and it ended with the reminder "by thine VFO shall ye be known!" In constructional circles this saying is still true. The stability and purity of our outgoing signal is still reliant on our constructional abilities. As George Dobbs, G3RJV, once said, "a VFO is like a boxer: both have to be built big to be stable, one in the ring and the other on the bands". The writer prefers to say that a good VFO can be dropped from 30,000 feet or run over by a tank and still stay on frequency. Well maybe that is taking things a little too far, but the point is clear: mechanical considerations play the greatest part in the quest for stability.

By using a robust enclosure such as the Eddystone diecast box, and by using tag strips as opposed to printed circuit boards, we can alleviate many of the factors which would cause instability and microphony. Microphony can be likened to the note of the VFO, when heard in a local receiver, as sounding like a Chinese gong when the VFO enclosure is struck. The writer abhors the use of printed circuits for VFO construction (as does Wes Heywood W7ZOI, America's well-known QRP constructor). The PCB's are often mounted too close to the VFO bottom or sides; when the VFO is moved or struck during normal operation the board is flexed and the capacity between the board and the surrounding metal work changes so shifting the VFO frequency. This situation is a most agreeable one if we are searching for a new form of musical instrument; however in a transmitter or receiver with stability as the major requirement, it is far better to stick with diecast boxes and tag strips.

# Circuitry

The circuit of this VFO is conventional. A Colpitts FET oscillator followed by a two-transistor buffer amplifer, giving a fairly constant output, and a toroid is used for the tuned circuit inductance. The use of a toroid may cause a ripple of disbelief in some construction circles. However, I have proved to myself many times that a toroid is superior to a dust slug tuned coil by virtue of it not having a slug. Many previous VFO's were built with slug tuned inductors which were unstable, movement of the slug causing a large change in frequency; far better to have a toroid which can be firmly clamped in plastic so preventing the turns of wire from moving and the inductance changing.

The minor drawback of the toroid requiring clamping can be best overcome by the use of a nylon bolt and two large plastic, not metal, washers to sandwich the toroid. Amidon toroids are obtainable from *TMP* of Clwyd who regularly advertise in *S.W.M.*; they also offer a purpose designed plastic collar to fit the various sizes of core. In the writer's VFO a junk-box fibre washer was used along with a fibre collar and a nylon 4BA screw found in an old transformer assembly. Never throw anything away! Be sure never to use a metal screw to secure the toroid 'sandwich' as it could alter the inductance and hence the operating frequency.

	Table of ValuesFig. 1					
R1 = 22K	C1, C2, C3, CT = see Table 1					
R2 = 15K	$C4, C7 = 0.01 \mu\text{F}$ disc ceramic					
R3 = 10K	25V DC working					
R4 = 33K	C5, C6 = $0.1 \mu F d/c$ , 25V DC working					
R5 = 390R	D1 = 1N4148					
R6 = 1K	D2 = BZY88C8V2					
R7 = 47R	TR1 = 2N3819					
R8 = 220R	TR2, TR3 = BC107, BC108, or BC171					
	L1 = see Table 1					
Note: all resistors ar	e ¼-watt; C1, C2, C3 are silver mica types.					

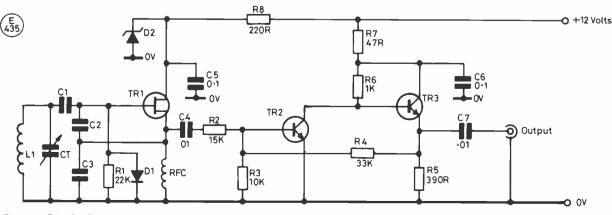



Fig.1 VFO CIRCUIT





General construction of an 80m. VFO; this particular unit is part of a 3.5 MHZ receiver. photo: G3ROO

The VFO tuning capacitor should be of the type which has a double bearing, *i.e.* the rotor vanes are supported at both ends. Where do you get these from? Simple — you visit every rally you can and you buy them. Another idea is to raid friends' junk boxes and either swap or buy them. Swapping is by far the best method of procurement: you can always recover the initial outlay at a later date when you want to obtain something from your friend who in turn wants something from you. This is called 'business', amongst other things, and it seems to be the predominant occupation in one form or another of all the creatures on this small blue-green planet of ours.

Double-bearing capacitors are effectively earthed at both ends of the rotor and this inherent improvement in bonding aids stability which could be impaired by poor earth contact. For the FET in this VFO I have used a 2N3819; I have yet to find one of these devices fail in this circuit providing it is fitted to the tag strips carefully. The usual technique is to solder the FET in place as the very last component and to solder it with an iron that has been warmed up and then unplugged from the mains supply. Unplugging the iron should prevent the FET from becoming damaged by stray currents on the tip of the iron as sometimes happens with mains soldering irons earthed with a three core cable. The bi-polar transistors can be soldered in in the normal

	C1 (pF)	C2 (pF)	C3 (pF)	CT (pF)	L1 (turns)
160m.	1000	2200	2200	200	45
80m.	500	1000	1000	125	30
40m.	250	500	500	75	25

Table 1. Values of C1, C2, C3, CT and L1 for 160/80/40 metres. L1 is wound on a T68-2 core available from *TMP Electronics*. Note that the value of CT is the total value, inclusive of both tuning and a parallel capacitor to give the required value; *e.g.* for 160m. a value of CT was 200pF, made up by a 75pF variable plus a 150pF trimmer adjusted to give coverage of the CW portion of the band.

way, although the writer usually leaves the fitting of these devices until the majority of resistors and capacitors have been fitted. Extra heat from the soldering iron has been known to destroy transistors that are already in place on the tag strips.

In the quest for stability it must not be forgotten that all wiring connected to tuned circuits must be short and sturdy. Generally 16 or 18 s.w.g. tinned copper wire is used for the leads between the VFO capacitor, trimmer, gate of the FET and the two feedback capacitors across the FET gate and source. Although an airspaced trimmer will give the best stability a small mica compression type has been tried with some loss of stability although offering smaller dimensions.

The supply rail is best stabilised and decoupled to a voltage of around 8.2 or 9.2 volts depending on whatever zener is available.

The two bipolar buffer transistors can be any of an everincreasing number of types. They are generally BC107, BC108, 2N3904, or BC171. In this circuit any small general purpose *npn* type transistor seems to work.

The gate clamp diode, D1, should not be left out of the circuit nor fitted incorrectly, it is in the circuit to clamp the output of the VFO to a low level and to aid stability. The capacitors associated with the tuned circuit, C1, C2, C3, and CT should be silver mica types or a combination of silver mica and air-spaced variable capacitors if only a small section of the band in question is to be tuned. Table 1 gives details of the various coil and capacitor values for each of the three lowest bands available. Although the values will permit VFO operation in the required band some experimentation is required to give the exact amount of coverage needed. This will take the form of adjustment of the values of CT or any padding capacitors that are in parallel.

# Performance

Properly constructed, a VFO using such a rigid enclosure and solid point-to-point wiring will not move in frequency if the box is struck. This is certainly true for 160/80/40m, where the only VFO frequency change is due to switch-on drift — often only a few tens of hertz. The output is a few hundred millivolts which the writer has found to be enough to drive many receiver and transmitter projects.

# \* \* \* Oblast Corner \* \*

# NIGEL CAWTHORNE, G3TXF

WITH declining sunspot numbers and a corresponding decrease in HF conditions, long distance DX openings on the HF bands become rarer. Working new countries, especially if the ones that you need are far away in the Pacific gets progressively harder as we approach sunspot minimum.

DX-ing need not stop there! Whatever conditions are like, it is usually possible to contact USSR stations on one band or another at any time of day or night from the U.K. U.S.S.R. DX-ing (or "oblast chasing") is an alternative form of HF DX-ing that is still practical even when the DX bands are otherwise pretty uninteresting!

Simple antennas such as dipoles and low power can be used very satisfactorily for making contacts easily with stations which are only one ionospheric hop away. This range includes many of the more westerly Russian oblasts.

# **Oblast Chasing**

The April issue of S. W.M. carried an article describing oblast hunting and explained how to identify oblasts (administrative regions) from Russian callsigns. No sooner had the ink dried on that article, when on 1st May 1984, some major changes were made in the callsign system used by U.S.S.R. stations! As well as changes in the composition of callsigns, there were also some additions and deletions of oblasts. These were explained in a follow-up article that appeared in the August issue of S. W.M.

# "Oblast Corner"

This alternate-month series of articles under the heading "Oblast Corner" will bring news of U.S.S.R. DX-ing of interest to both the transmitting amateur and the SWL.

After the changes that took place in May 1984, there are now a total of 184 current oblasts. These are listed in Table 1. Individual oblasts can be identified in most cases directly from the callsign. Table 1 is intended as an operating aid and check list for both

transmitting and SWL HF operators who would like to keep track of the different Russian oblasts that they have worked or heard.

# **Oblast Score**

As a regular feature of "Oblast Corner", there will be a table of the number of different oblasts heard or worked by readers. In order to encourage newer HF operators to send in entries as well as old-time DX-ers who may have been chasing DX for years, there will be two listings within the table. An "All-Time" oblasts worked list (where the maximum number is 191) and a 1985 "In-Year" table where the maximum is 184.



Russian QSLs have improved in quality over the years: today there are fewer of the rough carton-paper type QSL. Humorous QSLs are also appearing as shown by this example from Vlad, UQ2GKM, in Latvia.



Examples of pre-war Baltic states QSLs. YL-Latvia, LY-Lithuania and ES-Estonia are all now part of the U.S.S.R. These historic QSLs are from the collection of the late Jack Box, G6BQ.

The "In-Year" table will show the number of oblasts heard or worked since 1 January 1985 and will run for one year. The oblast tables are open to both SWLs and transmitting amateurs and QSOs can be on any mode. However if your oblast QSOs are all on one mode (CW or SSB), please state that with your entry.

# **DX-peditions and Special Calls**

Rare oblast 049 (UI-C) was active in September with the call RI8CA. QSLs go *via* RA3AR (*ex*-UA3AEL). Although not in a rare oblast, the special call EU3R was recently in use to celebrate the 60th anniversary of the Russian magazine *Radio*.

# **Days of Old**

If you have never worked stations with prefixes like YL2, LY1 or ES4, don't worry, because now you never will! These prefixes have passed into the history of amateur radio. These were some of the prefixes used in Latvia, Lithuania and Estonia in pre-war days, before they became part of the U.S.S.R. The cards used in the illustration come from the collection of the late G6BQ. These and many other of Jack's rare and interesting QSLs are now being kept safely by Dennis, G3MXJ.

Oblast	ALL TIME	1985	Oblast	ALL TIME	1985	Oblast	ALL TIME	1985	Oblast	ALL TIME	1985
UA1A 169			UA6P 96			UB-E 60			UI-F 47		
UA1C 136			UA6U 115			UB-F 70			UI-G 54		
UA1N 88			UA6W 86			UB-G 78			UI-1 51		
UA1O 113			UA6X 87			UB-H 71			UI-L 48		
UA1P 114			UA6Y 102		1	UB-I 73			UI-O 50		
UA1Q 120			UA8T 174			UB-J 67			UI-Q 185		
UAIT 144			UA8V 175			UB-K 72			UI-T 52		
UA1W 149			UA9A 165	1		UB-L 77			UI-U 55		
UA1Z 143			UA9C 154		<b>F</b>	UB-M 59			UI-V 181		
UA2F 125			UA9F 140		<u> </u>	UB-N 57			UI-Z 56		
UA3A 170			UA9G 141	1		UB-P 58			UJ-J 40		
UA3D 142			UA9H 158			UB-Q 64			UJ-K 182		
UA3E 147	-		UA9J 162			UB-R 81			UJ-R 42		
UA3G 137			UA9K 163		1	UB-S 74			UJ-S 41		
UA3I 126			UA9L 161		1	UB-T 79			UJ-X 183		
UA3L 155	Ì		UA9M 146		1	UB-U 65			UL-A 179		
UA3M 168			UA9O 145	1		UB-V 66			UL-B 16		
UA3N 132			UA9Q 134	1	F	UB-W 68			UL-C 28		
UA3P 160			UA9S 167	1	1	UB-X 62			UL-D 29		
UA3Q 121			UA9U 130			UB-Y 82			UL-E 25		
UA3R 157			UA9W 84	1	1	UB-Z 69			UL-F 27		
UA3S 151			UA9X 90			UC-A 188			UL-G 190		
UA3T 122			UA9Y 99		1	UC-C 9			UL-I 17		
UA3U 123			UA9Z 100			UC-I 8			UL-J 19		
UA3V 119			UA0A 103			UC-L 5		_	UL-K 24		
UA3W 135			UA0B 105			UC-0 7			UL-L 26		
UA3X 127			UA0C 110			UC-S 10			UL-M 22		
UA3Y 118			UA0D 111			UC-W 6			UL-N 31		
UA3Z 117			UA0F 153		1	UD-N 2			UL-O 20		i –
UA4A 156			UA0H 106		1	UD-D 1			UL-P 23		
UA4C 152		1	UA01 138			UD-K 3		•	UL-Q 18		
UA4F 148		1	UA0J 112		1	UF-F 12			UL-R 178		
UA4H 133			UA0K 139			UF-O 15			UL-T 21		
UA4L 164			UA0L 107			UF-Q 14		_	UL-V 30		
UA4N 131			UA00 85		1	UF-V 13			UL-Y 176		
UA4P 94			UA0Q 98		1	UG-G 4			UM-M 36		
UA4S 91			UA05 124			UH-A 191			UM-N 34		
UA4U 92			UA0U 166		1	UH-B 180			UM-P 177	1	
UA4W 95		1	UA0W 104	1		UH-E 44			UM-Q 33		
UA4Y 97			UA0X 129			UH-H 43			UM-T 184		
UA6A 101			UA0Y 159		Ι	UH-W 45			UO-O 39		
UA6E 109		Ι	UA0Z 128			UH-Y 46			UP-B 38		
UA6H 108			UB-A 75			UI-A 189			UQ-G 37		
UA6I 89			UB-B 76			UI-B 53			UR-R 83		
UA6J 93			UB-C 80			UI-C 49			UT-J 187		
UA6L 150			UB-D 63			UI-D 173			UT-U 186		

Deleted Oblasts	All Time
UA1-116 (Pre-1963)	
UB5- 61 (Pre-1965)	
UC2- 11 (Pre-1960)	
UM- 32 (Pre-1960)	
UM- 35 (Pre-1960)	
4K0-171 Arctic, deleted May 84	
4K1-172 Antarctic, deleted May 84	

Τ	a	b	e	1
---	---	---	---	---

Operating aid and checklist for oblast chasing. Use this list to keep your "All-Time" and "In-Year 1985" oblast records. The seven deleted oblasts are shown separately. See April and August 1984 issues of S. W.M. for details of how to determine the oblast from the callsign. Send your "All-Time" and "In-Year 1985" totals to G3TXF to appear in the next "Oblast Corner" in the April issue; the deadline and his address are at the end of the feature.

# **Contest News**

HF contests are usually a good opportunity to work many U.S.S.R. stations and to add to your oblasts. The beginning of the new year brings the CQ Worldwide 160 contests (January 25 - 27 on CW and February 22 - 24 on SSB). U.S.S.R. activity on 160m. has increased dramatically over the past few years since Russian stations were first allowed on Top Band.

The RSGB's 7 MHz CW contest will provide numerous QSOs

for U.K. stations including a number of U.S.S.R. contacts. Starting at 12z on Saturday, February 23rd, the 7 MHz CW contest runs through to 09z on the Sunday morning, February 24th. U.S.S.R. stations are regular participants in many of the RSGB's HF contests.

Send your first entries for the "All-Time" and "1985 In-Year" oblasts heard/worked tables to G3TXF at Holt Cottage, Kingston Hill, Kingston-upon-Thames, Surrey, KT2 7JH, by February 21st, to appear in the April issue.

# "Why Not Call It QHO?"

suggested Old Fangler Jack Hum, G5UM

CHRISTMAS, they said down at The Club, was rather like a sawtooth waveform: a tremendous build-up and then . . . flop, down to the no-voltage level. And now another Christmas had come and gone.

"A very over-rated business, Christmas" said The Man at The Club, casting his mind back to the events of a couple of weeks — yet it seemed an aeon — ago: "At our factory every year on December the First they start a thing called the SAC...."

He was cut short by Ethelbald: "The Ess Ay See' Wossat? Strategic Air Commaaand?" he enquired, elongating the vowel in that American manner he had heard so many times on the telly.

"No, you clot . . . sorry, Ethelbald, take back 'clot' and substitute 'my electronic friend'. I really must try to radiate some of that sweetness and light we were told so much about over Christmas. As I was saying, down at the works they form this thing every December the First called The Society for the Abolition of Christmas, the SAC. Got it Ethelbald?"

Ethelbald grunted that he had.

"Yes", went on TMC: "They form this SAC when the mad rush begins at the start of December and they wind it up on Christmas Eve".

"Presumably when the suppliers' reps come round with their Christmas gifts for the work force" came the deep sardonic voice of Highly Technical Gent, whose person though invisibly sunk in the old armchair in the clubroom was none the less evident from the wreath of smoke winding ceilingwards from his saxophoneshaped stink-pipe, as the younger members risibly called it.

"I love Christmas!" roared Ethelbald: "All those prezzies and all those extra football matches on the telly... some of your *are* a misanthropic old lot!"

"Phew!" whistled Virginibus: "I've never heard you use such a long word before. Quite honestly, I didn't know you had it in you."

"Nor did I. It just came out" murmured Ethelbald half apologetically.

"Right, then" piped Virginibus, rubbing his hands together: "Here we all are at our first club meeting of the new year and nothing arranged. Quite honestly, I rather like it this way".

"Huh, I'm sure of that. You don't need to concentrate on lecturers telling you all that stuff about Eye Seas and fifth order products and other things you don't understand." It was Highly Technical Gent again.

Smothering a temptation to reply "Old grouch, that's what you are", Virginibus went to opine that Mister Chairperson might care to outline the programme for the new year now upon them, and would there be a river trip again so they could all go waterborne mobile?

"Careful, Virginibus": You oughta read that bit in The Licence about operating from any estuary, dock or similar riparian environment" came an anonymous voice from the knot of members standing around doing nothing in particular, waiting for someone to open the proceedings and give them a sense of direction on this first cold meet-of-the-year, cold in the psychological sense but not in the physical sense, for a coal fire blazed in the grate and already the battered kettle was sizzling on the hob, although tea was still half an hour away. Noticing this Highly Technical Gent boomed: "Conservation of energy, that's what I like to see. Make the old coal fire do some work for you rather than switch on the electric kettle every time."

"Quite honestly, so do I" chimed in Virginibus.

Until now Old Fangler had said nothing except to proffer a short, perhaps curt, good evening to the electronic chums as they had drifted into the clubroom during the last half hour. Maybe his decades of radioactivity were wearing him down. Maybe he was just in a New Year Blues mood. He would soon cheer up. He always did, especially when the dogmatisms began to fly to give him an opportunity to pontificate upon them.

"D'you know, Virginibus" he began, "You've said 'quite honestly' no fewer than three times in the last four minutes to my hearing and goodness knows how many times before that."

"Quite honestly, Old Fangler . . . er, sorry OM . . . I hadn't noticed. But does it matter a lot?"

"No, no, Virginibus, of course not" observed Old Fangler in his best avuncular vein: "Except that clichés can become darned boring. You tend to wait for them like that 'See you further down the log' thing or when you are watching one of those silly interviews on television. Have you noticed how often people are asked 'How do you feel' about this, that and the other on the most inappropriate occasions?"

Ethelbald cut in upon hearing this: "I've never seen a cleeshay on the telly in me life!" he roared.

"That's because you simply look and don't see" murmured TMC: "You're like those people who must have a transistor radio on all the time quite oblivious to what's coming out of it. They hear but they don't listen. All part of the age of inattention."

"I'm not inattentive!" Ethelbald came back defiantly: "I could tell you who scored every one of the goals City got last Saturday."

"Department of Utterly Useless Information" came from beneath the saxophone pipe.

"Cool it, chums" remarked Mister Chairperson, ambling over to the group and delaying his visit to the Morse Room where several young hopefuls showed signs of "wanting to take the Class-A". This Morse thing in HTG's opinion was a waste of time: he had told the hopefuls on many an occasion that when they got their Class A's they would be exchanging a noise-to-signal ratio on the HF bands for that delightful signal-to-noise ratio they enjoyed on their Class-B metre-waves. They tended to take little notice of him but to press on dit-dardless.

"What's the discussion about?" enquired Mister Chairperson.

"Oh, nothing much . . . just clichés" muttered Old Fangler.

"Well, what's the wrong with clichés? They are the cement of conversation" replied Mister C.

"Yes, but some of that cement gets stuck in the cracks" came back Old Fangler: "Don't you remember that animated discussion we had in this place only a few months back about the intrusive 'there' which people so often say over the air when they mean 'here'? And all those royal plural 'we's?"

Mister Chairperson said he did indeed remember: the occasion had prompted the suggestion that there ought to be a club meeting devoted entirely to operating standards and how to improve them.

Warming to his theme Old Fangler launched a diatribe upon the CB terminology which, he averred, was being increasingly inflicted on the amateur radio scene. "All that stuff about 'I can hear you in the back of the set' and calling a transceiver 'a radio' and saying 'on this side' when all that is meant is the simple word 'here'...."

"Quite honestly, none of that bothers me at all" chipped in Virginibus, to which Highly Technical Gent added the thought that perhaps after all these new terms strengthened the aforementioned cement of conversation and might get us out of some of our time-hallowed, redundant and cliché-ridden habits.

"Cliché-ridden! What about 'quite honestly"? That's the fifth

time Virginibus has said it'' exclaimed Old Fangler: "I'm going to suggest we invent a new Q-signal for it. Let's call it QHO."

"Careful, Old Fangler" advised Mister Chairperson: "Have you checked if QHO doesn't already mean something?"

Old Fangler confessed that he hadn't, adding that the thought had crossed his mind only at that moment.

Mister Moneybags, who until then had been preoccupied with collecting the subs for 1985 from those members in the clubroom who still had any cash left after Christmas, came over to the group. "What's the talking point?" he enquired.

Said Mister Chairperson: "Old Fangler has suggested we invent a new Q-symbol for that overworked phrase 'quite honestly'. I suppose he only wants it used in the Morse code . . . it would sound pretty daft on speech. He says QHO should be used for 'quite honestly' because so many people for so much of the time seem to use the phrase. I don't know why they do. After all, you wouldn't think a person was *dis*honest until he had qualified himself by saying 'quite honestly', would you?''

Mister Moneybags rubbed his chin: "H'm, we're getting into the higher semantics again, aren't we? But then we often do in this place!" he said with a laugh, adding: "If I may utter a word of warning, Old Fangler, do you remember the case of that chap who suggested in the ham press that the code-group QWU should be adopted for use during contests to signify 'Have Worked U'?"

Old Fangler admitted he vaguely recalled seeing the suggestion in some mag or other years before Virginibus was born; but he went on to say that the amateur radio movement had always adapted Q-signals to meet its own peculiar needs. Did his hearers remember "QLF" for "Send with your left foot now"?

"Quite honestly, I find that really insulting" protested Virginibus in an S9-plus voice: "All these newcomers trying to improve their Morse speeds and then you tell them they are sending with their left feet!"

"I said nothing of the sort, young squirt . . . sorry, my young electronic friend. It's only good manners to go along at the speed of the other person's Morse and give them all the encouragement you can. But I *do* get tired of trying to copy those electronic keyers that go along at twenty-five-per and send gibberish for much of the time."

"Yes, Old Fangler, you've got a good point there and a good excuse to send 'QLF' back to them" soothed Mister Chairperson: "But let's not launch QHO. It might (er, quite honestly) rebound on us. Remember what happened when that man flew his kite about QWU? He was told later that it meant 'I am towing a glider'."

By now Highly Technical Gent had uncoiled himself from the armchair and ambled over to the group contemplating the hiss of the kettle on the fire as it emulated the sound of that 432 MHz converter which one member had tried to build with little success except for the noise of escaping steam. "I've been ear-wigging on the discussion" he remarked ". . . and the bit that interested me most was when you were all talking about how CB terms are coming into amateur radio. My question to you is [and here he perceptibly took on his best professor-on-the-campus mood]: Does it really matter? If you can get away from those decades-old, time-worn said-it-all-befores so much the better, I would say. And after all, it's electronic communication we're ultimately all interested in. So when we have a message to send *what* we say is much more important than *how* we say it."

"We-l-l, yes, with respect HTG it *does* matter how we say it" murmured Mister Chairperson: "It's got to be to the point and none of this waffling from gasbags who don't realise that frequency allocations are a commodity to be used sparingly... maybe it doesn't matter whether we use CB talk or ham talk so long as we say what we want to say decently and succinctly."

"Suck what?" boomed Ethelbald: "I haven't met that one before!"

"Time for tea" piped up Virginibus: "A cup that cheers is something I'd like better than anything else at this point in time, quite honestly."

# The "Mini-Monitor" Revisited

# REV. G. C. DOBBS, G3RJV

**R**<sup>EMEMBER</sup> the first time *Short Wave Magazine* had its new jazzy cover? In that issue, March 1984, I described the Mini-Monitor, a compact direct conversion receiver for 7 and 14 MHz monitoring. Since that time I have been in correspondence with Martyn Lindars, an avid receiver builder who has made several suggestions worth passing on to readers.

# **Tut-Tut**

Martyn's first observation is an error in one of the values in the VFO circuit, Fig. 1(a). The value of R2 was given as 47 ohms, which allows the VFO to work but ensures a short life for the PP3 battery. The value should be 470 ohms which gives about 3mA drain from the battery.

# The VFO Tuned Circuit

Martyn also tried various combinations of the components in the VFO circuit and offers the amended circuit in Fig. 1(b). In this circuit the whole coil is used for 7 MHz and only part for 14 MHz; this involves reversing the switch band labelling, and C3 now couples between the tuned circuit and TR1. As with the original circuit the 14 MHz tuning range is set up with the core in L1 and then the 7 MHz range is set with the trimmer CT1.

Martyn has tried several types of transistor in the TR3 stage, the audio preamplifier, and finds that the BC107A gives a good account of itself. He also points out that the annoying hiss he obtained with an 8-ohm miniature earpiece was much improved by the use of good quality headphones.

Our thanks to Martyn, who likes the design and would like to hear of any other 'feedback' on the Mini-Monitor Receiver.

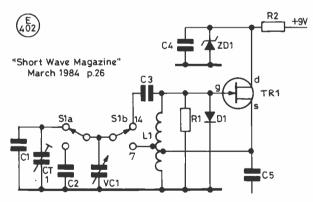


Fig. 1(a) ORIGINAL CIRCUIT

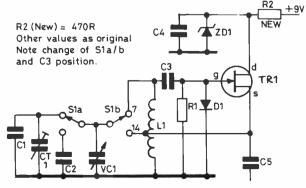


Fig.1(b) MODIFIED MINI-MONITOR V.F.O.

# **RTTY Contests — One Man's Pleasure**


# **KEN MICHAELSON, G3RDG**

THIS article is addressed to those of you who are RTTY enthusiasts. Have you ever thought of entering for one of the many contests which take place during the year and which are organised by teleprinter groups in various countries?

I started as a complete beginner, but learnt the hard way as I went along. Very few people, believe me, have contesting in the blood! One has to listen and learn from other more experienced operators. You might wonder why anyone should sit at the keyboard for 36 hours, with the minimum breaks allowed, taking part in a contest. It sounds too much like work, I hear you say. Not so. You would agree that to be good at something takes a personal effort, and whether serious or not, contest operating can be good for you and for amateur radio.

In the first place contest work improves the efficiency of your operating techniques. A quiet 'rag-chew' is most enjoyable but it does not give you any training for fast and accurate operation. If you are ever called on to work under conditions of emergency such as Raynet, it will be necessary for you to be able to operate both correctly and with speed because under these circumstances you may have only one opportunity to copy a message of the utmost urgency. Entering contest enables you to discover how good you are at at operating under pressure. By taking part you will learn sharp operating, no wasted words and no wasted effort. You will learn how to 'concentrate' and how to 'arrange' your thinking. These two words contain the essence of successful operating under pressure. Even if there is only a small increase in your operating efficiency, then you have benefitted yourself, and incidentally, the rest of the RTTY operators as a spin-off.

The second reason is that you will discover exactly what your station is capable of in terms of efficient working. Most amateur radio gear is never used to its fullest capacity, and operating in a contest will show up any faults in your gear which would not have been noticed under ordinary day-to-day working. I know it did with me. The most obvious is the 'Transmit/Receive' changeover



"most of the stuff here is ex-Navy . . . "

switch. Up until I became interested in contests I had an arrangement of two switches which had to be changed to go from transmit to receive, but what with the teleprinter keyboard, the tape reader controls, the tuning knob, the gain control and the changeover switches, it really was a little too much for one pair of hands hoping to give a snappy return message! I therefore had to think how I could speed up matters. Relays are the operator's friends! you have no idea what a 4-pole changeover relay can do for your 'transmit/receive' action. Come to that, it is possible to buy a 4-pole miniature changeover switch from *Maplin*, (catalogue no. FH08J) if you find it inconvenient to obtain the relay coil voltage.

What is meant by 'operating efficiency'. Well basically, your station has to be running perfectly. The placement of the various pieces of gear are of great importance because you should be able to have all the controls to hand. None of this twisting round in your seat to adjust the microphone gain for example. My own station is arranged having two tables at ninety degrees to each other against two walls of the room making the corner. I sit on a swivel chair at the centre of the angle and therefore can use either the left hand or right, (or both, which shouldn't be necessary) to alter any control which might require adjustment. But don't think that because you may not be lucky enough to have the use of a room, it will prevent you from entering contests, or, for that matter, running your station at peak efficiency. Care and thought are the keystones of success. Try alternative ways of placing your teleprinter/transceiver, etc, until you come up with the most comfortable arrangement. Remember that in contests you will be operating for long periods at a stretch. Then again, you must have correct lighting. I don't mean lots of floodlights on the operating position, it is only necessary to have a light shining over one or the other shoulder onto the working area. In fact, since I operate with a BBC computer and a monitor screen, 1 find that a 60-watt bulb in an 'Anglepoise' table fitting is all I really require.

For a number of years now there have been RTTY contests. There are about six big ones on the HF bands sponsored by BARTG, CARTG, SARTG, DARC, ANARTS, and the Italian amateur radio teleprinter club. All these contests have a section for SWL's so the fact of not having a callsign certainly does not bar you from having a go! My first venture into the world of contesting, in fact, was as an SWL. I thought, far safer that way to start with. There is, naturally, a contest on VHF/UHF which is organised by the BARTG and which takes place each autumn. If you are, or intend to become, a member of BARTG (British Amateur Radio Teleprinter Group), then the major award they offer is the Quarter Century Award (QCA for short). The basic requirement for this award is to show evidence of two-way RTTY contacts with a mimimum of 25 different countries. Short wave listeners, of course, have their own section. Endorsements are available in steps of 25. For those of you who enjoy chasing DX, the contest is an ideal time. Very many stations come on the air just for the contests, and I have worked some very interesting RTTY stations while taking part in a contest that I most certainly would not have heard in the normal course of events.

As far as the HF contests go, or for that matter any RTTY operating, there are specific portions of the HF bands where one can find other RTTY stations. These are 3.590 MHz, 7.040 MHz, 14.090 MHz, 21.090 MHz and 28.090 MHz, plus or minus about 10 kHz; and since the rules of almost all the clubs say that a station can be counted if worked again on another band, (*e.g.* 14 MHz and 21 MHz) it is necessary to keep a checklist of the bands and the

stations worked on those bands, so that when the station appears a quick look will decide whether he is to be contacted or not. I daresay that in this computer age it is possible to have a running list for each band and just ask the computer if you have worked the station before on the band, but I am afraid that I use the old fashioned way of writing callsigns down!

When the contest has finished, there is more work to do. If you have been using a mechanical teleprinter, then all the information is on the paper, and only has to be copied from the paper to the log book, but if a computer aided station is used, the procedure possibly is slightly different, depending upon the make of micro and the program loaded into it. Some RTTY programs will automatically keep a check and you are able to get the information by keying instructions into the computer, but others may require different operations. But having got all the information ready, the next thing is to complete the sheets to send to the organising club. The final date for receipt of the logsheets is always quoted in the rules, and I suggest to you that you send off your logsheets as soon as you can, as time flies, and if you decide to use sea mail it can take quite some time to get to say, Australia. Contest logsheets and summary sheets are both printed by the RSGB and are self-explanatory as regards the entries.

An Exchange Points table is used in some contests to claim points according to the zone you work. We are zone 14 here and so if you worked a station in, say zone 14 also you could claim 2 points; if you worked a station in zone 3 then you could claim 26 points, and so on. There is a "Prefix — Country — Zone" list published by Geoff Watts editor of "DX News-Sheet", which gives all the zones applicable to the various prefixes, and I would think that this would be a necessary part of the 'equipment' you would require. See his advertisement in any issue of S. W.M.

I hope that I have given you a little insight into the world of contest operating in the RTTY mode. There is the excitement of the chase, hearing a rare one and waiting to get your chance to work him, and the satisfaction of having all your equipment in tip-top working condition for the event and the feeling that you yourself have achieved something worthwhile.... Good hunting!

# A Simple Diode Tester P. C. COLE, G3JFS

A LTHOUGH it is easy to test semiconductor diodes using the resistance range of a multimeter, this method soon becomes tedious if a lot of diodes are involved because of the need to concentrate on the movement of a fine meter needle. To overcome this problem a simple 'go-no go' tester, using light emitting diodes for indication, was built to the circuit shown in Fig. 1(a).

D1 and D2 are two standard red (for maximum clarity) LEDs connected back to back and fed from a six volt AC supply via a current limiting resistor R1. A 'good' diode connected to the test terminals will light only one of these LEDs, whereas a faulty diode will not light either LED if it is open circuit, or it will light up both if it is short circuit. This allows rapid testing of a large batch of diodes since it is only necessary to observe that just one LED lights up as a diode is connected to the test terminals; any other condition and the diode is immediately rejected.

Identification of the diode connections is also a simple matter. D1 will light up if the test diode cathode is connected to terminal A, or D2 will light up if the cathode is to terminal B. If D1 and D2 are mounted above terminals A and B respectively as shown in Fig. 1(b), then the LED which lights up will indicate the terminal that is joined to the cathode of the diode. This test is particularly useful for finding the cathode and anode of some miniature diodes and LEDs which are not always clearly marked.

A 6 volt supply was chosen for convenience but other voltages

Table of ValuesFig. 1(a)				
R1 = 100R, ½-watt (for 6.3V supply) D1, D2 = standard Red LEDs	<ul> <li>T1 = miniature mains transformer, secondary loading approx.</li> <li>50mA</li> <li>F1 = 500mA fuse</li> </ul>			

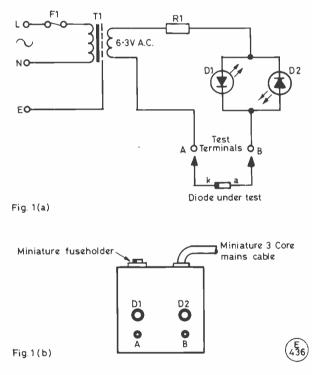


Fig. l(a). The circuit diagram of the diode tester. With a 'good' diode connected to the test terminals as shown, LED D1 will light. Fig. l(b). Panel layout of the diode tester. The components may be assembled in a small plastic case that is large enough to hold the transformer. Using the suggested layout, the LED which lights up will be the one above the test terminal going to the cathode of the diode under test.

up to about 15 volts may be used if the value of R1 is changed. R1 should be chosen so that the LEDs are not over-run when terminals A and B are shorted together as this is when the LEDs will dissipate the most power. The value could be calculated but in practice it is much simpler to select R1 by trial and error to achieve acceptable light levels.

In conclusion it can be said that the circuit performs its intended function very well. Note also that its usefulness can be further extended by connecting test probes to terminals A and B which will allow the unit to be used as a continuity tester.

# An Aerial Tuning Unit for the Yaesu FT-707 Transceiver

# IAN KEYSER, G3ROO

THERE have been many articles and comments in the amateur Press over the last thirty years discussing the Pros and cons of various designs of ATU. In the end it boils down to the fact that, if properly designed, they all do a very similar job, namely impedance matching and removing unwanted reactance. There are other factors, such as harmonic attenuation, which might be an advantage, but when used with a properly designed transmitter these are not important. Far more important is the ability to be able to construct the component parts for the ATU, such as variable inductors and high voltage variable capacitors, which are grossly overpriced on the surplus market.

Problems in locating suitable switches for ATU's are renowned! We have two conflicting requirements, multi position and small size. After years of looking I have never found a suitable unit and so resigned myself to having to build one. At first this might seem a daunting prospect, but providing suitable tools are available, and these are fairly common, it is not difficult at all. Requirements in tools are a set of drills, taps, dividers, and a pillar drill. A *Black and Decker* unit is sufficient as all we need to be able to do is to drill vertical holes. The base material we use for the switch assembly is perspex. A good source of offcuts are sign makers, although they use most of their offcuts for making letters; however, if my local firm is anything to go by they will part with suitable pieces. To help them help you it is advisable to know exactly what you want before you go to see them, otherwise you can waste a lot of their time and lose their assistance.

# Construction

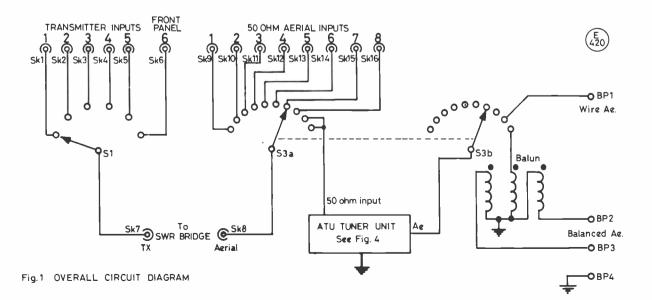
The switch is built on a  $3\frac{1}{-inch}$  square of perspex  $\frac{1}{-inch}$  thick, *see* Fig. 2. First check that it *is* square and then using diagonals mark the exact centre with a scribe. Using the dividers scribe a circle of  $2\frac{1}{4}$  diameter abut this centre point. The next job is to divide the circumference into 28 equal segments of about  $\frac{1}{4}$ -inch. This is done by halving the angles subtended by the

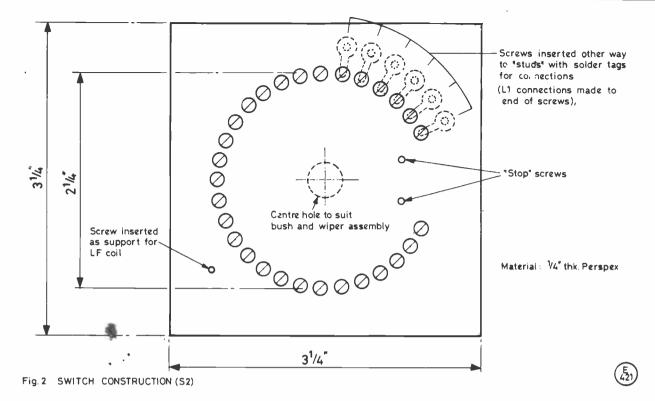
diagonals and then subdividing the resulting angles. Having done this, use the pillar drill with a 1/32-inch bit to drill through the perspex at the 29 marks, plus the centre mark, being as accurate as possible. Now redrill the circumference holes with a 6BA tapping drill. The reason for doing this in two operations is that it is far more easy to drill accurately with a small diameter drill; the larger drill will then follow the pilot hole.

Now comes the boring job of tapping all the holes. It takes time so be prepared, and ensure that the tap is kept perpendicular to the plane of the perspex.

Having done that we turn our attention to the wiper and shaft, and a touch of vandalism is the order of the day here! Sort out some old potentiometers from the junk box and commence to pull them apart, what we are looking for is a shaft and bush with a plastic insulator firmly attached to the end of the shaft. You might be lucky and find that the wiper attached to the shaft is suitable for the new switch, though this will more likely be the case if you have opened one of the older wirewound units. If not, it will be necessary to make a wiper similar to that in Fig. 3. Your version will perhaps need different fixing lugs, but that will be evident when you study the unit. The wiper is then 'creased' along its length to make it more rigid. A suitable material for the wiper is thin brass or bronze shim available from the local model shop.

The studs are made of 1<sup>1</sup>/4" round head brass 6BA screws, and these make suitable fixing for the toriods later. Insert these in the holes around the circumference (about 330 degrees). Now fit the bush and shaft, with wiper attached, into the centre hole, having enlarged it sufficiently. Check that the wiper makes firm contact with the screw heads, bending it slightly if it does not. As the shaft is rotated it might be considered that the action is a little hard, and a way around this is to carefully flatten the heads of the screws with a file having removed the wiper and shaft assembly. It is now necessary to drill the perspex in two places to fix 'stops' for the wiper to butt against at each end of the travel; these can be seen in Fig. 2, and the photographs.







Now we come to the inductors. These are wound on dust iron rings to increase the inductance and reduce the size. There are other advantages in using toroids, the principle ones being the lack of external magnetic fields and the fact that we do not have to find decent coil formers. The lack of external field gives us the advantage of being able to house the ATU in a much smaller box than otherwise, something that is important if the unit is to look right alongside the FT-707. The wire we use has to be firm enough to stay in place when wound onto the ring, but not too hard to wind through the hole, I found that 18 s.w.g. is a suitable gauge and being fairly thick reduces resistance loss. The toroid, by increasing the inductance per turn, helps with resistance loss considerably and helps the pocket, too, by reducing the amount of wire needed — and with the price of copper wire these days that is no mean achievement!

L1 consists of 33 turns of wire tightly wound on to a toroid, and this is used on the HF bands. L2 consists of 28 turns of wire and is used in series with L1 for the 160 and 80 metre bands. Having wound these toroids, the side that is going to be tapped should be rubbed over with fine sandpaper to remove the enamel insulation. The coil is then placed in position on the switch assembly and a few temporary taps made to hold it in place. It is then an easy job to make the correct taps as in Fig. 4. Having done that turn the switch assembly over and connect L2 into circuit in the same way. This is not quite so easy as there are only six connections and the coil does not like to stay in place, so I have included another screw on the other side of the toroid to act as an anchor; this tap is not used electrically, only to support the toroid.


As will be seen in the photographs the variable capacitors are also mounted on a perspex sheet which has been attached to the switch assembly. These capacitors were found at one of the rallies, and have been seen many times at other functions fairly cheaply. Many people make the mistake that very high voltages are developed in ATUs, but this is not really the case and a spacing between the capacitors greater than 1mm. will be adequate in most cases with 100 watts (I have even used old broadcast capacitors with great success in the past). A flash-over is not the end, and if terminated quickly it is unlikely that any permanent damage will be caused. It is necessary to insulate the shafts of the capacitor from ground and for this I used flexible couplers and




Showing L1 mounted on studs



Tuner module of the FT-707 ATU





Side view and back drop of the ATU

slow-motion drives to make tuning easy. To make the whole assembly look more tidy I unbolted one side of the couplers and removed the shaft fixing-bush by drilling off the turnover, then I soldered the leaf directly to the back of the slow-motion drive; this also has the effect of reducing the overall length of the capacitor assembly.

Showing flexible drive leaf soldered to the slow-motion

drive

The balun is fairly simple to construct and is wound on a piece

of ferrite salvaged from an old trannie radio. With a file mark a line around the piece of rod and about three inches from the end, then with a sharp tap with the side of the file the rod should snap along the file line. Now take three pieces of 16 s.w.g. enamelled wire about 15 inches long and wind six to eight turns trifilar on the rod. By that I mean all three side-by-side; this is a little difficult, but I get around it by binding the start of the windings with cotton

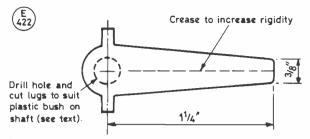


Fig.3 Replacement brass or bronze wiper

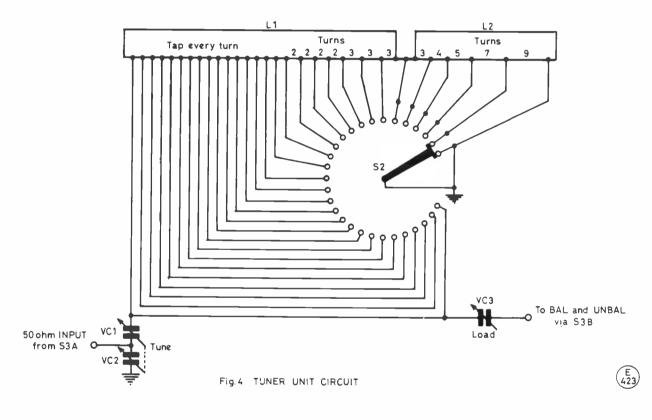
and then coating the binding with *Araldite* and leave to set. Then do the windings and bind the end with cotton without letting go. If all goes well and it does not slip coat the lot with *Araldite* and set aside. When hard, wire as shown in Fig. 1, the dots on the diagram signify the start of each winding.

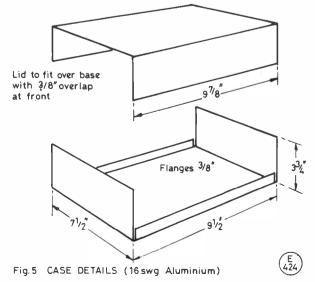
The switches are standard 'Makaswitch' units which I had in the junk box and have not caused any problems since the unit was built over a year ago. The voltages are acceptable in nearly all the switch positions but there might be a problem on the wafer that switches the output of the tuner unit. If a better quality wafer is available it should be used in this position.

While on the subject of making components, especially for ATUs, it is well worth looking around at rallies for capacitors that have been constructed by bolting the parts together. These can be dismantled and the parts rebuilt into a suitable unit for the job in hand. New end plates, if needed, can be fashioned from perspex,

# Table of Values

L1 = 33 turns, 18 swg, on T-150-2 BP1 to BP4 = insulated binding posts L2 = 28 turns, 18 swg, on T-150-2 S1 = 1-pole, 6-way VC1, VC2, VC3 = 500 pF airspaced S3 = 2-pole, 10-way Sk1 to Sk16 = SO-259 Balun = see text





and washers can be used to increase the spacing between the plates. At the VHF Convention last year there were large capacitors on sale for £2 which could very easily have been rebuilt into 500pF capacitors suitable for the full maximum legal power at a fraction of the price of a ready-built unit.

### Conclusion

The unit has been in use now for over a year and has proved very useful, especially with the signal generator plugged in the back (beware of going on transmit while switched to this position otherwise the attenuator in your signal generator will need some work on it!) and the socket on the front panel. It saves a lot of time changing plugs while testing a new piece of equipment. The tuner section has coped with many a random piece of wire and a good SWR has always been obtainable. The balun will cope with feed impedances of up to a few thousand ohms but does tend to get a little warm. If during use the SWR suddenly goes 'off the scale' this is due to overheating and steps must be made to reduce the impedance of the feeder.

Metalwork for this unit is available from H. L. Smith, 287-289 Edgware Road, London W2.

# Concrete Base Design for Self-Supporting Masts, Part 2

# D. J. REYNOLDS, G3ZPF

# **Proper Compaction**

T is no use simply dumping the concrete into the hole, and hoping that will suffice. Concrete needs to be compacted properly if it is to last any time, but again the quantities involved can present a daunting task if the normal DIY techniques are used. Contact the local plant hire firm and hire a "concrete vibrator", or "poker" as it is sometimes called. A small compressor activates a mechanical vibrator within a steel tube, and the steel tube is dropped repeatedly into the concrete as it is poured. It might not sound much in writing, but is extremely effective and saves one hell of a lot of effort. It is also a fairly light job if the XYL suddenly feels enthusiastic.

When dealing with large amounts of concrete swirling about in a hole, it is surprising just how much sideways pressure can be exerted on the 'cast-in' section of the mast, which has to be *very* securely fixed vertically... if you intend it to remain that way.

Once the base is completed it will be advisable to cover the top surface with polythene or damp hessian on a hot day, to prevent the concrete drying out too quickly and producing surface cracking. On very cold days it pays to cover the top surface to keep any frost off the concrete until it has hardened, although few readers would contemplate aerial farming in the depths of winter.

As mentioned previously there is an initial set of concrete which will occur some minutes after placing, and after which the concrete should not be reworked. Following that the main hardening process begins, with the concrete attaining about  $\frac{2}{3}$  of its design strength after seven days. The full design strength is not usually attained until after 28 days, so there is plenty of time to recover from the exertion of concreting before the tower goes up.

# Calculations

So much for the practicalities of casting the concrete base, but the size has to be worked out first, and that involves a little maths. As with previous sections the theory will be minimised, and formulae presented as 'mathematical tools' to be manipulated as a means to an end. This approach may be criticised by purists, but the author would only point out that it is not necessary to understand the complex equations of physics behind the common lump hammer in order to feel the pain as it accidentally hits your thumb. Amateurs are gradually coming to terms with extremely

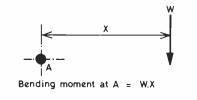


Fig.10

Fig. 10. A bending moment is the twisting effect caused by a force at some distance from (but connected to) the point under consideration.

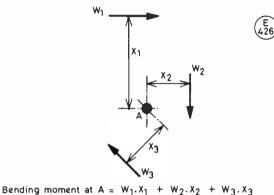


Fig. 11

Fig. 11. Where several forces are acting, the total bending moment is simply the sum of the individual moments. Note that distances are measured perpendicularly from the line of action of the force.

complicated ICs as just 40-pin components, with little or no idea of their innards, and for the odd occasion the formulae here will be needed it seems pointless to churn out pages of proofs.

#### Resultants

It has already been pointed out in a previous article that a bending moment is equal to a force multiplied by its distance from the point being acted upon, as illustrated in Fig. 10 for reference. Where several forces exist then the total moment is simply the algebraic sum of each of the individual moments (Fig. 11)

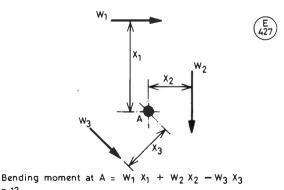




Fig. 12. Where some of the forces are acting in opposition to others it is necessary to ensure that they are subtracted. To avoid confusion it is best to adopt an arbitrary sign convention; say, clockwise moments are positive — or whatever.

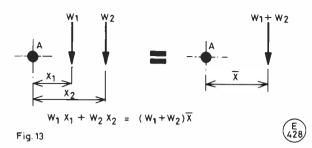


Fig. 13. This illustrates the principle of a resultant. See text for details.

although care must be taken in case some of the forces oppose others, as outlined in Fig. 12.

Obviously if  $W_3$ ,  $X_3$  is greater than the sum of the other two moments then the formula of Fig. 12 will give a negative answer, but this simply means that the net twisting effect will be in the direction of  $W_1$  rather than  $W_1$  and  $W_2$ . It is useful to adopt a 'sign convention' when dealing with bending moments and loads, such as clockwise moments = + ve, and downward forces =+ ve. In this way the sign of the answer will instantly tell the direction without fear of confusion.

The total effect of the individual moments is referred to as the 'resultant' bending moment, and can be expressed in terms of the sum of the individual forces causing the moments, multiplied by the distance to the 'resultant line-of-action' as shown in Fig. 13. Note how the distance to the line of action is referred to by a letter with a line over it, which in our case would be referred to as 'bar-X'. Readers need not adopt any special notation for the distance. but it does make it stand out from the rest.

# Shifting the Centre-of-Gravity

The same technique can be applied to a base where we have an overturning moment plus vertical loads. In Fig. 14 the overturning moment is from the wind forces acting about point 'A', and this is resisted by the 'restoring' moments generated by the self weights of the mast plus the base acting in the opposite direction. There are two things to check out here, the first being that the restoring moments are at least twice the magnitude of the overturning moment, to give a factor of safety of two against the base simply toppling over. The second thing to find is the position of the resultant line-of-action in order that the ground pressures under the base may be checked. Here the case is slightly different to those previously explained as the bending moment is not caused

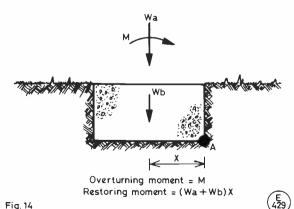




Fig. 14. The combined self-weights of the aerial-plus-base resist the overturning moment caused by the wind. The restoring moment should be at least twice the overturning moment to give an adequate factor of safety.

by the vertical loads. Nevertheless it is possible to express the resultant in terms of the vertical loads but shifted slightly from the centreline of the base.

The way to look at this is to understand that the action of the bending moment is to cause a shift in the centre-of-gravity of the base away from the centreline, which in turn causes an uneven pressure distribution under the base. For those that need to know, the line-of-action of the resultant actually passes through the centre-of-gravity of the pressure diagram (phew) but we are straying into deeper waters there.

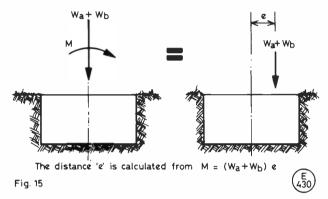


Fig. 15. The principle of resultants applied to a mast base as a preliminary step towards determining the distribution and magnitude of the bearing pressures under the base.

The distance 'e' is calculated from  $M = (W_a + W_b)$ .e and it can be shown that once 'e' is greater than one-sixth of the length (or breadth) of the base then the pressure along the upwind side of the base goes 'below' zero, and the pressure diagram changes from that shown in Fig. 6 to that in Fig. 7.

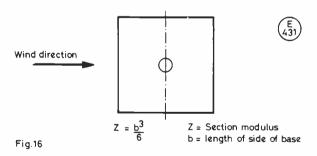


Fig. 16. Plan view of base showing the section modulus for a wind direction at right-angles to one of the sides of the base.

When the direction of the moment is relatively constant, as in the structural frames of buildings, then providing the S.G.B.P. is not exceeded then 'tension' under a base is acceptable. In the case of a mast base the wind direction changes frequently, as does the magnitude of the moment it delivers. Any base that lifts slightly at one edge could then rock very slightly, so it is better for mast bases to make the length and breadth (which will be the same) large enough to ensure that 'e' never exceeds one-sixth of either, but

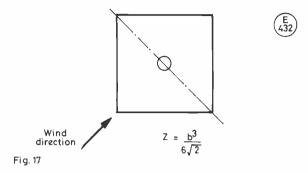


Fig. 17. The section modulus of a square section 'bending' about a diagonal is less than that about its perpendicular axes. This smaller value must be taken as the wind forces can come from any direction.

keep in mind that the depth must be a minimum of half the side length.

Given the above situation then the pressures under the base can be determined from:  $p_{max} = \frac{W}{A} + \frac{W.e}{Z} \qquad \text{where:} \quad W = W_a + W_b$ e = eccentricity

$$p_{min} = \frac{W}{A} - \frac{W.e}{Z}$$

$$A = plan area of base$$

$$Z = section modulus of base$$
(when viewed on plan)

Fig. 16 shows the plan view of a base with the value of Z for the wind direction shown. Unfortunately the wind does not always blow at right angles to one of the sides of the base, and unless bent about one of its normal axes the 'Z' for a square section is not as shown. The value of Z will be at a minimum when the wind blows at  $45^{\circ}$  to the base, as shown in Fig. 17, and this is the limiting condition as the smaller the value of Z then the higher the pressures under the base for a given loading condition. All that then remains to be done is to calculate the maximum pressures under the base, and check that it is less than the S.G.B.P. but if it is higher then choose a slightly larger base size and try again.

# **Sidewall Pressures**

Some readers may well be wondering why the soil pressures on the downwind side face of the base were not considered as contributing to the overall stability since as Fig. 18 shows, there would appear to be an advantage in doing so. There are two main reasons for why it was neglected, the first being that the soil around the sides of the base will have been disturbed during the process of digging the hole and it is very unlikely that it will have been compacted to anything like its former strength. Even if it were fully compacted the maximum pressures would be exerted at

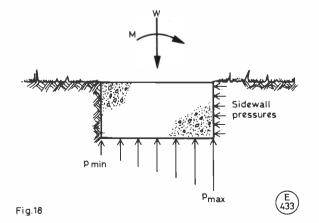


Fig. 18. Sidewall pressures must be neglected when determining the stability of the base. See text for details.

the surface, and the vulnerability of soil near the surface to weather variations has already been discussed. One good downpour would soften the soil at the surface so much that its S.G.B.P. would soon be reduced to zero.

Although the disturbed soil is enclosed by intact soil all around it the base would need to compress the soil locally to bear upon it, which implies that the base will have to tilt very slightly from the vertical. As with the case of 'tension' under the base, cyclic windloads would cause it to rock about and open up vertical cracks in the soil around the edges of the base. Fig. 19 illustrates this situation, and shows the ingress of rainwater which could percolate down to the bottom level of the base and soften the soil there.

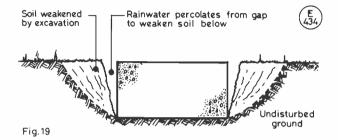


Fig. 19. If sidewall pressures were relied upon, the base would rock and open up gaps around the edges of the base. As the gaps widened rainwater would percolate down to the base of the foundations and weaken the soil beneath the base.

### **The Design Process**

The system is far simpler than it first appears, and can be summed up in the following steps:—

- (i) Determine loads from aerial and mast, etc.
- (ii) Determine bending moment due to wind.
- (iii) Determine the S.G.B.P: for the soil.
- (iv) Choose a base size and calculate its weight. (concrete =  $22 \text{ kN/m}^3$ )
- (v) Calculate 'e'. If greater than one-sixth, repeat from (iv),
- (vi) Check that restoring moments are at least twice the overturning.
- (vii) Check that the S.G.B.P. is not exceeded.

As with the design of the mast itself, it is necessary to firstly guesstimate a size and then check through to see if it is adequate. Note that the wind moment at the base of the mast will be less than the wind moment about the bottom of the base. The latter must be used to determine soil pressures, and is larger because the depth of the base adds to the lever arm of the wind moment.

That about winds up the theoretical design of an aerial, mast, and base for a given height and windspeed. Although it is quite straight-forward once some experience is gained, the author can well imagine that is seems fairly hairy for the complete tyro, especially those not too adept at maths. Since lessons seem best learned by example it is intended to produce some worked examples to demonstrate the technique, and give some ideas on practical details and connections. It would be quite possible to write a computer program to take out all of the brain strain, and the author may well do this if sufficient interest exists.

As with all previous sections every effort has been made to ensure that the information presented is accurate, but the author accepts no liability for the consequences of it being used. Purists may well wince at the brutal simplifications which have been made, but the savings gained on smaller installations by a rigorous analysis would hardly be worth the effort and would undoubtedly discourage readers from doing it.

# **COMMUNICATION and DX NEWS**

\_\_\_ E. P. Essery, G3KFE

"HIS has been a very thin month indeed, for reports (no doubt Christmas has something to do with that!) and also conditions. A point of interest that has arisen is the noticeable way in which Top Band has been so poor; this rather goes to indicate that the old idea that when the sunspots are down, conditions on the low bands perk up, is just so much hooey. Most likely, what in fact one observes is the reverse of the ten-metre thing: on Ten there is propagation but usually no one there to take advantage of it, while on Top Band there is a rise in activity as people find the high bands dead - but there isn't much real DX amongst the increased activity. Now for someone to shoot me down!

# **The Bands**

At the beginning of 1984, the sunspot situation was far better than it had any right to be, but through the year it progressively fell away to the point where, in October, it was some 40% lower than one would have expected: this refers to the monthly means, and is much more indicative of the true state than the sixmonthly smoothed numbers, which in fact have kept pretty well on course. The last few days have seen — or so it appears to the writer — a slight hint of an improvement, which would be mighty welcome if it were sustained.

# **Top Band**

G6CJ has been active on the band, of course, but says he finds the band comes to a peak at a useless hour for those of us who have to go to work!

At G4AAW (Maidstone) the CW got out to 1A0KM (QSL via I0MGM), HV2VO (via 12BBJ), HZ1AB (via K8PVD), JW0EQ (via LA5NM), TF TF3XUU/8, UA9KAA, 3KG, UG6GAW, UM8MU, VE1ASJ, VE3EK, KA1PE, W1RR, W1PL, W1CF, W2LT, KT3M, and W4DR. Peter also notes that there is a new spot in use for simplex operation around 1950 kHz, where G3SZA and OH5NQ have already been heard working W6 and W7s. The point about this one is that it is a lot quieter in the States than the lower end of the band.

Next we have G2HKU (Sheppey) who found conditions very wobbly — from reasonable to ugh! SSB on Top Band located I1BSN, PA0PN, and DJ7SR, while the CW dealt with Y23WA, DF9BW, F8IH/EA3, EA3VY, OK1DIJ, DL6HN, W4BT, HZ1AB, TF3AB, VE1ZZ, K2VV, OZ7YY, W2JB, OE3REB, JW0EQ, I4NEC, OE2JKN, OE5KE, K8CCV, W1RR, OE1KM, SP3AGE, I2UBI, EA5CF, SM5DFF, EI0CZ; a larger crop than usual for Ted.

G3BDO (Hastings) started his letter by some philosophising on the subject of propagation knowledge; John feels strongly that the text-books are very hazy about the way propagation occurs on Top Band, and to a degree on Eighty too. However, to the meat of his report: G3BDO worked seven W1s, five W2s, eight W3s, four W4s, three in W5, all in Arkansas, seven W8s, and a couple in W0, most being hooked between 0700 and 0800, but a few at their sunset. VE1BVL, VE1ZZ, VE3EK were all worked at their sunset, and VE3MFA at the morning opening, all on CW; the SSB was used for KB3AF and WA3EUL and John was also able to help G4LMZ get over for the first time. Other DX heard on the band, and raised, included HV2VO and 1A0KM both taken on CW and phone, EA8QO, T77C, 9H1ED, TF3SZ, JW0EQ, HZ1AB twice, UA6UF/R for a little mystery, and by no means least UA0AG for a new prefix. On a different tack, John is still working on the problem of clicks, but reckons he doesn't know how one can fit any more filtering to his Corsair's fancy keying system, and lets out a gentle sigh for the departed days of cathode keying!

Next we have G4KKI (Swinton) who runs a PW 'Dart' rig on Top Band and Eighty; the HF rig is reduced to its component parts for the moment waiting for a rebuild. Up aloft there is a half-size G5RV, feeders strapped and fed against the central heating system as an earth on 160 and 80 metres. That sounds like a very good reason for going outside and expending a lot of time on earthing system improvements! Anyway, be that as it may, this set-up got out to G4ZCN, G4LMZ, G4WQD, G4ONG, G3RYU, G3RXH; all these were on DSB, while the CW signal managed DL9KZ, and G3PFZ. On a totally different tack, Bill asks if anyone knows of any worthwhile modifications to the Lowe SRX-30 receiver which is the station receiver at G4KKI — anyone with any useful information or references, please send them to your scribe, addressed c/o "CDXN", and we'll pass them on.

Finally, we have the regular twiceannual letter from SWL D. A. Whitaker (Harrogate). David says it's only a small offering this time as it is too b..... cold in the shack to play amateur radio. Nonetheless, David heard T77V at 2200z, UG6GAW at 0152, VE3GAS at 0230, VE3KQS at 0413, 4U1ITU at 2228, and 4X4NJ at 0229z. On the night the VEs were heard, the whole band from 1835 up above 1.9 MHz was full of W local QSOs, one indeed on top of a Russian QSO and obviously quite oblivious of each other.

# **Ten Metres**

Nice to hear again from GW4BLE (Newport, Gwent) after a long gap. Steve was not all that active in 1984 owing to a gale that brought down his Versatower and beam, now replaced by a new one topped with a TH5 beam. As for the DX, Steve has topped the magic 300, but is keeping his hand in by filling in the gaps on each band, and a little contesting as time permits. The last one was the ARRL 28 MHz contest, December 8/9, during which the following were worked: A22ME, CE5EMZ, CE3DNP, CE6EZ, EAs, EA6, EA8, Fs, HG, Y23s, TU2ID, KG4DX, ZP5JCY, ZF2AG, PYs, ZD7BJ, ZS3BI, ZS6s, L2X (from LU), TI1C, 3X4EX, 5L2AK, 5B4DN, Z23JO, and 4X4FR. There was a total of 52 multipliers, including twenty from North America, via an opening between 1815-1900z on the Saturday and another, longer one, between 1450z and 1645z on the Sunday. A fine effort at this stage in the sunspot cycle.

G3NOF (Yeovil) is a pretty consistent monitor of the band, but he says he only heard signals twice; on December 9 there was some YU and GW, and on December 23 EA8. Otherwise — Nix!

"Abysmal" is the way Tony at G4HZW describes it; one or two openings to Africa were present if the beacons were audible, but no actual real live signals to exchange reports with! A Sporadic-E opening was noted on December 18 and gave I, YU, DL, HG; and during the contest there was EA, LU4US and CT2FH — though Tony missed the openings mentioned by GW4BLE, hence much wailing and gnashing of teeth.

# **DX** News Sheet

After Geoff Watts retired, DX News Sheet was carried on by G3ZAY and G3XTT, who did a fine job; however, work is the curse of the DX-ing classes, as ever, and so we now find ourselves under the editorship of Bren, G4DYO, who already, in his first issue, indicates the value of a sense of humour — his "DX Review of 1984" was quite hilarious but nonetheless factual. Thanks to G3ZAY and G3XTT, and good wishes to the future success of *DXNS* under G4DYO.

# Here & There

First some points from *DXNS* issues of late. The question of A61AA's validity was called into question rather strongly by the *DX Bulletin* of K1TN in mid-December; however, G4DYO spoke to Des, G3LCS, while the latter was on leave, and the indications are that documentation has gone off to ARRL. Additionally, a Trio TS-930s has been ordered with a view to some CW operation when G3LCS gets back to A61AA towards the end of January.

The VR6 YLs will outnumber the OMs shortly, when Betty, WD9GQV arrives, with her callsign allocated as VR6BR, and QSL Manager KA9W. Local licensees of course are VR6TC, Tom Christian and VR6KY Kari.

That 3Y0AA effort was, as we had thought, too close to target for a 1985 operation window, so the date now goes back to Jan-March in 1986.

Those still in need of South Sandwich could do worse than take note that the Russians are putting a base into the area, called "Progress", and amateur operation under the call 4K11 will occur in some months' time once they have settled down.

XU1SS is quite possibly finished by the time this reaches the bookstalls; the latest news we have is that the area is under heavy attack and the station may have to close down.

Turning to *The DX Bulletin*, only two copies have reached us this month, neither post-dating Christmas, so *TDXB* is for once in the nature of a broken reed. However it does mention that KA4SBE/SU QSLs are now considered O.K. by the DXCC, after October 1, and also notes how elusive 5R8AL is, particularly for the Europeans, and quotes *DX Report* as indicating he doesn't have permission for Eighty.

# Eighty

This is the band where *anything* can happen, from the CW and SSB DX found at the ends of the band, right to the rabbittings-on found among the pundits inhabiting the middle of the band! Some of the latter have the saving grace of being at least entertaining!

G3ZPF (Kingswinford) found a couple of new ones by way of A92P and 6Y5MJ on SSB, while 6Y5IC was at last nailed down after a couple of near-misses; on the other hand, H181H and XE1VIC slipped through the 'ZPF fingers. Something a little out of the ordinary was KV9S heard as late as 1000z working Stateside stations and quite oblivious of the Europeans hearing him. Otherwise it was all EU and U.S.A. worked, and no aerials up as yet for any other band.

G4NOZ (Colchester) says he is surprised

how rewarding this band can be for the early-morning operator; at 0530z on the morning of December 23, W2HCW, K3HBK, KB1BE, N4RJ were all exchanging reports with the Europeans, and UA2FO in Leningrad was getting good reports from ZL1BXA.

The eighty-metre SSB report from D. A. Whitaker showed OA4OS (0725z), FM7CL (0749), W6RDL (0800), 6Y5NR (0806), YB0JH (2115), VP2MR (0744), ZP5JAL (0800), A92EB (2216), PZ1AC (0037), HH2MC (0749), VK3RI (1900), PY7ZZ (2121), VK6LK (2126), 6Y5IC (2248), 3X4EX (2332), N6ATS (2338), FM7WD (2343), and OK4AWQ/MM in the Indian Ocean. A pity David never gives a hint of what he uses aloft and in the shack to winkle this sort of stuff out.

Just three watts of CW are available on Eighty to G4KKI, but Bill managed to work DL9YA, G3MRP, and these QRP stations; G3RJV, G4EZF who was also with an indoor aerial, GM3OXX/A, G8QM, G4BUE, and G4KKG. Sounds as though Bill is after working all the G-QRP Club members!

"CDXN" deadlines for the next three months:

March issue—January 31st April issue—March 7th May issue—April 4th Be sure to note these dates

G3BDQ found himself on the band between 1945 and 2030z in the evenings and worked 9M2CO and JA6IEL on SSB — the latter 'for real' and not by way of a list. However, some 30 minutes earlier John heard someone on the list op, and he was saying ''stand by for G3BDQ'', then ''go ahead G3BDQ'' — all before G3BDQ had radiated *any* RF. Cue for G3BDQ to transmit saying ''this is the *real* G3BDQ'' and enjoying the stunned silence which resulted. On the key, John made it to UA9CPC, UA9CEI, and UA9MBO.

At G2HKU the activity on the band was CW, to TF3CU, K1ZZ, and W2BA.

Finally on this band we have the regular G2NJ report, from Peterborough. Nick noted, as in previous Decembers, the Europeans and Russians working JAs in the early afternoons, when the JAs were quite inaudible here. The outstanding signal among these was UR1RWX, Tallinn, who was heard to work ten JAs in the hour 1410-1510z. On December 10, an exceptional day, SM6CPY was working JA6YG, Sen. and was giving him a 569 report while being audible to G2NJ at RST449. Other contacts included F6GLF/MM, near Portugal, at 2047 one evening, and G2CNN, most unusually from his home OTH in Norfolk, passing on the gen that in January he is going to be at Brill for some weeks and therefore signing G2CNN/A with his HW-8 rig.

The TOPS CW Net for Europe on Sunday evenings, on 3534 kHz under G4GBG as controller, was joined by Lucia CT1YH, who previously held the call CR7LU before returning to her homeland. The Wednesday evening net, we hear, has also been graced by a YL, this time Marion, GW4TNH. This last net is on 3508 kHz between 1400 and 1600z, with GW6AQ as net controller.

# **Now Forty**

Just has to be the band you love to hate! Seriously, it seems to be either regarded with great affection by the ones who use it regularly, or downright hatred by the others!

Just one contact was made by G2HKU, namely VK2KM; this one was on CW.

Forty CW at G3BDQ was a matter of contacts with U18LBA, VK2KM, VK3MR, and VK3VJ.

D. A. Whitaker, from Harrogate, heard VK6IR, VK3AJJ, VK9XJ, 9K2EV, UG6GCC, FR0FLO, and UF6VAW; hearing the FR0 was maybe a consolation prize for not hooking him on Top Band!

## **New Bands**

Just a couple of reports this time. G3BDQ made one of his rare forays upon the band and came out clutching on to W3CS and W3ARK.

By way of *DX News Sheet* and others we hear that the SMs have now received permission to operate on all three of the new bands, from December 1 1984, so by the time this reaches you there should be quite a bit more activity.

G4UZN (Leeds) is a faithful reporter on these bands, which he describes as still uncharted territory. On 10 MHz, no DX was worked, but contacts were had on CW of course, with CT2FN, EA7BU, EI6BA, 4U1VIC, 4X6GP and some fifty Swedish stations. 18 MHz yielded CT1BSN, GJ3EML, and ISOLYN, with J37AE, VK, DL2GG/YV5, and lots of commercial stuff heard. As for 24 MHz, nothing has been heard on it, let alone worked!

# Fifteen

Very much a daylight band nowadays, and not too good at that. Therefore, not many reports either! G3KFE flipped the band switch to this band several times and was greeted by the sound of frying eggs on occasions, of washing-machine motor noises, and, on one memorable occasion a W1 at RST 339! However, it must be admitted that the band is not open much after dark, and we never get to the rig in daylight normally.

G3NOF thought the band very poor, too: unstable to a degree, subject to sudden fade-outs, and mostly closing by 1600z. The East Coast Ws were around from 14-1600; Africans 10-1200, and again 1500-1600, while a few VKs were noted, short path around 1000. In terms of SSB, contacts were made on G3NOF's favourite band, with A92P, FG7BM, FH8CB, FH8CR, HH2SD, J28DN, J28EF, J87BS (Mustique), K5OVC, TT8CW, VP8LP (Falkland Isles), VQ9YR, VK3PTS, VK6DU, VK6IR, East Coast Ws, W5VAW, ZS1EZ, ZS6CEA, 5X5GK, and 9L1CSIV.

All the way SSB was the word from G3BDQ, from his Hastings retreat, with VK6VB, VK6BA, VK6JH, 5H3MH (*ex*-VE5VJ we gather), and Z21BP.

#### Twenty

Also a rather poor display this time, although a bit more reliable than 21 MHz, and closing a bit later in the evening. For G3BDQ, CW was enough to get at UI8AHW, while SSB Phone accounted for VU2RX — Top Band addicts to note this station is trying for a Top Band temporary permit for January and February.

The band opens at around 0600z to G3NOF, usually dying around 1800z; the LP openings to VK have occured on most mornings but have been of short duration; and the short path has on occasion been open 1300-1600z. Africans were heard around 1600-1700z and East Coast W/VE from lunchtime till tea, with the W6sheard on the short path around 1500z. SSB contacts were made with C53FG, HV2VO, P29AF, VK2CU, VK6HQ, W2NQ/7, ZL2AUB, ZL2BKI, ZL2BBF, XL4IG/P, 1A0KM, 5H3HM, 5R8AL, and 6Y5NR.

Finally also from G3NOF a note that ZD8KM operates on most days; he starts at 1900z on 21075 kHz CW and moves 14052 kHz as conditions dictate. Also, G3KSK will be on as ZD8JP until June 1985, operating daily around 14200 kHz, from 1900z.

# Activity Period — New Bands

For the rest of the year, we propose the first weekend in each month as an Activity Period. The idea will be to come on and see who is around and who you can work; in no way a contest just a question of getting those who can to come on and give the band a whirl, especially 18 and 24 MHz; and to report what goes on to their favourite DX column. This proposal is being circulated to magazines on both sides of the Atlantic, and we hope for their support, too.

# Conclusion

The very early deadline for the next time is in the 'box' as usual, and is for the *arrival* of your letters, addressed as ever to your scribe, ''CDXN'' SHORT WAVE MAGAZINE, 34 High Street, Welwyn, Herts. AL6 9EQ. And, if you run across a ZA, then WFWL — work him first, worry later!

# • • • "Practically Yours" • •

# with GLEN ROSS, G8MWR

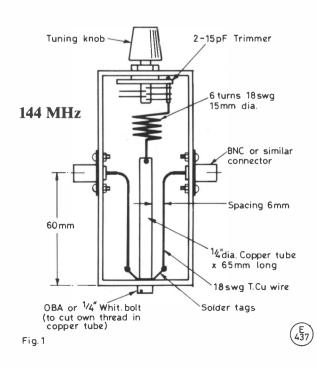
# Filters

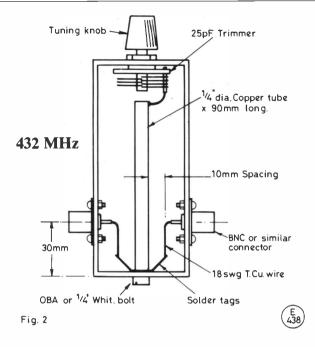
THIS month we will be looking at filters and some of the uses to which they can be put. Filters come in many shapes and sizes and are intended for a multiplicity of purposes ranging from near DC right up into the highest microwave bands. The purpose of a filter, put at its most basic level, is to either allow certain frequencies to pass unhindered (bandpass) or to block a range of frequencies (bandstop). As is normal, you do not get something for nothing and there is always a certain amount of loss, known as the insertion loss, associated with most filters. (A certain type known as an active filter and commonly used in audio applications, such as filtering RTTY tones, can exhibit a considerable stage gain, but they do not concern us here.) With care this loss can be kept to a minimum and is usually a small price to pay for the advantages that are to be obtained from the filter.

# **Using Filters**

One of the most obvious uses is to keep your signal out of your neighbour's TV receiver. Most of the problems are due to your signal 'blasting through' the TV receiver's front end. A suitable filter will allow the TV signals to pass but can attenuate your signal by as much as 60dB (reducing the level to a millionth of what it was).

A power meter will read all the power fed into it at whatever





frequency, due to the fact that it is a broad band device. If your rig or linear generates spurious harmonics then these will be added to your fundamental power and you will think you have plenty of output. If you put a bandpass filter in the lead to the power meter these spurious outputs will be attenuated and you will get a correct power reading.

The output of a local oscillator strip can be filtered to ensure a clean drive to the mixer system, so ensuring a reduction in unwanted signals in the receiver and an overall improvement in performance. The list is endless and only limited by your imagination. Possibly one of the best uses for a filter is in the aerial feeder of your rig. This will do two things, first it will ensure that

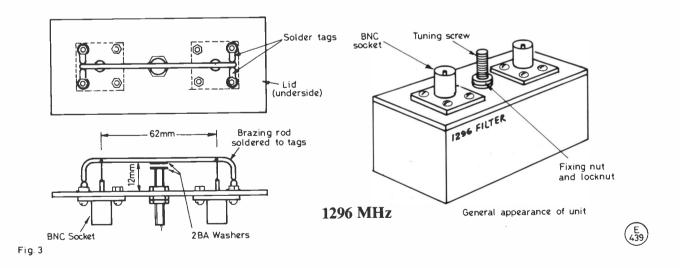
combination of them, depending on the purpose of the filter. The essential point for bandpass filters to cover the VHF bands is that the "Q" of the circuit should be very high so that the response drops off rapidly outside the bands. This entails care in the construction of the filters and the use of low-loss components. They should be built into well made boxes so as to reduce detuning due to movement of the components. Great attention should be given to really solid earthing; very high currents may flow at these points and, if the earthing is poor, the losses will be high.

# **Practical Filters**

Three filters will be described, one each for 145, 432 and 1296 MHz. Each one has a fairly wide tuning range with low insertion loss and moderate bandwidth; too tight a bandwidth can be a nuisance, involving retuning across the band. The 145 and 432 MHz units are of the quarter-wave type and the 1296 MHz filter shows the application of the half-wave system. From the designs shown it should be possible to make a unit for any frequency required.

# **Mechanical Details**

The units are built in standard diecast boxes, the lower frequency units in boxes of about 4.5 inches in length and 2 inches square, whilst the 1296 MHz filter is in a box about 1 inch square by 3.5 inches long. The actual construction will be apparent from the diagrams and there is little to comment on except to restate that *all* earths must be well made. The tuning capacitor for the 1296 unit is made from a tubular trimmer that has had the body broken away so as to leave only the mounting and the threaded rod onto which a 2BA washer is carefully soldered. A 2BA washer is also soldered to the centre of the tuning line to form the other plate of the capacitor. This is done by first fitting the washer to the tuning screw then cutting some lightweight card. Place the card between the two washers to form a sandwich and then screw the adjusting screw in until the whole assembly is firmly held together; now solder the washer to the rod and remove the card.



far less spurious energy reaches the aerial system to be radiated and, secondly, it will reduce the level of out-of-band signals reaching the receiver and so improve the blocking and crossmodulation performance.

# **Filter Components**

The filter consists of nothing more than a tuned circuit, or

# **Additional Use**

The two lower frequency units can be used as wavemeters. Apply the signal to be checked to one socket and connect a suitable diode and meter to the other one. Tune the filter until a peak is found on the meter. This will only be of use if the tuning control has been calibrated by using known frequencies, which is a fairly simple undertaking.

#### CONTEMPORARY BRIEFS . . .

**MAPLIN ELECTRONIC SUPPLIES LIMITED** claims to be the biggest retail supplier of electronics components in the U.K. If the size of the latest catalogue is any indication, then the company probably is. It is called the **Maplin 1985 Buyer's Guide to Electronic Components** and is in soft cover format 298×210mm and 21mm thick, weighing 0.74kg.

There are 29 sections alphabetically arranged from Aerials to Wound Components, with a final, 30th part called Miscellaneous. Apart from a 2m. "rubber duck" type, all the aerials are TV, FM and car radio ones and there is a wide range of hardware such as brackets, rotators, diplexers, sockets, etc. The Batteries stock includes all the popular sizes of zinccarbon, zinc-chloride, alkaline, silver-oxide, mercuric-oxide, zinc-air and NiCad types and chargers and holders are listed. The Books section is very extensive mainly dealing with computer literature. Each title is briefly described. A wide variety of Boxes in metal and plastic is listed, including diecast ones and some elegant equipment cases, together with many accessories. The Cables section lists mains, multicore, coaxial, ribbon and coiled types, plus cable grips, ties and sleeving.

The Capacitors section starts with a Capacitor Finder chart from 1.8pF to  $10,000\mu$ F in all the usual dielectrics and case forms. Some Jackson Bros. variables are listed, plus assorted trimmers and hardware. Crystals are included in this section. The short Communications part includes CB accessories, the only amateur radio item being a ten channel, 2m. scanning receiver. The Computers section features the Multitech MPF-1P, Z80 system with various peripherals and software for Atari, BBC, Dragon and Commodore machines.

The Connectors section is comprehensive listing everything from miniature PCB to 96-way edge connectors, BNC, UHF and N-type series and lots of system adaptors. In *Electrical Asseccories* are listed a range of household items for the D-I-Y home electrician. The *Hardware* section offers the usual metal and nylon nuts and bolts, screws, grommets, transfers and such.

The catalogue includes 31 pages of *Heathkit* products including an *IBM* compatible Personal Computer Kit in the £2,000 price bracket. The *Knobs* section is followed by *Microphones* of which there are many from cheap crystal lapel types, to expensive professional dynamic models. A range of stands is also listed. The *Opto-Electrical* section includes neons, filament lamps, LEDs, LCD displays, solar panels, Xenon and laser tubes and the *Panel Meters* pages cover analogue and digital instruments. The PCB section includes *Vero* products, breadboards, etching materials and aids, and transfers.

Projects and Modules occupy 57 pages covering hundreds of projects from simple audio preamplifiers to electronic organs and a £620 music synthesiser. There is a comprehensive *Resistors* section which includes a wide range of rotary and slider potentiometers in linear and logarithmic laws. The *Semiconductors* section runs to 91 pages and lists a huge range of discrete devices, TTL and CMOS ICs, memories and microprocessors, etc. There is a lot of very useful applications information in this section, too.

The Switches and Relays sections cover virtually everything from sub-miniature toggle switches to power relays, and wafer switches to alphanumeric keyboards. However, there are no co-axial relays listed. In the Test Gear part are digital and analogue meters, oscilloscopes and accessories. This is followed by Tools, from trimming tools to drill stands, soldering irons to video tape head cleaners. The Wound Components part lists various coil formers, chokes and a comprehensive range of toroidal mains transformers up to 500VA rating. There are sections, too, devoted to Musical and Effects, of prime interest to disco folk, and also Organ *Components*, while the *Miscellaneous* section even includes a blood pressure tester.

This latest **Maplin** catalogue is a sound investment and is available from the W. H. Smith shops, the shelf price being £1.35. All items are now priced on the page and the printed prices are valid till the end of February. Thereafter, quarterly updates will be available. There are **Maplin** shops in Westcliffe-on-Sea, Essex, London W.6, Manchester, Birmingham and Southampton, open Tuesday to Saturday. Some of the bulkier items like coaxial cable, are cheaper over the counter. The company's mail order operation is based in Rayleigh in Essex at P.O. Box 3, Rayleigh, Essex, SS6 8LR. The telephone number is 0702 554155, with additional numbers for retail sales, trade sales and Cashtel.

**D**ANESBURY INSTRUMENTS have sent the fourth edition of their catalogue of quality test gear and measuring instruments. It is a very nice 24 page list. The Company distributes products by U.K., U.S.A., Japanese, French, West German and Indian manufacturers. A very useful feature is a page of charts covering analogue and digital instruments, oscilloscopes, and signal sources giving instant indication of what is available. For example, if you need an LF function generator, in the Signal Sources chart you will find they list one covering 0.01 Hz to 10 MHz with sine, square and triangular wave outputs, internal and external AM and FM modulation and that "details are on page 17".

Among the hundreds of items listed are oscilloscopes by Hitachi and Bridage Scientific Instruments, hand-held and bench DMMs by Keighley, AOIP and Hitachi, and signal sources, bench PSUs, frequency counters, logic analysers, X-Y plotters and chart recorders by Unaohm, Thander, Rikadenki and Black Star. The Hitachi products carry a two year warranty with an MTBF — Minimum Time Before Failure target of 20,000 hours.

Prices are listed separately being those ruling at the time of despatch. **Danesbury Instruments**' head office is at 22 Parkway, Welwyn Garden City, Herts., England, AL8 6HG. The telephone number is 07073 38623, Telex no. 825633 OTSSB. The person to contact there is Managing Director Roy Gibbons. The Company also has sales offices in Kidderminster, Lancashire and Glasgow and delivery is quoted as, "normally ex-stock."

N.A.S.F.



Dr. Tim Thirst, G4CTT (left) of Eastern Communications, presenting one of two T.E.T. beams to Dr. Tim Cole, G4RHQ, of the Dunn Nutrition Unit, Cambridge. The beams were donated jointly by Eastern Communications and Amateur Electronics UK, for use by the Unit in their communications with Africa. photo: BBC East

# CLUBS ROUNDUP

**By** "Club Secretary"

A S many clubs have recently held their AGM, now is a good time for us to ask you all to check and be sure we have the name and address of the club's current Hon. Sec., including his post code, and with his telephone number given in the 'approved' fashion — namely ''Bloggsville (0123) 456789'' as the Post Office requests.

#### The Letters

Abergavenny & Nevill Hall foregather on Thursday evenings, in the room above Male Ward 2 at Pen-y-Fal Hospital, Abergavenny. The club specialises in RAE and Morse classes and provides a local examination centre — all the details from the Hon. Sec., — see Panel.

Tuesday, February 19 is the day for Acton, Brentford & Chiswick, when the group will be talking about the new 'Maidenhead Squares' system and their own personal views of it. The venue, as ever is Chiswick Town Hall, High Road, Chiswick.

The Antrim club is having a recruiting campaign, and any potential member, be he SWL or licensed amateur, is asked to get in touch, using the nice simple address of Antrim Radio Club, Box 3, Antrim. The next AGM is on March 11, but alas we don't have any current Hq. address details.

Still in GI, we turn to **Bangor**, where the date at the time of writing is February 1 at the Sands Hotel on Bangor's sea-front — but we understand they may have a visit lined up so it would seem a telephone call to the Hon. Sec. wouldn't come amiss.

Back on the mainland, and **Bath** — which means the "Englishcombe Inn", Englishcombe Lane, on alternate Wednesday evenings. For the latest dates try phoning the Hon. Sec. on Frome 63939.

Having just had their AGM, the **Biggin Hill** crowd is looking forward to February 19 and their RTTY demonstration, at St. Mark's Church Hall, Biggin Hill.

Still active is the **Bishops Stortford** set-up; the formal meeting is on the third Monday in each month, at the British Legion Club in Windhill; they also have an informal on the first Thursday of each month at the "Nag's Head" pub on the A120 Dunmow Road, next door to the Golf and Squash Club, in the saloon bar.

February for **Bolton** means the Horwich Leisure Centre, every Wednesday evening, with February 6 set apart for G3RJV to give his chat about QRP.

The Seven-Furlong Bar at Brighton Racecourse is the home these days of the **Brighton** club, every other Wednesday evening. More details on acitvities from the Hon. Sec., — *see* Panel.

The **Bristol** group has its Hq. at the YMCA, Park Road, Kingswood, where they are to be found every week. On February 5 they operate their GB2IST, while the club management meeting occurs on 12th. Club projects are featured on February 19, while on 26th they have a computer night and a VHF NFD discussion.

Now to **Bristol (Shirehampton)** who are also weekly, on Fridays at Twyford House, High Street, Shirehampton, from 7.30 to 9.30 p.m., they plan for a formal activity of some sort (talk, film, or whatever) on alternate weeks, and of course they have a club shack and rig for the other weeks too!

A year ago, **B.A.R.T.G.** represented some 100 members, all interested in RTTY; now they are hell-for-leather after 5000 members and of course are cashing in on the boom in the home computer, plus the interest in packet radio amd mailbox systems, all of which are germane to their club's constitution. Their magazine *Datacom* has now grown to be the best offering to cross

this desk, and we hope is they can keep it up!

At **Bromsgrove** there are two clubs; the one reporting this time is based on the British Legion club, Birmingham Road, and seems to be more interested in advising how democratic it is than in giving detailed programme. However, this method sometimes comes off, and so a visit could be well worth while — try the second and fourth Tuesday of the month.

Up to **Bury** now, and hence the Mosses Centre, Cecil Street, Bury; every Tuesday, with the second one each month as the formal — February 12 has a talk on OSCAR-10. But on Sunday 10th they have their Hamfest all day, with talk-in on S22 — the Mosses lies just three minutes from Junction 2 on the M66. More details on the latter event from G1BWN who is QTHR, or the Hon. Sec. — *see* Panel.

Cheltenham comes next and their amalgamation of some years ago seems to have gone from strength to strength; and nowadays they are to be found in the Stanton Room in Charlton Kings Library. However, there seems to be a hiccup in the quoted dates for February, so we must refer you to the Hon. Sec. for any correction; his details are in the Panel.

At **Cheshunt** the meetings are weekly at the Church Room, Church Lane Wormley, every Wednesday. February's natter evenings are on 13th and 27th; on February 6 Phil Ranner, G4ZCX, leads a discussion on the club project, and on 20th they have the inimitable G3AAJ to give them the word on AMSAT and its activities.

February 5 and 21 are the dates for **Chichester**; the former in the Long Room and the latter in the Green Room, at Fernleigh Centre, 40 North Street, Chichester.

On to **Colchester** and on February 7 they have G1DGQ talking about scale radio controlled models, while on 21st Norman Clarke will talk about the Royal National Lifeboat Institution. Both meetings, as always, at the Colchester Institute, Sheepen Road, Colchester.

The **Cornish Hq.** these days is the Church Hall, Treleigh, and it is there on February 7 that the club will sit down to a talk by G3VWK on AMTOR.

**Coventry** has come a long way since they had their own little place which was, as we recall, swept away as part of the rebuilding of the City's roads; nowadays they live at Baden-Powell House, 121 St. Nicholas Street, Radford, Coventry, and they are in session every Friday evening. February 1 is down for a talk by a crime prevention officer, and on 15th there is a film night. The two intervening weeks are, as usual, 'nights on the air'.

The **Crawley** crowd alternate informals at members' homes with their main meetings at Trinity Chuch Hall, Ifield on, by the look of it, the fourth Wednesday of each month. However, we would strongly suggest a check with the Hon. Sec. — see Panel for his details.

A familiar handwriting appears on the letter from **Crystal Palace**, and it tells us that February 16 is their Annual General Meeting and Club constructional contest. As usual the venue is at All Saints Church Parish Rooms, at the junction of Church Road and Beulah Hill, Upper Norwood, opposite the IBA mast which should make it easy enough to find!

At **Derby** the locals have the whole top floor at 119 Green Lane for their headquarters; they are to be found there every Wednesday evening, unless otherwise specified.

**Dudley** seems to have an odd date routine; we see February 4 for a committee and natter night, plus February 18 and February 25, both of which still unsettled as to programme when they wrote. Thus this group seems to go to three meetings a month. To double-check, contact the Hon. Sec. — see Panel.

No mistake with **Edgware** — the front page of the news-letter is covered in all the important details. They live at 145 Orange Hill Road, Burnt Oak, Edgware, and meet on the second and fourth Thursday of each month. February 14 is down for 'practical techniques' and on 28th they propose to put some slow CW on the air.

February 11 is the date for the Exeter group, at the Community Centre, St. Davids Hill, Exeter, for a talk "Introduction to

#### Names and Addresses of Club Secretaries reporting in this issue:

- ABERGAVENNY: D. F. Jones, GW3SSY, 80 Craesonen Parc, Abergavenny, Gwent NP7 6PE. (0873 78674)
- ACTON, BRENTFORD & CHISWICK: W. G. Dyer, G3GEH, 188 Gunnersbury Avenue, Acton, London W3 8LB. (01-992 3778) ANTRIM: Dr. D. Hutchinson, GI4FUM, 8 Oakglan, Greystone Road,
- Antrim, BT41.

BANGOR: S. Mackay, GI4OCK, 11 Dellmount Park, Bangor, BT20 4UA. (Bangor 54049) BATH: C. Ashley, G4UMN, 57 Stourbridge Drive, Frome, Somerset. (Frome

63639) BIGGIN HILL: I. Mitchell, G4NSD, Greenway Cottage, Tatsfield,

Westerham, TNI6 2BT. (*Tatsfield 376*) BISHOPS STORTFORD: S. Marmott, G6HKK, 31 Atherton End, Sawbridgeworth, Herts. CM21 0BS. (0279 724669)

- BOLTON: K . J. Pope, G6CGZ, 403 Derby Street, Bolton, Lancs. BL3 6LT.
- (0204 62443) BRIGHTON: P. Turner, G4IIL, Flat 6, 132 Marine Parade, Brighton, Sussex
- BN2 1DE. (Brighton 607737)
   BRISTOL: T. Rowe, G8NNU, 68 Cobourg Road, Montpelier, Bristol, Avon BS6 5HX. (Bristol 559398)
- BRISTOL (Shirehampton): R. G. Ford, G4GTD, 2 Jersey Avenue, St. Annes,
- Bristol BS4 4RA B.A.R.T.G .: I. Brothwell, G4EAN, 56 Arnot Hill Road, Arnold, Nottingham
- NG5 6LC

- BROMSGRÖVE: J. Rowlands, G4OJS, 70 Braces Lane, Marlbrook, Bromsgrove, Worcs. (021-445 3207)
   BURY: B. Tyldesley, G4TBT, 4 Colne Road, Burnley, Lancs. (Burnley 24254)
   CHELTENHAM: Mrs. G. Harnsworth, G6COH, 42 Leckhampton Road, Cheltenham, Glos. (Cheltenham 25162)
- CHESHUNT: R. Frisby, G4OAA, 2 Westfield Road, Hoddesdon, Herts. ENII 8QX
- CHICHESTER: T. M. Allen, G4ETU, 2 Hillside, West Stoke, Chichester, Sussex PO18 9BL

COLCHESTER: F. R. Howe, G3FIJ, 29 Kingswood Road, Colchester. (0206 70189)

CORNISH: N. Pascoe, G4USB, Bosuathick Farm, Constantine, Falmouth, Cornwall. (Falmouth 40367) COVENTRY: R. Tew, G4JDO, 4 Chetwode Close, Coventry CV5 9NA. (Coventry 73999)

CRAWLEY: D. L. Hill, G4IQM, 14 The Garrones, Worth, Crawley, W. Sussex RH104YT. (Crawley 882641)
 CRYSTAL PALACE: G. M. C. Stone, G3FZL, 11 Liphook Crescent, Control Control

- London SE23 3BN. (01-699 6940)
- DERBY: Mrs. J. Shardlow, G4EYM, 19 Portreath Drive, Darley Abbey, Derby DE3 2BJ. (0332 556875)
   DUDLEY: J. F. Tinsdale, G4NRA, 12 Digby Road, Kingswinford, W. Midlands DY6 7RP. (0384 278300)

- EDGWARE: J. Cobley, G4RMD, 4 Briars Close, Hatfield, Herts. (Hatfield 64342)
- EXETER: R. Tipper, G4KXR, 11 Chancel Court, Chancel Lane, Pinhoe, Exeter. (Exeter 68065)

FARNBOROUGH: P. Taylor, G4MBZ, 12 Dunbar Road, Paddock Hill, Frimley, Camberley, Surrey GU16 5UZ.FYLDE: H. Fenton, G8GG, 5 Cromer Road, St. Annes, Lytham St. Annes,

- Lancs. FY8 3HD.
- GLENROTHES: A. Givens, GM3YOR, 41 Veronica Crescent, Kirkcaldy, Fife KY1 2LH. (Kirkcaldy 200335)
- File KY1 2LH. (Kirkcalay 20035)
   G-QRP CLUB: Rev. G. C. Dobbs, G3RJV, 498 Manchester Road, Rochdale, Lancs. OL11 3HE. (Rochdale (0706) 31812)
   GREATER PETERBOROUGH: F. Brisley, G4NRJ, 27 Lady Lodge Drive, Orton Longueville, Peterborough, Cambs. (0733 231848)
   GRIMSBY: G. J. Smith, G4EBK, 6 Fenby Close, Gt. Grimsby, S. Humberside DN27 001

DN37 90J

- HAMBLETON: Dr. A. Wilson, G3MAE, 8 The Paddock, Appleton Wiske, Northallerton, N. Yorks. DL6 2BE. (Great Smeaton 530)
- HARROW: D. Atkins, G8XBZ, 25 Maxwell Close, Rickmansworth, Herts. (0923 779942)
   HASTINGS: D. Shirley, G4NVQ, 93 Alfred Road, Hastings, Sussex.
- (Hastings 420608)
   HAVERING: J. R. Gibbs, G4UQR, 40 Bridge Avenue, Upminster, Essex RM14 2LX. (Upminster 26904)

HEREFORD: F. E. G. Cox, 35 Thompson Place, Hereford. (Hereford 54064) IPSWICH: J. Tootill, G4IFF, 76 Fircroft Road, Ipswich, Suffolk IP1 6PX. (Ipswich (0473) 44047)

KIDDERMINSTER: A. F. Hartland, G8WOX, 22 Granville Crescent, Offmore Farm, Kidderminster. (Kidderminster 61584)

Amateur Televison."

February 13 is an equipment evening for the Farnborough group at their place in the Railway Enthusiasts' Club in Hawley Lane, Farnborough, with members favourites in evidence. February 27 is an Open Evening, laid on for RAE students locally and visitors.

Blackpool next, which means the Kite Club; their sub. is a combined one and gives them full membership of the Kite Club during normal opening hours, plus of course the comfortable club

- LOUGHBOROUGH: J. S. Smith, G4DZL, 91 Anson Road, Shepshed, Loughborough, Leics LE12 9PT. (Letters only)
   LOUGH ERNE: C. Corderoy, GI4CZW, 9 Tarman Brae, Enniskillen,
- Northern Ireland.
- MEDWAY: A. Wallis, G4TQS, 13 Stoneacre Close, Parkwood, Rainham, Gillingham, Kent ME8 9PS. (0634 363960) MIDLAND: N. Gutteridge, G8BHE, 68 Max Road, Quinton, Birmingham
- MIDLAND: N. Guittenage, GBBHE, 68 Max Road, Guitton, Birningham B32 1LB. (021-422 9787) MID-WARWICKS: Mrs. C. Finnis, G4TIL, 37 Stowe Drive, Southam, Warks. CV33 0NZ. (Southam (092681) 4765) NORTH CORNWALL: J. West, G6ICW, 4 Trevella Road, Bude EX23 8NA.

(Bude 4976)

- NORTH DEVON: H. G. Hughes, G4CG, Crinnis, High Wall, Sticklepath, Barnstaple, Devon EX31 2DP. NORTH WAKEFIELD: S. Thompson, G4RCH, 3 Harlington Court, Morley
- LS27 ORT. (0532 536603) POOLE: P. Ciotti, G3XBZ, 214 Rossmore Road, Parkstone, Poole, Dorset
- BH12 2HN. (0202 730012) R.A.I.B.C.: Mrs. F. Woolley, G3LWY, 9 Rannoch Court, Adelaide Road, Surbiton KT6 4TE.
- R.A.O.T.A .: Miss M. Gadsden, 19 Drummond House, Font Hills, Long Lane
- East, Finchley, London N2. READING: C. Young, G4CCC, 18 Wincroft Road, Caversham, Reading, Berks. RG4 7HH.
- REIGATE: T. I. P. Trew, G8JXV, Hoath Meadow, Church Hill, Merstham,
- Redhill, Surrey.
   ROYAL NAVY: M. Puttick, G3LIK, 21 Sandyfield Crescent, Cowplain, Portsmouth, Hants. PO8 8SQ. (*Waterlooville 55880*)
   ST. HELENS: A. Riley, G6MXT, 32 Old Lane, Eccleston, Prescot, Merseyside L34 2RG.
- SCARBOROUGH: N. Lill, G4YWR, 7 Harewood Avenue, Newby, Scarborough, N. Yorks. YO12 6DH. (0723 360587)
- SOUTH BRISTOL: L. Baker, G4RZY, 62 Court Farm Road, Whitchurch, Bristol, Avon BS14 0EG. SOUTH CHESHIRE: N. Gutten, G6IGW, 5 Clare Drive, Wistaston, Crewe
- CW2 8ED. (0270 60062)
- SOUTHDOWN: T. Rawlance, G4MVN, 18 Royal Sussex Crescent, Eastbourne. SOUTH MANCHESTER: D. Holland, G3WFT, 32 Woodville Road, Sale,
- Greater Manchester. (061-973 1837) STAFFORD: A. C. Bairstow, G4RSW, 63 Barnes Road, Stafford. (Stafford
- 46306
- 40300/
   STANLEY: R. Piper, G6XCO, The Crescent, Tanfield Lea, Stanley, Co. Durham DH9 9NQ. (0207 235930)
   SURREY: R. Howells, G4FFY, 7 Betchworth Close, Sutton, Surrey SM1 4NR. (01-642 9871)
   SUTTON: A. CHENA A. K. School, CAPON. 20 St. Albert Board. Chester
- SUTTON & CHEAM: A. Keech, G4BOX, 26 St. Albans Road, Cheam,
- Surrey

- Surrey.
   SWALE: B. Hancock, G4NPM, Leahurst, Augustine Road, Minster, Sheerness, Kent ME12 2NB. (*Minster 873147*)
   SWINDON: D. Ireson, G4ZAZ, 20 The Broadway, Swindon SN2 3BT.
   THORNTON CLEVELEYS: Mrs. J. Ward, G8YOK, 143 Arundel Drive, Poulton-le-Fylde, Blackpool, Lancs. FY67TZ. (Blackpool 890114)
- TIVERTON(South West): G. Draper, G4ZNV, 19 Sunnymead, Copplestone, Crediton, Devon EX17 5NQ. TORBAY: B. Wall, G1EUA, 48 Pennyacre Road, Teignmouth, TQ14 8LB.
- (Teignmouth 78554)
- TROWBRIDGE: G. Callaghan, G4SPE, 54 Bratton Road, Westbury, Wilts. **BA13 3ES**
- UK FM GROUP (Northern): J. P. Laughton, G4UNA, Claremont, Main
- K. GROUP (NOTHERD) J. P. Laughton, GAUNA, Claremont, Main Street, East Ardsley WF3 2AP.
   VERULAM: H. Claytonsmith, G4JKS, 115 Marshalswick Lane, St. Albans, Herts. (St. Albans 59318)
   WACRAL: L. Colley, G3AGX, Micasa, 13 Ferry Road, Wawne, Hull, Yorks.
- HU7 5XU
- WAKEFIELD: W. Parkin, G8PBE, 14 Cleveland Grove, Lupset Park, Wakefield WF2 8LD. (Wakefield 378727)
   WEST KENT: Mrs. J. Green, G4UPI, 13 Culverden Down, Tunbridge Wells, Kent TN4 9SB (Tunbridge Wells 28275).
- WIRRAL: C. Cawthorne, G4KPY, 40 Westbourne Road, West Kirby, Wirral
- 1484DH WOLVERHAMPTON: K. Jenkinson, 10 Avondale Road, Wolverhampton
- WV6 OA1. (0902 24870) WORCESTER: D. W. Batchelor, G4RBD, 14 Oakleigh Heath, Hallow,
- WORCESTER: D. W. Batchelor, GARBD, 14 Oakleigh Heath, Hallow, Worcester. (Worcester 64/173)
   YEOVIL: E. H. Godfrey, G3GC, Dorset Reach, 60 Chilton Grove, Yeovil, Somerset BA21 4AW. (0935 75533)
   YORK: K. R. Cass, G3WVO, 4 Heworth Village, York.
   308: D. Davis, G6YQD, 13 Maple Road, Surbiton, Surrey KT6 4AA.

meeting-room facility. Find them on February 5 for the "Secret Listeners" tape and again on February 19 when they have an informal with Morse.

GM now, and Glenrothes, where the resident live-wire is GM3YOR. One thing they don't believe in is publicising the dates of the meetings at Provosts Land, Leslie, Fife. However, our card-index says that every Wednesday evening might well do the trick, plus the third Sunday of each month.

If you are into QRP operating, or home-brew gear for that

matter, you should be a member of the **G-QRP Club**; details from the Hon. Sec. — *see* Panel for his details.

February 28 is the date for the **Greater Peterborough** crowd, at Southfields Junior School, Stanground. It should be an interesting one as G3WDG, Charles Suckling, will give his talk on microwaves.

The **Grimsby** chaps have a quiz night on February 7, and a talk on D/F on 21st; the venue continues to be the Cromwell Social Club, Grimsby, and the start at 8 p.m. — although the club doors open at 7 p.m.

Room C11 at Allertonshire School, Northallerton, is the home of the **Hambleton** club; for all the details, get in touch with the Hon. Sec. — *see* Panel for his details.

Our condolences to the **Harrow** club on the recent death of their founder member Don Morgan, G3SM. Members attended the funeral and a spray was sent on behalf of the rest of the members. On February 1 they have G3OSS on the use and abuse of VHF, and there are activity nights on 8th and 22nd. That leaves February 15 for G8ASI to talk about slow-scan TV. Venue is the Harrow Arts Centre, High Road, Harrow Weald.

On the third Wednesday of the month, at West Hill Community Centre, the **Hastings** crowd has its main meeting. In addition, if you go to Ashdown Farm Community Centre, you can find them every Friday having a chat night.

The **Havering** Hq. is at Fairkytes Arts Centre, Billet Lane, Hornchurch. February 6 is an informal, and on 13th they have a 'topic', details to be announced at the time of writing. February 20 is a pre-contest briefing and then informal, and on February 27 they have a talk by Bill McClintock, G3VPK, the Zone 'C' RR for RSGB, who is also on the VHF Committee.

February 1 is AGM night for the **Hereford** crowd, at County Control, Civil Defence Hq, Gaol Street, Hereford. To recover, they have February 15 is down as an informal club meeting at the same venue.

Turning now to **Ipswich** we find that both February 13 and 27 are 'to be arranged' at the time their newsletter went to print; however, we have no doubt that if you turn up at the "Rose and Crown" at the junction of Bramford Road and the Norwich Road, you will find they have laid some interesting entertainment on. Incidentally, the clubroom has access separately from the public bars so youngsters are welcome as members.

The **I.R.T.S.** group is the Eire national society, and as such it is the place to contact should you need to know anything about the amateur radio scene in EI-land; the monthly news-sheet keeps everyone in touch, and usually carries quite a lot of both local news and club data. For more information, contact the Hon. Sec. — see Panel.

Turning now to **Kidderminster**, we find them ensconced in Aggborough Community Centre, Hoo Road, Kidderminster; for the dates, we feel we must refer you to the Hon. Sec. at the address in the Panel, as the last list sent to us indicates several variances from a regular routine.

The Loughborough Hq. is available to the members every night of the week; it is at the top floor of the Brush Sports & Social Club, 18 Fennel Street, near the centre of Loughborough, car parks and the main bus station. The main evening is Friday when they try to always have an organised programme running, plus a constructional night on Tuesdays. Unfortunately the RAE and Morse classes are temporarily in abeyance as all the candidates have passed! New candidates (and members) are therefore wanted, so a re-start can be made with the technical stuff.

Over to GI now and Lough Erne, where they have the 1985 Mobile Rally date set as April 21st, at Killyhevlin Hotel, Enniskillen. More details from the Hon. Sec. — see Panel.

Every Friday evening the radio amateurs in the **Medway** area head for No. 1 Hall, St. Lukes Church, King William Road, Gillingham; February 1 is the construction contest and February 8 the AGM, but we don't have any detail for dates after this, for which we refer you to the Hon. Sec. — *see* Panel.

Nice to see that on the latest cover of the Midland "Probe" newsletter, they have the club Hq. address of 294A Broad Street,

Birmingham, clearly marked; although they have their main meeting on February 19 for a quiz, we understand there is quite a possibility there may be members at Hq. on most evenings of the week as well.

At 61 Emscote Road, Warwick, the **Mid-Warwick** locals will show their equipment on February 12, while February 26 is a natter session.

February 6 at North Cornwall is mainly a natter night but includes G4LXS giving a refresher talk on D/F aerials. The venue for all meetings is the R.A.O.B. Club in Camelford — first Wednesday each month.

The change of Hq. for **North Devon** to "Micro Chips", Castle Street, Barnstaple, has now taken place, and the next session will be on February 6 and then March 6; no detail given on the programme.

North Wakefield are on-the-air on February 7, and have a lecture (or, maybe, a visit) on 14th. February 21 is 'music night', with live music and refreshments, and the monthly formal meeting is on February 28 — all are at Carr Gate Working Men's Club.

For all details on the **Poole** club we must refer you to the Hon. Sec. — *see* Panel for his details.

**R.A.I.B.C.** is the club that caters for all the blind and invalid practitioners of our hobby, whether licensed or SWL; or indeed for those who, through disability, would find amateur radio a window on the world. Of course, to make it 'go' it needs supporters and representatives — contact the Hon. Sec. to find out how you can help. And congratulate her on her brand new B.E.M.!

Deadlines for "Clubs" for the next three months-

March issue—January 25th April issue—February 2nd May issue—March 29th June issue—April 26th

Please be sure to note these dates!

**R.A.O.T.A.** is the one for old-timers — 25 years is the minimum in the hobby. This is a once-for-all subscription affair, *i.e.* membership is for life. All those interested should get in touch either with the Hon. Sec. — *see* Panel — or if they can help more actively, with G6CJ (QTHR) who is trying to get things humming again.

Heading now for **Reading**, one finds that the club meets on alternate Tuesdays in the clubroom of the "White Horse", Peppard Road, Emmer Green, Reading. More details on the programme and dates from the Hon. Sec., — *see* Panel.

The third Tuesday of each month is the one for **Reigate** at the Constitutional and Conservative Centre, Warwick Road, Redhill, Surrrey; for details on the programme we must refer you to the Hon. Sec. — *see* Panel.

What about you *ex*-Royal Navy types — or for that matter, present RN, or MN or even foreign navies? All are valid customers for the **Royal Navy** club, details of which can be obtained by way of a letter to the Hon. Sec. — *see* Panel for his details.

Now to St. Helens where the locals meet every Thursday evening at the Conservative Rooms, Boundary Road. 7.30 p.m. is the start with Morse until 8 p.m. when the formal programme begins. More details from the Hon. Sec. — see Panel.

At **Scarborough** you must look for the pavilion of the local cricket club in North Marine Road, on any Monday, when visitors and members are always welcome.

The South Bristol Hq. at Whitchurch Folk House, in East Dundry Road, uses Rooms 3 or 4, or both together. On February 4 they have a lecture on cables and connectors, while on 13th they have an activity night on 432 MHz. February 20 is 1985 Contest Planning evening and on 27th the month is nicely rounded off by constructional project progress reports.

The **South Cheshire** crowd has the second and fourth Monday in every month booked at the Victoria Club, Gatefield Street, Crewe. More data from the Hon. Sec. — *see* Panel.

On to **Southdown** where they meet at the Chaseley Home for Disabled Ex-Servicemen, South Cliff, Eastbourne, on the first Monday of each month; we were amused in the current newsletter to read of the mystification of a certain member and his wife who found a crossed 70cm. Jaybeam aerial at the bottom of their garden — fairies?

South Manchester now, and Sale Moor Community Centre, Norris Road, Sale, where they are to be found on Mondays (informally) and Fridays for the main meetings. February 1 is a club quiz, and on February 23 they have a 'quadruple midnight D/F contest'. More details from the Hon. Sec., — see Panel.

We head now for the **Stafford** group, at the "Coach and Horses" motel every Tuesday — this spot is at Weston on the A51 road. Each week they try to put on a talk or a demonstration of some sort; more details from the Hon. Sec. at the address in the Panel.

#### **New Group**

This one is at **Stanley** in Co. Durham, and is based on the "Kings Head" hotel at Stanley, where they foregather every Tuesday evening; apart from RAE tuition they also run construction classes, and doubtless other activities too. More details from the Hon. Sec., — *see* Panel.

At **Surrey** they are booked in at the *TS Terra Nova*, 34 The Waldrons, South Croydon, Surrey, on first and third Mondays. February 4 is the Sid Morley Memorial Lecture and is on WW2 German equipment, given by G3IEE.

A nice long programme appears on the front page of the Sutton & Cheam newsletter; from it we observe February 4 is a natter night and on 15th there is a junk sale, at the same place — Downs Lawn Tennis Club, Holland Avenue, Cheam.

The writer was entertained by the most recent hand-out from **WACRAL** — this is the group for the committed Christians in the hobby. Details of the club from the Hon. Sec., — *see* Panel.

Now the letter from **Swale** who meet each week on Mondays at the Ivy Leaf club in Dover Street, Sittingbourne; more details on the programme from the Hon. Sec., — *see* Panel for his details.

Turning to Swindon, we find them at Oakfield School, Marlowe Avenue, Swindon, every Thursday evening; they alternate informal natters with organised sessions, so that February looks like; on 7th a talk on satellite telemetry from *Sputnik* onwards, by G3MQD, on 14th a natter and on February 21 a talk on home construction the 'professional' way by G3LTZ, featuring PCB manufacture at the kitchen sink; and the month rounds off with another natter night.

Now to **Thornton Cleveleys** where they are nowadays to be found at the 1st Norbreck Scout Hq. Carr Road, Bispham, Blackpool, every Monday. The framework allows for a guest speaker on the first and third Monday, an advanced Morse class under G3ZRZ on the second and fifth Monday, and an informal/ construction session on the fourth Monday in each month.

#### Change of Venue

The **Tiverton (South West)** crowd has moved to the "Half Moon Inn" in Fore Street, Tiverton, which will offer better facilities both socially and radio-wise. By the time this comes to be read the club will have been visited by Les Hawkyard, G5HD, to talk about RSGB, and doubtless they have other activities planned for each Tuesday evening.

#### No Hq!

That's the sad state for the **Torbay** group at the time of writing! They are keeping in touch by way of a net on Mondays, Wednesdays and Fridays on 3.755 MHz at 2230z and at 2200z on Saturdays. They also have the Annual Dinner arranged for March. For details of the latest position, contact the Hon. Sec., — *see* Panel.

#### **Another New One!**

**Trowbridge** is the lucky town this time, and the group has its base at the village hall, Southwick, near Trowbridge; the third Thursday is the routine for the moment and that gives them February 21 for a film show. Latest details from the Hon. Sec., — *see* Panel.

UK FM Group (Northern) takes care of GB3NA and GB3SY, and as a club, foregathers on the first Sunday of each month at the "Royal Hotel", Church Street, in Barnsley, at 7.30 p.m. That gives the date for the next meeting as February 3 — more details from the Hon. Sec.

February 26 is the date for the Verulam meeting at the R.A.F.A. Hq., New Kent Road, off Marlborough Road, St. Albans. We hear a little buzz that the proposer's call is I8CW!

Up at **Wakefield** the group gets together on alternate Tuesdays at the Community Centre, Prospect Road, Ossett, near Wakefield. February 2 is the Annual Dinner at the Centre, and on the normal meeting night of February 5 they have a radio quiz. February 12 is the committee meeting, and on February 19, G4BLT takes the stand to talk about RTTY.

The regular West Kent meetings go on as ever; February 8 for a surplus equipment sale, and February 22 for G4KIU's talk on Raynet. The informals fall on February 1 and 15. All four gatherings are, though they don't say so, at the Adult Education Centre Annexe, Quarry Road, Tunbridge Wells.

The Wirral gang are based on Heswell Church Parish Hall, next to the bus station, where they are to be found on the first and third Wednesday. Unfortunately we don't have the current programme data, for which we must refer you to the Hon. Sec.

Every Tuesday the Wolverhampton group meets at the Wolverhampton Electricity Sports and Social Club, St. Mark's Road, Chapel Ash, Wolverhampton. February 5 is down for G4JCP to give Part 3 of his talk about data communications, and on 12th they are calling for requests for tests on transmitters; if there are enough of these the tests will be carried out on February 19 and 26, and if not, there will be a discussion. March 5 is down for a talk on frequency synthesis by digital and mixer methods, to be given by G6UDX.

Over to **Worcester** the main meeting, on February 4, will be a slide show at the Oddfellows Club in New Street, Worcester; the informal is at the "Old Pheasant", in the same street, on February 18.

The **Yeovil** gang has a place at the Recreation Centre, Chilton Grove, Yeovil, where they are to be found every Thursday evening; February 7 is "Computer 2" by G3GC, and February 14 is G3MYM on JFET AF Amplifiers. G3GC takes over again on 21st for a demonstration of VHF matching techniques, and on 28th they have a natter night.

No letter this month from **York** so all we can say is that they will, as usual, meet at the United Services Club, every Friday evening, with a special welcome for visitors.

Finally **308** who have their corporate being at the Coach House, Church Hill Road, Surbiton. For the rest, we must refer you to the Hon. Sec., — see Panel for the details.

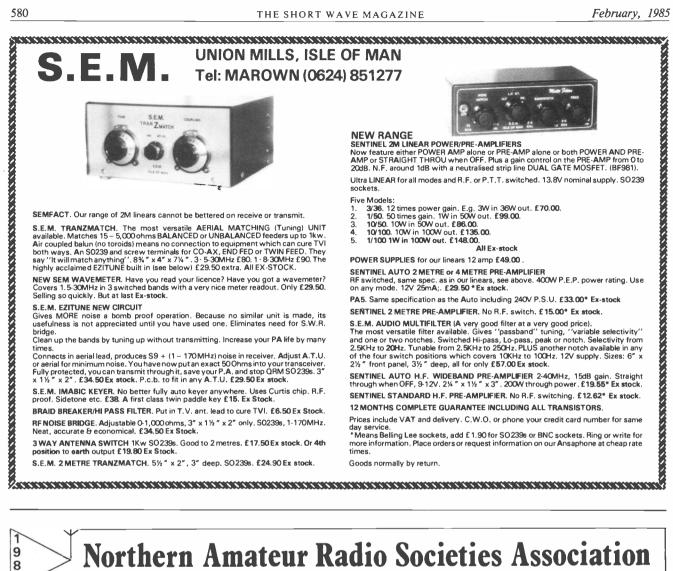
#### Conclusion

Once again we reach the bottom of the pile; deadlines for your letters are in the 'box' in the body of the piece, and are for arrival with us, addressed as always to "Club Secretary", SHORT WAVE MAGAZINE, 34 High Street, WELWYN, Herts. AL6 9EQ. 'Bye now, and look out for the ice!

February, 1985

\*\*\*\*\*\*\*\*\*\*\*\*\*

⊁



### **RADIO/ELECTRONICS EXHIBITION**

The Northern Amateur Radio Societies Associations will be holding their 23rd Annual Radio & Electronics Exhibition and Mobile Rally in the

Central Hall, BELLE VUE, Redgate Lane, Longsight, Manchester on Sunday 10th March 1985. commencing at 11.00 a.m.

> Admission will be £1 to the exhibition. OAP & Children 50p Car park facilities 80p are available as will be restaurant and bar. A play area for children will be available. Contests and a raffle will take place.

Talk in will be on S22, SU8 or any other clear frequency.

COME ALONG AND ENJOY YOURSELF AND MAKE IT A GREAT SUCCESS.

\*\*\*\*\*\*\*\*\*

5

\*\*\*\*\*\*

×

\*\*\*\*\*\*\*\*\*\*\*\*\*\*\*\*\*



for ICOM R-70/JRC NRD-515

	m m	Ô	PHOGRAMMARY CP. FRECKY V ANNALEP		0	m <sup>a</sup>	[7]	10 18	
1111 J. 40			ALL RADIO		i i		[4]	5 5	
L	-			ĉ n	m.			2 3	
	······································	- @	POCOM PFC - 100				0	. @	

#### PFC-100 FEATURES:

Nonvolatile memory for 100 complete operation settings — all functions can be programmed from the keyboard — versatile timer functions (on/off); 6outputs can be switched separately — automatic memory channel and frequency scan modes with freely definable parameters — frequency offset mode for converter usage — alphanumeric liquid crystal display — intelligent selftest functions — 6 kByte user ram, 16 kByte operating programme — low power consumption 8 Bit CMOS CPU — easy software adaption for future modifications — developed and manufactured in Switzerland by Poly-Electronic.

The efficient monitoring of the complete SW-range calls for the use of modern receivers which should offer a large amount of operating comfort. Recently good receivers such as the popular ICOM R-70 and the JRC NRD-515 have become available on the market, but they lack the optimal microprocessor-supported operating possibilities. These requirements are fulfilled by the intelligent programmable frequency controller POCOM PFC-100 from Poly-Electronic.

The use of up-to-date circuit technology contributes to the class of this innovation which meets the highest demands of all active SW-listeners. Together with one of the two receivers (ICOM/JRC) the PFC-100 permits an unsurpassed degree of operational ease due to the consequent use of a microprocessor and comfortable software.

Large S.A.E. for details.

Price to be announced.

Dewsbury Electronics offer a full range of Trio Equipment always in stock.

We are also stockists of DAIWA – WELTZ – DAVTREND – TASCO TELEREADERS – MICROWAVE MODULES – ICS AMTOR – AEA PRODUCTS – DREA – BNOS ACCESS/BARCLAYCARDACCEPTED LICENSED CREDIT BROKER



# Why own a 1st Class Radio with a 2nd Class Sound?



Now for the first time, a new ingenious compact sound system allows you to hear weak signals like never before, sort out the rare ones and listen to quality like you have never heard from your receiver, handle talkie or scanner. Usually, accessory speakers are no more than 50 pence speakers in fifty pound boxes. Their

efficiency, frequency response and distortion levels are minimal and since most of all of the new transceivers have less than one watt of audio, our ability to understand becomes very difficult.



The new SS-2 Heil Sound System contains two five watt amplifiers, a 3.5" woofer with a half pound magnet a 1.5" tweeter with a 12 dB



per octave passive crossover network. The tweeter is crossed over at 1500 hz, right where the response of the human ear starts to fall off and the huge woofer fills out the mid-range and low frequency response. No single cheap speaker can begin to give you this type of response.

The second five watt amplifier can be used to drive a second speaker enclosure and will be used in a dual diversity system using the Heil parametric equalization system which will be introduced very soon.

When most receivers are running at a comfortable listening level, their little one half watt amplifiers are being pushed into extreme distortion levels. The extended response, the added efficiency and additional output power of the SS2 will lower your noise floor, reduce noise and allow you to copy signals that formerly were impossible to hear.



Mobile optional with the new Heil Sound System is unbelievable. The 5 watts of output and the tweeter system really adds to the articulation fator making signals so much easier to copy. The system makes Hand Held receivers come alive!

The SS-2 measures  $3\frac{3}{4}^{"} \times 5^{"} \times 3\frac{3}{4}^{"}$ . It weighs 2 lbs. and is housed in a high impact silver beige case. Power requirements are 12-13.8 volts D.C. at 400 M.A. A red L.E.D. is mounted on the front panel for power up indication. All input/output connections to the amplifier is made through a 5 pin DIN plug.

You can own this great new addition to your station for only **£65.00** inclusive of VAT and carriage. We suggest that you hurry as there is probably someone calling you right now that your present speaker isn't truly reproducing. Discover the world of high quality audio today!



February, 1985





#### NEW! IC271e (plus H!) UPGRADED REPLACEMENT FRONT-END

For some time we have of course been aware that the receiver of the IC271H has no less a need of a decent front-end stage than the IC271E (or any other 'unmodified' rig for that matter!) We have therefore, produced a new upgraded version of our fast-selling RPCB 271ub which will fit both the IC271E and 'H models, with a minimum of fuss. The major areas of change are the antenna transfer switching and the mixer. The antenna changeover relay on the RPCB 271ub replaces the existing Icom system in the 25W 'E model, while it acts as an isolation relay in the higher power 'H model. The mixer is an in-house designed diode ring, which has been optimised for the 50-200MHz part of the spectrum. It will also be appearing in our other front-end boards as time passes.

Remember that the use of a properly-designed replacement front-end will almost always win over the preamp approach. A genuine noise figure of a little over 2dB, combined with outstanding strong signal performance, makes the IC271 into a transceiver by which others are judged.

Dept. S.W., Bradworthy, Holsworthy, Devon EX22 7TU (0409 24) 543

muTek limited - the rf technology company

#### HOW DO YOU GET TOP PRICES FOR YOUR SECONDHAND GEAR? **ANSWER CONTACT G3RCQ's USED**

EQUIPMENT CENTRE

#### "AUCTION"

Auction your surplus gear from the comfort of your own fireside! How? Let's say you have a Yaesu FT-290 for sale and you value it at £200, you send me 10% [£20] for inclusion into the auction, your reserve price of £200 will not be quoted so you may even get bids over and above what you expect. Whatever the selling price there is no further payment. The first agreed price is all you pay the 10% on, for this feel will advertise your equipment in List a Rig (those of you who have sold gear through the list will know how successful it is).

#### **NATIONAL ADVERTISING FREE!**

I will advertise nationally in all monthly magazines on a rotation basis lists of all items to be auctioned. Potential purchasers will be invited to submit their bids by post to we before a specified date (auctions will be monthly). All bids will be forwarded to you, the seller. It is then up to you to contact the bidder of your choice and conduct the sale

**NO SALE - NO FEE** 

If after advertising your gear for two months it does not sell I will return your 10%.

LIST-A-RIG

To include your advert onto the list but not into the auction, send £2 for a maximum of 40 words. Adverts will remain on the list for 2 months.

**INSTANT CASH!** 

If you cannot wait and you must have cash today then I will buy your gear. Please phone or write - I pay the best prices.

#### **BUY & TRY**

If you buy a rig from me you have one month to change your mind. If during the first month of purchase you decide you have made a mistake or you simply cannot get on with the rig1 will allow you 90% in part exchange for another rig of equal or greater value. If you want cash back without another rig1 willgive you 80% of your purchase price

#### A FAIR DEAL IS MY POLICY

When you deal with G3RCQ you get a straight deal — a full no quibble guarantee, coupled with free advice covering 25 years of amateur radio.

Send s.a.e. today for current list to: -USED EQUIPMENT CENTRE, G3RCQ ELECTRONICS 65 Cecil Avenue, Hornchurch, Essex VISA Telephone: Hornchurch (040-24) 55733

Please leave a message on the answer phone 73's de Dave & Coral G3RCQ & G4RCQ

**ELECTRONIC** SERVICES

2 ALEXANDER DRIVE, HESWALL, WIRRAL, MERSEYSIDE, L61 6XT Telephone: 051 342 4443 Telex: 627371

#### THE QUARTZ CRYSTAL SPECIALIST

AMATEUR RADIO CRYSTALS FROM STOCK 4m 2m. 7cm and transverter/converter

ittiy mitty your out		
MICROPROCESSOR	from	MARKER
CRYSTALS	stock	CRYSTALS

DOUBLE BALANCED MIXERS M8 and M18 PIN compatible with MD 108 and SBL1 but with superior spec available from stock.

WE CAN SUPPLY CRYSTALS TO MOST COMMERCIAL AND PROFESSIONAL SPECIFICATION INCLUDING COLD WELD SPECS. CRYSTAL SOCKETS for HC6/u, HC13/u and HC25/u

#### MADE TO ORDER SERVICE

OVER FREQUENCY RANGE 6KHz to 250MHz with express service if required For full details of the above services, please send s.a.e.

FOR THE FASTEST AND APES 373 UXBRIDGE ROAD, ACTON, LONDON W3 9RH. Tel: 01-992 5765/6 NORTHERN 38 BRIDGE STREET, EARLSTOWN, NEWTON LE WILLOWS, MERSEYSIDE WA12 9BA Tel: 092 52 29881 & AMATEUR RADIO **EXCHANGE LTD** 





AMATEUR RADIO **EXCHANGE LTD**  LONDON: 373 UXBRIDGE ROAD, ACTON. LONDON W3 9RH. Tel: 01-992 5765/6

&

NORTHERN: 38 BRIDGE STREET, EARLSTOWN, NEWTON LE WILLOWS, MERSEYSIDE WA12 9BA. Tel: 092 52 29881



AMATEUR RADIO EXCHANGE LTD

LONDON: 373 UXBRIDGE ROAD, ACTON, LONDON W3 9RH. Tel: 01-992 5765/6

SECOND

NORTHERN:

: 38 BRIDGE STREET, EARLSTOWN, NEWTON LE WILLOWS, MERSEYSIDE WA12 9BA. Tel: 092 52 29881

HAND BARGAINS

#### ("SITUATIONS" AND "TRADE")

25p per word, minimum charge £3.00. No series discount. All charges payable with order. Insertions of radio interest only accepted. Add 50 per cent for Bold Face (Heavy Type). No responsibility accepted for transcription errors. Box Numbers 40p extra. Send copy, with remittance, to the Classified Dept., Short Wave Magazine Ltd., 34 High Street, Welwyn, Herts. AL6 9EQ.

Copy must be received by February 7th to be sure of inclusion in the March issue, published on February 22nd

#### TRADE

Amstrad CPC 464 Morse Tutor program, Morse Transmit program, interface circuit included, £6.00 each post.paid.—G. Christie, 3 Victoria Drive, Belfast BT4 1QT, Northern Ireland.

QSL Cards: Check our designs and prices. Send for samples, please state if SWL.—Deroga Printing, Whitewell Road, Sparham, Norwich NR9 5PN.

March issue: due to appear on Friday, February 22nd. Single copies at £1.10 post paid will be sent by first-class mail for orders received by Wednesday, February 20th, as available. — Circulation Dept., Short Wave Magazine, 34 High Street, Welwyn, Herts. AL6 9EQ.

Yaesu valves from G3LLL. Stamped matched pairs for FT-101ZD, FT-902, etc., 6146B/GE, £22 post paid (matched 3 for FT-102, £32 post paid). FT-101 Mk. 1-E, 6JS6C/NEC, £22 post paid. 12BY7A/NEC (OK all), £5.75 post paid. See below.

FT-101, Mk. 1-E mods., G3LLL. FT-101 Mk. 2-E. Doublebalanced mixer, £14.50 post paid (FT-101 Mk. 1, £15 post paid). DX 'Brighter' mic., £6.50 post paid. New bands WARC kit, £15.75 post paid. RF Clipper, £41 post paid. S.a.e. for details. New Yaesu in stock, see below.

Black Star 600 MHz counters, £141 post paid. G3LLL recommended for pro quality. S.a.e. for leaflet. — AEUK/Holdings Ltd., 45 Johnston Street, Blackburn BB2 1EF. Tel. 0254-59595. Access/Barclaycard. Closed Thursdays.

**PCB**'s to your requirements. Prototypes, small/large batches, solder masking, screen printing. Quotations: **Orbit**, 38 Torquay Gardens, Redbridge, Essex. (Tel: 01-550 3610).

Morse reading programs. Work on clean signals without hardware interface. **ZX81 1K unexpanded memory:** translated code with word and line spaces for easy reading, automatic scroll action, £7.00 inclusive. Spectrum 16/48K: scroll action with 10-page scrolling memory, instantly accessible page-by-page, £8.00 inclusive. All types variable speeds; feed signal direct into 'ear' socket.—Pinehurst Data Studios, 69 Pinehurst Park, West Moors, Wimborne, Dorset BH22 0BP.

D. P. HO	BBS (NCH) LTD.	<b>G3HEO</b>
FDK – ICO	M – TRIO – YAESU	
ICOM ICO2E Keyboard Scanning Han ICOM ICO2E Keyboard Scanning Han ICOM IC4E 70cm Handheld AOR AR2001 Scanning Receiver, 25 TRIO R600 Gen. Coverage RX YAESU FRG 7700 Gen. Coverage RX YAESU FRG 7700 Gen. Coverage RX YAESU FRG 7700 Gen. Coverage RX YAESU T290R 2m Portable, multi FDK 725X 2m 25W. mobile R537 Airband RX. VFO + 2 xtals R.528 Scanning Airband Rx. 6 Channing R532 Synthesised Airband Scanning ALL TELEPHONE AND MA	dheid to 550MHz el Receiver AlL ORDERS DESPATCHED BY RETU (CHANGES WELCOME	£259.00 £259.00 £285.26 £456.63 £385.00 £389.10 £249.00 £55.00 £55.00 £58.00 £186.50
ACCESS, BARCLAYC		
13 St. Benedict's	s St., Norwich. Tel. 615786	
RADIO AMATEUR P published	s St., Norwich. Tel. 615786 REFIX-COUNTRY-ZONE d by GEOFF WATTS X News-Sheet" 1962-82	

be kept always up-to-date because ample space has been provided for adding every new prefix, each new ITU allocation, etc. Everything arranged alphabetically and numerically in order of prefix, Ideal for Contest operators and SWL's. Tell your Club-members about it. Order an extra copy for that overseas friend. 15 pages. Price £1.00 (UK), overseas (air mail) \$2.00 or 6 IRCs. **GEOFF WATTS** 62 BELMORE ROAD, NORWICH NR7 OPU, ENGLAND THE UNIDEN CR-2021 PORTABLE COMMUNICATION RECEIVER We recommend this receiver to all Amateurs and Short Wave Listeners who require first class performance comparable with the best. At a competitive price Brief Spec. AM/S.S.B. (U.S.B. and L.S.B.)/C.W. 150 kHz to 29999 kHz. Triple superhet, Digital Tuning, Scan and six memories, Also F.M. 76-108 MHz. L.C.D. frequency display, etc., etc. Supplied with mains power unit. £166.74 inc. VAT and Carriage 12months guarantee For full technical Spec. send S.A.E. G800P G4FLN G8AD0 E.M.A. MUNDAYS LANE, ORFORD, WOODBRIDGE, SUFFOLK Tel: 039-45-696 24-HR ANSWERING SERVICE HATELY ANTENNA TECHNOLOGY - GM3HAT

 DiPOLE OF DELIGHT

 Our Signal Success can be yours. Have you been unable to fulfil your hopes in amateur radio because of adverse environmental conditions? Then you need a Dipole of Delight. The DD gives an exceptional quiet background because it has an entirely new lightweight capacitive balun and can therefore feed, and be fed, properly using coax cable, without an ATU.

 Hundreds of operators now have good contacts because they have bought a Dipole of Delight. Whether you are an experienced operator struggling in a noisy location with TV sets all around, or are a beginner eager to achieve satisfying DX with a low power transmitter, why not try a DD and enjoy yourself? Remember we offer a 1 month money back policy for any purchaser not delighted with the DD.

 All antennas are a full halfwavelength long on their lowest freq, band.

 MULTIBANDERS:
 DD USA 7/21 £28.00

 DD J(14/21/28L £48.50
 DD USA 7/21 £28.00

 DD J(14/21/28L £48.50
 DD USA 7/21 £28.00

 DD J(14/21/28L £48.50
 DD USA 7/21 £28.00

 DD J(14/24/28L £48.50
 DD USA 7/21 £28.00

MONOBANDERS DDM 106 23.50, DDM 14 £ 15.50, DDM 21 £ 11.50 DDM 28 £ 11.50 Unified Price structure. UK inc. VAT & 1st Class Post. DX inc. Air Mail. For UK purchasers of antenna, recommended 5mm coax 30p per metre, PI 259 inc. reducer £1 parcel post paid. Details and Photos SAE please. Hately Antenna Technology, I Kernfeld Pleac, ABERDEEN, AB1 7UW, Scottand, UK. Proprietor: Maurice C. Hately, MSc, MIEE, Chartered Electrical Engineer, (GM3HAT).

# JUNKER PRECISION HAND KEY

Still going strong after 50 years in professional use. Front & back contacts, fully adjustable. Hinged cover. Free-standing.

£49.45 including delivery U.K. and 15% VAT.

#### SPACEMARK LTD.

Thornfield House, Delamer Road, Altrincham, Cheshire. (Tel: 061-928 8458)



# **8 TRAP DI-POLES**

Data Sheets, Large 24p S.A.E. Aerial Guide £1 G2DYM, UPLOWMAN, TIVERTON, DEVON Callers Welcome By Appointment ONLY Tel: 03986 215

ALL Call or ph Most courteo 01-74S & TRANSISTORS We are one o stockists of valve

Call or phone for a most courteous quotation 01-749 3934 We are one of the largest stockists of valves etc. in the U.K.

COLOMOR ELECTRONICS LTD. 170 GOLDHAWK ROAD LONDON W12

#### MORSE HASY BY THE RHYTHM METHOD! "STRANGE BUT TRUE" • No expensive equipment required only a turntable

"STRANGE BUT TRUE" No expensive equipment required only at unstable If you start RIGHT you will be reading amateur and commercial Morse within a month. (Most students take about three weeks). That's why after 30 YEARS we still use three scientifically prepared special records with which you cannot fail to learn the MORSE RHYTHM automatically. It's as easy as learning a tune. 18 w.p.m. in 4 weeks guaranteed. Complete course comprising 2 x 12" + 1 x 7" multi-speed records + books & U.K. p.p. £7.50. (Overseas, sufficient for 750 grms.). Stan. Bennett, G3HSC, Box 149, 45 Green Lane, Purley, Surrey CR2 3P0. 01-660 2896. Course for City & Guilds, Radio Amateur's Examination. Pass this important examination and obtain your licence, with an RRC Home Study Course. For details of this and other courses (GCE, Career and professional examination, etc.) write or phone: THE RAPID RESULTS COLLEGE, Dept. JV7, Tuition House, London SW194DS. Tel: 01-947 7272 (9 a.m. to 5 p.m.) or use our 24 hour Recordacall Service, 01-946 1102 quoting Dept. JV7.

Amidon toroidal cores, ferrite rings and beads. Send *s.a.e.* for data and prices. Business hours: 10-5 p.m. Tues.-Fri.; 10-4 p.m. Sat.—SMC (TMP Electronics), Unit 27, Pinfold Workshops, Pinfold Lane, Buckley, Clwyd CH7 3PL.

**Resistors, capacitors.** 1000 mixed  $\frac{1}{8}$ W,  $\frac{1}{2}$ W,  $\frac{2}{2}$ W,  $\frac{2}{9}$ , 5%, 10%, carbon film resistors, £2.95. 50 flat tubular ceramic capacitors, £1.00. Post/packing 50p. — D. J. Hooker, **Romney Marsh Electronics**, Pennywood, Clark Road, Greatstone, Romney Marsh, Kent TN28 8PB.

Morse reader programs. Off air onto screen. Programs for BBC 'B', Spectrum, ZX81 16K, Dragon, Amstrad 464, Commodore 64 and any Vic-20. Sinclair computers need no interface, others use simple one-transistor (BC107) interface. Programs selftracking 8/30 w.p.m. All connections to existing sockets. Cassette with full instructions and circuit, £6.00 — J. E. Price, 4 Housman Walk, Offmore, Kidderminster.

Tuition: self-test manual for R.A.E. students—"Questions & Answers", £2.75 inc. post/packing. For details please send s.a.e.—Peter Bubb (Tuition), G3UWJ, 58 Greenacres, Bath BA1 4NR.

D.I.Y. QSL/SWL cards (state which), 100 mixed designs/colours, £2.50 c.w.o. Personalised QSLs, 1000 for £15. Station logs, 10 for £18.—Currie Cards, Blackhill, Consett DH8 8LT.

Amateur radio equipment bought, sold, exchanged. Phone Dave, on 025587-663 or 04024-57722, or send s.a.e. for list to G4TNY Electronics, 132 Albany Road, Hornchurch, Essex RM12 4AQ. For the best deal — guaranteed!

Continental DX-pedition/holiday plans? Start with "GB News 1985". For copy, send two 13p stamps. — GB Car Club, FREEPOST 2, Romsey, Hampshire SO5 8ZT.

#### **READERS ADVERTISEMENTS**

10p per word, minimum charge £1.50 payable with order. Add 25 per cent for Bold Face (Heavy Type). Please write clearly, using full punctuation and recognised abbreviations. No responsibility accepted for transcription errors. Box numbers 40p extra. Send copy, with remittance, to the Classified Dept., Short Wave Magazine Ltd., 34 High Street, Welwyn, Herts. AL6 9EQ.

Copy must be received by February 7th to be sure of inclusion in the March issue, published on February 22nd.

#### READERS

Wanted: Eddystone receivers 770R 770U, 770S, in any condition. — John, GM8MLH, QTHR. (Tel: 08382-304).

For Sale: MBA-RC, A.E.A. Morse/Baudot/ASCII reader, code converter, transmitter, £190 or near offer. DRAE VHF wavemeter, £14. S.E.M. Ezitune unit, £17. LAR antenna noise bridge, £17. Weltz SP-15M power/SWR meter, £20. Toyo wide band dummy load, 100-watt 50-ohm, £10, -- Sephton, 16 Bloemfontein Avenue, Shepherds Bush, London W127BL. (Tel: 01-749 1454).

Sale: Trio TS-770, fine quality multi-band/mode base (can split VFO for repeaters), real transistor PA, £460. Prefer buyer to collect; transport negotiable if RAIBC. - G8UNZ, QTHR (sorry, no phone).

For Sale: Trio TS-180S with PS-30, immaculate, £550. Icom IC-730 with IC-PS20 PSU/speaker, new, £650. FV-101Z VFO (for FT-101), perfect, £125. FTV-901R with new 2m. module, £250. FR-101 receiver, excellent, with 2m/6m. converters, £250. - Ring Womak, G4TNY, Hornchurch (04024) 57722 anytime.

Selling; Lowe SRX-30D receiver, coverage 500 kHz to 30 MHz, CW/USB/LSB/AM, excellent condition, £150 or near offer. -Ring Ollerton, Rainford 4729.

Selling: Scarab Systems MPTU-1 decoder/encoder, hardly used, £45. Scarab "VICRTTY" cassette, £5. - Ring Webster, 0228-61665.

Sale: Yaesu FT-757GX multimode HF transceiver with matching heavy-duty PSU and scanning microphone, 2 months old, all in mint condition (redundancy forces sale), £750 or near offer. -Ring 0782-44737.

March issue: due to appear Friday, February 22nd. Single copies at £1.10 post paid will be sent by first-class mail for orders received by Wednesday, February 20th, as available.--Circulation Dept., Short Wave Magazine, 34 High Street, Welwyn, Herts. AL6 9EQ.

For Sale: Uniden CR-2021 portable communications receiver, AM/SSB/FM, 76-108 MHz, digital tuning, scan, six memories, PSU, boxed, used only few hours, £125. - Ring Smith, 0602-289753.

Wanted: Pair of 813's and/or bases, at fair price. - GI3CSV, QTHR. (Tel: 0265-823464).

Wanted: Avo voltage test meter and Racal frequency counter. -Ring Tomlinson, Farnborough (Kent) 58825.

Sale: Trio R-1000 communications receiver, boxed, in new, pristine condition, first £200 or near offer secures. - Ring Dick, 08403-282.

Can you help No. 451 Squadron, Air Training Corps. Stourbridge, establish an HF/VHF radio station by donating unwanted equipment, not necessarily in working order? Collection can be arranged. - Write to their civilian radio instructor, J. Chandler, Selbourne House, Newfield Road, Hagley, Stourbridge, West Midlands DY9 OJR.

•

٦

•

Publications Dept. .

Short Wave Magazine Ltd.,

34 High Street, Welwyn, Herts. AL6 9 EQ.

**F 4 4 F 4 4 F 4 4 F 4 4 F 4 4 F 4 4 F 4 4 F** 

February, 1985



# THE SATELLITE EXPERIMENTER'S HANDBOOK

Recently published by the ARRL, this superb handbook provides all you need to know to communicate through, or pick up the signals from, orbiting satellites — whether your interest is in amateur-radio, weather or TV-broadcast satellites. *Chapter headings include:* — Preliminaries, Early Days, Past/Present/Future, Getting Started, Tracking Basics, Ground Station Antennas, Receiving and Transmitting, Satellite Orbits, and more; plus Tables and Charts.

Whether you are a beginner or an expert, if your interest is a satellites, and particularly Amateur Radio ''birds'', this book is indispensable and un-reservedly recommended.

208pages

£9.70 inc. p/p

Order from:

Publications Dept. SHORT WAVE MAGAZINE LTD. 34 HIGH STREET, WELWYN,

HERTS. AL6 9EQ

#### SIMPLE, LOW-COST

### **WIRE ANTENNAS**

#### by William Orr, W6SA1

#### Latest Edition

This excellent and thoroughly recommended handbook is *the* publication on the practical approach to building aerials. After starting with aerial fundamentals there are discussions and descriptions of ground-plane, end-fed, DX dipole, vertical and wire beam antennas, plus coverage on a universal HF antenna system and working DX with an "invisible aerial"; the SWR meter and coaxial cable also have chapters to themselves.

The whole book is presented in an authoritative, immensely clear, readable and enjoyable manner with the emphasis on the practical throughout — to the extent that even the chap who can hardly strip a piece of co-ax need not feel at all left out! Just as practical for the SWL, too!

192 pages

£6.20 inc. post.

8000

Order from

Publications Dept. Short Wave Magazine Ltd. 34 High Street, Welwyn, Herts. AL6 9EQ

# **THE ARRL 1985 HANDBOOK** for the Radio Amateur

#### 62nd Edition

- ★ 1024 pages
- ★ 376 pages more than last year's edition
- ★ Over 1700 circuit diagrams and illustrations
- ★ 40 chapters
- ★ 17 more chapters than last year's edition

#### NOW IN STOCK!

soft cover, £16.25 inc. p/p (hard cover available shortly)

Publications Dept. SHORT WAVE MAGAZINE LTD 34 HIGH STREET, WELWYN, HERTS. AL6 9 EQ

## Butterworth Group publications now in stock

~~~~~~~~~~~~

| Two-Metre Antenna Handbook                                                              |
|-----------------------------------------------------------------------------------------|
| Beginners Guide to Radio, 9th edition $\ldots$ $\ldots$ $\ldots$ $\pounds$ 5.10 $\flat$ |
| Beginners Guide to Electronics, 4th edition $\pm 5.05$                                  |
| Beginners Guide to Amateur Radio £5.45 👌                                                |
| Beginners Guide to Integrated Circuits, 2nd edition . $\pm 5.00$ $\lambda$              |
| $\lambda$ Projects in Amateur Radio and Short Wave $\lambda$                            |
| Listening $\mathbf{f4.20}$                                                              |
| angle Guide to Broadcasting Stations, latest 18th edition . £5.00 $ angle$              |
| $\lambda$ The World's Radio Broadcasting Stations and $\lambda$                         |
| European FM/TV Guide                                                                    |
| Semiconductor Data, new 11th edition £8.05 🗴                                            |
| Foundations of Wireless and Electronics, 10th $X$                                       |
| edition                                                                                 |
| Practical Handbook of Valve Radio Repair, new                                           |
| ) title                                                                                 |
| Electronics Pocket Book, <i>new</i> 4th edition $\ldots$ $\ldots$ $\pounds$ 6.20 $\%$   |
| Oscilloscopes — How to Use Them, How They 🛛 🖌                                           |
| )Work                                                                                   |
|                                                                                         |
| nrices include postage and packing 0                                                    |

prices include postage and packing

Publications Dept. SHORT WAVE MAGAZINE LTD. 34 HIGH STREET, WELWYN, HERTS. AL6 9EQ

# **Technical Books and Manuals**

#### (ENGLISH AND AMERICAN)

#### **AERIAL INFORMATION**

| Antenna Handbook (Orrand Cowan)               | £4.55 |
|-----------------------------------------------|-------|
| Beam Antenna Handbook                         | £4.35 |
| Cubical Quad Antennae. 2nd Edition            | £3.90 |
| Simple Low Cost Wire Antennas, by Orr         | £6.20 |
| Aerial Projects (Penfold)                     | £2.30 |
| 73 Dipole and Long-Wire Antennas (E. M. Noll) | O/S   |
| Antenna Book (ARRL) latest 14th Edition       | £8.00 |
| The (ARRL) Antenna Anthology                  | £4.50 |
| Two-metre Antenna Handbook, F. C. Judd        |       |
| G2BCX                                         | £6.35 |
| HF Antennas for All Locations (RSGB),         | £6.65 |
| 25 Simple Shortwave Broadcast Band Aerials    |       |
| (E. M. Noll)                                  | £2.25 |
| 25 Simple Amateur Band Aerials (E. M. Noll)   | £2.25 |
| 25 Simple Indoor and Window Aerials           | £2.05 |
| VHF Propagation Handbook, by WA4MVI           | 0/S   |

#### **BOOKS FOR THE BEGINNER**

| BOOKO I ON THE BEGINNEN                         |        |
|-------------------------------------------------|--------|
| Amateur Radio (Lutterworth Press).              | £9.60  |
| Solid State Short Wave Receivers for Beginners  |        |
| (R. A. Penfold)                                 | £2.25  |
| Beginners Guide to Radio (9th Edition)          | £5.10  |
| Beginners Guide to Electronics, 4th Edition     | £5.05  |
| Beginners Guide to Amateur Radio (Newnes)       | £ 5.45 |
|                                                 | £5.00  |
| Beginners Guide to Integrated Circuits, 2nd edn |        |
| Guide to Amateur Radio, 19th Edition (RSGB)     | £3.40  |
| Morse Code for the Radio Amateur (RSGB)         | £1.50  |
| Understanding Amateur Radio (ARRL)              | 5.45   |
| Radio Amateur's Examination Manual, latest      |        |
| 10th edition (RSGB)                             | £3.60  |
| How to Pass the Radio Amateurs' Examination     |        |
| (RSGB) new title.                               | £3.30  |
|                                                 | 10.00  |

#### GENERAL

| Weekend Projects for the Radio Amateur (ARRL) . | £3.05  |
|-------------------------------------------------|--------|
| Projects in Amateur Radio and Short Wave        |        |
| Listening (Newnes)                              | £4.20  |
| How to Build your own Solid State Oscilloscope  |        |
|                                                 | 60.00  |
| (Rayer)                                         | £2.25  |
| How to Design and Make Your Own PCB's           | £2.25  |
| How to Build Advanced Short Wave Receivers      | £2.25  |
| Better Short Wave Reception, (5th Ed)           | £6.20  |
| FM & Repeaters for the Radio Amateur (ARRL)     | £4.35  |
| Easibinder (to hold 12 copies of "Short Wave    |        |
| Magazine'' together)                            | O/S    |
| World Radio & TV Handbook 1984 Edition          | £12.15 |
| The World's Radio Broadcasting Stations and     |        |
| European FM/TV (Newnes)                         | £7.60  |
| Guide to Broadcasting Stations (18th Edition)   | £5.00  |
|                                                 |        |
| Radio Stations Guide                            | 0/S    |

| Long Distance Television Reception (TV-DX) for |       |
|------------------------------------------------|-------|
| the Enthusiast (revised edition)               | £2.25 |
| An Introduction to Radio DXing                 | £2.30 |
| Radio Amateurs DX Guide (14th Edition)         | £2.45 |
| Power Supply Projects (Penfold)                | £2.05 |

#### HANDROOKS AND MANUALS

|         | HANDBOOKS AND MANOALO                                                     |
|---------|---------------------------------------------------------------------------|
| £11.05  | Radio Communication Handbook, Vols. 1 and 2<br>combined (paperback), RSGB |
| £ 13.70 | Teleprinter Handbook, New 2nd Ed. (RSGB)                                  |
| £2.20   | TVI Manual (2nd Edn.) (RSGB)                                              |
|         | The ARRL 1985 Handbook for the Radio Amateur,                             |
| £ 16.25 | soft cover                                                                |
|         | The ARRL 1985 Handbook for the Radio Amateur,                             |
|         | hard coveravailable shortly                                               |
| £1.70   | Learning to Work with Integrated Circuits (ARRL).                         |
| O/S     | Weather Satellite Handbook                                                |
| £9.70   | The Satellite Experimenter's Handbook (ARRL)                              |
| £5.75   | Test Equipment for the Radio Amateur (RSGB)                               |
| £5.35   | Amateur Radio Operating Manual (RSGB) 2nd Ed                              |
|         | Oscilloscopes - How to Use Them, How They                                 |
| £5.20   | Work (Newnes)                                                             |
|         | Practical Handbook of Valve Radio Repair                                  |
| £17.15  | (Newnes)                                                                  |
| 0/S     | Radio Propagation Handbook, by W4LGF (Tab)                                |
|         |                                                                           |

#### **USEFUL REFERENCE BOOKS**

| Solid State Design for the Radio Amateur (ARRL) . | £7.60   |
|---------------------------------------------------|---------|
| Foundations of Wireless and Electronics, 10th     |         |
| Edition (Scroggie).                               | £ 10.05 |
| Amateur Radio Techniques, 7th Edn. (RSGB)         | O/S     |
| U.K. Call Book 1984 (RSGB)                        | £7.10   |
| Hints and Kinks (ARRL)                            | £4.30   |
| Electronics Data Book (ARRL)                      | £3.15   |
| Radio Frequency Interference (ARRL)               | £2.40   |
| Amateur Radio Áwards, (RSGB)                      | £3.40   |
| Electronics Pocket Book, 4th Edition (Newnes)     | £6.20   |

#### VALVE AND TRANSISTOR MANUALS

| Towers' International Transistor Selector, latest |        |
|---------------------------------------------------|--------|
| Edition (Up-Date No. 2)                           | £10.60 |
| Semiconductor Data Book, 11th Edition (Newnes)    | £8.05  |
| International Transistor Equivalents Guide        | £3.40  |
| International Diode Equivalents Guide             | £2.60  |
|                                                   |        |

#### **VHF PUBLICATIONS**

| VHF Handbook, Wm. I. Orr W6SAI new 3rd |        |
|----------------------------------------|--------|
| Edition                                | £9.75  |
| VHF/UHF Manual (RSGB) 4th Edition      | £10.60 |
| The UHF-Compendium, Parts 1 and 2      | O/S    |

O/P (Out of print)

#### orders despatched by return of post

THE ABOVE PRICES INCLUDE POSTAGE AND PACKING

O/S (Out of stock)

#### Many of these titles are American in origin

(Terms C.W.O.)

Prices are subject to alteration without notice.

**Available from** 

### SHORT WAVE MAGAZINE

**Publications Dept.** 

34 High Street, Welwyn, Herts. AL6 9EQ – Welwyn (043871) 5206/7

(Counter Service: 9.30-5.00 Mon. to Fri.)

(GIRO A/C No. 5476151)

Printed by K&SC Printers Ltd., Tunbridge Wells for the Proprietors and Publishers, The Short Wave Magazine Ltd., 34 High Street, Welwyn, Herts, AL6 9EQ. The Short Wave Magazine is obtainable through the following: Continental Publishers & Distributors Ltd., William Dawson & Son Ltd.; AUSTRALIA AND NEW ZEALAND — Gordon & Gotch Ltd.; AMERICA — International News Company, 131 Variek Street; NEW YORK, Registered for transmission to Canada by Magazine Post. January 1985.

Vol. 42 No.

12