

November 1984

ICB-1050

conversion update

GABUE beoirse

Standard S. S. S.

JRORA

Aniennos

SOR

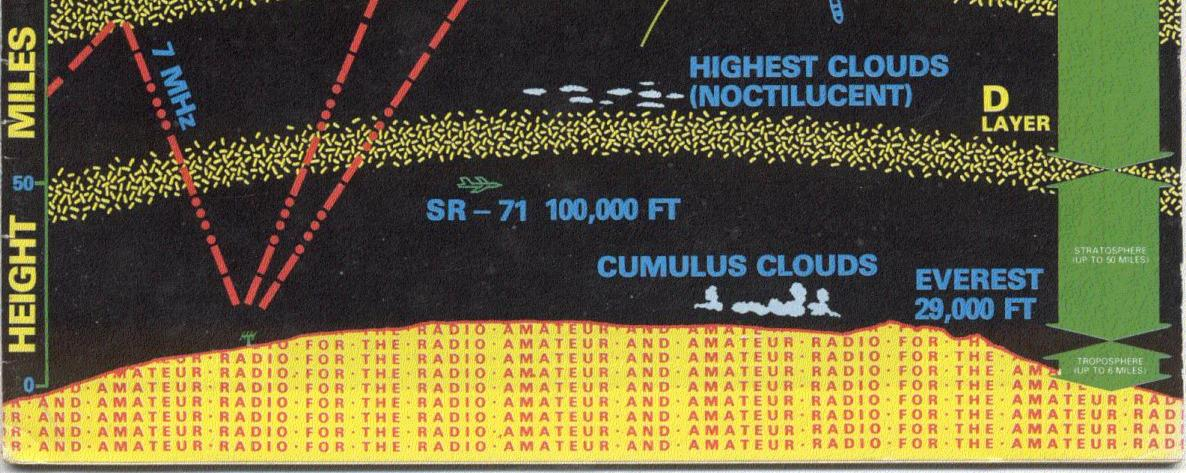
250

200

Volume 42 Number 9

Creast

V-2 ROCKET



THE SHORT WAVE MAGAZINE

ii

November, 1984



SHORT WAVE MAGAZINE

ADVERTISERS' INDEX

Page

(GB3SWM)

ISSN: 0037-4261

	I upo
J. Birkett	437
British National Radio and	
Electronics School	438
Cambridge Kits	441
Colomor Electronics Ltd	440
Datong Electronics Ltd	439
Dewsbury Electronics	435
G2DYM Aerials	441
G3HSC (Rhythm Morse Courses)	440
Hately Antenna Technology	437
D. P. Hobbs Ltd.	437
I.C.S. Electronics Ltd	403
KW Ten-Tec Ltd.	439
Lowe Electronics Ltd 3	398, 399
Microwave Modules Ltd inside from	nt cover
MuTek Ltd.	438
P.M. Electronic Services	436
Quartslab Marketing Ltd	438
Radio Shack Ltd.	436
F.G. Rylands	441
S.E.M	435
Small Advertisements 440, 441,	442, 443
Spacemark Ltd.	437
Stephen-James Ltd	402
S.W.M. Publications inside bac	
439, 440, 441, 442, 4	443, 444
Timestep Electronics Ltdbad	ck cover
Thanet Electronics Ltd	400, 401
Uppington Tele/Radio (Bristol)	
Ltd	438
Reg Ward & Co Ltd	438

VOL. 42	NOVEMBER, 1984	No.	493
	CONTENTS		
		I	Page
Communication and	DX News, by E. P. Essery, G3KFE		405
	rsion Update, by Stephen Ibbs, G4LBW		408
	odifications, by Stephen Ibbs, G4LBW		411
	Feature		412
	e Communications Receiver, by Chas. E. Mille		415
	system, Part 1, by Christopher Page, G4BUE .		418
	opatch' by D. J. Reynolds, G3ZPF		420
	with Glen Ross, G8MWR		422
	S. Fitch, G3FPK		424
	ler Shift in Satellite Signals,		
0	e, M.A., F.Inst.P, G3HMO		428
	IF Antenna, by Richard Marris, G2BZQ		429
	'Club Secretary''		431
	ent		434

Editor: PAUL ESSERY, G3KFE/G3SWM Advertising: Charles Forsyth

Published at 34 High Street, Welwyn, Herts. AL6 9EQ, on the last Friday of the month, dated the Telephone: 04-3871 5206 & 5207 month following.

Annual Subscription:

Home: £9.60, 12 issues, post paid Overseas: £9.60 (\$17.00 U.S.), post paid surface mail

Editorial Address: Short Wave Magazine, 34 High Street, Welwyn, Herts. AL6 9EQ, England.

Reg. Ward & Co. Ltd	438
Waters & Stanton Electronics	404
Geoff Watts	438
R. Withers Communications	437
Wood & Douglas	436

COVER DESIGN:

Allan & Co. Ltd., Welwyn

Prices shown in advertising in this issue do not necessarily constitute a contract and may be subject to change.

AUTHOR'S MSS

Articles submitted for Editorial consideration must be typed double-spaced with wide margins on one side only of A4 sheets. Photographs should be lightly identified in pencil on the back with details on a separate sheet. All drawings and diagrams should also be shown separately, and tables of values prepared in accordance with our normal setting convention — see any issue. Payment is made at a competitive rate for all material used, and it is a condition of acceptance that full copyright passes to the Short Wave Magazine, Ltd., on publication.

© Short Wave Magazine Ltd.

E. & O. E. VAT Reg. No. 239 4864 25

LOWE SHOP

Whenever you enter a LOWE ELECTRONICS' shop, be it Glasgow, Darlington, Cambridge, Cardiff, London or here at Matlock, then you can be certain that, along with a courteous welcome, you will receive straightforward advice. Advice given, not with the intention of "making" a sale, but the sort which is given freely by one radio amateur to another. Of course, if you decide to purchase then you have the knowledge that LOWE ELECTRONICS are the company that set the standard for amateur radio shops and after-sales service. The shops are open Tuesday to Friday from 9.00 to 5.30 p.m., Saturday from 9.00 to 5.00 p.m. and close for lunch each day from 12.30 till 1.30 p.m.

In Glasgow the LOWE ELECTRONICS' shop (the telephone number is 041-945 2626) is managed by Sim GM3SAN. Its address is 4/5 Queen Margaret's Road, off Queen Margaret's Drive. That's the right turn off Great Western Road at the Botanical Gardens' traffic lights. Street parking is available outside the shop and afterwards the Botanical gardens are well worth a visit.

In the North East the LOWE ELECTRONICS' shop is found in the delightful market town of Darlington (the telephone number is 0325 486121) and is managed by Don G3GEA. The shop's address is 56 North Road, Darlington. That is on the A167 Durham road out of town. A huge free car park across the road, a large supermarket and bistro restaurant combine to make a visit to Darlington a pleasure for the whole family.

Cambridge, not only a University town but the location of a LOWE ELECTRONICS' shop managed by Tony G4NBS. The address is 162 High Street, Chesterton, Cambridge (the telephone number is 0223 311230). From the A45 just to the north of Cambridge turn off into the town on the A 1039, past the science park and turn left at the first roundabout, signposted Chesterton. After passing a children's playground on your left turn left again (between the shops) into Green End Road. Very quickly, and without you noticing it, Green End Road becomes High Street. Easy and free street parking is available outside the shop.

For South Wales, the LOWE ELECTRONICS' shop is located in Cardiff. Managed by Richard GW4NAD, who hails from Penarth, the shop (the telephone number is 0222 464154) is located within the premises (on the first floor) of South Wales Carpets, Clifton Street, Cardiff. Clifton Street is easily found, being a left turn off Newport Road just before the Infirmary. Once in Clifton Street, South Wales Carpets is the modern red brick building at the end of the street on the right hand side. Enter the shop, follow the arrows past the carpets, up the stairs and the "Emporium" awaits you. Free street parking is available outside the shop.

LOWE ELECTRONICS' London shop is located at 223/225 Field End Road, Eastcote, Middlesex (the telephone number is 01-429 3256). The shop, managed by Andy G4DHQ is easily found, being part of Eastcote tube station buildings and as such being on the Metropolitan and Piccadilly lines (approximately 30 minutes from Baker Street main junction). For the motorist, we are only about 10 minutes' driving time from the M40, A40, North Circular Road (at Hangar Lane) and the new M25 junction at Denham. Immediately behind the shop is a large car park where you can currently park for the day for 20p. There is also free street parking outside the shop.

For many years.

I have found much pleasure in slowly tuning a receiver across the short wave bands. I remember discovering that the new wireless, just purchased by my Grandfather, had on it a short wave section. So, after the family had listened to "The Archers" and set about the evening's activities, I was left with the set to myself, able to tune around and listen to the world. I am certain that the thing that fascinated me then is still the same today; the fact that transmissions from such exotic places so far away could be heard in my own surroundings. Perhaps I am a romantic at heart but to imagine the sights and sounds of the countries originating the transmissions was special. I find it difficult to describe the feeling. I have since spoken to many people who have shared the same experience, they too find it difficult to explain.

Since those days.

things have changed and many receivers have come and gone. When compared with the large pieces of surplus equipment once used by the short wave listener in his shed at the bottom of the garden, today's equipment looks "very HI-FI". Most of the receivers carry the description "general coverage" meaning that it will tune without gaps frequencies from around 100 kHz to 30 MHz. Such wide coverage means that not only can you listen to amateurs and short wave broadcast stations worldwide, you can also hear Radios 1, 2, 3 and 4 and Laser on 588 kHz. To the short wave listener this is a great advantage over rigs which only have selected bands. It is usually the band you particularly want that the manufacturer had decided you could do without. The receivers which I now describe are all "general coverage", and I might add are each capable of giving you the satisfaction which I describe above.

the R600



At the start of the range is the TRIO R600 which costs £272.83

Although not a shop there is on the South Coast a source of good advice and equipment - John G3JYG. His address is 16 Harvard Road, Ringmer, Lewes, Sussex. (telephone 0273 812071). An evening or weekend telephone call will put you in touch with John.


Finally, here in Matlock, David G4KFN is in charge. Located in an area of scenic beauty a visit to the shop can combine amateur radio with an outing for the whole family. May I suggest a meal in one of the town's inexpensive restaurants or a picnic on the hill tops followed by a spell of portable operation.

including VAT. This is the receiver for the beginner, the person of limited means or the cynic who does not really believe my enthuse. The R600 is a basic receiver covering from 150 kHz to 30 MHz and having switched upper and lower sidebands, wide and narrow am and cw. It has a 20 dB attenuator and a noise blanker fitted as standard. Operation is simple, select the mode of operation, turn the MHz dial to the correct band and, by using the VFO knob, tune to the desired frequency. The clear digital readout makes station selection simple. The TRIO R600 is an ideal receiver for shack, bedroom or lounge.



the R2000....

Moving upward from the R600 we find the TRIO R2000. The receiver covers frequencies from 100 kHz to 30 MHz and has, in addition to the facilities found on the R600, a ten channel memory to hold for quick access your favourite stations. Memory operation is versatile, each memory retaining not only the frequency but the mode of operation. Each memory can be also used as a separate VFO. In addition to AM, USB, LSB and CW the R2000 is fitted with FM which, when used



with the VC 10 internal vhf converter, enables the amateur 2 metre band to be fully listened to. Another advantage over the R600 is that the R2000 tunes continuously up the band and not in 1 MHz sections. Three rates of tuning are provided enabling the band to be either searched diligently or quickly ''scanned''. With the optional VC 10 fitted the R2000 adds to its frequency range the VHF section from 118 to 174 MHz and, of course, operates on AM, FM. USB, LSB and CW. Fast or slow AGC can also be easily selected using a front panel switch. Altogether a fine receiver and ideal for today's listener. **The TRIO R2000 costs £436.75 including VAT**. The optional VC10 costs £117.00 including VAT and is easily fitted inside the receiver.

from JRC, the NRD515....



There are amongst us a discerning few for whom only the best is good enough. For them there is only one receiver: this is the NRD515 manufactured by the JAPAN RADIO COMPANY. The receiver is built to professional standards and is designed to give its owner the ultimate in listening pleasure. Covering 100 kHz to 30 MHz the NRD515 has pass band tuning, slow and fast AGC and a preselector covering the broadcast bands from 600 kHz to 1.6 MHz. Optional accessories include a 96 channel memory unit (NDH518 £264,00 inc VAT), a remote frequency controller giving keyboard frequency entry, plus an additional four memories (NCM515 £169.75 inc VAT) and a matching speaker (NVA515 £45.41 inc VAT). The NRD515 short wave monitor receiver costs £965.00 inc VAT.

and the AR2001....

It is rare to use a piece of equipment so refreshingly new as to be devastating. Although it has been my pleasure to use numerous receivers over the past years nothing has so captured my attention as has the AR2001 from the company AOR. Authority On Radio, AOR, sums them up exactly. In the past there have been several receivers covering parts of the HF/VHF/UHF spectrum but never before a receiver



tuning continuously from 25 MHz to 550 MHz. Never before a receiver having AM, narrow band FM and wide band FM. Never one that could be afforded by all enthusiastic listeners. The AR2001 is the new concept in receiver design combining user friendly controls to aid listening with a carefully designed receiver that actually works. The receiver with its continuous coverage between 25 and 550 MHz enables its owner to listen to a multitude of transmission sources. The provision of three modes, AM, narrow band FM and wide band FM are essential when one considers the variety of information that can be received. AM for the VHF/UHF airband channels, narrow band FM for amateur radio, CB and business radio and finally wide band FM for broadcast and TV sound. Digital frequency readout is combined with visual reminders of receiver state and for night time listening the panel is illuminated. Scanning, memories, memory scan, programmable band scan are all . part of the receiver and to aid operating the memory not only remembers the frequency but the mode of operation. The AR2001 receiver costs £345.00 inc. VAT.



November, 1984



IC27E

This must be the smallest, 2M, FM mobile available today, measuring only 38mm H x 144mm W x 177mm D. It has all the features that you probably require included in this microprocessor controlled unit. In addition, if you feel lonely and can't find anybody on the band, just press "speech" and the optional built in speech synthesizer will tell you the frequency you are tuned to. This is a boon to the blind operator or to those that tuck their rigs out of sight.

Brief features:- 25/1 Watt output, green LED readout, scanning (memories and programmable limit band scan), priority scan, programmable duplex splits, 25 and 5Khz tuning steps, 10 memory channels with lithium back up cell, normal and reverse repeater switch, dual VFO, internal speaker and optional speech synthesizer. Just ask for a leaflet and we'll be glad to send you one.



IC-02E IC-04E, (70cm).

The new direct entry microprocessor controlled IC-02E is a 2 meter handheld jam packed with excellent features.

Some of these features include: scanning, 10 memories, duplex offset storage in memory and odd offsets also stored in memory. Internal Lithium battery backup and repeater tone are of course included. Keyboard entry is made through the 16 button pad allowing easy access to frequencies, duplex, memories, memory scan and priority.

The IC-02E has an LCD readout indicating frequency, memory channel, signal strength, transmitter output and scanning functions. New HS-10 Headset, with earphone and boom microphone, which operates with either of the following:- HS 10-SB Switch box with pre-amplifier giving

biased toggle on, off and continuous transmit. HS 10-SA Voice operated switch box, with pre-amplifier, mic gain, vox gain and delay. The IC-2E continues to be available.

Please note that we now have a new retail branch at 95, Mortimer Street, Herne Bay, Kent. Give it a visit, BCNU.

ICOM TONO FORRITY.

Tono 5000E

From the famous TONO stable comes the new THETA – 5000E now ready to send and receive AMTOR as well as CW, RTTY, and ASCII.

Features include:- 5" high resolution monitor displaying 400chr. x 16 lines x 2 pages, ARQ/FEC, time clock, Selcal (Selective calling), high speed RTTY demodulator – up to 300 bauds (600 baud using TTL level); 3 shifts (170,425 and 850 Hz) and two tones (2125 and 1275 Hz); manual or automatic Tx/Rx; Battery back-up memory (72 chars x 7 channels and 24 chars x 5 channels); type ahead correctable buffer memory; Morse code 5 – 100 wpm (variable weights) + autotrack on receive; CW practice feature with random generator; Automatic CR/LF with wrap around display; Automatic letters code insertion; Printer interface; Bargraph LED meter for tuning; TOR A, B and L – the list goes on and on..... Power requirements by the way are AC mains or 13.8v DC.





Tono 9100E

The famous TONO THETA 9000E has had AMTOR modes A, B and L added to its functions providing transmit and receive facilities with selective calling on AMTOR, RTTY (with 3 selective shifts and 2 tone pairs), CW with built in practice function and random generator, and ASCII with full Duplex facility. The 9100E requires an external VDU. The battery backed memory covers 256 characters x 7 channels with Channel 6 which is divided into 16 subsections of 16 characters each and Channel 7 into 8 subsections of 32 characters. Any of the subsections may be used individually and messages can be repeated 1 – 9 times from a keyboard command.

Agent: Gordon G3LEQ, or telephone Knutsford (0565) 4040.

Please telephone first, anytime between 0900 – 2200 hrs.

You can get what you want just by picking up the telephone. Our mail-order dept. offers you: free, same-day despatch whenever possible, instant credit, interest-free H.P., telephone Barclaycard and Access facility and a 24 hour answering service. Please note that we now have a new retail branch at 95, Mortimer Street, Herne Bay, Kent. Give it a visit, BCNU.

November, 1984





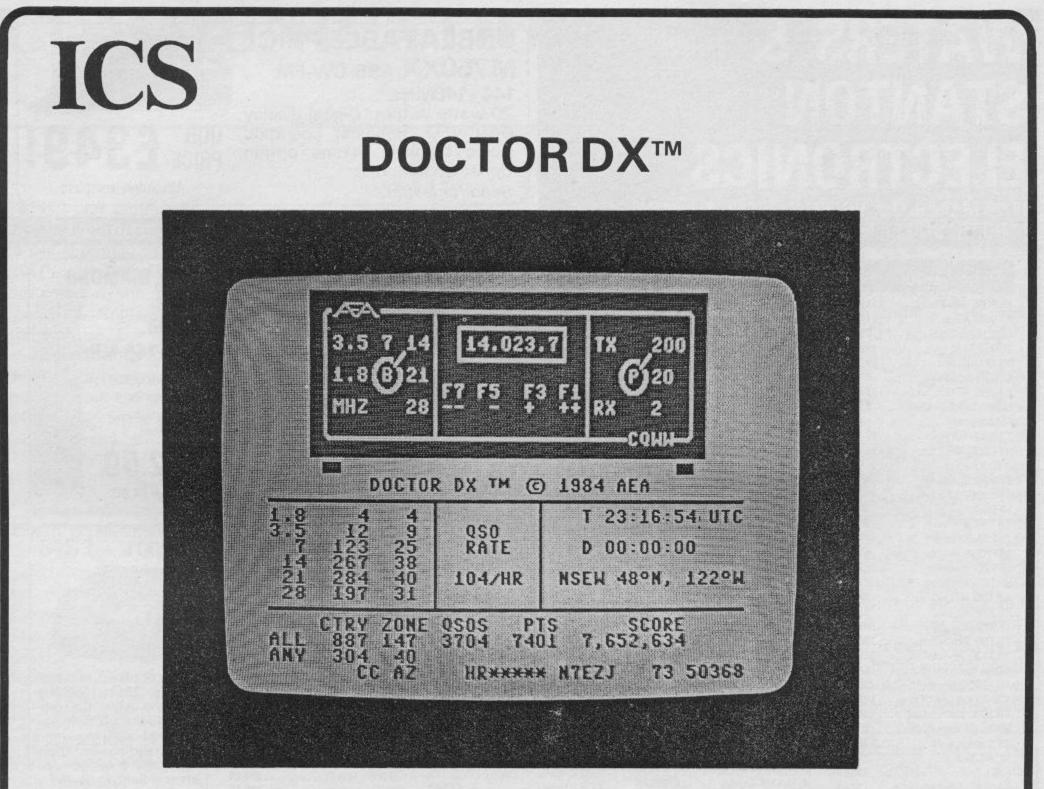
TRIO TS830S HF SSB TRANSCEIVER £758.00

NEW TRIO MODELS	
TH21E 2M FM Micro Transceiver	£189.00
TR2600E 2M FM Transceiver	£269.00
TS711E 2M Multimode Base Transceiver	£785.00

																	LOL
											9		2		5		£28
																	£41.
																	£59
nna T	u	ne	er	9		ĺ,	0	2			1	1	0	ĺ	0		£73
DOT	un	e	r.,			9	2						ੁ	1	9		£39.
																	£14.
vs						2				ê	ŝ		ŝ	Ş			£15.
Swi	tcl	h.				2	2			Q	ŝ	į,	8	ŝ	Ì		£15.
witch				Ĩ.						Ĵ	ĺ	Î	0	1	Û		£4.
tch.						3	ŝ			ŝ	2	ŝ	3	9	2		£7.
tch.						Č.					0	Ĵ					£10.
tch.			8		8	ł	5			3	8	8	8	8	9		£11.
wat	tΓ	1	10	12	d		2		2		2		0				£39.
filtor				10		*	*	1	1	•	•	1	î	•	1		£27.
tor	1		1	•		Č,	•			1	1	1	1	•	•		£4.
		• •		1		•	•		•	1	ň	•	*	•	*		14.
	ys Switch tch tch wat filter	nna Tu XXXXXXXXXXXXXXXXXXXXXXXXXXXXXXXXXXXX	nna Tune XOTune Switch. Switch. tch. tch. tch. tch. tch. tch. tch.	nna Tuner 00 Tuner. Switch tch tch tch 0 watt D.Lc filter	nna Tuner . OO Tuner . Switch . Switch . tch . tch . tch . watt D.Loa filter .	nna Tuner OOTuner Switch tch tch tch watt D.Load filter	nna Tuner OOTuner Switch Switch tch tch tch tch tch tch tch tch tch	nna Tuner OOTuner Switch witch tch tch watt D.Load filter	nna Tuner OOTuner	nna Tuner OOTuner	nna Tuner OOTuner	nna Tuner OOTuner	nna Tuner DOTuner	nna Tuner DOTuner	nna Tuner DOTuner	nna Tuner OOT uner Switch. witch. tch. tch. watt D.Load. filter ter.	nna Tuner

BELCOM L5-202E 2m hand held DM-SSB transceiver. plus accessories.	£225.00
Belcom LS20E 2M FM hand held transceiver	£139.00
Microwave Modules, FDK, and other equip available, including I.C.S Diawa.	ment also
G8-100 Base Station Antenna — Self selecting 8 band vertical — 50 Ohm ground mounted 15ft vertical manufactured by G-Whip Products.	£85.50

channels. Number of channels: 1040 (25KHz steps). Sensitivity: Better than 0.75 microvolts 10dB /SN. Memory channels: 100 (10 banks of 10). Memories can be scanned automatically or selected manually. Power required: 12V dc negative earth 300mA typical. (Display can be switched off to reduce consumption when operating portable). Size: 160 x 45 x 130mm. Weight: approx. 1Kg. (including memory backup batteries).



The Ultimate Computer Game! (Someone had to do it)

Picture yourself in the middle of a CQ worldwide CW DX contest at the peak of the sunspot cycle. Hear signals from all over the world. Call them. Work them. All with no antenna!

Unbelievable? Yes, but it's true. This new hardware/software module for the Commodore 64 has been years in development in the U.S.A. and is one of the most incredible things ever to hit amateur radio. Now, you can enhance your CW and contest skills with no fear of embarrassment. If you make a mistake only you know about it!

Doctor DX[™] allows you to tune the transceiver represented on its screen from the keyboard; to change bands, and it keeps your score. The signals you hear are correct for your location and time of day. Propagation is correctly simulated, and all 304 DXCC countries are represented — weighted according to the population density of radio amateurs in those countries. An input is provided for your key or keyer. Listen to the top of the band, and you will hear and work the slow CW stations. Move further down and the stations are faster and more "polished".

Forget about the films on the box this Christmas – you've seen them all before anyway! Turn yourself into a first class CW operator instead. Buy DOCTOR DX[™].

Price: £96.95 inc VAT P & P: £1.50 Money back if not totally amazed!!!

Available from:

I.C.S. Electronics Ltd PO Box 2 ARUNDEL West Sussex BN 18 0NX Phone: (024 354) 590





Dewsbury Electronics 176 Lower High Street STOURBRIDGE West Midlands Phone: (0384) 390063

42005

Absolutely complete

WELZ DIAMOND

144-146 MHz

PRICE L

GH22

6·5dB

WATERS & STANTON ELECTRONICS

18/20 MAIN ROAD, HOCKLEY, ESSEX. Tel: (0702) 206835 12 NORTH STREET, HORNCHURCH, ESSEX. Tel: (040-24) 44765

TRIO

INIO
TS930S HF Tcvr £1195.00
AT930 ATU £150.00
SP30 Speaker
TS430S HF tcvr
PS-30AC psu
SP430 Speaker
AT250 ATU
MB430 Mobile Unit £12.00
FM430 mod
VF0230 VF0
AT230 ATU£143.00
SP230 Speaker
TS530SP HF tcvr £669.00
VF0240 VF0
TS130S HF tcvr£576.00
TL120 200w lin£177.00
MB100A mobile mount £19.50
SP120 speaker£27.99
SP140 speaker£14.49
AT130 ATU £98.95
PS20PSU
TL922 2kw£950.00
TS780 2m/70cm £850.00
TR9130 2m tcvr £458.00
BO9A base£49.00
TR7930 2m tcvr £323.00
TW4000A 2m/70cm £488.00
TR2500 2m h/held £246.00
VB2530 30w amp£73.90
ST2 charger£54.90 SC4 Case£14.50
MS1 £33.90
SMC25 Speaker/Mic £17.00
PB25 nicad £26.50
LH2 case
BT1 AA case £5.98
DC25 12v£17.00 TR3500 70cm h/held£265.00
TR3500 70cm h/held £265.00
TM401A 70 cm £310.00
TM201A 2m £279.00
SP50speaker£14.95
R600 Rx£272.00
R2000 Rx £436.00
VC10 VHF conv£117.00
YK88C 500Hz £33.70
YK88CN 270Hz £39.48
YK88SN 1.8kHz
MC50 mic £32.98
MC60/S6 mic £53.59
MC80 mic
MC42S mic£16.00
MC55Mobile Mic
LF30A LPF
HC10 Clock
DM81 GDO

Monon, LOOLA.	161. 10
NC11 charger	£10.55
NC nicads	
CSC1A case	
YHA/5 Ant	
MMB11 Mount	
FL2010 amp FT208 2m h/held	£209.00
FT708 70cm h/held	£189 00
NC9C charger	
FNB2 pack	
PA3 12v	
MMB10	
FT203R 2m h/held	£175.00
MH-12A2B mic	
MMB21 bracket	
FT230R 2m 25w	
FT730R 70cms 10w	
FT726R 2m	
430/726	
144/726	
50/726	
SAT726	
FRG7700Rx	£385.00
FRG7700M Rx	£455.00
MEMO	
FRT7700	
FRA Ant	
FF5 LPF	
FRV7700E	
YM24A mic	
MH-1B8	
YD148A mic	£25.25
10011	State Part
ICOM	
IC751 HF Tx/Rx	
ICPS35PSU	. 1149.00
IC745 HF Tx/Rx	
IC730 HF Tx/Rx	
PS15PSU	
ICR70 Rx	
FL45 filter	
FL63 filter	
IC2KL 1kw IC271E 2m base	
IC2/1E 2m base	. 1049.00

IC271H 2m 100w..... £819.00

ICPS25 PSU. £89.00

IC290D 2m 25w..... £499.00

IC471E 70cm base.... £735.00

IC490E 70cm..... £495.00

ICO2 2m h/held. £239.00

ICO4 70cm h/held. t.b.a.

HM9 spkr/mic..... £16.50

LC3 case..... £6.95

LC11 case..... £25.00

MUTEK	
SLNA 144S. £39.9 SLNA 144U. £22.4 SLNA 144UB. £13.7 SLNA 145SB. £27.0	0
SELLING YOUR GEAR	
Cash or part exchange on all good clean gear. FOR QUOTATION TEL: (0702) 206835 LOOKING FOR BARGAINS! Telephone or send	
for our used equipment list.	
3 months warranty.)
DATONG	
FL1 f79.3 FL2 f89.70 FL3 f129.00 D70 cw tutor f56.31 AD270MPU f51.71 AD370MPU f69.00 DC144/28 f39.61 ANF f67.85 SRB2 f86.21	0 5 5 0 5
TONNA	APRIL 1
20505 50mHz £33.15	5

20505	50mHz£33.15
	144mHz£14.95
20109	144mHz£17.70
20209	144mHz£20.00
20118	144mHz £32.40
	144mHz£31.00
20117	144mHz£37.60
20419	430mHz£20.70
20438	430mHz£34.00
20421	430mHz £29.60
20422	435mHz £29.60
20199	Oscar
20623	1296 mHz £25.90

ROTATORS
AR200XL VHF
CDEAR40 HF/VHF £105.00
9502B VHF £59.50
9523 bearing
KR400RC HF £121.50
KCO38 clamps
KSO65 bearing
KR500 elevation £131.85

NEW CATALOGUE NOW AVAILABLE SEND S.A.E.

UNBEATABLE PRICE

20 watts output. Digital display.

Noise blanker. 70cms option.

Dual VFO. Repeater operation. OUR

M750XX SSB-CW-FM

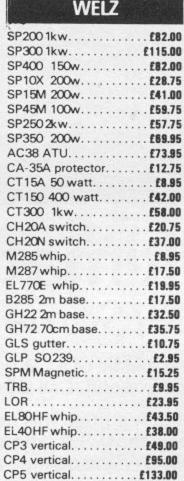
144 - 148MHz

Up/Down mic. R/T.

Send for leaflet.

FDK M725X 2m 25w..... £239.00

M750XX 2m 20w	£349.0
EXP430 70cm tvrtr	£269.0
Palmcomm II 2m h/held	£135.0
ATC720 AM Rx	£179.0
RX40 FM Rx	£142.0
Contraction of the local division of the loc	



KB105 vertical..... £89.00

No other aerial matches its performance and price!	
£32.50 Carriage £4.00.	-
AR2001	£345
This popular in covers 25 to with no gaps. If hensive sca channel spacin broad and narrow make this a num choice. Send for	550MHz Compre- anning, ag, and w filters aber one

WELZ SP15M "MADE **TO MEASURE**"



The most famous of all the Welz products. Covers 1.8 to 160MHz and measures vswr and in line power. Scaled 2.5; 20; and 200 Watts this is the ideal shack meter. £41.00

HC10 Clock	BP3 nicad. £25.00 BP4 AA. £7.96 BP5. £48.00 DC1 12v. £12.50	NEW STOCKS JUST AR PANASONIC RF-3100 SY	RIVED! NTHESIZED RECEIVER * 31 bands 150KHz – 30MHz. * VHF FM 87.5 – 108MHz. * SSB – CW – AM.
YAESU FT1 HF Tx/Rx. £1567.00 FT980 HF Tx/Rx. £1329.00 SP980 Speaker. £61.50 FT102 HF Tx/Rx. £719.00 FC102 ATU. £185.00	MICROWAVE MML144/30LS £75.00 MML144/50S £92.00 MML144/100S		 * RF gain control. * Digital display + S-meter. Undoubtedly super value and ideal as a good basic gen. coverage receiver. Come and hear our demo model. SAE for leaflet.
SP102 Speaker £55.00	MML144/2005 £245.00	TRULY PORTABLE! 230v	AC, 12V DC or Int. Datts.
FM/AM	MML432/30L£139.95 MML432/50£129.95 MML432/100£245.00 MMC435/600£29.90	SPECIAL G5RV ANTENNAS	MAIL ORDER SLIP
FC700 ATU	MM2001 £189.00 MM4001KB £299.00 MMT144/28 £109.00 MMT432/28S £159.95	5 BAND DIPOLES 80-10m. Overall length 102ft. with 32ft. of 300 ohm feeder. Ready built	To: – Waters & Stanton 18-20 Main Road, Hockley, Essex. Name Address
FP757GX PSU£145.00 FP757HD PSU£179.00 FL2100Z amp£599.00	MMT432/144R £184.00 MMT1296/144 £215.00 MMC144/28 £29.90	with insulators and SO239 connector pro- vided. Simply connect	Items required
FT290R 2m Tx/Rx £279.00 FT790R 70cm Tx/Rx £259.00	MMDO50/500£75.00 MMF144£11.90	to 50 ohm cable. £13.95 p&p £1.50	Carriage: – Items under £10-£1.00; Over £10-£1.50; Larger aerials £4; Rigs £3; Securicor £6.

MOTER	
SLNA 144S	£39
SLNA144U	
SLNA144UB	
SLNA145SB	

FL1	£79.35	
	£89.70	
	£129.00	
	£56.35	
	£51.75	
	£69.00	
DC144/28	£39.60	
ANF	£67.85	
	£86.25	

20505	50mHz£33.15
	144mHz£14.95
	144mHz£17.70
	144mHz£20.00
	144mHz
0113	144mHz£31.00
	144mHz
0419	430mHz£20.70
0438	430mHz£34.00
0421	430mHz
0422	435mHz £29.80
0199	Occar 634 20

405

COMMUNICATION and **DX** NEWS

E. P. Essery, G3KFE

THE past month has seen a complete change in the weather from summer into late-autumnal winds, rains and storms; and the activities of Hurricane Hortense on September 7 will have flooded many a south-east England shack and brought aerials down. For myself, as the lightning and noise seemed to travel over home and shack, I sat powerless and prayed that the receiver front-end would survive — having left it connected to one of the aerials. The moral is pretty obvious!

The Mail

The general consensus of opinion over the month is that the bands have been quite distinctly below par, continuing a trend noted over several weeks now, and regardless of aerials. Interestingly enough, the sunspot count isn't all that way down yet; July showed 37, and August 25, which equates to 1977, but, as the RSGB News on September 23 reminded us, the figure was 1.9 in July 1976 — so we've a way to go yet! On the other hand it is generally reckoned that as the sunspots fall away so conditions on the lower bands pick up — so let's start with Top Band.

160 Metres

The first thing for mention here has to be the receipt of "Canadian Top Band News", issue 4, comprising some 26 pages. While this is a Canadian source and therefore slants towards Canadian Top Band activities, it is also the nearest thing we have seen yet to the much-missed W1BB bulletins. This writer feels it is well worth the maximum support we can give to it (and so also, we believe, does W1BB). Apart from the reports of DX worked, and DX coming on the band, there are also some interesting articles on aerials. VE3INQ is the 'prime mover', with print done by VE3HCT. Ivan, VE3INQ, also mentions that there is another Top Band bulletin around, called the "West Coast 160 Bulletin". VE3INQ is very keen on expanding the coverage of his Canadian bulletin and would be amenable to receipt of IRCs to cover the costs of what is to be a non-profit making exercise. On that basis we weighed the copy we have here and made it just over 60gm, so the postage charge for that from VE land is appropriate. The address is: Ivan T. Payne, VE3INQ, Box 276, STN 'A', Weston, Ontario, Canada M9N 3M7. Turning to the "West Coast 160 Bulletin", the address for this is N7CKD, 4248 'A' Street, South East, Box 609, Auburn, Washington 98002, U.S.A.

Still with VE3INQ, an interesting proposal is to have a world-wide liaison frequency or Top Band DX net; plus (even more interesting) a summer world-wide DX contest on the band (southern hemisphere winter) - it has been suggested by GD4BEC that it be timed to coincide with the RSGB Summer Top Band contest, which always gets support on this side of the Pond; and we believe that G3SZA has some input on the subject too. Our own feeling is that to make it coincide with the RSGB event might be a bit unfair to those who aren't so ambitious, and so do the RSGB contest entry-list no good. Anyway, kick it around, everyone, and let us know your views, or write direct to VE3INQ.

On the subject of the revival of the 'DX window' concept, it has become pretty evident that a main reason this has gone by the board is that Europeans have been hearing Ws and calling them on their own channel; if the W didn't know or care about the 'window' scheme, then he took the QSO, others heard and copied, and the DX window was dead. Should we not — all of us — make some serious attempt this season to bring things back into line? And, still on this kind of theme, what about a revival of the "First-Timer's" tests of yore — would it not be a good thing to revive them, if only as a means of showing people how it ought to be done?

G2HKU (Sheppey) wasn't very keen on the band, thanks to the racket of static, but he did manage to work CW to E17CS, UQ2PQ and IV3DVN, plus his usual SSB to PA0PN and PA0KJF.

G4AKY (Newport) didn't have a particularly good month on the band; his CW went out to OK2PGT, OZ1BYB, UC2LCB, GI3ALT, F0IR/TK in Corsica (didn't he have a pile-up on him where ever he appeared - no-one believed he was only Corsica!), GM4DMA, F6IGQ, F6IFX, UA3VEW, DL1TM, GM3LOM, EA1AXX, UA4HBW, SV0AA, PA0HIP, 11BVJ, 14TSV, PA0AVV, DK0BP, SP5BAK, and UL7MAN. Heard but not worked were HZ1AB, UG6GAW, YB5ASO who is ex-YB5AES, VK6HD, and VE1ZZ. In Hastings, G3BDQ wrote early as he was off for a holiday and was due to arrive back on deadline day. In the meantime, yet more aerial changes have been made, and the amount of vertically polarised signal being radiated has gone up. John offers contacts with UQ2PQ, OY7ML, RF6FFW, RA9QBX, UT4UC, LZ40KDP, EA6NB, IIBBJ, FOAHY/FC, and as the prize of them all, VK6HD on September 10 at the latter's sunrise time - 2200z.

November 30, at 2200z is the start time for the ARRL 160-Metre contest, going on to 1600z on Sunday, December 2. This one is W to DX, and QSO's between countries outside W don't count. Receive RST and the ARRL section, transmit RST plus country or if /MM your ITU zone. Multiplier is the number of ARRL sections plus VY1/VE8. Use of the 'DX window' is mandatory in this contest.

Eighty

Some more signs of life become apparent. Nick Carter, G2NJ, notes that the TOPS CW club net on Sunday afternoon continues; one day GW8PG was one of the first to call GW6AQ, from his spot near Wrexham where he was running one watt; that QRP signal was copied by all those in the group. G2NJ had a lunch-time contact with PA3BLQ/MM off Texel, G2CNN was worked in Norfolk, and it was learned that he was going to St. Albans the following day for five weeks, complete with the HW-8 - and a week later G2CNN/A was heard at good strength and calling PAOCQ. Nick also notes that the QRP beacon station PA0GG, at one watt, is run by the chairman of the Benelux QRP club, from a QTH near Haarlem.

A new reporter is G4VFG (Ivybridge, Devon) who spends most of his time on the HF bands a-chasing the countries; however, he can work the lower bands, albeit in the present report Peter says simply "nothing of interest on the band".

We have a letter from G3TIS of British Telecom, who asks us to mention that they have an eighty-metre net which is open to present or retired members of the Post Office or British Telecom, and also to PTT employees of other countries. Look for G4BHQ, around 3750 kHz (\pm QRM), every Wednesday evening at 2000 clock

time.

We come now to a letter from Gus Taylor, G8PG, who says he has been away at the GW QTH near Wrexham. For most of the month there was a problem with family commitments so all that was done was the odd ragchew using one watt RF out on Eighty. Over the weekend September 30/31, Gus managed some more concentrated activity and during the 48 hours the one watt out was able to work 18 countries on 3 continents — VO1AW and VE1ZZ were also heard at S9 but local thunderstorms at the American end meant they just weren't hearing the EUs.

G3ZPF (Kingswinford) says his inverted-V is now up to 28 feet and will go up a few more once the neighbourhood is used to the present position. The compressed trap dipole has been replaced by a full-sized one; it is at the moment set up for the SSB end, but has tails available to shift it to the CW end. It gets out well enough to G and Europe, but David was a bit miffed to hear a DL station working some VKs and JAs that David couldn't even hear! However, the pain was eased when the DL said he had a *three-element beam*!

G2HKU was not enormously impressed by conditions, but he did use his four watts of CW QRP to make contacts to ON6OG and G3HRV. On a totally different tack, Ted notes that he has not heard anything of EI9J lately — and a few discreet enquiries don't seem to have produced any answers. Any offers of news?

Forty

Most people don't like the band much; which is exactly the reason why others spend most of their time there! To be a bit more serious, it is true that the band suffers somewhat from the different band limits in other parts of the world, and from the attentions of the Red Army Choir — after all, for them, the band is just about ideal for cross-country QSOs — but, a few layers down, if you have an attenuator or a very good dynamic range in your receiver, there is DX to be had for the dab hands.

G2HKU mentions just one contact, with F0AHY/FC — why does he continue to sign /FC when the others all use /TK?

Forty for G6QQ (Hoveton) was a matter of SSB with LU8DYV, PY5EG, ZP5JCY, UF6VWA, and UZ9CWW, all worked in the WAE contest weekend.

New Bands

G4UZN (Leeds) describes conditions as "indescribable!" 18 and 24 MHz were both completely dead for most of the time while 10 MHz wasn't much better. The latter band, on CW gave contacts with W1, W2, W3, W4, W8, KP2V (U.S. Virgin Is.) EA8AGF and OK8ADY/P; 18 MHz accounted for CT2FN, DL8CM, I0FUQ, LU1DOW, and 24 MHz DL1RX, DL7AFV and LU1DJO. G4UZN says the Argentine stations are very active, with high power and beam aerials, plus very sharp ears! Our only other new band reporter is G2HKU, who used CW, of course, to raise VK3MJ on the band.

took place as this was being written, on 3510 kHz CW at 1000z, October 7. However, a letter to Nev. with an s.a.e., will bring all the details and also details of the Association itself. If it gets airborne, membership certificates and QSL cards will be made available dependent on the degree of support. Write to: Nev. Kirk, G3JDK, 54 Allendale Road, Rotherham, Yorks S65 3BY.

There seems to have been a hang-up over our report that the G—QRP Club weren't notifed of the Yeovil Club QRP convention. They indeed were, and a mention was made in the G-QRP Club magazine Sprat. My apologies to all concerned.

DX News

This is culled from *The DX Bulletin* and also *DX News Sheet*, not to mention little words in my ear and, as has already been mentioned, VE3INQ's *Canadian Top Band Bulletin*.

It does seem at the time of writing that the DJOUJ trip to Albania has aborted — and if the trip has aborted, the ZA operation is in the same boat. However, the noises being made are by way of saying that they aren't quite as rigid on this matter of amateur radio as they were; like the Chinese position, it looks like being a long and slow job to get the permissions, and then a long and slow job to get any form of operation by Albanian nationals, after which we might see some operation by foreigners of Albanian extraction. Patience is the thing.

5X5GK, we are now told, is ex-VE7FXX, and is getting new beams up. He is asking for support in getting up the documentation needed for ARRL/DXCC approval; thus reports *DXNS*. *TDXB*, who had the story Gerry was not licensed, amends this in issue 257, to say that he is VE7EXX . . . This column continues to doubt the whole story.

VE3FXT is heading into an operation which will see him operate from 100 DXCC countries; the first are to be GW3WNE, GD3WNE, and GM3WNE before heading off into Europe. If you work him in the 100 countries you will receive a gold medal; but the QSL information is not in yet.

What about S. Yemen, where the last operation was VS9ARS back in 1967, says *TDXB*? Apparently OE6EEG has the odd contact there and hopes to see 70 action from a local operator before the end of the year.

a year as J5WAD; so far it has been Twenty SSB, but as a Soviet citizen, he is likely both to be legal and a good CW operator.

The CE0AA operation seems to be rocking them in the aisles, and has now spread its list operations to Forty and Eighty. Other ones to have spread are the BY1PK and BY4AA activities; both heard on Eighty and Forty and we understand, someone is asking them to appear on *Top Band*!

Sense!

From TDXB we not that ARRL has filed with FCC a 'Request for Issuance of Declaratory Ruling' asking FCC "to exercise federal pre-emptive authority over state and local zoning regulations which affect transmitters and antennas used by amateur radio operators." The gist of this one is that it is an attempt to remove amateur radio aerials and towers from the ambit of the local planners. FCC seeks comments on this, so it will be a while before we see an answer — but it is a thought that RSGB could well take up the matter on our behalf, the more so now that the TV and CB aerial users have driven a coach-and-four through the current legislation.

"CDXN" deadlines for the next three months:

December issue—November 8th January issue—December 6th February issue—January 4th Please be sure to note these dates

Further to our note about S. Yemen just now, *DXNS* latest issue notes a station signing 7O2LZ, and asking for QSLs via I6PQP. All we can say is . . .?


Ten Metres

Not a lot in the way of reports. G4HZW (Knutsford) sticks to the band and to his two-element Quad plus half-wave vertical. All he found was a little Sporadic-E, plus occasional poor openings to Africa and South America. It added up to LU7HJM, LU4HER, LU6FAZ, LU6ETB, PT2TF, PY5EG, EL2AK, I, YU, UZ2FWG, HB9, F6, EA and GD3ZAR/P. As for the RSGB Activity Contests, Tony says they were played off in very flat conditions, so that G4HZW only worked stations within a 100-mile radius of home. Tony's comments on conditions are echoed by G3NOF (Yeovil); Don went through the month without making a contact on the band, but he did note some openings to PY and parts of Europe. Ten metres was yielding the odd contact to G6QQ during the WAE SSB contest, with LU6ETB, LU7HJM, PY1YT, PY1BPE, PY2TF, and PY5EG booked in. G4VFG (Ivybridge) points out the value

Snippets

We have a letter from Nev. Kirk, G3JDK, who asks for a puff for the 'Aircrew Net' which they are trying to get off the ground as a part of the existing Aircrew Association. This association is made up of members and ex-members of aircrews of the R.A.F. and Allied Airforces, who flew before, during or after W.W.II and who now hold amateur transmitting licences. The pilot net — sorry about the pun! — Operation from HS, Thailand, banned since 1982, is being pushed by the Thai P. & T. Director, Mahidol Chantrangkul with his government colleagues; however, they aren't too keen. Things, in fact, haven't been any too happy since the days of HS1WR, the late General Kamchai Chotikul, who could convince his colleagues we amateurs were trustworthy. HS stations which may be heard are usually pirates, but may be foreigners who obtained their licenses before the 'voluntary ban' and gear impoundment.

In Guinea Bissau, UB5WAD is there for



The operating corner of the Rev. George Dobbs', G3RJV, new shack in Rochdale, Lancs. The item of equipment receiving attention is a home-made 20m. portable transceiver.

photo: "Rochdale Observer"

of a CQ call when the band sounds dead; afternoons and early evenings seem to have been the best times for this ploy, and the best stations raised included CE3HFI, PP7HS, LU5DNC, LU3DGW and CE3CRL.

Fifteen

For most of the time, certainly as far as the column is concerned, a decided pain G3NOF (Yeovil) found the band poor, but with a few short-path openings to SE Asia around 1400z; Africans appeared around 1500z with the skip moving northwards until, around 2000z, some South Americans appeared. The North American stations were heard at odd times between 1300 and2000z, but there was nothing heard of VK, ZL or the Pacific. SSB contacts were made with A92F, A92P, CE0AA on San Felix, H5ADX, JH3YJM, PP7HS, S83H, TR8JLD, TR8SJC, VQ9CI, VU2DDT, VU2GI, ZS1AAQ, ZS6TUK, W2, W3, WI4K, H5JB, KA5W, W0MJ, UFs, ULs, UMs, and UA9.

"Iffy but interesting" was the description by G4VFG; Peter worked PT7CAW, LU9FHF, YC3II, 9M2FD, TA1UA, ZS1OR, PT7CQ, S79CW, 5Z4OT, JY9CL and Z21BP. Gotaways were 3X4EX, EL2EF, TR8STC, CX2AQ, A22ME, the last two being on CW. Peter practices by working the louder and slower stuff on key, and mentions that earlier in the year BY2BB gave his QSL Manager as K5TT — we doubt that one being the real McCoy, somehow!

Now Twenty

G2HKU normally reckons on the autumn conditions showing his ZL morning skeds picking up again, but at the time of his letter nothing had been heard; CW has worked TI2PZ, HK3NR, YV5ANT, JX5DW and LU2WM, while a bash with the four watt ORP rig yielded a CW QSO with G8CJ/W0. G3NOF says he hasn't heard a lot from the VK/ZL/ Pacific neck of the woods this month, save for a few short-path VK openings. North Americans were strong most days around 2100z and SSB QSOs were made with AP2MQ, C53CL, CT2BB, CT2CQ, CT2EF, CT2EJ, EP2MJ, FOAHY/FC, IMOLYN, J37AH, PP1AE,

RF6FR, RF0FWW, S79WHW, TF5EP, TR8JLD, UA1OT (Franz Josef Land), VK3EZ, VK5QI, VP2MO, VS6CT, VU2CVP, UZ9CWW, UZ0QWE (Zone 19), VQ9CI, IZ9A, 5H3BH, 7X2LS, 9J2BO, 9M2CO, 9X5MH, 9Y4NP and 9Q5MA.

G6QQ's twenty-metre listing on SSB includes W4YJ, W1CKA, JX5DW, 4S7VK, and JX5DW again, plus contest contacts on SSB with K1AR, K2WK, WB2REM, KY2P, ZS6TUK, UA9, UF, and UL; CW accounted for W0UBT, K1RH, K9QIE, Z23JO, N3ATQ, AA4V, K1RH, WB9OBA and W6FAY.

All his aerials, bewails G4VFG, fire straight up in the air on this band — to make himself heard he reckons to need a Quad and full power, neither of which does he own! Take heart, much has been done on the band with four watts of output into a G5RV — provided you can get it up a bit higher. Increasing the height of the mast by

W4, W0, YC5NOF, YC6RO, 3X4EX, VP8ASO, VP8ASR and 9M2DC.

Turning to the log of G6QQ, we note on SSB PT7CAW and VE1AWG; CW came up with KA2QMU and 4X6IL. In addition, the SSB bash during the WAE contest worked N1AU, CE4EBJ, JA5RH, JA6LDD, JA6YDH, LU2AH, PY5EG, YV5JEA, ZS6BYK, ZS6TUK, 4X6FR, K1VSJ, K1XM, W2YV, N2VW, KV2CNJ, K2NJ, KY2P, N4UH, N4ZC, K4YKZ, a couple of feet a month is a good ploy . . .!

Finale

That's it for another month. The deadline for the arrival of your letters (and lets have *lots* of 'em!) for next time is in the 'box' and they should be addressed, as always, to your scribe, "CDXN", SHORT WAVE MAGAZINE, 34 High Street, Welwyn, Herts. AL6 9EQ. *Cheerio!*

December issue due to appear on Friday, November 30th

Icom ICB1050 Conversion Update

STEPHEN IBBS, G4LBW

Introduction

IN June 1983 a modification was published in *S.W.M.* for the Icom ICB1050 CB rig, to give 40 channel capability, with repeater shift, on 10 metres. In August of the same year this was followed by a modification to the two-digit display to read 31-70 (coresponding to 29.31-29.70 MHz), instead of 1-40, with the display automatically changing when operating in repeater-shift mode. Since then several readers have written and phoned with appreciative comments; however some have requested a slightly different modification.

To explain further . . . the repeater shift design worked by moving the frequency up 100 kHz on Rx; this was so that by flicking the repeater switch it was possible to listen on the repeater input. (The 10 metre repeaters in, for example, America have a 100 kHz shift, with the input lower than the output). The suggestion being made was that it would be better to follow normal convention and have the shift operate by *lowering* the transmit frequency by 100 kHz in repeater mode rather than raising the receiver frequency.

Circuit Diagram

Readers interested in building this design, shown in Fig. 1 are advised to refer to the June and August 1983 issues for more details of the principles of operation, particularly concerning the display modification. The channel coding changes basically consist of increasing the binary code inputs to the synthesizer divisor pins, using two CD4008 4-bit adder ICs. To convert the rig to 10 metres requires binary 171 to be added to the inputs generated by the channel switch, and the previous design produced this amount for Tx/Rx (simplex) and Tx (repeater), with 181 for Rx (repeater). What would now be needed to shift 'transit low' is 171 for Tx/Rx (simplex) and Rx (repeater), and 161 for Tx (repeater). By using pin 3 of the mic-socket which, when it has had the earth strap removed from it, goes to 0ve on Rx, it is possible to control one set of inputs to the 4008 to provide the repeater shift.

	ble of Values
FI	igs. 1 and 2
R1 = 47K	TR1 = BC109
R2, R11 to R18 = $10K$	IC1, IC2, IC4 = 4008
R3 to R9 = $100K$	IC3 = 4070
R10 = 4K7	IC5 = 74LS47
R19 to R25 = 1 K5	IC6 = 78L05
Also: PCB, Veropins, small a wire.	aluminium brackets, and interconnecting

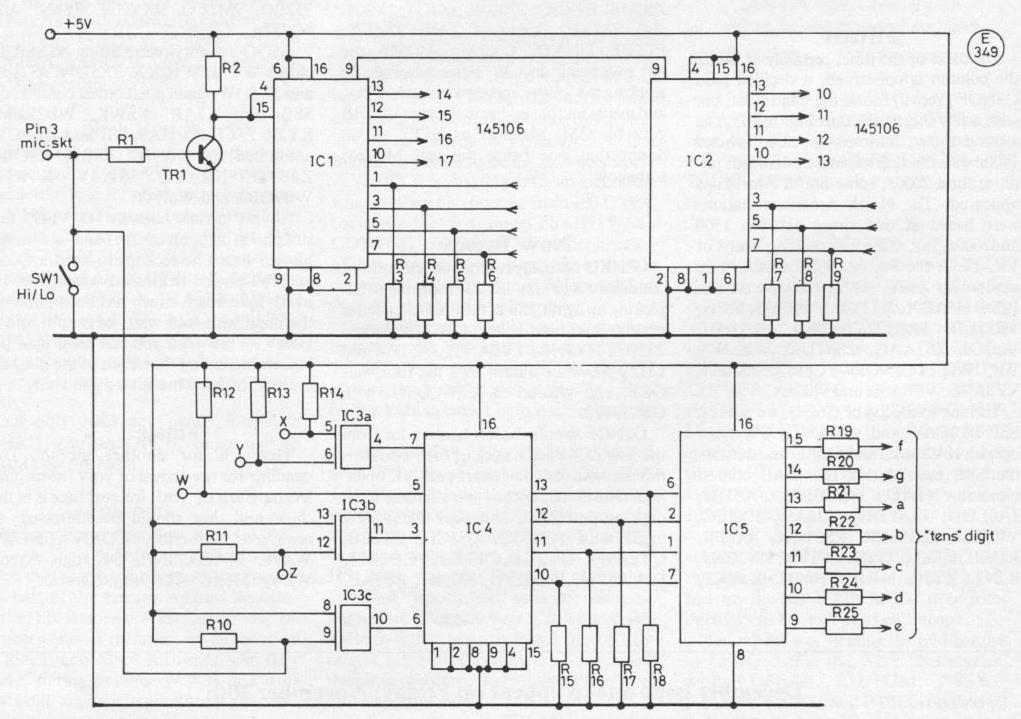
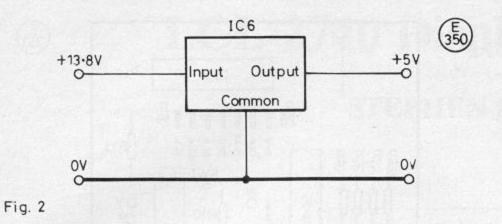


Fig. 1 CIRCUIT DIAGRAM



All this might sound rather confusing, but thankfully the codes themselves are simple, being shown below.

171:	1	0	1	0 1	0	1	1	
161:	1	0	1	0 0	0	0	1	
pin:				15	2	4	6	(IC2)

It can be seen that only two pins, 4 and 15 of the first binary adder, need to change state from 'high' to 'low' This requires just one inverter, easily accomplished by a cheap *npn* transistor. Thus under 'normal' simplex conditions SW1 is closed. TR1 is consequently turned off, causing pins 4 and 15 of IC1 to be pulled 'high' by R2, thereby adding 10 to the 161 already being produced by tying pins 6 and 2 (IC1) and pins 6, 4, 2, and 15 (IC2) to 0ve or + ve as appropriate. This consequently generates output of binary 171 from ICs 1 and 2 (pins 10-13) which goes to the synthesizer IC, an MC145106.

In repeater mode SW1 is opened, and when on receive, the transistor is still turned off, the base being held 'low' by pin 3 of the mic. socket; thus the circuit continues to generate binary 171. However when transmitting, this pin is disconnected from earth and so R1 and R10 pull the base 'high'. Actually, measuring the voltage on the base will reveal approx. 0.6v, caused by the base-emitter diode conducting, but this is sufficient to turn the transistor hard on, pulling pins 4 and 15 low. This causes '10' to be subtracted from the binary code, resulting in 161, and 100 kHz drop in frequency, because each binary code unit equals 10 kHz, the standard CB channel spacing. The inputs from the channel switch all have pull-down resistors because when not held 'high' by the channel switch, the pins would otherwise just be allowed to 'float'

The August '83 modification to the display converted the 1-40 digital readout to 31-70, and this has been incorporated into the design presented here. It also registers the repeater mode when it will display 21-60 on transmit. Only the 'tens' digit needs changing, and a CD4008 is again used, this time to add or subtract one from the binary codes generated by using the switch digit-lines to control some EX OR gates. The final binary output from the 4008 is decoded by a 74LS47 7-segment driver, which drives the 'tens' digit.

Unfortunately the Icom rig has the 'a' and 'd' segments joined together, *see* Figs. 3(a) and 3(b), and the track joining these two (on the small display PCB) needs to be cut, so that they can be driven separately. Looking from the back of the rig, the track that needs to be cut is the 3rd from the left, and the break should be made between the junction of the two boards and the actual digit pin. There are a total of 8 connections on this edge. Readers unwilling to do this surgery can instead just connect the lead from pin 15 (IC5) to the 'a' pin on the switch board *via* a 680-ohm resistor (instead of the 1.5k), and ignore the 'd' output from IC5. The effect of this will be to cause some of the digits to look distinctly odd, but probably recognisable. A small 3-terminal regulator IC6 has been included (Fig. 2), because the 5ve supply already in the rig may not be able to handle the slightly heavier current demand. polarity of the ICs, and please note that some of the resistors have to be mounted on end to save space. Insert Veropins for the various interconnections, and don't forget the link wires, necessary to avoid designing a double-sided PCB! After examining the board thoroughly, connect the supply, and check that the regulator is giving the correct output voltage.

If all is well, switch off, and remove, from the main PCB of the transceiver, the switch wires going to the divisor pins (10-17) of the 145106, but leave them attached to the switch PCB. Pin 10 originally had no lead connected to it, and the PCB hole will probably need clearing of solder. This article assumes that the Hi-Lo switch is going to be converted into the repeater switch, so remove the *yellow* wire from this switch and discard. The *orange* wire is soldered to the *red* + ve lead on the volume control.

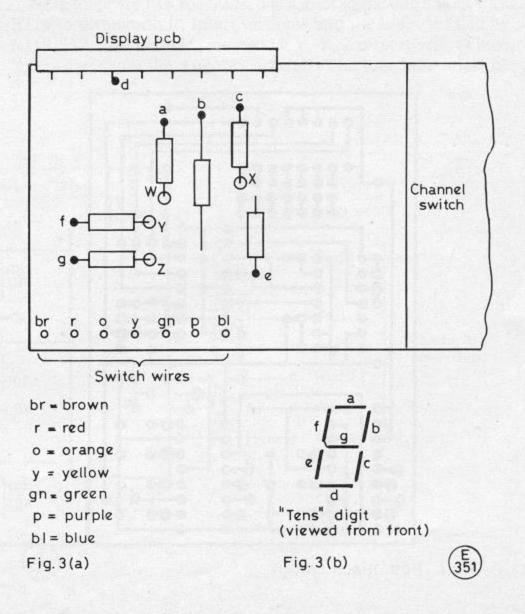
Part of the component side of the switch PCB should look similar to Fig. 3(a) when viewed from the rear of the rig, and the marked 6 resistors only must be removed. Veropins should be inserted into the holes marked W, X, Y, Z, ready for connection to IC3, and a-g for connection to R19-25. Note that two holes will be left vacant: one just below 'X' and the other between 'Z' and 'e'. Take time with the inter-wiring and check after each group for any errors. Do not be tempted to solder the wires in direct, without terminal pins, as the PCB tracks lift off the backing material very easily. Now proceed as follows:

(a) Connect the 7 switch wires to pins 7, 5, 3 and 1 of IC1 and pins 7, 5 and 3 of IC2 in order, according to the colours shown on the component overlay. They should be in the normal resistor colour coding order, brown to violet. *NB:* the June '83 component overlay showed the green and blue wires mixed up accidentally.

(b) Connect pin 3 of the mic. socket to one terminal of the Hi-Lo switch, and then from the same point run one lead to the base of TR1, and another to pin 9 of IC3. The other terminal is connected to 0ve. (*NB*: the switch has a spare pole which could be used, *e.g.* to light an LED showing that the rig is in repeater mode).

(c) Connect the 8 leads from ICs 1 and 2 to pins 10-17 of the 145106, according to the component overlay.

(d) Connect the 7 leads from the 74LS47 (IC5) to the switch board. The 'd' segment will have to be attached direct to the



Construction

A single-sided PCB has been designed and is given in Fig. 4. Mount all the components according to Fig. 5, checking the display PCB, on the digit pin itself; this is quite fiddly so take time, and don't use a hot poker soldering iron!

(e) Connect the W, X, Y and Z lead from IC3 to the switch board.

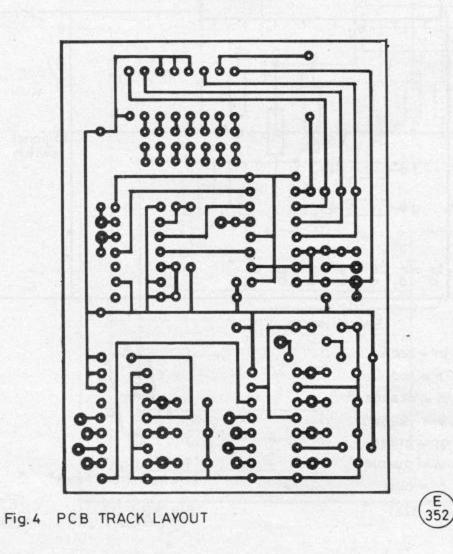
(f) Finally, connect the 13.8ve and 0ve lines.

Alignment

Note that the case is floating, as can be seen by the decoupling capacitors by the aerial socket, so a useful place for any probe earth is the screen of the transmit strip. The prototype was mounted in the case, above the 3 crystals, using two small aluminium brackets, after the rig had been tuned up. This was described in *S. W.M.*, February and June '83, but is repeated and much expanded here for convenience. Tune a nearby receiver to 29.6 MHz, and then press the p-t-t whilst on channel 60. *Slowly* unscrew the core of the VCO coil T202 until a signal is heard. If the core is sealed with wax it can be loosened by *very quickly* touching it with a soldering iron, then unscrewing the core. Be careful not to melt the plastic screw-thread in the former! Next tune T208 and T209 for maximum signal.

Some have experienced difficulty hearing the signal on the monitor receiver, and may find it easier to monitor the voltage on pin 7 of the 145106 whilst unscrewing the core. It should read approximately 1v. on receive and 2v. on transmit. Now tweak the transmit strip for maximum output on a power meter, adjusting T207, T208, T209, T301, T303, T305 and T307; 4 watts should be possible. Readers may find it easier to preset the coils. These were almost the same on three rigs aligned by the author, but obviously component tolerances mean that they are only approximate. Set T207, 208, 209 and 301 with the cores approximately 4-5mm. below the top of the former. The core of T303 projects about 2mm. above the former, whilst the cores of T305 and 307 are almost level with the former tops.

Use the most sensitive meter movement possible with a sniffer probe (coax terminated with 2-3 turns of 18-20 s.w.g.) placed over T301. Repeatedly tune T207, 208, 209 and 301 until the meter flickers, then tune for maximum deflection, moving the meter away gradually, until life appears on the power meter. The cores interact, so go through the transmit strip several times. If it appears to be tuning-up but on pressing the p-t-t some weird sounds come through the speaker, then the VCO is probably on



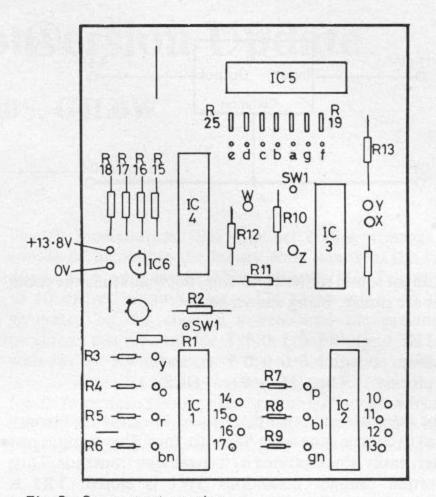


Fig. 5 Component overlay

the edge of lock. Slightly 'tweak' T202 until it locks securely, when the sounds should hopefully stop. All these adjustments take time, particularly finding that first spark of life, so patience is needed. On receive T101 and T102 are adjusted for best received signal, indicated on the 'S' meter. The Rx performance can also be improved by:

(a) Replacing the ceramic filter CF101 with a 2-pole crystal filter (10.695 MHz) available from *Cirkit*.

(b) Replacing C103 with 33pF and retune.

(c) Replacing C106 with 10pF and returne.

(d) Improving the squelch circuit and one course might be to fit the *Cirkit* noise squelch kit, designed for CB rigs.

(e) The silk-screened overlay of the main PCB shows an extra coil to the right of CF102. In the author's prototype the capacitor and resistor were removed from this position, and the wire link removed from the R118 pads close by. These were replaced with a 10k resistor and a Toko LLC4828 coil (Cirkit) in an effort to improve the receiver performance. The difference was marginal, and readers must decide if the effort is worth-while.

(E 353)

After tuning, reseal the coils by holding an unlit candle over them, and melting the wax with the soldering iron, allowing a few drops to fall onto the coils.

Check final frequencies by adjusting CT202 on transmit for 29.6 MHz on channel 60 with a frequency meter. The receive frequency can be measured at the test point by T202, and should be 18.905 MHz (29.6 minus the IF 10.695 MHz).

Conclusion

With the sunspot cycle now inexorably progressing in the radio amateur's favour, more interest is being shown in 19 metres, and since the initial rush for Icom rigs is now over, it should be possible to purchase one fairly easily, and be on the air for a relatively small financial outlay. CB aerials can usually be converted for 28-30 MHz, and the satisfaction gained from working G4CFH, a friend living a mile away, through the Virgin Islands repeater, made it all worth while for the author!

Cirkit's address is Park Lane, Broxbourne, Herts. EN10 7NQ.

LCL-2740 Display Modifications

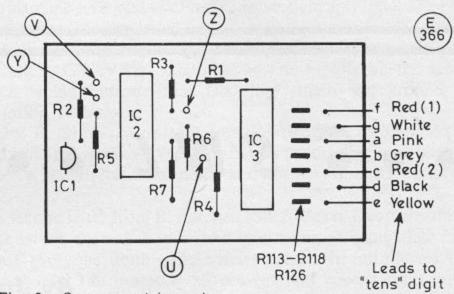
STEPHEN IBBS, G4LBW

THIS is simply an update to the author's August 1983 S. W.M. article on modifying displays fitted to ex-CB rigs, retuned for the 10m. band. Because it was primarily aimed at users of the Icom rig, readers may not have realised that the displays of several other rigs can also be adjusted so that instead of reading 1 - 40, they show 31 - 70, corresponding to 29.31 MHz - 29.70 MHz, making a lot more sense.

To illustrate this point, the display of the LCL-2740 has been modified, and is described here. This is a very popular CB rig for conversion, and for readers who are interested, an address is given at the end of the article where rigs and modification details can be obtained. The performance that can be obtained is extremely good, and the channel conversion is perhaps even easier than the Icom. Certainly the front panel, in matt black looks extremely smart! Most users of this transceiver have not bothered to insert the extra crystal for repeater working, so the circuit of August 1983 giving display repeater-shift, is not necessary and the simpler circuit of Fig. 1 will be perfectly adequate.

The circuit works by decoding the actual digit lines from the channel selector switch, using a 4077 Quad EX NOR gate IC. Using four of the 'tens' digit lines, b, c, f, and g, the three outputs of the gates will produce a 3-bit binary code corresponding to the numbers 3-7, whilst the switch still thinks it is producing 0-4! The resulting code is fed into a 74LS47 display driver, whose outputs feed the 'tens' segments, *via* the current-limiting resistors.

In terms of construction, the modification to the LCL-2740 is easier than the Icom. Referring to the component overlay diagram, insert the ICs, noting the polarity, then remove from the main rig PCB (close to the channel switch) the resistors numbered R118, 116, 115, 126, 113, 117 and R114. This last resistor is on the opposite side of the switch to all the others for some reason. Also remove the segment leads associated with these resistors; the colours should be as shown below.





Colour	Resistor	Segment
Red	R114	f
White	R116	g
Pink	R115	a
Grey	R118	b
Red	R117	с
Black	R126	d
Yellow	R113	е

Note there are *two* red leads. Tie a knot in the one linked with R114 to distinguish it. Insert veropins into the holes vacated by R118, 117, 114, and 116, marked U, V, Y, Z respectively. (These letters date from the Aug. '83 article!). The four holes must be



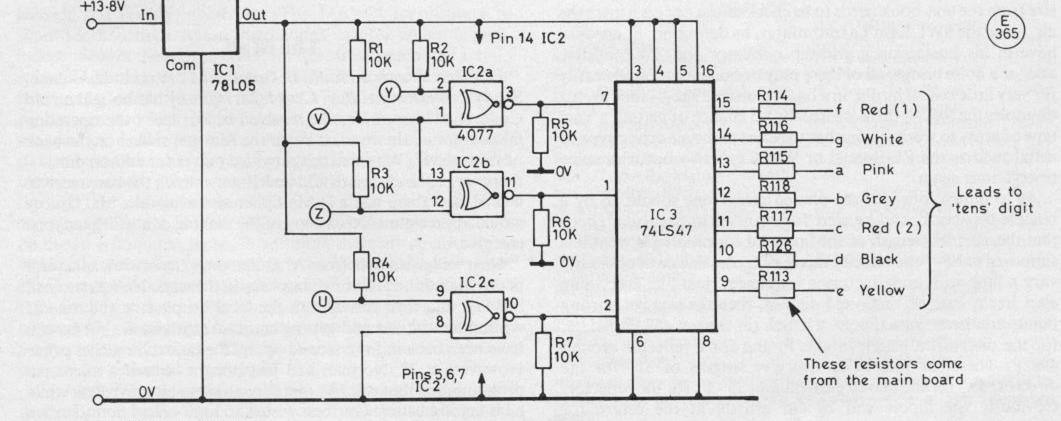
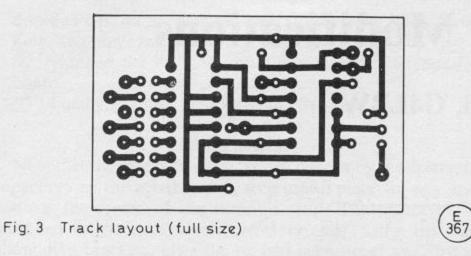


Fig.1 CIRCUIT DIAGRAM



those nearest to the channel switch. Insert all of the resistors into the new PCB. Connect leads from the new PCB to the four veropins as marked, and then connect the digit leads to the outputs of the 74LS47. The supply can be taken from any 13.8ve and Ove source, as the board has its own 5ve regulator.

The PCB can be mounted anywhere inside the case that is convenient, and no adjustment of any kind is required. The result is a much more meaningful display for an outlay of approx. £1.50. Readers who want more details about the LCL-2740 are invited to contact Ray, G4KZH, at Withers Communications, 021-421 8201.

SHORT WAVE LISTENER FEATURE

By Justin Cooper

T seems we touched a sore spot with that last paragraph of September's SWL; rather surprising in view of the amount of 'aerials' information in the amateur radio press of the past few months.

• SWL

If we are talking about directive aerials — as we indeed were then a fixed wire beam *must* aim its main lobe somewhere useful at the times one is likely to be able to listen. For that purpose, one needs a Great Circle map centred on London if one is based in U.K.

Practically, one supposes, a fixed beam firing west is the most useful, as it will be handy for North and South America in the evenings, and the long-path VK and ZL stuff in the mornings; it will discriminate against the VK/ZL short path and much of Europe off the back (to some extent) and similarly it will not be very enthusiastic about the Mediterranean and Africa directions or over the North Pole. The second point to realise is that none of us is able to erect an aerial 'in the clear' to the point where it will work exactly as theory predicts. This means that an aerial cut to size from the text-book needs to be checked-out once is it up in the air. Since the SWL hasn't a transmitter, by definition, he needs to have in his possession a grid-dip oscillator and SWR bridge, and/or a noise bridge; all of these may be home-made quite easily for very little cost. Thirdly, in a badly cluttered site - such as, for example, the loft — there is virtually no chance of getting a Yagi type of array to work, so one has to resort to the all-driven type of aerial such as the ZL Special or W8JK types - but with some reservations again. As to dimensions, for the phased arrays one should go by a reliable text-book, and be alert for snags — in particular check that the electrical length of the line used for phasing is what it is supposed to be - the velocity factor of feeder line must obviously vary a little with manufacturing tolerances, just like everything else! In the case of Yagis and dipoles, then the relative starting points are these: for a dipole, a length (in feet) of 468/F (MHz); for the director, a length of 440/F; and for a reflector around 498/F. These, at 14.2 MHz will give lengths of 31' for the director, 33' for the driven element and 35' 1" for the reflector. Obviously the dipole will be cut exactly at the centre for connection to the feeder. A 'chocolate-block' connector serves

well for this. Another piece of 'chocolate-block' connector can be put at the centre of the director and of the reflector. Now, the 'boom' will be of string in the example quoted last time; terylene shark-line was what I used with one end made fast to a hook at the house end, and then threaded through the chocolate-block pieces in the desired order (through the screw holes, normally used for fixing the block to the wall); the far end attaches to a convenient tree. As the house is at the west end of the string, the order from the house is director, dipole, reflector — in your case it might be t'other way round. The string is hauled pretty tight to hold the aerial up, and the ends of the elements are insulated and made off so that they look like three inverted-vee aerials on a string. Because of this, they will almost certainly be too long. With the bridge or SWR indicator, 'prune' the elements carefully until you get it centred in the middle of the band. Don't forget to weatherproof the centre of the driven element - the best stuff for that is the RTV type of silicon rubber sealant/adhesive.

And — there you are!

The Mail

Our first letter is from *K. T. Gracey* of 11 Woodside Avenue, Sandy Cove, *Kinmel Bay*, Clwyd. Mr. Gracey has bought an old Codar CR-70 receiver and revalved it, but lacks the operating manual for it. He wonders about the four-pin socket on the back of the receiver. We recall this provided power for add-on units there was a preselector to add an RF stage which the base receiver lacked, and there was a Q-Multiplier also available. Mr. Gracey would appreciate a Xerox copy of the manual or any help anyone can give.

Next we have a note from N. E. Jennings (Rye) who, as several people mentioned last time, has been in the wars. He was taken ill in May, and then rushed into the local hospital; at the time of writing he was out and getting some strength back, but he will have been back in for a second op. by the time this reaches print. However, at 75, Norman had just bought himself a micro, so programming that will give him something to bite (byte?) at while he is getting better. Our best wishes to him — and doubtless we shall hear from Norman's pals as to his progress.

We have 'just a score' this time from G. W. Raven (London) obviously one of the strong silent he-man types!

Next comes a letter from R. McQuire of 24 Nightingale Place, South Stanley, Co. Durham DH9 6XG; he wants to know the current address to write to for details of ISWL. The answer is: ISWL, c/o H. J. Drinkwater, 88 Barley Lea, Coventry CV3 1DY.

Mrs. T. Parry (Blackpool) has not been very active; the fine weather has meant gardening and the OM has been hogging the gear for the VHF contests. But now the weather has broken Tina will be listening more.

A real long-time reader of Short Wave Magazine (since No. 1 in 1937, in fact!) is J. W. Cave (Poole) who recalls in his letter "DX Commentary", fore-runner of today's "Communications and DX News'', then written by G6WY who later became VE3BWY and is still operational with that call. G6WY was succeeded by L. H. Thomas, G6QB, on whose death G3KFE took over the piece. All a long time ago. On a different tack altogether, SWL Cave wonders whether we could make our HPX Ladder into a two-column affair, featuring both Prefixes heard and Countries heard. A Good Question - what is the view of the jury?

D. B. Shapiro (Prestwich) has obtained G1E1K congratulations! - and borrowed the club two-metre receiver for a week. David was quite happy to return the rig at the end of the week: he says that two metres is too predictable and too unexciting to hold the attention of an HF enthusiast for long. Not quite sure that one would entirely agree with that, all the unpredictability and excitement is distributed among the adventurous few who inhabit the lower end of the band, use big beams, and chase the DX, whether by E-M-E or MS in the lifts or whatever, on CW and SSB.

A. F. Roberts (Kidderminster) is another one for the congratulations as he is now G4ZIB, and actively into the DX and Prefix chase. One hopes that now he doesn't write to us your scribe, Tony will support G3KFE and "CDXN".

B. F. Hughes (Harvington) has another 21 to claim, and notes a mildly questionable 5N2WJN/2 - we also wonder, but if genuine he could possibly be out portable.

G. Carmichael (Lincoln) reckons he might have competition for the operating chair, as his wife is getting to be interested in the radio equipment. However the problem is, as it were, hanging fire as the receiver is "away at the doctor's" for a new FET; but before it went sick, the Inishbofin expedition, Mali, VR6TC, HL9 and some other new ones fell into the net. This is an interesting point, in that the breakdown was probably caused by a nearby thunderstorm. With an old-time valve rig one could get away with a lot, but the solid-state stuff is often eaten by a relatively distant strike, or, with some types of front-end circuit, static charges can be the killer. How to prevent? There are two entry routes possible, via the aerial or the mains. On the aerial side, one should be able to earth the aerial against static - indeed some commercial aerials provide this facility inherently. (The 14AVQ, for instance, is shunt-fed and the erection instructions call for an earth path, independent of the coaxial braid, for the earthy part of the aerial.) A simple dipole could have a high resistance across the feedpoint to give a DC earth. The lead from the ATU to the receiver should be disconnected from the aerials and earthed down when not in use, giving a double protection. As far as the mains is concerned. it must be realised that there are often quite large 'spikes' on line, some man-made, others atmospheric. These get in to the receiver through the 'leakage' stray capacitances which don't appear on any circuit diagram. Again, pulling out the mains plug while not on the air is common sense. In addition, there are circuits about which clip the 'spike' on the mains to an acceptable value, or one can use suppressors commercially obtainable. If one has overhead lines feeding mains to the house, it is a temptation to do the clipping very firmly with high-voltage zeners, but this method is really a bit too effective - it tends to both blow the mains fuse and destroy the zeners on a big spike!

Warwickshire, CV8 1GL. On a different tack, Michael usually seems to manage to miss the deadline, which puts him back to the next issue.

B. Patchett (Sheffield) holds G4VBP but raises a question of some interest when he asks if it is against the licence conditions to play a game of chess over the air. Having just re-read the licence here very carefully J.C. sees absolutely no reason why not; but of course, this may not be true of the licence issued by some other country, in which case one would not be able to play over the air as the other end would be in breach of the licence.

M. Rodgers (Harwood) sent in a goodly list of prefixes, many of which arise from the recent re-arrangement of the Russian prefixes - for a full list of these, one should go to Geoff Watts, who also sells a very handy Prefix List very cheaply indeed (see his advertisement in any issue).

The list from young S. Baker (Cwmbran), carefully edited by his father, GW6VZW, continues to rise rapidly up the scale; which would indicate that Dad had finally got around to mounting the aerial!

Mrs. R. Smith (Nuneaton) doesn't write quite as often as she used to, as the prefixes are getting harder to come by; but a change of aerial system has been made, and this may alter the picture a little.

A second letter from B. Patchett (Sheffield) makes it clear that some letters are either very slow in arriving or completely fail. Please, everyone, double-check that you have the full address, the county, and the postcode all present and correct (and note, Welwyn and Welwyn Garden City are two different places!) plus, as a precaution, being quite sure to put a return address on the back in case it strays.

Now to WAB and its companion HAB. We have a letter from G4HPU, enclosing a copy of the WAB constitution and the early pages of the WAB book. Should any readers want the details, the writer now has them, and it is understood that as long as G4HPU remains in office he will be advising us of any changes which may occur in good time. Most readers will already be aware that the WAB concept is to work squares based on the British and Irish National grid, and in so doing aim for an award. Monies collected for the awards and for the WAB books, go into a kitty after expenses are paid, and the funds are routed to our less fortunate amateurs, mainly by way of RAIBC. Thus, one gets some fun and helps others in the process.

HPX LADDER

(All-Time Post War)

SWL	PREFIXES		
PHONE O	NLY	I. F. Thorpe (Bracknell)	813
B. Hughes (Havingto	on) 2866	J. Heath (St. Ives, Hunts)	749
Mrs. R. Smith (Nune	aton) 2424	B. Patchett (Sheffield)	726

1727

1621

1547

1488

1470

1418

1354

1325

1273

1272

1232

1113

1062

883

866

852

843

M. Newell (Kenilworth) runs an SX-140 receiver, and is in dire need of some useful data on this box; if anyone can help him, would they please get in touch at 11 Lancaster Place, Kenilworth,

E. W. Robinson (Felixstowe) 2328 H. M. Graham (Chesham) Mrs. T. Parry (Blackpool) G. W. Raven (London) E. M. Gauci (Malta) M. Rodgers (Harwood) M.G. Toms (Rayleigh) N.E. Jennings (Rye) N. Askew (Coventry) R. Fox (Northampton) D. Shapiro (Manchester) N. Henbrey (Northiam) S. Baker (Cwmbran) P. Oliver (Paisley) P. Lincoln (Aldershot) J. Routledge (Hartlepool) G. A. Carmichael (Lincoln) G. Shipton (Rye)

CITZ

· · · · · · · · · · · · · · · · · · ·		
B. Patchett (Sheffield)	726	
R. Wooden (Staines)	689	
T. Morris (Headingley)	626	
A. J. Hall(Alvaston)	624	
P. A. Cardwell (Sheffield)	547	
A. Pilkington (Chesterfield)	534	
A. J. Chapman (Newark)	514	
CWONLY		
E. B. Ward (Ruddington)	1848	
J. Goodrick (Isle of Wight)	1691	
A. F. Roberts (Kidderminster)	1344	
R. Fox (Northampton)	433	
RTTY ONLY		
N.E. Jennings (Rye)	583	
P. Lincoln (Aldershot)	468	
J. Routledge (Hartlepool)	303	
N. Henbrey (Northiam)	274	

Minimum score for an entry: 500 for Phone, 200 for CW and RTTY. Listings to be in accordance with HPX Rules - see p. 319, September issue.

We turn now to A. P. Lincoln (Aldershot) who reports he talked on the landline to Norman Jennings down in Rye, who is awaiting his return to hospital; Peter has sent him some useful programs, including an HPX Ladder listing.

J. Goodrick in the Isle of Wight has been attacking the SWL contests with some enthusiasm, but reckons himself a little limited by the aerial. This of course may be true, but one should also recall that the aerial, unless a vertical, will have some directivity in azimuth, which may have a considerable impact on the problem. We seem to recall, back in the MCC contest days, that Verulam club used to rotate their half-wave dipole during the evening for just this reason, despite the formidable numbers required to do the rotating.

J. Heath (St. Ives, Hunts.) says he has been away from home for long periods of late so time for SWL has been very limited; and to add to his misery a letter went astray, so we have a copy to update by a small amount his score in the Ladder.

Now to H. M. Graham (Chesham); Maurice reckons it has been a lean time since July, with his August score of 40 countries and 13 zones the worst since September 1978. On Ten it was Europeans, with UB5 the nearest approach to DX, while Fifteen wasn't a lot better — all to the south save for WB3KBZ/VP9. On Twenty there was nothing of interest save for the odd W and masses of Europeans, but Forty turned up a brace of VKs, in the morning long-path opening. Eighty was useless in terms of DX but some more WAB squares were worked. Maurice has just sent off for his latest copy of the WAB book — its two predecessors are both, to put it mildly, well worn! Maurice is another one who is having problems with the Russians and their new Prefixes, for which the recommended medicine is a sharp dose of the Geoff Watts lists.


For N. Henbrey (Northiam) the RTTY score addition is zero, but the Phone total has taken a bit of a lift, and the VHF activity has been reasonably profitable despite the VHF beam being stuck facing NW for much of the time.

J. Routledge (Hartlepool) seems to have been missed out of the Table, so he has included a complete re-listing for us — thanks! Activity was not very high while the weather was nice, but doubtless things will change now.

A little spot of the holiday-making has kept W. G. Shipton (*Rye*) off the air, but he still has a few to add.

White Rose

The White Rose Amateur Radio Society is once again putting on a SWL contest; noon GMT on January 12, 1985, to noon GMT on 13th, of which up to 18 hours may be used during the period, the rest period being clearly shown. (Does this imply only one rest-period?) Rules are essentially the same as in previous years, covering Top Band, Eighty and Forty. Holders of Class 'B' licences are also allowed to take part. For the full rules of this very popular contest, drop a line, *plus an s.a.e.* to David A. Whitaker, Hillcourt, 57 Green Lane, Harrogate, N. Yorks. David himself has made a move into UHF, with the aid of a Microwave Modules



The SWL station of Henry Lee, LA-1419, in Oslo. Henry, who is 80 years old, is also ex-G2LV and has lived in Norway since the end of the war.

converter and a 19-element Tonna, and was lucky enough to strike gold in the way of a big lift on the very first week of listening. Back on the HF bands David also managed, by way of CE0AA, to complete a full set of countries — 315 current ones, and an alltime score of 340C, in some 23 years. The absolute maximum post-war, we believe, is W1GKK's total of 367 — every one that has appeared since the restart after W.W.II; and since those are the QST Honor Roll figures they must not only be worked but confirmed too! Coming back to the White Rose contest, we do hope as many SWL readers as possible will put in an entry and save the Gs from disappearing in the heap from the rest of the world!

E. M. Gauci (Sliema, Malta) has added a few more, and extracted the earlier ones — which became appropriate once he was into the All-Time Post War list — to take him up to 1488.

P. A. Cardwell (Sheffield) has been in the horizontaly polarised mode with pneumonia (damp aerial feeders?) and so has occupied his time in completing his set of Short Wave Magazine issues, and completing his HPX List. Now he is better, reader Cardwell would like to hear from any SWLs with programs he can run on his Sharp MZ-700 micro; he is looking for Log Book, Antenna, Qth Locator, and other radio-oriented programs — contact him direct at 223 Chesterfield Road, Meersbrook, Sheffield S8 0PR,

ANNUAL HPX LADDER

Starting date, January 1, 1984

SWL	PREFIXES		
N. Fox (Wakefield)	395	P. A. Cardwell (Sheffield)	333
A. Woods (Norwich)	395	M.R. Warburton (Leicester)	289
C. Burrells (Stevenage) 370	and the space strength and the	

Minimum of 200 Prefixes to have been heard since January 1, 1984, for an entry to be made, in accordance with HPX Rules — see p. 319, September issue. At score 500, transfer to the All-Time Table is automatic.

South Yorkshire.

Although he hasn't yet got a permanent aerial up, E. W. Robinson (Felixstowe) is quite reasonably pleased with things; after all the band conditions weren't exactly marvellous. E.W.R. also tried a CB vertical, fed through a Codar preselector into his EA-12 and was more than surprised to hear 9M2CW roaring in at well over S9; but of course some of that S-meter reading was down to the gain of the preselector rather than the improved sensitivity of the combination. It does go to show, which J.C. reckons was the real point, that DX can be found with the most unpromising aerials.

Finished

That's it for another month; deadline for the arrival of your letters for the next appearance of "SWL" is **November 22** latest, addressed to "SWL", SHORT WAVE MAGAZINE, 34 High Street, Welwyn, Herts. AL6 9EQ.

An Interesting Vintage Communications Receiver

REVITALISING A MARCONI 1017


CHAS. E. MILLER

HAT is now a highly prized item in my collection of radio receivers came into my possesssion quite unexpectedly during an autumn holiday in East Anglia. My wife and I happened to visit an auction sale of agricultural implements chiefly because we are inveterate sale-goers, and with but little anticipation of obtaining a bargain. However, I noticed amongst the ranks of rusty equipment a largish steel case painted an intriguing shade of battleship grey, which seemed worthy of investigation. A single close glance told me that it was a communications set of some description, but not one that was familiar to me. The dial has an obvious affinity to that of the famous B28/CR100 series, but generally the appearance was more modern. Two quick-release clips enabled me to slip the chassis from its case and to note that there was a four-gang tuning condenser and around a dozen octal valves, confirming my opinion that here was something worth bidding for. Further inspection was not possible in the circumstances, or to my mind advisable, since the last thing a seasoned auction buyer wishes to do is to advertise the fact that he has found a bargain! In the event this caution was either successful or unnecessary, for only one other person envinced the slightest interest in the set and it was knocked down to me for £1.

I was naturally very keen to try out the receiver when we returned to our holiday chalet, only to discover that tests would have to be postponed until our return home, since a separate power pack was required for HT and LT supplies. However, I could, and did, make an assessment of its features and specification. The model number, I found, is 1017, the manufacturer being, as expected, Marconi. A central section of the front panel, just over the width of the dial, juts forward about

13/4" from the rest; at the bottom of this are situated the knobs for receiver system, band-change, tuning and IF band-width. To either side are the RF gain control and AGC on/off switch; and the AF gain and limiter on/off switch. Phone jacks are provided for two operators, and there is also a tiny built-in loudspeaker (2-inch diameter) at the top left hand corner of the panel. The system switch gives a choice of off/stand-by/phone/CW, and initially I was disappointed not to find an adjusting knob for the BFO. The bands covered extend from 15 kHZ(!) to 4 MHz in five ranges. Band 1 covers up to 40 kHz, the others providing continuous and overlapping coverage from 100 kHz to the upper limit. The dial, as mentioned earlier, resembles that of the B28 and it has a similar mechanical bandspread facility in the form of a scale graduated 0-40 beneath the main dial aperture in conjunction with an auxiliary circular dial marked 0-100 ganged to the tuning knob. The latter is a very heavy plastic-covered steel affair which acts as a flywheel and permits rapid excursions from one end of the dial to the other. The IF bandwith control has four settings, viz. wide, intermediate, narrow and "filter". Between the dial and the four main knobs is a rectangular space bounded by chrome strips which gives the impression of having been provided to hold lists of frequencies for the operators' information. I had to content myself for the moment, regarding the circuitry, with determining that there were eleven valves and a voltage regulator in a superhet with two RF amplifiers configuration. Further deductions were made empirically in my workshop, and I should state at once that I don't guarantee that they are 100% accurate. Long experience of writing magazine articles has taught me that there is usually some reader who knows

A top/front view of the vintage Marconi receiver; note the 12-inch ruler above the dial.



the subject backwards, and who is willing to put me right if I should happen to err!


The first problem was to decide what power supply voltages should be. HT ought not to be critical as long as it lay between 200 and 300V, but LT was a bit of a puzzle at first. I noted that there was an AC/DC selector panel in the set, similar to that of the B28, and deduced that the valve heaters could be wired in series or parallel (or a combination of both) to suit transformer or battery operation. I expected that in the former mode the supply would be 6.3V, but applying this produced not even a dull glow from the valve heaters, and I raised it to 12.6V. This was still obviously insufficient, so I concluded that the arrangement must be for nominal 24V operation. This proved to be the case. A transformer from a scrap colour TV which had provided a 24V LT (DC) supply was pressed into service for this job. I am fortunate in having acquired a number of high-quality HT supply units from a major TV rental company and so the provision of HT was no problem at all. These units have built-in regulation via a valve circuit, which can be set within fairly wide limits. I tried 275V, which seems to be perfectly satisfactory.


However, the first tests produced no results whatsoever, on any band or system. Since all the valves appeared to be OK it was evident that the fault lay in the HT line. Confirming this suspicion was easy enough as there is a special small test panel within the set on which a number of pertinent voltages may be measured, and, in this case, found to be absent. Finding the cause was a completely different kettle of fish! The set has large tag strips set around three sides of the under-chassis, carrying a vast number of components, and tracing an open-circuit wire-wound resistor proved to be a time-consuming job. Because this component obviously carried the total HT current for the set, I was expecting to find rather a large resistor, and was surprised to discover that it was in fact quite small and probably rated at no more than 2W. Replacing it produced some results on Band 4 — very poor — but nothing on other bands. It appeared that there must be trouble in the coil pack, and here I was on surer ground.

The RF and oscillator coils in the 1017 are typical of their period in having iron-dust cores fitted with brass-screw adjusters. Experience shows that all too often the cores part company with the adjusters and simply drop away into positions where they do no good at all! This proved to be the case in this instance, so I had to set about the job of restoring nearly half the total complement. I usually find that the cores break so easily that it is useless to contemplate gluing them to the adjusters, and instead I employ a

crude but effective technique. This consists of dispensing altogether with the adjusters, and of wrapping the broken piece of core with plastic insulation tape to make it a firm sliding fit within the coil former. Adjustment is made by pushing it to-and-fro with two insulated tools until the optimum point is reached, whereupon it is sealed with wax. This method produced such excellent results on the lower frequency bands that it was doubly infuriating to find that there was still silence on the coveted shortwave band. It transpired that the anode winding on the coupling coil between the first and second RF amplifiers had gone open circuit, and that the only course open to me was to rewind it. Removal was not difficult, and finding that it was covered with wax, I had high hopes that the latter might be melted off to reveal the break. I had reckoned without Marconi's high standards, for beneath the wax was a thick layer of some chemical dope which resisted various solvents and eventually had to be burned away with the aid of a soldering iron and a respirator to ward off the noxious fumes thus produced! I found that the anode coil had been wound beneath the other (grid) winding and that the break was simply not to be found without the removal of the latter. I ended up doing a complete rewind job - in fact several, in the interests of achieving consistent results over the band. The work was well justified as I managed to obtain sensitivity figures of down to 2 microvolts. With all bands now functioning I turned my attention to a more detailed look at the IF amplifier section. There was no indication that realignment was needed — the trimmers were patently undisturbed — but I wished to learn more about it. Only then did I realise that the line up of valves alongside the tuning condenser is made up of two KTW61 RF pentodes (the RF amplifiers) and two X61 triode-hexode frequency-changers. This suggested that a double-superhet configuration was employed. Tests with a signal generator confirmed that this is the case on the two higher bands, with a normal single-superhet on 1, 2 and 3. The first IF frequency showed up at around 4.125 MHz, whilst the second was too low for the generator in use, which only goes down to 100 kHz. I had to recall to duty a pre-war Cossor unit having a lower limit of 70 kHz and an unknown standard of accuracy; this indicated that the second IF was approximately 80 kHz. The use of such a low frequency is contributory to high gain and stability but it could not be employed unaided on the high frequency bands as it would introduce great susceptibility to "images". The first IF being just above the upper limit of band 5 provides immunity against this annoying and confusing effect. The IF bandwidths appear to be approximately 7, 4 and 1.5 kHz, plus the very narrow

General interior view; note the numerous IF cans!





An underview of the receiver showing the coil pack and the extensive use of tag boards.

crystal filter for CW signals. The widest pass band has pronounced double-humped characteristics while the intermediate is obviously steep-sided. A definite improvement over all the B28 sets I have operated is the maintenance of sensitivity at the lower pass bands, since on the older sets their use was severely limited by reduction of gain.

The two 80 kHz IF amplifiers (KTW61s) are followed by a couple of D63/6H6 double-diodes arranged as noise limiters. This is an effective circuit, again as opposed to that of the B28 which gave the impression of having been tacked on as an afterthought. It is possible to switch in the 1017 limiter on all classes of signals to give a marked improvement in signal/noise ratio without incurring the penalty of distortion.

Next comes the BFO stage which I suspect is rather sophisticated since it employs yet another X61 triode-hexode valve in, presumably, a form of product detector. The low IF will no doubt again be of assistance as regards stability of the oscillator. The result is extraordinary ease in resolving SSB signals, with the absence of a tuning control for the BFO no handicap at all. One just flicks the system switch to CW, slightly readjusts the main tuning, and that is that. Only on very powerful signals is it necessary to disable the AGC and employ the manual RF gain control. The stability on commercial stations (e.g. marine R/T) is such that criticisms can be made regarding some amateurs!

The conventional detector/AGC/first AF amplifier (DH63

The upper tuning limit of 4 MHz is admittedly rather frustrating since with the high standard of the set one aches to know what it would have been like at higher frequencies. One project which is in the pipeline is the use of a preselector unit tuning up to 30 MHz and having an IF output of, say, 3-4 MHz to give the equivalent of a triple-superhet. Time - or the lack of it is the greatest factor in delaying fruition of this scheme, plus my determination that the preselector, too, shall be a vintage piece of equipment. Meanwhile I have splendid coverage of the 90m. and 180m. bands, plus, as mentioned earlier, many commercial stations, so I am fairly content. It might be argued that I ought to leave well alone, since extended coverage would inevitably lead to even more time spent away from my typewriter!

One last point, concerning putting a date on the 1017. The general finish of the set suggests that it was made for commercial rather than Service users, supported by the stamping of civilian valve type numbers alongside the valve holders. The use of octals points to the immediate post-war period, as does the use of the original type of PVC insulation for under-chassis wiring, which, as I found during my repair work, curls back alarmingly when subjected to the heat of a soldering iron. This type of insulation was superseded in the late '40s. Normally the manufacturers of electrolytic condensers used to date their products, but in the 1017 none is thus identified. So, I am restricted to a guesstimate of cira 1947, making this fine set some 35 years old. Long may it continue to give its highly satisfying performance!

double-diode-triode) is followed by an unusual choice of "output" valve - an L63 triode, more normally employed as a voltage amplifier. In its unaccustomed role it could be expected to produce no more than around 200mW of AF power, which would however, be more than adequate for headphones. I has my doubts about its performance in conjunction with a loudspeaker, and certainly the results through the diminutive monitor were frankly appalling! The thought of modifying to, say, a KT61 pentode crossed my mind, but as I prefer to keep vintage equipment original if possible, I tried the effect of connecting up a decent external speaker first. To my surprise the quality of reproduction on speech and music became first rate, to the extent where a stranger would be unaware that he was listening to music via a communications Rx. Obviously, sheer power is still restricted but this is of no consequence in my tiny study, where the 1017 now lives and is in daily use. It gives my much pleasure and I shudder to think what might have happened to it had not Fate drawn me to that auction sale!

 Subscription rate to

 Short Wave Magazine

 is £9.60

 for a year of twelve

 issues, post paid

 Short Wave Magazine, LTD.,

 SHORT WAVE MAGAZINE, LTD.,

 SHORT WAVE MAGAZINE, LTD.,

 SHORT WAVE, HERTS, ALG SEQ

The Sloper Antenna System, Part 1

A CHEAP AND EFFECTIVE DIRECTIVE ARRAY CHRISTOPHER PAGE, G4BUE

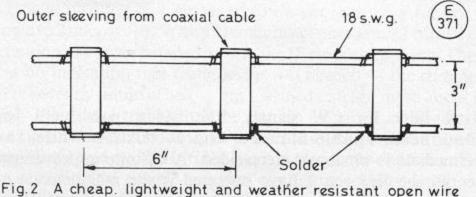
THIS article describes the Sloper System, how it is constructed and the results that may be expected with it. The system was originally designed for 7 MHz, but the article will describe how it can be modified for use on other frequencies. In addition an examination will be made of the 'Extended Double-Zepp' for 3.5 MHz, the construction of open-wire feeder, and a system for suspending LF wire antennas on a tower or mast above a rotatable beam.

In the summer of 1975 I was concentrating on DX-ing on 3.5 MHz and 7 MHz, trying to work 100 countries on each band for Five-Band DXCC. It soon became obvious that some form of superior antenna design was required to make country chasing easier. Although Yagis for 7 MHz were becoming common in the U.S.A., they were quite a rarity in the United Kingdom, and in any case the cost and space required was far too excessive.

At that time I was living near Haywards Heath in East Sussex, and my garden was in excess of 500 feet long, with a large wooded area at the end. I had my 60-foot crank-up tower, holding the twoelement tri-band quad for the HF bands. A long length of coax cable connected the antenna to the shack in the house (I did not realise at the time just how inefficient that system was, but that is another story!). Initially I hung inverted-vees for 3.5 MHz and 7 MHz from the tower, just below the quad, but as my first experiences at the low end of those bands showed, it would enable DX to be worked more successfully if I could improve on them.

A study of the different wire antennas resulted in the Extended Double-Zepp being chosen for 3.5 MHz. This was mainly due to my long garden and the claimed 3dB gain over a dipole; this only amounts to half an 'S' point, but is quite a useful gain on 3.5 MHz.

The Extended Double-Zepp consists of 0.64 of a wavelength in each leg, and on 3.5 MHz this is in the region of 52 metres or 175 feet, making a total antenna length of 350 feet. The TV mast on top of my house provided one support, and the oak trees at the bottom of the garden, the other. The antenna is fed with openwire feeder, approximately 45 feet in length, which is then joined to coaxial cable and brought into the shack. The layout of the system is shown in Fig. 1 and Table 1 shows the lengths of the antenna for the CW and SSB portions of each band. The open-wire feeder had to be very light to prevent pulling the centre of the antenna down. I achieved this very cheaply by using the outer sleeve of some old UR43 coaxial cable, about 5mm thick. The wires of the feeder consist of 18 s.w.g. wire which is fed through each end of the spacer, constructed from the coaxial cable sleeving; the spacers are three inches long and spaced six inches apart. Securing wires were then soldered at each end of the



feeder suitable for use with the Extended Double Zepp or the G5RV array.

spacers, as shown in Fig. 2. This resulted in a very light weight and cheap open-wire feeder, which did not drag the centre of the antenna down. It also provided a spring like effect so that when the wind blew, it enabled the antenna to move up and down in the wind, and prevent it from being blown down. The feeder is very resistant to the weather, and has since been used for several years feeding a G5RV antenna.

I was able to gradually alter the SWR of the antenna by adjusting the length of the open-wire feeder. This is best achieved by attaching two crocodile clips to the end of the coaxial cable (inner and outer), and then attaching the clips to different positions on the open-wire feeder. Once the ideal position has been found, the feeder can be cut, and a permanent join made direct to the coaxial cable. A perfect match was obtained with approximately 34 feet of open-wire feeder.

I was only interested in using the antenna on 3.5 MHz, but by using a tuning network between the open-wire feeder and the coaxial cable, it can be used on other bands.

At 0400 the following morning I tried it out, and worked five Brazilian stations in succession and then one in Argentina. The reports from the PY stations varied between S5 and S9, and the LU station gave me S4. I was quite satisfied, as I had not

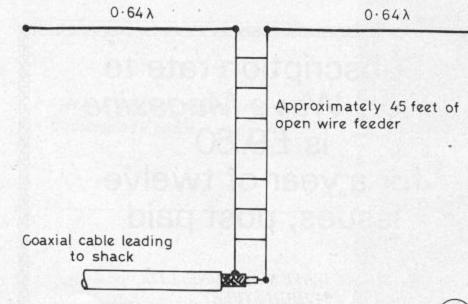


Fig. 1 Extended Double Zepp antenna for single band operation.



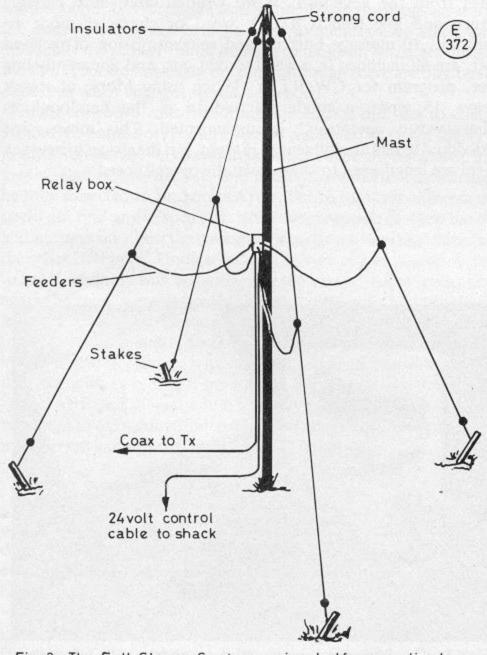
	CI	CW		В
Band	Frequency	Length	Frequency	Length
10	28050	22.45	28600	22.02
15	21050	29.92	21275	29.6
20	14050	44.82	14225	44.27
40	7020	89.71	7070	89.07
80	3550	177.4	3700	170.2
160	1830	344.1	1875	335.9

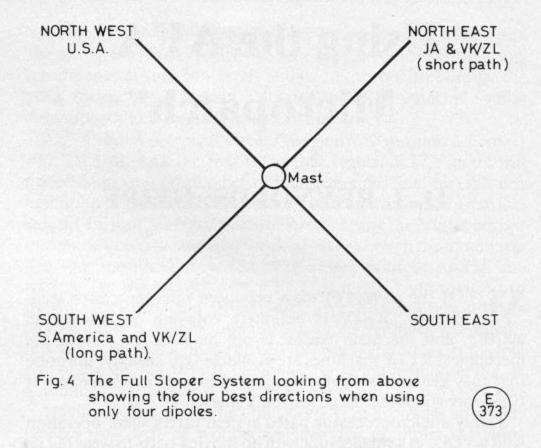
Table 1. Shows the length (in feet) of each leg of the Extended Double Zepp antenna for the CW and SSB portions of each band.

previously experienced DX stations from South America queuing up to work me on 80 metres. I was even more satisfied the following day when a local amateur, who I had not previously met, called at my home to ask if he could have a look at my 3.5 MHz antenna; he had been listening to my QSOs with the South American stations, and as he had been unable to hear them, wanted to know what antenna I had been using.

During the next few days the antenna worked very well, and some interesting DX was worked. Early one morning, whilst in an SSB QSO with K2WSP, he demonstrated a sloper system which he had recently erected. The system comprised of five sloping dipoles supported from a single 120-foot tower. A relay box positioned half-way up the tower and a control box in the shack enabled one of the slopers to be selected, whilst the others were used as reflectors, resulting in a directive antenna system. The difference in his signal when transmitting on the dipole sloping towards Europe compared with the one sloping away from Europe was quite staggering.

Unbeknown to me, K2WSP had been recording our QSO, and afterwards went on to record QSOs I made with other North American stations. He sent me the cassette, and I was able to hear for myself the effect of the sloper system on European signals, including mine, being received in North America. Whilst other North American stations were giving me 55 or 56, K2WSP was receiving my signals at a minimum of 59 on the sloper towards Europe. As the band began to fade, my signals dropped to him to 57, but when he switched onto the dipole sloping away from Europe, my signal disappeared altogether. It was quite fantastic and certainly much more efficient than anything I had previously heard on 3.5 MHz. K2WSP was of the opinion that the sloper system, properly erected, was approaching the efficiency of a three-element beam, at least on 3.5 MHz. He based this on a comparison he had done between his signals and those of W2HCW, who lived close to him. W2HCW had three 90-foot elements, which were slightly loaded, mounted on a 125-foot tower, and results between the two stations were about the same.





The sloper system had an advantage in that selection from one direction to another could be made immediately, whereas W2HCW had to wait for the rotator to go round.

The QSO with K2WSP and the tape he sent, prompted me to make further enquiries about the sloper system. It is described in The ARRL *Antenna Book* (13th Edition), but for 7 MHz, and all K2WSP had done was to double-up on all the measurements. As I had a reasonable antenna for 3.5 MHz in the Extended Double-Zepp, I decided to try the sloper system for 7 MHz.

For 7 MHz the system consists of five sloping dipoles supported from a single 60-foot mast or tower, and sloping towards the ground at an angle of approximately 60 degrees. Each sloper has a feed line consisting of approximately 36 feet of coaxial cable which leads to a relay box positioned half-way up the mast; a control box in the shack enables any one of the five slopers to be selected for use. The four slopers not in use act as reflectors, giving forward gain of 4dB over a dipole, and a front-to-back ratio of up to 20dB. The feed line of each sloper, being 36 feet, is just over three-eighths of a wave-length; this electrically lengthens the sloper by adding inductance to the centre of it when the end of the feeder at the relay box is open circuited.

In addition to a forward gain of 4dB, the claimed front-to-back ratio of 20dB also impressed me. Anything that can assist in attenuating the loud East European signals on 7 MHz, whilst trying to work DX in North America and the Caribbean, has to be worth serious consideration.

Five slopers are recommended in order to give good directivity throughout 360 degrees. This means using a relay box consisting of four relays, but to keep the system simple, I decided to use four slopers and three relays. The system was constructed and erected on the tower, just below the rotator, at about the fifty-foot level. Fig. 3 shows the system as erected and Fig. 4 the system as looking from above. My dipoles sloped in the direction of northwest (for the U.S.A.), northeast (for Japan and VK/ZL on the short path), southwest (for South America and VK/ZL on the long path) and southeast. The compromise in using four slopers had to be Africa, which was between the southwest and southeast slopers, but I decided this was a small price to pay. The slopers are cut to length using the formula: Length in feet $=\frac{492}{f}$ with no adjustment being made for the insulators, etc. The reasons for this will be explained later. The feeders were cut from lengths of UR43, 50-ohm, coaxial cable. I found this a useful size in that it was not too heavy to drag the centres of the slopers down towards the mast. A three-foot length of strong cord is used at the top of the sloper between the end insulator and fixing to the top of the mast. At the other end strong cord is used to hold the sloper out from the mast at an angle of approximately 60 degrees, by being fixed to something convenient on the ground.

Fig. 3 The Full Sloper System using half-wave dipoles suspended from a single mast

to be continued

THE SHORT WAVE MAGAZINE

November, 1984

Using the AEA 'Micropatch'

D. J. REYNOLDS, G3ZPF

WITH the advent of mass produced microprocessor technology, RTTY is definitely enjoying an upsurge in activity, and the main reason is not hard to see. Whilst the mechanical RTTY machines are available very cheaply, the noise that they generate is deafening, and even with a 'silence' cover fitted, are still rather large for some shacks.

Today a microprocessor based system offers silent operation with a VDU, in a smaller unit with no moving parts to wear out or need adjustment. Add to this the ability to change baud rates at the press of key, to precompose text for transmission during receive periods, to memorise 'standard' QSO exchanges, or to store data to disc or tape, and the attraction becomes greater. Prices of such systems were initially astronomical, but with the introduction in recent years of some very low cost personal computers they have dropped dramatically. A personal computer needs a suitable program to send or receive RTTY, plus an interface (or terminal unit) to link it to the station equipment, and the AEA Micropatch provides both of these functions in one compact module for either the VIC-20 or the Commodore 64 personal computers.

The 'Micropatch' and Its Manual

The Micropatch comes in two versions, designated the MP-64 (for the Commodore) and the MP-20 (for the VIC). The model reviewed is the MP-20, together with a VIC-20 (the author currently uses a BBC disc system), and Fig. 1 shows the unit as supplied. In addition to the unit itself there is a very well written 32-page handbook, a sheet of keyboard overlays, and a small packet containing various plugs.

The simple plastic case around the unit belies the very professional interior, which can be seen in Fig. 2. It measures 6" by $7\frac{1}{2}$ " by 1" approx, and plugs into the back of the VIC-20 as shown in Fig.3. This connects only the EPROM, containing the operating program, which can be seen by studying the PCB tracks on the internal photo. The terminal unit itself connects, *via* the supplied lead, from a miniature socket on the side of the Micropatch to the I/O socket of the VIC-20.

Sockets on the rear of the unit allow it to be placed in parallel with the external speaker of the station receiver, and to deliver true FSK keying for transmitters with that facility. The majority of users will probably make use of the AFSK (audio FSK) facility provided via the cable seen exiting the lefthand side of the unit in Fig. 3. This lead carries the audio tones to be fed into the mic. socket of a normal SSB transceiver, and a p-t-t line to switch from transmit to receive from the computer keyboard. As supplied, the p-t-t line is configured to switch + ve p-t-t rails, but the manual gives full details of how to change this for - ve p-t-t rails, as well as how to vary the 30mV level of the audio tones up to 200mV for rigs with an inbuilt mic. preamplifier (e.g. Icom). There is no power switch on the Micropatch, which requires an external mains PSU giving 12V output. The current supply required is not great, and most amateurs will have a suitable source of 12V somewhere in the shack, although an optional PSU can be supplied if needed. An LED indicates when 12V is applied, and a group of 3 LEDs labelled 'mark', 'null', and 'space' are used for tuning in RTTY or CW signals.

(adjustable) for wide shifts. A note in the handbook mentions that the filters have been optimised for baud rates less than 100 baud, but for the adventurous gives a simple modification for using the **Micropatch** at 300 baud.

A warning given in the handbook is worth repeating here, and concerns the drive level to an SSB transceiver. Under normal voice conditions the duty cycle of an SSB transmission is around 20%, but RTTY is a 100% duty cycle, so unless your rig has been specifically designed to cater for RTTY, you will have to reduce the input to the PA if you want it to survive. Some rigs may be capable of full output on RTTY, but even then check to see if your PSU is up to it, because some are not. Destroying a PA section, or an external PSU is a simple mistake to make in the enthusiasm of starting on a new mode — so beware.

For those (like the author) new to RTTY, the handbook contains a brief introduction to the mode, with preferred baud rates and frequencies but it would be advisable to consult a more detailed treatise on RTTY before delving too deeply, especially on the subject of operating procedure.

A ''troubleshooting guide'', circuit diagram, and parts layout diagram complete the technical part of the handbook, together with full details on how to completely align the unit, should it ever prove necessary. The author's advice on this latter point would be . . . if in doubt, *don't*. The second part of the book consists of the instructions for using the program contained in the EPROM, which looks fairly complicated at first glance, but is actually quite well written, and very easy to use after only a few moments practice. After reading through this section, the author found it an advantage to run through a couple of 'dummy' QSOs off-air to familiarise himself with the available functions and key positions. The key overlays are invaluable at this point.

The EPROM Program

The program contained within the EPROM alloys you to send and receive Morse or RTTY (ASCII or BAUDOT), without having to load from tape each time. It has a type-ahead buffer, which can be used to compose text for transmission whilst receiving a signal, and can be switched between all common baud rates from the keyboard. Word wrap-around, auto carriage return and line feed (CR/LF), word or character mode on transmit, 10 message buffers, and re-transmission of received text, are all included in a well thought out, and apparently bug free, program for CW/RTTY. When using Morse at speeds below 15 wpm, a mode referred to in the handbook as "Farnsworth operation" is implemented. This means that individual letters are still sent at 15 wpm, but the spaces in between them are lengthened to slow down the overal! speed.

On the rear of the unit are 3 pushbuttons for selecting the filters for each mode; 800 Hz for CW, 170 Hz for RTTY, and 850 Hz




Fig. 1. The Micropatch as supplied, complete with instruction manual, plugs, leads and keyboard overlay.




Fig. 2. What you get for your money.

Getting Started

With the computer and the **Micropatch** wired-up and poweredup, the message "READY" appears on the screen. Entering SYS44444 at this point, followed by "RETURN" starts the program running, and the main menu is displayed, which allows selection of the mode, or the entry into the "command" and "options" menus.

The command menu is for loading pre-recorded data from tape or disc, into the 10 message buffers, or for saving them to tape or disc. It also allows initialisation of the on-screen clock, and entering data into the message buffers from the keyboard, or editing any data they already contain.

The options menu allows you to turn on or off things like the auto CR/LF (for RTTY pictures), the RTTY sync character (preset to NULL), the idle character, word/character mode, word wrap-around, CW break in, and so on. When the program starts up, each option is preset to its most frequently used state, and personally the author found no need to make any changes during the short time he was using the unit, although there are obviously occasions when changes would be needed.

Being awkward, the first thing the author did was to check around the bands for spurious signals generated by either the VIC or the Micropatch - a common failing of earlier systems. Bearing in mind that neither the VIC or the Micropatch have a metal case, he fully expected to find quite a few, but to his utter amazement could not find any to speak of. With the exception of a few barely audible ones on 10m., the background noise masked any traces on the other HF bands. Undeterred, the aerial was then disconnected to see if anything was being transferred via the mains leads, and again the spurii were noticeable by their abscence. The aerial was at least 45ft. away from the units, on the far side of the house and fed via coax to a balun, so this may have helped, and users with indoor aerials or random wires might get some pickup - although they are unlikely to find it significant. Some years ago the author had an APPLE 2, which would gleefully open the squelch of a 2m. handheld in the same room as itself, so manufacturers nowadays must be paying more attention to RF radiation.

'eavesdrop' on what the machine is listening to, and the weak signal performance really is very good. Granted that any interference at such low levels tended to thoroughly confuse the poor thing, but a human resolving an SSB signal of similar strength would have had similar difficulty.

Fig. 4 shows a typical screenshot partway through a contact with DL1MI, and the first thing that regular RTTY users will notice is the limited number of characters per line, but this is a limitation of the VIC-20 screen only, and on transmit normal line lengths are sent, with automatic CR/LF. Using the printer output option, it would presumably be possible (although the handbook does not specifically mention it) to obtain printouts to full line widths, for the reception of RTTY pictures. The provision to override the word wrap-around facility for this very purpose tends to confirm this. For anyone using a micro purely as a terminal, this minor detail is a small price to pay when you consider the low cost of the VIC-20. Whilst it is limited for serious computer use, as a terminal keyboard it is more than adequate.

Having mentioned the fact that word wrap-around is provided, readers may well be wondering how (for example) the word VIERSEN is split at the end of one line, which caused the author to raise an eyebrow too. When all else fails; read the instructions, which produced the following. "Word wrap-around prevents words from breaking up on the display between lines. A new line is started if a space is detected in the last 4 positions on a line." This is not true wrap-around in its strictest sense, but a useful facility which works well most of the time, although it will obviously get caught out by the sesquimidaditionists amongst you (users of long words — honest!).

As can be deduced from the photograph, the mode, Tx/Rx state, baud rate, time, and buffer states are displayed at the very top of the screen, with the received text below them. The precompose buffer is at the very bottom of the screen, with the actual transmit buffer above it, between the parallel lines. In the photo the transmit buffer can be seen to contain the tail-end of the reply to DL1MI's CQ call, shown in the pre-compose buffer, and which had been transmitted prior to his reply in the main text area.

Using CW

The screen display on CW is much the same as for RTTY, although the receive speed can either be "locked" or "unlocked". Initially you are asked to select a CW transmit speed, and the receive speed will default to the same value, until a signal is detected. The receive speed then 'hunts' until the unit can make some sense of it, at which point the receive speed may be locked to aid weak signal reception. As a regular user of CW, the author listened to the same signals as the **Micropatch**, to see just how well the **AEA** unit fared against the one between his ears.



Using RTTY

The 3 LEDs work very well as a tuning indicator, and in spite of never having used RTTY before, the author had absolutely no difficulty in resolving dozens of signals around the bands, and even after turning down the power of his TS-520 to keep the PA happy did not have any trouble working stateside on 15m.

It is often said that "machine systems are big-signal-only systems" but quite frankly the ability of the unit to pull an RTTY signal out of the noise can only be described as staggering. Since the receiver speaker is in parallel with the unit, it is possible to

Fig. 3. How the Micropatch connects to the VIC-20 microcomputer.

November, 1984

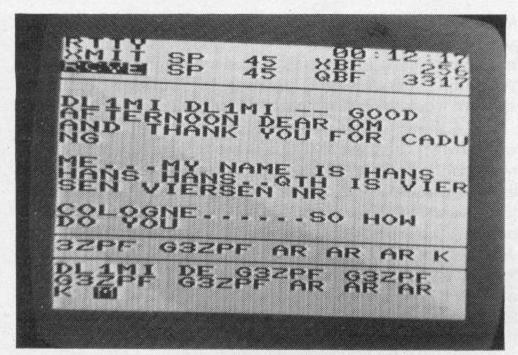


Fig. 4. Screenshot of a QSO between the author and DL1MI on RTTY.

On a clear channel the weak signal detection was quite good, but not quite so good as for RTTY, although it seemed less tolerant of QRM in this mode on all but the strongest signals. It also needs the received CW to be well proportioned, and if any signals were fairly poor, the unit got thoroughly confused. This is in no way a fault of the machine, because on commercial CW it purred along quite happily, even in QRM. For serious CW work, the author still prefers his own ears, but for the newcomer to CW, to someone learning CW, or for the public's benefit at a demonstration station, the CW receive option could be useful. Do not take this as in any way as a criticism of the Micropatch, as any other would be the same. CW was designed for human reception, and RTTY for machines, which is why they fare rather better in the latter mode. Since I've yet to meet anyone who can decode RTTY "by ear", I suppose it says a good deal for a machine to be able to decode CW even fairly well.

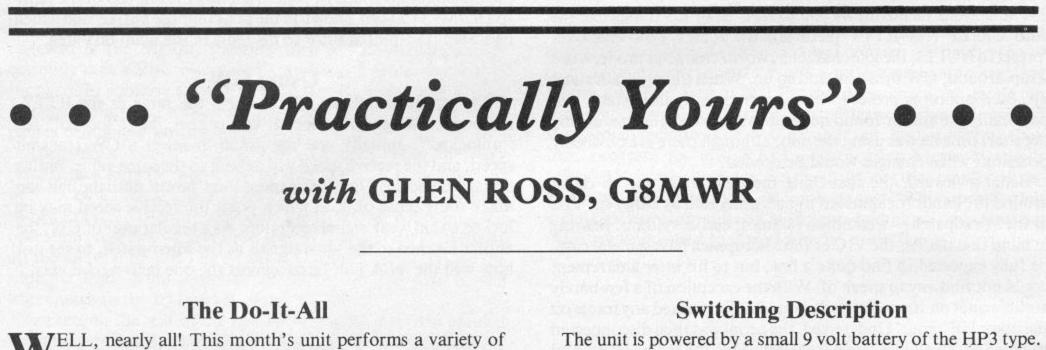
On CW transmit, the Micropatch is really very nice, and would be a boon to the chap with a poor fist. Letters, words, and even the spaces between them all come out precisely formed, and listening to the sidetone as it keyed the rig left no doubt as to the quality of CW it sends. It made a pleasant change to the straight key, and is certainly easier on the elbow, and resulted in less errors than on an el-bug. The only snag is that you need to be able to type passably well, although the 'standard' message memories, and the precompose buffer help out no end.

Conclusions

On first seeing the simple plastic case I must confess that I was sceptical, and ready to be underwhelmed, but it really is a very good performer, especially on RTTY, and on good CW. On RTTY, both mark and space tones are separately demodulated, unlike many simpler units, and this undoubtedly helps it to excel in this mode. I now discover that the reason for the simple case is to provide a virtually 'bare-board', low cost unit, and that the PCB can be used as an upgrade to the AEA CP-1 Computerpatch, which is a metal cased unit offering a few more facilities at a slightly increased cost, and containing its own PSU.

The handbook is excellent, and provides all information for those with the nous to service it themselves. The program is very easy to use straight from the word go. Having had no previous experience with RTTY it was nice to be able to use the basic facilities straight away, with all of the other facilities requiring only a little practice.

The Micropatch was kindly loaned for review by Dewsbury Electronics (176 Lower High St., Stourbridge), from whom they are available at £129.



it will also test FETs (both single and dual gate varieties) and diodes. It will check on crystals and give an indication of the 'activity' of them and will also act as a band edge marker. All these tests are done under dynamic, or working, conditions. The unit may also function as a Morse oscillator for CW practice, and as an untuned field strength meter. Switching is available to change from npn to pnp types and to select the various functions that are provided on the unit.

The basic idea is a transistor tester, but is does more than just that;

What It Won't Do

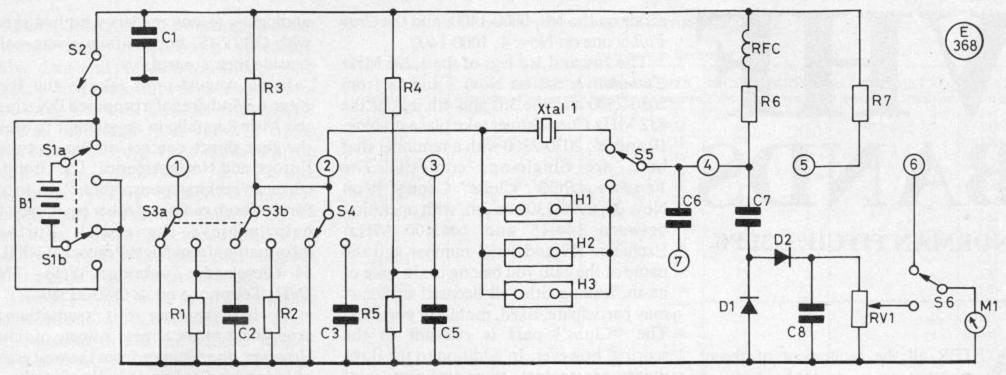
It will not dynamically test low gain audio or power transistors, but provision is made for 'static' testing of these types. Crystals can only be checked on the fundamental frequency; this will depart from the divided-down marked frequency by perhaps one kilohertz or so and does not represent a significant drawback. Crystals with fundamental frequencies of over 30 MHz cannot be checked but these are extremely rare beasts.

S3, which is double-pole, selects bipolar or FET types. S4 makes it possible to adjust the amount of feedback applied to the crystal circuit, and S5 selects either the internal crystal or connects to a panel mounted socket which makes it possible to insert units for test or calibration. S6 brings the internal meter out to front panel terminals where it may be used to test diodes or for connection to external circuits for other purposes.

the double-pole switch, S1, changes the supply polarity to enable npn/pnp tests to be made. S2 functions as the on/off switch and

Circuit Description

The basis of the circuit, see Fig. 1, is a Pierce crystal oscillator. All the components are built into the case with the exception of the semiconductor which is, of course, the device you want to check. This is connected to terminals on the case and if it is 'good' the oscillator will burst into life at the frequency of the internal crystal. The output is available at an external terminal for connection to a frequency counter if one is to hand; alternatively a short length of wire can be connected and the signals received on



CIRCUIT DIAGRAM Fig. 1

Ta	ble of Values				
Fig. 1					
R1 = 820R	C4 = 45 pF ceramic				
R2 = 270K	C6 = 68 pF ceramic				
R3 = 220K	C7 = 5 pF ceramic				
R4 = 330K	X1 = xtal, see text				
R5 = 120K	H1 to H3 = xtal holders				
R6 = 33R	S1, S3 = DPCO				
R7 = 68K	S2 = SP on/off				
VR1 = 10K linear	S4 to S6 = SPCO				
$C1, C8 = 0.01 \mu F disc$	B1 = 9v. battery (PP3)				
C2, C5 = $0.005 \mu F$ disc	$M1 = 200 \mu A$ meter (for other				
C3 = 15 pF ceramic	values adjust R7 to suit)				
C3 = 15 pF ceramic	A DEC TO A DECEMBER OF A DE				

Note: 7 small terminals also required; all resistors 1/4-watt.

the station receiver. If a Morse key is connected across the on/off switch the unit could be used as a Morse training aid but do not connect it to your aerial system. The output from the oscillator is rectified by the voltage doubler system D1-D2 and is then read on the meter M1. Sensitivity may be set using the variable resistor. If a device is not plugged into the unit but a pick-up aerial is connected to the frequency counter test point, the unit will function as an untuned field strength meter.

Construction

The method of construction is not critical and will depend largely on what case is available. If a small meter of the tape recorder type is used in conjunction with small toggle switches and terminals, all of which are cheaply and readily obtained at rallies,

the whole unit can easily be built in a small diecast box. All wiring can be fixed to the switches and terminals so there is no need for a printed circuit board to carry the components. Wiring should be kept sensibly short but there is no need to be to fussy about this point. A layout is shown in Fig. 2.

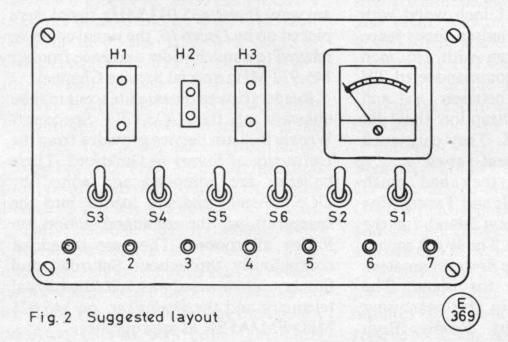
Choice of Crystal

The unit will operate as a tester with practically any crystal you care to use provided it is between 1 and 30 MHz; simply switch to the feedback position that produces best results. However if a little thought is used it will be seen that if a crystal of close to 3.5 or 7 MHz is used then the unit will produce harmonics at the LF end of the more popular HF bands. If a frequency of close to 8 or 12 MHz is used then harmonics in the VHF bands will be obtained. (There is a better method of producing these which will be covered in a forthcoming article.)

Using the Unit

Before testing any device always make sure the polarity switch is in the correct position. Four terminals are provided for the connection of the device. On an FET these correspond to 1 = S; 2 = G1; 3 = G2; 4 = D. For transistors the connections are 1 = E; 2 = B; 3 = NC; 4 = C. Diodes are connected between terminals 5 and 6 and the polarity switch is then used to check the forward and reverse characteristics of the diode. A resistor is included in this section of the circuit to limit the current flowing through the diode to a safe level. This test may also be used to check the junctions of LF and power transistors which will not oscillate in the unit due to the low FT figures.

Checking Crystals



The choice of crystal sockets provided is left to the constructor but will most likely be those for HC6 and HC25 types, although a lot of surplus units are still available with the FT243, and to a lesser extent 10X. To test a crystal it should be plugged into the appropriate socket and a good transistor connected to the terminals. The meter sensitivity should firstly be set at maximum and the unit switched on. If no meter deflection is observed try switching to the higher feedback position; if there is still no indication it may be safely assumed that the crystal is dud. Most of the other functions are self-explanatory.

IDEAS. It is nice to get your ideas for this series of articles. Some of the ideas submitted would require a major constructional article and that is not the intention of this column. If you have an idea for a useful piece of equipment please send them to me via the Editor or direct to me at 81 Ringwood Highway, Coventry CV2 2GT.

NORMAN FITCH, G3FPK

A FTER all the excitement of recent months, we seem to be back to normal again, particularly when considering tropospheric propagation. Conditions have varied from flat to, "Has my receiver packed up?" Even so, the postbag was quite respectable.

Awards News

Michael Starkey, G6AVQ, from Chadsmoor, Staffs., has joined the 144 MHz VHF Century Club his certificate, no. 369, being sent on Sept. 12. He started out as an enthusiastic short wave listener and still enjoys listening on the HF bands. His QTH is 420ft. *a.s.l.* with exceptional paths to the east, south and west, but no good at all to the north due to high ground a mile away. Michael's station comprises a *Yaesu* FT-101ZD plus digital VFO, and he uses the matching *FTV-901R* transverter unit. The antenna is a *Cushcraft* 14-ele. *Yagi.* He plans to get a transverter for 70cm. some time.

Repeater Notes

It seems that there is interest in a 23cm. TV repeater in the Bournemouth and Southampton area. Several possible locations are being discussed as are the merits of two relays; one for the Poole/Bournemouth area, the other for Southampton. All interested amateurs are asked to contact Nick Foot, G4WHO, at 47 Mallard Road, Colehill, Wimborne, Dorset. affair on the 4th, 0800-1400; and the Cray Valley one on Nov. 4, 1000-1400.

The 2nd and 3rd legs of the 1,296 MHz Cumulatives are on Nov. 2 and 18 from 2030-2300 and the 3rd and 4th legs of the 432 MHz Cumulatives take place on Nov. 10 and 26, 2030-2300 with a reminder that both are Single-op. contests. The Verulam ARC's "Clubs" Contest is on Nov. 25, 0900-1300 on 2m. with operation between 144.15 and 144.400 MHz. Exchange RS and serial number and the name of the club you belong to. In spite of its misleading title, all licensed amateurs may participate, fixed, mobile or portable. The "Clubs" part is relevant in the scoring, however. In addition to the three points per contact, there is a five point bonus for the first member worked in each new club. Contact with G3VER is worth a 50 pt. bonus while any club station worked it worth 25 bonus points. Entries postmarked Dec. 10 latest go to:-G4JKS, 115 Marshalswick Lane, St. Albans, Herts., AL1 4UU.

DX-Peditions

Not all DX-Peditions are as successful as those recently reported in this feature and one that went sadly wrong was that to the Summer Islands off the northwest Scottish coast, organised by the Southend and District Radio Club. Bryn Llewellyn, G4DEZ, has provided an account of the affair which was publicised in the July VHFB. The cause of the failure was that the large removal van hired to transport all the equipment broke down after just twenty miles. The main party, however, arrived on the island of Tanera Mor on Aug. 22 as planned, without food or gear, apart from a Yaesu FT-107M transceiver minus mains lead or antennas, two FDK-750s with neither antennas nor feeders, a Yaesu FT-290 and a 2m. handheld transceiver.

Bryn and G1DZM then crossed back to the mainland making a 170 miles round trip to Inverness to buy food, wire, plugs, etc., and a soldering iron. On 2m. they started off working GMs using a fiveeighths wavelength whip antenna, later a 60ft. long wire. By the 24th, they realised they needed a beam so they made one from a 10ft. length of 2 x 1 inch wood with elements cut from galvanised sheep fence wire fixed to the boom with $1\frac{1}{2}$ inch staples and fed with commandeered TV coax. The VSWR was between 1.8:1 and 3:1 and with this contraption they did work into LA and OZ. They christened this beam "a nine element Tanna". During their stay, they had much success on the HF bands and Tanera Mor was confirmed as a new island for the IOTA award, as EU92. The WAB square is NB90 and this was the first ever amateur radio operation from the island. The group plans to try again next year using more reliable transport. Finally, Bryn

apologises to any readers who had skeds with GB0TXS, but the failure was really outside their control.

In an August press release, the West Kent ARS advises of a proposed DX trip to the Irish Republic in an attempt to make the first direct contact on 2m. between Europe and North America. The Group is currently seeking sponsorship, ". . . in the form of both radio and other equipment to help achieve the goal'. Further information from Nigel Peacock, G4KIU, 64 Cleveland, Tunbridge Wells, TN2 2NH. Telephone no. is 0892 33586.

At first reading this transatlantic experiment might appear a waste of time. However, the distance from the west coast of Ireland to St. John's in Newfoundland is a little over 3,000 kms. and this has been exceeded in the European area both via tropo. — EA8XS to GD8EXI — and via Es — G3VYF to 4X4IX. In the "Top List" in Dubus Informationen over a dozen operators are claiming Es QRBs well in excess of this distance.

Timing of any tests is the key. It is likely that suitable tropo, conditions could occur once or twice each year, but the best bet would be via the E-layer. Past records suggest that the second week in June usually produces an *Es* opening, with the added advantage, in this case, of likely tropo. assistance by sea ducting. Of course, the group will need to find a dedicated North American operator to participate, probably by constantly monitoring Es propagation on 10m. and 6m. Perhaps the TV DX-ers might have some useful reception records of North American TV in Band 1 from which prime dates/times could be deduced?

Satellite News

Last month, mention was made of amateur radio transmissions from the Space Shuttle mission 41G. The vehicle was eventually launched at 1103 UTC on Oct. 5 but up to the time of editing - Oct. 8 - AMSAT-UK had received no reception reports of the 435.033 MHz FM signal from the "Get-Away Special" package. Furthermore it seemed that none of the transmission periods would coincide with orbits which were in range of the U.K. anyway. If the 435.033 MHz signal were picked up by Oscar-10, the signal could be relayed to a much wider audience from its 145.972 MHz Special Service Channel. Readers new to the satellite scene may be unaware of the UOSAT-1 Spacecraft Weekly Bulletin Service provided from the University of Surrey in Guildford. These bulletins are compiled and edited by UOSAT staff and are loaded into the spacecraft, via the command station, on Friday afternoons. They are broadcast continuously throughout Saturday and Sunday, interspersed with 1,200 bps digital telemetry and the Digitalker, on 145.825 MHz FM/AFSK as appropriate.

Contest News

The results of VHF NFD have been published and the Sheppey Combined Contest Group won the Open Section with 3,371 pts. The Hillbillies were second with 3,319 and the Parallel Lines CG third with 3,164 pts. In the Restricted Section, the Cotswold and Big M CG were first with 3,319 pts., the East Kent RS next with 3,294 and the Bracknell ARC third with 2,390 pts. Full results can be found in October's RadCom.

A reminder about contests mentioned last month, see page 358. These were the 70 MHz Fixed on Oct. 28, 1000-1500; the CW events on 144 MHz on Nov. 3/4 from 1400-1400 which includes the *RSGB* The bulletins include information about various amateur spacecraft schedules, orbit data and *Keplerian* elements, plus general and scientific news about nonamateur satellites such as the NOAA weather ones and AMPTE-UKS which was launched from Cape Canaveral on Aug. 16. AMPTE is Active Magnetospheric Particle Tracer Experiment, by the way. Bulletin no. 94 stated that the real-time clock in UOSAT-2 was reset to GMT within four seconds during orbit no. 3077 on Sept. 28.

One of the six Soviet amateur satellites launched on Dec. 18, 1981 has now "died" or degraded to use the official jargon. *RS-6* gave up at 0430 on Sept. 16 after giving reliable service. Only *RS-7* and *RS-8* are left for the use of Mode A operators; *i.e.* 2m. uplink to 10m. downlink.

Oscar-10 has recently gone through a perigee eclipse period which reached a maximum duration of about 70 minutes around Sept. 21. This eclipse season was over in mid-October and another schedule adjustment is likely once the health of the spacecraft's batteries has been ascertained.

Only two user reports on O-10, the first from Russell Coward, G4XKR, (Blackpool) who has found it difficult to make QSOs due to the high elevation required. The other mention is from Adrian Chamberlain, G4ROA, (Coventry) who has been copying the RTTY, which uses 170 Hz shift, 50 baud FSK Baudot. On Sept. 22, as the spacecraft was getting low in the east, he made a nice lot of contacts including three new JAs, VS6XLN in Hong Kong, VK3XEX and HZ1AB in Saudi Arabia. On the 23rd, as the satellite was rapidly climbing to the west, Adrian worked VE3EVW and W7FGQ in Seattle.

Microwave News

Denis Jones, G3UVR, (Wirral) after his runaway success in the Annual Table last year, has spent much of this year building. On 23cm. he has a 2C39 valve in a cavity for his PA and is now up to 41 counties and 10 countries on the band. During August and September he worked GB2XQ (XQ), GM8TFI/P (YP), and GD3WOH/P (I.O.M.) on SSB and on CW, G4KNZ/P (WJ) in the Scilly Isles. On Sept. 16 G4ROA added GW8TFI/P (XL) in Dyfed for new table points. John Pilags, G8HHI, (Hants.) wrote again to update his various scores but has not been too active lately from home. Going back to VHF NFD, he mentions plenty of activity, best DX being PA0BPC/P (CM) and PE0MAR/P (CL). Chris Easton's, G8TFI, (Gloucs.) main interest nowadays is 23 and 13cm. operation and most of this activity is from portable sites. Last month, it was reported by G3PBV and GJ4ICD that the contest on Aug. 19 was very poor. Yet Chris

ANNUAL VHF/UHF TABLE

January to December 1984									
		METRES							TOTAL
Station	Counties	Countries							Points
GW4TTU	-	-	92	37	49	10	19	4	211
G6DER			75	24	56	13	18	7	193
G4TIF	31	3	69	18	47	11	-	-	179
GIEZF			83	26	50	10	3	1	173
G8PNN		-	62	14	48	10	27	10	171
G4ROA		_	59	12	50	10	32	5	168
G3BW	39	6	58	21	22	7	16	5	153
GD2HDZ	43	5	58	8	33	5	6	3	152
G6XLL	-	_	74	17	51	8			150
G8ULU	100 C 20		58	18	32	13	8	7	136
G4ARI	39	4	71	18				100 100	132
G4MUT	37	4	43	16	25	5		_	130
G6MGL	51		58	18	42	12		_	130
G8TFI		NS 20 B	50	- 10	63	18	32	12	125
G8KAX			53	16	26	9	13	4	121
GW8UCQ		_	59	16	38	8	15		121
G4VXE		Ξ	63	10	38	8	0.000.00		119
G4VAE G4XKR		_	61	9	38	7			115
	_	T. T.		14	20	4			110
G6ZPN		1	72 77	27	20	4	58. 7		104
G6ECM	14	-			24	7			104
G4HGT	14	2 3	50	6		5	-	-	
GW3CBY	6	3	52	14	21	5	6	3	101
G3FPK		-	73	22		1			95
G4SFY		-	71	23	_	-	-	-	94
G6YIN		-	71	16	3	1	-	-	91
G6HFF		_	57	8	20	5	-	-	90
G6XVV		-	51	13	18	6	-	-	88
G4NRG	22	4	23	18	17	3	-		87
G6AJE	-		64	16	-				80
G8RWG	-	-	59	20	-		-	-	79
G4LZD	-	-	60	15	-	Gin-1	-	-	75
GM8YPI	-	-	32	14	20	8			74
G8XTJ	-	-	59	14		-	-	-	73
G8HHI		- 2	5	9	33	3	18	4	72
G6NVQ	-	_	60	7	-		-	-	67
G8VFV		-	50	14	-		-	-	64
G4YIR	_		48	10	_	-			58
G2DHV	7	1	33	4	3	1	-	-	49
G6XSU			_		40	8			48
GW4HBK	25	4	6	3	7	8 2	_	_	47
G4CMZ	25 34	4	1 I	1	_		_	_	40
G8FMK	_		3	î	21	2 2	7	-2	36
GM4CXP		14 1 1 1 1 1 1 1 1 1 1 1 1 1 1 1 1 1 1	20	7	6	2			35
G3PBV	12101	the second	-	_	_		29	- 5	34
G4EZA			24	8			-	_	32
GU4HUY			26	5		and the state of the		and the second	31
G6CSY		S 6 2 4	8	5 5	7	1	4	2	27
	16	2	0	2	/	1	4	4	18
GW3MHW	16	4	-			TABLE TO			10

Three bands only count for points. Non-scoring figures in italics.

reports that his team, using the call GW4NXO/P (YL25j) made 74 QSOs on 23cm. at 250 kms. per QSO. On 13cm. they used Chris's gear which runs 40W to a 4ft. dish for GW4LXO/P and made 20 two-way and one one-way contacts. Best DX was PA0EZ (CM) at 567 kms.

Chris and Jon, GW4LXO, operated on Aug. 16 for a couple of days from near Eyemouth (Borders) in YP20j. GB3BPO on 23cm. was always audible at good strength and the sea path to Holland on 23 and 13cm. was reliable with little QSB. GM8TFI/P made several QSOs with stations in CL03 and Chris concludes that with comparable *e.r.p.*, what can be worked on 23cm. can just as well be done on 13cm. Between Aug. 27 and 31, Kelvin Weaver, GW4TTU (Gwent) lists QSOs on CW on 23cm. with G3UVR (YN55j), G4CVI (ZK04f), GW3JXN/A (XM78a) and G4LRT (ZM45d) and on Sept. 16 he worked GW4LXO/P (XL10a).

for 13cm. so as to encourage more activity thereon. It is proposed to "draw the line" at Dec. 31 and to publish the final 23cm. listing as soon as possible thereafter, so please make a note in your diaries to send in your totals.

Seventy Centimetres

David Whitaker, (N. Yorks.) now

Now that the 23cm. band is included in the Annual Table and in the on-going Squares list, your scribe proposes to replace the 23cm. All-Time Table with one listens on the band. Since Aug. 19 he has heard seven countries using a *Trio* JR-310 Rx with *Microwave Modules* converter, the antenna being a 19-ele. *Tonna Yagi* at 35ft. His best DX was SM7FMX (GP35j) on Aug. 22 and LA4IW (CS) on the 25th. New squares for G3UVR recently were EI2VPB/P (WL) on Aug. 4, EI2VRS/P (VL) on the 7th and G3YGF/P (WJ) in the Scilly Isles on Sept. 1, all on SSB.

Derek Hilleard, G4CQM, (Surrey) has recently moved a short distance to a higher QTH, 247m. *a.s.l.* in Hindhead and is busy tidying up the station. He has made a 19-ele. antenna to the very successful *N.B.S.* design and hopes to launch it soon to accompany a 5-ele. 2m. version on the mast. Sue Frost, G4WGY, (London) uses a Yaesu FT-790R running 10w, with a 19-ele. crossed Yagi antenna and is a keen CW operator. Like Dave Cater, G4WHZ, (Essex) she bemoans the dearth of CW activity and Dave suggested that Tuesday be tried as CW night on the band. He also uses an FT-790R but with a 48-ele. Parabeam.

G4XKR writes he will be QRV from YO square during the *Cumulatives*. Keith Hewitt, G6DER, (S. Yorks.) found September a very quiet month, the only new one being GU8FBO on the 12th. He has won his planning appeal for his antenna tower so now has permission to erect it when finances permit. G8HHI operated in the Low Power Contest on Aug. 4 getting 29 counties and three countries. John's best DX was GM3KJF/P (XO19a) at 456 kms.

Philip Hocking, G8ZDS, (Cornwall) added VL and WJ squares recently to bring his total to 30, but says there are many in Cornwall and the southwest who are looking for ZP square. (G8PNN is active, OMs.) GW4TTU is another who has received full, permanent planning permission for antennas. Kelvin listed F2LQ/P (Y127j) on Aug. 27, GD3WOH/P, G3YGF/P (WJ) and F6DDV (XI) also. On the 28th, GU6EFB, plus other Gs. He reports that GW4LXO is now sporting four 23-ele. Yagis on the band from YL34d.

John Hunter, G3IMV, uses a 21-ele. Tonna Yagi and mentions the considerable detuning caused by rain. In dry periods, his antenna resonates at 431-432 MHz with a VSWR of 1.2:1. However, after heavy rain, the VSWR went up to 5.9:1 with minimum VSWR at 438 MHz. He took measurements over some hours after the rain had stopped and the VSWR and resonant frequency gradually dropped. Have other readers noted such dramatic changes with Yagis?

Two Metres

David Whitaker discovered the Aurora on Sept. 23 at 1500 and logged stations in EI, GI, GM, GD, OZ and SM. In the tropo. lift on Aug. 25 he copied OY9JD (WV11b) at RS34 at 1740, along with many GMs. In the Sept. 1/2 contest G4VWH/P(XJ) and F6HBP/P(CF) were new squares. George Haylock, G2DHV, (AL41f) also worked G4VWH/P, plus G3IGQ/P (ZO) and ON and PA folk in CL on SSB. Dave Sellars, G3PBV, (Devon) heard the Sept. 23 Ar mentioning SM7BAE and GM3JIJ (WS). The only other continental was PA2VST. Later on, towards Moonset, he copied K9HMB on a Yaesu FT-221R with muTek BF981 "front end" in a 2.4 kHz bandwidth. The antenna is a 14-ele. MET Yagi with 10m. of Pope H-100 cable.

and the second	ANN		W LADI		
Station	4m.	2m.	70cm	µWave	Points
GW4TTU	-	318	72	19	409
G4SFY	-	401	-		401
G4ARI	67	193	-		260
G4WHZ	_	243	2		245
G4TVH	-	213	-	_	213
G4NOZ	-	188	-	-	188
G4TON	-	130	2	-	132
G4UNL	-	89	-	_	89
G4WGY	_	85			85
G2DHV	22	61	1	_	84
G4VXE	_	65	11	_	76
G4LZD	-	70	22		70
G4EZA	-	54	-	-	54
G4SGO	-	43	1		44
G4YIR	_	30	_	_	30
G4PSS	_	23	_	<u></u>	23
GM4CXP	-	21	_		21
GU4HUY	-	13	_	_	13
G3URA	_	11			11

Y22ME, YU3ZV, SM4GVF, DL8DAT, YU3WV, F6CJG, UA1ZCL, K1WHS, ON7RB, K2QR, K9HMB, WA1JXN/7, KX0O, W7IUV, K5GW, VE7BQH, KD8SI/4 (Kentucky), VE2DFO, SM4IVE, K6MYC, LX1GR, DK3FW, SM2GGF, OZ5VHF, K2OS, SM7BAE, KB8RQ and HG1W. The *Aurora* on the 23rd messed up the last four hours but he did work OH5IY (NU03) to bring his overall squares tally to 429.

Dick Whittering, G3URA, was dismayed that there were no G3s in the CW Ladder lately so decided to join. At present, he is very QRP with just 200mw from a Mizuho MX-2 and 5-ele. Yagi at 25ft. from Cheshunt, Herts. His best DX was G4PNP/A in Peacehaven, E. Sussex, at 58 miles. G3UVR has been busy building a new transverter but did work some Es on June 8 and 30. Paul Whatton, G4DCV, (Kent) just missed last month's deadline so his letter covers lots of MS sked and random successes in the August Perseids shower. Of 12 QSOs, six were in new squares and YO and OH were new countries, too. On Aug. 24, in a CW sked on MS with I3LGP (GF) he received a 42s. burst. In the excellent tropo. on Aug. 25, OY9JD/P (WV07b) was a new country and square. An Ar on Aug. 28 brought SMOHAY (JT) and one on Sept. 5, RQ2GAG (MQ) and LA6VBA (ES).

Tim Charles, G4EZA, has not been too

G4SFY, (Norfolk) has so far worked over 400 different CW stations this year. He caught the Ar on Sept. 5 in which SM4IVE was worked along with GMs and GI, and the one on the 23rd when he contacted LA9BM (EU). His 36 new stations included three ladies, Carol, G4TIL, G4WGY and Iris, G4RRK. SSB on Sept. 2 brought some good French DX including F1ITD/P (BD), F6KOU/P (CE) and F6FNL/P (AE).

Martyn Jones, G4TIF, (Warks.) got "... the elusive Tyne and Wear ..." during the Sept. 23 Ar thanks to G1HGJ. Roy Charlesworth, G4UNL, (London) added another 18 on CW including PA3CZN, ON4KJ and three F6s. G4WGY is now up to 85 on CW and Sue met some of the fists behind the keys at the Harlow rally on Sept. 30. G4WHZ should be running 100w now on CW. Dave has a *muTek* board in his *Icom* IC-251E and his antenna is a 6-ele. *Quad*.

June Charles, G4YIR, (Essex) has entered the CW ladder and yes, it will certainly start again in 1985. In September, she added GM4LIP/P on the Isle of Arran (Strathclyde) for a new county. Mike Johnson, G6AJE, (Leics.) made his first *Ar* QSOs on Sept. 5 with GM4WZL (XP) and GM6KAY (YP) and in the 23rd affair he managed GM8GFF (YP) which is not bad for 30w and a 6-ele. *Quad*. He also worked GM4LIP/P on the 15th on tropo. He has now worked all G counties this year but is still looking for Mid and West Glamorgan.

G6DER caught the end of the Sept. 23 Ar working F1EPX (BK), PE1KLQ (DN) and DK7UY and DK1VI in EJ. Keith had an uncertain QSO with DG7SAB (?) in GI square. Glenn Bates, G6HFF, (Bolton) managed F6CTT, and GM8GFF in Lothian in the above Ar. Laurie Segal, G6XLL, (London) sent in another computer print out of the month's activity which brought HB9G/P on the 2nd for a new country. In the Sept. 5 Ar, GM6WQC (Highlands) and GM6KAY (Lothian) were new regions for the Annual Table.

Usually sons inherit their fathers' callsigns but Maurice Whatton from SE London now has his son Paul's, G4DCV, old call, G8FUR. He recently retired after 40 years as a professional radio engineer, passed the RAE and got going on Sept. 1 working 17 squares and seven countries in the contest. His station comprises a Yaesu FT-480R and 7-ele. MET Yagi at 12ft. In this contest, G8HHI lists 16 assorted F and HB stations contacted including DK9TV/HB0/P (EH79g). His tally shows HB9MM/P (DG) and HB9MMM/P (DH). Congratulations to John Lemay, G8KAX, (Essex) who passed his Morse test on his birthday and was awaiting a G4Z.. Call. He worked GM4YLN (YP) and EI3BQB (WO) in the Sept. 23 Ar in which signals were strong. G8TFI and friends took part in the 144 MHz Trophy

Clive Penna, G3POI, (Kent) was on in the Sept. 22/23 *E-M-E* contest and contacted 28 stations. These were:— active lately but hopes to add to his CW totals in the CW Contests on Nov. 3/4. Les Bober, G4NOZ, (Essex), like G4EZA, lives in Colchester and operates a lot on CW. He added another 30 new stations in September including DL2OM on the 28th, who is near the SP border.

Welcome to Steve Black (Sunderland) who joins the CW Ladder with 23 stations worked. He promises to take part more seriously next year and to get going on 70cm. too. He asks southern readers to, "... point their antennas north of Watford", as they do listen for us. G4ROA heard the Ar on Sept. 23 with strong signals from PA, GM and GI. Adrian worked GI6ATZ in Belfast, who he hopes is in Co. Down. Ray Baker,

Station	QTH LOCATOR	SQUARES		Terr
Station G3JXN	23cm. 68	70cm. 109	2m. 170	Total 347
GANQC	60	84	195	327
G3XDY	54	101	149	304
G8TFI	51	109	126	286
G8PNN	45	79	125	249
G3COJ	41	95	170	306
G4FRE	41	106	68	215
G3PBV	40	105	188	333
G8FUO	39	105	88	232
G4MAW	39	102	52	193
GRULU	35	90	125	250
G8FMK	35	68	80	183
G8KAX	35	57	82	174
G4STO	29	48	113	190
GJ8SBT	26	47	182	255
G6DER	26	69	139	234
GJUVR	25	86	202	313
G4ROA	25	60	65	150
G8ATK	23	82	129	234
GJ4ICD	22	116	237	375
G8KBO	22	96	188	306
G8HHI	22	77	135	234
GJ8KNV	18	79	201	298
G4MCU	18	81	198	297
GW4TTU	15	65	207	287
G6CSY	15	25	30	70
GANBS	13	77	94	185
GD2HDZ	14	50	91	154
GW3CBY	9	32	101	142
G4BVY	9	100	101	142
G3BW	8	37	245	290
GM8BDX	8	24	243	
G4RGK	0	52	154	61 211
G8WPL	5	59	100	164
EA3LL	3	32	300	335
GODK	3	15	131	149
G8VR	2	24	246	272
G4HMF	2	35	152	189
GIEZE	2	36	111	149
G4RSN	2	23	84	109
GW8UCQ	5 5 3 2 2 2 2 2	68	115	184
G6CMV	i i	29	142	172
GGJNS	1	32	142	149
G3IMV	and a state of the second			464
OZIEKI		98 116	366 345	464
G3POI		110	429	401
G4IJE			325	325
G4ERG		16	261	277
GW3NYY	Ender an U.S. Main	48	219	267
G4DCV		40	219	252
G4TIF	1-2013	86	165	251
G4DEZ		00	242	242
G4KUX		36	200	236
GAOAE	Sector and the second	42	184	226
GW4EAI			218	218
G4BWG	Section States	64	152	216
G3FPK		04	203	203
GM4IPK	THE PARTY OF THE	the set of the	203	203
GM4CXP		27	172	199
G4HFO	970년 'CHLT 나라	27 69	115	184
GECM		09	184	184
G4MUT		70	108	178
G3BDQ	NOT SERVICE	10	177	177
G8LFB			175	175
G8TGM	NOTION PORT	1 (7) 30 (0.0)	174	174
G6MGL		 	127	171
G6HKS			169	169
G8SRL	HUNDER THE	53	106	159
GATJX		59	94	153
GAMJC	10. E. M. H. M.	12	140	152
GAFRX		60	90	150
G4MEJ		00	150	150
G6DZH	The state of the state of the	52	97	149
G4NRG			112	149
	1.01.1010	33	112	145
GM8YPI		37	105	142
G4SFY			142	142
G8ZDS		30	100	130
G4IGO		-	129	129
G4DOL		-	126	126
G4MWD			120	121
G4YUZ			117	117
G4GHA	-	6	110	116
G4CQM	the second second second	49	67	116
GW8VHI		35	80	115
G6XLL		26	82	108
G8VFV		-	107	107
G8RWG	-	-	103	103
G6HCV	-	-	102	102
G6NWF		-	86	86
G8XTJ	-	-	82	82
GAJE			82	82
GAUYL			81	81
HUIL	01.00 20 <u>_</u> 013	_	71	71
G4LZD		1	66	67
GALZD GGYIN		1 20	66 45	67 65
G4LZD G6YIN G6XVV	ina E.	20		
G4LZD G6YIN G6XVV G6XSU G2DHV				65

good to the south and southeast, few QSOs were made to the "normal" direction to Holland and central Germany.

John Fitzgerald, G8XTJ, (Bucks.) heard the Ar events on Sept. 3, 4 and 23rd but the GIs and GMs he would like to have worked seemed only interested in European DX. The only new 1984 county was GW3KJW in Gwynedd. G8ZDS has now reached the 100 squares milestone on the band from Cornwall.

From Scotland, a very interesting letter about *Auroral* events from Andy Steven, GM4IPK in Edinburgh. He sent a copy of a letter from Ron Livesey, of the *British Astronomical Association*, that confirms a magnetic storm started at 0746 on Sept. 4, ending at 1200 the next day at midlatitudes, but going on till 0600 on the 6th at higher ones. It was caused by a 30° long filament near the Sun's central meridian before the 3rd and which disappeared, the energy presumably being dispersed by the solar wind.

As to the radio event, Andy reports those on the 4th and 5th as very strong and extensive, extending very far south. He reports a phase from 0025 to 0205 on the 5th, the major phase starting later at 1603 in which he worked over 100 stations up to 1756. These included Y22ME (HM), OK1AGI (HK) and SP5AD (KM). A UA2, possibly 'KAY, called repeatedly but the PA/DL QRM was so relentless he was not sure. There was another brief phase when GM6LXN (YS) was contacted at 1850. Andy notes further Ar events on the 9th and 11th and a good one on the 19th which began at 1616 favouring NE Scandinavia. He worked SM5CBN (HS) and SM3AKW (JW31h) at QTE 25°. At 1620, LA9FY (EU) was a tremendous signal. UR2RQ and UR2RDR, both in MS, were worked at 1636 and fade-out was at 1700 although GB3LER was still Auroral up to 1830 at 15°. Another weak event was recorded on the 20th from 1510-1603. Andy will not be ORV again till next February.

John Eden, GM6LXN, (Caithness) has resolved to keep off the air till he has learned the morse code. GW4TTU listed 42 completed MS QSOs in the Perseids, 24 of which were random ones on SSB mode and 30 completed in minimum time. Kelvin mentioned 27 incomplete QSOs and reckons the shower peaked between 2300 on Aug. 11 and 0200 on the 12th. He lists F, ON, PA and GMs worked on tropo. on Sept. 1 plus EA1RCA/P (WD32g), all on SSB. Reg Woolley, GW8VHI, (W. Glam.) has some useful comments on MS operation. He reckons that, at peaks of showers, random SSB working with "break-in" procedure is very efficient. If you are in a "wanted" square, then best to avoid 144.200 and 144.400 MHz since DXers will come to you on "your" QRG. As a Class B licensee, he cannot transmit on the

20m. VHF net. However, he is always listening so suggests those who do operate on 20m. state their 2m. QRG and Tx periods so that Class B operators can listen for them. Finally, Reg wonders why some stations claim to "work" lots of QTH squares when, simply by monitoring the so-called QSO, they obviously did not complete the contact.

An 11th hour note from Geoff Brown, GJ4ICD, states he worked his 237th square, FG in the Sept. 1/2 contest. He had 1,037 QSOs in 85 squares and 17 countries, claiming to be the first single operator in a 24 hour contest to make over 1,000 contacts. His *RSGB* score was 17,025 pts. and the *IARU* points came to 425,379. His best DX was OK1OA/P (GK55h) at 1,076 kms.

Four Metres

G2DHV took part in the Contest on Sept. 16 using 200mw of CW from AL41f. G3UVR has been constructing a new transverter and Denis worked EI2VRL/P (WL) on Aug. 6 on SSB tropo, and on the 11th he completed an SSB MS QSO with EI2CA in UO. Welcome to Kev Archer, G4CMZ, (Derby) who enters the Annual Table with a healthy score bearing in mind he runs 600mw to an HB9CV antenna at 25ft. His best DX was GMLIP/P (XP) at 375 kms. G4TIF added GW4BVY/P in Dyfed and GW3NYY in W. Glam. for new 1984 counties in the contest. GD2HDZ also added the Dyfed station, along with G5FZ/P (Lincs.) and GW4VIX/P (Gwent) in that event. Ian Parker, G4YUZ, (Herts.) also had a determined crack at the Contest and made 52 QSOs. For much of the time, beacon GB3ANG was S3, better that it was on 2m. However, Ian did not work any EI, GD, GI, GJ or GU stations.

Six Metres

Paul Turner, G4IJE, (Essex) is the only reader to mention 6m. this month. He has regular MS skeds with GM3WOJ limited to 15 mins. but they usually manage to complete *three* contacts in that time. Similar tests with GM3WCS are not normally as good but there are long bursts at times; *e.g.* one of 82s. on Sept. 26 at S9

Starting date January 1, 1975. No satellite or repeater QSOs. "Band of the month", 23cm.

Contest on Sept. 1/2 using the call GW4NXO/P and making over 920 QSOs, many over 1,000 kms. Best DX was 1,164 kms. to GH square and they made 40 HB contacts, five HB0s and five Is; I2FAK, I1KTC, IW2BNA, IK2DMF and IW2CSM/P. Although conditions were

from Ken.

Useful Tip

G4CQM suggests that plumber's PTFE thread tape, wrapped around coaxial cable to the appropriate thickness, is a successful way to replace damaged rubber rings in "N-type" plugs to restore their waterproofness.

Deadlines

Not such a hectic month for a change. All your news, views and claims for December by Nov. 7, please, and for the next month, by Dec. 5. Everything to:— "VHF Bands", SHORT WAVE MAGA-ZINE, 34 High Street, WELWYN, Herts. AL6 9EQ. 73 de G3FPK.

Understanding Doppler Shift in Satellite Signals

J. M. OSBORNE, M.A., F.Inst.P., G3HMO

THIS shift in frequency is analogous to that observed in sound. A pedestrian observes a drop in the frequency of a car horn as the car passes at speed. If the car is travelling at a tenth of the velocity of sound, say 60 m.p.h., the note of the horn, say 250 Hz (middle C), will be about 10% high (*i.e.* 275 Hz) as it approaches and 10% low (*i.e.* 225 Hz) as it recedes.

If the car is in the near lane to the pedestrian the change in frequency is almost instantaneous as the car passes. If it is some distance away, the far side of a motorway for example, the change is more gradual. The total change is still the same, however.

Doppler Shift in Satellite Signals

Radio signals from satellites likewise undergo a shift in frequency as received on the ground due to their motion with respect to the observer. In the case of low satellites, periods of 90 to 100 minutes, radiating in the 100 MHz region, the frequency shift can be many kHz. Consider UOSAT with a period of 95 mins. The distance once round the earth at 500 km height is 43000 km. This implies an orbital velocity of 7.5 kms⁻¹. Expressed as a fraction of the velocity of light (and radio waves), 3×10^5 kms⁻¹, this amounts to a 2.5 x 10^{-5} change in the apparent frequency of the transmitted frequency.

For the 2m. beacon (145.825 MHz) this is a shift of 145.825 x 10^{6} x 2.5 x 10^{-5} or about 3.6 kHz. That is to say when the satellite comes over the horizon on a direct path towards the observer the received frequency is some 3 kHz high and as it disappears over the horizon some 3 kHz low. Satellites of larger orbits and greater radii will show less proportional change as they are still ascending as they come over the horizon and, therefore, not approaching the observer directly. A transmitter on the Moon would show negligible Doppler shift; a geo-stationary satellite, obviously, none.

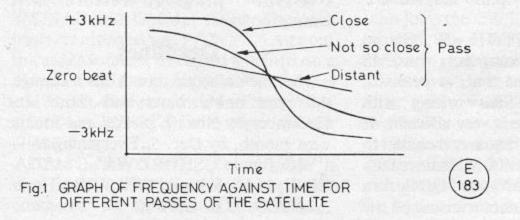
To follow such small changes in frequency as 3 kHz in 150 MHz a stable local oscillator is needed. The technique is to mix the two frequencies together and observe the beat note. If the BFO on a receiver is set to zero beat with true satellite frequency then the beat note is equal to the actual Doppler shift. At any instant the shift is directly proportional to the relative velocity of the satellite. Fig. 1 shows that the frequency change depends on closeness of the path. If it is a distant path the frequency will slowly change from the approach to the recession frequency. A near pass, on the other hand, will display a high shift for a long time, rapidly changing to an equal shift low as the satellite passes, which remains nearly constant as the satellite recedes. The slope of the graph ($kHz.s^{-1}$) as the beat frequency falls to zero (zero beat) is a measure of the satellite's nearest approach to the observer.

A mathematical analysis shows that the rate of change of frequency at the nearest approach can give the range of the satellite. Further analysis which relates this slope to the instantaneous Doppler shift gives the range at any time. However, the possibility of computing this with any accuracy is very limited for the amateur. It is worthy of note that knowing the satellite's position with precision at accurately known moments in time, is the basis of navigation by satellite, now recognised as possibly the most effective system of navigation currently available.

Plotting the Doppler Shift Frequency

A receiver is tuned to 145.825 MHz accurately in advance of the pass and the BFO left on. As the satellite comes over the horizon an audio beat of about 3 kHz will be heard. This note falls in frequency to zero beat at the nearest approach and then rises as the satellite's apparent frequency falls still further to around 3 kHz lower. The technique to show this is most easily implemented by first recording the audio on cassette. On play back the audio is amplified and squared using a Schmidt trigger; this gives a 5V square wave which can be presented to an input port of a microcomputer for analysis.

The program is run to test (in machine code) the level of the port which is either 0 or 5V. The test is run for a precise time of, say, a few milliseconds. During this time the port is checked continuously to see (a) has this time expired?, (b) is the port high? When the port goes low a memory location is incremented by one and checked to see, (c) has the time expired? and (d) is the port low? When the port goes high the program returns to (a). When the time expires the program goes into graphics mode and displays the count in memory. This is a measure of frequency. After the elapse of a further interval, say one second, the process is repeated thus a plot is obtained, suitably scaled, of actual frequency every second during the satellite's pass. As displayed on the VDU a good indication of the range of the satellite may be obtained for successive passes.



While this may be of little practical use to the amateur, the understanding of 'Doppler Shift' is greatly enhanced.

APPENDIX

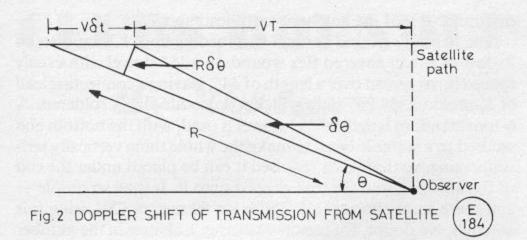
Doppler shift of transmission from satellite; see Fig. 2. For a low orbiting satellite an approximate relation between the range, the frequency shift and the rate of change of frequency may be obtained as follows. We assume that the satellite is on a straight path over a flat earth! The satellite's velocity, v, is known from the period. At a time, t, from the nearest approach it will be at a distance vt from that point. Let its range be R and the elevation of the satellite above the horizon be θ .

1

2

3

5



When the satellite is approaching the observer directly the Doppler shift in frequency, f, will be related to the transmission frequency, F, and the velocity of em-radiation, c, by:

$$f = F_{V}$$

When the satellite's path makes the angle θ with the observer the relative velocity will be v.cos θ , and so

C

$$f = \frac{Fv.}{c} \cos \theta$$
The rate of change of frequency will be
$$\frac{\delta f}{\delta t} = \frac{-Fv.}{c} \sin \theta. \frac{\delta \theta}{\delta t}$$
Now
$$\frac{R\delta \theta}{v\delta t} = \sin \theta, \text{ so } \frac{\delta \theta}{\delta t} = \frac{v.\sin \theta}{R}$$

Substituting in 2

$$\frac{-\delta f}{\delta t} = \frac{Fv. \sin \theta. v. \sin \theta}{cR}$$

. . .

$$= \frac{Fv^2}{cR} \sin^2\theta$$
$$= \frac{Fv^2}{cR} \left(1 - \cos^2\theta\right)$$

From 1

and so

From 1

$$\begin{aligned}
\cos^2 \theta &= \frac{c^2 f^2}{F^2 v^2} \\
\text{Substituting in 3} \\
\frac{-\delta f}{\delta t} &= \frac{1}{cR} \left(Fv^2 - \frac{f^2 c^2}{F} \right) \\
\text{and so} \qquad R &= \frac{1}{-c \cdot \delta f} \left(Fv^2 - \frac{f^2 c^2}{F} \right) \\
\end{aligned}$$
4

A No-Tears Indoor HFAntenna

RICHARD MARRIS, G2BZQ

THE licensed apartment dweller has many problems when operating on the HF bands. These include difficulties in designing and erecting an effective antenna; the lack of an effective ground connection; local rules and regulations; TVI accusations, for which, whether true or false, it is always convenient to blame him. On the face of it, the dice are 110% loaded against him! Or are they?

For the last 20 years or so, the writer has operated from apartments, with indoor antennae, in both the U.K. and the U.S.A. (W0), with a minimum of problems and acceptable results. The favourite band has been 20 metres using CW, with a backup of 80 metres CW when 20 metres is dead or uninteresting.

Various 20-metre indoor antenna types have been tried, including "best bent" dipoles, loops and end-fed. Over the last 20 years or so, in the U.K. and the U.S.A. the writer always comes back to one particular 20-metre antenna — the simplest, which proves that the "simplest is the bestest". What is more, this antenna can quickly be converted to 80 metres. An outdoor dipole, or beam antenna will, no doubt, give better results, but there is a lot of personal satisfaction and fun in getting the best out of a restricted indoor situation, with no difficulty in working Eastern Europe, North America and occasionally VK and ZL, plus quite unexpected contacts from elsewhere in the world, who respond to a short CQ call.

The 20-Metre Indoor Antenna

This antenna is illustrated in Fig. 1(a). It consists of 23 feet of white p.v.c. covered flex (against a white ceiling it is nearly invisible!). Approximately 19 feet are suspended, horizontally and diagonally, across the room using nylon fishing line for insulation and support (again invisible). The present antenna runs approximately north-south. The remaining four feet are dropped down to the simple ATU which consists of a 60pF series capacitor (VC), and that is about all there is to it. Where, in the past it has not been possible to have 19 feet of wire horizontally, it has been found quite acceptable to operate with a shorter length, and drop the surplus down vertically from the end away from the

Nearest approach

If the beat frequency falls to zero (and the beat frequency oscillator has been correctly set to the satellite's transmission frequency) expression 4 gives the nearest approach.

If f = 0, then

$$R = \frac{Fv^2}{-c\frac{\delta f}{\delta t}}$$

Worked example: A stop watch is started when the audio beat note has dropped to middle C (250Hz) and stopped after it has dropped to zero and risen again to middle C. This is the time (say 20 seconds) for a change of 500 Hz. Dividing we get 25 Hz.s⁻¹. Substituting in 5 we get

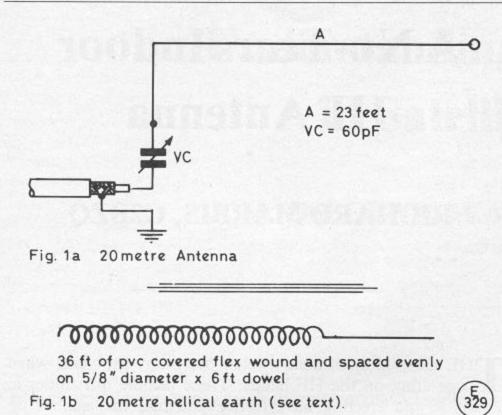
$$R = \frac{146.10^{6}(7.5.10^{3})^{2}}{3.10^{8}.25}$$
$$= 1100 \text{ km.}$$

transmitter.

By using 23 feet of wire (approximately $\lambda/3$) the terminal impedance is around 75 ohms, and therefore very convenient for coaxial feeding. The capacitor (VC) is used to tune out the reactive element at the feedpoint, and the adjustment is by no means critical. One setting can easily be found to cover the whole of the 20-metre CW band, by adjusting it at around 14050 kHz; VC should be of the wide-spaced transmitting type.

Looking for an effective ground connection, on 20 metres, produces problems indoors. If the operating position is below a very large metal frame window, then a short connection to this can often be used. Running a 12 foot, or so, lead to the nearest metal water pipe means a long RF prone lead on 20 metres, and gives all sorts of problems. Therefore a helical RF earth was developed, as illustrated in Fig. 1(b). This is connected to the coaxial cable outer screen near to VC1.

The helical earth consists of a 5/8" dia. dowel of standard six foot length; on to this is wound 32 feet of p.v.c. covered flex to the



full length of dowel, and spaced approximately $\frac{1}{2}$ " between turns. The connecting lead is four feet long, giving a total wire length of 36 feet, the whole device being suspended horizontally,

when required, a few feet above the floor. The capacitor VC is mounted in a small plastic box, with suitable sockets for quick connection and disconnection of the antenna, helical earth and Tx.

To tune up the antenna, the transmitter/receiver is first adjusted into a dummy load. This is then replaced by the coaxial lead from the antenna (about 30" long), and VC is adjusted for maximum signal strength on the receiver at about 14050 kHz. It is found that, with possibly minor peaking adjustments, the transmitter is now loaded into the antenna to cover the CW portion of the 20-metre band.

A portable TV is used for checking for TVI by placing it on a stool under the antenna.

The RF high voltage parts of the antenna can easily be located by using a good old fashioned neon bulb. The RF high voltage points should be at both ends of the antenna.

Conversion to 80-Metres

For the 80-metre CW band the same antenna wire of 23 feet is used. A simple L-network ATU is employed and to improve performance, and loading, a vertical helical-wound coil is clipped to the far end of the antenna.

On 80 metres it has been found that a 15-foot long heavy insulated cable, connected to a copper water pipe, is quite satisfactory as a ground connection; this should be connected to the ATU. The whole set-up is illustrated in Fig. 2.

The ATU coil L1 consists of 14 turns of 18 s.w.g. covered wire, close-wound, on a 1.2" dia. plastic tube, the capacitor (VC) being a good quality receiving type estimated at about 250pF. This is satisfactory up to about 75 watts, but no doubt a transmitting type capacitor would be preferable. The ATU is mounted in a small plastic box, with suitable sockets for quick connection and

disconnection of the antenna, earth lead and Tx.

The helically-wound vertical end-loading coil, L2, consists of 21 feet of p.v.c. covered flex wound on a $\frac{1}{2}$ " dowel with evenly spaced turns spread over a length of 44", leaving a connecting lead of approximately 24" onto which a crocodile clip is soldered. A 6-foot standard length of $\frac{1}{2}$ " dowel is used, with the bottom end secured to a suitable base, to make the whole thing vertically self-supporting, so that when required it can be placed under the end of the antenna, and the lead clipped onto it. It is all so simple — and there is no shortage of QSO's on 80 metres CW using this antenna. No doubt, for use on 40 metres, a change in the number of turns on L1 is all that is necessary.

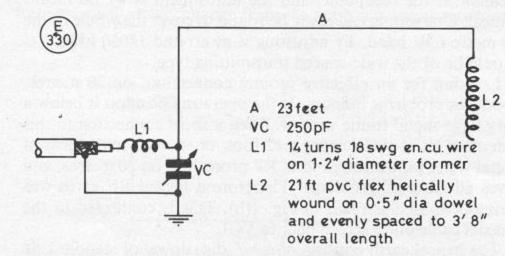
The transition from 20 metres to 80 metres, and *vice versa*, takes about two minutes.

In Conclusion

If one starts off with the acceptance that an indoor antenna is unlikely to be as effective as a good one located in the garden, then one can have a lot of fun, and good results, along the lines discussed above. The original spirit of Amateur Radio was research and experimentation; research into indoor antennae (and especially earthing systems) for the HF bands is still in its infancy. No masts, heavy insulators and heavy constructional work are required: an indoor antenna can be erected in a few minutes, and quickly discarded if it does not perform well.



The Medical Research Council's Dunn Nutrition Unit in Cambridge has been a licensed amateur radio station, G4DUN, since 1976. Part of the Unit's work involves research into malnutrition, and they have a research station in Keneba, an isolated village in The Gambia, West Africa. The radio link is invaluable for keeping in touch with colleagues in Keneba, both for maintaining morale and exchanging



factual data. G4DUN is run by the Unit's director, Dr. Roger Whitehead, G3ZUK, (right) and Dr. Tim Cole, G4RQH, (left); also newly licensed in Cambridge is Dr. Chris Bates, G1DAR. Roger also has a Gambian licence (C53U) and has previously been an amateur in Uganda (5X5NA); six other members of staff have had Gambian callsigns at different times, the current holders being Dr. Bill Lamb, C53EE, and Dr. Mark Lawrence, C53EW. Until last year, daily voice skeds were held between Cambridge and Keneba using a Yaesu FT-101ZD at each end, but with the drop in sunspot activity the skeds became more and more difficult. The purchase of two AMT-1 Amtor units from ICS Electronics Ltd. in May last year (one for each end) transformed the contacts: previously anything factual had to be repeated several times, whereas with the Amtor unit information typed in at one end only appears on the sender's screen when it has been received at the other end, thereby removing all the uncertainty about whether or not the message was copied correctly. The two AMT-1 units, connected to BBC 'B' micros, are left on standby so that either end can call up the other whenever necessary. Operation is usually on 21.100 MHz, so give them a call!

Fig.2 80 metre Antenna

CLUBS ROUNDUP

By "Club Secretary"

Letters

OUR pile for this month starts, as so often, with Acton, Brentford & Chiswick; they have Tuesday, November 20 in the diary, for a discussion evening on the new licence schedule and the IARU Conference. The venue is Chiswick Town Hall, High Road, Chiswick, and the time 7.30 p.m.

Aycliffe & Shildon are to be found at Sunnydale Leisure Centre, Middridge Lane, Shildon, Co. Durham, on Tuesday evenings; November 6 is film and natter, and on 13th there is a demonstration on the use of the oscilloscope. November 20 sees a visit to Durham Constabulary Hq. Communications Room and on 27th the word is "You Name It".

For **Bangor**, November 2 is down for a surplus sale at the Co-op Hall, Castle Square — this is a Big One in the GI social calendar. Notice this change of venue — just for the one meeting, as they will be back in the Sands Hotel on December 7.

As far as **Barry College of Further Education** goes, we understand they foregather at the Annex, Weycock Cross, but for the other details we must refer you to the Hon. Sec. — *see* the Secretaries panel for the details.

Over to **Biggin Hill** and on November 20 they have a visit from RSGB Hq. staff, the place to go being St. Mark's Church Hall, Biggin Hill.

The **Bishops Stortford** club is to be found on the third Monday of each month at the British Legion Club in Windhill, for the formal session, and there is also an informal at the "Nag's Head" on the Dunmow Road, on the first Thursday of the month, in the saloon bar.

Not so very far away is **Braintree**; this group has moved its Hq. to be at St. Peter's Church Hall, St. Peters Close, Braintree, with the result that club dates have moved as well, to now be the first and third Wednesday of each month.

Bridgend is now based on the YMCA in Bridgend, where they have two meetings each month, one a formal, and the other is an evening when they can natter or operate the club rig. More details from the Hon. Sec. — *see* Panel — and we hope to have some clarifications ourselves for next time!

Now to **Bristol**, which has its being at the YMCA in Park Road, Kingswood. Tuesday is RAE night, plus Morse, while the club meetings are — on Tuesdays! November 6 is a talk on aerial theory by G3JMY, and on 13th they put the club's new RTTY station on the air. November 20 is a nostalgic talk by G5KT, as a forerunner to the club's 21st birthday celebrations in 1985. On December 27 they have a demonstration on SS/TV reception using a Spectrum 48K micro-computer. At **Cheshunt** the weekly meetings are held at the Church Room, Church Lane, Wormley on Wednesdays. However, we are aware of a proposed change of venue, over which the club has been in prolonged negotiation, so it may be wise to contact the Hon. Sec. at the address in the Panel.

Chichester has a junk sale on November 6, and a club meeting on 15th — the general routine is the first Tuesday and the third Thursday, in the Green Room, Fernleigh Centre, 40 North Street, Chichester, at 7.30 p.m.

The date for **Cornish** is November 1, at Treleigh Church Hall, Redruth, for a surplus equipment sale. Start is at 7.30.p.m.

On we go now to **Crawley** where they have their main base at the United Reformed Church Hall, Ifield; November 29 is a junk sale. Before that they have an informal at a member's home, for details on which we have to refer you to the Hon. Sec. — see Panel.

The **Cray Valley**, crowd have their base in the Christchurch Centre, Eltham High Street, on November 1 for a "Surprise Evening', and on 15th for a judgement on the crystal sets of the September meeting, plus a natter session.

November 17 is an Informal 'bring a transceiver' evening for the **Crystal Palace** crowd; the venue is All Saints Parish Room, Upper Norwood, London SE19, which is at the junction of Beulah Hill and Church Road, opposite the IBA mast.

The **Dartford Heath D/F** club seems to have a club meeting the week before their club Sunday hunts. In this case we find Tuesday, November 6 as the meeting date, at the "Horse and Groom", Leyton Cross, Dartford Heath, from 2100 on; the hunt the following Sunday will have a starting place to be announced at the pub meeting. More data from the Hon. Sec. — see Panel.

Deadlines for "Clubs" for the next three months-

December issue—October 26th January issue—November 30th February issue—December 28th March issue—January 25th

Please be sure to note these dates!

Turning to **Dudley** they have their gatherings at the Allied Centre, Greenman Alley, off Tower Street, at 7.45; November 5 is a natter night, and on November 19 there is a talk and demonstration by the Microwave Society. November 26 is down for G3BA to do his talk on his experiences on the Burma-Siam Railway.

November 8 is an 'Emmet' Key Evening at Edgware, and on 22nd G3PSP will be talking about professional video tape recording. The club has its meetings at 145 Orange Hill Road, Burnt Oak, Edgware. The Community Centre, St. Davids Hill, Exeter, will see the local club taking on Exmouth on November 12 in an inter-club quiz. The Farnborough date is November 14, for the Annual General Meeting; the venue the Railway Enthusiasts' Club, Access Road, off Hawley Lane at 7.30 p.m. Members are requested to make a special effort to attend. A talk on the history, general usage, and value to the amateur of the Morse Code, will be given to the Fylde group, at the Kite Club, Blackpool Airport on November 6, while on 20th they have an equipment sale. It should be noted that membership of this club includes in the subscription membership of the Kite Club, which is very popular locally. Glenrothes group are based at Provosts Land, Leslie, Fife; every Wednesday evening and the third Sunday seems to be about

If you are into RTTY, or data communications. **BARTG** is the one for you — and with their new enormous membership list, everyone who is anyone is a member! Details from the Hon. Sec. — see Panel for the address.

Those who work in **British Rail** and its offshoots have a club of their own; details from the Hon. Sec. — see Panel.

Now we go to **Bury** where they seem to have a job in the club for almost every member! They are to be found every Tuesday evening in the Mosses Community Centre, Cecil Street, Bury, with the main meeting usually on the second Tuesday of the month; November 13 will be a talk on PCB manufacture at home, by G4KLT, to include practical demonstrations.

November 2 at **Cheltenham** is a junk sale, and 16th a natter night; both are the club Hq. at Stanton Room, Charlton Kings Library, Cheltenham.

Names and Addresses of Club Secretaries reporting in this issue:

- ACTON, BRENTFORD & CHISWICK: W. G. Dyer, G3GEH, 188 Gunnersbury Avenue, Acton, London W3 8LB. (01-992 3778)
- AYCLIFFE & SHILDON: E. W. Bate, G3LUC, 5 Elm Road, Shildon, Co. Durham DL4 1BH. (0388 774466)
- BANGOR: S. Mackay, GI4OCK, 11 Dellmount Park, Bangor, N. Ireland BT20 4UA.
- BARRY COLLEGE of FURTHER EDUCATION: Mrs. M. Beynon, GW4GSH, Bungalow No. 1. Racal-Decca Station, Llancarfan, Barry, S. Glamorgan CF6 9AE.
- BIGGIN HILL: I. Mitchell, G4NSD, Greenway Cottage, Tatsfield, Westerham TN16 2BT. (Tatsfield 376)
- BISHOPS STORTFORD: S. Mammett, G6HKK, 31 Atherton End, Sawbridgworth, Herts. CM21 0BS. (0279 724669)
- BRAINTREE: M. Jones, G6DFZ, 26 Anson Way, Braintree, Essex. (Braintree 44168)
- BRIDGEND: T. C. Morgan, GW4SML, 4 Rhiw Brackla, Bridgend, Mid-Glam.
- BRISTOL: T. E. A. Rowe, G8NNU, 68 Cobourg Road, Montpelier, Bristol, Avon BS6 5HX. (Bristol 559398)
- B.A.R.T.G.: J. Beedie, G6MOK, 161 Tudor Road, Hayes, Middx. UB3 2QG. (01-561 0010)
- BRITISH RAIL: G. Sims, G4GNQ, 85 Surrey Street, Glossop, Derbyshire SK13 9AJ.
- BURY: B. Tyldesley, G4TBT, 4 Colne Road, Burnley, Lancs. (Burnley 24254)
- CHELTENHAM: Mrs. G. Harmsworth, G6COH, 42 Leckhampton Road, Cheltenham, Glos. (Cheltenham 25162)
- CHESHUNT: R. Frisby, G4OAA, 2 Westfield Road, Hoddesdon, Herts. EN11 8QX.
- CHICHESTER: T. M. Allen, G4ETU, 2 Hillside, West Stoke, Chichester, Sussex PO18 9BL. (West Ashling 463)
- CORNISH: N. Pascoe, G4USB, Bosuathick Farm, Constantine, Falmouth, Cornwall. (Falmouth 40367)
- CRAWLEY: D. L. Hill, G4IQM, 14 The Garrones, Worth, Crawley, Sussex RH10 4YT. (Crawley 882641)
- CRAY VALLEY: P. J. Clark, G4FUG, 42 Shooters Hill Road, London SE3. (01-858 3703)
- CRYSTAL PALACE: G. M. C. Stone, G3FZL, 11 Liphook Crescent, London SE23 3BN. (01-699 6940)
- DARTFORD HEATH D/F: A. R. Burchmore, G4BWV, 49 School Lane, Horton Kirby, Dartford, Kent DA4 9DQ.
- DUDLEY: Mrs. C. Wilding, G4SQP, 92 Ravenhill Drive, Codsall, Wolverhampton, W. Midlands. (Codsall 5636)
- EDGWARE: J. Cobley, G4RMD, 4 Briars Close, Hatfield, Herts. (Hatfield 64342)
- EXETER: R. Tipper, G4KXR, 11 Chancel Court, Chancel Lane, Pinhoe, Exeter. (Exeter 68065)
- FARNBOROUGH: P. Taylor, G4MBZ, 12 Dunbar Road, Paddock Hill, Frimley, Camberley, Surrey, GU16 5UZ.
- FYLDE: H. Fenton, G8GG, 5 Cromer Road, St. Annes, Lytham St. Annes, Lancs. FY8 3HD.
- GLENROTHES: A. Givens, GM3YOR, 41 Veronica Crescent, Kirkcaldy, Fife KY1 2LH.
- GLOSSOP: E. Calvert, G4EIC, 6 Barber Street, Padfield, Hadfield, via Hyde, Cheshire SK14 7EG.
- G-QRP CLUB: Rev. G. C. Dobbs, G3RJV, St. Aidans Vicarage, 498 Manchester Road, Rochdale, Lancs. OL11 3HE.
- GREATER PETERBOROUGH: F. Brisley, G4NRJ, 27 Lady Lodge Drive, Orton Longueville, Peterborough, Cambs.
- HARROW: D. Atkins, G8XBZ, 25 Maxwell Close, Rickmansworth, Herts. (0923 779942)

the form. If that isn't enough 'gen' to make contact, try a call to the Hon. Sec. after November 2, when he is due back from a contest entry in Montserrat.

- HASTINGS: D. Shirley, G4NVQ, 93 Alfred Road, Hastings, Sussex. (Hastings 420608)
- HAVERING: J. R. Gibbs, G4UQR, 40 Bridge Avenue, Upminster, Essex RM14 2LX. (Upminster 26904)
- HEREFORD: F. E. G. Cox, G3WRQ, 35 Thompson Place, Hereford. (Hereford 54064)
- I.R.T.S.: C. Hunter, EI9V, 30 Coolgariff Road, Beaumont, Dublin 9.
- ISLE OF MAN: Mrs. A. Matthewman, GD4GWQ, 20 Terence Avenue, Douglas, I.o.M. (0624 22295)
- LOUGHOR: T. Griffin-Thomas, GW8TYS, Riverside Manor, 77 Castle Street, Loughor, Nr. Swansea, W. Glam.
- MALTBY: I Abel, G3ZHI, 52 Hollytree Avenue, Maltby, Rotherham, Yorks.
- MIDLAND: N. Gutteridge, G8BHE, 68 Max Road, Quinton, Birmingham B32 1LB. (021-422 9787)
- NENE VALLEY: L. Parker, G4PLJ, 128 Northampton Road, Wellingborough, Northants NN8 3PJ.
- NEWARK: J. R. Hiscock, G4MDV, 17 The Green, Elston, Newark, Notts. NG23 5PF. (East Stoke 539)
- NORTH WAKEFIELD: S. Thompson, G4RCH, 3 Harlington Court, Morley LS27 0RT. (0532 536603)
- RACAL USER: P. Barber, G8BBZ, 8A Alwyne Place, London N1 2NL.
- R.A.I.B.C.: Mrs. F. Woolley, G3LWY, 9 Rannoch Court, Adelaide Road, Surbiton KT6 4TE.
- RAMTOP: Rev. R. P. Butcher, G4NWH, Great Billing Rectory, Northampton NN3 4ED.
- REIGATE: T. I. P. Trew, G8JXV, Hoath Meadow, Church Hill, Merstham, Redhill, Surrey.
- ROYAL NAVY: M. Puttick, G3LIK, 21 Sandyfield Crescent, Cowplain, Portsmouth, Hants. (Waterlooville 55880)
- SOUTH BRISTOL: L. Baker, G4RZY, 62 Court Farm Road, Whitchurch, Bristol, Avon BS14 0EG.
- SOUTHDOWN: T. Rawlance, G4MVN, 18 Royal Sussex Crescent, Eastbourne.
- SOUTHGATE: R. Snary, G4OBE, 12 Borden Avenue, Enfield, Middx. EN1 2BZ.
- SURREY: R. Howells, G4FFY, 7 Betchworth Close, Sutton, Surrey SM1 4NR. (01-642 9871)
- SUTTON & CHEAM: J. Korndorffer, G2DMR, 19 Park Road, Banstead, Surrey.
- SWINDON: D. Ireson, G4ZAZ, 20 The Broadway, Swindon SN2 3BT.
- THREE COUNTIES: R. S. Hodgson, G3TBT, Brackendene, Hollywater Road, Passfield, Bordon, Hants. GU35 0AE.
- TODMORDEN: Ms. J. Gamble, G6MDB, 283 Halifax Road, Todmorden, Lancs. OL14 5SQ.
- TORBAY: B. Wall, GIEUE, 48 Pennyacre Road, Teignmouth, TQ14 8LB. (Teignmouth 78554)
- U.K. FM GROUP (NORTHERN): B. Senior, G6BHK, Clevella, Frickley Bridge Lane, Brierley, Barnsley, S. Yorks. S72 9LQ.
- VERULAM: H. Claytonsmith, G4JKS, 115 Marshalswick Lane, St. Albans, Herts. (St. Albans 59318)
- WELLAND VALLEY: A. Faint, G4TZY, 33 Fairway, Market Harborough, Leics. LE16 9QL. (0858 62827)
- WEST KENT: Mrs. J. Green, G4UPI, 13 Culverden Down, Tunbridge Wells, Kent TN14 9SB. (T. Wells 28275)
- WESTMORLAND: G. Chapman, G1IIE, 61 Rusland Park, Kendal, Cumbria, LA9 6AJ. (0539 28491)
- WIRRAL: G. Lee, G3UJX, 30 Manor Drive, Upton, Wallasey. (051-677 1518) WORKSOP: D. L. Rush, G4CRE, 87 Rydal Drive, Worksop.
- WORTHING: E. Sandaver, G4KIT, 33 North Farm Road, Lancing BN15 9BT. (Lancing, 0903 766318)
- YEOVIL: E. H. Godfrey, G3GC, Dorset Reach, 60 Chilton Grove, Yeovil, Somerset BA21 4AW. (0935 75533)

Community Centre, Downey Close for an informal, while the main meeting is at West Hill Community Centre, Croft Road, Hastings, on the third Wednesday of each month.

At **Glossop** they will be at the "Nags Head", Glossop, on November 29, to pay subscriptions for the coming year at the AGM.

If you are interested in low-power operating or in construction, you should be a member of the **G-QRP Club**; for all the details contact the Hon. Sec. at the address in the Panel.

No details are available to the writer of the meeting at **Greater Peterborough**, save that it is on November 22 and at Southfields Junior School, Stanground, at 7.30 p.m. More details from the Hon. Sec. — *see* Panel.

Fridays are the evenings for **Harrow** members to head for the Harrow Arts Centre, High Road, Harrow Weald, where their club is based. Unfortunately we don't have the November programme details for which we have to refer you to the Hon. Sec. at the address in the Panel.

At Hastings every Friday the group meets at Ashdown Farm

The **Havering** Hq. is Havering's Fairkytes Arts Centre, Billet Lane, Hornchurch, where November 7 and 21 are informals; November 14 is a surplus equipment and junk sale, and November 28 a talk entitled "Seeing is Believing — VSWR" by G3EUR.

The **Hereford** club is to be found on the first and third Friday of each month at County Control, Civil Defence Hq., Gaol Street; November 9 is down for a talk on WAB, and on 23rd there is a junk and surplus equipment sale.

Over to EI-land now and **I.R.T.S.** — the source of all the details on amateur radio activity in Eire. The contact, of course is *via* the Hon. Sec. — *see* Panel for his details.

Part-way back, and we bump into the Isle of Man; the locals foregather at the Keppel Hotel, Creg-ny-Baa each Monday evening. For more details of what's what, contact the Hon. Sec. — see Panel.

At Loughor, the locals are to be found fortnightly at the Loughor Scout Hall, which is situated off Heol-Cae-ty-Newydd, with talk-in *via* GW4HVJ on S20, or the local repeater GB3WW on R7 from 1900 onwards on the relevant Tuesdays.

We head now to the North and Maltby, where they gather every Friday evening at the Old School Buildings, Church Lane, Maltby.

One thing the **Midland** newsletter does is hide all the meeting details! However, we do know that the address is 294A Broad Street, opposite Birmingham Repertory Theatre; and while there is a main meeting on the third Wednesday, our card-index says that there are usually activities like RAE, Morse, or informals going on on most evenings. If that's not good enough, contact the Hon. Sec., or ask G8GAZ on S17!

For the details on **Nene Valley** club, we must refer you to the Hon. Sec. — *see* Panel. However, we believe they are to be found at the "Dolben Arms" in Finedon, near Wellingborough, Northants, apparently every Wednesday.

At Newark they have the first Thursday of the month at the Palace Theatre, Appletongate, Newark, at 7.30 p.m. More details from the Hon. Sec. — see Panel.

The weekly, Thursday evening, meetings of the North Wakefield group are at Carr Gate Working Men's Club; on November 1 they have an on-the-air-night, and on 8th a pool competition. November 15 is a lecture on awards by G4RCG, and the main meeting is on 29th.

New Formation

Racal User Group this one is called, and it hopes to bring together all those amateurs and SWLs who are using or own RACAL equipment. We have received a copy of the first newsletter, put together by founder G8BBZ, and it seems to be good and interesting, if he can keep it up. More details from him, at the address in the Panel.

R.A.I.B.C: this is the one for anyone in amateur radio who is blind or disabled; or indeed who might be interested in taking up the hobby. Details, of course, from the Hon. Sec. — *see* Panel.

Another New One

Not quite true really, but new to us. This one is called **RAMTOP**, and as you might guess it is very micro oriented. We had to chuckle at the interpretation of BASIC as 'plain language' — wishful thinking indeed and totally misleading in the interpretation of the new schedule. However, that could have been tongue-in-cheek, and the rest of the newsletter is certainly of considerably more interest. Details from the Hon. Sec. — see Panel.

November 20 is, at the time of their letter, still to be finalised by **Reigate**, but we know they will have something going on at the Constitutional and Conservative Club, Warwick Road, Redhill, Surrey.

If you served on the Royal Navy, or are in it now, or are currently or were in the Merchant or a foreign navy, you are Monday of the month. On November 5 they will be having a talk by G3SJX on how he does his equipment evaluation exercises for RSGB.

Sutton & Cheam are at the Downs Lawn Tennis Club on the third Friday in each month for their main meeting; the informal is on the first Monday, also at Downs. November 5 is the natter date, in the bar, and on November 16 they have a combined effort by G3CDK, G3MES and G3HSK on packet radio.

It's been a while since we last heard from the Swindon group; nowadays they gather at Oakfield School, Marlow Avenue, Swindon, every Thursday. November 1 is down for a talk on the history and activities of Raynet. On November 15 they have an evening with Thamesdown Repeater Group, and on 29th they have a construction competition. The remaining Thursday evenings are noted as chat nights.

New One Again!

This one is called **Three Counties** and is based at the Railway Hotel, Liphook, Hampshire, on the second and fourth Wednesday. November 7 is down for a talk on fast-scan TV by G8LES, and on November 21 Mr. Poole will give a talk on hints and tips for home construction.'

Todmorden now, and here we see they will be entertaining the local crime prevention officer on November 5, at the Queens Hotel, starting at 8 p.m.

A new Hon. Sec. is noted by **Torbay** where the group is in session every Friday evening informally, with a main meeting on the last Saturday of the month. Venue is at Bath Lane, rear of 94 Belgrave Road.

The UK FM Group (Northern) has its regular meetings on the first Sunday in the month at the Royal Hotel, Church Street, Barnsley, at 7.30; the next one is on November 4, and is the all-important AGM. The group is responsible for both GB3NA on R3 and GB3SY on RB6 — more details from the Hon. Sec. — see Panel.

Now to Verulam, which means the R.A.F.A. Hq. New Kent Road, off Marlborough Road, St. Albans, on the second and fourth Tuesday of each month. On November 27, G4DJX will be giving a talk on operating techniques.

For more details on the **Welland Valley** club we must refer you to the Hon. Sec. — *see* Panel. The group has its meeting on the second Monday, it seems, at Welland Park College, Market Harborough.

Every Friday evening the **West Kent** crowd heads for the Adult Centre Annexe in Quarry Road, Tunbridge Wells; November 2 is for a surplus sale, and on 16th G6SX will talk about "Adventures in Amateur Radio"; Then on November 30, Chris Page, G4BUE, will give a talk on QRP. The informals are thus on November 9 and 23. On a different tack, some members are off to Ireland's west coast to try for a direct GI-North America contact.

The **Wirral** meetings are at the Parish Hall, Heswall, on the first and third Wednesday of each month. More details from the Hon. Sec. — see Panel.

At **Worksop** the lads get together every Thursday evening at the Old Ship Inn, Market Place, Worksop.

eligible to be a member of the **Royal Navy** group. Details from the Hon. Sec. — see Panel.

The South Bristol group are at Whitchurch Folk House, East Dundry Road, Whitchurch, Bristol, Avon BS14 0LN. Here, on November 7, they have a talk on GWR steam railway engines; 14th is a 28 MHz, and 21st a VHF, activity night, while on November 28 pocketphones are revisited.

Looking at the **Southdown** newsletter, we see they are at Chaseley Home for Disabled Ex-Servicemen, Southcliff, Eastbourne, on the first Monday of each month. For November, G2LL will be coming along to give a talk on Oscar-10.

The current **Southgate** newsletter is quite an improvement on the one your scribe used to be involved with some 28 years ago! The main thing it tells us is that they foregather at St. Thomas' Church Hall, Prince George Avenue, Oakwood, on the second Thursday of every month.


Over to Surrey, and the Mess Deck on the first floor of TS Terra Nova, 34 The Waldrons, South Croydon, on the first and third The **Yeovil** troops are to be found every Thursday evening in the Recreation Centre, Chilton Grove, Yeovil; the programme shows November 1 for a talk by G3VEH on the Mendip Repeaters, and on 8th G3MYM will discuss magneto-ionic splitting of radio waves. November 15 sees the G3MYM VFOdriven QRP transmitter under discussion, and on 22nd G6XME talks about the Smith Chart and its use in designing gamma matches. Finally, November 29 is RAE revision and natter night.

Finale

Which is where we tell you that the deadlines for the next few times are in the 'box'; these dates are for the *arrival* of your input, which should be addressed to 'Club Secretary'', SHORT WAVE MAGAZINE, 34 High Street, Welwyn, Herts. AL6 9EQ. Till then 73,88.

The "Mayflower" Event

The 1984 hands-across-the-sea commemorative station, WA1NPO, will be on the air on America's Thanksgiving Day, November 22nd. For the fourth year, the station will be located at the Plimoth Plantation — near Plymouth, Massachusetts which is a living-history museum vividly depicting life in Plymouth Colony, the first permanent English settlement in the New World. Among the museum's many exhibits is a full-size replica of the *Mayflower*.



Above, WA1NPO on the air from Plimoth Plantation, with Ray, W1TC, operating and Mike, WA1FSD, logging. Below, members of Sidmouth A.R.S. at the town's astronomical observatory. Seated are Paul, G1EEK, (left) and Graham, G4NVH; standing, left to right, are SWL Steve, John, G6YWX, Mick, G1IAR, Bob, G6SMY, Dick, G6BJL, John, G6YTL, and SWL John.




Museum Re-Named

The National Wireless Museum, housed at Arreton Manor on the Isle of Wight, has been re-named the National Wireless and Communications Museum, thus considerably widening its scope. Arreton Manor is near Newport, and the museum is open to the public from 10 a.m. to 6 p.m. on week-days, and from 2 to 6 p.m. on Sundays. Museum curator is Douglas Byrne, G3KPO, and the exhibition station uses the call GB3WM on 40 and 80 metres.

Devon Rally

The fourth North Devon Radio Rally is to be held in Bradworthy Memorial Hall (near Holsworthy) on Saturday, November 3rd; doors open 10.30 a.m., bring-and-buy stand, etc., and talk-in on 2 metres (S22). For further details contact G8MXI (QTHR).



"I call it my 'lolliloop' . . . "

"Doctor DX" — the ultimate computer game for the radio amateur?

With this module plugged into the rear of a Commodore 64, an amateur radio transceiver appears on your TV screen in colour graphics. Touch the function keys and the tuning scale moves up and down. Touch other function keys and the transceiver switches bands.

Listen to the loudspeaker, and you will hear stations sending Morse as you tune across them — complete with background noise. You are in the middle of a CQ worldwide DX contest, with stations working each other, calling "CQ", etc. If you entered your latitude and longitude and time of day at the beginning, you will find that the countries you hear are appropriate to the propagation from your location at a sunspot maximum. All 304 DXCC countries are represented — with a density weighted according to the amateur radio population of each country. Plug a Morse key into "Doctor DX" and you can call each station. If your operating is good, it will call you back with a full contest exchange. Your score is kept on the screen. At the top of each band are slow Morse stations. At the bottom are faster and more 'expert' stations.



On the U.K. side, a complementary station, GB2UST, will be operated by Sidmouth A.R.S. from the astronomical observatory 200 feet above the town, which lies in the heart of Devon's Sir Walter Raleigh country.

The operating schedule (all times GMT) at WA1NPO will be: 14180 or 14255 kHz SSB from 1300 to 1400, 14180 kHz CW from 1400 to 1500, 14180 or 14255 kHz SSB from 1500 to 1600, 14345 kHz SSB from 1600 to 2000; and on 15 metres: 21260 kHz SSB from 1300 to 1430, 21385 kHz SSB from 1730 to 2000.

WA1NPO will be looking for calls from any U.K. station, and a certificate featuring the *Mayflower* will be available for confirmed contacts. For people who want to learn contest operating skills or simply improve their Morse without the embarrassment of doing it on the air, "Doctor DX" could be the answer.

Currently attracting enthusiastic reviews in the American amateur radio press, "Doctor DX" is available in the U.K. at £96.95 inc. VAT. For further information contact *I.C.S. Electronics Ltd.*, P.O. Box 2, Arundel, West Sussex BN18 0NX (tel: 024365-590). **G4**C

DEWSBURY

POCOMTOR AFR 2000 RTTY ALL MODE



SPECIAL FEATURES:

- Fully automatic recognizing of ARO, FEC-Collective and FEC-Selective (SITOR/AMTOR)
- Fully automatic searching and synchronizing in Baudot mode according to Baud rate and phase; indication of baud rate and phase
- Manual preselecting of all Baudot and ASCII speeds
- Optimum microprocessor controlled signal reception with 16'000 (sixteen thousand) samples per second and steady rephasing on forward and backward run of signal

ELECTRONICS

NOW AVAILABLE £427 inc. VAT

- Special narrow band quadrature discriminator for all used LF shifts from 50 to 1000 Hz
- Simple and quick tuning with 16 line LED bar indication
- . Extremely simple operating
- . Current-saving 8 bit C-Mos microprocessor
- Development and manufactured in Switzerland

FEATURES AND APPLICATION:

The POCOMTOR AFR-2000 RTTY ALL MODE DECODER allows the simple and easy writing of the usual teletype codes as BAUDOT, ASCII (including 200baud press service), ARO, FEC-Collective, FEC-Selective (SITOR/AMTOR) and the FEC procedure used for secret services, which differs from the usual CCIR recommendation 476.2. The POCOMTOR AFR-2000 is a complete teletype decoder with built-in new quadrature discriminator for automatic adapting and processing of the normal shift offsets of 50Hz to 1000 Hz. The **POCOMTOR AFR-2000** is the first RTTY reception device on the consume area that fully automatically determines the received baud rate and synchronizes thereon, without being necessary as yet usual to test the baud rates and phase (Normal/Reverse) in question in a troublesome way. It is now only required to call up the automatique-routine and after a short time for the signal reception of about 10 to 15 seconds the synchronization is reached and the text can be written.

In the mode ARQ/FEC, i.e. during synchronous character transfer (without start and stop bit) the built-in intelligency finds out by itself whether it is an ARQ or FEC signal, whereby it is additionally differentiated between FEC Collective and FEC Selective. To balance signal phase moves there is a steady adaption of the microprocessor controlled sampling, as to pre-running characters and to after-running characters

The technology of the POCOMTOR AFR-2000 RTTY ALL MODE DECODER corresponds to the highest requirements. Its extraordinary prize/performance ratio will not be reached in near future on the easy way. Choosing the POCOMTOR AFR-2000 you take the most modern receiving device on the market. Its for that you receive more and have to tune less. It has never been thus easy to receive radio teletype.

Dewsbury Electronics offer a full range of Trio Equipment always in stock. We are also stockists of DAIWA-WELTZ-DAVTREND-TASCO TELEREADERS-MICROWAVE MODULES-ICS AMTOR-AEA PRODUCTS-DRAE-BNOS

VISA

S.E.M

BARCLAYCARD Dewsbury Electronics, 176 Lower High Street, Stourbridge, West Midlands. Telephone: Stourbridge (0384) 390063/371228. Open Monday thru Saturday. Instant H.P. subject to status, Access, Barclaycard and real money.



UNION MILLS, ISLE OF MAN Tel: MAROWN (0624) 851277



SEMFACT 8. A comment received today on our EZITUNE "a very useful and effective unit, great idea.

S.E.M. TRANZMATCH. The most versatile AERIAL MATCHING (Tuning) UNIT available. Matches 15-5,000 ohms BALANCED or UNBALANCED feeders up to 1kw. Air coupled balun (no toroids) means no connection to equipment which can cure TVI both ways. An S0239 and screw terminals for CO-AX, END FED or TWIN FEED. They



SENTINEL 2M LINEAR POWER/PRE-AMPLIFIERS

Now feature either POWER AMP alone or PRE-AMP alone or both POWER AND PRE-AMP or STRAIGHT THROU when OFF. Plus a gain control on the PRE-AMP from O to 20dB. N.F. around 1dB with a neutralised strip line DUAL GATE MOSFET. (BF981).

Ultra LINEAR for all modes and R.F. or P.T.T. switched. 13.8V nominal supply. SO239 sockets.

Five Models

2 3,

4.

5.

- 3/36. 12 times power gain. E.g. 3W in 36W out. £70.00. 1/50. 50 times gain. 1W in 50W out. £99.00.

10/50. 10W in 50W out. £86.00.

10/100. 10W in 100W out. £135.00.

1/100 1W in 100W out. £148.00.

All Ex-stock

say "It will match anything". 8% " x 4" x 7% ". 3 · 5 · 30MHz £74. 1 · 8 · 30MHz £83. The highly acclaimed EZITUNE built in (see below) £29.50 extra. All EX-STOCK.

NEW SEM WAVEMETER. Have you read your licence? Have you got a wavemeter? Produced following so many requests. Covers 1.5-30MHz in 3 switched bands with a very nice meter readout. Only £29.50.

S.E.M. EZITUNE NEW CIRCUIT

11111111111111

Gives MORE noise a bomb proof operation. Because no similar unit is made, its usefulness is not appreciated until you have used one. Eliminates need for S.W.R. bridge.

Clean up the bands by tuning up without transmitting. Increase your PA life by many times.

Connects in aerial lead, produces S9 + (1 - 170 MHz) noise in receiver. Adjust A.T.U. or aerial for minimum noise. You have now put an exact 500hms into your transceiver. Fully protected, you can transmit through it, save your P.A. and stop QRM SO239s. 3" x 11/2" x 2". £34.50 Ex stock. P.c.b. to fit in any A.T.U. £29.50 Ex stock.

S.E.M. IMABIC KEYER. No better fully auto keyer anywhere. Uses Curtis chip. R.F. proof. Sidetone etc. £38. A first class twin paddle key £15. Ex Stock.

BRAID BREAKER/HI PASS FILTER, Put in T.V. ant, lead to cure TVI, £6.50 Ex Stock.

RF NOISE BRIDGE. Adjustable 0-1,000 ohms, 3" x 11/2 " x 2" only. S0239s, 1-170 MHz. Neat, accurate & economical. £34.50 Ex Stock.

3 WAY ANTENNA SWITCH 1Kw SO239s. Good to 2 metres. £17.50 Ex stock. Or 4th position to earth output £19.80 Ex Stock.

S.E.M. 2 METRE TRANZMATCH. 51/2 " x 2", 3" deep. SO239s. £24.90 Ex stock.

POWER SUPPLIES for our linears 6 amp £34.00. 12 amp £49.00.

SENTINEL AUTO 2 METRE or 4 METRE PRE-AMPLIFIER

RF switched, same spec. as in our linears, see above. 400W P.E.P. power rating. Use on any mode. 12V 25mA;. £29.50 * Ex stock.

PA5 Same specification as the Auto including 240V P.S.U. £33.00*

SENTINEL 2 METRE PRE-AMPLIFIER. No R.F. switch. £15.00* Ex stock.

S.E.M. AUDIO MULTIFILTER (A very good filter at a very good price).

The most versatile filter available. Gives "passband" tuning, "variable selectivity" and one or two notches. Switched Hi-pass, Lo-pass, peak or notch. Selectivity from 2.5KHz to 20Hz. Tunable from 2.5KHz to 250Hz. PLUS another notch available in any of the four switch positions which covers 10KHz to 100Hz. 12V supply. Sizes: 6" x 2½" front panel, 3½" deep, all for only £57.00 Ex stock.

SENTINEL AUTO H.F. WIDEBAND PRE-AMPLIFIER 2-40MHz, 15dB gain. Straight through when OFF, 9-12V. 2¼ " x 1½ " x 3". 200W through power. £19.55* Ex stock. SENTINEL STANDARD H.F. PRE-AMPLIFIER. No R.F. switching. £12.62* Ex stock.

12 MONTHS COMPLETE GUARANTEE INCLUDING ALL TRANSISTORS.

Prices include VAT and delivery. C.W.O. or phone your credit card number for same. day service.

*Means Belling Lee sockets, add £1.90 for SO239s or BNC sockets. Ring or write for more information. Place orders or request information on our Ansaphone at cheap rate times.

Goods normally by return.

THE SHORT WAVE MAGAZINE

November, 1984

RADIO SHACK are pleased to be stocking the TAU SYSTEMS REAL ATU

FULL COVERAGE, TUNES 1.5 CONTINUOUS TO 29.350 Mcs

Special Features

- 1 Renowned "SPC" transmatch circuit
- 2 TAU innovative composite design®
- 3 Large spaced Capacitors rated 5kV, tested to 7kV
- 4 Roller Coaster Inductor infinitely variable
- 5 Balun built in, 1Kw, 4 to 1 impedance ratio
- 6 Transmitter switch, thro ATU or direct to antenna
- 7 Five position antenna switch to 5 input/outputs
- 8 Twin Meter automatic readout of SWR & Power
- 9 unsurpassable transmission strength and clarity
- 10 Solid, traditional precision radio engineering
- 11 Heavyweight, long-life construction
- 12 Superb ultra-compact cabinet design with tilt feet
- 13 Superlative finish and looks compatible with all rigs
- 14 Will tune any Transmitter/Aerial combination to optimum

RADIO SHACK LTD


15 Lifetime Investment — will never need replacing And everything else in Amateur Radio cabinet dimensions. wide 313mm, high 147mm, deep 380mm unpacked weight 9.7 kilos of solid quality engineering

95 including UK VAT ex store carriage £6.90

188 BROADHURST GARDENS, LONDON NW6 3AY



WOOD &	DOUGLAS
	DUCT *
★ 24 CMS	* ** 15
★ FM TV DOWNCO	VVERTER * V/
	independent test sources this product
is likely to become a market leader .	
	DC50
	ned 24 cms downconverter compatible with
our 50 MHz video intermediate frequenc	y processor demodulator. The module has
	The full 24 cms TV allocation is covered with
minimal loss in gain. SPECIFICATION	
Input frequency range	:1240-1325 MHz
Intermediate frequency	:50 MHz nominal
Local oscillator injection	:1190-1325 MHz
Conversion gain	:>25 dB; 30 dB typical
First RF stage	:MGF 1100 Ga As FET
Mixer type	:Discrete Schottky ring
Post mixer processing	:SL560c amplifier



DOUBLE BALANCED MIXERS M8 and M18 PIN compatible with MD108 and SBL1 but with superior spec available from stock.

436

NEW

TTIII

REF SWR

model SPC 3000



Operating voltage Operating current Internal stabilisation External connections :11.5 – 14.0 Volts :80 mA nominal :8.5V; 5.5V rails :AFC input Supply input Tuning voltage input 8.5V rail output :BNC

RF connections

Unlike the majority of our extensive product range this unit will not be available as a kit. The complexity of the circuitry demands a high level of instrumentation to allow correct alignment. Minor variations in assembly technique could also not be tolerated at such a high frequency. For these reasons we have reluctantly decided to modify our policy but would point out that the VIDIF for use with the above is available in either kit or assembled form.

Inclusive Price: £69.95

Place your order now for the 1250DC50 or any of our product range by mail order or credit card. While our staff strive to give a return of post service, please allow 28 days for any possible delay particularly on assembled modules. Our current catalogue is available by return of post on receipt of an A5 stamped addressed envelope. Please add 75p to your total order for postage and handling.

ANYONE CAN SELL A KIT . . . REPUTATION SELLS OURS



UNIT 13, YOUNGS INDUSTRIAL ESTATE, ALDERMASTON, READING RG7 4PQ. Tel: (073 56) 71444 Telex: 848702



WE CAN SUPPLY CRYSTALS TO MOST COMMERCIAL AND PROFESSIONAL SPECIFICATION INCLUDING COLD WELD SPECS. CRYSTAL SOCKETS for HC6/u, HC13/u and HC25/u

MADE TO ORDER SERVICE

OVER FREQUENCY RANGE 6KHz to 250MHz with express service if required For full details of the above services, please send s.a.e.



Lombard Tricity Finance

MON, SAT 8.30-5.30 LATE NIGHT THURS/FRI

Telex: 334303 TXAGWM/G

STOCK ITEMS NORMALLY DELIVERED WITHIN 7 DAYS

Overseas customers welcome, we speak German and Japanese

Secondhand lists available/part exchanges welcome


Carriage At Cost

584 HAGLEY ROAD WEST, OLDBURY, WARLEY B68 OBS (QUINTON, BIRMINGHAM)

> Tel: 021-421 8201/2 (24 HR ANSWERPHONE) S.A.E. with all enquiries please. E. & O.E.

HATELY ANTERNA TECHNOLOGY - GM3HAT 1 Kenfield Place, ABERDEEN AB1 7UW, SCOTLAND, U.K. DIPOLE OF DELIGHT What we sell free with every DD are SIMPLICITY, SUCCESS and SATISFACTION. The owner of a DD does not need: (i) a location in the country; (ii) a long pause between contacts to tune; (iii) a linear amplifier; (iv) a tower or huge ugly masts. Because a DD provides him with: (i) a quiet background in city electrical noise; (ii) low SWR over a wideband on each frequency; (iii) high efficiency radiation for low power; (iv) light weight, slender coax and sleek profile. All Antennas can radiate 1 kW pep. For full technical details send SAE or IRC. MULTIBANDERS DD Europe 7/21 length 21m (69ft) £28.00 DD 10/18/24 , 15m (50ft) £28.00 DD 10/18/24 , 21m (69ft) £28.00 DD 14/21/28L , 21m (69ft) £28.00 DD 7/14/21/28L , 21m (69ft) £28.00 DD 7/14/21/28L , 21m (69ft) £28.00 DD 7/14/21/28L , 21m (69ft) £23.50 DD 7/14/21/28L , 21m (69ft) £23.50 DD 7/14/21/28L , 5.8m (19ft) £15.50 DDM 10 length 15m (50ft) £23.50 DT int CL Mail DDM 12 , 7m (24ft) £11.50 DDM 28 , 5.8m (19ft) £11.50 DX inc. Air Mail Price does not include recommended 5mm 50 ohm coax (available for UK antenna purchasers at 30p per metre, parcel post paid. PL259 inc. reducer £1). Payment by personal cheque in any currency (where National law permits). Proprietor: Maurice C Hately, M Sc, MIEE, Chartered Electrical Engineer (GM3HAT).	D. P. HOBBS (NCH) LTD. FDK – ICOM – TRIO – YAESUG3HEOCOM IC2E 2m Handheld169.00ICOM IC2E Keyboard Scanning Handheld229.00ICOM IC2E Keyboard Scanning Handheld219.00ICOM IC2E Com Mandheld219.00ICOM ICAE 70cm Mobile multimode4436.00TRIO RECOGen. Coverage RX4436.75XAESU FRZ900 Gen. Coverage RX4436.75YAESU FRZ900 Gen. Coverage RX4436.75YAESU FRZ900 Gen. Coverage RX4436.75YAESU FRZ900 Gen. Coverage RX4436.75YAESU FRZ900 Ch. Cover

DERVEY SET UP: A Self-completing, iambic mode, with dot/dash memories (disabled by switch). 8-50 wpm. Sidetone generator. Use with your own paddle. Runs on 4-8 vdc (only 1μA idling!). Very compact case. JUNKER PRECISION HAND KEY – £49.45 Still going strong after 50 years in professional use. Front & back contacts, fully adjustable. Hinged cover. Free-standing. <i>All prices INCLUDE delivery UK and 15% VAT.</i> <i>Please send a stamp for details.</i> SPACEMARK LTD.	 J. BIRKETT 13 THE STRAIT, LINCOLN, LN2 1JF. Phone: 20767 FULLY ENCLOSED IN METAL CASE SMOOTHED 10 VOLT 250 mA CONSERVATIVELY RATED POWER SUPPLY @ £3.20 inc. P & P. RT TYPE BUTTERFLY PRE-SET AIR-SPACED VARIABLE 25x25pf @ 50p. SILICONEX VHF FETS E304 @ 7 for £1, J304 at 6 for £1. 100 PIV 1 AMP DIODES @ 6 for 25p, 1N 4148 DIODES @ 10 for 35p. 25 ASSORTED TUNING VARACTOR DIODES for 50p. STRIPLINE TRANSISTORS SIMILAR TO BFY 90 @ 50p. MULLARD UHF MODULE BGY 21, 420 to 470 MHz 12 Volt, 1.2W, 20mW Drive. With data @ £12. MULLARD MODULE UHF BGY 22C, 380 to 512 MHz, 12 Volt, 2.5 Watt, 50mW Drive @ £12.50. MULLARD BLY 53A 7.5 Watt at 470 MHz TRANSISTOR @ £6.95. MULLARD BLY 53A 7.5 Watt at 470 MHz TRANSISTOR @ £6.95. MULLARD BLY 64, 470 MHz 12 Volt PT 4577. With data @ £2.20. GERMANIUM DIODES 0A85 @ 15p, CG 64 @ 10p. VARIABLE AIRSPACED CAPACITORS. Direct drive 10pf @ £1.30, 10+10+20pf @ £1.30, 125+125pf @ £1.95. 20 ASSORTED HCGU CRYSTALS @ £1, 20 ASSORTED 10XAJ @ £1, 20 ASSORTED F1243 @ £1, 20 ASSORTED F1271 for £1. FERRITE BEADS FX1115 @ 15p doz, ½" LONG TYPE 6 for 10p. TTL I.C's 7400, 7430, 7453, 74.00. All at 15p each. CRYSTAL FILTERS ITT 10.7 MHz B.W. 6kHz @ £5. MULLARD IF MODULE 470 kHz plus 10.7 MHz. N0 details @ £1.50.
Thornfield House, Delamer Road, Altrincham, Cheshire. (Tel: 061-928 8458)	Access and Barclays accepted. Wood and Douglas Kits available for callers and by post. Post and packing 50p under £5, over free.



AND NOW FOR 10GHz!

muTek Limited's new GDIF 107ub back-end processing system makes the completion of a 10GHz WBFM transceiver so much easier. It contains all the necessary audio and IF processing to turn a good quality intruder alarm module (e.g. Solfan type) into a 10GHz WBFM system — just add an antenna (why not the PW dish?), microphone, loudspeaker and a few controls, and you're well on your way to all the fun of one of amateur radio's fastest growing interests!

The GDIF 107ub comes as a ready assembled, aligned and tested printed circuit board with very full instructions and helpful hints on how to get the whole system together.

Dept. S.W., Bradworthy, Holsworthy, Devon EX22 7TU (0409 24) 543

muTek limited - the rf technology company

For further information please ring or write. Thanks.

£49.65 + £1.50 p&p inc. VAT.




STOCK CRYSTALS	QUARTZ CR		MAD	E TO ORDER	CRYSTALS		
CRYSTALS FOR 2 METRES		FUNDAMENTALS				OVERTONES	-
HC25£2.15FOR ONE CRYSTAL	£1.96WHEN 2OR MORE PURCHASED	FREQUENCY RANGE	PRICE		FREQUENCY		PRICI
HC6E2 15FOR ONE CRYSTAL	£2.05 WHEN 2 OR MORE PURCHASED	5 TO 50kHz	£21.00	3rd OVT	21.00 TO	65.00MHz	£4.5
X CRYSTALS RX CRYSTALS	CHANNELS IN STOCK	50 TO 150kHz	£11.00	5th OVT	60.00 TO	110.0MHz	£5.1
IC6/U 4 & 8 MHz 30PF 44 MHz SERIES RES	R0 T0 R7, S11, S20 T0 S23	150 TO 500kHz	£7.80	5th OVT	110.00 TO	125.0MHz	£7.4
IC25/U 12 MHz 30 & 40PF 44 MHz SERIES RES	R0 TO R7, S8 TO S23 & S32	160 TO 999kHz	£11.90	7th OVT	125.00 TO	175.0MHz	£10.0
C25/U 18 MHz 25 & 20PF 14/15 MHz 20 & 30 PF	ROTO R7, S8 TO S23 & S32	1 TO 1.5MHz	£10.75				
C25 SCANNER XTLS (NOT SR9)	R0 TO R7, S8 TO S23 & S32	1.5 TO 2.0MHz	£5.10				
Full list available on request; please se		2.0 TO 6.0MHz	£4.75	DELIVERY 2	2.0 TO 175.0MHz	2 TO 3 weeks	
METRE CRYSTALS FOR 70.26 in HC6/U AT £2.40 each		6 TO 21MHz	£4.55		0 TO 999.9kHz 6		
X 8.78250 RX 29:78000					0 TO 1.499MHz		
OCM CRYSTALS £5.00/pr or £2.50 each		21 TO 25MHz	£6.50	10.00	10 10 1.499WIN2	STO 4 WOOKS	
or Pye PF1 PF2 & PF70 series. Wood & Douglas and FDK Multi Ull		25 TO 30MHz	£8.50			All the second s	1.191.191
SU8 (433.2) SU20 RB0 RB2 RB4 RB6 RB10 RB11 RB13 RB14 RB1	15.	Unless otherwise requested fur	ndamentals w	ill be supplied	for 30pf load cap	acitance and overto	nes for seri
ALSO for MULTI U11 ONLY SU12 SU16 SU18		resonant operation.					
CONVERTER CRYSTALS IN HC18/U AT £2.85 each		HOLDERS: PLEASE SPECIFY	WHEN OF	RDERING -	else HC25/U su	polied for XTLS	above 3MH
22.000 38.666 70.000 96.000 105.666 101.500 116.000		HC13/U 6-200kHz HC6/U & HC	3311 170kHz.	TRMHZ HC 18	NU & HC25/U 2-17	SMHz.	
REQUENCY STANDARDS £2.75 each							fromioncia
HC6/U 200kHz 1000kHz 3.50MHz 5.00MHz	10.00MHz 10.700 MHz	DISCOUNTS: Price on application			quency/spec. or bu	ik purchases of mixe	anequence
HC18/U 1000kHz 7.00MHz 10.70MHz 48.00MHz	100.00MHz	We supply FREE xtals for use in	U.K. repeater	S ,			
				lalivan/ and at c	competitive prices.	Please send for list sta	tinginterest
Also HC6/U 200kHz 455 kHz £3.25 each.		COMMERCIAL CRYSTALS: Ava	allable on fast o	Girvery and arc	and a second a burner of		
Also HC6/U 200kHz 455 kHz £3.25 each. FONEBURST, I.F. & MPU CRYSTALS IN HC18 £2.25 EACH		COMMERCIAL CRYSTALS: Ava EMERGENCY SERVICE: for XT/	ALS 1 to 125M	Hz. Add the s	urcharge for each 2	XTAL. Days refer to	working day
Also HC6/U 200kHz 455 kHz £3.25 each. FONEBURST, I.F. & MPU CRYSTALS IN HC18 £2.25 EACH 7.168 MHz (for 1750 Hz Tone). 10.245 MHz (for 10.7 I.F.)		EMERGENCY SERVICE: for XT/	ALS 1 to 125M	1Hz. Add the s	urcharge for each 2	XTAL. Days refer to	working day
Also HC6/U 200kHz 455 kHz £3.25 each. CONEBURST, I.F. & MPU CRYSTALS IN HC18 £2.25 EACH 7.168 MHz (for 1750 Hz Tone). 10.245 MHz (for 10.7 I.F.) 3.2768 5.06888 14.3190 15.00000		EMERGENCY SERVICE: for XT/ 4 days + £12, 6 days + £7,	ALS 1 to 125 N 8 days + £5,	Hz. Add the s 13 days + £3	urcharge for each 2 3.	XTAL. Days refer to	working day
Also HC6/U 200kHz 455 kHz £3.25 each. CONEBURST, I.F. & MPU CRYSTALS IN HC18 £2.25 EACH 7.168 MHz (for 1750 Hz Tone). 10.245 MHz (for 10.7 I.F.) 3.2768 5.06888 14.3190 15.00000 YAESU CRYSTALS for FT101's FT901 and etc. £4.00 each		EMERGENCY SERVICE: for XT/ 4 days + £12, 6 days + £7, CRYSTAL SOCKETS HC25 £0.	ALS 1 to 125 N 8 days + £5,	Hz. Add the s 13 days + £3	urcharge for each 2 3.	XTAL. Days refer to	working day
Also HC6/U 200kHz 455 kHz £3.25 each. CONEBURST, I.F. & MPU CRYSTALS IN HC18 £2.25 EACH 7.168 MHz (for 1750 Hz Tone). 10.245 MHz (for 10.7 I.F.) 3.2768 5.06888 14.3190 15.00000	1	EMERGENCY SERVICE: for XT/ 4 days + £12, 6 days + £7, CRYSTAL SOCKETS HC25 £0. crystals.	ALS 1 to 125M 8 days + £5, .20 ea. HC6 £	1Hz. Add the s 13 days + £3 30.25 ea. Mill	Surcharge for each 2 3. NIMUM ORDER CH	XTAL. Days refer to HARGE £1.50 unless	working day
Also HC6/U 200kHz 455 kHz £3.25 each. CONEBURST, I.F. & MPU CRYSTALS IN HC18 £2.25 EACH 7.168 MHz (for 1750 Hz Tone). 10.245 MHz (for 10.7 I.F.) 3.2768 5.06888 14.3190 15.00000 YAESU CRYSTALS for FT101's FT901 and etc. £4.00 each	1	EMERGENCY SERVICE: for XT/ 4 days + £12, 6 days + £7, CRYSTAL SOCKETS HC25 £0.	ALS 1 to 125M 8 days + £5, .20 ea. HC6 £	1Hz. Add the s 13 days + £3 30.25 ea. Mill	Surcharge for each 2 3. NIMUM ORDER CH	XTAL. Days refer to HARGE £1.50 unless	working day
Also HC6/U 200kHz 455 kHz £3.25 each. CONEBURST, I.F. & MPU CRYSTALS IN HC18 £2.25 EACH 7.168 MHz (for 1750 Hz Tone). 10.245 MHz (for 10.7 I.F.) 3.2768 5.06888 14.3190 15.00000 YAESU CRYSTALS for FT101's FT901 and etc. £4.00 each Many available ex stock. (A list is available on request; pse send S.A.E.	ALL PRICES ARE EX VAT	EMERGENCY SERVICE: for XT/ 4 days + £12, 6 days + £7, CRYSTAL SOCKETS HC25 £0, crystals. TERMS: Cash with order post in	ALS 1 to 125M 8 days + £5, 20 ea. HC6 £ nc. to U.K. & I	1Hz. Add the s 13 days + £3 0.25 ea. Mil reland. Cheque	surcharge for each 3 3 VIMUM ORDER CH es & P.O.'s to QSL	XTAL. Days refer to HARGE £1.50 unless	working day ordered wi
Also HC6/U 200kHz 455 kHz £3.25 each. CONEBURST, I.F. & MPU CRYSTALS IN HC18 £2.25 EACH 7.168 MHz (for 1750 Hz Tone). 10.245 MHz (for 10.7 I.F.) 3.2768 5.06888 14.3190 15.00000 YAESU CRYSTALS for FT101's FT901 and etc. £4.00 each	ALL PRICES ARE EX VAT	EMERGENCY SERVICE: for XT/ 4 days + £12, 6 days + £7, CRYSTAL SOCKETS HC25 £0, crystals. TERMS: Cash with order post In . PLEASE ADD 15% P.	ALS 1 to 125M 8 days + £5, .20 ea. HC6 £	1Hz. Add the s 13 days + £3 0.25 ea. Mill reland. Cheque A stam	Surcharge for each 3 3 NIMUM ORDER CH es & P.O.'s to QSL ped addressed env	XTAL. Days refer to HARGE £1.50 unless .LTD.	working day ordered wi iries please.

KW TEN-TEC ''CORSAIR'' A top of the range winner! 20 watts SSB/CW continuous rating, 10-160m (including 3 new bands) Ince: £922 incl. VAT & Delivery (UK) Another winner from KW TEN-TEC the ''ARGOSY II' No watts SSB/CW Mobile Portable or Home Station. Disce: £576 incl. VAT & Delivery (UK) Dease check prices with KW before ordering. Note: 500 incl. VAT & Delivery (UK) Dease check prices with KW before ordering. Note: 500 incl. VAT & Delivery (UK) Dease check prices with KW before ordering. Note: 500 incl. VAT & Delivery (UK) Dease check prices with KW before ordering. Note: 500 incl. VAT & Delivery (UK) Dease check prices with KW before ordering. Note: 500 incl. VAT & Delivery (UK) Discussional data and the inclusion of the

WRITE OR PHONE FOR DETAILS PURCHASE BY H.P., ACCESS OR VISA

KW TEN-TEC LTD Vanguard Works, Jenkins Dale, Chatham, Kent ME4 5RT *Tel.* 0634 815173.



International Radio & Television Broadcasting Stations. It includes: Frequencies, time schedules, announcements, personnel, slogans, interval signals and much more besides of value to the listener.

Lists all International short-wave stations, including frequencies, for each country; foreign broadcasts, long and medium wave stations (AM broadcast Band), TV stations and domestic programmes. Long recognised as the established authority by broadcasters and listeners. It is the only publication that enables you to identify BC stations quickly and easily. Enables you to fill more pages in your log book on the SW BC bands and helps you add more BC-station QSL cards to your collection.



£12.15inc.p/p

from

SHORT WAVE MAGAZINE

34 High Street, Welwyn, Herts. AL6 9EQ

PTS Sixty four channel tone squelch system for fitting to any FM or AM rig. Excellent performance on noisy channels. One needed per rig. £45.99

Rad. Com. April 82) £39.67 Uncased version: £29.95

RFA 5 to 200MHz low noise preamplifier. Why be bound to one band per

preamp? (Ham Radio Nov. 83) £33.92

SELECTIVE CALLING EQUIPMENT

CODECALL 4096 channel Selcall for any FM, AM, or SSB rig. No internal connections needed. One needed per rig. (R&EW June 82). £33.92

PROFESSIONAL PRODUCTS

DATEST 2 Automatic in-circuit tester for transistors. FETs. SCRs and triacs. Complete with test probes. £51.75 SS-32 Speech Scrambler Module for first level Security in mobile radio systems POA RFS-1 Wideband RF signal detector and locator. POA

DF2 Microprocessor controlled direction finding system. POA POA = PRICE ON APPLICATION

DATONG ELECTRONICS LIMITED

ORDER F	ORM	Please send me the following Model Qty UnitPrice UnitTotal	Tenclose CHEQUE/POSTAL ORDER No.
Your Name	Call Sign		Please debit my VISA/ACCESS account
Address Town City	Tel Post Code	Total £ Prices include Post, Packing and VAT (U.K.)	Card No All orders sent by return, 1st class parcel post. Any delay will be notified to you immediately.
SENDTO- Dept SW	Spence Mills, Mill	Lane, Bramley, Leeds LS13 3HE, Eng	gland. Tel: (0532) 552461



MADE MORSE THE BY **RHYTHM METHOD!** STRANGE BUT TRUE" . No expensive equipment required only a turntable

If you start RIGHT you will be reading amateur and commercial Morse within a month. (Most students take about three weeks). That's why after 30 YEARS we still use three scientifically prepared special records with which you cannot fail to learn the MORSE RHYTHM automatically. It's as easy as learning a tune. 18 w.p.m. in 4 weeks guaranteed. Complete course comprising $2 \times 12'' + 1 \times 7''$ multi-speed records + books & U.K. p.p. £7.00. (Overseas, sufficient for 750 grms.).

Stan. Bennett, G3HSC, (Box 14), 45 Green Lane, Purley, Surrey CR2 3PQ. 01-660 2896.

SIMPLE, LOW-COST

WIRE ANTENNAS

by William Orr, W6SA1

Latest Edition

This excellent and thoroughly recommended handbook is the publication on the practical approach to building aerials. After starting with aerial fundamentals there are discussions and descriptions of ground-plane, end-fed, DX dipole, vertical and wire beam antennas, plus coverage on a universal HF antenna system and working DX with an "invisible aerial"; the SWR meter and coaxial cable also have chapters to themselves.

The whole book is presented in an authoritative, immensely clear, readable and enjoyable manner with the emphasis on the practical throughout - to the extent that even the chap who can hardly strip a piece of co-ax need not feel at all left out! Just as practical for the SWL, too!

192 pages

£6.20 inc. post.

Order from

Publications Dept. Short Wave Magazine Ltd. 34 High Street, Welwyn, Herts. AL6 9EQ

("SITUATIONS" AND "TRADE")

25p per word, minimum charge £3.00. No series discount. All charges payable with order. Insertions of radio interest only accepted. Add 50 per cent for Bold Face (Heavy Type). No responsibility accepted for transcription errors. Box Numbers 40p extra. Send copy, with remittance, to the Classified Dept., Short Wave Magazine Ltd., 34 High Street, Welwyn, Herts. AL6 9EO.

Copy must be received by November 15th to be sure of inclusion in the December issue, published on November 30th

TRADE

D.I.Y. QSL/SWL cards (state which), 100 mixed designs/colours, £2.50 c.w.o. Personalised QSLs, 1000 for £15. Station logs, 10 for £18. - Currie Cards, Blackhill, Consett DH8 8LT.

Morse reader for CBM-64, VIC-20, BBC-C, Spectrum and Dragon. Off air onto screen, self-tracks approximately 8 to 30 w.p.m. Spectrum needs to interface, others use simple onetransistor interface. Full instructions and circuit with cassette, £6.00 inc. - J.E.P. Electronics, 4 Housman Walk, Kidderminster.

Buying or selling? Contact the used-equipment centre for the best deal. 25 years of amateur radio experience, friendly advice, full no-quibble guarantee on all equipment. Heard about our exchange plan, Buy & Try? Why not contact me, David Cole, G3RCQ, on Hornchurch 55733 evenings/weekends, or send an s.a.e. for full details and current list of equipment. - G3RCO, 65 Cecil Avenue, Hornchurch, Essex. Urgent daytime enquiries, 01-594 3495.

QSL cards. Distinctive QSLs for all budgets, many designs at really competitive prices. Try us, send for FREE samples.-Deroga Printing, Whitwell Road, Sparham, Norwich, Norfolk NR9 5PN.

Button badges made to order. Callsign/SWL, 35p plus s.a.e. Large discounts for clubs and associations. - B. Noakes. 33 Falcon Way, Ashford, Kent TN23 2UP.

SCHOOL ST ELEPRINTE ANDB 111111

This RSGB book, edited by G8GOJ, G3IIR and G2UK, is one of the most comprehensive guides available to the theory and practice of amateur RTTY, and is a 'must" for anyone seriously interested in this mode. Fully illustrated with line diagrams and close-up photos, it provides descriptions and servicing information for several popular European and American machines as well as other essential RTTY equipment. Plus chapters on setting-up an RTTY station and operating procedures. Published in hardback.

368 pages

£13.70 inc. p/p

Publications Dept. Short Wave Magazine Ltd., 34 High Street, Welwyn, Herts. AL6 9EQ.

December issue: due to appear Friday, November 30th. Single copies at 90p post paid will be sent by first-class mail for orders received by Wednesday, November 28th, as available.-Circulation Dept., Short Wave Magazine, 34 High Street, Welwyn, Herts. AL6 9EQ.

G5RV's use open-wire feeder for best results. It's easy with our Antenna Insulator Kit that includes 25 guick-fit clip-on spreaders and 3 heavy-duty ribbed insulators, £5.60 plus 40p post-packing. - Viola Plastics, Dept. SWM, 36 Croft Road, Hastings, Sussex.

Tuition: self-test manual for R.A.E. students-"Ouestions & Answers", £2.75 inc. post/packing. For details please send s.a.e.-Peter Bubb (Tuition), G3UWJ, 58 Greenacres, Bath BA1 4NR.

Ultra-slim "Slim Jim" for 2-metres, plus 4m. cable with PL259, £7 plus £1 postage. Cheques to **Berkshire Communications**, P.O. Box 31, Bracknell, Berks. RG12 4TG.

Amateur radio equipment bought, sold and exchanged. Phone 04024-57722 or send s.a.e. for list.—G3RCQ Electronics, 132 Albany Road, Hornchurch, Essex RM12 4AQ.

Course for City & Guilds, Radio Amateur's Examination. Pass this important examination and obtain your licence, with an RRC Home Study Course. For details of this and other courses (GCE, Career and professional examination, etc.) write or phone: THE RAPID RESULTS COLLEGE, Dept. JV7, Tuition House, London SW19 4DS. Tel: 01-947 7272 (9 a.m. to 5 p.m.) or use our 24 hour Recordacall Service, 01-946 1102 quoting Dept. JV7.

Morse reading programs. Work on clean signals without hardware interface. **ZX81 1K unexpanded memory:** translated code with word and line spaces for easy reading, automatic scroll action, £7.00 inclusive. Spectrum 16/48K: scroll action with 10-page scrolling memory, instantly accessible page-by-page, £8.00 inclusive. All types variable speeds; feed signal direct into 'ear' socket.—Pinehurst Data Studios, 69 Pinehurst Park, West Moors, Wimborne, Dorset BH22 0BP.

Amidon toroidal cores, ferrite rings and beads. Send *s.a.e.* for data and prices. Business hours: 10-5 p.m. Tues.-Fri.; 10-4 p.m. Sat.—SMC (TMP Electronics), Unit 27, Pinfold Workshops, Pinfold Lane, Buckley, Clwyd CH7 3PL.

Amateur Radio equipment bought, sold, exchanged. Lists sent on request.—Ring R & S Radio, Weymouth (0305) 786930 any time.

Spectrum 16/48K, ZX81 1/16K RTTY. Features such as split screen type-ahead, auto Tx/Rx, 26 programmable memories, plus many more. For more details of programs, PCBs, kits and ready-made units, send an s.a.e. to G4MJC/G4FDW, 3 Aylesbury Avenue, Eastbourne BN23 6AB.

READERS ADVERTISEMENTS

10p per word, minimum charge £1.50 payable with order. Add 25 per cent for Bold Face (Heavy Type). Please write clearly, using full punctuation and recognised abbreviations. No responsibility accepted for transcription errors. Box numbers 40p extra. Send copy, with remittance, to the Classified Dept., Short Wave Magazine Ltd., 34 High Street, Welwyn, Herts. AL6 9EQ.

G2VF Inventor and proprietor of Patent for VARIABLE HIGH FREQUENCY FRAME ANTENNA wishes all Hams and SWL's to benefit from his invention and offers circuit and full assembly details for the modest sum of £5. A Do-It-Yourself project. Components required to be found in most Ham shacks. Most expensive components, two variable tuning capacitors. Antenna twenty-one inches square, mounts on top of control box, fully rotatable from operating position, tunable all the way 80 to 10 metres there being only one inductance. SWR One to One 40, 15 and 10 and One Point Five to One 80 and 20. R9 on CW from JA, W areas Oto 9, VE 1 to 6 and all Europe. Ninety awards obtained with frame. Maximum power 100 watts. NEW EFFICIENT L.W. AND M. WAVE FRAME ANTENNA. 21 inches square. D.I.Y. project. Circuit, parts list, assembly data £3. Ideal Caravan and flat dwellers. SWL's note. This antenna also tunes to Short Wave Bands 40 to 10 metres. Callers welcome any day any time.

> F. G. Rylands, 39 Parkside Avenue Millbrook, Southampton SO1 9AF

8 TRAP DI-POLES

Data Sheets, Large 24p S.A.E. Aerial Guide 75p G2DYM, UPLOWMAN, TIVERTON, DEVON Callers Welcome By Appointment ONLY Tel: 03986 215

LOSING DX ?

LONG WIRE ANTENNA? Outside or INDOOR, boost DX with a 0.1-30MHz Antenna Tuner, also adapts to field strength meter, etc., £25.20, ideal for FRG7700 or 10 W tx, fun-to-build kit includes ALL parts, case, pre-wound coils, instructions, by-return postage, etc., and list of other kits.

CAMBRIDGE KITS, 45 (SL) Old School Lane, Milton, Cambs.

CALL BOOKS

RADIO AMATEUR CALL BOOKS (1984)	
Foreign (''DX'') Listings	£14.50
U.S. Listings	£15.20
U.K. Callbook, 1984Edn. (RSGB)	

MAPS

"SHORT WAVE MAGAZINE" DX ZONE MAP
(GREAT CIRCLE) in colour. Latest 10th edition £4.35
AMATEUR RADIO MAP OF WORLD Mercator Projection – Much DX Information – in colour. Latest 15th editon £1.10
RADIO AMATEUR MAP OF THE U.S.A. AND NORTH AMERICA State Boundaries and Prefixes, size 24" x 30", paper. Latest 7th edition

Copy must be received by November 15th to be sure of inclusion in the December issue, published on November 30th.

READERS

Wanted: ATU for 80-10m. bands (KW, Transmatch, etc.). – Ring Andy, 0698-791817.

For Sale: AR-280 transceiver, £99. SB-2X transceiver, £99. Trio R-1000 communications receiver, £205. Sommerkamp FL-DX500 transceiver, with headphones, mic., and Morse key, £110. — Allen, 83 Lawrence Road, Biggleswade, Beds. (Tel: Biggleswade 318330). RADIO AMATEUR'S WORLD ATLAS In booklet form, Mercator projection, for desk use. Gives Zones and Prefixes. Latest 12th edition. £2.20

LOG BOOKS

Amateur Radio Logbook	٢.												£2.75
Receiving Station Log .													£2.70
Mobile Logbook													£1.15

(The above prices include postage and packing)

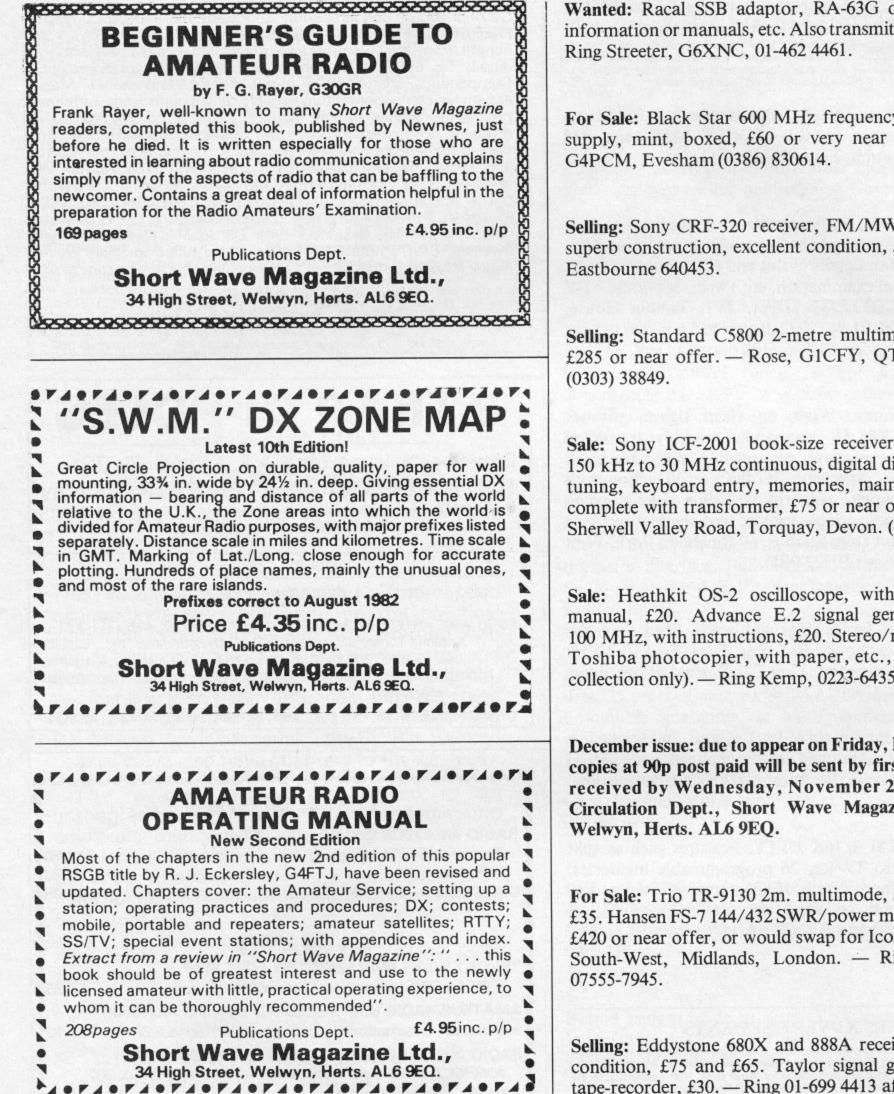
Available from:

Publications Dept. Short Wave Magazine

34 High Street, Welwyn, Herts. AL6 9EQ

Tel: Welwyn (043871) 5206/7

(Counter Service, 9.30-5.00 Mon. to Fri.) (Giro A/c No. 547 6151)



Wanted: Racal SSB adaptor, RA-63G or RA-63D, with any information or manuals, etc. Also transmitters or information.-

For Sale: Black Star 600 MHz frequency counter with power supply, mint, boxed, £60 or very near offer. - Ring Peter,

Selling: Sony CRF-320 receiver, FM/MW/LW/SW, 32 bands, superb construction, excellent condition, £280. - Ring O'Shea,

Selling: Standard C5800 2-metre multimode, mint condition, £285 or near offer. - Rose, G1CFY, QTHR. Tel: Folkestone

Sale: Sony ICF-2001 book-size receiver, FM/AM/SSB/CW, 150 kHz to 30 MHz continuous, digital display, microcomputer tuning, keyboard entry, memories, mains or battery, perfect, complete with transformer, £75 or near offer. - Stapleton, 130 Sherwell Valley Road, Torquay, Devon. (Tel: 0803-605045).

Sale: Heathkit OS-2 oscilloscope, with X1/X10 probe and manual, £20. Advance E.2 signal generator, 100 kHz to 100 MHz, with instructions, £20. Stereo/mono headphones, £2. Toshiba photocopier, with paper, etc., £38. (Photocopiercollection only). - Ring Kemp, 0223-64352.

December issue: due to appear on Friday, November 30th. Single copies at 90p post paid will be sent by first-class mail for orders received by Wednesday, November 28th, as available. -Circulation Dept., Short Wave Magazine, 34 High Street,

For Sale: Trio TR-9130 2m. multimode, £350. BNOS 6A PSU, £35. Hansen FS-7 144/432 SWR/power meter, £30. Or the lot for £420 or near offer, or would swap for Icom IC-R70. Can deliver South-West, Midlands, London. - Ring Striplin, G1FXS,

Selling: Eddystone 680X and 888A receivers, overhauled, nice condition, £75 and £65. Taylor signal generator, £20. Brenell tape-recorder, £30. - Ring 01-699 4413 after 6 p.m.

AMATEUR RADIO

by Gordon Stokes and Peter Bubb

The Lutterworth Press are the publishers of this book, which is intended for those wishing to study for the R.A.E. and comprises nineteen chapters, plus Introduction and Index, covering the basic, technical material the would-be candidate needs to obtain a 'pass'. Copiously illustrated with simple diagrams and excellent plates. Published in hardback.

192pages

£9.60 inc. p/p

Publications Dept. SHORT WAVE MAGAZINE LTD. 34 HIGH STREET, WELWYN, HERTS. AL6 9EQ.

00000000000

Selling: Icom IC-271E with muTek front-end and Trio MC-80 desk mic., little used, £599. Trio HC-10 clock, £35. Microwave Modules MML 144/50S PA, £65; MML 432/50 PA, £80. muTek TVHF 230C 144 to HF bands transverter, £285. - Ring Chris, G3TUX, 0428-54141 daytime.

Sale: FRG-7 receiver with manual and plastic front cover, excellent condition, £115. - Ring Eden, 061-773 3040.

Receivers for sale: Models R.1155, R.208 (10-80 MHz), R.1224A (0-180 MHz). "Short Wave Magazine", 1953-63; "Practical Wireless", 1930-37, 1947-59; "Wireless World", 1945-51; "Radio Constructor", 1952-53. Offers invited. - Ring Curtis, 01-524 1894.

2000000

Selling: Icom IC-R70 receiver, £330. Heathkit 13.8V 4A PSU, £20. Emoto 103-SAX rotator for light HF and large VHF beams, £45. Round volumes of "Short Wave Magazine", 1966-1980, offers. Wood and Douglas 2-metre FM receiver, £50.—Ring Williams, 0376-23604.

For Sale: KW Vanguard Tx, 1.8-30 MHz, AM/CW, 40-watts, with manual, £45. HW-170A Rx, 1.8-30 MHz and 50-54 MHz, with manual, £185. Solartron signal generator, 50 kHz to 50 MHz, £25. — Ring Bagley, G4HQD, Peterborough 237966 evenings.

Selling: Tono 550 communications terminal, RTTY, Morse, excellent condition, £200. Can demonstrate. — Ring Boyd, Preston (0772) 704009 after 6.30 p.m.

Sale: Datong D70 Morse tutor, £40. Sony ICF-2001 digital allband world receiver, complete with handbook and external aerial, £85. Both 'or near offer'. Kent/Wales (M4). — Ring 0322-27790.

Wanted: Yaesu YO-901 Multiscope in mint condition, preferably with bandscope. — Radix, 144 Old County Road, Crumlin, Dublin 12, Ireland. Tel: (01)755677.

For Sale: Realistic DX-200 receiver, 15-30 MHz, unmarked, boxed, with operating manual and phones, £75. — Ring Siddall, 0742-890192.

Sale: FT-221R 2-metre multimode, analogue readout, £250. Sota SCL-144PS mains-powered linear with pre-amp., 15 watts input, 75/80 watts output, £75. Eddystone 770R AM/FM valve receiver, 19-165 MHz, working but tatty, hence £40. Eddystone 770U AM/FM valve Rx, 146-512 MHz, working, good condition, £60. VIC-20 3K computer, £50. Two KW-10 traps, £12; two KW-15 traps, £12. Reyco 1:1 balun, £10. — Ring G4ULA, 0203-468379 after 6 p.m. (Not QTHR).

For Sale: TS-780 transceiver, 2-metre/70cm., excellent condition, hardly used. Offers? — Ring Weeds, G1BZE, 0742-486239.

THE SATELLITE EXPERIMENTER'S HANDBOOK

Just published by the ARRL, this superb new handbook provides all you need to know to communicate through, or pick up the signals from, orbiting satellites — whether your interest is in amateur-radio, weather or TV-broadcast satellites. *Chapter headings include:* — Preliminaries, Early Days, Past/Present/Future, Getting Started, Tracking Basics, Ground Station Antennas, Receiving and Transmitting, Satellite Orbits, and more; plus Tables and Charts.

Whether you are a beginner or an expert, if your interest is a satellites, and particularly Amateur Radio ''birds'', this book is indispensable and un-reservedly recommended.

208pages

£9.15 inc. p/p)

Order from:

Publications Dept. SHORT WAVE MAGAZINE LTD. 34 HIGH STREET, WELWYN, HERTS. AL6 9EQ

Butterworth Group publications now in stock

Practical Aerial Handbook, 2nd edition £10.60
Two-Metre Antenna Handbook
Beginners Guide to Radio, 9th edition £5.10
Beginners Guide to Electronics, 4th edition £5.05
Beginners Guide to Amateur Radio £4.95
Beginners Guide to Integrated Circuits, 2nd edition . £5.00
Projects in Amateur Radio and Short Wave
Listening
Guide to Broadcasting Stations, latest 18th edition . £5.00
The World's Radio Broadcasting Stations and
European FM/TV Guide £7.60
Semiconductor Data, new 11th edition £8.05
Foundations of Wireless and Electronics, 10th
edition
Practical Handbook of Valve Radio Repair, new
<i>title</i>
Electronics Pocket Book, new 4th edition £6.20
Oscilloscopes - How to Use Them, How They
Work

Please mention "SHORT WAVE MAGAZINE" when contacting Advertisers —it helps you, helps them and helps us.

prices include postage and packing

Publications Dept. SHORT WAVE MAGAZINE LTD. 34 HIGH STREET, WELWYN, HERTS. AL6 9EQ

THE SHORT WAVE MAGAZINE

November, 1984

000000 1984 1984 **CALL BOOK** CALL BOOK "DX LISTINGS" "U.S. LISTINGS" (i.e. all amateur call-signs outside the U.S.A. and its In this issue . . . Possessions) ★ 433,921 licensed U.S. radio amateurs In this issue ★ 30,505 new licenses included, issued since the ★ 413,852 licensed radio amateurs 1983 edition ★ 37,265 new licenses included, issued since the ★ 106,567 changes in listings 1983 edition ★ Then & Now — call letter changes ★ 115,940 changes in listings ★ QSL managers ★ QSL managers ★ ARRL Countries list ★ Radio amateur prefixes of the world ★ Zip Codes and Licence Class on all listings ★ ARRL Countries list ★ Standard Time charts ★ Great Circle bearings ★ Census of U.S. Amateur Radio licenses ★ Standard Time charts ★ Plus many other features ★ Census of world Amateur Radio licenses £15.20 inc. postage 1214 pages ★ Plus much, much more! £ 14.50 inc. postage 1206 pages Order from: Order from: **Publications Dept. Publications Dept.** SHORT WAVE MAGAZINE LTD. SHORT WAVE MAGAZINE LTD. 34 HIGH STREET, WELWYN, 34 HIGH STREET, WELWYN, HERTS. AL6 9EQ HERTS, AL6 9EO 00000000 BETTER **THE RADIO AMATEUR'S** SHORT WAVE **HANDBOOK, 1984** RECEPTION (ARRL) by William I. Orr W6SAI and Stuart D. Cowan W2LX **61st Edition** Latest 5th Edition Still the reference book no radio amateur should be without! As well as covering Ohm's Law to spread-

444

In the latest edition of this excellent work for all those who own (or intend to own) a radio receiver, these two well-

spectrum, new material in the 1984 edition includes: new tables on low-pass, high-pass and band-pass filters; an updated section on the classes of amplifier operation; a new kilowatt amplifier for 160, 80 and 40m.; a refined version of the De luxe Audio Filter; plus updated chapters on Specialised Communications Systems and Interference. A new and better index is included - and much, much more!

640 pages

hard cover, £14.50 inc. p/p soft cover, £11.50 inc. p/p

Publications Dept. SHORT WAVE MAGAZINE LTD 34 HIGH STREET, WELWYN, HERTS. AL6 9EQ

known and respected writers have produced chapters covering: the radio spectrum and what you can actually hear world-wide; the tuning of a shortwave receiver; the business of buying a receiver, both new and secondhand; a description of the SW Rx in non-technical terms, together with receiver adjustment and alignment; DX-ing above 30 MHz; a description of the VHF receiver; building and adjusting efficient aerials; reception techniques.

Thoroughly readable and "digestible", this book is without doubt a very valuable addition to the bookshelf of any SWL.

160 pages

£6.20 inc. post.

Order from:

Publications Dept. Short Wave Magazine Ltd. 34 High Street, Welwyn, Herts. AL6 9EQ

Technical Books and Manuals

(ENGLISH AND AMERICAN)

AERIAL INFORMATION

Antenna Handbook (Orr and Cowan)	£4.55
Practical Aerial Handbook, 2nd Edition (King)	£10.60
Beam Antenna Handbook	£4.35
Cubical Quad Antennae. 2nd Edition	£3.90
Simple Low Cost Wire Antennas, by Orr	£6.20
Aerial Projects (Penfold)	£2.30
73 Dipole and Long-Wire Antennas (E. M. Noll)	0/S
Antenna Book (ARRL) latest 14th Edition	£6.70
The (ARRL) Antenna Anthology	£3.65
Two-metre Antenna Handbook, F. C. Judd	
G2BCX	£6.35
HF Antennas for All Locations (RSGB),	£6.10
The Antenna Construction Handbook for Ham,	
CB and SWL (Tab)	0/S
Home-Brew HF/VHF Antenna Handbook (Tab)	0/S
25 Simple Shortwave Broadcast Band Aerials	
(E. M. Noll)	£2.25
25 Simple Amateur Band Aerials (E. M. Noll)	£2.25
25Simple Indoor and Window Aerials	£2.05
VHF Propagation Handbook, by WA4MVI	£3.55

BOOKS FOR THE BEGINNER

Amateur Radio (Lutterworth Press)	£9.60
Solid State Short Wave Receivers for Beginners	
(R. A. Penfold)	£2.25
Beginners Guide to Radio (9th Edition)	£5.10
Beginners Guide to Electronics, 4th Edition	£5.05
Beginners Guide to Amateur Radio (Newnes)	£4.95
Beginners Guide to Integrated Circuits, 2nd edn	£5.00
Guide to Amateur Radio, 19th Edition (RSGB)	£3.40
Morse Code for the Radio Amateur (RSGB)	£1.20
Understanding Amateur Radio (ARRL)	£5.45
Radio Amateur's Examination Manual, latest	
10th edition (RSGB)	£3.35

GENERAL

Weekend Projects for the Radio Amateur (ARRL) .	£3.05
Projects in Amateur Radio and Short Wave	
Listening (Newnes)	£4.20
How to Build your own Solid State Oscilloscope	
(Rayer)	£2.25
How to Design and Make Your Own PCB's	£2.25
How to Build Advanced Short Wave Receivers	£2.25
Better Short Wave Reception, (5th Ed)	£6.20
FM & Repeaters for the Radio Amateur (ARRL)	£4.35
Easibinder (to hold 12 copies of "Short Wave	
Magazine" together)	O/S
World Radio & TV Handbook 1984 Edition	£12.15
The World's Radio Broadcasting Stations and	2 12110
European FM/TV (Newnes)	£7.60
Guide to Broadcasting Stations (18th Edition)	£5.00
Radio Stations Guide	0/S

Long Distance Television Reception (TV-DX) for	
the Enthusiast (revised edition)	£2.25
An Introduction to Radio DXing	£2.30
Radio Amateurs DX Guide (14th Edition)	£2.45
Power Supply Projects (Penfold)	£2.05

HANDBOOKS AND MANUALS

1	
	.05
Teleprinter Handbook. New 2nd Ed. (RSGB) £13	.70
TVI Manual (2nd Edn.) (RSGB) £1	.85
The Radio Amateur's Handbook 1984 (ARRL),	
soft cover £11	.50
The Radio Amateur's Handbook 1984 (ARRL),	
hard cover £14	.50
	.70
0	D/S
The Satellite Experimenter's Handbook (ARRL),	
	.15
	.75
	.95
Oscilloscopes – How to Use Them, How They	
Work (Newnes) £5	.20
Practical Handbook of Valve Radio Repair	
	.95
	.10

USEFUL REFERENCE BOOKS

Solid State Design for the Radio Amateur (ARRL) .	£6.35
Foundations of Wireless and Electronics, 10th	
Edition (Scroggie)	£10.05
Amateur Radio Techniques, 7th Edn. (RSGB)	£6.00
U.K. Call Book 1984 (RSGB)	£7.05
Hints and Kinks (ARRL)	£3.60
Electronics Data Book (ARRL)	£3.15
Radio Frequency Interference (ARRL)	£2.40
Amateur Radio Awards, (RSGB)	£3.40
Electronics Pocket Book, 4th Edition (Newnes)	£6.20

VALVE AND TRANSISTOR MANUALS

Towers' International Transistor Selector, latest £10.60 Semiconductor Data Book, 11th Edition (Newnes) £8.05 International Transistor Equivalents Guide..... 0/S International Diode Equivalents Guide £2.60

VHF PUBLICATIONS

VHF	Handbook,	Wm.	1.	Orr	W65	SAL	new	3rd	
Edi	ition								£9.75
VHF/	UHF Manual	(RSGE	3) 4	th Ed	dition				£10.30
Thel	JHF-Comper	dium,	Pa	rts 1	and 2	2			O/S

O/P (Out of print)

O/S (Out of stock)

orders despatched by return of post THE ABOVE PRICES INCLUDE POSTAGE AND PACKING

Many of these titles are American in origin

(Terms C.W.O.)

Prices are subject to alteration without notice.

Available from SHORT WAVE MAGAZINE

Publications Dept.

34 High Street, Welwyn, Herts. AL6 9EQ-Welwyn (043871) 5206/7

(Counter Service: 9.30 - 5.00 Mon. to Fri.)

(GIRO A/C No. 5476151)

TIMESTEP ELECTRONICS

FRG7 OWNERS ARE GOING -DIGITAL AND SIDEWAYS

And you can join them by using our custom designed DFC70 digital frequency counter. The DFC70 is specifically designed for the FRG7 and gives rock steady read out on all bands with 100Hz resolution. Signal frequency is computed and displayed unambiguously on a state of art LCD display specially made for us in Japan. It is not necessary to drill any holes and only one wire has to be connected to a well marked test point in the receiver.

DFC70 Kit £19.95 Built and tested module £24.95

Will also work with the Lowe SRX30 and Drake SSR/1.

With our new FM7 adaptor module, you will be able to receive sideways modulation (FM as it is otherwise known). Our superb state of art FM detector uses the very latest 3359 chip from Motorola, and has a built in IF filter and a variable squelch control for noise free monitoring. Although specially designed with the FRG7 in mind, it will happily work with other receivers or transceivers with a 455kHz IF amplifier. The FM7 will add a whole new dimension to your listening activities. You will of course be able to follow legal CB contacts but you will also hear the exciting DX being worked by amateurs on 10 metre FM. Used in conjunction with our DFC7 counter, you can accurately tune to a specific CB or amateur channel and so be sure that you will not miss whatever goes on.

Kit Price £9.95 Tested Module £14.95 P&P £1.00 (VAT inc.) For FM reception on receivers with any IF up to 50mHz, the FM 42 is the answer to all your problems. *Please state frequency required when ordering.* Kit Price £14.00 Tested Module £19.00 p&p £1.00 (VAT inc.)

TIMOTHY EDWARDS MK2 144 mHz PRE-AMP HEAR IT LIKE YOU NEVER HEARD IT BEFORE

We are proud to announce that the well known RF consultant Timothy Edwards has given us the exclusive marketing rights to his new 2 metre pre-amp. Timothy Edwards RF designs are used by British Telecom amongst others and so you can be sure that this pre-amp will perform to perfection. It employs the incomparable BF981 which has a better noise figure at 2M than the often used 3SK88. Spec. Size (tiny) 34mm x 9mm x 15mm (same as Mk1) Noise figure 1.0db Gain 26db Kit Price £4.95 (inc VAT & P&P).

TRANSISTOR 2 N6456 mHz 30 PoutW 60 Pin W 1.25 Volts Pri £5 (i					
NEW LCD COUNTERS At last a new range of 5 digit LCD counters that will cover up to 200mHz and give 1KHz resolution to 39MHz. Ideal for most short wave receivers using common IFs. Similar to the FC177 but cheaper! Supply voltage 5-15V dc. Will operate on 26 different IF offsets. If this counter range won't do what you want probably nothing will. Works with all of Tony Bailey G3WPO designs, ask for conversion data. DFC40 0-4MHz £14.95 built DFC41 0-32 MHz £18.50 kit DFC42 0-200MHz £21.95 kit					
LNA144. OUR ace RF designer Timothy Edwards has done it again! In line 144MHz RF switched pre amp which needs no modification to any rig. Just put it in the co-ax feed, supply 12V and your deaf rx will have ear ache. Uses the BF981 with a total of 4 tuned circuits for the best out of band rejection. The relays are 50ohm gas filled with earthed metal cans and are good to over 800MHz. This was originally designed for 'British Telecom Satellite Division' hence the provision for gold 14GHz SMC connectors. 1dB noise figure and 18dB gain is guaranteed to improve all standard rigs on 144-146MHz. Will fit in standard diecast box (not supplied). Try one in the car under a wing mounted aerial and be surprised. LNA144 kit £14.95. Built and tested module £24.95.	TONE BURST. Probably the smallest crystal controlled unit available. 1750Hz ± 0.1Hz. Supply 5-15V. Will fit in the tiniest of rigs or even microphones. TBI Kit £6.50				
70cm POWER AMPLIFIER At last a cheap and easy UHF power module by TRW the world leaders in RF modules. Only 150mW input for a full 15 watt output all the way from 430 to 440 MHz. Use with an attenuator for your handheld or build a simple TV Transmitter with the circuit provided. TRW MX15 £12.75	TOP BAND CONVERTER Listen to the other local nets and DX on 160m with any 2m SSB receiver. Does not need a large aerial and will comfortably out perform most commercial receivers. UC160 Kit £9.95 UC160 built and tested £16.50				
2M MONITOR RECEIVER. A superb design featuring crystal and ceramic filters coupled with the MC3359 and BF981 results in an almost bomb proof monitor. Single	WHO IS TIMOTHY EDWARDS? He's 32, licenced for 14 years, was a senior design engineer at Pye Telecomm and now works full-time for Timestep. He's also responsible at Timestep for designing the				

Vol.

42

No.9

to wind and little alignment required. Uses standard crystals from 'PM Electronics'. **MON2M Kit £19.95 Built** and tested module £29.95. For professional use on 18-200mHz built and tested module £38.50 including crystal.

channel with squelch and 500mW audio amplifier. No coils

current ECS satellite system. He also specified and uses our new Spectrum analiser and signal generators costing over £40,000. Now you can see why our amateur modules always work properly and have full meaningful specifications..

synthesizers and down convertors for British Telecom used on the

GAS FILLED RF RELAY

New Japanese 50 ohm low loss gas filled RF relay. Only 0.3dB loss at 430 MHz with 35 watts input. Ideal for switching pre-amps and the TRW MX15. BSWR 1.5:1 at 1gHz. 12 volt coil. DR12V £4.75

All prices include postage and VAT. Send 35p for individual data on any of the above. Mail order only. Please allow up to 28 days for delivery. TIMESTEP ELECTRONICS LTD, WICKHAMBROOK, NEWMARKET, SUFFOLK. TELEPHONE NO 0440 820040 TELEX 817015 TIMST G

Printed by K&SC Printers Ltd., Tunbridge Wells for the Proprietors and Publishers, The Short Wave Magazine Ltd., 34 High Street, Welwyn, Herts. AL6 9EQ. The Short Wave Magazine is obtainable through the following: Continental Publishers & Distributors Ltd., William Dawson & Son Ltd.; AUSTRALIA AND NEW ZEALAND — Gordon & Gotch Ltd.; AMERICA — International News Company, 131 Varick Street; NEW YORK. Registered for transmission to Canada by Magazine Post. November 1984.