





March. 1984



# MICROWAVE MODULES LIFO

# SIX OF THE BEST

#### MM 1001 KB MORSE KEYBOARD



This microprocessor controlled Morse Keyboard is simply the ultimate in "electronic keyers

#### COATHOOS

- 12-30 wpm speed range
- Meteor scatter mode
- High quality full size Owerty keyboard
- 12v DC operation

#### 12-30 wpm speed range 4 memories — each 256 characters. 90 character buffer to ensure perfect

#### £ 189 inc. VAT (p&p £3)

#### f 135 inc. VAT (p&p £3.50) MTV435 435 MHz ATV TRANSMITTER



This high performance ATV transmitter consists of a dual channel exciter, video modulator and a two stage 20 watt linear amplifier. It is suitable for monochrome and colour transmissions, has two switch selectable video inputs, and includes a test wave form generator

transmit/receive switching is run transmit/receive switching is ancorporated and aerial changeover is achieved by a PIN diode switch, which allows connection of the 435 MHz aerial to a suitable receive converter, such as the MMC435/600 which is available at £29,90 inc. VAT. p&p.

£ 159.95 inc. VAT (p&p £3)

#### MM2001

#### RTTY TO TV CONVERTER



This apprentic post ups a terminal unit and a microprocessor controlled TV interface and requires only an audio input from a receiver to enable a five display of "off-air" RTTY and ASCII on a domestic UHF TV set, or video

- \* RTTY 45.5, 50, 75, 100 baud \* ASCII 110, 300, 600, 1200 baud
- Switchable input filter
- Parallel printer output.
- 16-ine, 64 character display 12v DC operation

# MM4001 KB RTTY TRANSCRIVER



This package, when connected to a transceiver and a domestic UHF TV set provides a data communication capability at a cost of half of juny similar system, for both RTTY and ASCII.

#### BEATH DEE

- RTTY = 45.5, 50, 75, 100 baud ASCII 110, 300, 600, 1200 baud.
- Four message stores.
- Stored test functions (RY QBF, etc)
- Auto CQ call
  Full size Qwerty keyboard
- \* Parallel printer output
- UHF and Video outputs.
- 12v DC operation

£ 299 inc. VAT (p&p £4.50)

#### MMS1 MMT 144/28 2m LINEAR TRANSVERTER THE MORSETALKER



speaking morse tutor and, as well as a random morse generator, the MMS1 incorporates a microprocessor speech synthesis system which provides talk back of the random morse. This product is a truly cost effective means of obtaining a full class 'A' amateur licence, without having to rely on a third party. for instruction

- \* Wide speed range 2-20 wpr Segmented alphabet choice for novices
- Variable group length 1, 5, 50 characters Truly random and accurate morse
- al foudspeaker 12v DC operation
  - £115 inc. VAT (p&p £3)

This unique product is a self-conta

#### 10 Watts RF output nower

The MMT 144/28 2 metre linear intended for use with a 28MHz transceiver to

at a reasonable cost.

AM, CW and will work in conjunction with transceivers such as - FT101, FT102, FT902, FT 1, TS120/130, TS430, TS830 TS930 etc. (Please specify when ordering) ◆ Low passe receive converter— 2.5dB N.F.

produce a high reliability transceive capability

By using this transverter all the features of the

prime mover are retained, resulting in a first-class system for the 144 MHz band. As the transverter is linear, it is suitable for SSB, FM.

- Ultra Linear transmit converter Highly-stable regulator controlled
- RF Vox provides automatic changeover
  - 13 8y DC operation

£109.95 inc. VAT (p&p £3)

OUR ENTIRE RANGE OR PRODUCTS WILL BE EXHIBITED AND ON SALE AT MOST OF THE 1984 MOBILE RALLIES BY OUR OWN SALES TEAM, COME AND TAKE A CLOSER LOOK

ALL MICROWAVE MODULES PRODUCTS ARE FULLY GUARANTEED FOR 12 MONTHS (INCLUDING PA TRANSISTORS)





MICROWAVE MODULES BROOKFIELD DRIVE, AINTREE, LIVERPOOL L9 7AN, ENGLAND

Telephone: 051-523 4011 Telex 628608 MICRO G CALLERS ARE WELCOME PLEASE TELEPHONE FIRST

HOURS: MONDAY TO FRIDAY

9-12.30, 1-5.00

# 

# SHORT WAVE MAGAZINE

#### ADVERTISERS' INDEX

	Page
J Birkett	52
Bredhurst Electronics	46
British National Radio and	
Electronics School	11
Colomor Electronics Ltd.	51
Datong Electronics Ltd	5
Dewsbury Electromes	45
E M.A	51
G2DYM Aenals	51
G3HSC (Rhythm Morse Courses).	50
D P Hobbs Ltd	49
I C S Electronics Ltd	10, 11
KW Ten-Tec Ltd	47
Lowe Electronics Ltd	2, 3
McKnight Crystal Co Ltd	50
Metalfayro	47
Metalfayrc	t cover
MuTek Ltd	52
Northern Amateur Radio Societies	
Association	46
P.M Electronic Services .	48
Quartslab Marketing Ltd	44
Radio Shack I td	44
R T & I Electronics Ltd	- 11
F.G.Rylands	50
S.E.M	47
Small Advertisements 48, 49	. 50, 51
South Midlands Communications	
	8, 9
Spacemark Ltd	52
Stephen-James Ltd	4
S.W.M. Publications back	
ınside back cover, 48, 49, 50	
Thanet Electronics Ltd	6, 7
Uppington Tele/Radio (Bristol)	
Ltd	52
Waters & Stanton Electronics .	12
Geoff Watts	52
W. H. Westlake	49

#### (GB3SWM)

ISSN: 0037-4261

VOL. 42 MARCH, 1984 No. 485

#### CONTENTS

Editorial — "Practically Yours"	13
Communication and DX News, by E. P. Essery, G3KFE	14
How to Convert 'Unconvertible' CB Rigs to Work on the Ten-Metre Band, by	
Hugh Allison, G3XSE	18
Basics for the SWL and R.A.E. Candidate, Part 14	20
"SWL"-Listener Feature	23
The "Mini-Monitor" Two-Band Receiver, by Rev. G. C. Dobbs, G3RJV	26
VHF Bands, by N. A. S. Fitch, G3FPK.	29
Traps and Trapped Antennas for the Home Constructor, Part 2, by A. P. Ashton,	
G3XAP	33
"I Was Only Slightly Scathed", by Jack Hum, G5UM	36
Memory Lane, by N. A. S. Fitch, G3FPK	38
Clubs Roundup, by "Club Secretary"	40

#### Editor: PAUL ESSERY, G3KFE/G3SWM Advertising: Charles Forsyth

Published at 34 High Street, Welwyn, Herts Al 69EQ, on the last Friday of the month, dated the month following Telephone 04-3871 5206 & 5207

Annual Subscription:

Home: £9 60, 12 issues, post paid Overseas: £9 60 (\$17.00 U.S.), post paid surface mail

Page

Educrial Address Short Wave Magazine, 34 High Street, Welwyn, Herts, AI 6 9EQ, England.

Prices shown in advertising in this issue do not necessarily constitute a contract and may be subject to change.

#### AUTHOR'S MSS

Articles submitted for Editional consideration must be typed disable-spaced with wide margins on or the sea only of Articles and the Section of the Section

© Short Wave Magazine Ltd.

E & O E VA F Reg No 239 4864 25

COVER DESIGN: Alian & Co. Ltd., Welwyn



The LC.S AMT-1 AMTOR/RTTY/ASCII/CW Terminal Unit is extremely powerful in its own right, but combine it with a Commodore 64 computer and our new split screen program and it forms probably the ultimate amateur radio data communication system. Designed to get any home computer or ASCII terminal on the air with error-correcting data transmission with minimal difficulty, the AMT-1 is

leading a strong worldwide build-up in AMTOR activity.

EVEN W1AW IS NOW SENDING NEWS BULLETINS ON AN AMT-11

This is what an independent test laboratory in America said of its AMTOR performance — "I have a rather expensive commercial SITOR/FEC

system, actually two of them (Phillips and RCAI and your AMT-1 tends to maintein as much as 10 per cent less repeat exchanges, which is quite significant. Thave compared your system with HAL's new entry, a prototype of same, and with the Microlog software for the 6800, and as far as I am concerned, there is no comparison, as your unit far outperforms them. I use baud optimised terminal units and under adverse conditions with injected noise transients, I have yet to see more than five per cent additional hits with your system compared to the standard I am using. Mind you, this is comparing it with a \$2000 plus terminal unit Copies of the unsolicited letter from which this is extracted are available on request. On normal RTTY, the AMT-1 has been described as

being "as good as HAL." G3PLX (who coined the term AMTOR), took three years to write and prove the software in the AMT-1 and to the best of our knowledge, no company has written comparable software which is bug free. For the moment therefore the AMT-1 is the definitive

implementation of AMTOR. Others are trying to emulate it, but still have a long way to go!

To make using the AMT-1 even easier, I.C.S. have recently commissioned a really professional software package for the COMMODORE 64

At present this computer is probably the best value for money for use with the AMT-1 among the features the program offers are. Solit Screen with transmit buffer; Message Editing, Multiple Message Storage; CW Ident, RY, CQ, QBF; USOS and Automatic Operation. The system can even store and acknowledge messages whilst you are getting on with other things in the shack, with no human intervention SIMILAR SOFTWARE IS AVAILABLE FOR THE BBC MODEL B MICRO

For £55.00 including VAT, you get a manual, the software in a cartridge, an interface cable with built-in RS232 drivers (for RFI immunity) and labelled keyboard overlays. You can use your computer for other applications simply by unplugging the software cartridge.

The price of the AMT-1 is unchanged at £269.00 inc VAT, and with its built-in tuning and status indicators; four section audio filter/discriminator and crystal controlled tone generator, offer superbivalue for money. Incidentally, the AMT-1 will work with any computer or

terminal which has a 110 or 75 Baud serial RS232 interface.

For those still unfamiliar with AMTOR, it is a unique, error correcting data communications system which gives perfect copy through Noise, QRM and fading It is on the way to replacing RTTY in Amateur applications, just as it already has done in marine ship-to-shore applications (termed SITOR in this instance ) Once you try it, RTTY will never be the same again!

#### STOP PRESS:

I C.S. NOW HAVE AVAILABLE COMMERCIAL MARINE VERSIONS OF THE AMT-1 FOR SHIP-BORNE TELEX AND COAST STATION APPLICATIONS. PLEASE ENQUIRE FOR DETAILS

AMT 1Amtor/RTTY/ASCII/CW Terminal Unit CW Receive option Commodore 64 Software, interface

BBC Model B software. Interface IBM PC software, interface

£269. PEP £2 50 £25, P&P £1 00 £55,PBP£1 00 £55. P&P £1.00 £25. P&P £1.00



All prices include VAT at 15% plus 12 months parts and labour warranty



AMT-1 Specification Summary Modes: AMTOR (ARO mode)

AMTOR (FEC mode)
AMTOR (mode L) — ARQ listen
RTTY (1-99 Bauds)

ASCII (110 Bauds) CW (1-99 w.p.m.) [Transmit only]

Tones: 170Hz shift (IARU tone frequencies)

Computer/Terminal interface: 75 or 110 Bauds, serial ASCII at RS 232 levels. Full or half duplex.

Tuning indicator: 16 LED "panadaptor" type gated display.

Electronics: Microprocessor based, 4 pole input filter to discriminator/limiter; crystal controlled transmit tones via programmable sinewaye function generator

Equipment compatibilities: Almost all modern transcelvers will operate on Antor with little or no modification (except ET 102), Any KSR or VDU terminal with serial ASCII interface of the correct Baud rate will work with the AMT-1, as will any personal computer with a suitable serial interface. Programs of varying complexity are available from ICS for the most popular micros.

Mode control: Via ESCAPE or CONTROL commands from the terminal or computer. Mode status is displayed on the AMT-1 front panel

Options

CW receive board.

USA high tone frequencies available to special order

#### Other products available from ICS

Model	Description	Price	P&P		1	Nam					 	٠.,			٠.		
CP-1"CO	MPUTER PATCH"	(inc VAT)	& Ins		l	Addı	ess .		٠.							٠.	
CP-1 Compu Commodore	iter Patch 64 RTTY/CW/ASCII software.	£179.00	£2.50		L	SWM	3/845	_	_	-	 		_	_		-	E
interface k		£39.00	£1.00								_	_					_
VIC 20 RTTY	//CW/ASCII software, interface kit	£39.00	£1.00	II (													
BBC Model E	RTTY software, interface kit	£25.00	£1 00					_							_	_	_
Commadata	64 Ameter coftware interferential	660 00	C1 00														

The AFA "Computer Patch" is an excellent modulator/demodulator requiring code conversion in the host computer. Our software is some of the best in the business. USA manufacture.

A new low cost method of getting the VIC-20 or Commodore 64 on the air with RTTY. Uses the same excellent software as the "Computer Patch". One hardware/software module does it all! USA made.

Commodore 64 "Micropatch" £129.00 £1.50 IC-20 "Micropatch" £129.00 £1 50

 LOW COST AMTOR
 E135.00
 £1.00

 Mk II AMTOR P.C. board, assembled kit
 £135.00
 £1.00

 Commodore Pet Amtor software
 £45.00
 £1.00

 Commodore 64 Amtor software
 £69.00
 £1.00

KT-2 Keyer/Trainer £95.00 £1.50 Probably the best range of keyers in the world. From AEA Inc. Made in USA.

MORSE/RTTY/CW READER

MBA-RO £179.00 £2.00

Completely self-contained—just plugs into the speaker output of your receiver. A very unique product. Made in USA.

I.C.S. Electronics Limited, PO Box 2 Arundel, West Sussex BN8 0NX Phone: (024.365) 590

CLOSED WEDNESDAYS

# BECOME A RADIO-AMATEUR Train now for the Radio Amsteur Leence examination. An exciting hobby which will enable you to talk and listen to the whole world. In the second of the second

British National Radio & Electronics School
Recolling, Burks, RG1 18R
FREE prochure without abligation from:
FREE prochure without abligation from:
ACC British National Radio & Electronics School

the past 40 years! Post coupon below for details or telephone 0734

51515 (24hr service).

Name Address St. Oct. CAPS PLEASE SWM 2945 BLOCK CAPS PLEASE

#### R. T. & I. ELECTRONICS LTD. Astrolle Old Hall, Astrolle Road, London E11 4DX Tel. 01 539 4986

Nearest Station Leytonstone (Central Line)

We are MAIN DISTRIBUTORS for AVO, MEGGER, TAYLOR and SULLIVAN INSTRUMENTS

AVO MODEL 1000 ML INDERER EQUIPMENT (A Few Examples)
AVO MODEL 1000 ML INDERER
AVO MODEL 1001 ML INDERER
AVO MODEL 1001 ML INDERER
AVO MODEL 1001 ML INDERER 1001 ML
AVO MODEL 1001 ML
AVO MD

MEGGER MODEL BMIOZ (250 V.D.C.)

Cases for AVO, TAYLOR 6 MEGGER instruments in stock. Send for Details

We also repair all types of instruments. Trade and Educational enquines invited.

SINCLAIR DMI236 Digits Multimeter

E60.38

F8.88

F8.88

Main's Adaptor for DM 235 SINCLAIR PDM35 Pocket Digital Multimeter.

BROWNS TYPE F HEADPHONES 4K, 2K & 15chms £29 95 per pair RUBBER EARPADS £3 26 per pair

CROTECH OSCILLOSCOPES IN STOCK

TMK METERS Model TP10S 2216 Model S00TU 8, £48.66, Model TW20CB, £54.68.
Model TP5SN £31.68 Model 700, £64.20 Also matock leather Cases for above Model 700B, £101.48, full details on request.
In present conditions we regret that all prices are subject to alteration without nodos

ALL PRICES INCLUDE VAT AND CARRIAGE Terms C W.O., Approved Monthly
Accounts, Part Exchange Special facilities for export
HOURS — 9 30 cm 5 30 cm MON FRI CLOSED SATURDAYS

# **WATERS &** STANTON **ECTRONICS**

TRIO (\$) FDK WFI 7 AZDEN

BNOS



ICOM JAYBEAM DATONG

MICROWAVE

MUTEK

#### YAESU 757GX

COMPLETE HE STATION No hidden extrast

CWFILTER JAMBIC KEYER NOISE BLANKER GEN. COVERAGE AM-FM-SSB-CW 1 Accessories: -FC757AT £231.50 EP757GX £149.50 EP757HD £162 50



# ICOM ICO2E

is the latest handheld to come from the ICOM stable. Following close in the footsteps of the ICOE the ICOE now includes LCD display and keypad operation. Frequency steps are 12% kHz or 25 kHz programmable. Comprehensive scanning of the 10 memories or band segments is possible. Price includes ni-cads and charger, etc.



#### SONY ICS7600





Small Size — Big Performance 150kHz-30 MHz + FM 76-108 MHz AM-SSB-CW — LCD Display 10Memories — Scanni Mains Power Pack Included

TRADE INS? — We are always looking for good gear either as part exchange or for cash, Just give us a call.

MAIL ORDER - All orders despatched same day.

VISA OR ACCESS - Just phone your order in, Immediate

INSTANT CREDIT If you have a credit card or bank cheque

SECOND HAND ITEM OF THE MONTH lovely FT107 complete with inter-

#### YAESU





FT960Tevr	. £1265.00
SP980 Spkr	£58.65
FT102Tcvr.	£685.00
SP102Spkr	£52.50
FC102 ATU	£179.00
FT77 Tovr	£459.00
FP700 PSU	£125.00
FC700ATU	£98.00
FT 757GX Tevr	. £685.00
FC757AT ATU	£231.50
FP757GX PSU.	£ 149.50
FP757HD PSU	£162 50
FT726R(2) Tcvr	. £739.00
FT726R Tovr	£589.00
FT230R Tovr	£259.00
FT730R Tovr	£259.00
FT290R Tevr	£269.00
FT790R Tevr	£299.00
NC 11C Chgr	£9.95
FT480 Tevr	. £399.00
FT208R Tovr	
FT708R Tevr	£209.00
FNB2	£21.45
NC9C	£8.80
PA3	£15.35
FRG7700	£369.00
MEMG7700	£69.00
FRT7700	£46.00
ED\/7700	Mariana

VM244 Mic

MH1B8 Mic

M 49 Mic

#### WELZ

#### RS-11500 11 Amp PSU . £99.50 WELZ DIAMOND **ANTENNAS**

RS-1100 10 Amp PSU

DUG	Whip	£8.95
	Mobile Ant	£8.50
	Mobile Ant.	€ 15.95
F1.770	E 2m/70cm	£19.50
B285	2m Base	£15.95
GH 22	2m Base	£29.98
GH72	70cm Base	E32.00
EL80	B0m Mobile.	£40 95
	40m Mobile	
	Band	£89.00
CP55	Band	. £124 00

#### FIX NEW Palm comm II

6 Ch. Portable 115 W Output Ni-Cad + BNC Ant Ontions -- Charger 12 VDC Lead Ext Mic., Headset

Case £139





The M750XX is the latest from FDK with a powerful output of 20 watts on all modes SSB-CW FM

FABULOUS RX40 EM MONITOR 141-180 MHz Covers the major portion of the VHF band and is designed to professional standard. £132



TS930S Tevr

AT930 ATU

R2000 £421

£145.00

€237.82 £16.50

£60.00
. £752.00
£115.00
£29.90
£29.90 £273.00
£11.50
£35.19
€731.40
£138.90 £42.00
£42.00
. £638.00
. T B.A.
£31.95
£75.00
£21.85
£795.00
£442.00
£47.84
£469.00
E 269.00
£312.00

TR3500 70cm Tevr £256.00 TM401A 70cm Tove £ 200 00 £263.00 BECCO BY H2000 Rx. £421.00 VC10 Conv. €113,00 OMBI £72 90

TR2500 2m Tevr

SMC25

£ 14 95 HORNCHURCH BRANCH 12, NORTH STREET, HORNCHURCH, ESSEX Tel: (04024) 44765 E.C. Wed. 1p.m E.C. Wed. 1p.m

£18.40

HOCKLEY BRANCH + MAIL ORDER & HEAD OFFICE 18-20, MAIN ROAD, HOCKLEY, ESSEX E.C. Wed. 1p.m Tel: (0702) 206835 or 204965. Telex: 995895

FOR THE RADIO AMATEUR AND AMATEUR RADIO



#### FDITORIAL

#### "Practically Yours"

A lot of people have come into the ranks of radio amateurs in the last few years who have very little technical background. Many of these new operators are mainly interested in the communication side of the hobby but an increasing number would like to get down to some constructional work. The problem is simply finding a source of information that is written in a simple, straightforward way and can be easily understood.

"Practically Yours" is our answer to your problem. This new, monthly feature starts in the next issue and will cover everything from Dr (to Microwaves, from earth system) to serials, and will do so in a practical fashion. It will not be a 'blow-by-blow' description of every nut and both and it will assueme an ability to use basic hand tooks and simple test gear. Circuits diagrams and physical layouts will be provided, plus setting-up instructions, if reoutired.

To make the series of even more use to you we will be using readers' requests as the basis of some of the articles; but please do not ask for constructional details of a complete transceiver as we shall leave that to the specialist contributors.

This mere weries will be arts in 1948 me, amongst of the rothing, in the became a member of S.W.M. 5" WHF Listeners' Club"; 36 years later, he less nown as an enthusiastic operator S.W.M. 5" WHF Listeners' Club"; 36 years later, he less nown as an enthusiastic operator of S.W.M. 5" WHF Listeners' Club"; 36 years later, he less nown as an enthusiastic operator of the ordering into the order of S.W.M. 5" WHF Listeners' Club"; 36 years later, he less nown as an enthusiastic operator in the order of S.W.M. 5" WHF Listeners' Club"; 36 years later, he less rother as a development engineer in the rodio communication industry, both her and in the U.S.A.

We feel certain that you will find this new series both interesting and instructive. Please let us have your ideas as to what you would like included; and remember, a little bit of work and it's "Practically Yours"!

This is the first issue of Volume 42 of Short Wave Magazine (it's sometimes hard to believe that we've been going so long—which is one significance of the valve on the front cover!) and so, also next month, we shall be announcing the winner of the Volume 41 article competition—and this year it's proving a very difficult choice.

William 13KFE.

## **COMMUNICATION and DX NEWS**

\_ E, P. Essery, G3KFE

WHAT can we say about January, radio-wise? Not a lot for myself, at least as far as the low bands go, if only for the reason that the gales caused a chafe on the 'continuous halyard' arrangement and so contrived to gently lower the whole shooting-match to the ground. Satisfied, the Clerk of the Weather then called-up the snow to cover everything up and hide the real reason from the casual ey. Hence, jumped to the conclusion the wire had broken in the gale, and didn't even go to investigate until the snow had metted

... the sub-title for this little tale might well be: "Don't do as I do, do as I say"!

#### The Bands

As ever, the curate's egg — and, incidentally, the original *Punch* cartoon whose caption is so often mis-quoted (as we have just done!) re-appeared in their Christmas number.

At this level of sun-spots normally we would have thought DX on Ten would be pretty well non-existent; but usually a big contest will scare up some contacts, and the FM chaps are still having the odd QSO across the pond on converted CB rigs, though most of the long-distance contacts are north-south. Down through the bands, by 2000 Twenty can usually be reckoned to be deadish, with 7 MHz quite the reverse lighty its normal self and Top Band producing various interesting QSOs after dark.

Let's start a little browse round the hands then. . . .

#### Eighty

G2NJ (Peterborough) reckons that January 13 was the star turn from the DX point of view on the band; Nick was first alerted by hearing Y22OM/A working JA1CMN, then VE1ALJ, followed by ten more JAs up to 2207 when Nick had to leave the receiver. On a totally different tack, G2NJ noted that G5YK (Southwold) still uses a 1918 'pump-handle' for his Morse - and it sounded grand. Nick also passes on the news that the TOPS CW Club net on 3592 kHz is being extended (this is the European one); net control between 1930 and 2030 is with G4RAR, and G4GBG takes over the chore between 2030 and 2130 when they close down. The times are 'clock" by the way, and other U.K. stations are welcome to join in.

For G4LDS (Chelmsford) the main eighty-metre activity was by way of discovering a patch of the country from which no signals are heard — while signals nearer at hand and further away are

received OK. Chris says that a station local to him is not having problems in finding signals in the 'dead area' so it would seem reasonable to deduce that it is all a question of the way the inverted-vee radiates better in some directions than others.

Nice to hear again from G2HLU (Earley) who mentions just one notable QSO on Eighty — this was with G4VJQ/A, who had been licensed just six days and was making his first ever CW QSO — which gave Harold nearly as much of a thrill as it was likely G4VJQ/A was settling?

GASXE (Rolleston) says he has been receiving some good advice from Harold, GJACR, who suggested coupling into the ATU with a screened coil coupling link; the result of this was a vast improvement. Beading to QSOs with DL2ZAE, HARBI and UKZBGL for a couple of new Countries, the total countries score rising some to 18. Another pleasant QSO was with GERT in Leiester.

The listings from D. A. Whitaker (Harrogate) are those of a read dyed-in-the-wool DX SW1; David's list is too long for us to reproduce in full, but we notice around tea-time (SSB) ZL1AMN, LZ4BO, JASKMM, JAGBIT, RGYAH, JA3HYF; GWIDY as an appetiser for diment, HZ1AB and VK3DUP as the main course, plus 457, 584, 9K2DZ, Asian Russians, 3V8PS, TROAB and A7IAD which circulated with the port. After dinner, we note A92EB, 9G51E, YCOVM, YB0WR, and 7PBCM; late-night sessions seemed in the main to produce various inhabitants of North America and the Caribbean.

G3ZPF (Kingswinford) had his professional interest stirred by that photograph of G4BUE's bent tower in the January issue; David had some very interesting comments to make, so much so that we will be passing it on to G4BUE. Coming back to Eighty, David is finding he can still work the Ws and UA9s as well as he could from the old place, but a "VKZPP' heard at about 0100 with an S9 signal just had to be Fred Phoney again; after all he was launching that signal (were he real) at around noon-time in VK...

The onset of the annual AFS romp crept upun-noticed of 32ZPF, so that he was a

up un-noticed at G3ZPF, so that he was a little surprised to be inundated with hordes of 12 w.p.m. stations calling. He slowed down and gave name and QTH, only to be told, "sorry but a number for the contest please", accompanied by a request to QRS even further! Among that was the Big even further! Among that was the Big

Shot, working them at about 200 stations an hour who 'sat on' G3ZPF as though he were not there. Consider this: since he was end-stopping the S-meter at G3ZPF, then G3ZPF must have been a good signal to the Big Shot —so Big Shot clearly hadn't got cloth ears, leaving plain bloody-mindedness (or bad upbringing — Ed.) as the only reason for his behavior for his behavior.

#### Forty

As always a neglected band with lots of DX on it for the faithful; the only snag is that the faithful don't report!

As far as the writer goes, there was the quite serious question of whether or no the entire vertical-plus-feeder would have to be renewed at its rather un-get-at-able location. A quick first try disclosed that the feeder line was 'tired', to put it mildly, and requires early renewal; also that the whole works must be dropped to a position where we can release the SO-239 connector properly, and then carry out a thorough check of all the mechanicals for ageing, fatigue or whatever. Then a retest as required on all bands, SWR graphs prepared for all bands and, if all is satisfactory, back up again; if not . . . we'll have to think of something different! However, since the VKs and JAs still annear with their usual signal strength on occasion, all this climbing and scrambling will have to await the end of the winter for this aged character to go aloft again.

G4HZW (Knutsford) normally only reports on his activity on Ten; but things have been so slack there that Tony had to do something. That 'something' turned out in the end to be a Best Bent Wire dipole up in the loft - the garden is not very helpful with only twelve feet square. This bent dipole has so far been a pleasant surprise, with lots of inter-G contacts and EI, OY5J and JW6MY all booked in, plus ZL4, VK2, VK5 heard; Tony doubts if he'll be able to work these, but we would say have a go - one is often surprised at what can be hooked, if only you can get the DX out from under the mob you've attracted to the frequency! On a different tack we are very surprised that Tony's first try - a helically wound vertical - didn't do much good as we've always found the vertical to be very rewarding if you give it at least a sporting chance,

Talking of aerials, it's nice to hear again from G4EZA (Carshalton) after a change of job, two moves of house, and his mother obtaining G6WXX. The big snag is that the Carshalton home has an embarso on aerials. so Tim now has

individual wire dipoles for the HF bands which are put up around the picture rail when required, and rolled up and put away after operating is over; 80 and 40m, are catered for by a 66-foot wire wound around the roof space and tuned against the central-heating system. Not much good for DX, but it gets out surprisingly well and that's all that matters.

Another letter from SWL Bob Stone, from Plymouth, about Top Band included a few indications of activity on other bands. Forty yielded the following heard and logged: PJSQR, YVSTDF, YVSTDP, YVSTDP, YVSTDP, YVSTDP, SPSG, PZSCWS, VUZHTHF, VUZBBJ, YVSDPO, PSSG, PZSCWS, VUZHTHF, ALI Were noted in the midnight 10-030 interest of the property of the prope

Turning now to G2HKU (Sheppey) we find Ted reporting just one contact, the CW OSO with 3A2LC.

G3BDQ (Hastings) decided to take a peek at some other bands this month; on Forty the CW signals went out to 'Old Faithful' VK3MR, PY1MAG, and PY11F.

In the letter from D. A. Whitaker (Harrogate) this month we have some indications about Forty: David heard HYSSI, 5B4JE, VOICY, UJWEY, 9Y1VP, VL2DVP, JWISEA, ELZAO, ULSFAA, YYSJDP, SNOSO, 905JE, YPZMF, JAS, 5TSCJ, FM7CL, ZKZRS, F77AN, D44BC, and OA4WM; the ones before the VP in the list during the evening, and the rest in the morning.

C2HLU says he has operated all bands, though not so far on Top Band as his solid-state rig is still not built; however, he has built a solid-state QRP rig for Eighty and had a lot of fun from the half-watt, while on Forty there have been the usual European and inter-G contacts both on SSB and the preferred CW mode, burthing C2HLU would rate as DN.

#### New Bands

One or two reports this time; G2HKU says he found and hooked HB9ZE on the band one evening — CW of course.

GM4CXP (St. Boswells) is yet another one to be attempting to get aerials back up after the gales (hurricanes?) of the January period. At the time of writing the tuned doublet was back to twenty-feet for the moment, and a quick blast on 10 MHz CW in this condition yielded DF2SJ, DL7NS/HB0, and 4X6GP. On a different tack altogether, GM4CXP is all in favour of the 'Maidenhead Squares' idea discussed in the January Short Wave Magazine, and would like to see it coming into use on HF as well as on the VHF bands. He wonders how others feel about it - for the writer, anything that shortens the chore of sending "Bishops Stortford" to a novice op. must be great, especially if he comes back for the WAB square and we have to give him that plus the county!

Next we have a long and interesting



"What a marvellous memory you have, old man!"

letter from R. Howes (Weymouth) who obviously has a callsign (hope so, anyway!) but is covly not telling us what it is! Ron says that from where he sits, he hears lots of Gs, GMs, and one GI; but it is a different matter to work them. Although they are often quite strong, there is very deen, slow fading to be coped with and so the complete OSO is not all that common. However, all that being said, some 43 countries are down as worked, using five watts to a home-brew rig; and VKs appear in the list of gotaways - we doubt if the five-watt limit is what stops one working them, though, even if the 'black box' is there as a temptation to be avoided!

Next we have G4PGW (North Motton) who writes to mention, among other things, a contact with VK3AGW near Melbourne around 1037 on January 25; log-periodic aerial at his end, and Nigel used an eighty-metre dipole fed with tuned feeders through an ATU.

#### Awards and Contests

A late notice comes in from BYLARA. for their first BYLARA contest; the date is Thursday, March 1, 1900 to 2200 GMT, and Saturday, March 3, 1100-1400z; only one of these periods can be counted. The bands are either VHF or HF, the latter around 3.690 and 7.088 MHz so as to leave room for other, non-contest, users of the bands. Call "CQ BYLARA Contest" -YLs to work YLs and OMs. OMs to work YLs only. Exchange RST, serial number starting from 001; and BYLARA members for 1983/4 to state this for noting in the log. Score 5 points for a member, 3 for a YL non-member, and one point for an OM; no multiplier. Logs, signed by operators and showing claimed scores, to be with GM4COO no later than March 14. Certificates to all, and Special Certificates

to prize winners. Logs to Mrs. Denise Wood, GM4COO, 13 Scotland Drive, Dunfermline, Fife, KY12 7SY.

Not really an award, but something near it, this time; G4HYY wrote in to say that he was thinking of a 'Worked the Jacksons' Award — brother G3ZMX, wife G8WWO, eldest son G8WWP, daughter G6LHY, and of course David himself, G4HYY. Anyone to beat that?

RSGB members should try and come on in support of the Commonwealth Contest from noon zulu to noon zulu March 10-11. CW only and stay in the lower 30 kHz of the band. Details will be in Radio Communication.

The G-ORP Club CW activity is over the weekend March 17-18. Times and frequencies are: 3560 kHz, 1200-1300, 1400-1500, 2100-2200; 7030 kHz, 1100-1200, 2000-2100; 10106 kHz, 1300-1400, 2000-2100; 14060 kHz. 0900-1000, 1730-2000, 2200-2300; 21060/28060 kHz, 1000-1100, 1500-1730; all times GMT of course. The SSB frequencies are 3690, 7090, 14285, 21385, and 28885 kHz, and times as for CW. This isn't a contest, but send your logs and comments to Chris Page, G4BUE, "Alamosa", The Paddocks, Upper Beeding, Steyning, West Sussex, BN4 3JW. Incidentally, the frequencies mentioned are all the spots to find the ORP wallahs, and their 'activity time' is, in particular, on Sundays, 1100-1230z, and again 1400-1530z.

#### Foretell the Future?

Or look into the glass of history, of course!

If you heard or worked CYOSAB, you hooked Sable Island; VEICBK, Wayne, has on occasion to go there at short notice and for short periods — the last on

January 27/28. QSLs go to VE1AJH. A major expedition to Sable is being bruited, by the group that went to St. Paul in 1983.

DF8MP/XZ has now returned to DL after two years there; we understand he is now trying to obtain clearance for DXCC accreditation.

The Desecheo expedition seems to be a busted flush, with the word being that it foundered upon the small matter of getting the landing permission from the U.S. Dept. of the Interior.

The Tip DX-pedition is, at the time of writing, held up for want of a decent weather. At the advertised starting date/time the ship's captain declined to risk the had weather. At the moment Dame Rumour says something like February 15 as the new start. This all sounds rather like a macho way of saying it's a busted flush. However, NICWHTI9, a VI scientist, name of Tracy, is on the island for another year, and her OSI, route is Ti2SLC.

KX6DS is mainly on CW, 5 kHz on the LF bands and around 028 kHz on the HFs. Request a sked wa Box 1179, APO San Francisco, CA 96555, U.S.A., but be aware that KX6DS works 1800-0600z weekends and is not available on Sundays between 2100-0030.

That early-morning net on 7085 kHz with ZL2AAG as MC is quite popular, with check-ins accepted from UK a bit later than the rest of Europe as the band is a bit slower opening here; DXNS gives an interesting list of DX known to have checked-in in the last weeks.

VETBC and others are setting-off for Beijing on March 18; we understand their time of arrival, and of any operating periods, will be announced later. Trax DXNS for the foregoing. Turning to TDXB, we find some other items of interest

Kermadee: Jim Smith says his permission is open-ended, and that is a godsend as he is working very hard on getting the act together — so either March or April looks to be on the cards.

SMOM operations seem to have snagged a rock, and TDXB has it that there won't be any more operation from there until April.

Also noted is that the VUs are still working on the Andamans Is, operation and it looks to have a sporting chance of being during March — keep fingers well crossed.

#### Top Band

A couple of missed targets first. Ron, GW3YDX, you will recall, was after 100 countries confirmed on this band in two years — It took two years and three days

for the final card to arrive. Nevertheless, congratulations, Ron!

Likewise G4AKY. Dave was hoping to make the 100 worked from Harlow before the aerial had to come down and the move to Newport, Essex, took place. It didn't work out, as seven were needed over the final week-end, and despite the contest nothing new was worked, although 9K2BE was supposed to be coming on, and a Trinidadian station was heard but disappeared under a horde of Czech novices. However, as you may imagine, for the final month, Dave was prowling around for new countries with every spare minute and so his tally was much higher than usual, W1-2-3-4-9-0 included W0RF in Colorado; plus an assortment of Europeans, European and Asiatic Russians, 9M2AX, 7X2AL (OSL via I2VGZ), 4Z4DX, 5NIARY (QSL to 5N8ARY), a couple of TFs, VEs, HH2VP, YVINX, JX5DW, SPOTBC, UK7PAL, FC8TT and 3V8AS were some of the highlights, Gotaways were YV1OB, 9Y4VU, UK0AMM, UA0AAH, 9K2BE who in fact heard Dave at 559; and ZL2BT heard around 0735z on January 17 calling G4AKY, but who faded out as the band closed. Final score 94C all-time, 93 in three years from the Harlow place. Now he starts again from Newport, Essex.

G2HKU listened through the contest and knocked off a few; but Ted, like most of the rest of us deplores the turn to cochannel working instead of the old 'split' style. Of course, it had to happen once many more countries came on, mostly with much smaller allocations than in U.K. As for the enormous signals which Ted reckons are just 'not on' for Top Band. unfortunately they are - we have at last learned that on this band it is what the ground is like that matters. One doubts if you would notice the difference between 10 and 100 watts in OSO, but the 60dB or more difference between indifferent and top-line aerials is a different matter! The old adage that you can't work 'em if you can't here 'em is still valid, and no-one has yet explained to this writer how a QRO home-station transmitter can improve the operation of the home-station receiver! For example, G4AKY in Harlow could hear and give 599 to things G3KFE couldn't hear at all - comcidence that G3RKJ was another big signal with a simple aerial on the band, and lived only a few yards from the G4AKY place? Or that he has moved and hasn't got anything like the same signal now? Anyway, a listen to one of these hot-shot systems reveals a totally new revelation of Top Band. To come back to Ted's scores, CW worked OKIDXS, LZIKDP, G6ZY/EA6, F3AT. PAOKHS, YUSEF, GWSII, OHIXX.
OKIDRU, UK2PCR, EASET, LA7JO.
OKIDRO, UK2PCR, EASET, LA7JO.
OKSEA, GUSHFN, SMGEHY, LA2CV,
DJIBZ/A, ZB2EO, EASEU, LA4O,
UK2BCC, UK9CAA, DL4MAP.
CT2BQ, UK2AAG, UISHT, SVIJG,
LASSAA, DJ4TV, VEIAXT, YU7JDE,
and SMOTUM.

D. A. Whitaker (Harrogate) stayed on SSB for his vigils; this mode yielded OYRR, EAGIL, EAGKE, EAGLZ, RA2DFB, SV3SJ, SV8CS, T77V, all between 1700 and 2200, leaving 2300-midnight almost entirely to Russians: RISLBU, ÜK9CAA, UK6VAF, W1FC, 4Z4DX, RI8LBR, UM8NAW, 9H1FN, UL7MAR, VE3CDX broke through around 0100, then at 0300 W9YM was followed by VE3GAS; 0500 started the morning rush with WB9POH, and around 0600z there was W1-5, W8, W9, K5NA, W9RE, K0RF (Colorado), W0EJ (Jowa), K5UR, N0XA (Kansas), OY8R, K0HA (Nebraska) and ZL2BT.

"CDXN" deadlines for the next three months:

April issue—March 8th May issue—April 5th June issue—May 3rd

Please be sure to note these dates

It was an up-and-down month for G3BDQ (Hastings); most will be aware by now that there has been a protest from Bordeaux Radio on 1820 kHz about Top Band amateur signals - not a polite request over the air to QSY but a formal complaint 'through the system'. All we can say about it is that if the Bordeaux aeriais pointed the RF to where it ought to be - out to sea - we can't imagine landborne signals from the U.K. being of any consequence. Anyhow, be that as it may, various stations were inspected, obviously from a list submitted by Bordeaux. On two of the occasions G3BDO was supposed to be transmitting, his log showed a blank which doesn't say much for the Bordeaux log-keeping! Anyway, G3BDQ was able to ask some pertinent questions of the inspectors, like "why didn't he shout to us on CW?" and "how are we supposed to get to know which frequencies are sensitive without a crystal ball?" and so on. Clearly not all listen to RSGB newscasts, or for that matter subscribe to DX News Sheet. G3BDQ also enquired about what was happening to the pirates on 6 MHz without answer. On the positive side, John says he has had genuine QSOs with W RMT, who wants G OSOs - arrange a sked by writing to him at WB0RMT. Rural Rte 2, Conrad, Iowa 50621. On a different tack, G3BDO notes JA2GOO on January 12, after a 'half-contact' on 9th. He was a good signal all the time, but obviously having problems copying on 1824 kHz; when the QSL card came all was revealed - they still have Loran to contend with at S5-7 up to around 1825 kHz, and peaking to S9 plus topside of 1830 kHz. No wonder he wasn't hearing EU! John says that the IA has also worked GW3YDX, but since the upset with Bordeaux the band has gone very quiet as 1820 kHz was always very much of a key frequency.

We also have an interesting report from Bob Stone, but as space closes down on us and we've still got the HF bands to discuss we'll have to hold it for a month.

#### Ten

Not a lot! G3NOF (Yeovil) checked the band daily, but only found it open once, when an L1 station was raised.

GM4CXP had a Sunday-afternoon session, on January 29, which yielded N7EDK/5N7 and OK2BEW, with a

couple of gotaways in HH and CE6.
One of the stalwarts on this band is Bill,
G2ADZ (Chessington) who also found it pretty lousy. Between November 29 and December 10, W6QL/HC1, KA4ZYB,
VP2EAG, and a string of VKs we booked-in on CW with other stuff heard; then there was nowt till January 6, when LUIBPT/D was worked; since then, only beacons and the odd W when tea is being drunk and a listen is permissible than processing the company of th

G4PGW also monitors the band, and like the others he notes the beacons on an

otherwise dead band.

Our ten-metre specialist, G4HZW, (Knutsford) managed QSOs with CX9DH, 6W1AR, UA9FKU, SP8AWL and a few UA5s, plus the various beacons at times, although the beacons did nothing to produce more activity. So much so that as related elsewhere, Tony put up an indoor dipole and tried a few blasts on the other bands.

G2HLU operated on all the five bands, but on Ten he found, in his own words,

"no DX at all!"

GGOQ (Hoveton) checked the band most days but with little success, until one day he was looking for the cause of some SWR problems; after testing, CX4HS called him and an EA8 was worked the same morning, so there was some Npropagation on that day at least. Apart from that there was nothing until January 31 when several Ws were heard on CW, but David couldn't raise any of them. In total GGOQ managed EA8ASS, RA4LDA, RFGQAI, CT2FR, HGSAAP, CX4HS, RA9SUV, UBSBCX,

RA9CQW, UA9FIU, and UA6AXE on CW, with SSB for EA5YU/EA8, WP4C, ZC4CW, and ZS6DL.

#### Fifteen

Not much better here - and G3NOF doesn't miss much; he reports W6-7 on the mornings, plus short-path JAs around 1100, along with SPs, VKs and Africans. The Fast Coast Ws turned up around 1300 but were patchy until 1700, dropping out and then returning around 1800-1900; no Pacific stations were heard. SSB contacts were made with A22ME, A4XYQ, A7LBH, A71BJ, A71BK, C53EK, DF8MP/XZ, DUINH, FY7CM, HCISK, JJIMLQ/MM, K6Y, RA, KY60, K1YSE (Arizona), TA2TAT, TL8DX, TR8DR, TR8WCY, TR0AB (Banier Is.), UK8MAA, V3TV, VK1DH, VK1GP, VK1PJ, VK2AJP, VK3DPU, VK3JQ, VK3VYL, VK6AJW, VU7WCY/CV8. VP8LP, W6FLK, W6KG/HC8, YB2OT, YC3CDL, ZD7HH, ZL4AAS, ZSIOR, ZSISP, ZS4B, ZS6BRZ, ZS6MX. 3X4EX, 5R8AL, 5T5RD, 5V7JJ, 6U0WCY, 6W8CK, 7P8CL, 7X2CE, 8I0WCY, and 9Q5RN.

GALDS (Chelmsford) alternated between his own call and GB4HRC, a feet of the local Hospital Radio service. During the month Chin discovered for During rotator had lost three—someone forgot to shadeproof washers. The GB4 call managed to get to W5BCU,N4INM, KAID, KRSO, VEDIO, KASINM, KNSQ, WD9EHE, KKSNXW, WBZAII, WALDEK, WSDFI, KIAYX, WHEH, K9DMH, K3GEV, N9BCO, N9ADI, WIYEH, K4CRQ, and KANBY

G2HLU found, as he put it, "precious little", while G2HKU didn't even give the band a mention!

G6QQ did a little better; his offerings included FG7CM, PYIAT, UK9UAA, NN6R, and K6JCV, plus the usual crop of small fry.

#### Twenty

Let G2HKU take first wicket; Ted maintained his usual skeeks with ZL, so SSB accounted for ZL3FV, ZL3RS, plus UIAPM, UD6DFV, JA7GBS, ZL1AWN and UK5ZBK. CW did for JA6FA, ZB2EO, and 4X6GP, while the CW from the ORP rie got over to ISYZB/EA7.

G6QQ next; David managed CW contacts with WA7IRD, 3B8CF, VK3AOF, JFIHOH, VE7NI, 4X4HQ, W2NO/P/W7 and VK1WB.

Twenty was the most useful band, opposed S2HLU; Harold offers CW with Ws and VES, CX7BY, P47E, P17A, W6QL/HC1, and 5H3WCY, while on SSB a big surprise was a contact with KG6AAY — the first one from KG6 worked since his ZD4AM days back in the 1940s!

Twenty for G4LDS added up to Europeans plus various Ws and VEs, SV0DB, PYs, ZL, PP2JK, several JAS, UIAPM, VK4CO by short path and VK4BHS, all using the GB4HRC call.

GNNOF didn't spend much time on the band, but he noted the usual Wc/ZL opening in the mort lings, W6-7 around teatine with sometimes kL7 and kH6 mixed in them. VE7 was sometimes kL7 and kH6 mixed in them. VE7 was sometimes before he wrote the band stayed open as lace as 2000; SSB contacts were made with HV3SL, K7DQH, KC7CX, KW7R, NL7V, T32AB at 1700, T77V, VL7WCY/GDG who was S9 at 1615, W7FU, WATLCP, VE5OM, VE6CU, VE7AKU, VE7BCM, VE7JK, VE7NI, and VE7KM.

#### **D-Day Reunion**

The Marconi club are involved in the Portsmouth D-Day Reunion celebrations. in conjunction with their Mary Rose Award. The big week-end is June 3-4, and at that time they will have GBIMAR on Southsea Common (during the W.W.II vehicle display) operating VHF; GB2MAR will be on the HF bands, operating from Fort Widley, and there will be an F0 station operating on the beaches at Normandy with a mixed crew of G and F stations. All contacts with these stations are good for five points towards the Mary Rose Award. The U.K. stations, and maybe the French one too, will continue for 28 days. In addition to all this, the Marconi club are proposing a new award, to be called the Spectrum Award; the certificate features as background the Marconi yacht Elettra (which, incidentally was found a few years back rotting in a mud berth, and is due for a full restoration). For all the details on this event and the awards, contact V. G. Scambell, G3FWE, 50 Park Avenue, Widley, Hants.

#### Finis

For next time the deadline is given, as usual, in the 'box', all your letters being addressed to "CDXN", SHORT WAVE MAGAZINE, 34 High Street, Welwyn, Herts, AL6 9EQ. Let's have a big load of mail!

Subscription rate to Short Wave Magazine is £9.60 for a year of twelve

issues, post paid

short wave magazine, LTD.
Minch STREET.
WELWYN, HERTS. AL6 9EQ

# How to Convert 'Unconvertible' CB Rigs to Work on the Ten-Metre Band

HUGH ALLISON, G3XSE

Tall started in a pub. Four amateurs were bewailing the fact that the beloved from ICBI09 CB rig, which is so easy to convert to 10 metres FM, had become as rare on the dealers' shelves as the proverbal hers' teeth. As happens after ome has had a skintill, an argument developed — this time as to why the right reduciated chip' type of CB set cannot be converted. The reason is, of course, that the chip will only work it it has the right frequencies coincil into it.

On the point of falling over, one of the mebrated present asked the presumably fatious question, "then why not fool the chip into thinking that it has the right frequency going in?" Well, why not indeed? A few beer mats gol drawn on and to became obvious to those still standing upright that if a mixer were introduced between the VCO and the dedicated chip and a signal source injected mot thin sinker, the frequency of the injected signal has only got to equal the frequency by which you want to depart from the CB frequencies — and you're there. I was working out the dilterence between frequencies of the CB and aniateur bands when suddenly I had one of those once-in-a-different strokes of sheer genus. The funny thing about this idea was that next morning, when sober, it still made sense!

#### The Mathematics of the Problem

The dedicated chip found in most British CB sets is the LC7137. To minumse the shift of the VCO in the rigit runs at the required frequency minus the 1F on receive, and at half the required frequency minus the 1F on receive, and at half the required frequency on transmrt. Suppose, for some reason, you wished to transmrt on channel 30 of the legal CB system, roughly 27.892 MHz; on transmit the VCO will be running at half thus, Je. 13.94 MHz. Should you wish to receive channel 30 the VCO will run at 27.892 minus the 1F frequency of 10.695, Je. 17.197 MHz.

Let us now consider what would happen if the chip would run on Ten. The action on FM is centred about 29.6 MHz. On transmit it would run at half this, viz. 14.8 MHz, and on receive 29.6 minus 10.695, equals 18.905 MHz.

If we consider the idea of injecting the difference into a separate mixer, to fool the chip, we would need to subtract the frequencies required for 10 metres from those required for CB. Thus on transmit we need 14.8 minus 13.946, equals 0.834 MHz, and on receive we need 18.905 minus 17.197, equals 1.708 MHz, and on receive we need 18.905 minus 17.197, equals 1.708 MHz.

We now come to my once in a Hefinine stroke of sheer genius. Nearly all CB sets have a 10.240 MHz crystal in them. This is because not only can this frequency be digitally divided to give the required channel spacing [10 kHz]) but is also used to convert 10.695 MHz F1 to the 455 kHz F1. It just suddenly occurred to me that 10.240 divided by 6 is 1.7066, and divide this again by 2 is 0.8333. Almost exactly what we want! Now it so happens that 74L592 IC's cost about 55 pence and are divide-by-two and divide-by-six lid in the same package.

#### A Few Points About CB Sets

The difference in VCO frequency between transmit and receive, although minimised as outlined above, is viill too far to pull by one varieap diode. Careful examination of the circuit will show that a fixed (or even pre-set) capacitor is switched in by a transistor on transmit. Since we will be moving the VCO frequency it will be necessary to locate this capacitor and first

variable; I fitted a 10 to 50pF simply because it was to hand. You are also going to have to locate the capacitor connecting the VCO to the synthesizer chip, pin 19 of the LC7137, and remove it. The two lands vacated by the capacitor are those between which you are going to meet your new miker.

You are also going to have to locate a rail that goes 12 volt positive on transmit, and the 10.240 MHz output from the chip, pin 11 of the LC7137.

#### A Warning

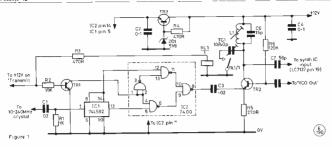
You really must understand what you are doing. It you don't understand exactly what you are doing, don't bother to read on. This article is not for beginners.—you are entirely on your own and no one is going to help you out if you make a mess of it. No circuit layout is given because the components have to be assembled to fit middle the case of the particular CB set. Some sets contain plenty of fresh air, so modification is easy; some sets are so tiny that you have to sho-hor in every component. This article is written as a guide for people who are competent enough to be able to adapt components to hand to suit. Also, if you haven't got a 30+ MHz? scope, a counter and a decent multimeter then forget this modification.

#### Circuit Description

Many variants on the theme outlined above have been built by the author and incorporated unto several types of CB set. The circuit diagram of the most comprehensive arrangement is shown in Fig. 1. Here CI couples the 10.240 MHz from pin 11 of the LC/137 to input of the 74LS92. R1 exts as a hold down resistor, and its value is a bit of a compromise between excessive loading of the crystal and the correct functioning of the divide IC. Note that, due to the high-ish frequency involved, IC1 must be a Schottky device.

ICI va divide-by-sux (in on pin I, out on pin 8), and a divide-by-two (in on 14, out on 12) device, producing 1.7066 MHz and 0.8533 MHz, provided pin 6 is earthed! (Did that cause some trouble—but I (digresst) IC2 acts as a wich, feeding the mister with the correct frequency on transmit (0.8533 MHz) or receive (1.7066). Eagle-eyed readers may have noticed that there is a relay in the circuit that would do this job, and it is true. If the available space within the transceiver allows, then a double-pole relay may be used for RLI: the second set of contacts have the moving arm taken to C3, the normally closed contacts to pin 8 and 14 of ICI and the normally open onest op in 12. Since the only relay happen to have to hand that will fit in the smallest CB sets is a single throw dual-in-line (DIL) type, I use the circuit shown when space is a to premium.

TR2 acts as a high level mixer. The LC7137 wishes to see a couple of volts in a pin 19, so mixing has to take place at this sort of level. The five volts of impetion from our digital divider is presented to the mixer emitter, and the VCO signal comes in at the base. The required output of the mixer is selected by L1/C6 on receive; on transmit the required output is lower in frequency and TC1 is switched in to pad L1/C6. (I am prepared to admit that 1 spent a day trying to switch in TC1 electronically and would like to hear from any superior megabengs who manage to do this. The problem with electronically switching it in seems to be high RF level across the switch.)



#### Table of Values Fig. 1

TC.1 = 10/40 pHR1 = IKIC1 = 741.592R2 = 10KIC2 = 7400

R3. R4 = 470RR5 = 270R

R6 = 120KC1, C3, C5 =  $0.02 \mu F$ C2. C4 =  $0.1 \mu F$ C6 = 15 pF

C7 = 56 pF

ZD1 = 5.6V Zener 400 mW RL1 = see textL1 = see text

TR2 = BC107/8/9, 2N2369, etc. 'Keyswitch' DIL = 5V (see text)

TR1 TR3 = BFY50, 2N3053, etc

Note, all resistors are 1/4-watt, all capacitors are disc ceramic

I I has to pick out the frequencies that the chip wants to see, viz 17.197 MHz on receive, 13.946 MHz on transmit. It may conveniently consist of 23 turns on a 3/16" former, or a 10.7 MHz IF coil with its padding capacitor removed.

TR3 acts as a 5 volt regulator, and may be replaced with a chip type device if available. You may find a 5 volt source in the set, and if it is capable of supplying the increased current then by all means use that.

#### The Modification

Insert the additional, variable, padding capacitor into the rig and remove the VCO coupling capacitor from pin 19. Couple your counter into the VCO, and with channel 30 selected, adjust the VCO to 18.9 MHz on receive. Note that an easy way to couple in the counter is via a 10:1 'scope probe. Now switch to transmit and adjust the variable padding capacitor you fitted to the set until the counter reads 14.8 MHz. It should be remembered that the LC7137 has a built-in out of lock detector (pin 14 goes high when the chip is locked). This detector is only operative on transmit, so, with the loop now broken, the transmitter is inoperative.

The circuit of Fig. 1 can now be connected. On receive, tune the core of L1 for maximum output on 17 MHz, and the loop will be observed to have locked. Make sure that there is sufficient output from the mixer to re-lock the loop on its old frequency, so check with a counter

On transmit, tune TCI for maximum output from the mixer on 13,946 MHz. When this occurs, pm 14 will go high and the transmit strip may be tweaked for maximum output on 29.6 MHz.

On receive, inject a precise 29.6 MHz signal, modulated by a 1 kHz tone at 5 kHz deviation. Tune the pre-amp and mixer circuits for maximum sensitivity, and the discriminator for the least distorted audio output signal.

#### Results

The transmit output is actually 1.75 kHz low. No one has ever reported the signal low, however, so this is not noticeable. The receiver is about 3.5 kHz low and it was thought that this might cause problems. Luck has it, though, that the first IF is so wide it is a joke, so no problems here. If a narrow first II- filter has been fitted then the audio does tend to be garbled. There are plenty of filters available now quite cheaply, and one centred on 10.695 MHz with a 20 kHz bandwidth seems a good compromise if you are hothered

The second IF filter is fairly sharp, and in most sets is about 6dB's down 8 kHz off. It is thus just beginning to have an effect on received peak deviation, but in practice it is not noticeable in use.

#### Suggested Improvements

The name of the game was to produce a cheap ten-metre FM rig out of a CB set. Since the sets are available for £10 to £15 and the bits to modify it, as above, will only cost a couple of quid, then the objective has been met. The original rig, thus modified, has been extremely reliable and has given mobile-to-base results consistently over a twenty-mile path.

There, are however, some people who are never satisfied. One amateur realised that most CB sets have a spare crystal oscillator available in the FM demodulator chip. He thus bought (sin of sins) the crystal that would give him the correct injection frequencies. It is interesting to note that it appears better on test equipment but is indistinguishable when in use. Another amateur has used a divider chip with a programmable offset to achieve the same results. Unfortunately the chip costs a fiver, so that's out with me!

#### A Few Final Points

The original CB frequencies still exist in the rig, although they are not connected to the main receive mixer. This does cause problems when stuck in a queue of traffic next to a CB'er, as you can just hear them. If you think about it, the channel they are on will be the channel that they appear on in your rig, even though it's modified. This really is a very localised problem and will go away when they are a car or two in front of you.

The prototype rig was built to the author's usual standard, i.e. badly. The board carrying the modification circuitry had, it must be admitted, been used before. Due to the limited space available in the rig there was nowhere to mount the board so it was put in a plastic hag and secured in place with an elastic band. Although it ended up squashed against the transmit strip of the rig, no spurious outputs were noticed on a spectrum analyser. To quote the Editor, G3KFE, a proper installation!

# LOWE SHOPS

LOWE ELECTRONICS IN MATLOCK, located on the Chesterfield road out of Matlock, that is the A 632 and open Tuesday to Friday from 9 am to 5.30 pm (closed for lunch 12.30 to 1.30) and Saturday. onen all day from 9 am to 5 pm. A visit to Matlock can be an outing for the family, the local scenery. the Heights of Abraham, Lovers Walk, etc. Ample free parking in our car park and when you have browsed then lunch in one of the towns pleasant restaurants. Amateur Badio with the family in mund

Telephone: 0629 2817, 2430, 4057, 4995.

LOWE ELECTRONICS IN GLASGOW, located at 4/5 Queen Margarets Road, which you will find off Queen Margarets Drive (take Great Western Road out of the City and turn right at the Botanical Gardens traffic lights). A quiet sedate part of the city, easy street parking and a warm welcome from Sim. our shop manager. Open all day from Tuesday to Saturday, 9 am till 5, 30 pm during the week and 9 SPECIAL ANNOUNCEMENT am till 5 pm on Saturday. Whilst in the area the Botanical Gardens are well worth a visit. The Glasgow Shop has a full display of our range of amateur radio products and a stock room to meet your every demand. For your Amateur Radio needs visit Lowe Electronics in Glasgow. Telephone: 041-945 2626.

LOWE ELECTRONICS IN THE ENGLAND, set in the deligation

Darlington, the shop amateur product address in the A167 Durha Tuesday to Fr from 9 am till 5 A huge free ca

supermarket, b facilities combine market town a plea: Telephone: 0325 486

LOWE ELECTRONICS IN Capital City, easily found or the Hepworths' shop on Pe e Road, within three minutes walk of Kings Cross rallway station. Open all day Monday to Saturday, six days a week, from 9,30 am to 5,30 pm during the week and from 9.30 am to 5 pm on Saturday, a warm and courteous welcome, together with sound advice awarts those who enter. The entire range of amateur products is on display, backed by a considerable amount of stock. When in the City, visit Lowe Electronics. Telephone: 01-837 6702

# if I am absolutel honest.

am not certain whether I own a NRO515 because of its unbelievable performance as a general coverage receiver or just for the sheer pleasure of having and constantly admiring probably the finest piece of equipment available today

Perhaps it comes down to the same thing, certainly the other NRD owners I lave spoken to have all expressed the same feelings, that the NRD515 is a receiver in a class of its own

As a person not owning the receiver, you may ask what sets this particular one above all the others. This is difficult to define—the feel of the equipment when wandering over the crowded band, its signal handling capability and selectivity can only really be appreciated by use. Technically, the equipment is above reproach JRC's manufacture and production control methods as applied to other items in the range are equally applied to their amateur products. The other items referred to, only a small part of the vast range, are marine radio equipment. Marisat mobile terminal, Omega navigators, Doppler sonar, echo sounder/fish finders, communication satellite earth stations and a complete range of avionic beacons, radar and associated products. Indeed, a wider range application of electronic and radio technology for land, sea and air

You may be forgiven for associating such advanced technology with complexity of operation, a piece of equipment that needs an operator with an electronics degree. However, this assumption is incorrect. The NRD 515 is easy to use with the minimum of controls to ensure the operator really above his listening time. Digital residuate MHz, mode and filter bandwidth is together with a VEO knob that will tune other control, from 100KHz to 30MHz or the band continuously with vice versa. To assist w ditions the NRD515 has pass band tuning 600KHz to 1,6MHz has a preselector

> luced the NCM515 remote control es frequencies to be quickly keyed o rates of frequency stepping in ability to add to or subtract from d the optional 600Hz CW filter 515 pwners would say . "a lov

# a new LOWE shop RING MATLOCK FOR DETAILS

# the **NRD 515**

NRD515	monitoring receiver£965.00 inc vat
NDH515	96 channel memory unit£264.00 inc vat.
NCM515	remote frequency controller£ 125.00 inc vat
NVA515	speaker£34.50 inc vat.
CFL260	500Hz CW filter £39.10 inc vat.
CEI 220	200Hz CW/ filter E64 00 upg ups

## E ELECTRONICS

Chesterfield Road, Matlock, Derbyshire, DE4 5LE. Telephone 0629 2817, 2430, 4057, 4995, Telex 377482,



#### Basics for the SWL and R.A.E. Candidate, Part 14

#### SUGAR-COATED THEORY

A T the point where we left off last time round, we had shown you some block diagrams of the direct-conversion (homodyne) type of receiver, and the superhet. It is now time for us to look at circuits for such an easily-built model— see Fig. 1.

Here we show a simple receiver built around the use of a couple of diodes as the product detector. At 7 MHz this has no great snag, save that the use of the diodes, adequately driven (which means some twenty milliwatts of RF), entails the problem of harmonic mixing - which implies that signals at 14 and 21 MHz will be received. To some degree this would be ameliorated by the use of rather more elaborate front-end selectivity, and if one could get hold of some hot-carrier diodes the problem would be eased even more. However, we built it as it stands, fed it through an ATU to give it a bit more selectivity, and did quite well. From the input, we start with a high-pass filter section, of two inductors and three capacitors to the left of T1; these are to remove the highpower medium-wave broadcast stations (needed here, but they may not be essential in other areas). TI is a broad-band transformer, the black dots being an indication of the 'start' ends of each winding: it could be wound up on an Amidon T50-2 core. The right-hand winding provides a suitable inductive-balanced injection from the local oscillator, so each diode gets its fair share of the LO drive. The remainder is just a fat lump of audio gain about 90dB of gain in fact.

This receiver will look at 0.1µV, though 1µV is clearly audible despite the fact that the diode have a conversion hoss of several dB. If the 'gain block' to the right of the diodes is built up on a separate bit of Veroboard it will provide the basis for several micresting direct-conversion receiver designs. One of the things one cand do is to replace the diodes as a detector by an IC detector using a Motorola MC1496; this will probably result in too much as more than the provided has the discount of the d

The local oscillator circuit is shown separately in Fig. 2. Again it makes no concessions to complexity, and indeed it could do with a buffer stage and a stabilised power supply—but it happened to be around and was pressed into service. Essentially, it is a very simple Colpitto scillator. An oscillator, basically, is an amplifier with some form of positive feedback; in this case, by way of the lead from the emitter of the transistor and the junction of the two 680pf - capacitors. If you build the circuits of Fig. 1 and Fig. 2 for fur, you will probably mittailly find the amplifier oscillates and the oscillator refuses to — this, of course, proves the point that we made earlier on about components which appear in the circuit but not the diagram — the inductance of leads, and the stray wiring capacitors and so forth. However, persist with it, and when you've tamed both of them, you'll probably have learnt an awful to about lavour.

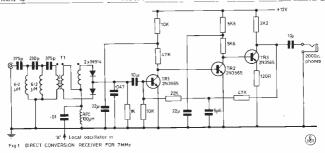
Fig. 1 and Fig. 2 are both taken from the invaluable ARRL publication Solid State Design for the Radio Amateur—a book which should be on the shelf of anyone who aspires to experiment with home-brew or ORP.

We turn now to Fig. 3, a base superhet suitable for the radio amateur (once again a straight 'flift' from Solid State Design.for the Radio Amateur where it is a attributed to W ATMLH), we can start by noting that the oscillator now boasts both stabilisation of its DC supply volts, by way of a Zener diode, and a buffer stage to solate it from any impedance changes it might otherwise 'see' from the mixer. The other oscillator is the BFO; this is stabilised as far as its DC volts are concerned, but doesn't run to any buffer stage. Turnine now to the input end, signal is up in through the acrial terminal, and through the block labelled "half-wave filter" whose function is simply to ensure that the receiver will not suffer too much from spurnous responses; it is a low-pass filter with its centre frequency set to the upper end of the 7 MHz band. LI and L2, in conjunction with C1, provide tuning of the input stage, and lead straight to the mixer, which is a 40763. The IF is taken out of the drain, while the signal goes to gate I and the LO to gate 2. The IF amplifier starts with a crystal filter (which could be easily built from surplus rocks) and then goes much onto the 4076 FET, which does the amplitying. In the case of too much gain, the closing of the switch will effect about 2048 of gain reduction, simply by altering the bias on gate 2 of Q2. A third 40763 does duty as a product detector, and as we have quite a bit of gain before the volume control (AF Gain), we don't need such a potent audio amplifler.

This receiver will be found to be quite capable, on Eighty and Forty, of giving a good account of itself. If it were desired to use it on Twenty the half-wave fifter could be omitted — at least until next sunspot peak! — and the coils I.I., I Zaltered to sui 14 MHz, while the local oscillator would need to be persuaded to cover I2.3-12.8 MHz. However, since it already tunes 80 and 40, and easier way of getting on the other bands would be the use of a converter: taking input to 14 MHz and coming out at 7.0-7.5 MHz.



The 'Meteor' series of frequency counters is now available fitted with a temperature compensated crystal oscillator (TCXO) for additional accuracy and temperature stability. Shown here is the Meteor 1000X which measures typically from 2 Hz for 12 GHz, with <50mV sensitivity at I GHz, and features a temperature stability of <1.95 ppm from  $-10^{9}$ C to  $+40^{9}$ C, an ageing rate of <1.9 ppm per year, and scability of <.95, 2 ppm. The other models in the range, the Meteor 100X (2 Hz to 100 MHz) and the Meteor 600X (2 Hz to 100 MHz) and the Meteor 600X (2 Hz to 100 MHz) and the Meteor 600X (2 Hz to 100 MHz) and the Meteor 600X (2 Hz to 100 MHz) and the Meteor 600X (2 Hz to 100 MHz) and the Meteor 600X (2 Hz to 100 MHz) and the Meteor 600X (2 Hz to 100 MHz) and 100 MHz and 100 M



or 3 5-4.0 MHz - a little bit like the TV converters which many people built when the first ITA signals came on the air and we only had TVs capable of receiving the low (40-70 MHz) channels, or as is done with transverters to get CW/SSB output on VHF from an existing HF transceiver.

#### Mixers

Some people will be wondering, as they read the foregoing, just what the heck the real difference is between the 'product detector' and the 'mixer'. In short - nothing! Indeed, the words modulation, mixing, detection, demodulation all mean the same thing and the different appearance of the circuits merely reflects the different frequencies involved. Essentially, we have two frequencies going in (there may be more, but we'll keep it simple for the moment) which meet some degree of non-linearity in the circuit. As a result of this, in addition to the two input frequencies themselves we will have a host of others. If we call the inputs F1 and F2, we will have 2F1, 2F2, 3F1, 3F2, 2F1 + F2, 2F2 + F1, 2F1 - F2 2F2 - F1, and many more, 2F1 implies the second harmonic of F1, 3F2 the third harmonic of F2 and so forth.

If we consider a superhet receiver having a 7 MHz signal input F1, a local oscillator F2 and an IF of, say 500 kHz, then the local oscillator will be at a frequency of 7.5 MHz, when F2 - F1 is the

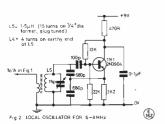


Fig. 2. This simple oscillator will serve to excite the receiver shown in Fig. 1. An improvement would be the addition of a buffer stage between it and point 'A' in Fig. 1, and stabilisation of its 9 volt supply; for explanation, see text.

IF, and all the other outputs of the mixer are decoupled away to ground. If we consider modulation of an AM carrier, where F1 is the carrier and F2 the modulation frequency, then if F1 is 7 MHz and F2 is 1 kHz, then the output we want is F1 + F2 and F1 - F2 as upper and lower sidebands respectively, and FI as the carrier; again all other output products are decoupled away. In case some old-timer says this can't be the case with an anode-modulated (or collector-modulated if he's younger!) PA stage, then he can think again; for a nominally steady grid drive, the RF output is varied from zero to peak by the alteration of the HT volts, whence the non-linearity.

#### Table of Values Fig. 3

L2 = 36t 26 AWG enam, wire on

 $L4 = 7.9 \mu H$  slug-tuned coil (Miller

Amidon T68-2 toroid core L3 = 1.57 µH approx., slug-tuned

43105-CBD

- R1 = 10K audio-taper
- carbon control
- C1 = 365 pF min variable
- C2 = 180 pF mica trimmer
- C3 = 100 pF air variable
- C4 = 15 pF variable
- S1 = SPST toggle L1 = 3 turns 26 AWG enam. J1 = aerial receptacle to choice wire over L2 J2 = two-circuit phone jack
- Note: fixed-value capacitors are disc-ceramic unless otherwise stated; fixed-value resistors are 1/2-watt composition; polarised capacitors are electrolytic

Turning to detection, the old AM detector stage took the carrier and its two sidebands, and separated them into RF and audio, In numbers we have F1, the carrier, F1+F2 the upper sideband, F1-F2 the lower sideband. Outputs are F1 - (F1+F2), F1 + (F1-F2), and various others. The two mentioned are both numerically equal to F2, the audio, and so this is used, while the rest are decoupled away. If we have a CW signal, then since we have only one signal coming in, we must apply a BFO. Using the same notation, F1 is the input signal and F2 the BFO; F1 - F2 or F2 - F1 will yield an audio component which we can take away, while the unwanted stuff goes to earth. A product detector is simply a rather nicer circuit for SSB and CW than a simple diode detector.

It doesn't take a genius to realise that one thing we never get is an aerial input with just the wanted signal on it and nothing else.

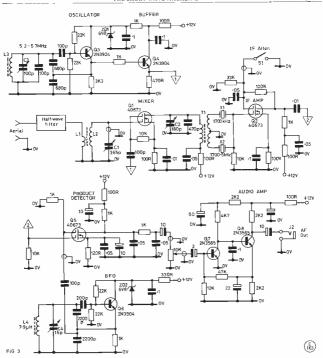


Fig. 3. A simple, but effective, 40m. and 80m. superhet receiver designed by WA7MLH, and taken from the ARRL publication Solid State Design for the Radio Amateur; for a description of how it works, see the text. Note that this design is for CW only, due to the narrow spacing (0.5 kHz) in the crystal filer; If the crystals are spaced 2.5 kHz aparts. SSB would be receivable.

The practical case is that there are hundreds or thousands of them, seattered over the whole RF gammat, from about 106 RF gight up to micro-waves. Now, imagine one of these unwanted signals just happens to be large enough to make the first RF stage non-linear to the slightest degree, what will happen! Every signal will mix with every other one, and since there are so many of them, the result will not be intelligence, but noise. For this reason, the design of the stages before the main selectivity (i.e. RF stage and mixers) is required to ensure that (a) the smallest signal that we require is audible, provided only that it is higher than the inherent noise of the transistor, and (b) that the same stage will have the maximum capability of coping with unwanted big signals without linearity

being at all degraded. This is a tall order indeed, and until very recently there was no solid-state receiver to equal a good valve one in this area.

However, in the past few years, as the broadcasters have used ever more meagawaits and ever-gainier transmitting aerials to blast out their pop-and-propaganda noises, so receiver designers have realised that possibly the most important parameter of all in a receiver design is just this business of coping with the big signals that we don't want, so we can copy the tiddler we do want. Thus, in the past five years or so, we have made considerable progress in this matter of denumic range.

Enough for now, See you again soon!

# • • • SWL • • •

# SHORT WAVE LISTENER FEATURE

#### By Justin Cooper

#### The Mail

IKE many, A, F. Roberts (Kidderminster) has been profiting I from the rash of 'WCY' stations on the air to mark World Communications Year, which have gone a little way to cancel out the downward trend in the sunspot cycle. All we can say to that is that this cycle, considering how far we are from the peak, is either holding up superbly well, or else is going to be a very long one. For those who have never listened through a complete sunspot cycle, the radio scene shows a cycle of changing conditions lasting about eleven years - it may be less or it may be longer - and taking about four years to rise from the bottom to the peak, followed by the slower fall away. The cycle we are in now was a good one at peak back around 1981, and has been very good since then with a prolonged, nearly flat, top; only in the last few months have we seen the cycle resume more normal behaviour on the way down again. But, of course, it is well known that conditions on the lower-frequency bands tend to improve with lower sunspot counts, and so much DX-chasing moves down, and takes place at night rather than in the day. All of which explanation is a bit unnecessary for Tony - as a quick look in the records indicates he was listening at least back in 1975!

#### The Ladies

Down to two again, now June Charles seems to have dropped out. Mrs. R. Smith (Nuneaton) says she didn't get a lot of time for listening over the holiday season, and when she did nothing of any great interest was heard, nor any new prefixes. Sad!

As for Mrs. T. Parry (Blackpool) her prize for the construction contest last time, which was a copy of the 1984 DX Listings all book, seems to have generated some enthusiasm for more construction — which can't be bad! Tima also notes how poor the bands have been of late, but she still manages to get a few more prefixes on to her total each time.

Our third YL letter is the one in which GM4COO, Denue, announces the BYLARA Contest, Most readers will know that BYLARA is the U.K. YLs club, and so they may be interested in listening—in to this short contest—the sessions are only three hours long on March 1 and 3—and submitting a check log—perhaps if the contest is a success BYLARA will introduce an SWL section next vear.

Now to G. Shipton (Rye), who has not been as active as he would have liked, having been away in Devon after an illness; but he is still making the score rise gently month by month. Let's hope all is well now. George.

R. Everitt (Bluntishum) sends in his entry from Ginson Hall, Lelciester, where he is studying. During the period the main band nu see was 80 metres; from home the T77 San Marino expedition was booked ma salos was HC1SU/8 in the Galapagos 1s. Nothing was noted from the study CTH due to work commitments. They do have a TS-520 and eighty-metre dipole there, cut for the CW end, which lives at on a sixty-foot mast which in turn is atop a high building, which brought in some nice signals even though hi was put up for the Phone Section of the AFS contest weekend.

B. Patchett (Sheffleld) is now G4VBP, and is looking old for an HF ig with which to make a start. He already has a smattering of Russian, and wants to know if anyone can lead him to a listing of Russian words and phrases relevant to amateur radio operation. We recall the Amateur Radio DX Handbook by W9W1V had page of very basic Russian words; perhaps there are those who might have some more useful and recent data they could pass on. Ether Sheffleld 442507 in the evenings, or at work Sheffleld 731246 will find him; or by Jetter to 107 Handsworth Avenue.

Sheffield S9 4BU. Come to think of it, that would be useful information here, too. . . .

Back in the sixties A. J. Chapman (Newark) was interested enough to listen to the-then mainly AM Phone on Forty; and after a lapse of years an entry into CB has sparked him off again. The first move was the direct-conversion receiver from A Guide to Amateur Radio, which worked very well; then an FRG-7, to which there is an aerial of the trap-dipole breed, again lifted from the Guide. This is fed by way of "TV-type co-ax" - all we can say about its suitability is that if it has a reasonable dense copper sheath it should be OK, and before putting it up it is inspected for absence of any pinholes or damage to the plastic outer coating (which applies to any co-ax); and if there are any possible chafe points on the cable run, these should be 'served' to prevent damage. As to whether an ATU is required, it is always useful, if only for the reason that it is bound to do something towards the reduction of strong out-of-band signals which can overload the receiver. Precisely this problem seems to be occurring on Eighty for SWL Chapman now, and all we can suggest is that he tries an attenuator in series with the aerial lead. This sounds daft, admittedly, but the argument is this: the large number of big signals hitting the aerial reach the first mixer with very little attenuation from tuned circuits. Thus the mixer overloads, and when that happens every signal will try to mix with every other one, so the output will contain a vastly increased amount of noise. Now, if we can only reduce the largest incoming signal - the one doing the overloading - below the overload level, the mixer can go back to doing its job properly. If you have a variable attenuator (J.C. has used in emergency a 100-ohm pot, as the nearest value in the junk-box that was non-wirewound) it is quite fascinating to listen to noise and signal going down together until you reach the 'break-point' where the noise suddenly drops to a much lower figure and previously inaudible signals become copiable.

Heavy static and QRM annoy RTTY fan N. Jennings (Rye) as this upsets his RTTY decoder and makes in necessary to see the callsign come up on the display repeatedly before logging it with certainty. CW has an advantage here — though either mode is still viable longer after QRM has 'seen off' even SSB phone!

Next we come to another RTTY buff.— and pal of Norman Jennings— in A. P. Lincoln (Aldershot), Pee sent in a colour print of his SWL station, re-vamped since the toof repairs were completed. It certainly looks very nice and comfortable now, and Pete says he has no more worries about draughts or leaking roofs! Both these last two readers have the 1984 DX and U.S. Call Books, and both are ready to help other readers in need of addresses, Norman Jennings is on Rye (10797) 222530 and Peter Lincoln on Aldershoth (0225) 317870 — and both, one guesses, would more than welcome a natter about SS/TV or RTTY from other enthusiasts or, indeed, newcomers.

#### Contest

Doubless from old contributor Mike Toms, we have a note on the Barking club two-metre contest on March 25 from 1300-1700 GMT. The club stations G3XBF and G8XBF will be on and a contact worth ten points; all other contacts one point. The multiplier is the number of U.K. counties (administrative, not postal) and countries worked. Penalities on unmarked duplicate contacts, doubt the claimed points for the contact; disqualification for a bad signal or out-of-band-plan operating. The SWL section—and this is the most important tous—will log the station beard, the station being worked, RS(T), serial number and county sert, and score as above. No change of focation

during the contest; and no repeater or Oscar contacts are allowable. Queries (with an s.a.e.) and entries, to BRS 31976, 32 Wellington Road, Rayleigh, Essex S6 8EZ. Entries are to be postmarked before Sunday, April 15. We seem to recall that in the equivalent context last time fluer Charles was in the results, and we hope that someone from our contributors will be in there again this time.

#### Trouble

R. Wooden (Staines) has a fault on his Eddystone 730/4; one of the fuses blew and when it had been replaced a cracked 524 rectifier was noted and replaced. Still a dead set, and Roy has written to Eddystone for some help, though we doubt they! Ue able to do much because of the age of the receiver. Is there anyone, J.C. wonders, who could offer any help to get our friend back on the air — a letter in the first place to J.C. and then we'll put you in touch

Over to H. M. Graham (Chesham) and his usual long and informative leter; Maurice listens to all the 'old') bands from Ten right to Top Band. On the latter not much DX has been heard—the bands get so noisy at night, but the mid-day hearings of G stations indicate the receiver and aerial are doing well enough. Eighty yielded WJHCN at 199-400 one night at 23.26z; Forty yielded a UBS and a RPZWCY station—rather unusual for mid-afternoon—while Twenty was pretty patchy. Fifteen was the preferred band but was often folding by 16.30-1700z—exactly as the book, dropping out at sunset or just after, Oh, and a few interesting European and North American openings, around one a weck.

E. B. Ward (Ruddington) reckons he made a prize hash of his RA. E. paper in Part 2 simply through thoughlessness on his part... we say. "Wait and see"! A personal feeling — and we have observed it is true of others, too — is that if you think you've got a 100% perfect result, you've failed (or come near!) and if you have the sort of doubts Barry has, then you may well have been much more successful than you thought. The point, one supposes, is that if the mind is clicking into top gear it is, of necessity, more aware of its own shortcomings, and of course the

#### ANNUAL HPX LADDER Starting date, January 1, 1983

SWI.	PREFIXES		
C. H. Kirk (Lee		C. Burrells (Stevenage)	295
T. Kirby (Chelt		N. Fox (Wakefield)	248
A Woods (Not	wich) 395	J. Singleton (Hull)	234

This is the final listing of the 1983 Table, The new Table starts with next issue, recording Prefixes heard since January 1, 1984, in accordance with HPX Rules (see p. 25 this issue).

ansions corner of the mind waiting to take over once you are out of the exam-room will usually magnify the weakness. The over-confident chap on the other hand, never gets into top gear and therefore falish On a different tack, Barry has added fifty to his total simply because he has been, as he putsit, "very QRPp, all the yol going, and can't do much except listen — till the shack chair gets too uncomfortable!" Still, Barry manages to deal with the chores like mending the kettle, the hairdyer or his daughter's best ear-rings. Back to HPX — did anyone else hear UB58HKS on Forty— it seems a hit to did to the writer, too!

J. Heath (St. Ives., Hunts.) was rather chuffed last time round to find he had logged a Turkish station, in TA1MB — the first ever, and John's listening goes right back to the pre-war days.

# HPX LADDER (All Time Post War)

(,	****		
SWL PREF	TXES		
PHONE ONLY		J. Heath (St. Ives, Cambs.)	715
B. Hughes (Worcester)	2784	G, A. Carmichael (Lincoln)	666
Mrs. R. Smith (Nuneaton)	2366	B. Patchett (Sheffield)	662
E. W. Robinson (Bury St.		R, Wooden (Staines)	652
Edmunds)	2233	G. Shipton (Ryc)	645
H. M. Graham (Chesham)	1670	P. Oliver (Paisley)	644
Mrs T. Parry (Blackpool)	1560	A J. Hall (Alvaston)	624
G. W. Raven (London SE13)	1491	T. Morris (Headingley)	611
M Rodgers (Harwood)	1425	D. Woods (Swindon)	589
N. Askew (Coventry)	1288	R. G. Hurst (London SE23)	548
N. Jennings (Rye)	1282	A. Pilkington (Chesterfield)	527
R. Fox (Northampton)	1230	S. J. Bedford (Wakefield)	522
J. Doughty (Bloxwich)	1190	E. M. Gauci (Sliema, Malta)	520
H Bale(Cardiff)	1186		
A. Pyne (Bradford)	1179	CW ONLY	
D. Shapiro (Manchester)	1178	E. B. Ward (Ruddington)	1787
R, Everitt (Bluntisham)	1143	J. Goodrick (Lo.W.)	1577
D. J. S. Williams		A. F. Roberts	
(Wednesbury)	1051	(Kidderminster)	1284
Mrs_I. Charles (Colchester)	983	R. Fox (Northampton)	433
S. Burgess (Stockport)	906		
P. Lincoln (Aldershot)	858	RTTY ONLY	
I F. Thorpe (Bracknell)	747	N. E. Jennings (Rye)	536
A Chadwick (Bury)	724	P. Lincoln (Aldershot)	433

Minimum score for an entry, 500 for Phone, 200 for CW or RTTY. Listings to be in accordance with HPX Rules, see p. 25, this issue.

Like so many others, C. Burrell (Stevenage) cut his note very close to the deadline, so as to get as much of a score as he could—and thanks to all the commemoratives about, he seems to have done very well. Charlie has now got a copy of Geoff Watts' Prefix Lts:—indispensable, we reckon.

D. B. Shapiro (Manchester) had a query on HPX interpretation, and sent along a stamp for an urgent reply which we have done although we don't want to encourage that sort of thing lest we have no time for our own SWL-ing! We have credited David with 1178 in the Ladder as a result.

We had to chuckle at B. F. Hughes (Harvington) this time; after a description of his 'Magic Book' which is the heart of the system. Bernard says that if he lost that he might as well shoot himself because he could never recover the information! We know the feeling, but our reaction when we realised this was to find a photocopier and make copies of each page; and then when another page is added, to photo-copy that (or carbon it, depending on circumstance).

A final-for-1983 up-date comes in from J. Bedford (Wakefield), Jim reckons that those who, like him, have had it easy in the way of getting the prefixes together in 1984 (thanks to all the 'specials' about) should sympathise with people who started in earlier years; a good point. In practical terms, one would expect to find the 500 in around a month or six weeks? If one has a good nearly slystem; of course the new entrant will take much longer than that, usually, for the simple reason that he is learning the ropes, double and triple-checking that which is instantly clear to the old hand. And of course, he probably hasn't yet got much idea about what times a band will be open or shut, or when to listen for a given part of the world, or whatever. But — Jim enivored his listening and that 'Sal that matters'.

A first entry for 1983 list comes from A. Woods/Norwich who hay he has been listening since April '83 on our bands. And 395 sin't so dusty as a start score, even if Andy does have to repeat the does to get on the 1984 Table. It's not wasted of course, as there will be many to be carried forward when Andy eventually gets into the All-Time list.

#### HPX RULES

- (1) The object is to hear and log as many *prefixes* as possible; a prefix can only count once for any list, whatever hand it is heard on
- (2) The /M and /MM suffixes create a new series: thus G3SWM, G3SWM/M and G3SWM/MM all count as prefixes, and where it is known to be lexal, /AM also.
- (3) Where a suffix determines a location the suffix shall be the deciding factor, thus WIZZZ/W4 counts as W4. Where the suffix has no number attached, e.g. VEIAED/P/SU, VE3UJ/P/SU, they are arbitrarily counted as SU1 and SU2 respectively, and the same holds enough or similar callsions.
- (4) When the prefix is changed both the old and the new may be counted; thus VQ4 and 5Z4 both count.
- (5) The object is to hear prefixes not countries, thus there is no discrimination between say MP4B and MP4K which count as one prefix.
- (6) Only calls issued for Amateur Radio operation may be included. Undercover and pirate callsigns will not be credited, nor any MARS stations be claimed.
- (7) G2, G3, G4, etc., all count separately, as do GW2, GW3, GW4, etc., and in the same way K2, W2, WA2, all count separately even though they may be in the same street.
- (8) Send your HPX list, in alphabetical and numerical order showing the total claumed score. With subsequent lists, it is sufficient to quote the last claimed score, the new tist of prefixes, and the new total. Give your name and address on each sheet, and send to "SWL", SHORT, WAYE MAGAZINE, 34 High Street, Welwyn, Herts., AL6 9EQ, if possible to arrive before the SWL deadline for that searching.
- (9) Failure to report for two consecutive listings, i.e. four months, will result in deletion from the Table, although there is no objection to a "nil" report to hold your place.

  (10) Starting score 200. Phone Table is mixed AM/SSB, with a senserate CM Table. No mixed Phone/CW Table.
- with a separate CW Table. No mixed Phone/CW Table, nor will AM-only or SSB-only entries be accepted.

  (11) List will be based on those shown in the current
- "Radio Amateur Prefix-Country-Zone List", published by Geoff. Watts (see Advertisers' Index in any issue of SHORT WAVE MAGAZINE).

J. Goodrick (Newport, Lo. W.) reckoos he doesn't care about the issues which don't carry an SWL column. Thank you for those kind words — not sure whether to keep John's letter from the Poor Old Moaner at all costs, or to put it on his desk with his deteversels (no a different tack, John gave your serbe a good laugh when he was discussing the lids who come on the band and call everyone else lids. Of course it goes without saying that to call someone else, on the air, a lid, implies (at hat one thinks one will be heard, \(\theta\)) than one has all the facts of the case, and \(\textit{c}\) that one knows better than the one being criticised. Three distinctly shaky assumptions I Anyway, the guy who insists on uning AM plonen in the CW end of the band, or who yaks on the SSB DX segment on Eighty says far more about humself than any comments could.

G. Carmichael (Lincoln) notes that the last new prefix for 1983 was also a new country and probably the best catch of the year — HV3SJ, logged at 2236z on Eighty.

E. M. Gauci (Sliema, Malta) uses an FRG-7700 plus a long-wire aerial, which have netted him a goodly total from his first two lists, taking Eddie straight through the 1983 Ladder and into the

All-Time. And, with it all, Eddie has double-checked for typing errors and sent in a note of those too — something not many do, and which can lose points; and it makes it easier for J.C. as well, for which thanks!

N. Rodgers (Harwood) comes back to the Table with a new list, taking his score up to 1425.

T. Morris (Leedy) has a couple of oddities heard on Ten, by way of FD6HCO and DHCOAS; we suspect they are just phoneys, probably in fact intruders from you-know-where. Has anyone else any other ideas? On a different line altogether, Tom received a very beautiful QSL card and this sparked off his suggestion that we should run a competition for readers, who would submit a QSL card which they see as the pretitest they received in 1983 or some other specified time). Two major objections arise: firstly, beauty is in the eye of the beholder, and no two people will see exactly alike; and secondly, the value to its owner of the QSL card which and the worry of it going astray. However, all that having been sad, if you would like such a competition, we'll run it! Just say the worrd.

P. Oliver (Pausley) got his receiver back from 'the menders' in mid-November and started in on picking up the lost time, but unfortunately band conditions in his view haven't been too hot.

Going back to ONY\$2 and its Morse practice transmissions, G6FU writes to say that he has an old QSL from which he notes that on January 16, 1933, he worked and did exercises with BA3 — as he says, the authorities have always liked putting their signals on Forty!

A bit more nostalgia: M. R. Warburton (Leicester) was an SVM, with a PCR-3 some twenty years ago before getting into other things. Recently, however, he bought his stepson a 98-59DS; but as result the big has hitten him again quite deeply and so Martin has re-entered the Table. The one and only query in the list was, we are sure, a mis-copying of the Sam Martin perfex, heard on Eighty SSB. The aerial, by the way, is a six-element Band 2VHF aerial in the loft; it could be that there might be some profit in strapping both legs of the aerial together and to the receiver aerial terminal, and connecting the earth terminal to an earth connection. Worth a try, at least. Anyhow, nice to have such an OCI back above.

From N. Fox (Wakefield) we have an update for the final 1983 listing — we hope to see a new entry for the 1984 Table next line. Just to get everything straight, I. F. Thorpe (Bracknell) has sent in a full set of copies of his earlier lists. What a task it must been, thanks to missing mailings. But all is not completely lost, as not showed up the odd discrepancy, all of which have now better the strain of the complete the strain of t

#### Changes

sorted out. Thanks, lan.

This column has remained, in essence, the same for many years, and the time has come for us to re-think if for the future. That being so, it would be interesting to have the views of you, the readers and the contributors. Will you all, therefore, in your letters for next time, let us know just what changes you would like to see, and quite as important, just what you would hit to see remain unchanged. Then we'll kick your ideas around with our own, and see what comes out of the not.

#### Tables

This issue contains the last of the 1983 HPX listings; we already have some 1984 entries, and of coursemore will be welcome—the first appearance of the 1984 Annual HPX Ladder will be in next time's SWL—appearing in the May issue of Short Wave Magazine.

#### Finale

This is where we give you the deadline for next time; it is to trive, addressed to "SWL", SHORT WAVE MAGAZINE, 34 High Street, Welwyn, Herts, AL6 9EQ, by first post on March 22. And by that time let's hope the weather and the band conditions are a bit livelier!

#### The "Mini-Monitor" Two-Band Receiver

#### A COMPACT DESIGN FOR THE 40 AND 20-METRE BANDS

REV. G. C. DOBBS, G3RJV

F all the world's great mysteries, variable frequency oscillator building must rank quite high. Many are the tavoured techniques and invoked circuits. My general conclusion is that the way the VFO is built is more likely to contribute to its effective stability than niceties of the circuit. Never mind the quality feel the width - sturdy VFOs are usually good ones. Or as Isaiah says:

". . . saying of the soldering, 'It is good': and they fastened it with nails so that it cannot be moved.

ISAIAH 41:7 (RSV) Some time ago I was experimenting with switched-band VFOs really in an attempt to devise a simple multiband transmitter without crystal mixing. I ran out of time in the experiments and several respectable VFO boards now languish in corners of the shack awaiting the day when I take up the cause again. When the Short Wave Magazine approached me asking for a constructional article to go into the first issue with the new cover, I wondered what I could produce that might be of interest to the readers. The multiband transmitter circuit has yet to come to fruition but the VFOs might provide a way into a multiband receiver. Also recalled was a local amateur once speaking of his need for a compact amateur bands receiver to take about on trips so that he might monitor the HF bands. What emerged from my musing is this compact two-band (40 and 20m) amateur bands receiver. It is simple to build, uses standard mexpensive components and fits into a small, cheap, readily available case. It is only a two-band direct conversion receiver but the circuit gives a respectable performance and one inductor and a miniature toggle switch are enough to give coverage to the popular 40 and 20 metre bands. The receiver drives a small earpiece and has a self-contained battery making it small enough to fit inside a briefcase. , . think of what radio-amateur businessmen and reps. might save

monitoring 40 and 20 in their hotel bedrooms rather than killing an evening in the hotel har!

#### The Circuit

The circuit diagram of the Mini-Monitor is shown in Fig. 1; all very conventional and simple but it is highly buildable and cheap. TR1 is a Hartley VFO which can be switched to tune the two

#### Table of Values Fig. 1

R1. R7 = 100K

R2 = 47RR3. R8 = 10K

R4 = 2K2R5, R10 = 470R

R6 = 100R

R9 = 1K

R11 = 82RR12 = 22R

R13 = 10R

RV1 = 10K log.C1 = 180 pF poly

C2 = 470 pF polyC3 = 680 pF poly

 $C4, C19 = 0.1 \mu F$ 

C5 = 100 pF min mica C6, C11 = 47 ut 25V elec

 $C17 = 10 \mu F 16V tant$  $C8, C9, C15 = 0.01 \mu I$ 

 $C10 = 0.47 \mu F 16V tant$ C13, C14, C18 = 1 ul 16V tant

 $C16 = 100 \, \mu\text{F} 25 \text{V elec}$ 

 $C20 = 220\mu F 16V elec$ 

CT1 = 3-60 pF semi-airspaced VC1 = 25 pF airspaced variable

VC2 = 350 pF polycon

D1 = 1N914ZD1 = 7.5V zener

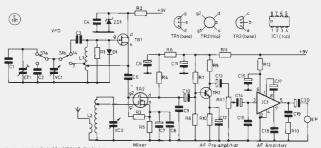
TR1 = J304 (or 2N3819)

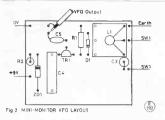
TR2 = 40673TR3 = BC1718

IC1 = LM386N11 = 20 turns 30 s w g, enam wire


on 3/16" dia former, with core, tapped at 5 turns from bottom L2 = 22t as L1, tapped 16t from bottom Link winding 5t 30 s.w.g.

over bottom of main winding S1 = 2-pole changeover toggle Battery = PP3





bands. The Hartley circuit, using inductive feedback wa the tapping in L.1, is a useful circuit in such applications, being capable of a wide tuning range with one inductor; this FET version is surprisingly stable, even without a buffer stage, in a receiver circuit. The double-pole changeover toggles switch allows a fair degree of bandspread for both bands. This seemingly odd arrangement (note that on 40m only the tapped section of L1 is tuned) proved to be a practical way of obtaining suitable bandspread on both frequencies. The VPO is voltages stabilised by



An inside view of the Mini-Monitor receiver, showing the VFO board behind the slow-motion drive assembly, with the main board behind RV1 and VC2. photo: Jo-Anna



A front view of the Mini-Monitor receiver.

photo: Jo-Anna

a zener diode (ZD1) and the output is taken from the source of the FET via C5.

TR2 is the good old faithful dual-gate MOSFET mixer. The signal input, tuned by VC2 for either band is fed into gate I and the VFO into gate 2. The resultant audio beat note appears at the drain load, R4, is RF decoupled by C9 and fed into the audio preamplifier by C10. The audio amplifier is a now commonlyavailable integrated circuit, the LM386N; many component traders, including the Tandy chain of stores, stock this IC at reasonable prices. It is a half-watt audio amplifier designed for battery applications as the quiescent current drain is low. It has a nominal gain of x20 but this can be increased with feedback, as in this circuit with C17. The LM386 is much quieter than many ICs. such as the LM380, used in receiver applications. In this simple circuit most of the receiver gain is at audio so a preamplifier stage. TR3, was added after the mixer. The output goes directly to a cheap 8-ohm earpiece but there is adequate audio drive for a loudspeaker if this is required.

#### Construction

Following the old adage of "build a bit and test a bit", the VFO is best constructed before the main part of the receiver. The VFO was originally built for experimentation and so was constructed using 0.1" marrix Perfboard, has is SRBP board drilled with holes at 0.1" spacing but without the copper tracks of the more common Veroboard. It is available from a variety of sources, including again the Tandy stores, and is useful for trial circuits without the need to etch a board. The components are mounted into the holes and joined up with interconnecting wires on the underside of the board; usually the surplus lead length can be used as the interconnecting wire. Ideally the receiver should be built on exched boards but I also used this technique for the rest of the circuit, and the layout drawings could apply to either method of construction.

The coil, L1, is wound on the familiar 3/16" diameter coil former with an iron dust core. The former is mounted on a base plate which allows supporting wires to be used to secure the windings. This type of former is a common surplus item but can also be bought as the Maplin 722 range of formers, the metric diameter is 4.8mm (ridiculous isn't it!). The bandchange switch is a miniature toggle switch although a small slide switch can be used. I tend to avoid slide switches as they are notorious for bad contacts. The capacitors around the tuned circuit, CI to C3, should be polystyrene or good quality silver mica types to ensure frequency stability. The main tuning capacitor, VC1, is an airspaced 25pF variable and requires some form of slow-motion drive for a reasonable tuning rate. I used one of the inexpensive inline epicyclic drives with a home-made card scale mounted behind a viewing hole cut in the front panel. The leads around the tuned circuit L1/VC1 and the switch, S1, should be as short and direct

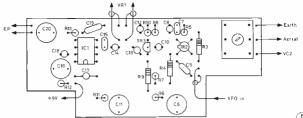


Fig 3 MINI MONITOR MAIN BOARD LAYOUT

as possible.

When the VFO is completed and the wiring checked it may be tested. The well-enupped amitted reaptoped the frequency with a frequency counter but a check on an existing receiver is good enough. The object is to got the two bands onto frequency on the appropriate switch position. Begin with the 7 MHz band and listen for the signal on 7 MHz with VCI fully meshed, finding the frequency by adjusting the core in LL Switch over to the 14 MHz position and then adjust the trimmer, CTI, to locate the frequency; CTI is one of the small semi-airspaced trimmer capacitors. There should be coverage of the whole of both bands.

#### The Main Board

Begin the main board, shown in Fig. 3, by building the AF amplifier around IC1. I used an IC holder for the LM366N and small capacitors to allow a compact layout. Wire up the board as far as RVI and check the wiring. The amplifier can be tested by applying the 9-oit supply; a damp linger placed out the input on C14 should produce hum in the carpice or speaker. Repeat the test at the top of RVI — have your wiredt it the correct way round? The audio preamplifier can now be built as far as C10. The test can now be repeated including this extra amplification. The mixer stage is added next and it ought to be possible to trace hum through TR2 with a finger on gate 1.

L2 is wound on the same type of former as L1, with an output tapping and the input winding on the bottom end of the main winding, VC2 is a dual-gaing polycon tuning capacitor of the type used in cheap AM radios. These are usually about 350pF per gang and just one of the sections is used, I used a surphis polycon from averapped radio but they are readily available from many sources, look for ones with enough shaft to mount on the front panel and add a small knot; this is used as a peaking control whench tanging bands. Adjust the core in 11 to obtain a peak for 7 MHz and 14 MHz at either end of the shaft rotation. Direct-conversion receivers are notionous for breakfrough at the front-end, siv C2 should be close to L2 — and it may even be advisable to use a screen lead between the two. In any case, screened leads should be used between the antenna socket and the input winding of L2 and the source of TR1 and aste 2 of TR2.

#### Construction

This receiver is not really miniature and is merely a compact receiver using standard components; this results in a very tight layout and construction. The method of building up the finished receiver is shown in the photographs. Naturally the completed project is in the hands of the individual constructor but the prototype used an mexpensive commercial box as case. This is the A20 aluminium box (4½° x.3° x.1½°) sold by Mmiforadd Engineering. The case is sprayed with three coats of matti black carspray paint and the front panel legends are waterslike transfers. The two miniature longle switches, S1 and another switch for 9 volts on-and-off, had to be mounted for sideways operation to fit onto the front panel layout. I also cut a piece of perspex to go over the main tuning control scale window. The power supply is self-contained in the form of a PP3 battery which squeezes into the back of the case.

Fitting all the components into the case is trucky because the two boards only just have enough space between the front panel controls and the battery. The main board has two cutaway sections, one for spacing for the betatery and the one near L2 to allow space for the leads connected between L1 and S1. The VPO was not placed in its own bow which is my usual practice, but seemed stable enough firmly mounted in the case. The size of knob for the main tuning control is a compromise between a large one for case of control and the space required above the knob to read the tuning scale.

#### Using the Mini-Monitor

The use of the receiver depends upon its application. The input to L2 is for a low impedance amenta input; this is deal in main station applications either from a suitable antenna, such as a dipole, or via an antenna tuning unit, Problems can arise in temporary locations with throw-out bits of wire. The receiver is quite sensitive even with a makeshift antenna but correct matching is a great help. With bits of wire, it could be possible to after the input on L2 to feed into a higher impedance by using the top of L2. The antenna can be connected to this point wa a capacitor, try values from 100 to 500pF, A better idea is to experiment with a simple miniature ATU built from a small mulactor and a polycon variable capacitor. The values will depend upon the length of wire being used but try a basic L-Match circuit with a a simple of the control of the c

In spite of its simplicity the receiver is capable of useful results monitoring the two bands. It does suffer from breakthrough when 40m, is invaded at night but so do many other receivers. Adding a simple attenuator, a 1K linear carbon potentiometer with the track across the input to L2 and the wiper to the antenna, can help.

Components Sources: Most of the components are available from the usual component retailers.

The case: A20 Aluminium Box from Minffordd Engineering, Sun Street, Ffestiniog, Gwynedd. LL41 4NE. (Send an s.a.e. for

Waterslide transfers: An A4 sheet of amateur radio legends is available from John Kaine, 74 Camden Mews, London, NW1 9BX, for £1.25.

LM386N and Perfboard are available from Tandy stores.

J304 FET is currently available cheaply from J. Birkett of Lincoln. (A 2N3819 FET may be used but has differing pin-out).

# VHF BANDS

NORMAN FITCH, G3FPK

A FIER the fine tropospheric openings in December, reported last month, January was largely a case of, "After the Lord Mayor's show comes the dust cart". The severe gales everywhere, and the heavy snow in many parts, in the British likes, took their toll of antennas and, in some cases, mast and towers. This further decreased activity, which no doubt accounts for the lower than usual number of entries in the 1984 Annual Table.

#### Awards News

The 144 MHz VHF Century Club has one new member this month, Byron Fletcher, G6HCV, from Codsall in Staffordshire. A short wave listener from 1962, he was first heemsed in April, 1982. Hts station consists of a Trio TR-9000 and 1000 Microwew Modules amplifier, the antenna being a 6-ele. Quad. The site, at 24516. a.s.l. a in VM30f locator. Byron's membershup certificate, issued on Jan. 12, is no. 363.

Kevin Piper, G8TGM, (ZK173), member no. 28 of the 144 MHz QTH Squares Century Club, has submitted more QSLs and has gained his "125" sticker, dated Feb. 4. He now has 129 confirmed, the latest confirmations being for a mixture of Es. Ar, MS and tropo. QSOs, all SSB mode. The Es ones include EA7BVD (XX), YUIOHV (KD), YUSCXY (KC) and 9HIFBS (HV). It would be appreciated if (PTHC members would note the certificate number when submitting more QSLs for stickers, as the records are kept in number order and not by call sizes.

#### VHF Convention

The RSGB's National VHF Convention takes place on March 24 at the Sandown Park Raccourse, Esher, Surrey. The start inte is 1030 for the comprehensive trade show which closes at 1800. This has been well supported this year with some new cubiotors. The equipment testing facility, which proved popular last year, is again being provided and will be operated by Don Hamilton, GBDON, RSGB President Dob Barrett, GWBHEZ, will address the Convention at 1345, followed by the presentation of numerous trophies.

From 1415, there will be the usual three hours of lectures in three streams. Stream A starts with G4SWX on "GaAs fets for all", followed by G3LTF on "EME operation", and ending with the "VHF Contests Committee forum". Stream B commences with G3AAL on the "Oscar 10 experience", followed by G2FKZ on "Solar Cycle 21 - facts and fancies" ending with G3WSN and G5KW on "The 50 MHz story". Stream C is the microwave one which starts with G3BNL on the "Phase locking of Gunn diodes" followed by G8AGN on "Microwave propagation whatever the weather' ending with G4FRE on "The middle bands - or what can be done on 2.3. 3.4 and 5.7 GHz"

The cost is £1.00, with a 50p entry for under 18s, while under 14s get in free. Tickets at the door or from RSCB HQ, Mr. B. Rider. There will be a 50 MHz, group meeting at 1130 organised by G4JCC. There will not be an evening buffet supper this year.

#### Beacon Notes

Your scribe has received a corrected beacon list from Claus Neie, DL7QY, the publisher of DUBUS magazine, in which the World, or Madenhead, locator codes have been corrected. Incidentally, issue 4/83 was the last one to be printed in Berlin and from 1/84, it will be printed by DL 7QY in Bayana.

#### Satellite News

UOSA F.B has been completed and was due to be taken to the U.S.A. on Feb. 9. Five of the University of Surrey team were scheduled to accompany the bird. Dr. Martin Sweeting, G3Y1O, the project director, is very pleased with thereffort and the CCD "camera" worked fine when they tried it out. At the time of editing, the launch date was still March 1, between 1759 and 1809 GMT from Vandenburg in California. See pp. 618 and 619 in the February visue for more details.

It seems that satellite users prefer to hide their light under the proverbial bushel, since very few reports are ever received from readers who communicate through O-10 and the RS orbiters. One who regularly does, however, is Adrian Chamberlain, G4ROA, (Coventry) who was on during the low elevation pass on Jan. 4 and who was rewarded by a OSO with KH6IBA on the Hawaiian Island of Maui. SSB mode was used. The passes on Jan. 5 and 6 resulted in the sked with W2GAX in New Jersey and some Californian stations. The next lowish passes were over Jan. 23 to 25 with good QSOs with west coast and mid-west stations. Adrian reports "a nice long chat" with KB7RV in Carson City, Nevada.

It seems a lot of west coast stations get up early to work through O-10, some even eating their breakfast at the time. Adrian has now installed a muTek masthead Gasfet preamplifier on the 2m, beam and this has made an unbelievable improvement to the clarity and strength of the signals. If everyone used a good receiving system, the transmitter powers would likely drop.

Dr. Owen Garriott, W5LFL, has now played through his Columbia tanes and only five British "contacts" were confirmed. These were with G4UYL. G6DEF, G6EGY, GM8NXC and GW6OJK. Considering the thousands who must have called W5LFL from these islands, to have identified a mere five suggests to your scribe that FM mode was the worst choice for the experiment. Nevertheless, the mission provided wide, and generally satisfactory, media coverage, exposing amateur radio to the great British public for several days. Hopefully next time, SSB mode will be used, the Shuttle operator adopting the successful technique used by HF/LF band DX-Peditionaries, "Instending at least 5kHz up ...". As the general standard of operating on 144 MHz deteriorates. perhaps 432 MHz would be a more suitable hand.

#### The British Meteor Society

Paul Whatton, GaDCV, is a member of the British Meteor Society. They are interested in collecting information from radio amateurs about their MS activities on the bands. Any reader willing to cooperate, including listeners, of countries, should write to:— Mr. R. Mackenzie, FRAS, FBIS, 26 Adrian Street, Dover, FRAS, FBIS, 26 Adrian Street, Dover, Kent. Reporting forms are available and the Society publishes The Radiant the Society FLISO, post Free. That sounds like it should be of good use to MS addicts.

Continuing the MS topic, BBC Clevison's popular senenc programme Tomorrow's World, transmitted on Peb, include the description of a radio data link using meteor trail reflexions. The tink waverage viewer would have assumed that this was a new invention, as no mention operators have been using this technique for several decades, It would be interesting to ascertain if the developers of this system were inspired by the work done by MS operators, Maybe one of our readers may know?

#### Contest Notes

Mar. 3/4 sees the 144/432 MHz and SWL Contest from 1400-1400 GMT. This is a two section affair, Fixed and All-other, with those operating -/A considered as All-other enries. Radial ring seconies with RSCT), serial no. and CFH locator to be given. Two more legs of the 70 MHz. Cumulatives occur in March on the 11th and 25th, the former from 1000-1200 GMT. the latter from 9000-1100 GMT.

The Barking Radio and Electronics

TR9130.

#### TR9130 TWO METRE ALL MODE TRANSCEIVER

THE OF THE PRICE PAIL THE PAIL THE PAIR OF THE PAIR OF

£442.52 inc vat.



#### TS 780 DUAL BAND BASE STATION TRANSCEIVER

THE STORE IN PROFILE SHARE DO NOTE IN THE TENDENT THE STORE WE ARE TO SHARE THE SHARE TH TS780. £795.00 inc vat.



#### TR7930 TWO METRE FM MOBILE TRANSCEIVER

I HY JSJ LYNU MILL IN E. MM MUBILLE. I THANSULEVEK. The Those who have used or owned a find FindSOW known when I make when I say that Tide, with the introduction of the TR/SSD have begrowed as the unimprovable. The find TR/SSD represent on II F/RSD by agreem a gene including it used cytal inflives, even in the property of the convert mode valuation bistories or repeated. The most segnificant changing the liquid crystal design, but olderly following the matter to the ability from specific memory channels when sciencing and the programmable scan between user designated from sections. TR 7930 ...

£312.11 inc vat



#### R2000 GENERAL COVERAGE RECEIVER

RADAM METERNAL DUVERNACE COLUMN TO made section, many other her entrete nature at only every small part one, made sections, many other her extraction of the section of the section of the section of the section of country. Fifted with the infernal VIII content for the DIODICOSCO continues of the section of country. Fifted with the infernal VIII content for the DIODICOSCO continues of the section of country. Fifted with the infernal VIII country for the property of the section of country. Fifted with the infernal VIII country for the property of country. The section of the section of the section of country. The section of the section of country. The section of property of of property



#### TS930S HF TRANSCEIVER WITH GENERAL COVERAGE RECEIVE FACILITIES

Much has been said about the TSS005 transceiver and it now has a place high in the affection of those amateurs fortunate enough to own one, indeed in has become the "heapthy" of the TRIO range. Providing full ametrue bands put a general coverage receiver (150.Hz to 30HHz), the TSS005 has every conceivable operating feature for

today's crowded Irequencies. TS930S.....£1150.00 inc vat.



#### TR2500/TR3500 HANDHELD TRANSCEIVERS

TRANSCEIVERS 'Two first class hand held transceivers, one for two mattes and the other for seventy carritmeters. Ten memory chamines, band and mamory can, rejected stirt, reverse repeate and a low power position make white two common control of the common control of the common comm

TR2500.....£237.82inc vat. TR3500 ..... £256.45 inc vat.



I addition from with A LEUR DATES IN INTRODUCTION.

A tiggle progression from the relabel of 15500 senses the 15500 west the most popular life rigil in the range. I use the term "was" because the rest of the range is used to the relative to the range. I use the term "was" because the rest of the relative to the relat .....£638.00 inc vat. TS530SP....



#### TW4000A DUAL BAND FM TRANSCEIVER

I have been waiting for this rig for the last three years, now his here and I am using one, woods fail me. Send for distalls. TW4000A . . . . . . . . . £469.00 inc vat.



just a part of the range

Securicor carriage on the above items £6.00

# LOWE ELECTRONICS

Chesterfield Road, Matlock, Derbyshire. DE4 5LE. Telephone 0629 2817, 2430, 4057, 4995. Telex 377482.



Society's 144 MHz event is on Mar. 25 from 1300-1700 GMT. All modes with contest exchanges as RS(T), senal no. and administrative county. Scoring is one point per contact, but G3XBF and G8XBF are worth 10 pts. Foreign countries, like ON, PA, etc., score as extra counties, the final score being points times total of countries and countries. There are three sections:— full legal limit, low power defined as 10w output on AM, FM and CW or 40w PEP on SSB, and SWL. Entress, postmarked Apr. 15 or before, to BRS 3 1976, 3.2 Wellington Road,

Rayleiph, Esser, SS6 REZ.
The 432 MHz CW event is on Apr. 8
1300-1700 GMT and is a single section
contest with radial ring scoring. In past
years, the third Saturday in March was the
date for the 432 MHz AGGW-DL
Contest. Your scribe cannot find the usual
sheet from DK3UZ and has probably
mishaid it. The times would be 1900-2300
GMT on Mar. 17 and the scoring rules
were detailed on p. 186 in the June, 1983
rssue.

#### Auroral Matters

In past issues, reference has been made to the Auroral Section of the British Astronomical Association, which publishes an occasional newsletter. No. 4 has arrived at your scribe's desk and the section on radio auroras states that only GM4IPK and G6GGE provide the BAA with data. One sentence seemed rather unfair, "Regrettably hams prefer to spend their time talking to each other rather than passing on information to other scientific disciplines." All radio auroral reports go to Charlie Newton, G2FKZ, on behalf of IARU Region 1, and probably form the basis of CCIR papers. However, if other readers would like to correspond with the BAA direct, they can write to: - Mr. R. J. Livesey, 46 Paidmyre Crescent, Newton Mearns, Glasgow G77 5AQ.

#### DX-Peditions

Dave Johnson, G4DHF, From information about a summer DX-Pedition to the rare XS square in north Scotland. The South Lincolnshire Five Bells Contest Group plan to be QRV from July 25 to Aug. 4 inclusive. The members are G4DHF, G4ODA, G8JNV and G8NWM. plus various members of the families. Dave sorted out the proposed site, XS80d during a previous trip. It is a mountain called Ben Horn, the summit of which is 1,706ft, a.s.l. No schedules will be taken before they get to the site, when MS skeds will be arranged on a day-to-day basis via the 20m. VHF net during the day, and on 80m. at night. 2m. and 70cm. operation is planned with ORO gear and good antenna arrays. More information nearer the time.

Graeme Caselton, G6CSY, wrote:—
"Plans for 1984 include an expedition to the Lizard Point (XJ square) in Cornwall,

#### ANNUAL VHE/UHF TABLE

January to December 1984

FOUR METRES	TWO METRES Counties Countries 45 6 49 7 29 2 17 1 3 1 4 1 6 2 1 2	70 CENTIMETRES Counties Countres	23 CENTIMETRES Counties Countries	TOTAL Points 63 56 52 37 27 18 8 7
-------------	---	----------------------------------	-----------------------------------	---

Three hands only count for points. Non-scoring figures in italics.

again. QRV 2m., 70cm. and 23cm." Dave Dibley, G4RGK, passes along the news that Pierre Redon, F1ADT, plans to operate-/P again from a 1,400m. a.s.f. site in BE square during July, on 2m., 70cm. and 23cm.

#### Six Metres

Paul Turner, G4JLE, completed 90 MS QSOs on 6m. during 1983, so he has certainly done hus stim in the experiment so far. He recently completed a back-scatter MS contact with GJYFHU in about 45 minutes, both stations beaming towards CS quare to eliminate any direct tropo. signal reception. Chris Tran, CM3WOJ, has now received permission to operate from his new QTH and Paul has worked hum, too, via MS. Dave Lewis, CW 4HBK, (Gwend) worked five countries two-way on finals year, and seven cross-band to either 4m. or 10m., including CT, EA, I and SM. He also heard TF.

Eric Jamieson, WKSLP, writes the WHF/UHF column each month in Amateur Radio, the journal of the Wretess Institute of Australa. He reports a super season on 6m. via Es, by which mode the WKs have made long distance contacts with New Zealand, New Caledonia, Solomon Is., Tonga, Norlas, Papua New Guinea and Macquarie Is. Eric says that during Sunspot Cycle 21, many VKs have had a taste of real DX on 6m. so have upgraded their equipment. Hopefully, when the next suspot cycle peaks, we will all have the band and be able to work this DX in the Pacific.

#### Four Metres

The first leg of the 4m. Cumulatives on Jan. 29 enabled four readers to get off the mark in the Annual Table. Terry Hackwill, GadWUT, (Berks.) and Roger Greengrass, G4NRG, (Essee) just sent in their scores without comments, but Tim Raven, G4ARI, (Leics.) listed the English counties worked which were relatively local ones suggesting activity and/or conditions were not all that good.

GW4HBK looks back over 1983 and mentions working six countries on the band. As with his 6m, activity, Dave also indulges in crossband operation in which eight countries were worked to either 6m. or 10m. These included CT, F, OZ and SM plus an attempt at an HB9. In all, 12 countries were heard or worked.

#### Two Metres

George Haylock, G2DHV, (Kent) has a lot of difficulty getting out from his "hollow" in Sideup. However, the December lift increased his countries total to five. He lasts having worked ON4AUD, PAOs HIT, PLY, and NIE, PA3 CME and CIC, PB0ADH and a QRP station, PA3COV/A. Best DX was DF6LN (FO51)). George has a 6-over-6 slot fet Yagr at 201t. a, 21. and a new Tno TR-2001M running Ilow of CW, so hopes to do better this year.

GAARI has got off to a fine start with 45 counties and 34 to countries on 45 to countries and 54 to countries where 40 to Feb. 1. Tim was heard brass pounding in the Feb. 5 CW contest so no doubt added a lew more. Some of the rater contacts include GM8VBN (Dumf. & Gall.), GD2HDZ and GI6ATZ (Co. Down), GBROA has devoted time to 2m., along with his sattellite, UHF and microwave operation. Up to Jan. 30, Adrian had worked 17 G countries from his Coventry OTH.

Pam Rose, G4STO, (Lines,) its handicapped a little due to fault in the handicapped a little due to fault in the Handicapped anienna rotator which suffered in the January gales. The 19-6t. Cucheraft Yagr is presently beaming south, so only two counties had been worked up to Jan. 24. As Pam says, with the 2m beam, a 22-6t. Yagg for 70mm, and a 7ft dish for the microwaves, it is probably expecting too much from a small rotator.

Martyn Jones, G4TIF, has been in our Squares Table for quite a while, previously as G8CXO, and has decided to enter the Annual Table this year. Thanks to the two Swale ARC contests on 2m. and 70cm., he has got off to a respectable start with 29 unspecified counties and a couple of countries on 2m. Graeme Caselton, G6CSY, was out portable for the 2m. Swale event, at Knockholt in Kent (AL51i). Weather conditions sounded most inhospitable - three inches of snow, only 3°C temperature, 60ft, visibility with the barometric pressure falling. However, he made 105 contacts in three hours, best DX being G6LYZ (W. Yorks.) and G6OYL (S. Yorks.). Graeme was in the

HORSEN CHARGE CONTROL CHARGE C	QTH LOCATOR 23cm.	SQUARES 70cm.	TABLE 2m 164 157 126 148 115 163 88 82 171 79	Total
GUXN	67 57 51 49 41 40 - 39 35 33	108 90 109 100 72 91 105 57 101 68 91	164	335
GRIFI	51	109	126	286
G3XDY	49	100	148	297
GROOT	41 -	91	163	228
G8FUO	39	105	88	232
C8KAX	35	57	82	174
GSFMK	33	68	79	180
C4FRF	33	91	46 115 113	170
GASTO	31 29 25 23	85 48 62	113	190
LA8AK	25	62	200	281
GRATK	23	82 96 65 35 77 55 79 77 50	200 129 188 105 182 135 61 196 94 91 191	234 304
G6DER	22 22	65	105	192
GJ858T GSHHI	20 20	35	182	237
G4ROA	19	55	61	133
GJUVR		79	196	292
GD2HDZ	13	50	91	150
GJ8KNV	12	76	191	279
GW3CBY	9	100	90	125
G4ERX	j.	61	132	200
G3BW	6	36	220	262
GHME	2	35	144	18
G6DDK	2	13	127	143
GIAICD	í	115	230	344
G6CMV	!	76 30 100 61 36 24 35 13 22 115 29 58	142	173
G6/NS	'	38	104	118
OZIEKI	_	3 116 91 117	345	46
GIVYE		91	345	431
G3PO1	=		411	41
DK3UZ	-	-	317	31
EAJLL	=	30	261	29
SP2DX	-		280	28
GWINYY	_	16 48 77	209	251
GIMCU	_	77	176	25
G4TIF	=	82 28 75 76 16 44 36 31 50 27 27 28 69 9 35 68 53 48 59	157	23
GM4COK	_	28	204	23.
GARZO	_	75	148	22.
9HIBT	_	11	210	22
GABWG CWAFAI	-	64	152	214
G4KUX	=	36	172	200
G4OAL	_	31	174	20
OSFPK	=	30	197	19
G4KEQ	_	=	194	19
G3NAO	=	58	128	19.
G4HF0	_	69	112	18
GEADH	_	15	135	17
G4MUT	_	68	100	16
CREAT	_		165	16
GRICH	=		158	15
G4RGK G4TIV	=	48	108	15
G8WPL	=	34	93	14
G6HKS	-	-	147	14
G4MEJ	_	_	135	13
G4MJC	-	12	120	13
GW4TTU	_	49	128	13
G4MWD	_	ī	120	12
G4DOL G8X IR	=	=	116	- !!
G4NRG	=	26	87	11
G4GHA	-	2	110	11
G8VFV	=	=	97	9
GHOMK	-	-	96	9
GRRWG	=	=	92	ő
GW8VHI	_	30	61	ý
G6ABB G6XTJ	=	=	80 24	8
Genri	18.885242120000000000000000000000000000000000	12 149 2 1 1 26 2 2 1 1 26 2 1 1 25 1 25 1	120 20 20 20 20 20 20 20 20 20 20 20 20 2	Total 222222222222222222222222222222222222
G6NWF G6PEP	_		67	6
G4PEM	=	- 13	50 63 54	6
G8ZYL	_	-	54	. 5

"Band of the Mouth", 23em.

QRP section, running just 5w to a 9-ele, Yagi. He worked G6XPY (Derbys.) who was also running QRP.

Welcome to new correspondent Bob Hamer, G6NVQ, from Westhoughton in Gtr. Manchester (YN38j). He uses a Standard C-38 transceiver and MM 25w amplifier with an Rx preamp. The antenna is a 6-ele. Quad from Jaybeam, 350ft. a.s.l. On SSB on Dec. 28 Bob worked F6BQX (2H67f) for his best DX to date, then the next day, F1FQM (2J), ON4AUD (CK), TOZTY (BK), F1HKU (BK), F2HKU (BK), F2HKU (BK), B2HYT (CL) and F6AGG (AJ) which last was worked using only one watt. After that, he reports not much of interest, but did contact GM#ZFH (PY66) for his first GM, G6ABB (Essex) and G4PSX (Hants.)

Kevin Pincr. G8TGM. (W. Sussex) harks back to the Geminids and Quadrantids meteor showers during which he heard many station on the SSB random frequency. However, he made no QSOs. In the Quadrantids, skeds with OK2SGY and YU3TS (ex-YU3TSB) were incomplete, but one with OKIMAC was completed in 45 mins, for a new locator square HJ, no 163. Kevin thinks random MS operation on SSB, "... is impossible unless your are running 300w plus and two 16-ele. beams, or equivalent". During both showers. DX stations who said "ORZ?" were pounced upon by the QRO stations who then "completed" the contacts. He feels that average stations could well leave random operation alone and concentrate on skeds, when lower power does work

Don Hughes, G8WPL, (Stockport) did not date his notes but refers back to the Ar of Dec. 10 when he worked seven Scottish stations in XP, YR, YS and ZR squares. These were GMs 6KGF, 4NVG, 6KEW, 6WTT, 4ENZ, 1BEL and 6LXN, being the only ones on the band at the time. In a brief note from Jersey, Geott Brown, GJ4ICD, had confirmation from the RSGB VHF Contests Committee that he has now won the Phil Thorogood Trophy for the September 144 MHz Open Contest five years running. He found December conditions very good on 2m, but is still stuck at 230 squares. During the Quadrantids, which he found peaked between 0200 and 0300 on Jan. 4, random SSB operation produced QSOs with HANP, EASADW, ISHWB, Y21PL, YU1EU and YU1PF. The bursts were strong, but short.

Two letters from Derrick Dance, GMACNP, (Bodres) the first dated Friday the 13th of January. Now he has spent all weekend davlight hours from mid October to late December renovating all his various antennas. Then the violent storms of Jan. 11 and 12 occurred which succeeded in wrecking all his HF, VHF and UHF radiators and supporting mass. Eleven out of thirteen antennas grounded. "Is this a record?" he wryly saks.

In a second letter, dated Jan. 30, wherein Derrick identifies his locator as IO85EN as well as YF37c, he reports having built a 2m. 5-ele. Quad using the "wood and wire" method, to get back on the band. It is loft mounted so he has temporarily abandoned his wooden, outdoor shack, First impressions are that this antenna is working quite well, although he missed a small Ar on Jan. 28. Perrick is one of several readers who have expressed interest in the Maudeninead Squares idea, pointing out its compatibility with the existing system, e.g. in his case YP equates to 1085. This means that our QTH Squares century Club award programme will carry on si its, since the "squares" are still 22 EVW and 18 VNS in either system. Derrick also welcomes the introduction next month of the CVI table for VHF/UHF.

Your scribe is not much of a contest addict but did have a little go in the Swale ARC affair on Jan. 22. The conditions were rather flat and the best DX was only about 300 kms. Activity was high and those taking it more seriously made well over 100 contacts. The long Aurora on Feb. 4 came after the deadline and seems to have started around 1300 GMT. It was still going at 2000 at G3FPK. The only stations heard and worked from ZL60i (IO91WH) were GMs and SMs with no Russians heard. However, switch on was not till 1810, so perhaps the best was missed, OTE from London was 5-15° and GM3JFG (XR30b) at 1811 was beaming at 45° and GM4ILS (YR24e) at 1822 was aiming at 60°.

#### Seventy Centimetres

GAROA's main activity was in the Swale ARC's Contest on Jan. 29 during which Adrian gave a few points away. He reports little activity from the north and northeast, or from the State Sta

G6CSY's letter missed last month's deadline. Graeme mentions a OSO with PI4THT (DM) for a new square in the Dec. 29/30 lift using just 5w to a 12XY antenna, GJ4ICD is now up to 115 squares on the band, the last additions in December being OZIAXX (FO). SM6CMU (FR), OZ1HTB (HP) and F6HEO (BG). Last month, Claus Neie, DL7QY, (FJ61e) mentioned the odd beam azimuth necessary for his OSO with G3WZT on Dec. 29. He has since written to say that G3WZT was beaming towards Berlin (GM) which is much further north than the great circle heading. It would be instructive if mention was made of any future, similar anomalies that cannot be explained by known topographical problems.

#### Microwaves

Microwave news is rather thin this time; small wonder in view of the dreadful January conditions. John Tye's, C4BPY, (Norfolk) undated report goes back to Dec, 3 when he worked PEIDPX (DM) on Open, at SP. PAZDOL (CL) was also contacted on the same band at the same strength, then worked on 6m. at S2, a QRB of 254 kms. On Dec. 30, John worked DIPALI at S9 on 9m. and had a 25 minute QSO with him in DK square. GBPY now has 11 QTH squares on the band. He is now up to 30 squares on 15m. the lates benn DLS PAU (ER) on Dec. 29.

G4ROA opened his 1984 innings on 23cm, on Jan. 9 when he answered G4HWA's "CQ" call from Hampshire. On the 29th he contacted G3OSS (London) and G8MWR (W. Mtdlands), Adrian says there is a lot of "new blood" coming onto 23cm, so reckons that the next contest will be really interesting.

George Emmerson, G8PNN, (GNPNN, (GNPNN), (GNPNN)

#### The Australian VHF/UHF Scene

Eric Jamieson, VK5LP, (PF95KE) savs it makes his mouth water reading about the thousands of European operators who are making contacts at any time of the day or night. When anything is done on VHF/UHF in Australia, it is usually significant because of the long distances involved. They enjoy tremendous openings on 2m. in the summer Es season. However, most all the population of this large continent is around the coasts, so they are looking forward to VK8KK's appearance. He is David Minchin. ex-VK5KK, who has recently moved to Alice Springs and who is a very enthusiastic VHF operator. This should make it possible for the elusive Worked All VK Call Areas/States to be more likely to be achieved.

As in Europe, VK operators are now using much better equipment than was the norm a few years ago, and Eric says that 70cm. contacts of 1,600 to 2,000 kms. are "quite common now". From time to time such distances are spanned on 23cm. and even 13cm., which sounds very challenging.

Obviously, the Australian VHF/UHF fraternity have to do it the hard way but, since the continent is much nearer the magnetic Equator than is Europe, the possibilities for trans-equatorial

propagation should be much greater. On the negative side, though, Auroral propagation would be something never likely to be experienced.

#### Thousands More

The Post Office at Chesterfield is now issuing licences at the rate of several hundred per day, which means another upsurge machivity. Most of this will be on 2m., many of the newcomers having no idea about operating procedures and band plans. It seems a great mistake that the bases of how to operate an amasteur and of the seems of the properties and the analysis of the seems of

Band plans have never formed part of British amateur radio licence conditions, it being left to us to make our own. However, once such plans have been agreed, it seems only logical that they be issued with the licence, as recommendations. Some years ago, your scribe did informally suggest to the RSGB that the Society might consider providing such operating notes and sound out the Home Office about its issuing them with the licence. It now seems that this may be possible, now that the Post Office'issues licences. Very little effort is needed to put an extra small document in the envelope and it ought to prove very helpful to the really raw recruits. At least then they could not claim ignorance of such matters.

The other perennial complaint concerns the unsatisfactory quality of many of the signals one hears on all modes, particularly on 2m. This can be due to basic design faults with equipment, failure on the part of the manufacturer to align a set properly or misuse by the operator. When reports are exchanged, they should not be confined to signal strength numbers, Particularly with strong signals, one ought to tune around the edges to listen for pasty clicks on CW, distortion products on SSB and over-deviation of FM signals. Many signals sound good when tuned in "on the nose", but with certain products, on CW they radiate a sort of D-I-Y Auroral note, for example

One has to be careful that one's own receiver is not generating its own distortion. For instance, many sets with noise blankers do generate severe distortion when very strong signals are going through the system. Therefore the noise blanker should be switched out when examining very strong signals.

Many of the bad signals seem to be radiated by operators who are not very competent, technically. To illustrate this, your soribe recently came across a particularly dreadful SSB signal on 2m. The operator was telling his partner that he was using two "lineary" after his QRP Immension, a 110% one, followed by a 10% one. From the conversation if was 10% 00% one. From the conversation if was easily, and fittle idea of the pitfalls of such a set-up. His friend said the signal "counted a his rough"—It was very difficult to read, in fact — so our hero was persuaded to disconnect the 80% amplifier, but the quality was no better. When he took out the 10% device, there was some improvement.

in the control of the

Power matching of transceivers to amplifiers is rarely mentioned. For example, consider a little transceiver with a specified output of 3w PEP on SSB mode, followed by a 3w in/10w out amplifier. The unmitiated would assume that this combination would be ideal. However, what if the transceiver developed 4w and the amplifier only needed 2w drive to attain its 10w, reasonably linear output? The amplifier would try to deliver 20w and in so doing would almost certainly manufacture some nasty distortion products. The solution would be to reduce the output from the transceiver, if possible, or if it was fixed, connect a 3 dB attenuator between it and the amplifier.

It is up to all of us to try to get the best performance from our own gear and to assist newcomers to achieve that result, too, in a friendly and helpful way. Unfortunately, there are a few operators who will not accept any criticisms, and it is all the more said when they are old-timers who ought to know better and one would expect night want to set a good example to the newcomers. To the Chinese, 1984 is the Year of the Rat, perhaps we should designate it, "Clean up rotten signals year".

#### Deadlines

That's if for March. Don't forget to put your clocks on to BST on March 25 and, if you are a Class. A licensee, have a go in our Cumulative VHF/UHF CW Table. Send in the number of different stations worked on 4m., 2m., 70cm. and microwave bands since Jan. 1, 1984. The next deadline is March 7, and the one after that is April 4. All letters, claims, etc., to.— "VHF Bands", SHORT WAVE MAGZINE, 34 High Street, WELWYN, Herts. AL6 95C, 73 de G3FPK.

# Traps and Trapped Antennas for the Home Constructor, Part 2

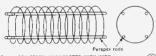
ALL YOU NEED TO KNOW!

A. P. ASHTON, G3XAP

#### Discrete Traps - Another Approach

F the reader consults the ARRL Antenna Book, (available from Short Wave Magazine, Publications Dept.), they will see reference to antenna traps constructed from coil stock - the appropriate length of coil being cut off a 'stock' length. Newcomers may not have come across this material, but oldtimers will certainly remember it.

Essentially the material is a length of coiled wire, the turns being held in place by four plastic (perspex) rods which run down the length of the stock - Fig. 1 shows the details. The author attempted to construct material of this type in order to incorporate it into traps, and although some success was achieved, it was found somewhat simpler to use a sheet of flat plastic with holes drilled in it rather than to fit plastic rods to a



COIL STOCK MANUFACTED WITH WIRE COILED ONTO PERSPEX RODS

ready-formed coil. He therefore came up with the idea shown in the photograph (Fig. 2) which has proven to be a simple (if time consuming) method of coil construction. One big advantage of this approach is that any coil diameter, turns spacing, wire size, etc., can be accommodated simply by changing the position and/or the diameter of the drilled holes.

Although the unit shown in Fig. 2 is constructed from perspex sheet, this is not a good choice since it does tend to be a little "lossy" at the higher frequencies; however, the area of contact between the former and the coil is extremely small compared with the contact area of the more conventional coil wound on a grooved former. The coil shown has a considerably higher 'O' factor than the more usual device and the trap shown is, indeed, a very low loss, high quality device resonant on 10.125 MHz. Winding a coil into a former of this type is very simple if the task is tackled in the correct manner - otherwise it will prove to be practically impossible and downright demoralising! Basically the coil has to be wound first by tightly wrapping the wife around a suitable former - this loose, 'floppy' coil is then "wound into" the coil former and is quite simple to do provided that one or two small details are understood. Firstly, the coil must be initially formed by winding the wire onto a cylinder that is smaller in diameter than the required diameter of the completed unit - this is because the turns of this first coil will spring open when they are released from the former. For the same reason, rather more turns than are required must be wound onto this 'preliminary' coil. The actual diameter required for this preliminary former must be determined by trial and error since the amount by which the coil expands when released depends on several factors such as the diameter of the wire used and its composition (e.g. hard or soft drawn copper, enamelled or tinned, etc.), how tightly it is wound, and so on. When drilling the two rows of holes in the plastic sheet, remember to stagger them and also to experiment with drill sizes in order that the coil may be easily wound into the former, yet not be too floppy when completed.

After the capacitor has been fastened into place, the trap can be tuned; it will be noted that the inductance of the coil can be adjusted by tightening-up or loosening the turns in the former, which allows a large range of adjustment to be covered. Final 'fine-tune' can be achieved by bending the outermost turns of the coil inwards or outwards in order to produce small changes in the inductance. The coil can be rigidly fixed to the former by either cementing each turn in place, or by melting the former with a small soldering iron which causes the plastic to grip the wire tightly when it sets. Either method will produce a good rigid product, although it must be realised that the coil is rather more vulnerable than the conventional type and some care must be exercised in its usage. This type of trap is not really suited to encapsulation, and varnishing is probably the most realistic method of waterproofing with a device of this type.

#### Coaxial Trap Construction

As explained in Part 1 of this series, the coaxial trap uses a coil exactly like that used in a discrete component trap, but instead of using a discrete capacitor it utilises the capacitance that exists between two lengths of concentric (or coaxial) tubing. In order to determine the dimensions required to resonate a coaxial trap at a specified frequency, it is necessary to be able to calculate coil inductances and also the capacitance between two concentric




Fig. 2. A discrete component trap - an alternative approach. Note that the coil former consists of a drilled perspex sheet.

POLYMER	TYPICAL K
ABS	2.7 4.7
ACETAL	3 - 7 3 - 9
ACRYLIC	2 2 3 2
NYLON 66	3 - 5 7 - 0
PETP	3-2 3-4
POLYPROPYLENE	2.0 2.2
POLYETHYLENE	2 · 2 2 · 4
PTFE	2.1 2.2
PVC	2-9 3-1

Fig.3 DIELECTRIC CONSTANTS (K) OF SOME COMMON PLASTICS

Taking inductance first, a reasonably accurate formula is:—
Inductance ( $\mu$ H) =  $\frac{(N \times r)^2}{9r + 10L}$ ,

where N = no. of turns r = coil radius (inches)

L = coil length (inches)

Therefore, if we require an inductance of, say, 3 µH, and we have a coil former of ¼ inches diameter, threaded at 12 turns per inch, we could calculate the number of turns as:—

$$3 = \frac{(N \times 0.375)^2}{3.375 + (10 \times \frac{N}{12})}$$

Solving the resultant quadratic equation gives a value of N=21 turns. Those readers who feel that their mathematics is not up to the solving of quadratic equations will find that a trial and error method, fitting different numbers of turns into the above formula, will give the same answer. For example, making an initial 'questimate' of 25 turns gives

$$L = \frac{(25 \times 0.375)^2}{3.375 + (10 \times \frac{25}{12})} = \frac{87.89}{3.375 + 20.83} = 3.6 \,\mu\text{H}$$

Obviously fewer turns are required, so our next trial could be with 23 or 21 turns, continuing until substitution into the formula gives the required answer of 3  $\mu$ H.

As a memory-jogger for those of us whose algebra was forgotten several years ago, the formula required for solving equations of the form  $ax^2 + bx + c = 0$  is

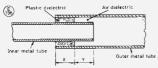
$$x = \frac{-b \pm \sqrt{b^2 - 4ac}}{2a}$$

Calculation of capacitance is based on the formula:  $C(nF) = \frac{0.2235 \times K \times A}{}$ 

where K = dielectric constant

A = area of the smallest plate (sq. inches) d = distance between the plates (inches)

With a coaxial capacitor, the plates are the two concentric tubes, and the area of the outer surface of the smaller tube is used in the



Area of capacitor with plastic dielectric

Y Area of capacitor with air dielectric
Fig.4. A COAXIAL CAPACITOR (Note that there are two capacitors present)

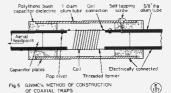
formula. The dielectric constant of air may be taken to be 1, but the K of planties varies considerably, so when these are used as dielectrics, the precise type of polymer used must be known — Fig. 3 gives details of the more common types. To take an example, let us assume that we have used polyethylene (polythene), which has a K of 2.3, that the outer diameter of the larger tube is 1.00 inches, and that the tubes are telescoped such that the overlap is 1.5 inches. Hence-

$$C(pF) = \frac{0.2235 \times 2.3 \times 3.53}{0.25} = 7.3 pF.$$

However, from Fig. 4 it can be seen that in addition to the capacitance of 7.3pF just calculated, there is an additional capacitance between the two tubes with an air dielectric, and that this additional capacitance can be increased or decreased by siding the smaller metal tube further into or further out of the large tube — the plastic section remaining in place, flush with the ond of the large tube. Let us now assume that we can adjust the overlap from nil to 2.00 inches and we will see that we can 'tune' the capacitor from a minimum value of 0pF to a maximum of:

$$C(pF) = \frac{0.2235 \times 1 \times 4.71}{0.25} = 4.2pF.$$

Since this air-spaced capacitor is in parallel with the polythene dielectric capacitance of 7.3pF, their individual values are additive, and the complete device is therefore adjustable from 7.3 to 11.5pF. If we further assume that this capacitor is incorporated



into a trap with the 3µH inductance discussed earlier, we can calculate the resonant frequencies of the trap with the above maximum and minimum values of capacitance — these work out to 27.1 MHz and 34.0 MHz. It can be seen, therefore, that such a trap could be adjusted to resonate anywhere within the amateur

band 28,0 to 29.7 MHz.
Although a little mathematics is required, it is hoped that the reader will now be able to calculate the dimensions required, and hence design traps for any desired frequency; however, he will also be aware of the fact that some degree of precision engineering will be required in order to fabricate such a trap — reference to Fig. 4 shows that the plastic dielectric material needs to be turned on a lathein order to obtain a snig fit between the two metal tubes of the trap. It will also be realised that a suitable coil former will not be available off-the-sheff and that this will also need to be produced on a lathe which has a suitable garbox in order that the former can be threaded to accommodate the turns of the coil and hold them steady. The author is indebted to T. L. Sadler, GSJWC, who wrote an excellent article on the subject'a and it is




Fig. 6. The component parts of a coaxial trap (to G3VMC's design), plus a completed trap.

recommended that anyone contemplating trap construction should study the article very fully. (All coaxial traps manufactured by G3XAP to G3YMC's design have been found to perform superbly) Fig. 5; steeproduced from G3YMC's article and shows the construction method used, whilst Fig. 6 shows details of the coll former and bushes used in the design — precise diameters of these components will be determined by the outside diameter of the smaller metal tube and the niside diameter of the agent tube and the niside diameter of the semiler metal tube and the niside diameter of the semiler metal tube and the niside diameter of the semi-completed and a completed trap, which give a good idea of how the component parts fit together to form the complete trap. The choice of plastic used for the capacitor delectric needs to

be made with some care since some plastics absorb moisture, which has the effect of altering the dielectric constant to a considerable degree. For example, Nylon 66 will absorb up to 1.5% (ASTM test D570) which renders it unsuitable for this application: PVC absorbs about 0.5% which is just about acceptable, while polyethylene and p.t.f.e. absorb practically nil which makes them superb materials for the job. However, PVC has the unfortunate property of becoming very brittle at temperatures near to or below freezing, and continual cooling to these levels (as would be experienced during an English winter) leads to a gradual deterioration of the structure of the polymer with a consequent change of dielectric constant. Neither polyethylene nor p.t.f.e. suffer from this weakness, but p.t.f.e. has the distinct disadvantage of being extremely expensive. The tran components seen in Fig. 6 were fabricated from this material and the material cost alone (excluding the cost of the lathe work) was £4 per trap! This would appear to make polyethylene a good choice and was the material used by G3VMC in his article. The only other point to realise with the G3VMC-type trap is that the large and small tubes are electrically connected together at one end of the trap only - perusal of the original article will make this point clear, although the detail can be seen in Fig. 5.

#### Trap Tuning

Whichever type of trap is constructed, it will be necessary to tune it in order to bring its resonant frequency (i.e. its frequency of maximum attenuation) to the required point. It is important to understand the distinction between tuning the traps and tuning



Fig 7 TEST SET-UP FOR RESONATING A PARALLEL RESONANT TRAF

the antenna after the traps have been incorported into it — once the traps have been resonated they are not altered again, and antenna tuning is carried out solely by alteration of the physical dimensions of the antenna.

The author has seen articles in which it is suggested that if the precise details of the article are followed, the trap will be near enough to the required frequency to necessitate no tuning, and although not wishing to be critical of other author's work, he would make the point that if a trap constructor wishes to be assured that his trap is going to work effectively, he has no option other than to tune it to the required frequency. Other articles have suggested that the resonant frequency can be checked by use of a grid dip oscillator and here the author has found that this method does work but is neither as accurate or as simple as the method to be described which makes use of the station receiver plus a signal generator or, if this latter device is not available, the 'net' signal from a transmitter or even a signal 'off-fhe-ait' may be used.

The equipment is set up as in Fig. 7 and the frequency of the generator and the receiver is adjusted until the generator's output is heard in the receiver at the required frequency of the trap (the shorting link should be connected across the trap at this stage and can consist of a short length of wire with crocodile clips fitted to each end). The output of the generator should be decreased in order to give a reading of S9 on the receiver's S° meter — a higher output can lead to swamping of the system with RF which will give rise to confusing results. Without altering the frequency of either

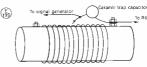


Fig 8 LAYOUT FOR THE INITIAL ROUGH TUNE OF A TRAP

equipment, the shorting link is removed and a marked drop in 'S' meter readings should be noted — the readings before and after removing the short being recorded.

The next step is to repeat the check on other frequencies and to compare the results obtained - in this way it will be determined whether the resonant frequency of the trap is too high or too low (or correct, although Murphy's Law does not allow for this eventuality!). For example, let us assume that we are resonating a trap on 28.4 MHz and that the 'S' meter readings on 28.0, 28.4 and 28.8 MHz were S2, S3 and S4 respectively, with a reading of S9 in all three cases with the trap shorted out. In this case it is clear that the resonant frequency is LF of the required frequency and either the effective inductance or capacitance of the trap must be reduced in order to increase the resonant point. (Note that, as mentioned in Part 1, with discrete component traps the inductance is normally altered, while with coxial traps it is normally the capacitance that is adjusted.) After adjustment of the trap, the measurement process is repeated, further changes being made as necessary until the trap resonates at the required frequency

With a discrete trap that uses a coil wound with, for example, tinned copper wire as opposed to insulated wire such as enamelled, it is possible to set the signal generator and receiver to the required frequency and short-out the coil progressively with the capacitor to be used in the trap — at the same time watching the receiver's 'S' meter in order to determine the precise tapping point that gives the best null on the 'S' meter. It has been found that very rapid, fairly precise, measurements can be made in this way, although sight adjustments will probably need to be made way, although sight adjustments will probably need to be made

FREQUENCY MHz	COMPLETE ENCAPSULATION	VARNISH COATED
7	+100 - 200 kHz	+50-100kHz
14	+150 - 300kHz	+100-200kHz
28	+200 - 400 kHz	+150-300kHz

Fig 9 TYPICAL FREQUENCY CHANGES NOTED AFTER WATERPROOFING DISCRETE COMPONENT TRAPS



after fixing the capacitor into a permanent position on the trap due to the effect that stray capacitance can have on the turning process. Fig. 8 shows the layout for this method of "imital" turning. The only other point to note during the trap turning process is that the trap should be kept clear from metallic objects wherever possible at these can have the effect of detuning the trap; hence the device should be kidd on a wooden bench or table — all test equipment; station transmitter, receiver, etc., being moved at least 10 coil diameters away from the trap. (Note that if metal objects are stored in drawers of a desk on which the trap is laid, these are not so obviously close — this applies also to conduit in walls which can influence traps laid close to the wall during walls which can influence traps laid close to the wall during walls which can influence traps laid close to the wall during

tuning.) Many articles quote actual attenuation figures achieved with traps, but it is suggested that it is beyond the scope of the average amateur to make such measurements. It is possible to calibrate a receiver's 'S' meter fairly accurately in terms of "dB down" compared with an S9 signal and it would appear that all that is required is to set the generator to give an S9 signal with the tran shorted-out, remove the short and re-read the 'S' meter in terms of the newly calibrated "dB attenuation". The snag is that the load presented to the signal generator by a parallel resonant trap is enormously different to that presented by a shorted-out trap, and it is therefore unlikely that the generator's output level will be the same under both conditions. Certainly the generator used at G3XAP is very sensitive to the impedance to which its output is presented and its output meter changes value as a trap is switched in and out of circuit. It should also be realised that the 'input impedance' of the trap will be different in a test set up to that which exists when the device is used as part of an antenna system — this will also invalidate any attempt to quantify our test results. However, having said this, it is possible to get a rough assessment of the sort of attenuation achieved, but more important, it is possible to make comparisons of different traps and by this means to experiment with different coil diameters, turns per inch, etc., in order to achieve the best performance possible.

order to aemeet the easy performance passions. It was mentioned in Part I that the completed trap is not necessarily in a form which enables it to be simply placed into an antenna and used — it may require some form of waterpoorfing. A good coaxial trap will be impervious to moisture and should require no further treatment, although a coating of varinths over its exterior surface will not alter its electrical properties. With a discrete component trap, however, the picture is entirely different and some form of protection against the elements is mandatory—methods were discussed in Part I where we also said that treatment will alter the coil's inductance and hence alter the trap's resonant frequency. The actual frequency change depends on several factors and it is not possible to quote accurate figures, but as a rough guide it may be safely assumed that the resonant frequency will be higher after treatment — typical changes are listed in Fig. 9.

Because of the uncertainty of this change, the author always makes a prototype trap prior to making a matched pair if any change in construction method or waterproofing agent is made. Anyone constructing their first pair of traps would be wise to follow this same approach since it allows him to see any difficulties that may arise and make any instakes on a trap that is not to be used—the matched pair can then be confidently built with, hopefully, no snags at all. Note that the capacitor used in the prototype trap should be of the same type and nominal value as the matched pair but need not be accurately matched to their actual value.

In Part 3 of this series we will consider some trapped antenna types and discuss the tuning of these devices.

#### Reference:

""The Trap Antenna", by T. L. Sadler, G3VMC, Short Wave Magazine, August 1979.

# "I WAS ONLY SLIGHTLY SCATHED"

OLD FANGLER DESCRIBES HIS ESCAPE FROM THE 'BIG SMOKE'

JACK HUM, G5UM

6.6 RATHER a close-run thing, seventeen in favour and seventeen against, with four absentions' mused Mister Chairperson as he and The Man At The Chab left the swing doors of the meeting room behind them and made for the titillation of the reasons. "Oh no, I thought it a very fair result" replied TMC.

At that moment a burly figure bounced past them, clearly intent to be the first in the queue for tea. "Dam' good meeting" he roared: "I really loved it".

"Good old Eihelbald...but look...he's not wearing his usual football jersey. Haven't seen him in that pullover before."

"No, TMC, you wouldn't've . . . but to me up at the front of the meeting he was very visible . . . and he's got his callsign knitted

on the front of it' said Mister Chairperson.

By now thirty-nine members — those thirty-four who had

voted, plus the four who hadn't, plus Mister Charperson who couldn't and didn't — were gathered around the fine set of teacups ("Nohen of yer thick old mugs any more" as Ehielbald would have said) which the club had bought out of its funds. Up pined Virginibus:

"Nothing like a soothing cup of tea after a hectic meeting... and you really need it when there's been so much talk as there was tonight. The Americans don't know what they're missing sticking to coffee. They shouldn't have thrown all that lovely tea into Boston Harbour in 1776".

Putting on his heaviest frown, which admittedly carried little avoidulpois from an inherently genial ham-man, Misser Chair-person turned slowly and deliberately to Virginibus and said as sepulchrally as he could: "If you make that crack about Boston Harbour once more this session "Il have you keehalued from the yardarm . . . no, on second thoughts I'll yank you to that Yagi outside".

"Sorry, skipper, I'll try to remember" came back Virginibus

#### No "Compromise"

As the three-dozen-plus sipped back their sipple their nurmurs of assent confirmed that all present agreed that it had been agood debate. The subject was the one agreed upon a few weeks earlier on the 70cm FA het: "That this House is of opinion that the HE bands are played out". The exact division of votes suggested to them all that awith so many other aspects of annateur radio, compromise had prevailed. Indeed, in winding up the debate Mister Chairperson had made this very point, carefully moulding his valediction to say "give and take" instead of "compromise" the undertones of that word did not please him.

The evening was yet young. Always at club meetings the aftermath was as interesting as the main crop, the tea-cupping causerie as engaging as the formal lecture that had preceded it.

"Tell us, Old Fangler, how did you get on when you visited the Big Smoke last week? No, no, we don't want to know about all that dining and wining at The Gargantuan . . . tell us how you got on on Two" came the call from somewhere in the midst of the teabibing through.

Old Fangler looked slightly embarrassed: "I really don't think got much to tell you about who and what I worked from the car while I was away... plenty of simplex contacts and I may add plenty of through-repeater ones that almost frightened the life out of me".

"Repeaters!" Virginibus almost spat the word out: "They don't do anybody any good, they don't give you real QSOs, and I think they ought to be abolished".

Mister Chairperson looked at him disapprovingly for the second time that evening: "I don't want to sound avuncular, Virginibus, but didn't Heary out talking through our local seventy eems repeater last week? And I must say, ladde, that one of your little failings when you sneak is undue immulsiveness."

"If the that phrase ... sounds like the definition of a waveform generator about to break down" came the deep voice of Highly Technical Gent from behind Chairperson's tea-lifting elbow. Rarely did HTC enture a commen. He faithfully attended every club meeting to the incredulity of the members, for it was well known that he as a professional radar man had forgotten almost everything the rest of them ever know. Yet he seemed to have a perpetual thirst for knowledge, never asked questions that might emburrass less experienced lecturers out front, but just sat there smoking his saxophone-shaped pipe, a privilege he alone was allowed to exercise; smoking at club meetings was regarded as almost as anisocal as the use of omni-antennas on Two.

"A nice bon mot, that, impulse failures" smiled Mister Chalrperson to those around them lest some might not have grasped the purport of HTG's electronic pun.

"Come on, Old Fangler" roared the \$9 voice of Ethelbald:

"We're sill all waiting to hear how you got on in the flig Smoke".

"All right, I'll try to tell you" came Old Fangler diffidently:
"But what I'm going to say might have influenced tonight's vote
if you had heard it before the debate rather than now, after it.

"Cos it doesn't put VHF at all into a good light".

All felt silent. The buzz of personal QSOs dropped to S-zero. The teacups were placed silently on the bar. Somebody turned off the hissing um (it always reminded TMC of the first 70cm, converter he ever built, he was wont to say).

Old Fangler said he would gird his loins even though this was a term incapable of precise definition. But he did take a deep breath before he launched into a description of his visit to a large conurbation where a lot of metre-wave repeaters had their being. where, in his words, the language was indescribable, things were said that were a disgrace to the callsigns that uttered them, nobody apparently ever attempted to "... check you on the input" to decide if a direct contact were possible so that the repeater could be freed for others to use, where child noises and body music were superimposed on through-repeater conversations — and much else.

"As for the technical merit of the stuff I heard, one chap I was listening to said a halo antenna gave you circular polarization!" After ten minutes of this, Old Fangler took another deep breath and reached for his third cup of tea.

As if stunned almost into silence. Virginibus observed quietly: "[did say the things ought to be abolished, didn't 1?"

"Rubbish!" roared Ethelbald: "That would be giving in to intimidation".

"Well said. Ethelbald...though I've never heard you use such a long word as intimidation before... but you're right, all the same" observed The Man At The Club.

Old Fangler reminded the throng that he was only describing what he had heard when he visited the contribution, but he want on to add: "When I was young nobody, but nobody, would ever scribble on walls but they do today. And some of the stiff you hear through repeaters is in the same category. It's electronic graffiti. Ah well, I got away safely... I was only slightly scathed, praise be".

#### "These CB-ers"

From the back of the crowd in the tea-bar came a gruff comment: "It must be all these CB-ers coming into our hobby."

Rarely did Old Fangler allow himself to become incensed about anything, however dire the provocation. But this time for once he obeyed his instinct. Very slowly he said:

"I don't know who made that remark . . . I didn't recognise the voice as being one of our Friday night 70 centimetre netters. So come forward and say that again — and identify yourself".

The silence that ensued reminded everyone of the rare occasion on the 70cm, net when Next-Man-In forgot his turn. No one spoke.

"So you won't talk, huh?" said Virginibus, recalling a phrase he had heard on the telly during one of those predictable Western

Whoever had made the remark about CB-ers wouldn't talk. Old Fangler did:

"1c." she quite clear that CB-ers have done a lot of good to our hobby. They come to it with experience of how to use a microphone. And you've got at least a dozen of them around you now, chaps, all of them as good as the next club member even if they've not been in amateur radio quite so long. They've sloughed off those CB habbis like "the personal" or saying "You are Radio Five" when they mean 'Readability Five'. And there are going to be many thousands more of them coming into amateur radioover the next few years. We want 'em with us. They'll help keep this club ailve".

Old Fangler had clearly scored a goal, and the sound that arose from the crowd around him reminded him of that collective "... RAY!" which emerges from the TV box when a soccer star hits one into the net.

Said Highly Technical Gent: "With due respect, Mister Chairperson, I think the time base is nearing the end of its travel. Hadn't we better all go home?"

"But we haven't heard Old Fangler finish his piece about repeaters!" complained The Man At The Club.

Old Fangler said he couldn't finish his piece about repeaters that night, but might if asked to dissertate further as a later meeting.

Punctuating the chorus of assent, he allowed himself a final: "On away with this thought in your leads, chaps: repeats like motor cars or atomic fission are marvellous. They're here you can't dishievent them. It's the way they're used that counts. May we leave it at that for the time being? GN OMs all." And he disappeared into the darkness of the night.

#### MEMORY LANE

SOME PERSONAL REMINISCENCES OF THE FORTIES AND FIFTIES

N. A. S. FITCH, G3FPK

#### Early Awakenings

MY first awareness of "the wireless" occurred in the 1930s while twas still in short trousers. Every family had someone who "knew all about wireless", and in our sit was Uncle Will. Designs for wireless sets were abundant in the hobby magazines of the period, so my father, assisted by Uncle Will, bought the plans for and built the famous Scott-Taggart ST-400. This was a beautiful set built on a stoust, stained and polished, plywood baseboard. It had an ebonite front panel, the main features of which were the two slow-motion turning condensers. It had a hinged phywood lid which you raised to get at the works. The wiring was all warnished, cotton-covered [6] gauge copper neady laid out; just like a circuit diagram — all ruts at right angles and no point-to-point wiring. Components labelled "Crid Leak" were clipped into things similar to 1½-inch fuse holders and almost all the resistors were at least two inches long.

The large moving iron loudspeaker was housed below the main set behind a fancy piece of 'speaker cloth and an intricate fretwork cut-out fashioned by father. The valve filaments were powered from an accumulator which had to be recharged once a week at a local wireless shop called Trumbles. In the district however, other entrepreneurs had set up their own accumulator charging businesses in garden sheds in competition. HT voltage was eventually supplied from a battery eliminator which had tappings for screen grids and grid bias voltages. This set gave reliable service into the early part of World War II but was eventually ruined when I had the bright idea to feed the filaments via the mains. I had a large Meccano collection including an electric motor and a mains transformer to work it; I figured it would be all right to supply the filaments with a few volts of AC to do away with the messy old accumulator. Unfortunately, they did not appreciate the assault of some six volts of AC!

I can well recall my father and Uncle Will, fiddling about with the ST-400. Such expressions as, "Will's got a foreigner", and "Somebody's oscillating", come to mind. Stations use of a Athlone and Huizen were sought after, requiring adrort use of the reaction' control. Beauss the console cabinet took up too much floor space, the poor thing was sort of beheaded, the lower half being discarded leaving about a one foot high top bit with the works; a separate moving coil speaker in a smaller cabinet was then used. When we moved in 1996, the remnants of the old ST-400 were thrown out but some valves were kept as museum prices along with those fine slow motion tuning condensers.

#### Early Hi-Fi

During the war, I discovered I liked classical music, We did have a very ancient, home-made gramophone with clockwork motor and horn-type sound box made out of cleverly curved plywood, complete with doors at the end which were used to control the volume. My friends all had electric gramophones so I decided to build an amplifier. Miniscule wages precluded buying any commercial record playing gear, so everything had to be home-made, even the pick-up at one stage. I was told that a valve called a PX4 was the thing for real AF quality so I built an amplifier using one. These were in short supply and, since they could be used for transmitting purposes, we had to apply to buy them with a special form saying what they were to be used for! guess this was my first practical bit of dabbling in what we now call electronics. I used Sowerby's charts to design a suitable mains transformer on the core of a defunct component. However, when I switched it on, it began to smoke and pong so I gave up.

#### Wartime Bargains

We lived in north-east London then, and on Saturday mornings there was a ramshackle market which Unde Will referred to as "The Waste", in the Kingsland Road in the Shoreditch area of the city. Some of the stalk were devoted to electrical and wireless paraphermalia with everything from dubious universal mains radios to the oor of ancient components used in the ST-400. Most of these bits cost only a few old pennies, with valves like MH4 triodes and EM80 tuning indicators going for a shilling to half-acrown. There were some smaching bargains though, like a three-gang tuning condenser complete with dial and backlash free geared tuning mechanism, and three waveband coils set with band change switch for the equivalent of 15p. Such bargains were usually the result of a small firm clearing out a line of components for cancelled projects due to their having landed a lucrative military order.

#### The Lease-Lend Era

March 11, 1941 was a significant date in that U.S. President Frankiyn D. Rooverly signed the Leave-Lend Act. On result of this was that large amounts of radio valves in real little boxes, bearing "JABN" legends, began to turn up on the shelves of radio dealers. Strange little objects like 6V6s in metal envelopes appeared. Not long afterwards, a local department store was selling some very handsome three wave-band radio sets with the unheard-of-man Rutland. They featured a push-pull 6V6 output stage and ten inch loudspeaker. The cabinet was venered and looked very posh, even though the main wood was glued-up offcuts; a typical example of the warrium, make-do-and-mend approach. It was very strong and survived unscathed, apart from a few flying glass scratches, when blast from a V1 "Doodlebug" severely damaged the house in June 1944.

#### Amateur Radio Discovered

It was when tuning around the short wave band on the Rutland that I happened upon amateur radio operation from the South that I happened upon amateur radio operation from the South American continent. One call I well remember is LU6AJ. Towards the end of the war, I stopped buying the Meccano Magazune and instead took Wireless World, while Uncle Will brough round the odd copy of Practical Wireless. I became a keen short wave listener during 1946 when I was working in the Victoria district of London. I discovered the Short Wave Listener.



"No, no, no - I said a BALUN!"

on the station bookstall and saw the office was just down the road in Victoria Street. Older readers will remember it was a twin publication of Shart Wave Magazine

By now I had decided I wanted to be a proper radio amateur so I bought the RSGB's "The Amateur Radio Handbook" and the companion "Radio Handbook Supplement", priced at 3s. 6d. and 2s. 6d. respectively. I still have these gems which are in very good condition, even though the wartime paper is getting a bit pink around the edges. The first edition of the Handbook came out in the winter of 1938 with a printing of 8,000 copies in two printings. The second edition appeared in July 1940 and there were twelve printings. In all, 189,500 copies were sold and 105,000 copies of the Supplement in its five printings. It was indeed a fortuitous stroke of luck for the RSGB that there was no other textbook which covered practical short wave techniques so uscfully.

#### The Spoils of War

The decade or so after hostilities ceased was a glorious period for anyone interested in radio. Vast quantities of military surplus was released and shops flogging the stuff popped up all over the realm, principally in the West-ish end of London, at first. Shops like Radio Clearance and Proops Bros. (The Walk Around Shop) in the Tottenham Court Road; the Radio and Electrical Mart in the Portobello Road; Henry's in the Harrow Road, and Charles Britain Radio in St. Martin's Lane come to mind. Elsewhere there were such as H.P Radio Services in Liverpool: H. Whitaker (G3SJ) in Burnley: Chas. H. Young (G2AK) in Sheffield, and Clydesdale Supply Co. in Glasgow

This surplus was mostly acquired at Government auctions and the lots could be curiously grouped. This explains why there were sometimes goods on sale in the radio shops which were not much to do with radio at all, like mess tins, articles of clothing, etc. The dealers who bought all this stuff were aware of the value of items like BC-348 receivers and T-1154 transmitters, but they had less. or no, idea of the potential value of some of the peripheral sear. Consequently, ex-services types who had worked with it often picked up some marvellous bargains. To illustrate this, a friend of mine saw a hefty Variac in a shop window with a £5 price tag on it. He asked the assistant if he was prepared to haggle, saying he only really wanted the "nice wheel thing on top!" The chap then said. "O.K. mate. A guid all right?"

That incident took place in Lisle Street, near Leicester Square, a rather curious area. On Saturday afternoons, I often cycled there with school friends from the past to browse around the various radio shops. The street was peopled by such as us looking for radio bargains while in dingy shop doorways other blokes were striking rather different bargains with the local harlots!

The various radio magazines of the period devoted a deal of space to the short wave listeners and featured numerous articles on making preselectors, crystal calibrators and all kinds of accessories for the budding radio amateur. Consequently, the Saturday bicycle trips resulted in the acquisition of many cheap components. These included one-milliamp meters for five shillings, EF54 and 6AC7 valves for about the same sum, small trimmer capacitors, large transmitting ones, transformers and oilfilled chokes, all first-class products made to stringent military specifications. The larger items, such as specialised VHF receivers with dozens of EF50s and strange tuning mechanisms, were humped back home on public transport, to be dismantled for components. I remember a friend and me buying a large "R-something-or-other" for a fiver and which kept us in components for these magazine projects for years.

One of the more outstanding items of the era was the American BC-453 receiver, later christened, "The Q-Fiver". It tuned from 190 to 550 kHz, I think, and had an 85 kHz IF. The IF transformers were interesting as the coupling between the primary and secondary coils could be varied. This was achieved mechanically by pulling a projecting plunger up and down. A BC-453 tacked on to the 455-465 kHz IF strip of a modest receiver turned it into a marvellously selective double superhet. Other



Following the recent receivership of Scopex Instruments Ltd. a new company, Scopex Electronics Ltd., has been formed. Here, Mrs. Elsie Roberts hands over the first of the new company's Scopes 14D15 double-beam oscilloscope to General Manager Mr. A. R. Morrison. to whom she is Production Director. Mr. Morrison was Manufacturing Director of the old firm of Scopes Instruments Ltd. Scopex Electronics Ltd. are at 63-65 High Street, Skiptun, North Yorkshire. (Tel: 0756-69511).

super bargains were the Wilcox-Gay driver units for the transmitting fraternity, various models of the AR88, BC-342 and BC-348 receivers, prop pitch and cowl gill motors for use as antenna rotators, and the superb BC-221 frequency meter with its book of calibration figures. Many used BC-221s as VFOs for their

#### The Good Old Days?

These were indeed haleyon days and, looking back, I reckon that the young amateur radio enthusiast in the immediate postwar years got a much better appreciation of the hobby than do his or her contemporaries in the 1980s. The majority had to study hard for their licences - the R.A.E. was a proper written examination then - and had usually spent several years as short wave listeners. Consequently, by the time they got their licences. they had a very good background of operating procedures. The Morse test was part of the examination and, once you had your ticket, there was the mandatory first year on CW at twenty-five watts input.

Until the British made commercial amateur radio equipment appeared from companies like KW Electronics, most gear was either home-made or personally modified surplus. It was basically much simpler, being AM and CW, so we knew how to service it. By contrast today, few seem either able or willing to attempt any repairs or electrical maintenance on their complex "black boxes" for fear of doing irreparable damage to micro-processor or synthesiser circuits. This has led to the allegation that the great majority of today's radio amateurs are mere appliance operators who simply buy transceivers and accessories, including antennas, plug them all together and switch on, with little idea of procedures at all. Fortunately it does seem that an increasing number of amateurs are becoming keen on using more basic and simple equipment as evidenced by the popularity of the ORP movement and the "Kitchen Table Technology" articles by G3RJV in Short Wave Magazine. So, maybe there is hope yet!

What happened to all my 1940s and 1950s junk, did you ask? Well, I still have cupboards full of it, including hundreds of valves like SP41s, EF50s, 7Q7s, 1625s, etc. It is most unlikely that any of it will ever be used; it is a manifestation of the squirrel-like mentality of most of us, I suppose.

£52.90 £66.70 £113.85 £169.05

#### STEPHENS-JAMES LTD. 47 WARRINGTON ROAD, LEIGH, LANCS. WN7 3EA

Telephone (0942) 676790 Turn at the Greyhound Motel on the A580 (East Lancs, Road) ANTENNAC

LANCASHIRE & THE NORTH WEST'S LEADING RETAILER IN AMATEUR RADIO 20 YEARS SERVING THE AMATEUR'S BY AMATEURS SPECIALISING ONLY IN AMATEUR

RADIO FOLIPMENT 24 HOUR MAIL ORDER SERVI

Hy-Gain 12 AVO 3 Band Vertical



The TS930S latest transceiver from Trio Price: £1.150 inc. VAT.



TRIO TS430's £752.00

TW4000A

£469.00



We are proud to introduce the VHF/UHF communica-tions receiver we have all been waiting for iA glance at the brief specification will tell you why the new AR2001

the bind specification will refl you why the new AR2001 receiver a going to take the latered by storm # Continuous coverage 25-550MHz (no gass).

\*\*Receiver modes of AM (for VHPRUHF arrivand), FM narrow (for emateur radio, C8, business radio) and FM wide (for broadcast and TV FM).

\*\*Digital display of frequency mode and memory.

channel

\* Memory channels which store frequency and mode

\* Full range of scan feelibles

The performance of the AR2001 sets new standards

Gene are the complaints of "deaf receives The

AR2001 has typical sensitivity of 0.2 microvitis for

18(8) SINAD on PM (#) across the entire 25.550MHz.

Finally the AR2001 is small, light weight, and powered from any 12V do source, so it can be used at home, in the car boat or aircraft, and whilst out portable. £325.00



#### J.R.C. NRD515D

General coverage receiver 100 KHz to 30 MHz fully synthesized Digital residual PLL synthesized with rotary type encoder pass band tuning - modular cor

NSD515 TRANSMITTER & AC PSU £1.371 00 NEW 96 CHANNEL MEMORY UNIT J.R C JST 100HF TRANSCEIVER + AcPSU £1, 147 50

505	DATONG PRODUCTS PCI General Coverage C Low Frequency Conver FL1 Frequency Audio F FL2Muth Mode Audio F Automatic FR Speech C RF Speech C lipper P C D70Morse Tutor AD370Active Antenna AD270Active Antenna AM Converter

**TRIO R600 RECEIVER** £263.00



TRIO R2000 RECEIVER £421 00 VHF CONVERTER, £113.00 Covers 118-174MHz



TRIO TS830S HF SSB TRANSCEIVER £731.00

As the North West's only official Trio stockist we carry the full Trio range of equipment and accessories. Full service facilities. Send s a e for up-to-dete infor

DATONG PRODUCTS	
PCI General Coverage Converter	£137.42
Low Frequency Converter	£29.90
FL1Frequency Audio Filter	£79.35
FI 2 Multi Morie Audio Filter	£89.70
Automatic FR Speech Clipper	€82.80
RF Speech Clipper P C Board only	£29 90
D70Morse Tutor	£56.35
AD370Active Antenna (outdoor)	£64.40
AD270Active Antenna (indoor)	£47 15
2M Converter	£39 67
Keyboard Morse Sender	€ 137 42
ANTENNA ROTATORS	
DB7500X	£126.45
DR7500R	£139 00
D87600X	£181.80
	£ 196.00
UH7000H	2.5000
KENPRO	
KRACOC	£118.45

KR600RC		٠	E 167.90
Station Accessones			
Welz SP200PWR/SW8 Meter			£76.00
SP300			£106.00
SP400			£75.00
SPIDY			£28 50
SP15M			£39.00
SP45M			£55.00
Weltz AC38 Antenna Tuner			£69 00
Global SWL AT 1000 Tuner			£39.95
SW826			£12.75
HK 708 Morse Keys			£13.50
Diawa 2 way Ant Switch .			£13.95
SWL2way Ant Switch			£4 75
V22 way Ant Switch			€6.00
V33 way Ant Switch	 		£10.00
V44 way Ant Switch	 		£11.00
DL50 500hm 50watt D Load			€6.50
DL300 500hm 300 watt D Load			£24 95
DL600 500hm 600watt D Load			£29 50
KX3SWL Antenna Tuner			£42.50

DRAKE				
MN75 Antenna Tuner				£174.8
MN27002KW Antenna Tuner				£235.0
TV3300 Low Pass Fifter				£27.8
Full range of Drake accesso	ries	Avail	able	to order
G Whip Mobile Antennas				
Microwava Modules, FDK, a available, including I C.S I			quip	ment als

12AVQ 3Band Vertical 14AVQ 3WB 4Band Vertical 18AVT/WB 5Band Vertical 11AWA 32B Tribander Baam 1143WA 33B Tribander Baam 1143WA 3B Tribander Beam 1143WA 3B Tribander Beam 1143WA 3B Tribander Beam 1143WA 3B Tribander Beam 1209BA 5Element 20h Beam Explorer 14 Tribander		£52.90 £66 70 £113 85 £189 05 £274.85 £202.40 £396 75 £396.00 £325 00
Mini Products HQ   Minibeam 10-15-20m C4 3Band Vertical	٠	£169 00 £59 00
HB33N Triband Minibeam HB33S P 3EL Tribander HB34C SEL Tribander HB35C SEL Tribander HB35T SEL Tribander MV3BH 3Band Vernical MV4BH 4Band Verrical MV5BH 5Band Vervical TE214 14Element Zm Beam		£172.50 £169.50 £230.00 £231.50 £222.90 £283.95 £278.50 £46.96 £59.95 £99.00 £74.40
MtV20H with Barkel Ke		

HB33SP 3ELTribander		£231 5
HB34D 4 ELTnbander		€222.9
HB35C SELTobander		£283.9
HB35T 5EL Tribander .		£278.5
MV3BH 3Band Vertical		£45 9
MV48H 4Band Vertical .		£59 9
MV5BH 5Band Vertical .		699.0
TE21414Element 2m Beam		£74.4
MV38H with Badral Kit		£69 0
G4MH		
10-15-20m Minibeam .		688.00
TONNA		
4Element 2m Yaqi		£14.9
9Element 2m Yaqı		£17.7
17 Element 2m Yagi		€37 6
19 Flement 432MHz Yaqu .		€20.7
21 Element 432MHz Yagı		£ 29.6
Weiz Durnond Antennes		
DP CP5Vertical		£115 0
KB105Vertical ,		E79 O
DP CP4 Vertical		0 683
Hokasın		
1/4 wave 2m Whip mobile		E7 7
5/8 wave 2m Whip mobile .		£9 0
7/8 wave 2m Whip mobile		£13.7
5/8 wave Base Station antenna		£15.5
GPV-52m Base Station Co Linear		£33.9
GPV 770cm Base Station Co Linear		£29.0
GPV 720 144/432 MHz dual base stat	ion	£33.9
GDX250-480MHz Discone antenna		£45.5
JAYBEAM		
LW5 5EI2mYagi		£14.3
LW8 8EI2m Yaqı		£17 8
LWIO 10El 2m Yequ		£24.1
LW1616EI2m Yaqı		£35.0
PBM 10 10El Parabeam		£44.8

	GPV 720 144/432 MHz dual bar		£33.90
	GDX250-480MHz Discone an	tenna	 £45.50
	JAYBEAM		
	LW5 5EI2mYagi		£14.37
	LW8 8EI 2m Yagi		£17 82
	LW1010El2mYegi		£24.15
	LW1616El2mYagi		E35.08
	PBM 10 10El Parabeam		£44.85
	PBM1414El Parabeam .		£55 78
	C5/2m 2m Co-Linear .		£54.63
	D5/2m Double 5Element Slot 1	ragi .	£25.30
	DB/2m Double 8 Blement Slot 1	Yagı	 £34.50
	Q4/2m 4Element 2m Quad		£29 33
	Q6/2m 6Element 2m Quad		£39.10
	Q8/2m BElement 2m Quad		£44.85
	CB/70cm 432MHz Co Linear		£62.00
	D8/70cm Double 8Slot Yagı		 £25 88
	PBM 18/70cm 18El Parabeam		£32.20
	PBM 24/70cm 24El Parabeam		£42.55
	LW2424El folded dipole		£27 00
	M8M2828EI multibeam		£2128
	MBM4848El multibeam		£35 65
	MBM8888EI multibeam		£48.88
	BXY/70Crossed 8Yaqı		£42.65
	12XY/7012El Crossed Yaqu		£52.90
	5XY/2m Crossed 8EIYagi		£28 18
	8XY/2m Crossed 8EI Vagi		£35 65
	10XY/2m Crossed 10EI Yagi		£46 00
_	- 01		



#### AIRCRAFT BAND RECEIVER £159.40 inc. VAT

SPECIFICATION Erequency range, 110 to 138MHz i.e. all NAV/COM channels

channels Number of channels 1040 (25KHz steps) Sensitivity Better than 0.75 microvolts 10tB /SN Memory channels 100 (10 banks of 10) Memories can be scanned automatically or selected manually. Power required 12V do negative earth 300mA typical (Display can be switched off to reduce consumption when operating portable). Size 160'x 45'x 130mm. Weight approx 1Kg including memory backup batteries)

# **CLUBS ROUNDUP**

# By "Club Secretary"

This month, beginning a new volume of the Magazine, seems as good a time as any to ask all club secretaries to check the Panel to see their details are correctly recorded; or, if you don't report your club's activities, do at least send us a note of the needful—if you don't want it published, says, oh, ut at least be sure we have enough on file to be able to pass on to you any newcomers who may be looking for your club.

### The Pile. A - Z

Abergavenny & Nevill Hall foregather in the room above Male Ward 2, Pen-y-Fal Hospital, Abergavenny every Thursday evening. They also are a local R.A.E. centre and run a class at Nevill Hall Hospital, in the Seminar Room.

Acton, Brentford & Chiswick will be listening to G3XPC talking of more experiences in DX countries, on March 20 at Chiswick Town Hall; this is the talk that was postponed from October last year.

At Axe Vale the headquarters are at the "Cavalier Inn", West Street, Axminster, just west of the parish church on the A35; it is there on March 2 that they will have a talk by G3RSJ on static protection for ICs.

Bangor have the first Friday in the month at the Sands Hotel, Bangor, the March meeting will be on the subject of radiocontrolled models. All being well, the speaker will be local expert Des. O'Neill, but if he is unable to make it, his place will be taken by GlidHM who is said to be also a local expert!

Alternate Wednesdays is the form at Bath, the venue being the "Englishcombe Inn", Englishcombe, on alternate Wednesdays from January 11. They make a point of stressing the welcome to newcomers and visitors. On a different tack, the new PRO wans to know about how to present us the information—just follow the instructions! Seriously, be sure you have the name and address details right for the Panel, the details of the Hq address, and a note of the dates; and recall that, for instance, you are writing in January for the March issue. Deadline date is to arrive on publication date of the previous month's issue; this year this means January 72, publication date of the February issue. If you miss the deadline, the letter is kept and as much of it as possible used the following month.

Belfast College of Technology has its club room in the lecture theatre, Room B10, Millfield Complex, and is open to the public. March 28 sees G18RKC telling the secrets of how to get on RTTY with the ZX81 computer.

March 20 is the time to check performance of your rig, with test gear to be brought to the meeting; this is at St. Mark's Church Hall, starting at 8.30 p.m. for Biggin Hill.

Hall, starting at 8.309, in. 100 aggin rink.

At Bishops Stortford the formal meeting is on the third Monday of the month at the British Legion club, Windhill; there is also an informal, held on the first Thursday of each month, at the "Nag's Head", on the Al 20 road heading east out of town.

Further along that same A 120 and we find Braintree, where the locals have a place at the Community Centre, in Victoria Street, next to the bus station, in the centre of the town, the booking being for the first and third Monday; March 5 is a talk on propagation and on 19th G4PQ talks about D7F hunting.

South now, to Brighton, where the Hq is now the Seven Furlongs Bar of Brighton Racecourse, at the northerly end of the Grandstand complex. Contact the Hon. Sec. for more details.

Bromsgrove A.R.C. foregather every second Friday of the month at Avoncroft Arts Centre; more details from the Hon. Sec. - see Panel for his details.

Bromsgrove A.R.S. is a newer group, who seem to be rather keen on special-event stations; they have the second Tuesday in each month at Rigby Lane School, Rigby Lane, Bromsgrove. Depails, again, from the Hon, Sec. — see Panel.

Detais, again, from the floir, see.—See Faint:
At Bury the members will be treated on March 13 to a talk on
the "Fabrication of Integrated Circuits", by G4EXK; however,
you can find the gang on any Tuesday evening at Mosses
Community Centre, Cecil Street, Bury.

At Cheltenham the group is to be found at the Stanton Room, Charlton Kings Library, Cheltenham; for the other details we must refer you to the Hon. Sec. — see Panel for his details.

The Cheshunt club seems to be a thriving concern, and can be found at Church Room, Church Lane, Wormley, near Cheshunt. March 7 is a junk sale, and on March 21 they have the GBPI Repeater Group lads coming along to do their talk. On the intermediate Wednesdays, they have natter sessions, so "any Wednesday evening" sums it up.

The first Tuesday and the third Thursday are the dates for the Chichester gang. The Hq address is at the Fernleigh Centre, 40 North Street, Chichester, and on March 16 they will be in the Long Room, for a talk by John Outram on signal processing of microwave radars systems. The informal evening on March 15 is in the Green Room and, looking ahead, it is back to the Long Room for the AGM on April 3.

Deadlines for "Clubs" for the next three months— April issue—February 24th

May issue—March 30th June issue—April 27th July issue—May 25th

Please he sure to note these dates!

Colchester Institute, Sheepen Road, is the venue for Colchester club activities; March 8 is a film evening, and on 22nd they have a talk "Marconi — the Man and his Work, Part 2". J. Stanley Word Milbe the speaker.

The Corrish club Arel, for the moment, foregathering each month at the Church Hall, Treleigh, on the old Redruth by-pass. This gives March 1, for G4PEM to give a talk on commercial international communications and, looking on a month, there is the AGM. If you have not been to a club meeting before, we suggest you check with the Hon. Sec. — see Panel — in case they have been able to return to their old venue.

Now Crawley; here we must refer you to the Hon. Sec. at the address given in the Panel, as the details on the March meetings are not to hand. However, we can say that the venue is Trimity United Reformed Church Hall, Ifield, Crawley.

Crystal Palace report with regret, the death of their member, GMIR. Eric Ycomanson, who apart from his activity in the national sense with RSGB— he was President in 1965— and BARTG, was a committee member of the club from its outset, such a stalwart will be very much missed. To turn to the club itself, they have March 17 for a taik on RSGB services to the radio amatter by John Melson, G4FRX, at All Saints Parish Room, Upper Norwood, SEI9. This is at the junction of Beulah Hill and Church Road, opposite the IBA mast.

We now turn to Dartford Heath D/F; the main interest here, of course, is D/F hunting, but they also have informal gatherings. For details, we refer you to the Hon. Sec. — see Panel for the details.

The **Derby** crowd have a new-look committee—for about the first time since the war, they have a committee not including GCCVV, who this year has decided to stand down as Treasurer. Find the club at 119 Green Lane, Derby, on any Wednesday evening; March 7 is a junk sale, and 44th a natter night. March 21

Sec \_ see Panel

is the AGM, and on 28th they have a talk on Royal Navy communications by Lt. Alderson of the local RN Careers Office. Derwentside continue in the R.A.F.A. Hu. Sherburn Terrace. Consett, every Monday at 7.30 p.m. More details from the Hon.

else?) on March 26 at the Scout Hu in the town. In more general terms, they have the second and fourth Mondays as a regular

Droitwich are entertaining G3RIV for a talk on ORP (what

At Dudley the booking is for the second and fourth Tuesdays; the venue is the Central Library, March 13 is down for the rescheduled talk on BBC Outside Broadcasting by Joe Jacobs, and on March 28 G3ZPF will give his chat "DX-ing from an Impossible QTH"

March 1 is the date when the East Kent club will be hearing from G3ROO, his topic being ORP working. This one, we assume, is at Cabin Centre, Kings Road, Herne Bay, where the club have the first and third Thursdays. Looking forward to August next, they have a mobile rally in the pipeline - more details will be released later

It's the second and fourth Thursdays for Edgware, at 145 Orange Hill Road, Burnt Oak, Edgware, Incidentally, we note from the Edgware newsletter that they export Hon, Secs.; G3GC is the incumbent at Yeovil - which we knew about - and G3VW is in office at Axe Vale - which we didn't! However, we still hope someone down there will tell us, sometime!

Exeter's meeting on March 12 will be a talk "Static and Chios" by G3RSJ, As usual, this will be at the Community Centre, St. David's Hill. Exeter.

Turning to Fylde we find they have settled in their place at the Kite Club, Blackpool Airport; March 6 is a talk on the changes electronics have made to air-traffic control, to be given by J. Jefferson, Senior Air Traffic Controller, Blackpool Airport. March 20 is down for a talk by G3AEJ on the construction of Top Band D/F gear, with G8GG also in the act.

March 18 is the date given for the monthly meeting of the Glenrothes club, at Provosts Land, Leslie, Fife, Scotland. We understand they also meet informally every Wednesday evening.

The G-ORP Club come next, and this must be the one for those interested either in QRP operating or the home-brew of amateur radio gear. All the details from the Hon. Sec. - see Panel.

Greater Peterborough will be at Southfields Junior School, Stanground, Peterborough, on March 22 for a talk on submarine radio by G4SOB.

The Great Yarmouth club seems to have benefited from the change of venue: they now have their Ho at the STC Sports and Social club in Beevor Road, South Denes. For March the dates are 1st, 15th, and 29th - in other words alternate Thursdays. At the time of their letter the committee were still sorting through the programme so no doubt a call to the Hon. Sec. will tell you what's what - he is in the appropriate slot in the Panel.

At Harrow the local Arts Centre in High Road, Harrow Weald. is the place, the meetings being either in the Roxeth or Belmont Rooms, every Friday. In general the arrangements are to alternate with informal and formal meetings, the latter with talks, films and so forth; they also play D/F and other activities

Quite a complicated set-up at Hastings; the main meetings are on the third Wednesday at West Hill Community Centre, with March 21 the AGM, Additional meetings are at Ashdown Farm Community Centre and include the other Wednesdays, mainly on micros, with Tuesdays for Morse, Thursdays for R.A.E., and Fridays for chat nights. More details from the Hon. Sec. - see Panel.

Havering has a new Hon, Sec. - see Panel - and he reports to say the club is still to be found at Fairkytes Arts Centre, Billet Lane, Hornchurch. March 7 and 21 are informal; March 14 is a surplus equipment and junk sale (is there a difference?) and on March 28 Miss Y. Tomlinson will present a slide show on Hot Air

Hereford will have a new Hon. Sec. by the time you get to read this. However the March doings are already firm, with G3RJV



Club. GM4GRC/GM3ULG. The club meets on Wednesdays at 7.30 n.m. and on the third Sunday evening of the month at Provosts Land, Leslie. Fife, and visitors are always welcomed,

doing his ORP talk on 2nd, and the informal on 16th. Both are at the County Control, Civil Defence Hg, Gaol Street, Hereford,

On to Horndean where they gather on the first Monday of each month at the Merchistour, Hall, London Road, for an evening which starts with the business, goes on to a talk or whatever, and ends for most members in the bar. Membership is limited to seventy because of the size of the Hq, but they still have a few vacancies for anyone interested. On March 5 G4RLE is the speaker and his topic the operation of special-event stations.

The Hornsea group are based on The Mill, Atwick Road. Hornsea N. Humberside, every Wednesday evening, From past form the programme alternates between informals and the more academic events, such as talks, films or whatever. More details from the Hon. Sec. - see Panel.

Inswich now: they are based on the "Rose and Crown" at the junction of Bramford Road and the A45 Norwich Road, where on March 14 there is a lecture on the Talking Books for the Blind Service; and on March 28 comes the Constructors' Contest.

On the Isle of Man you look for the Keppel Hotel at Creg-ny-Baa, on Mondays. Various special activities are in the pipeline, for Jurby Day, and an entry in the CO WW Contest; and the Annual Dinner is on March 10. All the details from the Hon. Sec. - see

On March 14 the Jersey crowd will be at the Communicare Centre, St. Breiade, for a double bill; first the ARRL "World of Amateur Radio" and then the "Two Pioneers of Radio, G2DX and G6CJ" on Video.

March 14 is down for Lincoln to get the talk "Amateur Radio on a Shoestring" by G3RJV, and on 28th an activity night with details to be provided for the AGM. March 7 and 21 are CW/R.A.E. nights, and the venue is the City Engineers' Club, Central Depot, Waterside South, Lincoln.

Now Midland, and that means 294A Broad Street, opposite Birmingham Repertory Theatre. The main meeting on March 20 is an equipment demonstration by Dewsbury Electronics. We understand they are also there for construction on Mondays, not to mention Morse and natters on Wednesday evenings.

Mid-Sussex have their corporate being at Marle Place, Levlands Road, Burgess Hill - for the details and dates we have to refer you to the Hon. Sec. - see Panel.

It is the second and fourth Tuesday in each month at Mid-Warwickshire, and the place to find is 61 Emscote Road, Warwick. We note that on March 13 they have a junk sale.

March 7 and 21 are natter nights at Nene Valley; on March 14 they have a copy of the Grafton club video called "The Truth

# Names and Addresses of Club Secretaries reporting in this issue:

ABERGAVENNY: D F. Jones, GW3SSY, 80 Craesonen Parc, Abergavenny, Gwent NP7 6FE. (0873 78674)

ACTON, BRENTFORD & CHISWICK: W. G. Dyer, G3GEH, 188

Gunnersbury Avenue, Acton, London W3. (01-992 3778)

AXE VALE. P. L. Peach, G3GOS, The Firs, Goldsmiths Lane, All Saints,

Avminster, Devon. (Axminster 34259) BANGOR: S. Mackay, GI4OCK, 11 Dellmount Park, Bangor, BT20 4UA

ngor 540491 (Bangor 3409)

BATH, C. Ashley, G4UMN, 57 Stonebridge Drive, Frome, Somerset

BELFAST (College of Technology) J. Barr, G1/CET, 121 Kitchener Street,

Belfast BT12 6LF.

BIGGIN HILL: 1 GIN HILL: 1 Mitchell, G4NSI Westerham TN16 2RT, (Tatsfield 17) Mitchell, G4NSD, Greenway Cottage, Tatsfield, BISHOPS STORTFORD: B. J. Salt, G4ITL, 135 Kingsland, Harlow, Essex

(Harlow (0279) 20478) BRAINTREE Mrs. P. Penny, G6TAF, 13 Newnham Close, Braintree. (0376)

26487)
BIGHTON: N. V. Hewitt, G8JFT, 36 Princes Terrace, Kemptown, Birghton, Susse, BN3 S1S
Birghton, Susse, BN3 Birghton, BN3 Birghton, BN3 Birghton, BN3 Birghton, Word, BN0 D1S
Bromgrow, Words, BN0 D1S

BURY'S Tyldesley, G4TBT, 4Colne Road, Burnley, Lancs (Burnley 24254)
CHELTENHAM Mrs, G. Harmsworth, G6COH, 42 Leckhampton Road,
Chelkenham, Glos (Cheltenham 25162)

CHESHUNT: R. Frisby, G4OAA, 2 Westfield Road, Hoddesdon, Herts. FN1180X CHICHESTER: T. M. Alten, G4FTU, 2 Hillside, West Stoke, Chichester,

Sussex PO18 9BL (West Ashling 463)
COLCHESTER, F. R. Howe, G3FIJ, 29 Kingswood Road, Colchester, 10206

CORNISH J. J. Vinton, G6GKZ, 'Chenton', Alexandra Road, St. Ives,

CORNISH J. J. PHINOS, CREEKZ, LIBERTON, AREASHAR ANDR, St. POS. CORNWILL, (Penzone: PSR) (A. H. The Garrones, Worth, Crawley, W. Sussex RHIO 44T. (Crawley 88264).
CRYSTAL PALACE G. M. C. Stone, G3FZL, 11 Liphook Crescent, London SE23 3BN: 01.099 6469.

DARTFORD HEATH D/F, A R. Burchmore, G4BWV, 49 School Lane, Horton Kirby, Dartford, Kent DA4 9DQ. RBY, Mrs. J. Shardlow, G4EYM, 19 Portreath Drive, Darley Abbey,

DERBY, Mrs. J. Shardlow, GdEYM, 19 Portreath Drive, Darley Abbey, Derby DE3 2B1 (2022 55872)
DERWENTSIDE Mrs. J. Wallis, G1AAJ, 10 Middlewood Road, Lanchester, Durham DH7 0HL
DROITWICH E. G. Taylor, GdHFP, 6 Mariborough Drive, Stourport on-

Severn, Worcs DY13 01H. (S-on-S 3818)
DUDLEY Mrs. C. Wilding, G4SQP, 92 Ravenhill Drive, Codsall,
Wolverhampton, W. Midlands (Codsall \$6361) EAST KENT S Alexander, G6LZG, 66 Downs Road, Canterbury, Kent CT2

EDGWARE H. Drury, G4HMD, 11 Batchworth Lane, Northwood, Middx (Northwood 22776) . G4KXR, 11 Channel Court, Chancel Lane, Pinhoe,

EXETER: R. Tipper, Ge Exeter (Exeter 68065 FYLDE H. Fenlow, G8GG, 5 Cromer Road, St. Annes, Lytham St. Annes,

Lanes FY83HD GLENROTHES: A. Givens, GM3YOR, 41 Veronica Crescent, Kirkcaldy, Fife KY1 2LH. (Kirkcald) 200335)

G-QRP CLUB. Rev. G C Dobbs, G3RJV, 17 Aspen Drive, Chelmsley Wood, Birmingham B37 (021-770.5918) GREATER PETERBOROUGH F Brisley, G4NR J, 27 Lady Lodge Drive,

Orton Longueville, Peterborough, Cambs

GREAT YARMOUTH: A D Besford, G3NHU, 49 Blake Road, Gt. Yarmouth, Norfolk NR30 4LT HARROW- C. D. Friel, G4AUF, 17 Clitheroe Avenue, Harrow, Middx HA2

9UU. (01-868 5002) HASTINGS G. North, G2LL, 7 Fontwell Avenue, Little Common, Bexhill-

on-Sea (Cooden 4645) HAVERING, J. Gibbs, G4UQR, 40 Bridge Avenue, Upminster, Essex RM14 (Upminster 26904)

HEREFORD S Jesson, G4CNY, 181 Kings Acre Road, Hereford. (Hereford 273237

HORNDEAN P Phelos, G6IOV, 152 Cherrytree Avenue, Cowplain, Portsmouth, Hants HORNSEA N A Bedford, G4NHP, 39 Hamilton Road, Bridlington, Yorkshire YO15 3HP

IPSWICH 1 Tootill GilFF 76 Erroroft Road, inswich, Suffolk IP1 6PX (Ipswich 44047)

ISLE OF MAN: Mrs. A. Matthewman, GD4GWQ, 20 Terence Avenue, Douglas, 1 o M. (9624 22295)

JERSEY P. Johnson GJ8KNV, Mon Renos, Fauvie Grauville, Jersey (Jersey 53333)

LINCOLN, Mrs. P. G. Rose, G8VRJ, Pinchbeck Farmhouse, Mill Lane, Sturton-by-Stow, Lincoln LN1 2AS

MIDLAND N Gutteridge, G8BHE, 68 Max Road, Quinton, Birmingham B32 ILB. (021-422 9787) MID-SUSSEX, R Hodge, G4MMI, Corner House, Manor Gardens,

Hurstpierpoint (Hurstpierpoint 83355 MID-WARWICKSHIRE: Mrs. C. Finnis, G4T1L, 37 Stowe Drive, Southam,

Warks CV33 0NZ

NEHE VALLEY L. Parker, G4PLJ, 128 Northampton Road, Wellingborough, Northant NNS 379 NORFOLK P. Forster, G3WVQ, 12 Thor Road, Thorpe St. Andrew, Norwich NR 7015. (Norwich North 5705).

NORTH WAKEFIELD S. Thompson, G4RCH, 3 Harlington Court, Mortey, LS27 0RT 7032-356600)

Morrey, LoZr (BET, 19352-3360609)
PLYMOUTH, C. Stevens, 196 Lipson Roed, Plymouth
PONTEFRACT: R. Tams, G4TCG, 1 West Drive, Chequerfield Estate,
Pontefract, W. Yorks WF8 2RQ
POST OFFICE/RRITISH TELECOM (Midlands): S. Granger, G4NSG, c/o El 2 Brindley House, 101 Newhall Street, Birmingham B3 1BA.

R A I B C: Mrs. F. Woolfey, G3LWY, 9 Rannoch Court, Adelaide Road, Surbiton KT6 4TE. GW4PFC, 67 Ashley Court, St. Asaph, Clwyd, LL17

RHYL: J McCann OPL. (0745 583467) Newman, G2FIX, 74 Victoria Road, Wilton,

SALISBURY A C. A Ne Salisbury, Wilts, SP2 0DY SALOP: Diane Parslow, G6UDB, 1 Willington Close, Little Harlescott Lane,

SALOP: Diane Parslow, GoUDB, 1 Willington Close, Little Pransecou Lane, Shrewsbury SY1 3RH. (0743-62737) SOLTH BRISTOL: L. Baker, G4RZY, 62 Court Farm Road, Whitchurch, Bristol, Avon BS14 0EG SOUTH MANCHESTER D Holland, G3WFT, 32 Woodville Road, Sale,

Greater Manchester (061-973 1837) STOURBRIDGE: M. Davies, G8/TL, 25 Walker Avenue, Quarry Bank, Brierley Hill. (Lye 40/9) SURREY. R. Howells, G4FFY, 7 Betchworth Close, Sutton, Surrey SMI 4NR (01-642 9871)

SUTTON & CHEAM J. Korndorffer, G2DMR, 19 Park Road, Banstead, SWAIR R Hancock Augustine Road, Minster,

ALE: B. Hancock, G4NPM, Leahurst, A. Sheerness, Kent ME12 2NB. (Minister 873147) THANET 1 B Gane, G4NEF, 17 Penshurst Road, Ramsgate, Kent (Thone)

TODMORDEN Ms J Gamble, 283 Halifax Road, Todmorden, Lanes. OL14 55C VALE OF WHITE HORSE 1 White, G3SEK, 52 Abingdon Road,

Abingdon, Berks. (0235 31559) WEST KENT P. Reeve, G4GTN, 2 Court Road, Tunbridge Wells, Kent

nbridge Wells 246891 WESTMORLAND F Burrow, G8BME, Holly Trees, Church Close, Levens, Cumbria. (Sedgwick 60803)

G4OAR, 596 Woodchurch Road, Oxton, RRAL N McLaren, G-Birkenhead (051 608 1377) WORCESTER A. C Lindsay, G4NRD, 11 Durcott Road, Evesham, Worcs WR11 6EQ. (Evesham 41508)

YEOVIL: E. Godfrey, G3GC, Dorset Reach, 60 Chilton Grove, Yeovil, Somerset BA21 4AW (0935 75533)

YORK, K. R. Cass, G3WVO, 4 Heworth Village, York

308. D. Davis, G6YQD, 13 Maple Road, Surbiton, Surrey

about Amateur Radio", and on 28th G4FRX visits to talk about RSGB topics

A change of Hq has taken place at Norfolk; they are now gathering each week at Valley Drive Community Centre, Plumstead Road, Norwich, on Wednesdays. This move knocked the old programme for six, but the committee was at the time of writing busily putting the pieces back together.

March 8 sees a visit to YTV studios for North Wakefield, but otherwise they can be found on Thursdays at Carr Gate Working Men's Club

Plymouth get together every Monday evening, but the Hq has been changed to Hyde Park Junior School, Hyde Park Road, Mutley, Plymouth. More details from the Hon. Sec. - see Panel.

There is a new Hon. Sec. to show against Pontefract; and another change is that they now have every Thursday evening booked at Carleton Community Centre, Pontefract, plus every Monday evening for Morse tuition. For March, informals are on 8th and 22nd; on March 1 there is the Chairman's Quiz night, on 15th the final setting-up for the Components' Fair, and on 29th a talk on aerials by G3HCW

If you work for Post Office/British Telecom in the Midlands you will be interested to hear that there is a club for you, based on Birmingham HPO in Royal Mail Street. For the latest details, telephone 021-643 3258 or 6945, or drop a line to the address in the Panel. Retired members would be welcome too.

R.A.I.B.C. hardly needs to be discussed in detail; it is the one

for the invalid or blind in the hobby. But supporters and reps. who make it all happen are always needed. Details from the Hon. Sec. — see Panel.

Rhyl have an activity night on March 5, tollowed on 19th by an equipment demonstration by G3LEQ; both are at 1st Rhyl Scout Hq. If you don't know where that is, neither do we, so contact the Hon. Sec. — see Panel.

At Salisbury they have the meetings at Grosvenor House, Churchfields Road, and the programme will include fetes, talks, films, demonstrations, competitions and other items; every Tuesday evening fully occupied! Details from Hon. Sec.

Every Thursday it is for Salop unless otherwise stated, it says in the paper; and lol this month we see March 1 as being for the GGCJ Aerial Circus on film, March 15 for a tox hunt, and on 29th a visit to the NEC Exhibition Centre.

South Bristol are at Whitchurch Folk House, East Dundry Road, Whitchurch, every Wednesday evening. March 7 is a talk on AMTOR/ARQ, March 14 a construction night, on 21st an SWL night, and on 28th it's all computers.

At South Manchester the gatherings of the clan are on Fridays at Sale Moor Community Cettre, Norris Road, Sale, plus Monday evenings in the club shack. March 2 is down for a talk on the history of the club by Matt Barnsley, a founder member; March 9 is "The Mysteries of FPM" by GSTYY, March 16 a two-metre fox hunt, March 2 a junk sale (in a larger hall, so a charge to non-members), and on 30 th a talk by Dr. David Yorke.

Stourbridge have moved to Robin Woods Centre, School Street, Stourbridge, and on March 5 have the informal, with the AGM on March 19.

On the first and third Monday, the Surrey club will be gathered on the first floor mess deck at TS Terra Nova, 34 The Waldrons, South Croydon. For more details contact the Hon. Sec. — see Panel.

Sutton & Cheam have their Constructional Contest at Downs Tennis Club, Holland Avenue, near Beimont Hospital, on March 16

Over to Swale now, and here the sad news is that their Hq at Nina's Restaurant suffered a fire over Christmas, so meetings are transferred to the Ivy Leaf Club, Dover Street, Sittingbourne, every Monday. Over the weekend of March 5-7 they also have GBZSRA operational during Festival Week.

Now Thanet, where they have a place in the Grosvenor Club, Grosvenor Place, Margate, on second and fourth Tuesdays. March 13 is a talk on air-tarffic control by G6H3X, and on March 27 the details are, at the time of writing, still to be finalised.

**Todmorden** means the first Monday of the month, at the Queen Hotel, Todmorden, and on March 5 the talk is of satellites and how they stay up there.

March 6 is down for Petra Suckling, G4KGC, to talk about VHF contests to the Vale of White Horse crowd; this is at Landsdown Club, Milton Trading Estate, Abingdon, 7.30 for 8 p.m.

For West Kent, March 9 is a talk on transport communication systems, and on 32rd they have a talk on air traffic control by Slephen Harris, both at the Adult Education Centre, Monson Road, Tumbridge Wells; and there are informals, too, on March 13 and 27, these being at the Drill Hall in Victoria Road, Tumbridge Wells.

A new Hon. Sec. takes over at Westmorland, but we are told that the routine continues as usual to be the second Tuesday in the month at the "Strickland Arms", Sizebergh, near Kendal. In April they have a visit to Heysham Power Station.

Formal meetings of the Wirral club are at Irby Cricket Club on March 14, power supplies by G6ALH, and 28th for a treasure hunt. Informals are on March 7 at "The Albion", New Brighton, and 21st at the Hotel Victoria in Heswall.

The Oddfellows Club in New Street is the place to find Worcester's meeting on March 5, for a talk on DX by G4CNY, while on March 19 they are to be found at the "Old Pheasant", also in New Street, for an informal.

Down to Yeovil, where the meeting place is at the Recreation Centre, Chilton Grove, Yeovil; March 1 is a bring, show, and talk' evening, and on 8th G3MYM will talk about oscillators. G3CC will demonstrate the use of an oscilloscope on 15th, and G3MYM comes back to talk about QRP transmitters. March 29 rounds of fwith a natter niels.

York means the United Services Club, 61 Micklegate, York on any Friday evening; March 9 is down for a computer demo by GAFYE

The 308 Club — named after the room where the founders studied for the R.A.E. — is based on the Coach House, behind St. Mark's Church every Tuesday evening; they hasten to add that though it's painted pink it's not a pub but the Church Hall's Mac et al. (and the standard pink) and the properties of the church Hall Road. Surbition.

### White Rose Rally

The 17th White Rose Amateur Radio Society Rally is to be held at the University of Leeds on April 1st. Doors open at 11 a.m., entrance 50p (children and O.A.P.'s free), free parking. There will be the usual wade range of trade stands offering new and used equipment of all kinds, plus talk-in on 2m. and 70cm. Further information from the Rally Manager, Alan Bramley, G4NDU, (C7HR).

# Au Revoir

Arrival deadline dates for your letters are in the 'box', and should be addressed to your conductor, SHORT WAVE MAGAZINE, 34 High Street, Welwyn, Herts. AL6 9EQ.

### Correction and Addendum

In Part II of "Low-Pass Filters for Attenuating RF Amplifier Harmonics" in the January issue, Table A3 on p. 588 should have the column heading "Wire Size (swg)" changed to read "Wire Size (swg)" changed to read "Wire Size (swg)"; the information in the table is then correct for American readers. For British readers, a corrected Table A3 is given below.

Table A3 (corrected). Maximum Turns for Single-Layer Winding

Тогоз	dai Core	Max	Max No. Close-wound i			irns on core!		
No.	Min 1D (inches)		swg enamelle		led wir	ed wire size		
NO.	(Note 2)	20	22	24	26	28	30	
T37	.200	13	17	22	28	35	42	
T44	.224	15	20	26	32	39	47	
T50	.298	21	27	35	43	53	64	
T68	.360	26	34	43	53	65	78	
T80	.485	36	47	60	73	89	107	
	ns/inch) Note 3)	26	33	41.5	50 3	61	72.5	

- It is recommended that only 90% of the maximum turns be closewound on the core. This provides a space of about 30 degrees between the ends of the winding thereby minimising capacity.
- The minimum inner diameter (Min. ID) is the nominal inner diameter less the tolerance. The ID tolerance for core sizes T37 to T50 is .005 inches; for T68 to T80 it is .010 inches.
- 3. Values of 't' (turns/inch) are from Table 23.1, p. 23.4 of the RSGB Radio Communication Handbook, 5th edition. The reciprocal of this value is used in calculating the maximum number of turns that can be close-wound around the inner circumference of the core.
  - 4. See Table A3, page 588, Short Wave Magazine, January 1984.

# RADIO SHACK'S LATEST GOODIES

Direct-Access Keyboard Tuning of 22,884 Frequencies

Available 15th January, 1984 Covers 88-88 MHz VHF Lo, 144-148 MHz Ham, 106-136 MHz AM Aircraft, 138-144 MHz, 148-174 MHz VHF Hi, 390-450 MHz Ham, 450-470 MHz UHF-Lo, 470-812 MHz UHF-Hi



OUR BEST EVER! 60-Channel Programmable Receiver



£275.00

REARCAT SCANNERS BC-100FB £345.00 Hand held 16 channel programmable

> BC-20/20FB (with air band)



# COLLINS KWM-380 Transceiver



# DRAKE R7A



General Coverage Receiver

TRIO - YAESU - ICOM - FDK - KDK DATONG - HUSTLER - SHURE ASTATIC - Hy-GAIN - TELEX MICROWAVE MODULES - HAL DAVTREND - AVANTI - BENCHER and EVERYTHING ELSE IN AMATEUR RADIO



for Home or Car 50 Public Service and Aircraft Channels Plus 10 FM roadcast Channels

Listen to Aircraft, Hams, VHF Marine and More – Even Your Favourite Standard FM Stations

Reafaire PRO-2003. No crystals to buy — direct kiyboaid entry of 20,584 frequencies. Use the search creat to find new channes. When you find one that sounds interesting solve in memory. Secretarial direct assers accounted sounds interesting solve in memory. Secretarial direct assers accounted sounds solve that is a secretary of the search control. Large easy to read display shows channel semiler. Replacency, nation and mode Board 94/14.0 689 7MHz. This Secretaria is seen to the secretary of the secretary of the secretary Fig. 174 MHz. 2014. All 174 MHz. 2014. All 174 MHz. 2014. But the secretary 184 MHz 



188 BROADHURST GARDENS **RADIO SHACK LTD** LONDON NW6 3AY

est around the corner from West Hampstead Station on the Jubilee Linel Giro Account No. 588 7151 Telephone: 01-624 7174 Telex: 23718



		QUARTZ C	RYSTALS	MADE TO O	ICER CRYSTALS	
OR 2 METRES	STOCK CRYSTALS  £1 98FORONE CRYSTAL £1 74WHE7 RX CRYSTALS	20R MORE PURCHASED CHANNELS IN STOCK	FUNDAMENTALS FREQUENCY RANGE 6 TO 30Hs 30 TO 50Hs 50 TO 10MHs	PRICE C23.00 3rd GV £15.00 Srh GV £10.50 Srh GV	FREQUENCY RANGE T 2100 TO 65.00MHz T 00.00 TO 110.0MHz	PRICE £4.56 £5.10 £7.00
MHz 30FF Hz 30 6 40FF	44 MHz SERES RES 44 APHZ SERES RES 14/15 MHz 20:6 30 PF	RO TO 67, S11, S20 TO S23 RO TO 67, S8 TO S23 & \$32 80 TO 67, S6 TO S23 H \$32	160 TO 999Hz 1 TO 19MHz 1 5 TO 2.9MHz	£7.00 5th. 7ti £10.75 9th GV	8 125.00 TO 150,0MHz	£9.50
RX 29.7800 6.74 TALS 1000 pr or f	12.50 each Wood & Douglas and FDK Mills UT as Aster sent RB13 RB14 RB15		2.5 TO 4 OWHY 4 TO 20MHz 21 TO 20MHz 25 TO 30MHz 25 TO 30MHz	£4.55 £8.50 £8.50	8Y 20 TO 12t DMHz 21O 3 weeks 10 TO 2 DMHz 3TO 4 weeks Other frequencies 8TO 10 weeks ophiad for 30pf load capacitance and overton	es for verles

20004b 459-ht: 10004b; 3.50MH; 5.00MH; 10.00MH; 10.7008H; 10004b; 7.00MH; 10.70MH; 48.00MH; 100.00MH; TOWNER / COMME 10.70MMs F. B. MPU CRYSTALS IN HC18 £2.25 EACH 1790kHz Tepel. 10.245 MHz (for 10.71 F.)

where dependent and the property of the proper ALL PRICES ARE EX. VAT PLEASE ADD 15% P.O. Box 19 Telephone. 01-220 4889 2-9tr Amadow firth (03224) 30500 Ergth Telex 9813221 GECOMS - G (American QUARTSLAS) QuartSLab MARKETING LTD Kent DAS ILH

# **DEWSBURY**

# **ELECTRONICS**



includes an audio visual morse tutor. Features of the CWR610E Code Master are: CW, RTTY (Baudot and ASCIII recept on) CW: 3-40 wpm. Baudot/ASCII: 45 45-500 bauds (se CVF: 3-40 Wpm, abudotrasciii: 44 45-500 dauds iseven st CVF morae practice at 2.30 Wpm. Display characters: 612 characters x 2 pages. Centron cs compatible paralie, interface to: printer output, UHF/VIDEO d'eplay output.

G3ZPF SHOPS HERE e TELEREADER CWR610

£730 94inc. VAT

The TELEBOOR COVINGES has many indicating facilities. On the Section 1997, The Secti sets. 480 characters of transmitting buf

Automatic and manual transmitureceive swatching.

Printer output: Centronics compatible parallel interface for hard copy

Dewsbury Electronics offer a full range of Trio Equipment always in stock We are also stockists of DAIWA-WELTZ-DAVTREND-TASCO TELEREADERS-MICROWAVE MODULES. ICS AMTOR-AEA PRODUCTS-DRAE-BNOS

Dewsbury Electronics, 176 Lower High Street, Stourbridge, West Midlands Telephone: Stourbridge (0384) 390063, Closed Monday, Instant H.P. subject to status, Access, Barclaycard and real money.





12 Volt DC operation. TELEREADER CWHGBUE

TELEBEADER CWRSTO Carriago £2.50 SAÉ FOR FULL DETAILS



The Association is holding its 22nd Annual

# RADIO/ELECTRONICS EXHIBITION

AT PONTINS HOLIDAY VILLAGE AINSDALE, SOUTHPORT

ON SATURDAY, 7th APRIL AND SUNDAY, 8th APRIL 1984

opening at 11.00 a.m. each day

Admission will be £1 per day but lots of 20 or more tickets may be booked in advance from Mike Bainbridge, G4GSY, 7 Rothbury Close, Bury BL8 2TT at a 20% discount by sending the appropriate cash and s.a.e.

Chalets may be booked direct from Pontins 0704 77165 and range from £11+VAT (2-persons) to £31 + VAT (6-persons).

Bar and restaurant facilities will be available during the day while the restaurant will be open for breakfasts and from 1700 to 1900 on the Saturday evening. There will be evening entertainment limited

by the capacity of the entertainment hall. Children's play areas will be available during the

Car Parking will be available at a small charge but please follow all instructions of attendants to avoid congestion

COME ALONG AND ENJOY YOURSELF AT THIS FAMILY WEEK-END EXHIBITION AND MAKE IT A GREAT SUCCESS.

\*\*\*\*\*\*\*\*\*\*\*







# High quality British Yagis to N.B.S.

ANTENNAS

GAIN OPTIMISED FOR MAXIMUM PERFORMANCE

In 1976 the U.S. National Bureau of Sta

published a report under the authorship of Peter P. Viazbicke detailing some nine man-years of work undertaken in the optimisation of Yagi design. Investigation took place on the N.B.S. antenna

ranges at Sterling, Virginia and Table Mountain, rado into the interrelationship between director and reflector lengths, spacing and diameters as well as the effect of the metal diameters as well as the effect of the filteral supporting boom, in order to achieve maximum possible forward gain. MET Yagis have been designed and engineered within the strict ned and engineered with fications of the N.B.S. report.

\* MATERIALS AND CONSTRUCTION

High strength 5mm elements from HE30 aluminium and a 19mm boom combine for low windage and long life. We use 19mm bracing struts on the 14 and 19

atemant 2M Yanis whist aluminium fittings minimise

Low loss 'N' sockets are used on all our antennas for an inherently weatherproof termination. Plug

protection is provided by the silicon grease and

\* EASY ASSEMBLY

All elements are numbered and colour coded for fast assembly so you won't need a tape measure.

\* TILTING MAST CLAMP

Not just any mast clamp! Ours allows the elevation of all our Yagis by up to 20' on a maximum of 2' mast Honzontal, vertical, slant and in the case of crossed. yagis, X configurations are possible The benefit to satellite users is obvious, but if you live in a low obstructed site, filting your antenna can bring a vast improvement in signals. Clamp available separately see accessories.

USER ADJUSTABLE MATCHING All antennas are impedance matched using a gamma match with a PTFE dielectric for low loss. Both the tap

point on the driven element and the coaxial capacit for minimum VSWR and better than 1KW gower handling

\* PROMPT SPARES SERVICE A comprehensive range of spares for our products are read by available from MET and our stockists.

\* BEACON MAPS A wall map of the European 2M or 70 CMS beacons is given free with each antenna supplied. Available

separately. Callers welcome by prior appointment - PLEASE Please allow 14 days for delivery

Drive 70 ame 14.2 484 £33.90 432/19T £46 83 17 File consped 17 Ele king 627 27 432/171 2 M 7 Cle LAMOTT 2.45 m 11 d8d £31.26 14481 8 Fie lens 12 404 CAA AD 144/141 C53 22 6.57 m 14.2 dBd DAAMET 19 Fle 6 File recessed 2.5 m 10.2 dBd 144/RY U.K. P&P on all above is £2.95 7.1 dBd £28.69 3.45 m 9.2 dBd £43.56 UK P&P on above is £5.49 2 in Ground Plane £14.41 + PSP £1.30 + MET ACCESSORIES

£2.25 mc VAT +50p P6P £2.65 inc VAT +20p P6P £0.50 inc VAT +20p P6P Tilting mast-head clamp N-Plug (URB7 or RG213) Beacon Maps 70 CMS or 2M. NEW NON-METALLIC MAST

Polyester reinforced 11/2" diameter. 1.5 metres

complete with fixing clamp RPM 1.5 £17.25 inc VAT +£195 P8 P 3 metres complete with joiner and epoxy resin. RPM3 £34.50 inc VAT +£2.25 P&P

inversal cable boot we supply METALFAYRE

any dissimilar materials problem

'N' SOCKET TERMINATION

12 Kingsdown Road, St. Margarets-at-Cliffe, Dover, Kent CT15 6AZ Telephone 0304 853021

(Enquiries from Dealers and Oversees Distributors welcome)

DEPONIES ---

MAIL ORDER

Bredhursl	-	HIGH ST., HANDCROSS, 0444 400786 RH		AND RE MON FRI. 9 12.3 SAT. 10.00-4	TAIL 30/1.30 5.00
VAESU FT980 1 ICOM IC751 1 ICOM IC755 1 ICOM IC745 1 ICOM IC751 1 ICCM	£ (cfsp) 1150.00 ( -   1265.00 ( - ) 049.00   - ) 839.00   752.00 ( - ) 685.00 ( -   685.00   685.00   638.00   3 555.00   3	2M F M TRANSCRIVERS TRIO TM201A 29W Mobile (COM 16.27¢ 29W Mobile (YAESU F723G 29W Mobile YAESU F723G 29W Mobile FIX Multi 22SX 29W Mobile FIX Multi 22SX 29W Mobile (COM 16.27¢ Handheld (COM 16.27¢ Handheld 2M MULTIMODE TRANSCRIVERS FISIO 15.78¢ 20 Hr 70mBlate	£  cfip  269.00 ( -   299.00 ( ) 289.00 ( ) 289.00 ( ) 287.00 ( ) 299.00 ( ) 299.00 ( ) 299.00 ( )	YAESU FP700 TRIO PS200 TRIO PS250 TRIO PS250 ICOM PS251 ICOM PS251 ICOM PS250 BRAE 4amp £34.00 (-) 12 amp £300 (-) 24 amp £300	E     cBrp    149 50   (1.50)   125.00   (2.50)   115.00   (2.50)   119.00   (2.50)   176.00   (2.50)   176.00   (2.50)   176.00   (2.50)   176.00   (2.50)   179.50     179.50
TRIO TS130V ANTENNA TUNER UNITS ICOM IC-AT500 Auto- ICOM IC-AT100 Auto- TRIO AT250 Auto YAESU FCT57 Auto YAESU FCT57 Auto YAESU FCT57 COLOR High Power	369.00	YAESU F7296 2M fixed ("Yorm option") F7296 2M fixed ("Yorm option") F7296 2M fixed ("Yorm option") F7396 F739 F739 F739 F7390 F7390 F739 Mobile F7390 F7390 F7390 Mobile F7390 F7390 F7390 Mobile YAESU F7390 F7390 Mobile YAESU F7290R Portable	739.00 579.00 433.00 442.00 399.00 315.00	SPEANERS   TRIO   SP230   TS830   S30   TRIO   SP230   TS830   S30   TRIO   SP430   TS430   TRIO   SP20   TS430   TRIO   SP20   TS100   SP20	42.00 (1.50) 29.90 (1.50) 27.14 (1.50) 52.50 (1.50) 14.49 (0.75) 11.15 (0.75)
TRIO AT230 TRIO AT130. YAESU FC700. WELZ AC38 YAESU HRT 7700 Short Wave listening	138.00 (2.00) 95.00 (1.50) 98.90 (1.50) 69.00 (1.50) 46.00 (1.00)	70cm F M. TRANSCEIVERS TRIO TM401A 12W Mobile TRIO TR3500 Handheld YAESU F1708R Handheld ICOM IC4E Handheld	299.00   -   256.00   -   179.00   -	WORLD CLOCKS TRIO HC10 - Digital Globe Clock - LCD readout YAESU OTR 240 - Analogue quartz ANTENNA BITS	69.40 (2.00) 59.00 (2.00) 34.50 (2.00)
TRIO R2000 TRIO VC10VHF Converter for R2000 YAESU FRG77CM with memory YAESU FRG7700 without memory	549.00 (-) 421.00 (-) 113.00 (-) 435.00 (-) 369.00 (-)	70cm MULTIMODE TRANSCEIVERS YAESU FT790R Portable (COM IC490 Mobile	249.00 ( - ) 495.00 ( - )	HI O Babin 1.1 Skw p.e.p W2AU Unadilla 4-1 Balun 7.1 1/42/2/38 MHz Unadilla Traps pair 7.1 MHz Ral Traps—Epoxy par Self Amalgamating Tape 10m x 25mm T piege Polygrop. Dipole centre	9.95 (0.75) 18.99 (1.20) 18.99 (1.20) 8.95 (1.50) 3.80 (0.75) 1.50 (0.30)
YAESU FRT7700 antenna tuner for FRG7700 YAESU FRA7700 active antenna for FRG7700	46.00 (= : 41.80 ( - )	2M/70cm MULTIMODE BASESTATIONS TRIO TS780 YAESU FT726R (2M only fitted)	795.00       739.00	Polyprop Strain Insulators Small ceremic Egg Insulators Large ceramic Egg Insulators 756hm Twin Feeder - Ught duty, per Metre	0.40 (0.10) 0.40 (0.10) 0.50 (0.10) 0.16 (0.04)
TRIO R600  V.H.F. RECEIVERS	299.00   -	ZM/70cm F M TRANSCEIVERS TRIO TW4000A Mobile	469.00 ( - )	300ohm I win Feeder per Metre UR67 Low Loss Coax – 50ohm per Metre UR76 50ohm Coax – Dia 5mm per Metre	0.14 (0.04) 0.60 (0.20) 0.25 (0.06) 0.30 (0.06)
A O R AR2001 25-500 MHz	325.00	TELEREADERS — C.W. & R.T.T.Y. TONO 0 550 TONO 0 9000	299.00 ( - ) 669.00 ( - )	UR70 70ohm Coax per Metre 4mm Polyester Guy Rope Strength 400Kg per Metre	0.18 (0.04)

# TEN-TEC

# Introducing a New no-compromise HF Transceiver

A NEW SERIES WITH NEW FEATURES, NEW PERFORMANCE, AND ALL 9 HF BANDS

'CORSA

CONTINUING THE SUCCESS OF A GREAT RANGE OF TRANSCRIVERS BACKED BY KW SERVICE -At a lower cost the

And now! TEN-TEC

ARGOSY II (with digital readout) is an outstanding performer, 10-80 metres, 100 watts. Write or phone for detaile

Now also available 3 KW + TEN-TEC ATII'e

KW+TEN-TEC 'CORSAIR' HF SSB/CW TRANSCEIVER 10-160 metres including crystals for 3 new Bands. 200 watts input. Full break-in on C.W. Built-in Speech Processor and Noise Blanker. Variable Passband and Notch Filter, AGC for smoother operation.

All Solid-State. AN IMMEDIATE SUCCESS IN U.S.A. (A full range of accessories is available for KW + TEN - TEC equipment)

Other KW units available KW 107 Supermatch KW trap dipole KW traps KW Balup KW antenna switch. Come to KW for all your other amateur radio requirements KW service and quarantee - KW maintains the tradition of service the company is renowned for. Output-transistors unconditionally quaranteed for 12 months. The KW + TEN-TEC units offered above are introduced as a prejude to fully UK assembled equipment

# KW TEN-TEC LTD

Vanguard Works, Jenkins Dale, Chatham ME4 5RT Tel: 0634-815173 Telex: 965834 KW COMM G

UNION MILLS, ISLE OF MAN Tel: MAROWN (0624) 851277



S.E.M. TRANSMATCH. Now has wider range on 192m. The DEST serial matching writern. Matches 1-5000 drem SALANCED and UMBALANCED, no 10 MeV. Air coupled SALUN majors no connection to equipment which can cure TVI. both ways: NO TOROUDS. SO238 and home sockets for CD AX, ENDFED or TWINFEED SA-50 MHz. EXA. 18.300 MHz. ESR. EZTUVE but if no 223.00 Extra Sea below for the much actigmed EZTUVE. All Ex stock Please not that 300 Mev. see all how the EZTUVE.

SEM FACT 2. We were the first to offer you r.t. switched pre amps. Combined pow amp pie-amps. The EZITUNE, etc.

S.E.M. IMABIC KEYER. We have replaced its plastic box, with an attractive plated steel case. No better fully auto keyer anywhere, Uses Curtis chip. R.F. proof. £38, A first class twin paddle key £18, Ex Stock. BRAID BREAKER/HI PASS FILTER, Put in T.V. anti-lead to cure TVI, E6.50 Ex Stock

RF NOISE BRIDGE, Adjustable 0-1,000 ohms, 3" x 115 " x 2" only \$0239s, 1-170 MHz. Neat, accurate & economical, £29,50 Ex Stock 3 WAY ANTENNA SWITCH 1Kw SO239s Good to 2 metres £15.00 Ex stock. Or 4th position to earth output £17.50 Ex Stock.

S.E.M. ZMETRE TRANZMATCH, 5%" x 2", 3" deep, SQ239s, £24,90 Ex stock

S.E.M. EZITUNE NEW CIRCUIT
Gives MORE noise a bomb proof operation. Because no similar unit is made, its
usefulness is not appreciated until you have used one. Eliminates need for S.W.R.

Endige (Clean up the bands by tuning up without transmitting. Connects in aer will lead, produces \$8 + (1 - 1700MHz) noise in receiver. Adjust A.T.U or aeral for minummories. You have now pure avect 50 Ohnts into your transceiver. Fully protected, you can transmit through it save your.P.A. and stop QMM 50/258.3" A.15" X.Z." 2.5% OBLES took. P.A. to thin in any A.T.U. 2.25.00 Est stock. A. 200.00 to thin any A.T.U. 2.25.00 Est stock. A.T.U.

SENTINEL 2M LINEAR POWER/PRE AMPLIFIERS Now feature inthe POWER AMP alone are PESAMP alone or both POWER AND PRE-AMP or TRAIGHT TRAIGHT SHOULD WHEN DESCRIPTION OF THE AMP from OST, 2018. N. F. FRAIGHT SHOULD WHEN DESCRIPTION OF THE AMP from OST, 2018. N. F. FRAIGHT SHOULD WHEN DESCRIPTION OF THE AMP from OST, Ultra LINEAR for all modes and R.F. or P.T.T. switched 13,8V nominal supply. SO239

Control of the Contro

POWER SUPPLIES for our linears 6 amp £34.00, 12 amp £49.00

SENTINEL AUTO 2 METRE OF 4 METRE PRE-AMPLIFIER 400W P E P power rating Use on any mode 12V 25mA: £29.50 \*Ex stock PA5 Same specification as the Auto including 240V P.S.U. £33.00\*

SENTINEL STANDARD PRE-AMPLIFIER, No R.F. switch £15.00° Ex stock

10KHz to 100Hz £57.00 Ex stock SENTINEL AUTO H.F., WIDEBAND PRE-AMPLIFIER 2-40MHz, 15dB gain. Strathrough when OFF, 9-12V, 2½" x 1½" x 3", 200W through power, £19,55" Ex str

SENTINEL STANDARD H.F. PRE-AMPLIFIER, No R.F. switching, £12.62° Ex stock. S.E.M. VISA 80 METRE RECEIVER

a.c.m. viax ounce the necessory at Already a great success. If you want an 80 metre (3.5-3.9MHz) Rx. Only 2% " x 6" x 3", 12 volt operation. I.W. olg. This is for you, £45,00 12 MONTHS COMPLETE GUARANTEE INCLUDING ALL TRANSISTORS

Prices include VAT and delivery IC.W.O or phone your credit card number for same day service

'Maans Belling Lee sockets, add £1,90 for SO239s or BNC sockets. Ring or write for more information. Place orders or request information on our Ansaphone at cheap rate.

Goods normally by return

# ELECTRONIC SERVICES

PRICES EXCLUDE VAT - U.K.	CUSTOMERS PLEASE ADD 15% VAT
CRYSTALS MANUFACTURED T	O ORDER TO AMATEUR SPECIFICATION
Sto 9.999kHz HC13/U £32.90	1.5 to 2 59MHz (fund) HC6/U E5.36
10 to 19.99kHzHC13/U £31.00	2 8to 21 MHz ifundi HC6/U £4.87
20to 29 99kHz HC 13/U £23.08	3 4 to 3 99MHz (fund) HC186 25/U £6 75
30 to 59 99 kHz HC 13/U £21.73	4to 5 99 MHz (fund) HC 18& 25/U £5.36
60to 79 99kHzHC13/U £15.69	6 to 21 MHz (fund) HC6, 189-25/U £4.87
	21 to 25 MHz (fund) HC6 18th 25/U £7.31
80 to 99.99 kHz HC13/U £13.08	25to 28MHz (fund) HC6 18H 25U £9.00
100 to 149 9 kHz HC13/U£11.32	
150to 159.9kHzHC6/U £11.32	
160 to 399.9 kHz HC6/U £7.83	60to 106MHz (50/T) HC6 186 25/U £5 61
400 to 499.9kHz HC6/U E7.00	105 to 125MHz (50/T) HC18 6 25/U £8.44
500 to 799.9 kHz HC6/U E7.83	125 to 147MHz (70/T) HC 18& 25/U £11.25
800to 999.9kHzHC6/U £11.01	147to 175MHz (90/T) HC186 25/U £12.66
1.0to 1.499MHz HC6/U £11,25	175 to 250MHz (90/T) HC 189 25/U £13.50

TOLERANCES. Up to 800kHz. – Total tolerances =  $\pm$  100pm 0°C to + 70°C. Over 800kHz. – Adj. tof. =  $\pm$  20ppm, Temp. tof. =  $\pm$  30ppm = 0°C to 60°C. Unless otherwise specified, fundementals will be supplied to 30pt emcutor conditions and

overtones to series resonance.

DELIVERY: "IMPL to 1054HHz = 4/5 weeks, other frequencies — 6/8 weeks. Pfices shown are for "one off" to our stendard amateur specifications, d'oser tolarances are available. Plesse send us details of your requirements.

### COMMERCIAL AND PROFESSIONAL CRYSTALS NEW FASTER SERVICE

We are now dupplying crystals to most commercial and with appellications in the appellication in the appelli

### DOUBLE BALANCED MIXER

We are now stocking two new double 58 near mere which elegin compatible with both the MD 108 we used to stock and stoct the SBL 1, but have much superior specifications covering 500 kHz to 500 MHz. The MB is hermetically seared @ £7,83. The M 18 is non harmetically seared @ £7,83. The M 18 is non harmetically seared @ £7.83.

4 METRE, 2 METRE AND 70 CENTIMETRE STOCK CRYSTALS
We stock-crystals for 70 29Met on 4m, 0n 2m we stock ROthon R8 and S18thru S24, For
70cm who have 4R0 than 1816 by as 5018 6 S1020 For full details of the above stock
crystals p us data is of our Converter, Marker and Atternative Florysters, crystal sockets
and our ASEAN, ARAGIC see reforminy 1984 50nd 1994 ARAGIC seals
6000 or end 554.

to the above addies-

# **Butterworth Group**

8	publications now in stock
	Practical Aerial Handbook, 2nd edition £10.60
Q	Two-Metre Antenna Handbook £6.35
Q	Questions and Answers on Amateur Radio £2.40
¢	Beginners Guide to Radio, 8th edition £5.05
Q	Beginners Guide to Electronics, 4th edition £5.05
Q	Beginners Guide to Amateur Radio £4.95
	Projects in Amateur Radio and Short Wave
ζ	Listening £3.65
δ	Guide to Broadcasting Stations, latest 18th edition £5.00
δ	The World's Radio Broadcasting Stations and
2	European FM/TV Guide £7.60
2	Semiconductor Data, new 11th edition £8.05
2	Foundations of Wireless and Electronics, 9th edition £8.10
2	Practical Handbook of Valve Radio Repair, new
2	title £15.95
7	Electronics Pocket Book, 4th edition £6.20
	Oscilloscopes - How to Use Them, How They .
٦	£4.95

prices include postage and packing

Publications Dept. SHORT WAVE MAGAZINE LTD. 34 HIGH STREET, WELWYN. HERTS, AL6 9EQ ~~~~~~~~~~

### ("SITUATIONS" AND "TRADE")

25p per word, minimum charge £3.00. No series discount. All charges payable with order-lancetions of radio interest only accepted. Add 50 per cent for Bold Face (Heavy Type). No responsibility accepted for transcription errors. Box Numbers 45p extra. Send copy, with remittance, to the Classified Dept., short Wave Magazane Ltd., 34 High Street, Websyn, Herts

Copy must be received by March 15th to be sure of inclusion in the April issue, published on March 30th

### TRADE

Morse tutor tapes for Commodore 64, VIC-20, Dragon, Spectrum, and ZX81-16K. Programmed learning from beginner to 30+ w.p.m. Random characters and plain language. R.A.E. maths tutor tapes for Commodore 64, Spectrum and ZX81-16K. Comprehensively tests and gives practice in all R.A.E. calculations. Don't let your maths make you fail! QTH locator tapes for Commodore 64, Spectrum and ZX81-16K. Input locator or lat./long., gives distance, beam heading, contest score. Worldwide coverage, fast and accurate. All programs menu driven, easy-to-use, and complete with full instructions, £6.00. -R. Wilmot, Fron, Caernarfon LL54 7RF. (Tel: 0286-881886).

Pairs of antenna traps, 7.1 MHz, £8.95; 3.7 MHz, £10.50. Multiband trap dipoles with 75-ft. feeder, £34.00. All post free. -Ralcomm, 10 Windleaves Road, Castle Bromwich B36 0BP.

High-class QSL cards, fast delivery. Send s.a.e. for samples and prices. - J. S. Coates, 57 Worrall Street, Morley, Leeds LS27

April issue: due to appear Friday, March 30th. Single copies at 90p post paid will be sent by first-class mail for orders received by Wednesday, March 28th, as available.—Circulation Dept., Short Wave Magazine, 34 High Street, Welwyn, Herts. AL6 9EQ.

QSL cards. Sample pack and price list forwarded on receipt of 24p stamp. - Derwent Press, 69 Langstone Drive, Exmouth, Devon EX8 4HZ.

Aerial wire, 14 s.w.g. hard-drawn copper, 70ft. coils, £5.50; 140ft. £8.90 (inc. VAT and postage). Amidon toroidal cores, TVI/AFI ferrite rings. Send s.a.e. for lists. Business hours: 9.30-5.00, Tues.-Sat.-SMC/TMP Electronics, Unit 27, Pinfold Workshop, Buckley, Clwyd CH7 3PL.

Tuition: self-test manual for R.A.E. students-"Questions & Answers", £2.75 inc. post/packing. For details please send s.a.c. - Peter Bubb (Tuition), G3UWJ, 58 Greenacres, Bath BA1 4NR.

CALL SIGN LAPEL BADGES. Professionally engraved, by return of post, £1.50 cash with order (state name and callsign).-AYLMER-KELLY (S), 2 Pickwick Road, Corsham, Wilts, SN12 9BJ.

New! Scientifically prepared courses to get you through the R.A.E. examination.—Ring 01-346 8597 for free booklet.

Amateur radio equipment bought, sold, exchanged.-Ring 04024-55733, 6 to 9 p.m. and weekends.

Course for City & Guilds, Radio Amateur's Examination. Pass this important examination and obtain your licence, with an RRC Home Study Course. For details of this and other courses (GCE, Career and professional examinations, etc.) write or phone: THE RAPID RESULTS COLLEGE, Dept. JV4, Tuition House, London SW19 4DS, Tel: 01-947 7272 (9 a.m. to 5 p.m.) or use our 24 hour Recordacall Service, 01-946 1102 quoting Dept. JV4.

GEKOC

G5RV Type Aerials, half-size, £12.00; full-size, £13.95. NEW HARD-DRAWN COPPER AERIAL WIRE, 140ft., 14 s.w.g., £6.90 per 50 metres; 16 s.w.g., £5.90. All items post paid, -S. M. Tatham, Orchard Way, Fontwell, Arundel. West Sussex.

QSL eards. Gloss or tinted cards, send s.a.e. for samples to Twrog Press, Dept. S. Penybont, Gellilydan, Blaenau Ffestiniog, Gwynedd.

Ham holiday in Sri Lanka. Write to Spangles Travels, 84 Templers Road, Mount Lavinia, Sri Lanka. (Tel: 010 941 713437)

### READERS ADVERTISEMENTS

10p per word, minimum charge £1.50 payable with order. Add 25 per cent for Bold Face (Heavy Type), Please write clearly, using full panetuation and recognised abbreviations. No responsibility accepted for transcription errors. Box numbers 40p extra. Send copy, with remittance, to the Chasatlied Dept., Short Wave Magazine 1 td., 34 High Street, Websyn, Herx. AL6 9EQ.

Copy must be received by March 15th to be sure of inclusion in the April issue, published on March 30th.

### READERS

For Sale: Redifon GR-470 VHF marine radio receiver/telephone, fully transistorised, 50-channel, international and coastal reception including Emergency Channel 16, good coastal reception, 100-125VAC, 200-250VAC, with manual, £110. Eddystone 840C receiver with manual, £75. Together, bargain £185 cash, plus carriage.-Ring Howard, Thanet 601041, 6-8 p.m.

Selling: R.C.A. AR88D complete with Army manual, cased, £60; same, complete chassis except output transformer, £25, R-1392 complete with power supply, £25. Also AR88 tuning gang, IF cans and other bits. Swop computer or lightweight receiver?-Ring Willis, Southend (0702) 77251.

Wanted: W.W.II American, British and German Tx/Rx bags accessories. Marconi R-1155B and all accessories for R-1155 and T-1154; power units, cords, plugs, etc. Collins 51J-4 500 kHz filters. FUG10/16 manuals and mounting accessories. I will send my full listings of offers/wanted (valves, crystals, manuals) on request.-Gayot Pascal, F6GCO, 17 Rue St.-Bernard, 75011 Paris France

Sale: FRG-7700, hardly used, mint condition, £225 or near offer.-Ring Davies, Porthcawl 772234.

For Sale: TS-520SE HF transceiver, excellent condition, original packing, with mic., nearest £350. Katsumi electronic keyer, immaculate, £20. Home-brew HF linear amplifier and PSU, or parts, £50.-Ring Davis, G4LFG, South Shields 566658.

Selling: Viceroy Mk. III transmitter, with manual, £125. Audioline 345 base CB station, new, £110. FDK Multi Palm-II 2m. handheld, with nicads and charger, £50. Also rotators, co-ax and twelve receivers .- Ring Birkett, G3EKX, 0872-862575 (Cornwall).

For Sale: Avo 7 Class-D wavemeter, Avo oscillator, Avo bridge, Avo valve tester, O-Fiver, Hallicrafters SX-25, Creed 5B T/U. various oddments, Offers? (Herts.). - Box No. 5800, Short Wave Magazine, 34 High Street, Welwyn, Herts. AL6 9EQ.

Sale: Icom IC-R70 receiver, 3 months old, 2 hours use, mint, £375.-Ring Smith, 051-638 5554.

### D. P. HOBBS (NCH) LTD. COMEO FDK - ICOM - TRIO - YAESU

40

ICOM ICOL 2m Handbold £179.00 ICOM IC2E 2m Handheld ICOM IC4E 70cm Handheld ICOM 490F 70cm Mobile multimode £ 100 00 £ 135.00 ICOM 490E 70cm Mobile multimode : TRIO R1000 Gen Coverage Rx : TRIO R600Gen Coverage RX : TRIO R600Gen Coverage RX : YAESU F1290R 2m Fortable, multi : YAESU F1290R 2m Fortable, multi : STANDARIO ES900 2m Multimode £297.80 £398 80 £335.00 £249.00 £370.00 £219 00 £315.00 FDK 725X 2m 25W, mobile FDK 750XX 2m Mobile multimode . FDK 430EXPANDER (2m to 70cms) £49.75 £46.00 R537 Airband Rx VFO + 2xtals . LOWE SR9 - 12 volt - 2n Receiver

ALL TELEPHONE AND MAIL ORDERS DESPATCHED BY RETURN PART EXCHANGES WELCOME CAE EMPIRET ACCESS BARCLAYCARD + CREDIT TERMS AVAILABLE 13 St. Benedict's St., Norwich, Tel. 615786

# MARCH OFFERS

IN 100 Stockin Low Lock COAX, 80 per M post 5 pbm
Ultiff to Colom Service COAX, 80 per M post 5 pbm
Ultiff to Colom Service COAX, 32 per M post 5 pbm
Ultiff to Colom Service COAX, 32 per M post 5 pbm
Ultiff to Colom Service COAX, 32 per M post 5 pbm
Ultiff to Colom Service COAX, 32 per M post 5 pbm
Ultiff to Colom Service COAX, 32 per M post 5 pbm
Ultiff to Coax 1 pbm
Ultiff to Coax 1

Post 40n ner order tion of normal stocks. Send SAE for full lists of Cables/Plugs, etc. W H WESTLAKE, CLAWTON, HOLSWORTHY, DEVON

# CALL BOOKS

RADIO AMATEUR CALL BOOKS (1984) Foreign ("DX") Listings.... . . . . . . . . . . . . . £15.90 U.S. Listings . . U.K. Callbook, 1984 Edn. (RSGB) . . . . . . . available shortly A few 1983 U.S. Listings still available, at £8.00 each inc.

MAPS

SHORT WAVE MAGAZINE" DX ZDNE MAP (GREAT CIRCLE) in colour. Latest 10th edition . ...£4.35 AMATEUR RADIO MAP OF WORLD Mercator Projection -Much DX Information -- in colour. Latest 15th editon . . . . £1.10 RADIO AMATEUR MAP OF THE U.S.A. AND NORTH AMERICA State Boundaries and Prefixes, size 24" x 30", 95p paper. Latest 7th edition.....

RADIO AMATEUR'S WORLD ATLAS in booklet form. Mercator projection, for desk use. Gives Zones and Prefixes. Latest 12th edition..... £2.20

LOG BOOKS 

£2.353 Receiving Station Log. . . . . . . . . . . . . . . . . £2.70 Mobile Logbook . . .

(The above prices include postage and packing)

Available from: Publications Dept.

# Short Wave Magazine

34 High Street, Welwyn, Herts. AL6 9EQ

Tel: Welwyn (043871) 5206/7 (Counter Service, 9.30-5.00 Mon. to Fri.) (Giro A/c No. 547 6151)



# MODEL D70 MORSE TUTOR

Once you've decided to tackle the dreaded Morse Test you won't want to mess about. You'll want a learning method that is effective, punless, and that gets you on the HF bands

FAST without any expensive retakes.
Thats exactly what the Datong Morse Tutor can do for you, as thousands of satisfied inters wall confirm

will contrib.

The Morse Tutor generates a random stream of Morse characters to give receiving practice, but two very important features set the D70 apart from other systems.

First: each character comes at you at its normal speed but with an extra clearly between each one. As you improve you reduce the delay until full speed is reached. This way you always learn the correct rythmic sound for each character and avoid the worst of the notorious.

"plateau" effect. process. Second: you can take it anywhere and use it whenever you like without the bother of a main lead. Baccery drain it so low that you should be able to pass the exam on the bactery

which we install before shipping! Supplied complete with internal speaker plus personal earpiece, and with a key jack for sending practice, Model D70 is your passport to a more rewarding hobby.

Price: £49.00 + VAT (£56.35 total)

# FL2/FL3 MULTI-MODE AUDIO FILTERS

These high performance audio filters will improve the performance of any existing communications receiver ... In most cases, dramatically.
By selecting "SSB" mode you can remove high pitched monkey-chatter from off-tune SSB. stations; remove low priched noises from other stations on the low side of your signal.

seasones, remove early process and symprocises assume to note some season youth lygics, remove tune-up whistles with a manually controlled notch filter; at the same time remove tune-up whistles with a second notch filter which tunes roself automatically (this function. ics to FL3 only) what marks out the Datong filters from the rest is the high performance of each of the

above functions plut the fact that all four functions are available smittaneously.

By selecting "CVV" mode all available filters (except the automatic noticity) are auromatically. harnessed together to give an almost unbelievable ability to pull out a single CW signal from a crowded band.

acrowed name. Whether you are an amateur or a professional and no marter which rig you use, the overcrowding on today's Fif bands can sposly oper reception. Ringly adding a Disorg audio filter in series with the speaker may be the biggest range improvement you will ever make. Note that by re-volving the FL2/A auto-notch conversion list you can convert an FL2 to an Price: FL2 478:00 + VAT (£89.70 total). FL3 4 112.49 + VAT (£12.37 total).

FL2/A conversion kit, £34.49+ VAT (£39.67 total)





Call Sign

Post Code ...

....Tel



DATONG ELECTRONICS LIMITED

ORDER FORM

Your Name ... Address ....

Town ...

Please send me the following Model Qty. Unit Price Unit Total

Totald

Prices include Post, - Packing and VAT (U.K.) Lenclose CHEQUE/POSTAL ORDER No.

for £ Please debit my VISA/ACCESS account.

Card No ...



SEND TO- Dept S.W. Spence Mills, Mill Lane, Bramley, Leeds LS133HE, England. Tel: (0532) 552461

GZVF Inventor and proprietor of Patent for VARIABLE HIGH FREQUENCY FRAME ANTENNA wishes all Harns and SWL's to benefit from his invention and offers circuit and full assembly details for the modest sum of £5. A Do-It-Yourself project. Components required to be found in most Ham shacks, Most expensive components, two variable tuning capacitors. Antenna twenty-one inches square, mounts on top of control box, fully rotatable from operating position, tunable all the way 80 to 10 metres there being only one inductance. SWR One to One 40, 15 and 10 and One Point Five to One 90 and 20. R9 on CW from JA, W areas Oto 9, VE 1 to 6 and all Europe, Ninety awards obtained with frame. Maximum power 100 watts, NEW EFFICIENT L.W. AND M, WAVE FRAME ANTENNA. 21 inches square. D I,Y proj Circuit, parts list, assembly data £3 Ideal Caravan and flat dwellers. SWL's note. This antenna also tunes to Short Wave Bands 40 to 10 metres.

> F. G. Rylands, 39 Parkside Aven Millbrook, Southampton SQ1 9AF

### QUARTZ CRYSTALS IN 24 HOURS ANY FREQUENCY 2-50 MHz FOR £5 inc.

New fast service for C.W.O only (state holder style). Clock oscillators for microprocessors in stock from £9.30. McKnight Crystal Co Ltd, Hardley Industrial Estate Hythe, Southampton SO4 6ZY Tel. 0703 848961

### MORSE MASE BY THE RHYTHM METHOD! "PTRANCE IN

If you start RIGHT you will be reading amateur and commercial Morse within a month (Most students take about three weeks). That's why after 30 YEARS we still use (Most students take about three weeks), That's why after 30 YEARS we still use three extendings prepand special records with which you cannot fall to learn the MORSE RHYTH-Mautomatically. It's as easy as learning a tune. 10w p.m. in 4 weeks upwarsheed, Complete ocurse comparing 2 x 12 x 1 x 7 multi-speed records + books 6 U.K. p.p. 17.00. (Overseas, sufficient for 750 gmms). 3 min 8 merst 4.0545, (Biss 14 ab 45 cme) tune, help, 5 unity 0.042 3 nd. 0.1460 2598.

# BETTER SHORT WAVE RECEPTION

by William I. Orr W6SAI and Stuart D. Cowan W2LX

Latest 5th Edition

In the latest edition of this excellent work for all those who own (or intend to own) a radio receiver, these two wellknown and respected writers have produced chapters covering: the radio spectrum and what you can actually hear world-wide: the tuning of a shortwave receiver; the business of buying a receiver, both new and secondhand; a description of the SW Rx in non-technical terms, together with receiver adjustment and alignment; DX-ing above 30 MHz; a description of the VHF receiver; building and adjusting efficient aerials; reception techniques

Thoroughly readable and "digestible", this book is without doubt a very valuable addition to the bookshelf of any SWL.

160 pages

£6.20 inc. post.

Order from:

Publications Dept. Short Wave Magazine Ltd. 34 High Street, Welwyn, Herts. AL6 9EQ Sale: FRG-7700 and FRT-7700, with manuals, as new, £290. Hallicrafters S.40A Rx (1947) with service sheet, £30. Pair of 15-watt Goodman speakers, £10 -Ring Ford, Dartford (0322)

Wanted: Hallicrafters SX-28 general coverage receiver. Top price for clean machine. Details please.-Miller, 66 Sidney Grove. Newcastle upon Tyne NE4 5PD.

Wanted: SWL requires modern general coverage receiver. Yaesu/Trio/Icom, -- Ring Strutt, 02273-5338 (Kent).

Someone must have a BRT-400 or similar Rx for sale. If it is you. please contact G3NXC, OTHR, (Tel. 021-706 3109 after 7 p.m.).

Selling: FT-290 2m. all-mode transceiver, with nicads, charger and carrying case, excellent condition, £180,-Ring Samuels, Grimsby (0472) 74657.

Wanted: Battery-operated antenna tuner, preferably Codar PR-40 in working condition.-Ring Wood, Clochen 378.

Selling: Yaesu FT-707S HF transceiver with home-brew external VFO, £340. Yaesu FL-110 200-watt HF linear, £99.-Ring Richardson, G4GED, 01-578 4484.

Electronic and radio junk sale will be held on Tuesday, March 6th, at 308 A mateur Radio Club. - For more information contact Dave, G6YOD, on 01-399 5487.

Selling: Icom 1C-206E 144 MHz multimode Tx/Rx, 1/10W, £230. Sota 144 MHz linear amp., 10w input, £75. Sota PSU, 13.8V/15A, £40, muTek SLNA 144S pre-amp., £25, MMC144/28 Rx converter, £12, Realistic DX-150A solid-state Rx, 0.5-30 MHz, £40, All 'or near offer', -Ring Ayling, G4ASL, 01-668 3386

For Sale: Icom IC-R70 communications receiver, mint condition. £420. Signal R-532 air-band receiver, 110-140 MHz, 100 memory channels, scan or manual, £130.—Ring Boyd, 0772-704009 after 5

Sale: KW-2000B with AC power unit and speaker, well-known on the air, call and try it out, £200 or near offer.-Crewe, G8CB. OTHR, (Tel, Halifax 43104).

Exchange: B2 receiver for PSU for same equipment. Also wanted TR9 volume control and loop aeriai Type 3 or 4.—Ring Pantony. G3KXB, Chestfield (022779) 2340. Kent

Selling: Yaesu FRG-7700 with FRT-7700, £225.-Ring Barker, Reading 22719.

April issue: due to appear Friday, March 30th, Single copies at 90p post paid will be sent by first-class mail for orders received by Wednesday, March 28th, as available. - Circulation Dept., Short Wave Magazine, 34 High Street, Welwyn, Herts, AL6 9EO.

Wanted: Panasonic DR-22RF/DR-2200BS 8-band general coverage Rx with VHF marine band .- Ring Vic, 01-642 5921.

Sale: Trio R-600 general coverage receiver, only 4 months old, hardly used, with Trio headphones, £160. Buyer collects.-Ring Rowntree, Stockton-on-Tees 605211.

Selling: Yaesu FRG-7 receiver, £120. Trio TR-2300 2m. FM portable transceiver with nicads, charger and carrying case, £125. All excellent condition.—Ring Dunn, 0483-69432 evenings.

For Sale: Transverter 10m. to 4m., and 3-element beam, £45.-Ring Soliman, 0782-44737.

For Sale: Rare opportunity to acquire an R.C.A. LS-1 SSB transceiver (1957), only one other known in the U.K., in near mint condition, coverage 1.8 to 15 MHz at present, original crystals onboard, requires only VFO to run at 1.4 MHz above fundamental, full operating instructions and manual, buyer to arrange transport (weight 149 lbs.), £150.-Walker, G4JRN, QTHR. (Tel. 0305-822599).

Sale: BBC 'B', Morsel, Morse tutor, program, Morse-key and lead, £15.50.-Brooks, "Wayside", South Milton, Kingsbridge, Devon. (Tel. 054857-771).

Selling: Two ex-Army A40A VHF mannack FM radios complete with ancillaries, etc., 6-channel, 47 to 54 MHz, plus one radio for spares and circuit diagrams, £50 or near offer.-Ring Atkinson, G4FAA, 01-300 1894 evenings/weekends.

For Sale: Icom IC-720A transceiver, Icom IC-20 power supply, Daiwa CNA-1001 automatic SWR, all mint, boxed, £1,000. -Ring Coventry 21810.

Wanted: RA-63 SSB adaptor for RA-17L, and HRO coils, Can collect. - Ring Brightman, Milton Keynes 314095 evenings.

I would like to hear from anyone with experience of 934 MHz CB. Please write to L. C. Williams, 39 Clockhouse Way, Braintree, Essex CM7 6RD.

For Sale: Pam Commander multiband receiver, LW-30 MHz, 66-175 MHz VHF, 430-470 MHz UHF, AM/FM/SSB, digital readout, mains/battery, £150. SX-200N super scanner, 25-88 MHz, 108-180 MHz, 380-514 MHz, AM/FM, mint throughout, £185. - Ring Andrews, York (0904) 59035.

Exchange: Three-manual solid-state electronic organ (cost over £1.100), with four speakers and Leslie stereo/mono autoaccompaniment pedals, chords, 12 rhythms, 40-plus voices, full service manual, for FT-902DM transceiver. Or sell for £850. -Ring 061-761 2952.

Wanted; Yaesu FC-902 ATU, SP-901 speaker, Datong Morse tutor, G4MH beam, rotator and Yaesu FT-480R, - Ring Collins. Heckmondwike 409310.

Wanted: Eddystone active aerial, by O.A.P. in restricted flat. Details and price, please. - Methven, 28 Treffry Court, Newquay, Cornwall.

Wanted: Datong D70 Morse tutor, - Jackson, Coombe Farm, Gidleigh, Chagford, Devon TQ13 8HP, Tel: Chagford (06473) 2497.

For Sale: Trio TS-510 HF transceiver, with PS-510 PSU, microphone, handbook, 2 sets of spare valves (new), very good condition, in original packing, plus Morse keyboard, electronic squeeze keyer, and Vibroplex 'Lightning' bug (chrome), £100 the lot. Buyer collects. - Elsworthy, G4AYG, 27 Balton Way, Harwich, Essex.

Selling: Icom IC-R70 receiver, in new condition, £400. — Ring Richard, Cambridge 312624.

Sale: Datong ANF with MPU (bought Feb. '84), £50. Sony ICF-7600D portable digital radio (bought Dec. '83), £120. - Ring Longdown 370.

Wanted: Top price paid for ex-R.A.F. R-1120, T-1119, R-1139, T-1138, T-1394, T-1396, R-1398, T-1397, R-1400, T-1399 and T-1422, - Parsonage, 52 Bramble Lane, Mansfield, Notts.

ADVANCE REGULATED POWER SUPPLIES (MODULAR) Type PM 19 adjustable O 7v ADVANCE REQUESTED FORMER SUPPLIES (MODULAR) 6 V D C adjustable @ CAUTANT REGULATED POWER SUPPLIES (MODULAR) 6 V D C adjustable @ CE600

FARNELL STABILISED POWER UNITS Model 24-250P adjustable 12 24 volt D.C. @ ZOUTINA
UNINEGULATED POWER SUPPLY UNITS 24 V.D.C. @ 15 amps. Standard rack. if
SOMENSEN REGULATED POWER SUPPLIES (RACK. MOUNTING) adjustable
V.D.C. @ 6 amps. Fitted with volt and amp meters (manufactured by Raytheon) ISOLATION TRANSFORMERS (manufactured by Partndgel 110v 250v m

Input Output 55-0-55v @ 2Kw AUTO TRANSFORMERS 230v 115v @ 2Kw £ 12 00 RONIX OSCILLOSCOPES Type RM 15 £50 00 £4 00 ea WANTED GENERAL RADIO R F, BRIDGE Type 1606-8 or ANS14-L

Camage and VAT extra

G8ADO E.M.A. MUNDAYS LANE ORFORD WOODBRIDGE, SUFFOLK

ALL VALVES & TRANSISTORS

Call or phone for a most courteous quotation 01-749 3934 We are one of the largest stockists of valves etc. in the U.K.

COLOMOR ELECTRONICS LTD. 170 GOLDHAWK ROAD

# TRAP DI-POLES

Data Sheets, Large 23p S.A.E. Aerial Guide 75p G2DYM, UPLOWMAN, TIVERTON, DEVON Callers Welcome By Appointment ONLY Tei 03986 215

SIMPLE, LOW-COST

# WIRE ANTENNAS

by William Orr, W6SA1

Latest Edition

This excellent and thoroughly recommended handbook is the publication on the practical approach to building aerials. After starting with aerial fundamentals there are discussions and descriptions of ground-plane, end-fed, DX dipole, vertical and wire beam antennas, plus coverage on a universal HF antenna system and working DX with an "invisible aerial"; the SWR meter and coaxial cable also have chapters to themselves.

The whole book is presented in an authoritative, immensely clear, readable and enjoyable manner with the emphasis on the practical throughout - to the extent that even the chap who can hardly strip a piece of co-ax need not feel at all left out! Just as practical for the SWL, too!

192 pages


£6.20 inc. post.

Order from

Publications Dept.

Short Wave Magazine Ltd.

34 High Street, Welwyn, Herts, AL6 9EQ



### IC 271 Replacement Front-End - RPCB 271ub

Pictured left to the new replacement front end for footn's IC 271 series of transceivers. It's not we stress a preamplifier. In common with boards for Yaesu's FT221/5series and Icom 's IC211/251 series, the RPCB 271ub in fact replaces the existing front end with a properly designed carefully engineered low-noise of stage, supera bandpass filtering, double-balanced Schottky diodering mixer, j-tet local oscillator buffer, and two high dynamic range IF stages with six poles of crystal filtering. As with our RPCB 251ub, an on-board antenna changeover relay is included, replacing the original diode switching system. Good attention has of course been paid to proper gain distribution - the most important aspect of high performance receiver design; a receiver doesn't need to sound like a hot fat frier to be sensitive

As far as installation is concerned, it's mainly a 'plug and socket' job, and our board fits in the position normally

occupied by Icom's optional 'preamplifier', it could hardly be simpler! Stenhen Prior GAS IP Price? f 79.90 + £1.20 p&p inc. vat.

# mulek limited – the rf technology company 🖃

Dept., S.W., Bradworthy, Holsworthy, Devon EX22 7TU (0409 24) 543



G2RAR HAM RAND AFRIALS

NEW RANGE OF TET ANTENNA SYSTEMS

Excellent results in the Smaller Gardens

EXCELLENT RESULTS IN THE STREET CALLSONS
WITH QUARTER and Halfware Trapped Wire Antennas
10 15 201/kW TP30 £12.80 - ½W TP3 - £43.75
10 16 401/kW TP40 £19.95 - ½W TP5 - £57.50
10 16-801/kW TP50 £28.75 - ½W TP5 - £57.50 Postage & Package - £1 50

YAESU AUTHORISED UK DEALER Latest FT757GX & Automatic Tuner Demonstrations

FT980-102-77 726R For Descriptive Leaflets - Please send 30p Stamps

12-14 PENNYWELL ROAD, BRISTOL BS5 0TJ Telephone: Bristol (0272) 55773

J. BIRKETT 13 THE STRAIT
MORSE OSCILLATOR KITS With instructions at 61 95

MORED COCILATOR ATS With entractions at 11 95.

44 Mey WAVERETRIX II on PIP VO. 1921 of 12 95.

14 Mey WAVERETRIX II on PIP VO. 1921 of 12 95.

15 CHAPTER II VO. 1921 of 12 95.

16 CHAPTER III VO. 1921 of 12 95.

16 CHAPTER III VO. 1921 of 12 95.

16 CHAPTER III VO. 1921 of 12 95.

17 CHAPTER III VO. 1921 of 12 95.

18 CHAPTER II

at 15p each
har Russen DUCKS around 450MHz @ 60p each
flutLARD VARIABLE CAPACITOR AIRSPACED 500+170pf size 1%"X13"X1" @
L150 50 ASSORTED STAND OFF INSULATORS @ 45p, METAL SPACERS Assorted 50 for

SO ASSOCIATED STAND OF MOUNTAINED BY 600, MR IN STANDARS AND MR IN STA

SOp Post and Panking under LB Over Free Access and Barclay Cards accepted

### **NEW SAMSON KEYERS**

ETM-IC - £32.96 Self completing, lamble mode, with dot/dash r switch) 8-50 wpm. Sidetone generati (only 1<sub>µ</sub>A idling!) Very compact case. rator Use with your own paddle Runs on 4-8 vdc

ETM 5C - £88.00 Succeeds popular ETM-9C used for years by Pro & Amateur stations Fully adjustable SAMSON twin paddles but in for normal or aqueeze keying Relay or translation keying Sidetone generator 8-50 wpm self-completing with switchsible fortilizati memorines Uses 4 AA batts. New style case TUME button.

ETM BC MEMORY KEYER-£124.95, 8 MEMORIES (each one will store approx. 50 ETM CE MEMORY KEYER—C124 95. 6 MEMORIES (sech one will store lappore. More changed in Memory More changed in Personal Control of the Memory More changed in Memory JUNKER PRECISION HAND KEY E41 65 Still going strong after 50 years in professional use. Front 6 back contacts, fully adjustable. Hinged cover, Free standing. All process IVICLUSE delivery IVIS and 1559 VAT.

Precise send a stamp for details.

### SPACEMARK LTD.

Thornfield House, Delamer Road, Altrincham, Cheshire (Tel 061 928 8458)

### RADIO AMATEUR PREFIX-COUNTRY-ZONE LIST

published by GEOFF WATTS Editor of DX News Sheet' 1962-82

The List you have always needed, the list that gives you everything, and all

on one line! For each country -

e, the continent f the 'CQ' Zone No.

the normal prefix g the ITU Zone No

the special prefixes the ITU callsign block allocation Full information on Antarctic stations, USSR Klub-stations obsolete

prefixes used during the past 10 years, and much more

he List can be kept always up to date because ample space has been royided for adding every new prefix each new ITU allocation, etc rything arranged alphabetically and numerically in order of prefix. Ideal

for Contest operators and SWL's
Tall your Club-members about it. Order an extra copy friend 15 pages Price 75p (UK), overseas (air mail) \$2,00 or 6 IRCs

**GEOFF WATTS** 62 BELMORE ROAD, NORWICH NR7 OPU, ENGLAND

# 9 F A 9 F A 9 F A 9 F A 9 F A 9 F A 9 F A 9 F A 9 F A 9 F 4 "S.W.M." DX ZONE MAP

Latest 10th Edition

Great Circle Projection on ourselb, quality, paper for wall mounting, 33% in: wide by 24% in. deep, Giving essential DX information — bearing and distance of all parts and information — bearing and distance of all parts with the world is divised for Amateur Radio purposes, with major prefixes listed divised for Amateur Radio purposes, with major prefixes listed partselly, butten os selle in GMT. Marking of Lat. Long, close enough for accurate protrage, Hundries of place names, manyly the unusual ones; and most of the rare islands.

Prefixes correct to August 1982 Price £4.35 inc. p/p Publications Dept

Short Wave Magazine Ltd., 34 High Street, Welwyn, Herts. AL6 9EO \$F40F40F40F40F40F40F40F40F40F40F

### • F A • F A • F A • F A • F A • F A • F A • F A • F A • F A **AMATEUR RADIO** OPERATING MANUAL New Second Edition

Most of the chapters in the new 2nd edition of this popular RSGB title by R J Eckersley, G4FTJ, have been revised and updated Chapters cover the Amateur Service; setting up a station; operating practices and procedures, DX, contests; mobile, portable and repeaters; amateur satellites; RTTY; SS/TV: special event stations, with appendices and index Extract from a review in "Short Wave Magazine": " book should be of greatest interest and use to the newly licensed amateur with little, practical operating experience, to whom it can be thoroughly recommended"

£4.95 inc. p/p 208 pages Publications Dept

Short Wave Magazine Ltd., 34 High Street, Welwyn, Herts. AL6 9EQ. 

# THE RADIO **AMATEUR'S HANDBOOK, 1984**

(ARRL)

is now in stock!

61st Edition

Still the reference book no radio amateur should be without! As well as covering Ohm's Law to spreadspectrum, new material in the 1984 edition includes: new tables on low-pass, high-pass and band-pass filters; an updated section on the classes of amplifier operation: a new kilowatt amplifier for 160, 80 and 40m : a refined version of the De luxe Audio Filter; plus updated chapters on Specialised Communications Systems and Interference. A new and better index is included - and a full-colour foldout spectrum chart. And much, much more!

640 pages

bard cover, £15.75 inc. p/o soft cover, £12.50 inc. p/p

Publications Dept. SHORT WAVE MAGAZINE LTD 34 HIGH STREET, WELWYN. HERTS ALGREO

000000000000

# WORLD RADIO/TV HANDBOOK 1984

no price increase for 1984!

The World's only complete reference guide to International Radio & Television Broadcasting Stations. It includes: Frequencies, time schedules, announcements, personnel, slogans, interval signals and much more besides of value to the listener.

Lists all International short-wave stations, including frequencies, for each country; foreign broadcasts, long and medium wave stations (AM broadcast Band). TV stations and domestic programmes. Long recognised as the established authority by broadcasters and listeners. It is the only publication that enables you to identify BC stations quickly and easily. Enables you to fill more pages in your log book on the SW BC bands and helps you add more BC-station QSL cards to your collection.

£12.15 inc. p/p

SHORT WAVE MAGAZINE 34 High Street, Welwyn, Herts, AL69EQ Secretaria de la constitución de

# 000000000000000000 1984 **CALL BOOK** "DX LISTINGS"

now in stock!!

all amateur call-signs outside the U.S.A. and its Possessions1

In this issue

- 413 852 licensed radio amateurs
- \* 37,265 new licenses included, issued since the
- ★ 115.940 changes in listings
- # QSL managers
- \* Radio amateur prefixes of the world
- \* ARRL Countries list

1983 edition

- # Great Circle bearings \* Standard Time charts
- Census of world Amateur Radio licenses
- ★ Plus much, much more!

1206 nanes

£15.25 inc postage

Order from: Publications Dept. SHORT WAVE MAGAZINE LTD.

34 HIGH STREET, WELWYN, HERTS, AL6 9EO 000000000000

# 1984 **CALL BOOK** "U.S. LISTINGS"

now in stock!!

- \* 433,921 licensed U.S. radio amateurs
- \* 30 505 new licenses included, issued since the 1983 edition
- ★ 106.567 changes in listings
- ★ Then & Now call letter changes
- OSI managers ARRI Countries list
- ★ Zin Codes and Licence Class on all listings
- Standard Time charts
- \* Plus many other features
- Census of U.S Amateur Radio licenses
- 1214 pages Order from

£ 15.90 inc postage

Publications Dept. SHORT WAVE MAGAZINE LTD. 34 HIGH STREET, WELWYN, HERTS, ALG SEQ.

~~~~~~~~~~

# We\_don't them ins

# The new IC-02E Push-button Perfection

ICOM introduces the new top-of-the-line IC-02E to compliment its existing line of popular handheld transceivers and accessories. The new direct entry microprocessor controlled IC-02E is a 2 meter handheld jam packed with excellent features.

Some of these features include: scanning, 10 memories, duplex offset storage in memory & odd offsets also stored in memory. Internal Lithium battery backup and repeater tone are of course included

Keyboard entry is made through the 16 button pad allowing easy access to frequencies, duplex, memories, memory scan and priority. The IC-02E has an easy to read custom LCD readout indicating frequency, memory channel, signal strength, transmitter output and scanning functions.

A'battery lock, frequency lock and tamp on/off switch are also

featured, as is an aluminium case-back, providing superior heat sinking.

A variety of batteries will be available for the IC-02E, including new long-life 8.4 volt and 13.2 volt packs. Top panel connector for 13.8 volts which will power transceiver operation.

The IC-2E continues to be available, and its complete range of accessories work with the new IC-02E

The IC-02F comes with the BP3 Nicad battery pack, BC25E wall charger, flexible antenna, wrist strap and belt clip as standard equipment. A truly excellent product destined to a great future.

We do not sell any sets until we know them inside out. A bold claim, but true. Our engineers have been trained by (COM in Japan, and can guarantee the best after-sales maintenance service available.

service available.

As well as the QSE, 751, 745, 271, 471, R70, 2900, 490E, 25H, 45E, 2KL, AT100, AT500, 27E.

120, 2E, 4E in the ICOM range we also stock such famous names as Tono, Trelevader, Que
bee, Versatower, Yaasu, Jaybeam, Dalnon, Welz, Griving, Western TAL, Bearcat and RGSB
Publications. Thuriet Electronics can offer you the most comprehensive and thorough service.

# anyo

IC271E/471E, VHF Multimode Base Stations



The IC-271E (2 meter VHF) and IC-471E. 430-450 MHz are the 'terrific twins' in Base multimodes at the moment. The design is based upon a new CPU chip that is easy to operate and offers the maximum number of functions available. Power can be adjusted up to 25W on all modes, squelch works on all modes and a listen-input facility has been added for repeater work. RIT shift is shown on the multicolour fluorescent display, 10Hz tuning facilities are included on both machines. Options for the 271E and 471E include – switchable front-end pre-amp, SM5 desk microphone, switchaue indirecting pre-anily joins desk introductions, speech synthesizer announcing displayed frequency, 22 channel memory extension with scan facilities and an internal chopper PSU. If you would like to learn more specific details for the 271E or 471E, don't hesitate to ask for a brochure.



C-290D/490E,VHF Mulfimode

The IC-290D is proving to be an The IC-290D is proving to be an extremely popular 25 watt 2 meter mobile. It boasts a bright green display, 5 memories, scan facilities on either memory or across. the whole band, an instant Input for repeaters, there is also a tone-call button on the microphone. The IC-490E is the 70CM version and has similar features, but only a 10 watt voice in this case





# South Midlands

\* FREE FINANCE \*2 YEAR GUARANTEE BRANCHES AT: SOUTHAMPTON, LEEDS, CHESTERFIELD,

# FED UP WITH THE QRM AND POOR OPERATING STANDARDS ON 2M?

Then Q.S.Y. to 70cm and begin to enjoy your hobby again instead of giving up after hearing some of the depressing operating activities on 2M.

in order to help promote further activity on 70cm we have been able to reduce prices of many of Yaesu's UHF transceivers. This has been possible due to SI M.C.'s bulk purchasing from Yaesu together with reduce production costs at the factory due to increasing demand on the Japanese home market since the introduction of UHF repeaters in Japan.

Separates manter same transcriber and the immediation of the repeaters in Jepan.

Check out the prices of Yesu's UHFTransceivers against other manufacturers' models and you will probably sgree Yesu leads the way to 70cm.

Annual Provider with lower enuignment costs their equivalent AM transseivers, a larger number of UHF repeaters in the UK per amateur purposes of their providers and transfers from antennas because of their smaller size and similarity to T.V. antennas make "Own one environmentally acceptable than 2M long Yagis."

Word of we are more executed see your of 200%.





shown with FL7010 optional amplifier

# now only 249 inc. FT730R now only

now only £229 inc.

### **COAXIAL FEEDERS**

Don't throw away those valuable watts by using a poor quality feeder. Remember approximately 20M of URS7 will have an approximate attenuation 3dB at 432 MHz. This means if you invest around £250 for a 100M P.A. you will only end up with about 50M at the antenna.

| antenna.                  |                           |                          |                                                                                                                                       |
|---------------------------|---------------------------|--------------------------|---------------------------------------------------------------------------------------------------------------------------------------|
| att 3.9dB per 25M approx  | £0.69p/m                  |                          |                                                                                                                                       |
| att 2.25dB per 25M approx | £0.79 p/m                 |                          |                                                                                                                                       |
| att 1.4dB per 25M approx  | £2.93p/m                  | NEW                      |                                                                                                                                       |
| att 1.9dB per 25M approx  | £3.00p/m                  |                          |                                                                                                                                       |
| att 1.3dB per 25M approx  | £3.58p/m                  |                          |                                                                                                                                       |
|                           | att 2.25dB per 25M approx | att 3.9dB per 25M approx | att 3.9dB per 25M approx att 2.25dB per 25M approx 60.79 p/m att 1.4dB per 25M approx 2.23 p/m NEW att 1.9dB per 25M approx 53.00 p/m |

\*Helical Foam Dielectric cables Carriage on cables £2.40 up to 20M, over 20M £3.20. 70cm ANTENNAS

| D8/70     | 8 over 8 Yagi               | £25.87  |
|-----------|-----------------------------|---------|
| PBM 18/70 | 18 ele Parabeam             | £32.20  |
| PBM24/70  | 24 ele Parabeam             | £ 44.55 |
| LW 24/70  | 24ele Yagi                  | £27.02  |
| MBM28/70  | 28ele Multibeam             | £21.27  |
| MDB48/70  | 48 ele Multibeam            | £35.65  |
| MBM88/70  | 88 ele Multibeam            | £48.87  |
| 8XY/70    | 8 ele crossed Yagi          | £42.55  |
| 12XY/70   | 12 ele crossed Yagi         | £52.90  |
| SMCGP432X | 3x % wave colinear          | £32.20  |
| SMCGP714  | 14 step coaxial colinear 10 |         |
| SMC70N2V  | 2/70cm colinear             | £32.20  |

Carriage on antennas £2.65.

# Looking for a Satellite Transceiver System?

Those Ceiver men at Yassu have put together your total satellite transceiver requirements in one pickage. If you are intensisted in the RS satelite with 2M to DM transponders, the answer is FT/28H + Fmodule and satellite unit, or if you wint Oscar (Dwith Dccms to 2m transponder, the answer is FT/28H + Zhoms module and satellite unit. You can even use the FT/28H with the mode L transponder on Oscar (D. However in this case the FT/28H osc require aftite help from Microvaev Modules and their MMX (286/14H For model, satellite unit and MMX (286/14H For man didner) and the Modules and their MMX (286/14H For model) as a statellite unit and MMX (286/14H For man didner).



| FT 726R(2) | Transceiver c/w 2m     | £739 00 lns  |
|------------|------------------------|--------------|
| FT726R     | Transceiver main frame | £589.00 inc  |
| 21/24/28   | HF module              | £200.00 in   |
| 50/726     | 6m module              | E 185.00 Inc |
| 144/726    | 2m module              | £ 155.00 inc |
| 430/726    | 70cms module           | £250.00 inc  |
| SAT726     | Full duplex module     | £95.00 inc   |
| XF455MC    | 600 Hz CW filter       | £39.85 inc   |
|            |                        |              |

MMX 1268/144 Sate lite transmit transverter. . . £135.00 inc.

SMC SERVICE
Free Securicor delivery on major equipment, \*On many regular
Access or Barclaycard over the phone.
Biggest branch agent and dealer network.

20% down and the

Securicor 'B' Service contract at £5.00. Biggest stockists of amateur equipment Same day despatch whenever possible. FREE FINANCE
\*On many regular priced items SMC offers.
Free Finance Ion invoice balance over £ 120;
20% down and the belance over 6 months or 50% down and

the balance over a year.

You pay no more than the cash price!!

Further details and eligible items available on request

GUARANTEE ity on Yaesu Musen products.

NEW

Ably staffed and equipped Service Department.

Oally contact with the Yeasy Misser factory.

Tens of thousands of spares and test equipment.

Twenty-five years of professional experience.

\* 2 year warranty on regular priced Yeasu products

SMC STOCK CARRYING AGENTS WITH DEMONSTRATION FACILITIES

Nexth John GW4FOI (0638) 52374 Day

Bangor John GI3KDR (0247 55162 Tandrauer | Menyin GI3VWY (0762 940556 Stourbridge Andrew G48JY 103843 72632

# Communications Ltd.

MAIN DISTRIBUTOR FACTORY BACKED BUCKLEY, STOKE, GRIMSBY, JERSEY, EDINBURGH,



# YAESU'S TRANSCEIVERS OFFER FACILITIES NOT GIMMICKS





| FT980   | Transceiver with general coverage Rx | 1265.00 inc |
|---------|--------------------------------------|-------------|
| SP980   | External L/S with audio filter.      | £58.65 inc  |
| SP980P  | External L/S with phone patch        | £74.85 inc  |
| FIF80   | Computer interface for NEC PC8001    | £99.65 inc  |
| FIF65   | Computer interface for Apple II      | £51.35 inc  |
| FIF232C | Computer Interface RS232.            | £54.80 inc  |

# MULTIMODES FOR 6m, 2m and 70cm



299.00 inc. £ 249 00 inc Multimode Transceiver 2m. FT290R £269.00 inc Multimode Transceiver 70cm. £249.00 inc SMC2.20 2.2Ah Nicads 'C' size £21.60 inc SMC8C 220mA Charger (13A Style). £9.90 inc Mobile Mount £26.85 inc CSC1A Carrying case ... 6m 10W Amplifier 2m 10W Amplifier £4.20 inc FL6010 £49 00 inc f 63.25 inc

# FT77



|         | Application of the second |               |
|---------|---------------------------|---------------|
| T77     | 8 Band RX/TX 100w output. | £459.00 inc   |
| T77S    | 8 Band RX/TX 10w output   | £425.00 inc   |
| P700    | Matching AC PSU           | £ 135.00 inc. |
| C700    | Matching Antenna Tuner    | £98.90 inc    |
| V70000M | Digital VFO Unit.         | £200.00 inc   |
| 4KT77   | Marker Unit.              | £10.35 inc    |
| MUT77   | FM unit                   | £27.20 inc    |

# EM TRANSCEIVERS



ET 2300



| FT203B   | 2m Handheid.                |   |              |
|----------|-----------------------------|---|--------------|
| FT230R   | 2m Transceiver 25w          |   | £259.00 inc  |
| FT730R   | 70cm Transceiver 10w.       |   | £229.00 inc  |
| FT208R   | 2m Handheld 2.5w            |   | £199.00 inc  |
| FT708B   | 70cm Handheld 1w            |   | £ 179.00 inc |
| SMC8 9AA | Compact charger (13A Style) |   | £8.05 inc    |
| NC7      | Base charger                |   | £32.95 inc   |
| NC8      | Base guick charger & psu    |   | £54.05 inc   |
| PA3      | DC Adaptor and charger      |   | £15.35 inc   |
|          |                             | _ |              |
|          |                             |   |              |

# YAESU'S LINE UP FOR '84 THE FT757 SYSTEM



70cm 10W Amplifier



£91.00 is

FL7010 amp

| FT 757GX All Modes and Filters Fitted | £685.00 inc.   |
|---------------------------------------|----------------|
| FP757GX Switched Mode PSU 50% Duty    | £149.50 inc.   |
| FP757HD Heavy Duty PSU 100% Duty      | £ 162, 50 inc. |
| FC757AT Automatic Antenna Tuner       | £231.50 inc.   |

requency range 160-10m Tx general coverage Rx 10 Hz VFO steps and 500 kHz band steps.
Modes, USB, LSB, CW, AM, FM all as standard.
Power output 100W SSB, CW FM 25W carner AM. 3rd order products — 40dB at 100W on 14 MHz.

Dynamic range better than 100dB CW(N) at 14 MHz Frequency stability better than ± 10ppm after warm up Dual VFO's and 8 memories with VFO/memory transfer feature allowing more flexible split frequency operation Programmable memory scanning with scanstop threshold adjustable with the RF Gain control All accessories installed including AM, FM, Marker Speech processor, shift filters, 600Hz CW filter and keyer. New heatsink design and ducted cooling system allow

100W o/p at 100% transmitter duty cycle Selectable semi break in or full irreak in and built in mambio kever with dot-dash memory.

Three m croprocessors control most of the switching and adjusting functions normally done by hand and optional CAT interface unit allow further operating flexibility with an external computer

100% duty only with FP757HD

| _                   |
|---------------------|
| SOUTHAMPTON         |
| SMC Ltd             |
| 38/38 Rumbridge Str |
| Tetten              |
| Southampton         |
| Southematon         |
| 10703) 887333       |
| 9-5.30 Mor-Set      |
|                     |

SMC 0 and 257 Otiey Read Leeds 16 Yorkshire 102 High Street New Whittingto

SMC (T.M.P.) Unit 27 Piefeld Workshops Pinfold Lane, Barkley Buckley 117441 544561 9.30-5.00 (Lunch 11.45) Tue-Sat

DOC Liber

SMC (Seets) 27 Mortoe Street EH15 2HR 031-857 2430 10-5-00 Tee-Fri

HEAD OFFICE ORDER S.M. HOUSE, RUMBRIDGE STREET, TOTTON, SOUTHAMPTON, SO4 4DP, ENGLAND Tel: Totton (0703) 867333, Telex: 477351 SMCOMM G, Telegram: "Aerial", Southampton

# **Technical Books and Manuals**

(ENGLISH AND AMERICAN)

| AERIAL INFORMATION Antenna Handrook (Orrand Cowan) Practical Aerial Handrook, Znd Edition (King) Beam Antenna Handrook Cubical Guad Antennae. 2nd Edition Simple Low Cost Wife Antennas, by Orr 373 (Dioble Ind Long Wife An                                                                                                                                                                          | £4.55<br>£10.60<br>£4.35<br>£3.90<br>£6.20<br>£2.30<br>£6.55<br>£6.70 | Radio Stations Guide                                                                                                                                                                                                                                                                                                                                                                                                                                                                                                                                                                                                                                                                                                                                                                                                                                                                                                                                                                                                                                                                                                                                                                                                                                                                                                                                                                                                                                                                                                                                                                                                                                                                                                                                                                                                                                                                                                                                                                                                                                                                                                           | £5.00<br>£2.05<br>£2.25<br>£2.30<br>£2.45<br>£2.05                              |
|-------------------------------------------------------------------------------------------------------------------------------------------------------------------------------------------------------------------------------------------------------------------------------------------------------------------------------------------------------------------------------------------------------|-----------------------------------------------------------------------|--------------------------------------------------------------------------------------------------------------------------------------------------------------------------------------------------------------------------------------------------------------------------------------------------------------------------------------------------------------------------------------------------------------------------------------------------------------------------------------------------------------------------------------------------------------------------------------------------------------------------------------------------------------------------------------------------------------------------------------------------------------------------------------------------------------------------------------------------------------------------------------------------------------------------------------------------------------------------------------------------------------------------------------------------------------------------------------------------------------------------------------------------------------------------------------------------------------------------------------------------------------------------------------------------------------------------------------------------------------------------------------------------------------------------------------------------------------------------------------------------------------------------------------------------------------------------------------------------------------------------------------------------------------------------------------------------------------------------------------------------------------------------------------------------------------------------------------------------------------------------------------------------------------------------------------------------------------------------------------------------------------------------------------------------------------------------------------------------------------------------------|---------------------------------------------------------------------------------|
| The (ARRU, Antense Anthology We meter Antense Handbook, F. C. Judd C28CX We meter Antense Handbook, F. C. Judd C28CX He Antense so Alloued tree (FSCB). C3 and SWL (Tab) C6 and SWL (Tab) Home-Brew HE/VIF Antense Handbook (Tab). 25 Simple Shortwave Broadcast Band Aenals 25 Simple Shortwave Broadcast Band Aenals 25 Simple Antere Band Aenals (E. M. Noll) VHF Propagation Handbook, by WA4MVI. | £3.65<br>£6.35<br>£6.10<br>O/S<br>£6.50<br>£2.25<br>£2.25<br>£3.55    | Teleprinter Handbook, New 2nd Ed. (RSGB). TVI Manual (2nd Edn.) (RSGB). TVI Manual (2nd Edn.) (RSGB). Total Control (1998). Softcover. The Radio Amateur's Handbook 1984 (ARRL), The Radio Amateur's Handbook 1984 (ARRL).                                                                                                                                                                                                                                                                                                                                                                                                                                                                                                                                                                                                                                                                                                                                                                                                                                                                                                                                                                                                                                                                                                                                                                                                                                                                                                                                                                                                                                                                                                                                                                                                                                                                                                                                                                                                                                                                                                     | £11.05<br>£13.70<br>£1.85<br>£12.50<br>£15.75<br>£1.70<br>£4.35<br>             |
| BOOKS FOR THE BEGINNER Amateur Radio (Lutterworth Press) Questions and Answers on Amateur Radio, by Elements of Electronics, Book 3. Elements of Electronics, Book 4. Solid State Short Wave Receivers for Beginners IR A Perfold)                                                                                                                                                                    | £9.60<br>£2.40<br>£2.50<br>£3.35                                      | Amateur Radio Operating Manual (RSGB) 2nd Ed .<br>Oscilloscopes — How to Use Them, How They<br>Work (Newnes)                                                                                                                                                                                                                                                                                                                                                                                                                                                                                                                                                                                                                                                                                                                                                                                                                                                                                                                                                                                                                                                                                                                                                                                                                                                                                                                                                                                                                                                                                                                                                                                                                                                                                                                                                                                                                                                                                                                                                                                                                   | £4.95<br>£4.85<br>£15.95<br>£10.10                                              |
| Bell, A. Aerickov or Beldor (Bh Edition) Bell, A. Aerickov or Beldor (Bh Edition) Belginners Guide to Bettomer, anw 4th Edition Belginners Guide to Armateur Radio (Newnes), new trile Guide to Amateur Radio, latest 19th Edition Morse Code for the Radio Amateur (RSGB) Understanding Amateur Radio (ARRU, Radio Amateur's Examination Manual, latest 10th edition (RSGB).                         | £5.05<br>£5.05<br>£4.95<br>£3.40<br>£1.20<br>£4.70                    | JUSEAU, REFERENCE BOOKS SAND STAND BORD IT THE REGISTER OF THE | £6.35<br>£8.10<br>£6.00<br>shortly<br>£3.60<br>£3.15<br>£2.40<br>£3.40<br>£6.20 |
| GENERAL Weekend Projects for the Radio Amateur (ARRLI Projects in Amateur Radio and Short Wave Listening (Wewnes) How to Build your own Sold State Oscilloscope (Rayer) How to Design and Make Your Own PCB's frew title) How to Build Advanced Short Wave Receivers Bettur Short Wave Receiption. (8th Ed)                                                                                           | £3.05<br>£3.65<br>£2.25<br>£2.25<br>£2.25<br>£6.20<br>£4.35           | VALVE AND TRANSISTOR MANUALS Towers' International Transistor Selector, latest Edition (IU-Date No. 2). Semiconductor Data Book, 11 into Edition (Newnes) International Transistor Equivalents Guide. International Diode Equivalents Guide.                                                                                                                                                                                                                                                                                                                                                                                                                                                                                                                                                                                                                                                                                                                                                                                                                                                                                                                                                                                                                                                                                                                                                                                                                                                                                                                                                                                                                                                                                                                                                                                                                                                                                                                                                                                                                                                                                   | £10.60<br>£8.05<br>£3.35<br>£2.60                                               |
| FM B Repeaters for the Radio Amateur (ARRL). Easibnder It bould 12 copies of "Short Wave Magazine" together, World Radio BTV Handbook 1994 Edition The World's Radio Broadcasting Stations and European FM/TV (Newnes)                                                                                                                                                                                | £4.65<br>£12.15                                                       | VHF PUBLICATIONS VHF Handbook, Wm. I. Orr W6SAI new 3rd Edition VHF/UHF Manual (RSGB) Jarest 4th Edition The UHF-Compendium, Parts 1 and 2                                                                                                                                                                                                                                                                                                                                                                                                                                                                                                                                                                                                                                                                                                                                                                                                                                                                                                                                                                                                                                                                                                                                                                                                                                                                                                                                                                                                                                                                                                                                                                                                                                                                                                                                                                                                                                                                                                                                                                                     | £8.50<br>£10.30<br>£12.50                                                       |

O/P (Out of print)

arders despatched by return of post
THE ABOVE PRICES INCLUDE POSTAGE AND PACKING

O/S (Out of stock)

Many of these titles are American in origin

(Terms C.W.O)

) o (Out or atour)

numer are subject to alteration without notice.

# Available from SHORT WAVE MAGAZINE

Publications Dept.

34 High Street, Welwyn, Herts. AL6 9EQ.—Welwyn (043871) 5206/7

(Counter Service: 9.30-5.00 Mon. to Fri )

(GIRO A/C No. 5476151)

Phinted by KAN, Printers Ltd. Turbedge Wells for the Programms and Publishers, The Short Ware Chausane Let. 324 high-Street Medison Herrs ALGRED The Short Have Management of the ALGRED The Short Have Management of the ALGRED AND ALGRED THE ALGRED AND AL