

VOL. XLI

SEPTEMBER 1983

NUMBER 7

# the **NRD515** receiver, a joy to own.....



If I am absolutely honest, I am not certain whether I own a NRD515 because of its unbelievable performance as a general coverage receiver or just for the sheer pleasure of having and constantly admiring probably the finest piece of equipment available today.

Perhaps it comes down to the same thing, certainly the other NRD owners I have spoken to have all expressed the same feelings, that the NRD515 is a receiver in a class of its own.

As a person not owning the receiver, you may ask what sets this particular one above all the others. This is difficult to define – the feel of the equipment when wandering over the crowded band, its signal handling capability and selectivity can only really be appreciated by use. Technically, the equipment is above reproach. JRC's manufacture and production control methods as applied to other items in the range are equally applied to their amateur products. The other items referred to, only a small part of the vast range, are marine radio equipment, Marisat mobile terminal, Omega navigators, Doppler sonar, echo sounder/fish finders, communication satellite earth stations and a complete range of avionic beacons, radar and associated products. Indeed, a wide range application of electronic and radio technology for land, sea and air.

You may be forgiven for associating such advanced technology with complexity of operation, a piece of equipment that needs an operator with an electronics degree. However, this assumption is incorrect. The NRD515 is easy to use with the minimum of controls to ensure the operator really enjoys his listening time. Digital readouts, MHz, mode and filter bandwidth switches together with a VFO knob that will tune the band continuously without using any other control, from 100 kHz to 30 MHz or vice versa. To assist with difficult band conditions the NRD515 has pass band tuning and the medium wave broadcast section to 600 kHz to

1.6 MHz has a preselector control to cope with crowded conditions.

To give real "armchair copy" JRC have introduced the NCM515 remote control keypad. As its name suggests the NCM515 enables frequencies to be quickly keyed into the receiver. Four memories are provided, two rates of frequency stepping in increments of either 100Hz or 10MHz and finally the ability to add to or subtract from the operating frequency by any frequency step. Add the optional 600 Hz CW filter and the 96 channel memory unit and, as the other NRD owners would say, "a joy to own".

NRD515 monitoring receiver£	985 inc VAT
NDH515 96 channel memory unit.	£198.00 inc. vat.
NCM515 remote frequency controller	. £125.00 inc. vat.
NVA515 speaker.	£ 34.50 inc. vat.
CFL260 500 Hz cw filter	£39.10 inc. vat.
CFL230 300 Hz cw filter.	£64.00 inc. vat.
ST3 headphones.	. £42.55 inc. vat.

# LOWE ELECTRONICS

Chesterfield Road, Matlock, Derbyshire. DE4 5LE. Telephone 0629 2817, 2430, 4057, 4995. Telex 377482.

# LOWE SHOPS

LOWE ELECTRONICS IN MATLOCK, located on the Chesterfield road out of Matlock, that is the A632 and open Tuesday to Friday from 9 am to 5.30 pm (closed for lunch 12.30 to 1.30) and Saturday, open all day from 9 am to 5 pm. A visit to Matlock can be an outing for the family, the local scenery, the Heights of Abraham, Lovers Walk, etc. Ample free parking in our car park and when you have browsed then lunch in one of the towns pleasant restaurants. Amateur Radio with the family in mind.

Telephone: 0629 2817, 2430, 4057, 4995.

LOWE ELECTRONICS IN GLASGOW, located at 4/5 Queen Margarets Road, which you will find off Queen Margarets Drive (take Great Western Road out of the City and turn right at the Botanical Gardens traffic lights). A quiet sedate part of the city, easy street parking and a warm welcome from Sim, our shop manager. Open all day from Tuesday to Saturday, 9am till 5.30pm during the week and 9 am till 5 pm on Saturday. Whilst in the area the Botanical Gardens are well worth a visit. The Glasgow Shop has a full display of our range of amateur radio products and a stock room to meet your every demand. For your Amateur Radio needs visit Lowe Electronics in Glasgow. Telephone: 041-945 2626.

LOWE ELECTRONICS IN THE NORTH EAST OF ENGLAND, set in the delightful market town of Darlington, the shop displays the full range of amateur products sold by the company. Our address in the town is 56 North Road, that is the A 167 Durham road out of Darlington. Open Tuesday to Friday from 9 am till 5.30 pm, Saturday from 9 am till 5 pm (closed for lunch 12.30 to 1.30). A huge free car park across the road, a large supermarket, bistro restaurant and banking facilities combine to make a visit to this delightful market town a pleasure for the whole family. Telephone: 0325 486121.

LOWE ELECTRONICS IN LONDON, our shop in the Capital City, easily found on the lower sales floor of the Hepworths' shop on Pentonville Road, within three minutes walk of Kings Cross railway station. Open all day Monday to Saturday, six days a week, from 9.30 am to 5.30 pm during the week and from 9.30 am to 5 pm on Saturday, a warm and courteous welcome, together with sound advice awaits those who enter. The entire range of amateur products is on display, backed by a considerable amount of stock. When in the City, visit Lowe Electronics.

# check the price, £128 inc vat.

The rig you will forget you are carrying. . . .

With overall dimensions of 140mm high, 69mm wide, 26mm deep and weighing only 260 grams (including aerial and batteries), the LS-20XE fits easily into your pocket giving perfect portable communication.

Long range communication. . . .

A newly developed dual gate MOS FET is used in the RF stage of the transceiver which considerably improves receiver performance. The internal 50mm diameter speaker ensures clear audio under difficult portable conditions.

• Full coverage of 2 metre amateur band.... The transceiver covers 144 to 146 MHz in 5 kHz steps and has repeater shift and automatic tone burst.

Switchable output power for extended operation....
 In order to extend portable operation, transmission

power level is switchable, 1 W, 500 mW and 100 mW, so depending on the terrain and conditions, the most economical level can be selected.

• Simple to operate. . . .

Simplicity of operation is a special feature of this rig and many optional accessories are available. Of major interest is the matching headset SH-2 having built-in vox, this convenient accessory provides simple and safe operation whilst cycling, walking, etc.

#### ACCESSORIES

SH2 Headset (VOX built-in) £ 19.50
CA610 AC chargerT.B.A.
CS612 Mobile charger£6.50
SH1 Speaker mike£13.80
SFT20 Soft case £4.10
AAA Ni-Cad battery (4 batteries

required).....T.B.A. CP615 Battery carrying pack. £10.25

# the Belcom **LS 20XE**, a new dimension in portable amateur radio.

Now, an opportunity for you to buy at a greatly reduced price the LOWE TX40 c.b. transceiver. Now priced at £29.50 carriage £3.00, the LOWE TX40 is a reliable, well built and popular rig. A deluxe version of the transceiver fitted with an additional filter is available for an additional £8.50. Take this opportunity to buy at this fantastic price a LOWE TX40 c.b. transceiver.

\*\*\*\*\*\*\*

Telephone: 01-837 6702.

## **LOWE ELECTRONICS** Chesterfield Road, Matlock, Derbyshire. DE4 5LE.

Telephone 0629 2817, 2430, 4057, 4995. Telex 377482.



Postella 2

\*\*

\*\*

\*\*

× ⊁

⊁

\*\*\*

\*\*

2	2	7
Э	э	1


U	t a selection	•••	٠
TRIO EQUIP	2M/70cm FM Mobile transceiver.	nc. VAT	Carr.
TW4000A		469.00	6.00
VS1	Voice synthesiser.	24.50	0.75
TM201A	2M Mobile transceiver.	269.00	
TM401A	70cm Mobile transceiver	299.00	6.00
TS9305	New 160-10m transceiver with general coverage receiver	1216.70	6.00
AT930	Automatic ATU 80-10m ham bands. Fits inside TS930	141.91	6.00
SP930	External speaker unit with switched filters	59.34	2.50
SO1	Temperature compensated oscillator unit	138.92	1.00
	HF transceiver 160-10m with general coverage receiver	736.00	6.00
TS4305 PS430 SP430	Mains PSU for TS430S with built in cooling fan	112.93 29.44	6.00 2.50
MB430	Attractive matching speaker for TS430S.	11.27	2.00
FM430	FM option unit for TS430S	34.50	1.00
YK88A	6kHz AM filter. Can also use YK88C/CN/SN	33.40	0.75
T\$8305	160-10m transceiver with the new bands. Successor to TS820	697.82	6.00
VFO230	Digital VFO with memories and digital readout.	243.80	6.00
AT230	All band ATU and power meter. Matches TS830S	135.70	6.00
SP230	External speaker unit with switched filters	41.17	2,50
DS2	Optional dc pack for TS830S	50.14	1.50
SM220	Station monitor scope	209.07	6.00
BS8	Panoramic display for TS830/180/820series	52.44	1.50
BS5	Scan board as above but for TS520 series	52.44	1.50
KB1	Deluxe ball race knob for TS830/530 series	10.35	0.75
TS530S	160-10m transceiver with the new bands. Successor to the TS520.	595.00	6.00
VFO240	External VFO for the TS530S	92.92	6.00
TS1305		559.36	6.00
TS130V TL120	200W pep linear for TS120/130series.	456.32	6.00 6.00
MB100A	Mobile mount for TS120/130 series	18.63	2.50
VF0120	External VFO unit	98.67	6.00
SP120		26.45	2.50
AT 130	100W aerial tuner including new bands	93.15	2.50
PS20	AC power supply for TS120/130V	57.96	6.00
MA5	New TRIO 5 band mobile aerial system. Absolutely complete	106.03	6.00
TL922	160-10M 2KW linear. 3-500Z tubes included	724.50	6.00
LF30A	HF lowpass filter. 1 KW rating	21.16	1.50
TS780	2m/70cm all mode transceiver.	843.87	6.00
SP70	External speaker unit for all TS700series	23.46	2.50
BU1	Backup battery case	8.28	0.75
TR9130	NEW 2m multi mode mobile/fixed station transceiver	433.32	6.00
PS20	AC power supply for T R9000	57.96	6.00
BO9A	Base plinth for T R9130	39.33	6.00
TR7930	NEW MODEL 2m transceiver with large LCD display	305.21	6.00
SP40	Mobile speaker unit for TR7800, TR9000 and TR8400	14.26	1.00
TR2300	2m FM synthesised portāble transceiver	152.03	6.00
VB2300	10W amplifier for TR2300	65.78	2.00
MB2	Mobile mount for TR2300 and VB2300	21.16	2.00
TR2500	Compact 2m FM synthesised handheld NEW MODEL	232.53	6.00
VB2530	30W amplifier for TR2500	69.69	2.00
ST2	Base stand and quick charger	51.98	2.50
SC4		13.80	0.75
MS1 SMC25	Mobile stand and power unit	31.97	2.00
PB25	Speaker/microphone	16.10 25.07	1.00 1.00
LH2	Deluxe leather case.	24.15	1.00
BT1	6 piece AA size manganese battery case.	5.98	0.75
DC25 TR3500	DC power supply for TR25/3500 from 12 volts	16.10	1.00
PS10	Accessories.	250.70	6.00
	Matching power supply for TR8400.	64.86	6.00
R600	NEW MODEL, Synthesised GC receiver 150kHz-30MHz.	257.60	6.00
R2000	NEW General coverage receiver with host of features For suitable aerial tuner see UL 1000 in Mizuho section.	398.82	6.00
HC10	Digital station world time clockUltra light deluxe headphones	67.62	2.50
HS6		16.79	1.50
HS5 HS4	Deluxe headphones for all TRIO equipment	23.00 11.27	1.50 1.50 1.50
DM81	Economy headphones Multi purpose dip resonance meter. 700kHz-250MHz	71.07	2.00
_			
NRD515	COVERAGE RECEIVERS, SEPARATE TRANSMITTERS New synthesised HF monitoring receiver.	985.01	6.00
NHD515	Multi channel memory unit for NRD515.	198.00	6.00
MCM515		125.00	6.00
NVA515	Matching loudspeaker unit	34.50	2.50
CFL260		39.10	0.75
CFL230	300Hz CW filter for NRD 515.	64.00	0.75
NSD515		1223.60	6.00
NBD515	Matching power supply	148.35	6.00
JST100	Digitally synthesised 160-10m transceiver	998.00	6.00
NBD500G	Matching PSU for JST 100	149.50	6.00
NVA88	Matching speaker for JST 100	37.50	2.50
NFG97	ATU/SWR/POWER meter for JST100.	150.00	6.00
SRX30D	Digital readout HF receiver 500kHz $\mbox{-}300$ MHz AM/SB/CW/FM. Now supplied fitted FM detector as standard.	215.00	6.00
2m PORTAB SB2X	LES (non TRIO) New 2m SSB/CW portable. Covers 144-144.6 and 144.8-145	165.00	6,00

TE MAGA		_	
		nc. VAT	Carr.
AR22	2m FM pocket synthesised receiver 141-149MHz	89.00	2.00
AR22 SR9	Flexible antenna	3.50 46.00	0.50 2.50
SR1000E	DAIWA 1000 channel PLL receiver 144-154MHz.	83.50	2.50
AMR2178	2m FM scanner fitted 8channels	126.50	2.50
FS10	2m FM high performance pocket scanner. Less crystals	85.00	2.50
KEYS AND K			
CW3	Self contained morse practice oscillator	7.64	1.00
HK708 HK702	Straight key. Ball bearing pivots. Non skid base Deluxe version of above on marble base	13.20 28.79	2.00 2.25
MK 704	Squeeze paddle	13.20	1.00
EK150	Electronic keyer. Built in sidetone. Solid state or relay keying	87.99	2.50
MK1024	Electronic keyer with 1024 bit memory	149.50	2.50
DK210	DAIWA electronic keyer with speed indication. Needs	47.00	2.25
	paddle (MK 704).	47.00	2.20
ROTATORS DR7500X	The superb DAIWA range For HF 3element beams, Preset controller, 6 core cable	113.72	6.00
DR7500R	As for DR7500X but using the DAIWA round controller	125.00	6.00
DR7600X	Heavy duty. Will take up to 2 element 40m beam. Preset		
	control	163.49	6.00
DR7600R	As for DR7600X but using the DAIWA round controller	176.29 19.50	6.00 2.50
KS065	Deluxe bearing for fixing stays to rotating mast	19.50	2.50
MOBILE AER 2E	IALS HOKUSHIN RANGE 2m %, 3.4 dB gain, foldover base	9.00	2.00
2NE	2m %, 4.5 dB gain, foldover base	13.77	2.00
430 Oscar	70cm % + % + % supergain mobile aerial	16,50	2.00
320	2m stainless ¼ wave on PL259 plug.	1.65	1.00
G4MH	MINIBEAM. Compact beam for 20, 15, and 10m	88.50	6.00
MOBILE WHI		E E0	6.00
HG3F SW2	2m % stainless whip and coil.	5.50 1.80	6.00
SW1	High band stainless steel whip.	1.30	1.00
SCC	Standard base mount for above whips	4.00	1.00
SCC/B	As above but with quick release bayonet base	5.49	1.00
MA200 HG3FA	Deluxe magnetic base with 3m coax ★ NEW ★ % gain aerial for air band mobile. SCC base mount	18.50	1.75
HOUFA	extra	6.90	6.00
BASE STATI			
HF5 HF5R	80-10m HF vertical. No radials required when on ground post	55.75	6.00
GPV5	Radial kit for use when mast mounting HF5	35.00 33.90	6.00 6.00
GP23	High performance 2M 3 section colinear	39.00	6.00
GPV720	144/430MHz dual band base station vertical	33.90	6.00
GPV7	High performance 70cm % + % + % base station colinear	29.00	6.00
SCAN-X GDX2	65-520MHz discone for wideband scanner receivers The classic wideband aerial. 3 dB gain over the range	17.45	6.00
GDAZ	50-480MHz	45.50	6.00
POWER AND	SWR METERS		
CN520	1.8-60MHz mini cross needle power/SWR meter	36.50	1.50
CN540	50-150MHz mini cross needle power/SWR meter	39.50	1.50
CN550	144-250MHz mini cross needle power/SWR meter.	39.50	1.50
CN620A	1.8-150MHz cross pointer power and SWR meter. Up to 1 KW	57.00	2.50
CN630	140-450MHz cross pointer power and SWR meter. Up to	07.00	2.00
	200 W	85.00	2.50
CN650	1.2-2.5 GHz cross pointer power and SWR meter. Up to 20W	114.01	2.50
CNA 2002 CNW 409	As for CNA 1001A but 2 KW rating for tuner and power meter	228.00 130.00	6.00 6.00
CNW409 CNW919	1.8-30MHz 200 W general coverage tuning unit	92.00	2,25
	CCESSORIES		
CS201	Two way 50 ohm coax switch. 0-500 MHz,	13.95	2.00
CS401	Four way 50 ohm coax switch. 0-500MHz	43.50	2,50
CX3A	Three way coax switch. 0-30MHz. Receiver or low power tx	0.50	1.55
EDROA	only	6.50 12.80	1.50 1.00
FBB9A EIS	Small egg insulator. Glazed ceramic 4 cm long	0.35	0.50
EIL	Large egg insulator. Glazed ceramic 5 cm long	0.50	0.50
KRT100	Mini pocket meter. Up to 1000V ac/dc. 1000 ohm/V	5.75	1.00
KRT200	18 range 20K/V station test meter	10.50	1.50
KRT500	43 range 50K/V top quality test instrument	19.50	2.00
GT 1000 AF606K	Excellent digital multimeter at a reasonable cost DAIWA all mode active filter. PLL system with incredible	39.50	1.50
	performance	63.25	2.00
LA2035	DAIWA 2m linear amplifier, very small. 0.5-3 W/30W at	40.50	
PC100	13.8V DAIWA 100 channel selective call unit for any transceiver	49.50 43.50	2.00 2.00
	****		
*		***	
🖌 HER	E AT OUR HEAD OFFICE		*
*	A L A COL FRANCE I FARME		
J Here a	it our head office in Matlock, we hold the large	est stoc	ks

Here at our head office in Matlock, we hold the largest stocks \* of tranceivers, receivers, aerials, cable, meters, rotators, plugs, sockets, etc. for you, the radio amateur. If you link this × comprehensive stock to the acknowledged fastest mail order × service in the business then you have LOWE ELECTRONICS. If × you don't live near a LOWE ELECTRONICS shop, then send 70p for a full catalogue or a large stamped addressed envelope for the specific leaflet you want, by return of post you will receive the information you require plus our latest price list together with extra information on current special offers. Remember for the fastest in mail order contact LOWE CLECTRONICS. And for your added convenience we accept orders on ACCESS, BARCLAYCARD and of course the LOWE \* CARD. CARD.

ONICS LOWE BLBCTR Chesterfield Road, Matlock, Derbyshire. DE4 5LE. Telephone 0629 2817, 2430, 4057, 4995. Telex 377482.





# Communications Ltd.

BUCKLEY, STOKE, GRIMSBY, JERSEY, EDINBURGH.

#### STATION ACCESSORIES ANTENNAS VHF **ANTENNAS HF** JAYBEAM P&F HY GAIN HANSEN P&P 7dBd £29.90 £2.20 41/4N Yaci 4 element 12AVQ Phasing herness 2-way Halo head only Halo with 24" mast £89.70 £1.50 £1.20 £1.50 Vertical 10, 15, 20, 14,0'H 50.60 2.75 F\$710H 1.8-60 MHz 15/150/1500W Pep PMH2/4M £16.10 FOC HO/2M 0484 £5.98 £6.55 144V0/WB Vertical 10, 15, 20, 40 18.0'H Vertical 10, 15, 20, 40, 80M 25.0'H Roof mounting Kit 12AVQ 14AVQ & 18AVT Vertical 10, 15, 20, 40, 80M 19.0'M 64.40 2.75 ES 71 DV 50.150 MHz 15/150W Per F88 70 FOC 1.8-80 MHz 20/200/2000W Pep 50-150 MHz 20/300W Pep FOC 113.85 2.75 FS50HF £88.70 1BAVT/WB HM/2M C5/2M OdBo £54.82 £2.50 38.52 2.75 38.22 2.75 Colinear omni vert 4.8dBd 14RM0W FS50VP £69.70 LW5/2M LW8/2M LW10/2M Yagi 5 element 7 8rlBr F14.37 £2.50 1.8V ES500H 1.8-80 MHz 20/200/2000W Pen £88.70 FOC 50-150 MHz 20/200/2000 50-150 MHz 20/200W Pep 1.8-80 MHz 20/200/1000 50-150 MHz 20/200 Yagi 8 element Yagi 10 element £17.82 £24.15 £2.50 £2.50 £69.75 £48.40 £46.40 FOC 103BA 3 Ele Yagi 10 metres 17.0'LE 8.0'B FS500\ 9.5dBd 67.85 3.50 5 Ele Yagi 10 metres 16.5'LE 24.0'B 155.25 3.95 10.5dBc F\$300H 105BA Yaci 16 element £35.07 3 Ele Yagi 15 metres 23.0'LE 12.0'B 5 Ele Yagi 15 metres 24.5'LE 25.0'B FOC LW16/2M 13 4dBd £3.20 15384 90.85 3.50 ES300V Yagi 14 element 10 ele Parabeam 12.8dBd 11.7dBd £36.23 £44.85 £3.20 £3.20 236.90 5.90 178.25 4.90 FS200 FS001M 1.8-150 MHz 20/200 Pep 1.8-30 MHz 20/200W Pep 1.8-30 MHz 20/200W Pep 1.8-30 MHz 200/2000W Pep FOC 14Y/2M 155BA £50 80 £51.35 PBM10/2M PBM14/2M 203BA 3 Ele Yaci 20 metres 35.0'LE 16.0'B 3 Be Yagi 20 metres 35.01£ 16.018 4 Be Yagi 20 metres 36.51£ 26.018 5 Be Yagi 20 metres 36.51£ 24.018 2 Be Yagi 40 metres 36.51£ 34.018 3 Be Yagi 10.154 23.01£ 13.018 3 Be Yagi 10.154 23.01£ 13.018 3 Be Yagi 10.154 20.012£ 14.018 3 Be Yagi 10.15420M 24.21£ 12.018 3 Be Yagi 10.15420M 27.31£ 6.018 1 Be Yagi 10.15420M 27.31£ 6.018 1 Mandabited 75 Els 31.10£ 18.018 "Thundebited 75 Els 31.10£ 18.018 14 ele Parabeam 13.7dBd £55.77 (3.20 204RA 286.35 7.30 FS601MH £51.35 FOC 14/2M Quad 4 element Quad 6 element 9 4dBd £29.37 £2.50 2058A 402BA 396 75 9 40 ESBOOM 50-150 MHz 20/200W Pep £51.35 FOC £2.50 £2.50 £2.50 £2.50 Q6/2M £39.10 £44.85 247.25 6.50 FS600M FS210 430-440 MHz 5/20W Pep 1.8-150 MHz 20/200W Auto SWRSWR £51.35 £55.20 FOC 10.9dB D810/15A 08/2M Quad 8 element 11.9dBd 196.95 4.30 Yagi 5 over 5 slot Yagi 8 over 8 slot Yagi 8 ele crossed Yagi 8 ele crossed TH3JNR TH2MK3 TH3MK3 05/24 10dBd £25.30 202 40 3 50 F\$301M 2-30 MHz 20/200W £35.65 FOC 2-30 MHz 20/2000W 50-150 MHz 20/200W 2-30 MHz 20/200W Head FOC 08/2M 5XY/2N 11.1dBd 7.8dBd £34.50 £28.17 £2.50 £2.50 169.05 3.50 274.85 5.30 ES301MH £35 85 FS302M FS711H £35.65 419.75 6.70 £36.80 8XY/2M 9.5dBd £35.65 £2.50 £2.50 TH50XX Yagi 10 ele crossed Hamess cir polarisatio 'Thunderbird'' 6 Ele 31.1'LE 24.0'B 10XY/2M 10.8dBd £46.00 THEOXY 386 75 8 50 ES7114 50-150 MHz 20/200W Head F36 80 FOC "Thunderbird" 7 Ele 31.1 LE 24.0 B "Thunderbird" 7 Ele 31.0 LE 20 TR 2 Ele Quad 10, 15, 20M 13.5 TR 8.0 B Dippole Tape 10, 15, 20, 40, 80M 132 PMH2/C PMH2/2N £9.77 £12.85 £1.50 £1.50 511.75 8.75 354.20 6.00 FS711U HB1 430-440 MHz 5/20W Head FS711H Coupler £36.80 £23.75 FOC TH70XX Hamess car polansabon Hamess 2-way 144 MHz Hamess 4-way 144 MHz Colinear Omni Vertical HYQUAD PMH4/2M £28.75 £1.50 18TD 121.90 2.80 V81 FS711V Coupler £23.75 FOC C8/70 6.1dBd 12.3dBd FR2 10 £2.50 £2.50 UB1 FS711U Coupler 3.5-150 MHz 20/200/1000W HF £23.75 FOC £25.87 JAYBEAM £37.20 FOC 08/70 FS 5E Yagi8 over 8 slot P8M18/70 18 ele Parabeam 24 ele Parabeam 13.5dBd £32.20 £2.50 VR3 Vertical 10-15-20M 0C Short 6lb 13.5'H 48.00 2.50 FS5S 1.8-150 MHz 20/200/1000W HE £37.95 145 & (432 MHz) 5/20/200 144 3.5-150 MHz 20/200/1000W HF 3.5-150 MHz F/S Meter ant. PBM24/70 LW24/70 15.1dBd 14.8dBd £42.55 £27.02 £2.50 £2.50 FS7 SWR3E FOC TB3 3 Ele Yagi 10-15-20M 14.6'TR 14.1'B 189.75 5.40 £41.00 £25.00 Yaci 24 element MBM28/70 MINI BEAM £28.45 FOC 28 ale Multibeam 11.5dBd £21.27 £2.50 SWR3S Vertical Ministure 10-15-20M 8ib 11 57H 59 00 2 50 3.5-150 MHz Twin Meter 3.5-150 MHz 5/20W 1.8-150 MHz 5/20W 1.8-150 MHz 6/30/150W MRM49/70 48 de Multihean 14 0dBd F35 85 £2.50 SWR508 £28.45 FOC FS200 FS-800 FOC MBM88/70 88 sie Multibeam 16.3dBd £48.87 £2.50 HO1 "Mini" Quad beem 10-15-20M 11.0'LE 4.5'B 139.00 4.00 £37.95 £115.00 £2.50 £2.50 £1.50 £1.80 £42.55 G4MH MINI BEAM Mini Beam 10-15-20M 8XY/70 Yagi 8 ele crossed 10dBd 12XY/70 Yagi 12 ele crossed 12dBd £52.90 PMH2/70 PMH4/70 Harness 2-way Harness 4-way £10.35 82.50 4.00 J0110 1.5-150 MHz 10/100W £13.80 FOC SMC TRAPPED DIPOLE 10-80M 119' Potted Traps. 13.5dBd CR2/23CN Corner reflecto £40.25 £2.50 14SWG H/D cu traps 1000W PEP Portable cu/terylene 75' coax High Power 7MHz 1000W Per per SMCTDAH 43.41 2.50 Harness 2-way MIRAGE PMH2/23CM £31.05 £1.50 SMCT0/P 59.80 2.50 MP2 50-150 MHz 50/500/1500W Pep £100.09 FOC SMCHPT 15.52 1.80 SMC-HS SMC SMCGDX1 SMCGDX2 GDXA SMCVHFL Discone 80-480 MHz 3dB½ 3.3' Discone 50-480 MHz 3dB½ 6.2' Discone 100-440 MHz 3dB½ Discone 65-520 MHz RX only 5.0' SMC-HS ANTENNA 40 25 2 50 S3-30L T3-170L £8.80 FOC £14.95 FOC Mini CR Vertical 10, 15, 20, 40, 80M 15.7' Radial Iki Ioaded 6.5'-7.3' Vertical 10-18-24M 1000W PEP 16.0'H NB: PRICES INCLUDE VAT AT 15% 48.45 2.50 33.75 2.50 SMCHP5V 54.80 2.50 3.5-170 MHz Relative SMCHP58 34.90 2.50 SMCHF3VNB 51.35 2.50 15.70 2.50 Discome 85-520 MHz RX only 5.0° Colinear 2M 3 × % wave 5.8db X 14.6° Colinear 2M Mubt % wave 6.5dB X 10.2° % wave c/w ground plane 3.4dB X 4.6° 2M Sviss Quad for vertical mounting Colinear 7.2db X 2M 5.7dB % 70cm 3.6° GM HB3CV 2 Driven elements 1.44/132 Driven elements MORSE KEYS SMCGP23 39.85 2.50 8KU1 HK703 Squeeze Key Straight Key 630.30 £1.20 £1.20 SMCGP144W 27.60 2.50 18.00 2.50 Carriage extra, mainland rate shown £25.70 SMCGP2M SMCSQ144 Straight Key Straight Key Straight Key Straight Key HK 704 £17.65 £1.20 57.80 2.50 ANTENNA ROTATORS HK 706 F14 60 £1.00 SMCGP432X 29.90 2.50 £14.60 £13.75 £36.40 £45.60 ε1.00 ε1.75 ε1.75 HK707 HK710 SMC702V 29.90 2.50 SMC2HB6 19.95 2.50 Straight Key Key Mounting Mechanical Bug 144/432 Duplexer 50W 30d8 isolation Bernent 144MHz 1/4 wave ed8½ Bernent 144MHz 5/8 wave 3.ed8½ HK808 SMCHS770 15.35 1.50 2.30 1.50 RL 03 Bell 5 Core Light Outv £40.25 £1.50 £1.75 505 AR30 KP250 5 Core 5 Core 6 Core HK 711 £29.50 Bell Offset Light Duty Light Duty SMC20W F40.25 8K 100 £22.25 £56.35 £54.91 £56.92 SMC2NE 8.90 1.80 Bernett 144Wht2 7/3 Wave 3,803 % Bernett 144MHz /12 wave 3,048 % Bernett 144MHz /18 wave 4,548 % Bernett 144MHz /18 wave 4,548 % Bernett 144MHz /18 wave 5,248 % Bernett 432MHz 2 % 5/8 5,548 % Bernett 432MHz 3 % 6,385 % 2M 2,748 % 70cm 5,148 % MK701 Single Lever Pade £25.25 £1.60 SMC2VI 11.50 1.80 Bell Offset Lighter Duty Single Lever Paddle Squeeze Key Squeeze Key MK 702 £26.45 £1.60 SMC78F SMC78B 9502B 3 Core Lighter Duty Medium Duty 13.80 2.00 £1.75 £1.75 £1.75 £1.75 MK703 £25.96 AR22 9508 Bell Offset 4 Core F67.85 13.80 2.00 3 Core Medium Outy MK705 £22.60 £80.21 SMC88F 18.80 2.00 MK 706 Squarze Key £19.50 12.65 1.80 16.85 1.80 £90.85 SMC258 AR40 Bell 5 Core Medium Duty IKP60 SR1 £9.95 £12.65 FOC £91.43 £97.75 £112.12 £113.85 Bel Bel 5 Core 6 Core 4 Preset Medium Medium matches KR500 BT1 SMC358 Straight Key KR400 KR500 16.65 1.80 SMC70N2M SMCHS770 144/432 dunlexer 50W 30d8 isolation 15 35 1 50 Thro 6 Core Bevation 5 Position Medium MORSE FOUIPMENT SMCGCCA Gutter clip 4 mtrs Cable Magnetic base c/w 4M cable 9.95 1.80 AR50 Rel Squeeze CMOS 230/13.8V Memory 4096 Multi Ch Mem Back Up 230/13.8V £69.00 £2.00 KR400RC C045 KR600RC KP100 Bell 6 Core 8 Core £114.94 £136.85 Medium Outy 9.95 1.80 KP200 Heavy Duty £155.25 £2.50 8 Core Bell Bell Heavy Duty £163.30 2M ASCOT ANTENNAS MOBILE HAM IV 8 Core 8 Core Heavier Duty Heavier Outy (258.75 Datong (The losenest prices) Complete with bases 340COM % × KR200 OR C Bel £314.52 FOC D70 Morse Tutor £56.35 and cabl (327.75 T2X Bell Bell 8 Core Very Heavy Outy % × Standard % × Swival % × Sprung % × Standard 6.10 1.50 8.10 1.50 H30D 8 Core **Digital Readout** £493.35 MICROWAVE MODULES - RTTY EQUIPMENT 310C0M Control Cable RC4W £189.00 £219.00 344CON 440CON 10.38 1.50 7.71 1.50 FOC MM2001 RTTY to Demod./Convertor RTTY Transceiver Carriage £1.80 Carriage £1.80 Carriage £1.80 4 Way MM4001 28 p/mb FOC 5 Way 6 Way 33p/mb 51p/mb FOC FOC FOC RC5W MM40001K8 RTTY Transceiver c/w keybd £299.00 10.00 1.50 330C0N Swive RC6W % × Sprung Magnetic Mo MMS1 Morse Talker £115.00 341COM Advanced 'Morse Talker 092 350 Magnetic Mour 10.75 1.50 14.26 1.50 RC8W 8 Way 550/mb Carriage £1.80 MMS2 £155.00 Support Bearing 9502 Lower Mast Clamp KR400/600 MM1000 ASCII to Morse Convertor MM1000K8 ASCII to Morse conv c/w keybd £69.95 FOC 9523 Carriage £2.50 £89.00 FOC 1/2 × Sprung £15.81 351 15.01 1.50 KC038 091 10.75 1.50 Magnetic N unt % £12.07 Carriage F2 50 NB: PRICES INCLUDE VAT AT 15% PRICES INCLUDE VAT AT 15% Prices including VAT and Carriage, but accessories are extra unless sent with lage extra, mainland rate show Mainland carriage where applicable rotators SPECIAL OFFER 100' S/H U.S.A. TRI-EX TOWER £250 + VAT £205 + VAT 57' Teletower c/w RIGGING **ON TOWERS** £375 + VAT 100' Teletower c/w RIGGING LIMITED PERIOD SMC STOCK CARRYING AGENTS WITH DEMONSTRATION FACILITIES GW4FOI { (0639) 52374Day (0639) 2942 Eve Bangor John G13KDR (0247) 55162 Tandragee Mervyn G13WWY (0762) 840656 Stourbridge Andrew G4EJY (03843) 72632 Neath John

AESU

September, 1983











September, 1983

## THE ONLY BRAND WORTH GONG FOR WITH ANY FREQUENCY ...is the brand that gives you the best service in NEW! 1C-271, VHE Multimode

you the best service in every aspect of Amateur Radio, and it's name is ~ ICOM from Thanet Electronics.

# ICOM's Latest The IC-751 HF Transceiver



#### Think about the IC-740.

One of the most popular amateur bands transceivers, make a few improvements such as adding 36 memory channels, doing away with mechanical bandswitching and then add full HF receive capability (0.1-30 MHz) which is even an improvement on the famous R70 and you get a pretty good idea of what the IC-751 is like. It is fully compatible with Icom Auto units such as the AT-500 and IC-2KL and a further option for computer control can be added. There is also a digital speech synthesizer option which will be ideal for blind operators For power supplies you have the option of the IC-PS740 (which fits inside) or the PS-15/PS20 range for external use.

As you would expect there is a built in speech processor, a switchable choice of a J-FET pre-amp, straight through or a 20dB pin diode attenuator and two VFOs allowing split frequency operation.

Other standard features include:- 36 memory channels with scan facility and start/stop timers, a marker, 4 variable tuning rates, Pass Band Tuning, notch, variable noise blanker, monitor switch, DFM (direct feed mixer) in the front end, full break-in on CW and AMTOR compatibility. The first IF is 70 045 MHz. Any XIT and RIT adjustment is shown on the display. The transmitter features high reliability 2SC2904 transistors in a low IMD (-32dB(r 100W) full 100% duty cycle. Power is restricted to 40W on AM and adjustable from 10W on all modes. FM and the IC-FL44A crystal SSB filter are both fitted as standard. As you can see from this brief description the IC-751 is certainly a transceiver worth considering – Why not call us for details?



station

Icom have made improvements to the popular IC-251 and brought it up to date.

Power can be adjusted up to 25W on all modes SSB, CW and FM. Squelch works on all modes and a listen-input facility has been added for Repeater work. There is a switchable front end pre-amp. RIT shift is shown on the display. Why not call us for further details? Options include:

Speech synthesizer announcing displayed frequency.

22 Channel memory extension - with scan facilities. 10 Hz tuning facility. SM5 desk mic Internal chopper PSU (IC-740S)

## IC·R70, HF Receiver



The R-70 covers all modes (when the FM option is included), and uses 2 CPU-driven VFO's for split frequency working, and has 3 IF frequencies: 70MHz, 9MHz and 455KHz, and a dynamic range of 100dB. It has a built-in mains supply.

Other R-70 features include: input switchability through a preamplifier, direct or via an attenuator, selectable tuning steps of 1KHz, 100Hz or 10Hz, adjustable IF bandwidth in 3 steps (455KHz) Noise limiter, switchable AGC, tunable notch filter. squelch on all modes, RIT, tone control. Tuning LED for FM (discriminator centre indicator). Recorder output, dimmer control.

The R-70 also has separate antenna sockets for LW-MW with automatic switching, and a large, front mounted loudspeaker with 5.8W output. The frequency stability for the 1st hour is  $\pm$  50Hz, sensitivity-SSB/CW/RTTY better than 0.32  $\mu$ v for 12dB (S+N) N Am-0.5 $\mu$ v, FM better than 0.32 for 12dB Sinad, DC is optional



## NEWI IC-120, 1296 MHz FM



Thinking of 1296? Then Icom IC-120 could be the answer. Now you can have the sophistication of today's technology on this up and coming band-all built into a unit the same size as

the IC-25E, very compact. **Features include** 

Frequency coverage 1260 - 1300 Adjustable Repeater Shift 6 Memories - with scanning facility

Mode - FM 2 VFO's Deviation + 5 KHz Spurious Emissions - 40dB or better BIT 8 W and 16W (Puma) Linear Amps available shortly

Output Power 1 Wormore

IC-290H, VHF Multimode Mobile



The recently introduced IC-290H has proved so popular that we have decided to concentrate on this (25W) model 2m multimode. With its bright green display. 5 memories, scan facilities on either memories or the whole band, tone-call button on the microphone and instant listen input for repeaters, this little box really is a beauty. The 70cm version, the IC-490E has similar features (although the output is only 10W in this case).



Nearly everybody has an IC2E the most popular amateur transceiver in the world - there is also the 70 cm version which every bit as good and takes the same accessories

## RTTY. Morse & ASCH

Shortwave listeners' and amateurs are able to take more interest in other modes of transmission than speech with the latest range of decoders and senders available. As well as amateur transmissions. there is an abundance of news and other interesting broadcasts which can be read using these space-age devices.

Some models in our range are the Tono 550. 9000E and the Telereader CWR-670, CWR-685E and CWR-610E There is now available a professional version of the Tono 9000E, the PRO-1. which has a built-in scrambler. The Telereader CWR-670 is also available with a built-in VDU which can include a 40 column printer,

TONO 9000E Sender/Decoder **CWR-610E.** Code Master ow RTY ................. Decoder \$2 \*\*\*X\*\*X TONO 550, Decoder

As U.K. importers of the renowned TONO and TELEREADER products, we can offer you a wide range. from a simple morse and RTTY reader which can be plugged into your TV.. to a complete send and receive system with memories and built-in displays, or outputs for high-definition VDU.

As well as stocking the complete ICOM range of equipment suitable for European use, we also sell Yaesu, Jaybeam, Datong. Welz, G-Whip, Western, TAL, Bearcat, Versatower and RSGB publications from our shop and showroom at the address below Come in for a demonstration or just a chat. our qualified sales staff and technicians will be glad to assist you.

### O VOLL (MO) hat time it is

When the globe of this digital clock is revolved, a red lamp indicating a major city in the world will blink, and the current time of that city will be displayed in place of the date. At a glance know the current times of 24 different time zones throughout the world.

This mini-globe clock stands 195mm, high and also has an alarm fitted. This useful device should stop you getting your Amateur friends.

on the other side of the world, out of bed in the middle of the night.



Please telephone first, anytime between 0900 - 2200 hrs.

Thanet Northern, G3LEQ tel: Knutsford (0565) 4040

Securicor or post despatch free, same day if possible.





Your number one source for YAESU MUSEN

FT-980 **ALL MODE HF CAT \*** 

This incredible new transceiver incorporates the highest level of microprocessor control ever offered in an HF all solid-state radio. Including a general coverage (0.15-30MHz) receiver with its own, separate front end, this amateur transceiver offers a new dimension in frequency control; whereby frequencies can be entered by either front panel keypad or tuning dial, and then scanned in selectable steps either freely or between any two programmable limits. Twelve memories include four with special protection, and two large digital displays allow full flexibility and control for split frequency operation while two meters allow full transmitter information.

Additional controls include IF Width and Shift on concentric controls, AMGC (Automatic Mic Gain Control) to set microphone input threshold, RF Speech Processor, ALC Meter Hold function, IF Notch and Audio Peak filters, Transmit Monitor, Noise Blanker and CW Full Break-in. Controls



C

are also provided for FM Squelch and CW Keyer Speed when the optional FM and Keyer Units are installed

The most important feature of the FT-980 is that practically all of the above features can be controlled by the user's separate personal computer, when connected through an optional Interface, also available from Yaesu. Where up to now the

few amateur transceivers that offered any kind of computer interfacing at all permitted only frequency control, the FT-980 permits almost total control of all functions from a separate microcomputer, including Mode; IF Width and Shift; Scanner Step, Speed and Limits; and switching of most other functions. (Microcomputers are not available from Yaesu.)

## THRIFTY TRANSCEIVE

#### UTILIZING THE NEW CAD/CAM\* MANU-TECHNIQUES, YAESU FACTURING PRESENTS THE FT-77 AS A NEW MILE-STONE IN RELIABILITY, SIMPLICITY AND ECONOMY IN HE COMMUNICATIONS. Thrifty

Featuring efficient, all solid-state, no-tune circuitry, the FT-77 offers a nominal 100 watts of RF output on all amateur bands between 3.5 and 30 MHz, including the WARC bands. New CAD/CAM techniques plus the simple design of the FT-77 add up to one of the smallest, lightest HF transceivers ever; both in your hands, and on your wallet. Simple

The front panel control layout and operation are actually simpler than some VHF FM transceivers, with only essential operating controls; while the simple circuit design leaves fewer parts that could cause problems. Nevertheless, all of the essential modern operating features for HF SSB and CW are included, along with extras such as dual selectable noise blanker pulse widths (designed to blank woodpecker or common impulse noise), full SWR metering, and capabilities for an optional internal fixed-frequency channel crystal, narrow CW filter and FM Unit.

For full details of these new and exciting models, send today for our latest SHORT FORM CATALOGUE. All you need do to obtain the latest infor-mation about these exciting developments from the World's No.1 manufacturer of amateur radio equipment is to send 36p in stamps and as an added bonus you will get our credit voucher value £3.60- a 10 to 1 winner



Computer-aided design of the circuit boards in the FT-77 ensures the most efficient component layout possible in the smallest space, while automatic parts insertion and soldering greatly diminish the chance for human error. Reliability and quality control are thus improved and simplified beyond the degree previously attainable in amateur equipment. This means longer equipment life with less chance of breakdown.

#### Expandable

Reliable

The extremely compact size and simple control layout make the FT-77 ideal for mobile operation, or as the heart of a complete base station with the optional FP-700 AC Power Supply, FV-700DM Digital Scanning VFO and Memory System, FTV-700 V/UHF Transverter and the FC-700 Antenna Tuner. The competitive price of the FT-77, coupled with the expansion capabilities presented by these accessories, make this transceiver the perfect choice for those new to amateur HF communica-

tion, or as a practical second rig for old-timers. \*Computer Aided Design/Computer

Aided Manufacture

Combining all of the best features from Yaesu HF and V/UHF transceivers, the FT-726Ropens a new world of operating ease and flexibility for FM, SSB and CW on the 50\*, 144 and 430/440 MHz amateur bands. The design of the FT-726R integrates the individual operating requirements of each of the three operating modes into one unit. and the user can then select which of the optional plug-in band modules he desires.

The VFO-A/B scheme has ten programmable memories, and can be tuned in 20Hz steps for CW and SSB operation, or in selectable steps for FM. FM tuning is accomplished by an indented tuning knob. IF Width and Shift controls are provided for CW and SSB operation, while both preset standard and user programmable repeater offsets can be selected for all modes. An optional Satellite Unit makes the FT-726R into a full duplex cross-band satellite transceiver.

\*144 MHz Unit installed, other Units available as options according to local regulations.

**Amateur Electronics UK** 504-516 Alum Rock Road · Birmingham 8 Telephone: 021-327 1497 or 021-327 6313 Telex:334312 PERLEC G Opening hours: 9.30 to 5.30 Tues. to 5at. continuous - CLOSED all day Monday.

THE SYMBOL

TECHNICAL **FXCELLENCE** 

OF

#### THE SHORT WAVE MAGAZINE

September, 1983



# MICROWAVE MODULES LTD

# UP (OR DOWN) YOUR FREQUENCY!

OUR RANGE OF SOLID-STATE LINEAR TRANSVERTERS ARE INTENDED FOR USE WITH MULTIMODE TRANSCEIVERS (28MHz OR 144MHz) TO PROVIDE EXTENDED COVERAGE OF THE OTHER AMATEUR BANDS AT A MODEST AND REALISTIC COST.

THE SAME WELL PROVEN DESIGN TECHNIQUES ARE INCORPORATED INTO EACH TRANSVERTER TO ENSURE RELIABILITY AND HIGH PERFORMANCE. FEATURES INCLUDE: --

- ★ RF VOX WITH MANUAL OVERRIDE
- ★ ULTRA LOW-NOISE RF AMPLIFIER STAGES
- ★ LINEAR ALL-MODE OPERATION

- ★ RUGGED PA TRANSISTORS
- ★ HIGHLY STABLE REGULATED OSCILLATOR/MULTIPLIER STAGES

MODEL No.	MMT28/144	MMT70/144	MMT432/144-R	MMT432/144-S	MMT1296/144	MMX1268/144
Output Frequency Range	28-30 MHz	70.025-70.5 MHz	432-434 MHz 433.6-435.6 MHz (Repeater Mode)	432-434 MHz 434-436 MHz (Satellite Mode)	1296-1298 MHz	1268/1270 MH
Input Modes			SSB, FM, AM,	CW		
Input Requirements			with standard atten with alternative atte			
Output Power	10 Watts	10 Watts	10 Watts	10 Watts	2 Watts	2 Watts
Conversion Principle	SINGLE	DOUBLE	DOUBLE	DOUBLE	SINGLE	
Receive Gain			15dB			
Receive N.F.	2.0dB max.	2.0dB max.	3.0dB max.	3.0dB max.	1.2dB max.	
nput & Output Impedance			50ohm			
RF Connectors	S0239	SO239	S0239/BNC/N	S0239/BNC/N	S0239/BNC/N	SO239/BNC/N
Power Requirements	13.8V at 2.1A	13.8V at 21.A	13.8V at 2.1A	13.8V at 2.1A	13.8V at 0.5A	13.8V at 0.5A

TRANSVERTERS FOR 2 METRE TRANSCEIVERS



1 A VI

MMT144/28

MMT432/28-S

## TRANSVERTERS FOR 10 METRE TRANSCEIVERS

MODEL No.	MMT 70/28	MMT144/28	MMT432/28-S	
Output Frequency Range	70.025-70.5 MHz	144-146 MHz	432-434 MHz 434-436 MHz (Satellite Mode	
Input Modes		SSB, FM, AM, CW		
Input Requirements	5-500	mW (Continuously Variat	ole)	
Output Power	10 Watts	10 Watts	10 Watts	
Conversion Principle	SINGLE	SINGLE SINGLE		
Receive Gain		30 dB	SINGLE	
Receive N.F.	2.0 dB max.	2.5 dB max.	3.0 dB max.	
Input & Output Impedence		50 ohm	c.oubmux.	
RF Connectors	SO239	SO239	SO239/BNC/N	
Power Requirements	13.8V at 2.1A	13.8V at 2.1A	13.8V at 2.1A	

### PRICES — including VAT

MMT 70/28	:£119.95	P&P £2.50	MMT70/144 :£119.95	P&P £2.50
MMT144/28		P&P £2.50	MMT432/144-R : £184.00	P&P £2.50
MMT432/28-S	: £159.95	P&P £2.50	MMT432/144-S : £184.00	P&P £ 2.50
MMT28/144	:£109.95	P&P £2.50	MMT1296/144 :£199.00	
MMX1268/144	:£135.00	P&P £ 2.50		

#### OUR ENTIRE RANGE OF PRODUCTS WILL BE EXHIBITED AND ON SALE AT MOST OF THE 1983 MOBILE RALLIES BY OUR OWN SALES TEAM, COME AND TAKE A CLOSER LOOK

ALL MICROWAVE MODULES PRODUCTS ARE FULLY GUARANTEED FOR 12 MONTHS (INCLUDING PA TRANSISTORS)



MICROWAVE MODULES BROOKFIELD DRIVE, AINTREE, LIVERPOOL L9 7AN, ENGLAND Telephone: 051-523 4011 Telex 628608 MICRO G CALLERS ARE WELCOME PLEASE TELEPHONE FIRST

HOURS: MONDAY-FRIDAY 9-12.30, 1-5.00

TR	WE DO THE REST	Contraction (second second	YAESU		Thurst tronics	гитс
		£ c&p	FT 102       AM Band Transceiver         SP 102       Matching Speaker         FC 102       Matching A.T. U.         FC902       All Band A.T. U.         SP901       External Speaker         FT77       8 Band Tranceiver 2000W Pep         FP700       Matching Power Supply         FC700       Matching A.T. U./Power Meter	$\begin{array}{rrrr} 1450.00 & (-)\\ 695.00 & (-)\\ 49.00 & (2.00)\\ 225.00 & (2.50)\\ 135.00 & (1.50)\\ 31.00 & (1.50)\\ 515.00 & (-)\\ 110.00 & (5.00)\\ 99.00 & (1.00) \end{array}$	E56.35 inc. VAT	70 3
SP930 TS8305 VF0230 AT230 SP230 TS430 SP4305 SP430 FM430 FM430 TS1305 TS130V VF0120	9 Band TX General Cov. Rx. Int. Auto A.T.U. 80-10M Bands Ext. Speaker with audio filters 160-10M Transceiver 9 Bands Digital V.F.O. with Memories All Band ATU/Power Meter External Speaker Unit 160-10M Transceiver Matching Power Supply Matching Power Supply Matching Speaker Mobile Mounting Bracket FM Board for TS430 8 Band 200W Pep Transceiver 8 Band 20W Pep Transceiver External V.F.O.	$\begin{array}{cccccccccccccccccccccccccccccccccccc$	FRG7700       200KHz-300MHz Gen. Coverage Receiver         FRG7700M As above but with Memories         FRT7700       Antenna Tuner Unit         FT208R       2M FM Synthesised Handheld         FT708R       70cm FM Synthesised Handheld         FT078R       70cm FM Synthesised Handheld         FT08R       70cm TFM Synthesised Handheld         NC7       Base Trickle Charger         NC8       Base Fast/Trickle Charger         NC9       Compact Tricke Charger         NC9       Spare Battery Pack         PA3       12DC Adaptor         FT203R       2m Mobile         FT480R       2M Synthesised Multimode         FT08       70cm Synthesised Multimode         FT08       70cm Synthesised Multimode         FT08       70cm Synthesised Multimode	335.00         (-)           399.00         (-)           42.55         (1.00)           199.00         (-)           29.00         (-)           29.00         (-)           30.00         (1.30)           50.60         (1.50)           8.00         (0.75)           19.95         (0.75)           255.00         (-)           p.0.8.         (-)	DATONG PRODUCTS         SRB2       Auto Wookpecker blanker         PC1       Gen, Cox, Converter HF on 2M         VLF       Very Low Frequency Converter         FL1       Frequency Agile Converter         FL2       Multi-mode Audio Filter         FL3       Audio Filter and Notch         ANF       Auto RF Speech Clipper (Trio or Yaesu 4 pin plug)         D75       Manually controlled RF Speech Clipper         RFC/M       RF Speech Clipper Module         D70       Morse Tutor	2 86.25 137.42 29.90 79.35 89.70 129.37 67.85 82.80 56.35 29.90 56.35
TL 120 MB 100 SP 120 AT 130 PS 20 TW 4000A TM201A MC 30S LF 30A TL 922	200W Pep Linear for TS120V Mobile Mount for TS130/120 Base Station External Speaker 100W Antenna Tuner AC Power Supply – TS130V 2M/70cm Mobile 2M Mobile Fist Microphone 50K ohm IMP Fist Microphone 50K ohm IMP H.F. Low Pass Filter 1kW 160M-10M 2kW Linear (inc. valves)	167.00         (1.50)           18.60         (1.50)           26.40         (1.50)           93.00         (1.50)           93.00         (1.50)           93.00         (1.50)           93.00         (-)           269.00         (-)           14.70         (0.75)           21.00         (1.00)           724.00         (-)	FT790R     70cm Portable multimode       FT290R     2M Portable Multimode       FT726R(2)     Multimode Base Stn.       MMB11     Mobile Mounting Bracket       CSC1     Soft Carrying Case       NC11C     240V AC Trickle Charger       FL2010     Matching 10W Linear FT290R       Nicads     2.2 amp HR Nicads       FSD1DX     HF Low Pass Filter 1kW       FSP1     Mobile External Speaker 8 ohm       YH55     Headphones 8 ohm	349.00 (-) 285.00 (-) 699.00 (-) 24.90 (1.00) 3.85 (0.75) 9.20 (0.75) 59.00 (1.20) 2.50 (-) 25.70 (1.00) 9.95 (0.75)	AD270 Indoor Active Antenna AD370 Outdoor Active Antenna MK Keybaard Morse Sender Codecall Selective Calling Device (Switch prog) RFA Wideband Preamplifier DC144/28 2 Metre to 28MHz converter MPU Mains Power Unit DUMMY LOADS	47.15 64.40 137.42 33.92 33.92 39.67 6.90
TR9130 TS9500 B09A TS780 TR2300 VB2300 MB2 TR3500 TR2500 ST2	2M Multimode 70cm Multimode Base Plinth for TR9130 2M/70cm all mode transceiver FM Portable 10W Amplifier for TR2300 Mobile Mount for TR2300 70cm Handheld 2M Synthesised Handheld Base Stand	$\begin{array}{cccc} 433.00 & (-) \\ 419.00 & (-) \\ 39.30 & (0.50) \\ 843.00 & (-) \\ 152.00 & (-) \\ 65.70 & (1.50) \\ 21.00 & (1.50) \\ 232.00 & (-) \\ 51.90 & (1.50) \\ 51.90 & (1.50) \\ \end{array}$	YH77     Lightweight Headphones 8 ohm       QTR24D     World Clock (Quartz)       YM24A     Speaker/Mic 207/208/708       YD148     Stand Mic Dual IMP 4 Pin Plug       YM38     Stand Mic dual imp 8 pin       HEADPHONES     HS4	9.95 (0.75) 31.00 (0.75) 18.40 (0.75) 22.60 (1.50) 27.20 (1.50)	DL30 PL259 30W Max 150MHz CT 15A WELZ PL259 50W Max 450MHz CT 15N WELZ N connector 50W Max 450MHz T100 S0239 100W Max 500MHz T200 S0239 200W Max 500MHz DL600 S0 239 600W Max 350MHz CT300 WELZ S0239 1kW Max 250MHz COAXIAL SWITCHES	3.95 ( 7.95 ( 13.95 ( 22.95 ( 34.00 ( 34.00 ( 49.50 (
SC4 SMC25 PB25 MS1 R600 R2000 VC10 FDK	Soft Case Speaker Mike Spare Battery Pack Mobile Stand General Coverage Receiver 150kHz-30MHz Gen, Cov. receiver + mem. + scan VHF Converter to fit R2000	13.80 (0.50) 16.10 (1.00) 25.00 (1.00) 31.90 (1.00) 257.00 (-) 398.00 (-) 113.00 (-)	HS5 Trio deluxe HS6 Trio lightweight YH55 Yaesu standard YH77 Yaesu lightweight TV INTERFERENCE AIDS Ferrite Rings 1½" dia. per pair Toroid Filter TV down lead HPF1 High Pass Filter with braid breaker B81 Braid Breaker (very low insertion	23.00 ( - ) 16.79 ( - ) 9.95 ( - ) 9.95 ( - ) 0.80 (0.20) 2.50 (0.50) 6.30 (0.50)	<ul> <li>2 Way Toggle Switch (HF/2M)</li> <li>SA450</li> <li>2 Way Diecast - SO239 (500 MHz)</li> <li>SA45N</li> <li>2 Way Diecast - N plugs (500 MHz)</li> <li>CH20A</li> <li>2 Way WELZ - SO239 (900 MHz)</li> <li>CH20N</li> <li>2 Way WELZ - N plugs (900 MHz)</li> <li>Drae 3 Way (spec to 450 MHz)</li> <li>5 Way Western Rotary (HF)</li> <li>3 Way LAR Rotary (HF)</li> </ul>	6.00 10.00 12.95 17.95 31.95 15.40 15.40 19.95
Multi 750	H.F. 9 Band Transceiver	215.00 (-) 315.00 (-) 769.00 (-)	Ioss) TNF2 Tuned Notch Filter (State frequency of interference) HPF2 High Pass Filter with tuned notch filter (State frequency of interference) Trio Low Pass Filter LF30A 1kW	6.75 (( - ) 7.50 (0.50) 6.40 (0.50) 21.00 (1.00)	POWER SUPPLIES           DRAE         4AMP         30.75         (1.50)         12AMP           6AMP         49.00         (2.00)         24AMP           BNOS         6AMP         48.00         (-)         25AMP           12AMP         86.00         (-)         40AMP	74.00 105.00 125.00 225.00
IC720A IC-PS20 IC-PS15 IC2KL IC2KLPS ICAT500 ICAT100	H.F. Tx + Gen. Cov. Rx P.S.U. for above with Speaker P.S.U. H.F. Linear 500 Watts O/P P.S.U. for above 1.8-30 MHz Auto A.T.U. 3.5-30 MHz Auto A.T.U.	949.00 (-) 155.00 (-) 119.00 (-) 915.00 (-) 256.00 (-) 349.00 (-) 249.00 (-)	Yaesu Low Pass Filter FF501DX 1kW LP30 Low Pass Filter SX 200N	25.70 (1.00) 3.95 (0.50)	ANTENNA BITS H1-Q Balun 1:1 5kW Pep (PL259 Fitting) W2AU Unadilla 4:1 Balun 7.1/14/21 MHz Unadilla Traps — Pr. 7.1MHz Ral Traps — Epoxy — Pr.	9.95 15.95 15.95 7.95
IC290E IC25E IC2E IC4E ICBC30 ICHM9 ICML1 ICSM5 ICR70	2M Multimode Mobile 2M FM Mobile 25W 2M Handheld 70cm Handheld Base Charger Speaker – Microphone 10 Watt 2M Booster IC2E Desk Mic. (8 pin for Icom only) General Cov. Receiver	433.00 (-) 269.00 (-) 179.00 (-) 199.00 (-) 45.00 (1.50) 12.00 (1.00) 59.00 (1.00) 29.00 (1.00) 499.00 (-)			T Piece Polyprop Dipole Centre Polyprop Strain Insulators Small Egg Insulators Large Egg Insulators 75 ohm Twin Feeder – Light Duty – Per Metre 300 ohm Twin Feeder – Per Metre URM67 Low Loss 50 ohm Coax – Per Metre	1.50 0.40 0.40 0.50 0.16 0.14 0.60
and the second second	ADERS (CW & RTTY)	299.00 ( - )	VHF-UHF receiver f	299.00	UR76 50 ohm Coax — Per Metre UR70 ohm Coax — Per Metre 4mm Polyester Guy Rope (strength 400kg) per metre	0.25 0.30 0.18

September, 1983



### **ADVERTISERS' INDEX**

	Page
Amateur Electronics UK	346, 347
Amateur Radio ExchangeBa	ick cover
Amateur Radio Retailers	
Association	342
J. Birkett	391
Bredhurst Electronics	349
British National Radio and	
Electronics School	387
Colomor Electronics Ltd.	391
Datong Electronics Ltd	343
Dewsbury Electronics	385
Granville Mill	389
G2DYM Aerials	390
G3HSC (Rhythm Morse Courses)	390
D. P. Hobbs Ltd.	388
I.C.S. Electronics Ltd.	385
Jack & Tony	388
KW Ten-Tec Ltd	386
Leeds Amateur Radio	386
Lowe Electronics Ltd.	
front cover, inside front co	over, 337
Metalfayre	386
Mc Knight Crystal Co. Ltd	391
Microwave Modules Ltd.	348
MuTek Ltd	387
P.M. Electronic Services	387
Quartslab Marketing Ltd.	387
Radio Shack Ltd.	384
Rapid Results College	388
Royal Air Force Association	390
R.T. & I. Electronics Ltd.	388
F.G.Rylands	390
S.E.M.	384
Small Advertisements	, 390, 391
South Midlands Communications	
Ltd338, 339	, 340, 341
Spacemark Ltd	391
Stephen-James Ltd	350
S.W.M. Publicationsinside ba	ack cover,
	389, 392
Thanet Electronics Ltd	
Uppington Tele/Radio (Bristol)	,
Ltd.	388
Reg Ward & Co. Ltd.	389
Waters & Stanton Electronics	352
Geoff Watts	391
W. H. Westlake	390

# SHORT WAVE MAGAZINE

#### (GB3SWM)

ISSN: 0037-4261

#### VOL. XLI

Annual Subscription:

No. 479

#### CONTENTS

SEPTEMBER, 1983

	Page
Editorial	353
Communication and DX News, by E. P. Essery, G3KFE	354
Two QRA Programs on Cassette for the ZX81 — Accessory Review	357
"The Neighbours Wouldn't Like It!", by Michael Ockenden, G3MHF	359
A Lesson, A Moral and A Plea, by Les May, G4HHS	361
A Novel Band-Switched ATU, by M. A. Sandys, G3BGJ	362
Datong SRB2 Auto Woodpecker Blanker — Equipment Review	364
VHF Bands, by N. A. S. Fitch, G3FPK	366
Basics for the SWL and R.A.E. Candidate, Part XII	370
"SWL" – Listener Feature	373
Clubs Roundup, by "Club Secretary"	376
"A Word in Edgeways" — Letters to the Editor	381

#### Editor: PAUL ESSERY, G3KFE/G3SWM Advertising: Charles Forsyth

Published at 34 High Street, Welwyn, Herts. AL6 9EQ, on the last Friday of the month, dated the month following. Telephone: 04-3871 5206 & 5207

Home: £9.00, 12 issues, post paid

351

Overseas: £9.00 (£17.00 U.S.), post paid surface mail

## *Editorial Address:* Short Wave Magazine, 34 High Street, Welwyn, Herts. AL6 9EQ, England.

Prices shown in advertising in this issue do not necessarily constitute a contract and may be subject to change.

#### AUTHOR'S MSS

Articles submitted for Editorial consideration must be typed double-spaced with wide margins on one side only of A4 sheets. Photographs should be lightly identified in pencil on the back with details on a separate sheet. All drawings and diagrams should also be shown separately, and tables of values prepared in accordance with our normal setting convention — see any issue. Payment is made for all material used, and it is a condition of acceptance that full copyright passes to the Short Wave Magazine, Ltd., on publication.

Short Wave Magazine Ltd.

E. & O. E. VAT Reg. No. 239 4864 25



### FOR THE RADIO AMATEUR AND AMATEUR RADIO



## EDITORIAL

## Belgium

The word on the disgraceful attempt by the ON authorities to take away virtually all the UHF and SHF amateur allocations is that the UBA has managed to obtain a stay of execution, although, at the time of writing, there seems to be an air of pessimism about the general outcome. The RSGB is watching this situation with considerable care, as there are hints that other European administrations might have similar ideas and it could well be that concerted action may be needed to save the day. It is understood the latest position will be broadcast both on the RSGB 'hotline' and in the Sunday news broadcasts.

## **Satellite Problems**

'Our' latest satellite, Oscar 10, seems to be still in trouble; it all appears to arise from the damage which occurred at the third stage separation in the first orbit on June 16. An apology has been received from the European Space Agency, but this is little consolation to all those devoted people around the world who have poured both money and effort into producing a satellite for the use of radio amateurs — after eight successful shots from U.S.A., plus the Russian ones, the score for the Ariane launcher so far does not augur well for what is meant to become a European satellite commercial lifter.

A3KFE.

## WORLD-WIDE COMMUNICATION

# **COMMUNICATION and DX NEWS**

**T**<sup>HE</sup> month under review is claimed as being the hottest for something like 300 years; and this has had an effect on CDXN. For one thing the hot weather has driven people from their shacks into the open air, and for another we have had much static to put up with on all bands. Underlying the static, conditions could well have been quite good; we recall G4AKY saving around mid-month he was unable to copy a station on Top Band although he was banging the S-meter up to S9 in the 'clear' moments-and the station in question was South American. Your scribe came across rather similar situations on other bands.

However, now that the time for your scribe's quick break approaches, you may rest assured the hot and humid spell is over and done with . . . he *always* has rain!

#### New Bands

We held a couple of reports over last time, and we will take these in right now.

G2HKU (Sheppey) had a little paddle on his key on 10 MHz CW, to find VK3MR, HB9PE, OY7ML, N3AXV, and N4FNG.

G4MVA (Snainton) worked DLs each day, OE, F, G, J88AH, H180MB, W1-5, 3V8AA, OK1FF, and OK2SPS, the latter Glyn reckoned as a new country on the band. On a different line, Glyn says that a good way of determining what's what is to listen for the German beacon signal around 10.140 MHz; this is audible every day at Snainton. Using a twenty-metre dipole, G4MVA has never failed to raise the States at night.

G2HKU chose the hot weather to finish his double-glazing, as an activity to keep him out of the shack, and so for the current month 10 MHz yielded OY7ML and FG7BP.

Although he didn't actually operate the band this time, G4MVA says that despite the static he heard most of Europe and U.S.A. at workable strength on the band.

A new contributor this month is GM4MPU (Paisley) who wrote in response to our comments on the lack of reports on Forty and the new bands. Mike has a 7 MHz dipole fed with twinlead by way of a balun at the shack end, which loads up nicely on 7, 10 amd 21 MHz, on a sloping site. So far, the FT-902 has raised F6CAX, DK3BH/A, VP8ANT, and F0AIU. Mike promises to continue reporting, the more so as there is activity going on now which will get the aerial up higher – ten feet as the mean height is a little below average!

#### **Top Band**

Has been hard work for anyone this month, thanks to the static levels. In fact we have just the one report, from G2HKU and he only mentions a single contact namely his regular one with PA0PN.

As far as the writer goes, he has been listening on the odd occasion; but when the static level is enough to see off a station that would have been within CB range, and on CW at that, one tends to become a mite discouraged!

#### Happenings

Still on the Top Band front, *DXNS* says that VK9NS has put up a 'bobtail curtain' for Eighty and promises much more in the way of Top Band activity this coming winter. It also indicates that VK9NS's plans for a Kermadec operation are still looking good, with a November target date.

Another one who is looking at Top Band is ZK2RS, at present only on 14 MHz, but plotting big things while he is ZK2, which incidentally is until November 1984. He has apparently got permission to use a local BC station's vertical from 0830z weekdays and all day Sundays. Bob would appreciate advice on the best times to be around.

3D6AK is another planning to put up an aerial, having found he can hear the Europeans on Top Band.

That exercise to get some amateur radio activity in Cambodia, with XUISS, seems to have run up against some snags in the matter of getting equipment going along the correct route, so all we can advise you to do is to listen at the right times and obvious frequencies. Personally, we doubt this one, somehow.

September is the hoped-for deadline for Albania, by DJ7FT and DJ0UJ; insofar as DL7FT was the sparkplug in the last successful ZA operation, from ZA2RPS back in the early seventies as memory recalls, then he should have a sporting chance of doing it again. On the other hand, it must be said that many ZA operations are announced, but few end up as QSLs on the wall... most are just plain old Phoney Phred at his tricks again. Only thing to do is to work them, and *then* worry as to whether the QSL

## *E. P. Essery, G3KFE*

card will arrive! Still on the ZA tack, there has been a deafening silence from the OHs about the "training ZA operators in amateur radio" activity over the past few months – was that also a busted flush?

#### **Eighty**

Again a band on which there is a scarcity of reports. G2BON (Aldridge) had his IC-740 out of action for most of the period under review – it seems the problem was a diode that went intermittent and upset the bias on the output transistors whenever it played up – which must have done them a lot of no-good. Tom says, though, that we wouldn't have had much of a report anyway, as he had never known a month of such generally lousy conditions, what between the static, the intruders, the *spurii* and all the rest of it!

G2NJ (Peterborough) on the other hand, says that while the band sounded pretty poor of an afternoon, it was surprising who was also listening around and could be scared up by a call or two. G4RIZ at Sevenoaks School, gave Nick a fifth QSO with his home-brew twowatt rig before departing on a trip to DL-land. Another member of the same school was G3RWB, again using homebrew gear but at 3 watts. G4POJ in Quarry Bank was worked again; he has one watt. G3UI of Halifax was heard running 750 milliwatts while working G4RAR near Derby. Outside the QRP signals, Nick mentions GB2SM, who was running a KW-2000, G4PVA/P located at Exmouth and using a G-Whip, plus G3SB/P at Much Wenlock in Shropshire.

#### Forty

Shortages of input there may be this month, but not on 7MHz – and thanks to all who listened to our appeals for our favourite band! G4MVA says he found PP5GS, PY0FE (Fernando do Noronha and QSL to PY1BVY), FG0DDV/FS7, VP2MM, UU2M and 4J4F for a couple of odd Russian prefixes, CO8UA, all the W call areas except W7, 4K1A, 4K1D, ZL1AJY, C30AIA, 4U1UN one morning at 0630z, and the following in the Radiosport contest: OH, CX7BY, UI8, UL7 and smaller fry. The Big Gotaway was HC1LE, who worked a GW and then disappeared only to surface on 21 MHz even though he was being called by some notable G callsigns.

Down Under now, to VK6PP (Perth. Australia) who was once G3PPP. Tony finds the mornings around 0700 local to be good, giving 2300z as the best times, when from his end he hears lots of both CW and SSB stations at workable signal strength. For June, the VK6PP log contains 4K1, UH8, G3CCZ, G3IAF, SP3, F2, GM3YTS, UR2, UP2, UD6, YB, UK3, YO and UC2, all worked between 2250 and 2330z, on CW. That was the June listing, now for July, and we see UI8. YB on SSB, GI30OR on SSB, SP2ZCI/2 on SSB, A4, VE2, UB5, DJ, F9, W2, GM3PPE, GJ4/PA0ERA, GJ4/PA3BFM, G4MSK, UD6, YU and G4MUL, and again CW unless otherwise noted. The gear at VK6PP is FT-DX401 and FL-2000B, to a slightly bent and inverted-V dipole up at only twenty feet. Thanks for the report, Tony, and hope to hear again.

Now we turn to GM4MPU who says he is very pleased at the way his gear is pulling the stuff in through the static and QRM – or is it that the driver's just passed the Advanced test? – which led him to CW exchanges with UA9SET, LZ1KDP, LU9ABD and PP6SS; all were found in the hour around midnight GMT.

Even G3NOF (Yeovil) has been heard on the band – this happens about once a decade when Don decides to "do something" about his band score, and this time to work a few Welsh Castles. SSB contacts are noted with EJ0ARS, OH0BT, UK2ABC, UK5UDX and UR2QD.

#### **Ten Metres**

This band is obviously just a pale shadow of what it was at the peak of the sunspot cycle, but there is no doubt that careful monitoring of the beacons is worth while; one or other of them should be heard every day, and there is always the odd CB operator to conduct to safety!

In one of those nice long chatty letters, G6QQ (Hoveton) comments on the different operating tactics as between his first days on the band back in the thirties, and his reincarnation as a 'new boy' in the Eighties., The infernal S-meter comes in for some stick - quite the most pointless fitment on the rig (we agree 100%) – but there are still lids who give reports by it. Such a one gave G6QQ an RST519 report - that translates as "perfectly readable faint signals barely perceptible" - so now you know! Another one that G6QQ doesn't like is the use of 'VA' after your last over when you intend to listen to the other chap's final words; this seems a good way of ensuring the other chap's words are QRM'd by breakers if he is DX-worthy. Far better to end with 'KN'. Anyhow, to revert to the matter in hand, G6QQ monitored the band in



The station of William ("Can") Draney, OA4EL. "Can", who is seated on the right of the picture, is Canadian by birth but has lived in Peru for 40 years, and has been on the air for 62 years. The shack has a wide variety of equipment and OA4EL currently operates a Hallicrafters 32-A transmitter and Collins 75A-4 receiver.

photo: J. Taylor, G8YRM

between operations on the other allocations, but sad to say he neither heard nor worked any DX.

G4HZW (Knutsford) wrote at 2330z, just after finishing re-tiling the kitchen! Again all 28 MHz, all SSB, and the TS-820 and two-element Quad. The month began, as the previous one ended, with some odd propagation to the U.S.A.: in the meantime there were one or two openings to Africa and South America, and on the morning he wrote Tony heard some weak VK4 and VK5 signals - but the wallpaper paste was thickening fast! So-the crop for this month includes K1RAW (Ten-Tec Club No. 1), WA2UDT, KA1XN, WB2WTK, all worked between 2330 and 0030z; OH0BT (Aland), back-scatter contacts with G4LDZ, GD4PTV, G4OLG/A, then HV3SJ, 3B9FK (Rodrigues), ZS6SX, CP8HD, CX2BJ, RI8AJG and VK6IV. In addition there were many Spor-E contacts into Europe, with the EA path seemingly open 24 hours daily.

Next we have GW4RGA (Prestatyn) who is a fugitive from the *SWL* column; Jim is a shift worker and works away from home, so time is somewhat limited. Nonetheless we hope for frequent, if not regular, reports. As far as Ten goes, GW4RGA didn't pick the right times, as he found only DH3EAL, DJ3HW and EA1CPS, all of whom were very weak CW signals.

Now for G3NOF (Yeovil) who says he found the band dead most of the time. There have also been periods of shortskip to EA, CT1, I, YU, YO on some days, and to F, OZ, DL, ON, and PA on others; but no contacts were made with any of these.

Finally on this band, G2ADZ (Chessington) who pretty obviously has a receiver running for most of the time on CW. Each day Bill has heard a DX beacon at some time, usually ZS6PW, PY2AMI, or LU1UG. Sporadic-E propagation has resulted in the European beacons appearing at high strength, with DL0IGI and EA6AU notable — but the DX *activity* has been hopeless! Bill keyed with W9NXD/HR2, PY2UWW, CX4GL, Z21GN, 3B9FK, CE3WD and CN9CM.

#### 21 MHz

Has been for most the preferred band. However, at the instant of writing it is trying to show a Ten-like desire to kid one it's closed – there's just one VE signal on CW at very good strength on an otherwise unpopulated segment! However, to return to our muttons. G2HKU, managed CW with TZ8DC, 4X6NKF, VK6OH and a QRP one, using four watts, with 4X6NKF again.

Turning to G4MVA, Glyn worked EL0AP/MM off eastern U.S.A., 4X6NKF, EL2AE, CX7CO, a GW8 for real DX, FP0HOQ, T77C, 3B9FK (QSL via 3B8FK). PY0FE, CX1DZ (who called G4MVA when the latter was trying hard for HC1LE, which at least proved Glyn was getting out!) and TR8JLD, who is at Box 484, Libreville.

GM4MPU says his 7 MHz aerial seems to do well on 21 MHz too, so he

had an excellent chat with N0DAA in Missouri just to prove the point.

G6OO found the odd time when the sun in the garden was too wearing, and so he went into the 'shade of the rig' where SSB was used (between 1230 and 1700z) to raise YV2NY, 9V1VP, K1AR, WB2YIK, KA2MRE, VE1BLS, KL7LF, 4X6WCY, 4X6IG and A4XCA, CW in the mornings found JH4DIT, JA6NNX, JR4GHO, HL1AHJ, TR8JLD, KA1RE, W9GAH. WA4CNJ and were Afternoons occupied with JF6CTK, JF2EZA, K7OMR, W8UOG. W1HRJ, W1HT, KA1JKM, KA9KUH, N8DHB, VE3DTL, 6W8HZ, PY1ON, PYIJF, 4X4KT and 4Z4MK; and the period 2000-21000z was the peak with JA5RH, PP7JQ, PY2UWW, PY2ZEB. PS7DD, WB2VMU, K4II, N4HPW and WA4STA.

GW4RGA stuck to his key, and by this means found AC8I, AC0S, CX7BY, CY1CE, EA8AGF, EL2AE, HH2VP, JA1HGY, KR0Y, WA5R, UA9CBR, UI8OAA, UK9AAN and UK9FER.

Turning to the report from G3NOF, Don didn't rate the conditions up to much; no Pacific stations were heard, and most signals were N-S in direction. In the mornings the short path has occaionally been open to VU-JA-VS5, with YBs on from about 1500z. North Americans were poor, and only heard a few times about 1400 or 20-2200z. QSOs were made with A4XVM, A71AD. CN9CO, CP1HL, DF8LY/3D6, ED9IAL (Alboron Is.), EA8YO, EM6F, F0CH/FC, F0-HUK/FC, G3HHL/MM in the Mediterranean, GD4PTV, HH2N, HH2V, HI3AMF, HI8GB/6, J87BS (Mustique), JY9FS, JAs, K2KTT/PJ7, K5DX, K5QY, KW7Y, LG5LG, N5AU, NA5R, OH1AA/OH0, OH0BT, P29NSF, S79ARB, S79MC, S79WHW, T77C, TE32CCC, TR8CR, TZ8DC, UD6DIF, V2AN, V3TV, VK3KHI, VP2MKS, VP5WJR, VP8AEN for Antarctica, YB5OD, YC4FS. YC0VL/0, ZB2FX, ZC4GO, XC4SR, ZD7BW, ZD7CW, ZD8JT, ZS5MY, ZS6BXB, 3X4EX, 4J4F, 5B0JE. 5Z4CI, 6W8HL, 9J2MY, 9V1VP and 9X5LR.

G2ADZ says in a slightly hurt tone that he has been driven to 21 MHz from Ten. He found plenty of Spor-E Europeans at all times, and some CW DX as noted on CW: TZ8DC, DL5KAT/3D6, XE3ARV, OD5LX (QSL to SM0DJZ) within a few yards of the old front line, 7P8CG (QSL to KC0FH), 9K2FX who was reporting a temperature of 113° F, and YB2ARH, plus hearing many ZS stations.

"CDXN" deadlines for the next three months;

October issue – September 1st November issue – October 6th December issue – November 3rd

Please be sure to note these dates

#### Twenty

G6NUO (Great Barr) is not a call one associates with this piece, but Stan is a fairly regular correspondent to the Magazine on other matters, and he mentions that he heard W6LAS/ SV/A/P operating on April 22 last on 14.243 MHz, working a net including SV10L, JY9RC, G3ZQQ, YUIGTU, G3MHM as net control, I5YBZ, UA3IFK, ISOLLJ and EA7CPW, and first heard by Stan at 0619z. Now it is true that W6LAS, Gus, was reporting that he was on Mt. Athos and it is true he is a genuine licensed radio amateur, but we don't know more than that. Gus was only on for a short time, with virtually no warning, and to date we haven't heard of anyone with a QSL for this short session. One suspects that he was very close by, but perhaps not actually in the Mt. Athos enclave itself. The 'big' Athos DX-pedition which was proposed for shortly after just didn't get off the ground, but we see no reason to doubt that W6LAS was 'there or thereabouts' and one could hardly blame G3MHM for accepting a check-in to the net! If you don't know you've got a pirate, then the answer is to take a deep breath, work the station, send him a card if you like and chew fingernails afterwards - who knows, you may have tickled a new one!

G3NOF says he has heard in the mornings, between 0600 and 0800z, VK and ZL stations, with the occasional Pacific station and even the odd W6/W7, fading out rapidly after 0800z. Around 1700z there have been a few KL7s, and on occasion the short path to VK/ZL opened up around 2100. North Americans were very strong from around 2100. SSB contacts were made with ED9IAL, G4JVG/OH0/OJ0, KL7CQ, KL7Y, OJ0MA, VK2WU, and ZK1CH.

Turning to the GW4RGA letter, we notice Jim 'condescended' to go on SSB to chat with VP8ANT, but otherwise it was CW all the way, to such as AD8I, AD8J, CZ1ASJ, FP0HOQ, FP0HSW, G6ZY/EA6, EJ0WCY, HH2VP, HZ1AB, JA3YDS, JP1DYZ, KL7Y, KS8S, LU8DQ, KP4FO. N3IO K8MFO/OH0, SN0JP, TO6ESB, UA9CUP. UA9XWO, LI3WP UK7PAL, UU2M, UV9DO, VE1FH, VE2DYX, VK2PP, W0WP, WA8YVR, WD8AUB, 4J4F and AB3A/4X. On a different line, Jim marvels how contests sharpens up ears - Jim finds he can work stations in contests that he can hardly hear, raising them 80% of the time with just his G5RV and 100 watts.

Now we go to the Broads, and G6QQ's hideaway at Hoveton, where the aerials looked at SSB contacts with KC2OB, K3BFQ, W8GIO, plus CW to K1RH, K2NY, VK6HQ early one evening, and YV5AJE early one morning.

14 MHz from G4MVA's point of view wasn't all that bad, with KH6IJ around 0700 most mornings, plus such as UF6DA/U60, EM6FCR, EM6FCX, IIWXY/IA5, CT2AK, KH6LL TS8WCY in Tunisia and operated by 3V8AA, 7P8CL. WA7OEU (Washington), FO8JM (Tahiti), ZS1CT, TZ8DC, KA4BFT/HP1, CF5YA (a special for VE) and, in the Radiosport contest, 4J4F, UU2M, UH8, AB3A/4X, UK5OAR, GJ2LU, HZ1AB and all W call areas. Pick of the bunch was FO8JM at 0600z.

Next comes G2HKU, and his offering includes CW with HZ1AB, I1WXY/IA5 (Elba), FM7CW, PA0GMM/OH0/ OJ0 — that's a fistful on CW!-OY7ML, VE6BBI, VK3BHK, VK2BPN, UA0BAP, VK5VQ and YV1AD, leaving FM7WD, OY7ML and EM6FCX to be hooked on the QRP rig with just four watts.

### QRT

Which is where we pull the trap up on the mail for another month; we hope that now the weather has cooled off a little and the static isn't so bad, that we will see much more in the way of letters, and in particular letters covering the new bands – all of them, we hope! – plus Forty, Eighty and Top Band too. In fact, the more the merrier, and of course addressed to your scribe, "CDXN", SHORT WAVE MAGAZINE, 34 High Street, WELWYN, Herts. AL6 9EQ.

October issue due to appear on Friday, September 30th

ACCESSORY REVIEW

## TWO QRA PROGRAMS ON CASSETTE FOR THE ZX81

Designed by G8CEZ and sold in aid of the RAIBC

#### Introduction

THE cassette contains two programs for the ZX81 with 16K memory expansion module.

Program "A", entitled "FINDQRA", accepts an input of latitude and longitude and converts to QRA locator. The output is presented in mixed graphic and alphanumeric form.

Program "B", entitled "QRA", converts in the opposite direction and also performs a contest scoring function; it does not perform as a check-log.

The version of the cassette supplied for this review contained a revision to allow the choice of either "Fast" or "Slow" mode when running the "QRA" program.

#### Hardware Requirements

The programs are intended for the Sinclair ZX81 computer with the 16K memory expansion module. A television receiver or monitor and a cassette recorder are required for display and program loading respectively.

For this review, we also used a cassette interface module made by Fulcrum Products Ltd., called "My ZX81 Loads!"

#### Loading the Programs

Stories of cassette loading difficulties with the ZX81 are rife. Some people point the finger at the computer and some at the use of cheap cassette recorders. Because of these stories we used the interface module referred to above. This is interposed between the ZX81 and the cassette recorder and indicates by means of LED's when the signal level is acceptable.

Two dummy-runs into the start of the "QRA" program sufficed to find the extent of the tape header and to set the recorder level; the program loaded correctly at the next attempt and the same settings worked without any problems for the other program. We did not try loading without the module because we were eager to explore the actual program behaviour. Presumably all accomplished ZX81 users will have perfected their own program loading methods.

The loading times given in the documentation are 3 minutes, 30 seconds for "FINDQRA" and 3 minutes, 10 seconds for "QRA". The review cassette did not depart significantly from these loading times.

### Program "A", "FINDQRA"

This program requests input data in the sequence latitude then longitude, in each case prompting separately for degrees, minutes then seconds.

If the latitude entered is below  $40^{\circ}$ , the program prompts the operator to draw attention to the existence of an identical QRA above  $40^{\circ}$ . When all data has been entered from the keyboard, the display clears and a grid, rather like that used for "noughts and crosses", is drawn on the screen. The program labels the centre square with the QRA locator code and flashes a pixel at the given position within the square. Following this, the program computes and displays the latitude and longitude of each corner of the square and the QRA's of each of the eight surrounding squares. Finally the pixel flashes again and the program run terminates. To enter a new location or to review the previous location it is necessary to restart the program and to re-enter the data.

The program takes about 12 seconds to display the QRA and about 67 seconds to label the surrounding squares, measured from the entry of the last data segment in each case.

The program accepts inputs in the following ranges:

Latitude: 14° 00' 00" N, to 62° 59' 59" N.

Longitude: 11° 59' 59" W, to 39° 59' 59" E.

This area extends from about Lake Chad in the south to Trondheim in the north and from west of EI and GI to about Moscow and Damascus in the east.

#### Program "B", "QRA"

This program starts by asking the name of the contest; this is included in the display heading in subsequent execution.

The program then requests the QRA locator code for the user's own station. After this has been entered, the screen displays the latitude and longitude of the south-western corner of the home QRA square.

Having thus established its reference location, the program prompts for the QRA locator of the station contacted. When this is entered, the machine computes latitude and longitude, distance and bearing for the contact and the points for the QSO according to the RSGB scoring rules. All these current QSO data are displayed in the upper half of the screem. In the lower half are displayed the cumulative data for the contest, *i.e.* running totals of points using both the RSGB and IARU scoring rules, number of contacts, best DX in kilometres and best QRA square. The cursor rests at the foot of the screen prompting for the QRA of the next station contacted and the display is held until this is entered.

If the station contacted has a second QRA code letter near the end of the alphabet, the program asks the operator whether the station is above Latitude  $40^{\circ}$  North. The corresponding ambiguity in the east/west direction is not explored. It is outside the range of the program (and of normal VHF range from the UK).

The range of inputs acceptable to the program is as follows: Latitude:  $36^{\circ}$  00' 00" N, to  $65^{\circ}$  57' 30" N.

Longitude: 12° 00' 00" W, to 38° 56' 00" E.

This range is similar to that of the other program at their western, northern and eastern boundaries. However, there is a marked difference in the positions of their southern boundaries; the range of "QRA" includes all of Portugal and Spain, Algiers but not Sousse, Sicily, Gozo but not Malta, Greece but not Crete.

The time taken depends upon whether the micro is operating in "Slow" or "Fast" mode and on the separation between the home QRA square and that of the contact. We did try "Slow" mode but found no merit in it by comparison with "Fast" mode although the latter exhibits hiccups in the display when computing. The program took  $3\frac{1}{2}$  seconds to fully process a QRA in the home square, 5 seconds for one at 5 kms. range or for one in the same large square. The longest processing time was approximately 12 seconds for a contact not requiring the "above 40° N?"; where this question was required, the processing time depends on the operator as well as on the computing speed.

One peculiarity noted with this program was that if the station contacted is in the home (small) square, the display gives "0 km. to QRA 0". It would be better if the message

were "0 km. to Home QRA". However this sort of close QSO is scored correctly.

The program was found to follow the RSGB scoring rules correctly, scoring low for contacts on the range boundaries and using for scoring purposes the calculated range before rounding it up for display.

#### Ease of Use

We tried hard to make these programs crash because it is very annoying when a program 'hangs' with neither any indication of what is wrong nor any response to subsequent legal commands. In this respect we found "QRA" to be superior to "FINDQRA".

The "FINDQRA" program responds with error messages if out-of-range numeric data are entered. However, if alphabetic data are entered, the program crashes. In mitigation, it should be stated that both the traditional representation of latitude and longitude and the nature of the program's prompt would generaly attract a numeric response.

The "QRA" program was much more rugged; well might it be considering the penalty for a crash later on in a cumulative scoring program. The program tests its input data and responds with an error message if the data is invalid. The error messages are very good; not only do they indicate what form of data you should have entered, it also displays what you actually did enter! These input checking routines do not noticeably slow up the program.

G8CEZ is to be commended on the error rejection measures in "QRA"; he has obviously given this aspect some thought.

#### **Documentation**

The documentation supplied with the cassette is brief but adequate. It gives instructions for loading and running the programs and a summary of the scope of each. The loading times, lengths in Kbytes and lat./long. coverage of each program are stated. No program listings are included but the programs are listable.

The user is requested to confine any copying to the making of back-up copies so as to avoid cheating the RAIBC of potential income.

The cassette supplied for this review also had an extra sheet detailing the program amendment to allow choice of "Fast" or "Slow" mode although the extra lines of code were already on the cassette. Presumably purchasers of early versions of the cassette can obtain this amendment from G8CEZ if they have not already received it.

The documentation assumes that the reader is already familiar with the ZX81 computer; this seems a reasonable assumption.

The programs are stated to be in Basic rather than machine code; this facilitates addition of extra routines by the user. It also facilitates transcription of the programs, or parts of them, to run on other machines. The reviewers hope that anyone doing that will also think carefully about copyright and send one pound to the RAIBC.

#### Suggested Improvements

Suggesting improvements to the results of someone else's sweat and toil is at worst a parasitic activity; at best it brings the benefit of an alternative point of view. These comments are therefore offered with some trepidation but in good faith and constructive spirit.

In the case of the "FINDQRA" program, we felt that the program would benefit from an option to give a more simple but speedier output of the QRA locator alone. Computing the remaining information given by the existing program is not always necessary but takes quite a long time. We agree that there are times when this data is of interest, especially where the location is on, or near, a square boundary and so it is right that it should be available, but only when called for. The case



"... solar powered here, OM...."

of a location on or near a boundary may also give rise to the need to check the latitude and/or longitude and to re-enter these data. In this case it is cumbersome to have to re-run the program from the very beginning, including the introductory caption. It would be preferable to hold the last result until some key were pressed, then to offer the user a menu choice of recall last result, enter a new location or exit from program.

In the case of the "QRA" program, it would be useful to be able to dump the results to a printer either at each contact or at some less frequent interval. To be fair, the author acknowledges this by his example of possible user-added routines and, of course, the routine would depend on which type of printer the user had connected to the machine.

#### **Other Comments**

In his documentation, G8CEZ warns the user that data will be lost in the event of a mains failure and that the program and data will have to be reloaded. This would be serious under contest conditions, for example VHF Field-day, but could presumably be prevented by running the ZX81 from a suitable storage battery. There are monitors available which run from a 12 volt DC supply and consume only 500-700mA so it is not even necessary to lose communication with the micro in the event of a mains failure. Nevertheless, the facility to dump results to the printer at intervals would provide an extra level of protection.

#### Conclusions

The "QRA" program is the star of the show. When we were asked to do this review our first reaction was "not another QRA program!" However, now that we have tried this one we consider that G8CEZ's program is the best we have seen. If you want programs ready to run, this one is good value; if you like to write your own, then buy this one and study G8CEZ's approach to error rejection.

The "FINDQRA" program did not come over as well as "QRA". It does what it sets out to do well enough; we just don't need to do that very often. The real problem with QRA locators is that you have to get the latitude and longitude off the Ordnance Survey map in the first place.

The cassette is available from R. A. Fuller, G8CEZ, 35 Chichester Walk, Wimborne, Dorset BH21 1SL, and costs  $\pounds$ 3.50 including post/packing. Of this price,  $\pounds$ 1.00 will be sent on to the RAIBC.


## **"THE NEIGHBOURS WOULDN'T LIKE IT!"**

### **MICHAEL OCKENDEN, G3MHF**

NYONE whose planning application for a modest TA-33 has recently been refused may well envy the diplomatic immunity accorded to the aerial systems of foreign embassies located in London's Belgravia. High above the rooftops, in stark contrast to the decorative ballustrades of the elegant Georgian terraces, can be seen many fine examples of modern antenna technology. The high gain log-periodics and fat cagedipoles ensure reliable communications with foreign capitals and other embassies and missions throughout the world. Similarly equipped British embassies overseas maintain contact with the Diplomatic Wireless Service Radio Station at Hanslope Park in Buckinghamshire.

The allocation of callsigns to embassy radio stations is interesting for since an embassy is technically foreign territory, it would seem appropriate for a foreign callsign to be used. However, published lists of callsigns allocated to point-topoint stations indicate that in some cases 'loan' calls are issued by the host country (KNY25, Roumanian Embassy in Washington), while elsewhere an embassy will use a callsign from its own national allocation (SAM57, Swedish Embassy in Dacca). A third possibility is that a callsign is used which is not at all in accordance with the ITU lists (J5W, French Embassy in Rabat).

The Vienna Convention, signed by Britain in 1961 and ratified in 1964, is the legal basis for the use of diplomatic wireless. But long before this date, after considerable suspicion in the early days, countries began to turn a blind eye to radio stations inside embassies, coyly maintaining that commercial cable companies were used to transmit diplomatic messages. In 1920, the U.S. Shipping Board asked for permission to operate a *receiving* station in Britain for the purposes of listening to naval broadcasts from Annapolis and keeping watch on the international distress wavelength of 600





#### Yugoslav Embassy:

The curious sausage-shaped cagedipole over the Yugoslav Embassy in Lexham Gardens, Kensington, is designed to give a wide bandwidth. Racal, who market something rather similar, quote 10kW Av/PEP as the power rating for their antenna. Since diplomatic immunity also extends to TVI, QRP operation is somewhat unlikely!


#### Saudi Arabian Embassy:

Assuming that you were able to obtain planning permission for a log periodic like this one on the roof of the Saudi Arabian Embassy, a listed building in Belgrave Square, would you get tax relief on a second mortgage to raise the £11,000 or so for the hardware and erection costs?





Nigerian High Commission: Communications to Lagos from the Nigerian High Commission in Northumberland Avenue are assured by means of this horizontal wire beam which is squeezed in between the chimney stacks.



#### Admiralty:

Not diplomatic antennas, but those of the Royal Navy over the Admiralty buildings in Whitehall. Was it from here that the historic message "Winston's back" was flashed to the fleet in 1939?

metres in case any American ships were in difficulties. Permission was finally granted by Britain on the understanding that no transmitters were used. Yet in 1926, in independent Abyssinia, it was proposed that a transmitter and receiver be set up at the British legation in Addis Ababa for the purpose of handling diplomatic traffic with London. Foreign Office files at the Public Records Office do not indicate whether or not the Abyssinian government was consulted! Messages continued to be passed throughout the war years by 'Government Wireless' as the service was then known. In 1947, a report by Brigadier Gambier-Perry (ex-G2DV), whose Special Communications Units had been responsible for the relaying of 'Ultra' intelligence to overseas commands during the war, recommended that the Diplomatic Wireless Service be extended as a means of saving money on costly cable networks.

For most people, the first indication that the Foreign Office had its own Wireless Service came in 1952 when William Martin Marshall, a former radio operator at the British Embassy in Moscow, was arrested in the company of a Soviet diplomat in a London park and subsequently charged with offences under the Official Secrets Act. The court was told that at the time of his arrest, Marshall had in his wallet certain secret information about the Diplomatic Wireless Station at Hanslope Park. Marshall was sentenced to five years in prison and leave to appeal was refused.

In the early 1960's, Morse and Baudot circuits were gradually replaced by Piccolo, a more automated system developed by Foreign Office engineers. However, there can be little doubt that DWS operators are still required to be proficient in Morse. In the event of an assault on a British Embassy (as happened in China during the Cultural Revolution in 1967), an operator using CW from a portable set could well be the last link with Britain.

### "Short Wave Magazine" is available to order through any newsagent.

## A LESSON, A MORAL AND A PLEA

### A CAUTIONARY TALE FOR CONSTRUCTORS — AND WRITERS

#### LES MAY, G4HHS

"CAN'T get my compressor to work", said the voice at the other end of the phone. It was John and I knew all about that compressor, having received for the past month a day by day account of his struggles to get together exactly the right components, whilst he waited for the PCB to arrive. "Have you got the ICs the right way round?" I asked knowing the answer would be yes. "I've checked that and the transistors. One IC and a transistor get hot and the LED is on all the time." "Mm!", then a long pause while I tried to think of something constructive to say. "Don't worry, bring it in tomorrow and we'll get it going." I sounded more confident than I felt.

John and I took the RAE together, spent a year as G8's and then took the Morse test within a couple of weeks of each other. He doesn't build much equipment usually preferring to buy black boxes, having once asked me, "Why should I spend money on making something which *might* work when I can spend a bit more and buy something I know *will* work?" All the same I could be sure he wasn't likely to have made any very obvious mistake and I knew he had checked out the next few copies of the magazine for corrections to the circuit even before buying the components.

Over lunch next day I studied the description of how the circuit was supposed to operate as a prelude to trying to find the fault. Evidently the proof-reading had been skimpy because references to each of the multifunction ICs were confused, but even this promising start lead nowhere. Knowing how the circuit should operate had given me some idea of what voltages to expect at various points in the circuit and some clues about where to start looking for a fault.

That evening I noted the 1% resistors and the careful soldering but to be on the safe side I searched for solder bridges, misplaced transistors, ICs the wrong way round, wrong value resistors, dry joints and anything else which could be causing a fault. Baffled, I applied power and sure enough the LED showing the unit was in compresssion mode came on, even with no signal applied. A few preliminary prods with the voltmeter showed the transistors were hard on, with practically full negative rail voltage on all three leads of the *pnp* transistor buffering the output of the IC connected as a precision rectifier. "Ha! the IC" I thought. Power off and out came both chips. Still full rail voltage. Further prodding around the adjacent components began to suggest I might have missed a solder bridge to the negative rail. Prolonged search proved fruitless. A dud transistor? Could be. But three in the same circuit?

By now I had been searching for three hours for a fault in a two-IC, three-transistor circuit. Nothing seemed to make sense and I was thoroughly frustrated. Without any clear idea of where to look next I thought I'd better double check my initial assumptions starting with the lead out pattern of the transistors. The nearest catalogue to hand confirmed that the sketch I had made earlier and the circuit overlay, were correct. Better check with my copy of *Towers* just to be sure. All was revealed: there are nine versions of the BC212 in two quite different but superficially identical packages. The component list specified BC212's. Half my catalogues listed BC212's and the rest the 'L' or 'B' versions without mentioning there were two sorts of lead out. It was a bit of a thin tale I had to tell John later that evening when I phoned to explain my lack of luck in getting the circuit to work. I wasn't wholly convinced by the explanation I appeared to have stumbled on. Finally we agreed I should buy some new BC212's and try substituting them.

Next day I got to the shop as the shutters were going up. "Any BC212's?" The assistant grabbed a tray full and asked "What sort? There are two sorts with different connections." For a moment I felt sure I was the only person in the world who did not know this secret. I bought three.

Ten minutes work after tea sorted out everything. John collected his compressor and an hour later phoned to tell me everything was working fine. His faith in homebuilding had been restored. For my part I had learned something new about a very commonplace transistor. And that is a lesson I shall not forget!

The moral of the story? Check first and solder second! It's the work of only a moment to check a resistor, and checking a transistor or a diode takes very little longer. Clip the black lead of the meter, switched to its lowest ohms range, to the lead you think is the base, then stab each of the other two leads in turn. If, as is usually the case, the black lead of the meter is connected to the positive terminal of the internal battery, then an *npn* transistor will show a lowish resistance between each of other two leads and base; clipping the red lead to the base should indicate a very high resistance. Reverse the procedure for *pnp* transistors. It takes less time to do than to describe and had it been done by John would have immediately revealed the anomalous base connection and prevented much frustration. Unbranded transistors can often be sorted and used in noncritical applications if this test is applied.

Please, potential authors, next time you write up your latest project, check that the average amateur can reproduce your masterpiece from the information you give. Obviously no-one is going to tackle a multimode transceiver without careful thought but the typical small project should be as bug free as possible. Most of us have limited test equipment, limited reference books and limited knowledge. If you used a particular transistor or type of capacitor because it was in the spares box then give a generic alternative if possible. When a particular component is essential then giving the supplier can be very useful.

It's not being condescending to explain carefully something you take for granted. Somewhere, someone is starting their first project.



"... give me a 'Roger'...."

## A NOVEL BAND-SWITCHED ATU

#### YESTERDAY'S APPROACH, BUT A HOME-BREWER'S DELIGHT – AND VERY EFFECTIVE, TOO

#### M. A. SANDYS, G3BGJ

THE type of aerial tuning unit known as the 'Collins Coupler' first became popular in amateur radio just before World War 2, although it had its origins somewhat earlier. Although the name 'Collins Coupler' seems to have been dropped, the circuit is still widely used for feeding random length wires and has been described many times. The justification for yet another article is that the version to be described incorporates some unusual features not previously presented, as far as is known, in the amateur radio literature.

Of all the previous articles in Short Wave Magazine dealing with this type of ATU, possibly the best was "Aerial Hints, Tips and Ideas" by 'Old Timer', which appeared in the February, 1962 issue. Old Timer particularly stressed the importance of getting the number of turns in the link right, and correctly positioning the link for optimum output, something ignored in most articles on the subject. Old Timer's reflections were summed up thus: "Now you will see why I do not approve of band-switched ATUs . . . you can't get the link in the right position for all conditions . . . but if you use a separate coil for each band you can, by experiment, get the turns and position right for each coil". To someone of a curious and cantankerous disposition Old Timer's statement naturally invited the retort, "Why can't one vary the number of turns in the link or alter its position in a band-switched ATU?" It was in the contemplation of this question that the design presented here first took shape. The answer, it would seem, is that it can be done but it requires extra effort on the mechanical side and should only be attempted by those who like doing things the hard way!

#### **The Moving Link**

On first examination there may seem to be a problem in placing a movable link on a band-switched coil because, if the link is wound around the outside of the coil in the traditional way, any attempt to slide the link along the coil will quite naturally be obstructed by the leads going away to the bandchange switch. However there is no reason why the link should not move inside the coil in the manner of a piston in a cyclinder; neither is there any reason why the link coil itself should not be tapped and switched to provide a variable number of turns. The leads going to the link may be made rigid and thereby serve as a rod to push the link into the coil. However, knowing what is required is one thing, finding a mechanical solution is quite another! How best to implement the scheme is left as an exercise for intending constructors (should there be any such adventurous spirits!) because it depends on a number of factors, ranging from the components available to one's skill in metal-work. Only the general principle of the coil mechanism is therefore given and this is shown in Fig. 1.

Although the actual unit contains some extra mechanical refinements to ensure smooth movement of the link, nothing was so complicated that it could not be done on the kitchen table using a hacksaw, file, and hand-drill. If assurance is required that the design is entirely practical, the writer's unit was built as long ago as 1965 and is still in use today.

#### **Mechanical Details**

The circuit diagram of the ATU is shown in Fig. 2. More will be said about this later, after the mechanical aspects have been considered. Those components of the circuit diagram which play a part in the variable link may easily be recognised in the sketch of Fig. 1 as the numbering is the same in each case.

Referring to Fig. 1, the three rods A, B, and C which make contact with, and support, the link are free to slide in the holes drilled in two insulated brackets which are placed sufficiently far apart to prevent the link from sagging when fully extended. The brackets are of  $\frac{1}{4}$ " thick perspex. Ordinary bicycle spokes are used for the rods, as they have the necessary rigidity and have a convenient thread at one end. The link coil, of 14 s.w.g. copper wire, is shaped to just fit into the main coil, and the turns are threaded through three small perspex separators, which make it impossible for the link and the main coil turns to come into contact. The centre rod B goes to a tap

130)

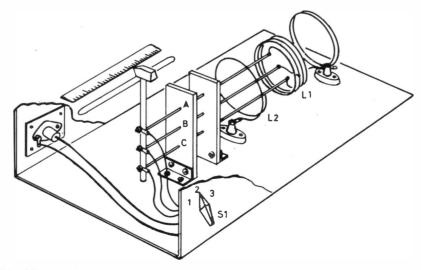
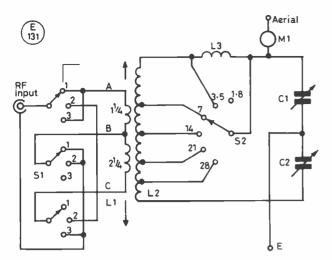


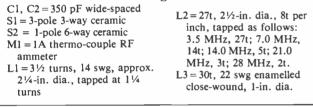
Fig. 1 MECHANICAL DETAILS OF THE VARIABLE LINK

Fig. 1. Showing how the link is moved by the sliding control, while the number of turns in the link is varied by S1.





#### Table of Values Fig. 2



 $1\frac{1}{4}$  turns from one end of the link. The threaded ends of the rods support an upright  $\frac{1}{4}$ " diameter polystyrene rod, and each end carries a small soldering tag; the upright rod protrudes through a slot in the top of the cabinet where a pointer knob is fitted. Movement of the knob along the slot moves the link in or out of the coil, while the pointer registers against a centimetre scale cut from a perspex ruler and hence indicates the precise position of the link. Flexible leads are taken from the soldering tags to the link tap switch, sufficient length being allowed for extreme travel of the link.

In the writer's unit, but not shown in the sketch, a set of three springy metal strips make contact with the rods and are connected to the link tape switch; a push-button arrangement removes the contact pressure so that the link can slide freely in and out, while releasing the push-button locks the link in position. Eventual failure of these contacts led to the flexible leads being placed electrically in parallel and in fact these leads alone, though not such an elegant method of making contact with the rods, should be adequate for the purpose. The photograph of the complete unit in Fig. 3 clearly shows the link adjust control on the top of the cabinet.

Enough detail has now been given to allow an enthusiast to spend many happy hours devising his own solution. Jobs like this are essentially of the 'one-off' variety, artistic creations almost, allowing the constructor to express his individuality, so it is not considered needful to supply 'blueprints' showing every nut and bolt.

#### **Circuit Details**

Turning now to the circuit diagram of Fig. 2, RF input is through a coaxial socket mounted on a small insulated panel at the rear of the cabinet, thus isolating the link winding, L1, from the metalwork. The input socket is connected by coax to the transmitter pi-tank output. Metalwork is tied to terminal 'E' and this point may be connected to either the station earth or a counterpoise. The cabinet is mounted on insulating feet and may be left on top of the transmitter if this is a convenient position.

The three-pole, three-way switch, S1, permits three sizes of link, as follows: position 1, 1<sup>1</sup>/<sub>4</sub> turns; position 2, 2<sup>1</sup>/<sub>4</sub> turns; position 3, 3<sup>1</sup>/<sub>2</sub> turns. The switching may appear unduly complicated, but was devised so that three link sizes are obtained using just three connections, the unused section is *not* short-circuited, and the unused section is connected to the earthy end of the section in use. Three leads A, B, and C connecting the switch to L1 form the rigid support for the link, the arrows indicating that the link can be moved in and out of the main coil, L2. Taps on L2 are selected by the one-pole, sixway switch to give coverage of all bands from 1.8 - 28 MHz. (The original design did not cover 1.8 MHz, and the Top Band coil L3 is a later additon.)




Fig. 3. An exterior view of the ATU showing the sliding link control on the top of the cabinet.

A one-amp RF ammeter is used for tuning purposes, though if running more than 70 watts input a 3A meter would be advisable. Tuning is effected by trying different settings of link size and position, then finding the settings of C1 and C2 for maximum urge 'up the spout', as noted on meter M1; once found, the settings may be recorded for future use. If the receiver uses the transmitting aerial for reception, it will be found that the link position for maximum received signal will also be the optimum position for transmitting. An SWR meter is not essential; when one was inserted in the line to the rig, it merely confirmed that the ATU was already correctly tuned on all bands.

Constructed in 1965 and still in everyday use, there can be no doubt of the unit's usefulness. It will load into any metal object attached to it! At G3BGJ, the ATU sits on top of the transmitter and feeds a much bent wire which goes up into the loft and totals some 70 feet; a counterpoise is used instead of earth and consists of about twenty feet of insulated wire tucked under the carpet, a configuration which loads up well on all bands.

### EQUIPMENT REVIEW

DATONG SRB2 AUTO "WOODPECKER" BLANKER

**E**VERY year, HF bands operators have to put up with increasing interference from a variety of sources. These include the deliberate intruders transmitting high power RTTY and data, ionospheric sounders, broadcast and attendant jammer harmonics which are heard far and wide, plus local interference from domestic equipment. Nevertheless, most operators would likely agree that *the* scourge of the HF bands is now the "Russian Woodpecker."

#### The Woodpecker Transmissions

Since the late 1970s, the Soviet Union has been operating several very powerful pulse transmitters in much of the RF spectrum, regardless of all international agreements concerning frequency allocations and not causing interference to other legitimate services. These transmissions are usually referred to as over-the-horizon radars and have been christened, "The Woodpecker," because of the hammering noise they create. The transmissions are in the form of a series of very high energy pulses with a normal repetition rate of 10 Hz, though a 16 Hz rate has been used. Sometimes a short train of pulses is sent on one frequency but at other times the Woodpecker hammers away for minutes on end. Often these transmissions are in the amateur bands and seem to relate to the MUF in the direction the radars are looking. They often skip about the spectrum, one appearing to be "answered" by another as if carrying on a QSO!

#### **Noise Blankers**

The effect on reception varies from a slight nuisance with low level pulses to a complete wipe-out of the wanted signal in the case of the strongest pulses. The simple diode noise *limiters* of yesteryear are unable to cope with the latter. Some of the blankers in the more modern receivers do a reasonable job in reducing the nuisance to a tolerable level, while others are pretty useless. Most noise blankers operate at one of the intermediate frequencies in a receiver and sometimes, particularly with broadband RF stages, the assault on the "front end" is strong enough to cause severe distortion in the first mixer stage. In such cases, noise blankers may make the situation even worse.

### The Datong SRB2 Auto Woodpecker Blanker

Ideally a noise blanker to deal with very high level pulses should prevent them reaching the RF stage of the receiver. This implies switching off the receiver electronically for the duration of the offending pulses and is the principle upon which the **Datong SRB2** works. The circuit is the subject of a patent application and a copy was not supplied with the review model. The accompanying sheets of *Operating Instructions* refer to "... novel techniques to automatically generate blanking pulses," and these replace Woodpecker pulses with equal periods of silence, tailored to the exact length of the unwanted pulses.

### Description

The **SRB2** is very similar in appearance to the Automatic Notch Filter reviewed in the July, 1983 issue of Short Wave Magazine. There are three push buttons on the front panel, the first being an on/off switch, the second selecting either the 10 Hz or 16 Hz pulse rate, the third switching the unit in and out for before and after comparisons. A red LED indicates when the device is powered up and another one winks when the circuit is doing its blanking act. The rear panel contains two SO-239 sockets, two phono sockets and a DC power socket for which latter a plug is provided. Two screened leads about a yard long, terminated at one end on a phono plug are provided for audio connections, but PL-259 RF plugs are not.

#### Installation

The SRB2 is an entirely outboard device, requiring a 200mA unregulated DC supply between 10 and 16 volts. This was taken from the 13.8v accessory outlet in the station transceiver. The antenna is plugged into the antenna socket and the one marked "TX-RX" is jumpered to the receiver's or transceiver's antenna socket. The phono socket marked "Output" goes to the external loudspeaker or headphones, and the one marked "Input" to the external loudspeaker or headphone socket on the receiver.

#### **Operation**

When the **SRB2** is switched on, a faint click will be heard, this being the internal antenna relay switching from straight through to blanker mode. If using the device with a receiver, the relay will remain energised all the time it is switched on but, if used with a transceiver, as soon as RF is sensed, this relay is de-energised thus bypassing the blanker circuits. No maximum transmitter power is mentioned in the literature but it is inferred that the relay will handle the 100 watts or so from the average transceiver.

With no Woodpecker noise the **SRB2** has no effect on the normal functioning of the receiver, but within a second of such interference starting up, the device automatically operates. No adjustments of any kind are necessary, as with some other noise blankers incorporated in equipment.

#### Results

For some time after receiving the **SRB2**, the Woodpecker was rarely heard in any amateur band at times when it was convenient to carry out some tests. For instance, the occasional breakfast time QSOs with local and antipodean stations on the 14 MHz band which were plagued with colossal Woodpecker QRM a few months previously, were free of this nuisance. However, patience was rewarded when the annoyance did reappear in the 14, 18 and 21 MHz bands at various times, enabling thorough tests to be carried out.

It must be appreciated that this noise *blanker* actually removes part of the signal every time it receives a noise pulse at the chosen repetition rate. Consequently, the received signal has "holes" in it, a rather weird effect which takes some getting used to. On phone, the overall readability depends upon the rate of speech and, with rapid talking, whole words can be missed. Nevertheless, one does get the gist of the message. The benefits of the **SRB2** were most obvious when receiving weak signals which were quite unreadable until the device was switched on, but then became up to R3 or R4 *via* the blanker.

Orders sent to "Short Wave Magazine" Publications Dept. are despatched by return of post.



The Datong Model SRB2 Automatic Woodpecker Blanker.

On CW, it is likely that the less experienced operator may have difficulty in reading through the holes and, if copying letter by letter, may end up with a somewhat garbled message pad, depending on the speed of sending. This is where the more experienced CW addict, who recognises whole words rather than individual letters, will cope much better.

The operating instructions consist of five, typewritten A4 sheets and include a section on getting the best results from the **SRB2.** These hints include using a faster-than-usual AGC setting and reducing the receiver RF/IF gain if any AGC "pumping" is noticed when receiving unusually wide pulses. Both these suggestions proved helpful. There are two internal adjustments which can be made which necessitate removing the works from the case. The first is to vary the drop-out time of the RF actuated antenna relay, while the second enables the user to set the sensitivity level at which blanker begins. Unfortunately, the four case-fixing crosshead screws were so tightly driven home that it was impossible to loosen them, hence no photographs of "the innards" this time.

The **SRB2** was used with an Icom IC-730 transceiver and it certainly cut out the very strong pulses from the usual kind of Woodpecker transmission in a very convincing manner. There are a couple of minor points worthy of mention, though. The first is that, late at night, in the 14 and 18 MHz bands, the Woodpecker sounded rather more "hollow" and "softer" than usual, and with apparent selective fading the **SRB2** had only marginal effect on such signals, even though the "Blanker Active" LED confirmed the circuits were in. The second is that the *Datong* literature states ". . . the AF blanker removes any remaining clicks from the loudspeaker." However, in the reviewer's installation, this proved not quite true, there being some slightly annoying clicks audible.

To sum up, this ingenious accessory should greatly enhance the performance of most receivers and transceivers, particularly those designed before the notorious Woodpecker was hatched. The **Auto Woodpecker Blanker Model SRB2** is designed and manufactured by *Datong Electronics Limited* of Spence Mills, Mill Lane, Bramley, Leeds, England, LS13 3HE, to whom thanks are due for the loan of the review model. It can be bought either direct or through various dealers, the current cost being £75, plus VAT of £11.25 for U.K. purchasers.

N.A.S.F.

#### **Appendix**

The **SRB2** was demonstrated at the RSGB's National Amateur Radio Convention in Birmingham on March 5/6 this year and many potential customers have wondered why it has taken much longer than usual to appear on the dealers' shelves. The story is a very intriguing one. Because earlier novel designs had been copied abroad, *Datong* decided to file a patent application for this one before exposing the prototype at the Hamvention in Dayton, Ohio, at the end of last April. In mid-May, the Company received a letter from the Patents Office forbidding communication of any details of the invention to anyone until it had been vetted by the Ministry of Defence, in case it contravened the Official Secrets Act.

The Company was then in the embarrassing position of having bought in considerable stocks of components and being in receipt of firm orders from customers, yet unable to honestly explain the real reason for the delay. The matter was not resolved until June 30, by which time the sales effort had lost a lot of momentum. As Dr. Tong points out, what would have been his position if full details of the circuitry had been revealed at Dayton, but thereafter the Official Secrets Act had been invoked to prevent production?

This must have been a traumatic experience for such a small, innovative Company and a salutory reminder of the powers of the State in a "free" country. By way of compensation, it would be of some comfort to wonder if the MoD would commission *Datong Electronics Limited* to design some electronic counter measures equipment! **VHF BANDS** NORMAN FITCH, G3FPK

#### **Oscar** Ten

T the end of last month's marathon A edition, it was stated that AMSAT's Oscar 10 satellite had been placed into a new orbit, a second firing of the on-board rocket motor being planned for later. The attempt was made at 0031 on July 26 but turned out to be the "damp squib" phenomenon as there was no ignition at all. It seems that there was no fuel left, it either having all been spent during the first, longer-than-planned firing, or, if there was any left, it must have leaked away due to possible damage. This damage occurred when A-O-10 was ejected from the third stage of the ARIANE launch vehicle and was entirely the fault of the European Space Agency. which has apologised to AMSAT for this mishan.

The net result is that the orbit is inclined at only 26.12° to the equator which is less than half that planned. The period is just under 11h. 40m. and the satellite will be in range from the U.K. for up to ten hours for orbits at the maximum elevation of about 55°. The *perigee* of nearly 4,000 kms. is more than twice the desired distance and means that the satellite will spend much more time in the intense *Van Allen* radiation belt. The long term effects of this could affect the working life of the electronics, but only time will tell.

The U-transponder was switched on at 1430 on August 6 to start a new era of amateur satellite communication. The maximum theoretical range is somewhat over 18,000 kms. which means that at some times, it will be possible to contact Australian stations from the U.K. and probably many exotic, Pacific areas. During the 2m. AMSAT net run by Ron Isaacs, G8CSI, in the London area on Aug. 7, it was stated that, since the satellite was not in the correct attitude, the lower gain, omni-directional antennas were in use. Even so, Trevor Stockill, G4GPQ, using about 800w. e.r.p., heard his signal at S2 and worked JY9CF, DJ9PC, OE3EFS and F1ANY. No doubt, by the time this is read, many real DX contacts will have been made.

The current satellite calendar was received at the beginning of August and

includes A-O-10 predictions in the form of AOS and LOS times with respective azimuths, and the time, azimuth and maximum elevation figures for each available orbit. It also contains the band plan which suggests communication uplink from 435.035 to 435.155 MHz, the inverted downlink QRGs being from 145.965 to 145.845 MHz. AMSAT-UK CW and RTTY bulletins are on 145.825 MHz and SSB bulletins on 145.975 and 145.970 MHz The General beacon is on 145.810 MHz and the Engineering one on 145.987 MHz. The current issue of Oscar News contains a comprehensive supplement on the new "bird".

A long while ago in this feature, your scribe mentioned the possible problem in monitoring one's own signal from a very distant satellite. G4GPQ found this to be a very real problem, so much so that Trevor's solution was to turn down the receiver AF gain control while talking. With a delay of up to 300 milliseconds, the effect is quite disorientating and it is just as bad when sending CW and hearing it coming back slightly delayed, particularly if you have sidetone!

Readers are urged to send in reports of O-10 activities — and s.w.l. reports are just as interesting as those from licensed amateurs — so that a detailed assessment can be made of the problems and advantages of this new type of satellite orbit. A description of the TX and RX, plus antennas used for the experiments, will be of much help.

#### **Other Space News**

It was only a matter of time before an amateur radio operator was included in the crew of one of N.A.S.A.'s space shuttle missions. Aboard mission STS-9 will be Dr. Owen Garriott, W5LFL, who has permission to operate a 2m. transceiver from the orbiter. He will run about five watts of FM and, while over Region 1, will probably use 145.550 MHz (S22), but this will be confirmed later. The launch has been put back and is presently scheduled for October 28.

On the E-M-E scene, Clive Penna, G3POI, (Kent) worked KG6DX in Guam on June 19 for 2m. country no. 61. Pete Etheridge, G4ERG, (Humberside) is one of a growing number of 2m. operators to have worked Dave OLean, K1WHS, in Maine. Pete's PA uses a pair of the popular 4CX250B valves and he now has a Kenpro KR500 elevation rotator on his antenna, which is a single 16-ele. Yagi. He has heard fifteen stations via the Moon, the loudest being I2ODI who feeds his 16 times 20-ele. array with a mere two kilowatts! G3POI reports that the W6JKV expedition to T19 "lost their antennas", while K6MYC/HR6 had power supply problems.

#### **Awards News**

Congratulations to Garry Clark, G6FSH, from Radford, Coventry in the West Midlands, who was elected member no. 358 of the 2m. VHF Century Club on July 15. He passed the R.A.E. in May, 1981 and got his licence in the following October, starting off with a Mizuho SB2-M one watt, SSB transceiver feeding a dipole. Later a 10w amplifier was added and the antenna changed to a 5-ele. Yagi. Next came a Yaesu FT-290 and 8-ele. Yagi at 100ft. a.g.l. Following a move last March, the antenna is now an 11-ele. at 35ft, with a 15-ele, 70cm, beam already up for future use. Garry operates on RTTY and also operates on 3cm. using a 3mw transceiver, home made, and 18 inch dish. Future plans include 70cm. and possibly 23cm. operating, and taking the morse test if his wife has passed her R.A.E.!

#### **Beacon Notes**

On 2m., the Lannion beacon, FX3THF, is operational again on 144.905 MHz from YI13d. It beams east towards Paris so is not a very strong signal in the British Isles. From the Azores group of islands, CT2EE operates a beacon on 144.150 MHz when there is a possibility of E's propagation. He listens on 28.885 MHz in the 10m. band.

Mike Hearsey, G8ATK, reports that the building on which 23cm. beacon GB3FRS on 1,296.850 MHz, is installed was struck by lightning in a recent storm. Following this, the output from the station was only 10% of the normal value.

#### Contests

The weekend Sept. 3/4 sees a major event, the *IARU* Region 1 VHF (i.e. 144 MHz) Contest from 1400 to 1400 GMT. This is in two sections:— Single-op. operated by the licensee only (no club stations) and All-other stations. Exchanges to comprise report/serial no. and QTH locator with scoring at one point *per* kilometre. The *RSGB's* 144 MHz Trophy and SWL event runs concurrently with the same rules except that the usual radial ring scoring system is used. Note that there is no need to give this, "23 km. east northeast of Llansantffraid-ymmechain, Powys" nonsense.

On Sept. 11/12, from 1800-1200 GMT, there is the International ATV Contest on 432, 1,260 MHz and 10 GHz. Exchanges to be a four figure group of your own choice on video only, plus call, QTHL and serial no. on video or telephony. Scoring is 2 pts. *per* kilometre for two-way QSOs and half that for one-way contacts. Entries to G3VZV (*QTHR*) by Sept. 30.

The Cray Valley Radio Society is promoting an activity day on Sept. 18 with a 432 MHz contest from 0700-1200 GMT, and a 144 MHz event from 1400-1700 GMT. There is a maximum power limit of 100 watts *e.r.p.*, and a "novice" section for those licensed for less than one year. Exchanges to be report/serial no. and *administrative* county, with club members sending the letters "CV". The scoring is 10 pts. for working G3RCV and G8FCV; 3 pts. for non-members working members; 2 pts. for members working each other and one point for all other QSOs. Final score is QSO points multiplied by total of counties plus DXCC countries worked. Entries to list equipment used and be sent to Bob Treacher, 79 Granby Road, London, SE9 1EH for non-members of the *CVRS*. Members' entries to G4DFI (*QTHR*).

The last of this year's AGCW-DL VHF CW Contests is on Saturday, Sept. 24, from 1900-2300 GMT. All other details as *per* the June event — see page 186 of the June issue.

#### Six Metres

John Baker, GW3MHW, (Dyfed) was the only reader to send in any 6m. news. So far, from a difficult QTH, he has worked all the Gs heard, and has had an MS QSO with GM3WCS. Up to July 29, nine countries had been worked; G, GI, GJ, GM, GU, GW, C3, TF and ZB2. John has had some 6m. to 10m. cross-band contacts with DK1PZ, EI9Q, I5TDJ, OZ9QV, SM6PU and YO2IS. His TX starts off with a 6V6 CO at 5.5 MHz, followed by two RK34 push-push frequency doubler stages feeding an RK34 balanced mixer. 28 MHz CW, FSK or SSB is fed into the common cathode to produce a 50 MHz signal. Another RK34 in AB1 follows in a push-pull, neutralised stage, the final on SSB being a push-pull tetrode linear amplifier. The antennas are 3, 6 or 9-ele. Yagis. When sending on 6m., 28.885 and 3.718 MHz are monitored, along with 70.195 MHz for possible cross-band contacts.

In this month's postbag came a copy of Six News No. 6, dated July 11, an eight page, A4 newsletter published by the UK 6 Metre Group, edited by G4JCC. It is very neatly produced and full of interesting reports from and about the activities of its 75 members. The subscription for new members is £5, the current annual renewal dues being £4. The next issue is scheduled for early October: details from G4JCC at 52 Salterns Lane, Hayling Island, Hants., PO11 9PJ.

#### **Four Metres**

Anyone reckoning there is not much to work on 4m. should ponder over Denis Jones's, G3UVR, score of 57 counties and seven countries from Merseyside. His latest include GM3WCS in Fife on SSB on July 13, and GM3UKV/P in Grampian and ZR square on CW on the 31st. Although we have no squares table for the band, he has notched up 39. Dave Robinson, G4FRE, (Suffolk) is still operating on the band and has added G4LRT (Northants.), G8LM/P (Leics.),

#### **ANNUAL VHF/UHF TABLE**

January to December 1983

0+ /ł	FOUR M			<b>IETRES</b>	70 CENT	IMETRES	23 CENT	IMETRES	TOTAL Points
Station	Counties	Countries	Counties	Countries	Counties	Countries	Counties	Countries	Points
G3UVR	57	7	88	25	62	14	_	_	253
G8TFI	_	_	58	16	60	15	23	7	179
G8FMK	_	_	58	14	45	11	37	7	172
G2AXI	34	6	58	14	38	9	6	2	159
G6DER	_	_	59	15	48	12	14	3	151
G8PNN	_	_	54	14	40	11	19	8	146
G3BW	27	6	52	14	29	6	-	_	134
G4FRE	38	5	11	7	53	17	14	6	133
G4MUT	29	4	46	14	29	9	<u> </u>	—	131
G8ULU	_	_	43	20	34	13	11	7	128
G4ARI	25	2	80	18	1	1	17	_	127 123
G4ROA	—	_	42	9	38	10	17	7	123
G6HRI		5	67	12 9	35	8	4	4	122
GD2HDZ G4NBS	39	5	43	11	29 37	12	15	4 2	121
G3PBV	12	1	35	20	33	12		4	113
GW3CBY	2 22	5	44	12	17	6	9 2	2	106
G4FRX			56	15	27	7		_	105
G6ECM	_	_	71	30		<i>.</i>	_		101
GW8UCO	_	_	50	12	26	8	1	1	98
G6PFR	_	_	60	13	20	4	l —	_	97
G3FPK	_		77	20	l —	_	_	_ 1	97
G4STO	—	_	39	12	27	4	9	4	95
G4DEZ	—	_	66	24	-	—	-	—	90
G3FIJ	17	1	39	10	18	2	-	-	87
G8KAX	—	_	31	9	35	8	—	_	83
GW4TTU	—	—	61	18	1	1	-	—	81
G6TTU		—	59	14	-	_	-	-	73
G8VFV	—	_	47	15	-	_	-	- 1	62
G8KMT	—	_	47	12		_	-	-	59 58
G8XTJ G4NRG	4	1	49 29	11	3	2	-	_	50
G8RWG	4	1	42	8	3	2	-	_	50
G6HDD	_	_	37	10	-	_		_	47
GW4HBK	28	5	51	10		_		_	33
G4FKI	20	1	20	2	1	1	_	_	32
GM4CXP		_	18	12		_	_	_	30
GU4HUY	_	_	23	6	_	_	_	_	29
G2DHV	4	1	2	ĩ	3	1	_	_ 1	12
						-			

Three bands only count for points. Non-scoring figures in italics

G3NFB/P (Staffs.) and G4ALE/P (Devon), those last three in NFD. Dave complains about, ". . . those 10m. crossband merchants who will insist on leaving keyers running on 70.200 MHz for appreciable lengths of time whilst listening on 28.885 MHz.". He says that when they do pause, it is difficult to attract their attention, so wishes they would agree on another frequency, well away from the calling one. It seems that Dave is really complaining about "unofficial beacons" Those operating in this way should ensure they are complying with their licence conditions, particularly Clause 4(1). In any case, it would appear to be illegal to leave a TX running on one band while having a QSO on another.

Martin, G4HFO, and Julian, G4TJX, Blythe (Cnwl.) still have 4m. gear but find the band very quiet down there. However, they occasionally talk to G4PEM in Penzance. Terry Hackwill, G4MUT, (Berks.) mentions a crossband contact on July 7 with CT1WB (VB) at 1945, the CT being on 10m. He asks if crossband QSOs count for the tables, but the answer is, "No". Only in-band, direct contacts should be claimed by such modes as tropo, E's, etc., but no satellite or repeater QSOs.

Arthur Breese, GD2HDZ, lists eight more 1983 counties and another country

all worked in NFD. They include G4IGY/P (Humberside), GM3WOJ/P ("D & G") and GW3UEY/P (Powys). GW3MHW's PA needs a rebuild, so John has not been too active of late. The new PA will use vintage TZ40 triodes. On July 7, he had a crossband contact with CT1WB who gave an RS59 report on John's SSB.

#### **Two Metres**

On July 15 at 1839, John Heys, G3BDQ, (E. Sussex) called "CQ" on SSB and was answered by IW9AJZ/IH9 in GW11. This was an expedition from Sicily to the island of Pantelleria, which is in Zone 33, Africa, for continent hunters. John says that G3JMB also worked them at 1550 that day. The QSL information is P.O. Box 300, Palermo, Sicily. In the period July 28-30, G3BDQ worked many Scandinavian, East German and Berlin stations, some of the time using just 10w from an *Icom* IC-211E.

Mr. M. W. Newell, G3IUE, from Penzance in Cornwall, telephoned the office to report QSOs through a couple of VHF repeaters in the Azores Islands between 1607 and 1635. On R4, he contacted CT2AP in Terceira in MY square, and through R6, CT2BV in San Miguel in NX square and CT2EA/M. His station consists of an *Icom* IC-251E, *SOTA* amplifier and Timothy Edwards designed preamplifier. The antenna was not mentioned. These interesting QSOs were on July 28.

Dave Sellars, G3PBV, (Devon) found most of the July 7 E's going over his head. CT1AUW was workable in WA but he could not get through the pile-up. Just before fade-out at 2010, Dave did get EA7AG (YW) at S9 each way, but nothing was heard from ZB2VHF. On the 15th, operating -/A from Exeter University, between 1535 and 1605, 9H1BT, and 9H1FL, both in HV, IW9ANS (GX) and IW9ABZ (GY) were worked. The next day, Dave is pretty sure he heard a station signing, "stroke 5A" and this could have been G3JKI/5A. Later, it transpired via TO6HRP and G3CHN, that TO2YT (BK) has worked a G station with a 5A suffix. At 1713, G3PBV worked IW9ANS again, then IT9JLG (GY), but the big prize was IW9AJZ/IH9, this time in FW20b, since the 12°E meridian conveniently bisects the island. In both these latter openings, signals kept popping up and disappearing very quickly, and did not seem to extend very far inland. On the tropo. front, Dave worked ON7RB/LX/P on the 13th and who was on an E-M-E expedition.

G3UVR's only *E*'s contact was with EB7KU (WW) on July 7, with CT and CN8 missed. Dennis found tropo. conditions in July quite good at times and he managed to get GM8SAU on St. Kilda, (VR) on the 21st, and EI6BLB (UL) in Co. Kerry on the 28th. On the 9th, EI3VJV (Co. Wexford) and on the 29th EI2VNS/P in Co. Carlow, were rare additions. All those on SSB, by the way.

Tim Raven, G4ARI, (Leics.) lists some very choice Irish stations worked in the period July 25-28, viz:—EIs 3VJV (WM), 3VLL (WN/Louth), 9FD (WN/Meath), 8CZ (WN/Wicklow), 2VNV/P (VM/ Cork), 6BLB, 2BBB (VM/Limerick), 5BLB (VN/Galway), 8EF (VO/Donegal) and 5EG (VM/Clare). So it would seem there is plenty of local activity in the Republic, since only the "V" calls are visitors. Further a field, Tim got OK1VVM/P (HK) on the 14th.

Peter Atkins, G4DOL, (Dorset) was pleased to override the E's pile-up on July 7 and work CT1WW (WB) at 1845. Tiago was S9-plus-40 dB. and EA4AAW (WZ) was also contacted. Another CT1 in WA and an EA7 in YX got away, though. On the 11th, ISORHF (EZ) was worked at 1729. Peter enters the Squares List with 100 worked since Jan. 1, 1975. G4FRE writes that, while all the big stations were setting up for NFD, he sneaked in to work 9H1BT (HV) with a mere 3w to a 5-ele. beam on July 2. G4HFO near St. Austell is lucky in having G6EQM in Plymouth tip him and son Julian, G4TJX, about E's openings. Going back to June 15, Martin worked I7OGB (IB), a couple of YUs in KE a week later and, on July 15, 9H1CG (HV) and IT9XIX (HX). However, G4TJX's prize was IW9AJZ/IH9 (FW) the following day, missed by Dad, who was at work.

Flemming Jul-Christensen, G4MJC, (E. Sussex) has now moved to a bigger "shack", so has not been too active until June when, on the 15th, he worked I8REK (HA). On July 5, LX1JA (CJ) popped up on a dead band at 1928 for a couple of minutes. On the 19th, 9H1FL and 9H1GB were contacted at 1507-1515. He is getting going on MS now, using a G4IDE, ZX81 program on EPROM with his own hardware, tested up to 1,200 w.p.m.? July 14 saw a number of tropo. QSOs with OZ, SM, D and Y stations, but no new squares. G4MJC was out on NFD with the local club and reports E's OSOs with RA3YCR (RN52f) at 1731; YO5TP/P (LG38a) at 2109 and UB5FDF (OF65d) at 2115, all very pointsworthy.

G4MUT offers ISORHF on July 16 at 1717 as best DX of his month. Rod Burman, G4RSN, (Surrey) worked many German stations in DL, DM, EM and FM squares on the morning of July 13, but reckons the most amazing QSO was with DG8KAU/P (EK53) who was running a Yaesu FT-290 at 2w and who was S8; however, he was 7,000ft. up a mountain. John King, G6ADH, (Surrey) remarks on the rather fleeting E's events this summer but did manage a 9H1 on July 19. But John was one of the lucky ones to get IOSNY/EA9 (XV) on the 7th, already QSL-ed with picture postcards. John mentions that very bad manners by a G6 prevented him working an ISO who twice came back to him. This clot persisted in shouting his call up to a dozen times and was still calling the Sardinian station long after he had faded out.

Mick Cuckoo, G6ECM, (Kent) certainly made the most of the NFD E's, which came in two events, Between 1030 and 1100 on July 2, he worked IW9ACT (GY) followed by four 9H1s, then between 1530 and 1730, LZ2DF and LK2KBI in LD, RA3YCR and UC2ABT (NN). On the 7th, Mick contacted CT1AWO and CT4PI (VZ), and EA7PZ and EB7KU in WX. On the 8th, another Russian, UB5GBY (QG). Thereafter it was tropo, the 12th and 14th producing many Scandinavians in the E, F, G and H row of squares. On the 28th, his list includes SM7LWC (HQ) and East Germans in FK and GM squares. To round off a very successful month, Mick worked lots more OZs and SMs.

Russell Coward, G6HRI, (Blackpool) lists EI5AOB (VN/Roscommon) on July 19; GM4COO/A (YS) and GM8SAU (VR) on the 21st, and EI2VNS (WM/Carlow) on the 29th. Keith Hayward, G6PFR, (Beds.) lists lots of new material for the various tables and used NFD to good effect. He too lists a fair number of GI and EI stations, counties represented being Down, Antrim and Tyrone in the north, and Wexford and Meath in the Republic.

On July 16, Dave Gregory, G8JDX, (Plymouth) using 80w to a 4-ele. *Quad* indoors, put out a couple of CQ calls. The first was answered by HG8CE (KG), the second by IW9AJX/IH9 (FW). Must have been a pleasant surprise. John Moxham, G8KBQ, (Somerset) has not written for some time and his letter dated July 8, missed last month's deadline. On the 7th, he managed three stations via E's; CT1WW, CT1AUW and EA7AG, all new squares.

Jim Rabbitts, G8LFB, (London) lists some choice QSOs in July, the early hours of the 14th bringing OK1VVM/P and OK1YA, both in HK, plus F, SM and DL folk. On the 16th, Jim worked 9H1B at 0707 GMT and at 1714 that day, he heard EA8XS (SO). On the 18th, more early E's with YU1EU heard. On the 30/31, SM6HDY (FS) was the only new square among many OZ, SM and German contacts. In the 31st lift, Germans were heard calling UP2 and the OZs were working into YU and HG.

Gordon Emmerson, G8PNN, (Northumberland) found LA2RZ (CU) and DL6NAA (?) for a couple of new squares on July 12 and 13, while NFD brought five more 1983 counties and one country. John Fitzgerald, G8XTJ, (Bucks.) complains that all the good conditions seem to disappear when it comes to his fixed, annual holiday, but he did work DL6FAW/P (EK) on the 31st, for a new square. SMs were heard, but too weakly to work.

GD2HDZ seems to have missed any E's that may have penetrated to the island so his new stuff is mostly British counties in NFD. Philip Murphy, GI4OMK from Belfast, sent in a very neat report and uses different colours for the various propagation modes. A very rare contact on June 27 was EI2VLP/P in UO80e, who was DK7UY on holiday. In the July 7 E's, between 1800 and 1858, F1JG (CD), EA4AAW (WZ) and IOSNY/EA9 were worked. On the 9th, GM8SAU/P was contacted in St. Kilda and was using one watt to a shoulder-mounted, 8-ele. Yagi! On the 20th, there was a tropo opening across the two seas, to Holland and stations in CM and CL were contacted. On the 29th, Phillip worked EI6BZB (UL), GM4COO/A (YS), GM3JFG (XR) and GM6RPZ/A (XS).

George Szymanski, GM4COK, wrote to get up-to-date before going back to sea on the *Esso Fawley*, call sign GWFU. He mentions *E's* QSOs on June 21 and July 2, but which only produced one new square. Some MS successes took place in June and on the 10th, there was an *Aurora* which brought QSOs with UQ2GMD (LR), UR2RQT (MS) and OH6NU/1 (KU). George mentions hearing GM8BRM and GM4EHP/M, both north of Aberdeen on 144.025 MHz, using FM. A polite request

#### **QTH LOCATOR SQUARES TABLE**

Station G3VYF	23cm.	70cm.	2m.	Total 424
G8TFI	28	117 104	307 126	258
GJ4ICD	1	103	225	329
OZIEKI G3JXN	60	101 100	314 157	415 317
G8KBQ	6	92	179	277
G3COJ G3PBV	37 18	87 87	154 169	278 274
G3XDY	30	86	131	247
G8FUO G8ATK	3	86 81	80 129	169 225
GJ8KNV	15 12	76	191	279
G4RZP G2AXI	-9	76 76	147 121	223 206
G8RZO	_	75	148	223
G4NBS G8ULU	14 21	75 73	94 109	183 203
G4FRE	20	73	25	118
G3IMV G8PNN	34	72 72	329 113	401 219
G8HHI	12	70	133	215
G4JZF G4TIF	_	68 66	140 153	208 219
G6ADE	-	64	70	134
G8FMK LA8AK	26 25	63 62	77 200	166 287
G3UVR	_	61	190	251
G4NQC G4ERX	32 7 —	61 61	146 132	239 200
G4HFO	_	60	112	172
G6HKT G3NAQ	_	60 58	89 128	149 186
G8KAX	17	57	82	156
G4MUT G4MCU	_	57 54	88 167	145 221
G4AWU	_	50	150	200
GD2HDZ G6DER	13 14	50 50	91 88	154 152
G4ROA	13	50	60	123
GW3NYY G4NQX	_	48 47	185 113	233 160
G4STO	20	44	113	177
G4TJX GW8UCQ	1	40 38	87 96	127 135
G3BW	6	36	207	249
G8WPL G4HMF	2	36 35	81 144	117 181
G6ADH	_	35	135	170
GM8BDX EA3LL	_	33 30	53 261	86 291
G4KUX	       	30	105	135
G3F1J GM4COK	_	29 28	92 204	121 232
G4PCI	_	28	167	195
G4OAE G8WUU	_	28 27	165 72	193 99
GM4CXP	_	26	163	189
G8WPD G4FRX	_	24 24	139 56	163 80
G4RSN	2	22	76	100
G4IGO G4RGK	_	19 19	246 70	265 89
G6HRI	—	18	44	62
G6HTJ G4ERG	_	17 16	66 243	83 259
GW3CBY	5	16	79	100
G4NRG G6DDK	2	14 13 12	68 127	82 142
G4MJC	—	12	110	122
9H1BT G6PFR	_	11 9	210 41	221 50
G8XQS G8VR	2	4	76	80
			228 84	233 87
G4GHA	—	2	105	107
Gens G4GHA GW4TTU G3P01 DK3UZ G4UE SP2DX G4DEZ G3CHN G3CHN G3CHN	_		404	86 404 317 311 280 240 229 195 194 192 175 165 159 144 139 127
DK3UZ	-	_	317	317
SP2DX	_	_	280	280
G4DEZ	—	-	240	240
G3CHN G3FPK G3KEQ GW4EAI GJ8SBT G6ECM	_	_	195	195
G3KEQ	—	-	194	194
GJ8SBT	7	_	192	175
G6ECM G8LFB	—	-	165	165
Gelgw	_	_	144	144
GM4IPK	_	_	139	139
G6HKS GM8OEG	=	_	84 105 84 404 311 280 240 229 195 194 195 194 168 165 159 144 139 127 115	115
G8XIR G4MEJ G4DOL	_	_	115	115
G4DOL	_	_	100	100
G8VFV G4MWD	_	_	100 97 95 84	100 97 95 84
G8RWG	-	_	84	84
G6ABB G6DFT	Ξ	_	80	80 70
G6ELO	_	_	69	69
G4PEM G6CNX	_	_	63 63	63 63
G6CNX G8XTJ		3 2 2 	70 69 63 63 55 54	69 63 63 55 54
G8ZYL	_	_	54	54

Starting date January 1, 1975. No satellite or repeater QSOs. "Band of the Month" 70cm. that they should QSY brought the usual response that there were no restrictions in their licenses and, as it was after 1 a.m., nobody would be using CW anyway!

Tony Maund, GM6UNJ, (Benbecula, Outer Hebrides) advises that GM8SAU will be back on St. Kilda in September with higher power and better antennas. Tony runs 20w to a 12-ele. *Yagi* at present but hopes for 400w capability soon from WR square. His phone number is Benbecula (0870) 2384, extensions 437, 487 or 488 for making skeds.

#### **Seventy Centimetres**

G3PBV managed a difficult OSO with GM8TFI/P (XO) on July 25. The QSB was quite dramatic with 10-15s. bursts every half minute, so MS-style exchanges took place. On the 26th, GD4SHF/P was worked in similar conditions. G3UVR worked GM8TFI/P on the 27th when they were in Central Region, XQ square. On the 20th, Denis had a CW QSO with GM4MOX (Fife). The only English county G4FRE has not worked is Warwickshire, where he was born. Anyone oblige? Dave lists DL and PE worked on July 10, SM6FYU (GQ) and LA8AK (DS) on the 11th, LA3FV (FT) on the 12th, and OZ9FW (GP), OZ7LX (FP) and Y23BD (GM) on the 13th.

G4HFO and G4TJX complain about the dreadful *Syledis* QRM they have been suffering in the southwest. It has been ruining the local repeaters. On July 7, excellent TV pictures were received from GU6EFB (YJ48g) and Martin sent a couple of photos to prove it. G4RSN worked DB6BX (DM) on July 13 for a new square on the band and now has 22 in the bag. G6ADH took advant age of the lift on July 11/12 to get two more countries, OZ and Y, plus six more squares.

Keith Hewitt, G6DER, (S. Yorks.) was on during the low power contest on July 31 and lists GI6ATZ/P (WO), GM4AEQ/P (WP) and stations in E. Sussex and Cumbria. On the 20th, GM4MOX (YQ) was a new sq. and county. He has also received TV from G6HMS in Lincoln and G6CBN in Co. Durham on the 25th and 26th. G6HRI now has 50w and worked GI8YDZ (WP) on the 5th, four EIs in Dublin on the 7th, a couple of PAs in CM sq. on the 10th, and GM8TFI/P (XQ) on the 29th.

G6PFR got going on the band on July 24 with 10w to an 18-ele. *Parabeam*. Keith's first QSO was GM8TFI/P in XO on the 25th, and GD4SHF/P was contacted on the 27th. In the low power event, he made 29 QSOs. G8KBQ is now up to 92 squares with DJ9BV (EN) the latest. John says that E18EF (VO49j) intends to be active on 70cm. soon. All GD2HDZ's new ones came on NFD, including G8TFI/P (Kent) and G4RCD/P (Durham) to pick out a couple. GM8TFI/P was GW3CBY's first GM on July 25 from Swansea.

#### **Gigahertz Bands**

On 23cm. G3PBV is spending a lot of time modifying his UPX-6 cavity and reckons to be making good progress. G4FRE is still running 6w solid state and recent OSOs include ON1JE (BL), G6ADE (S. Yorks.), G3JXN (London), F6DWG (BJ), OZ7LX (FP), G8VLL (Norfolk) and G8ECI (AN). Dave has yet to hear anyone in the "Y" squares. On July 14 he changed his Gasfet preamp from the Eimac PCB design to a lumped circuit design with improved performance. On 13cm., with 300mw, 42-ele. Q-L-Y and MGF1400 preamp., PE1GHG (CL), G3LTF (Essex), PE1HQO (DN), PA3AGS (CL) and G4LOJ (Norfolk) have been contacted and on July 13, Dave's signal was received in Luton by G8DKK.

Tony Collett, G4NBS, was one of the team that went to Scotland recently. They operated from XO10f on July 24/25; XQ80d (Central Reg.) on 26-28 and YP20j on 29-31. Heavy rain then messed things up so they returned home on Aug. 2. On 23cm. 21 QSOs were completed from XO; 18 from XQ and from YP, 21 different U.K. stations were worked, plus 12 PAs, 6 Ds and an OZ. G4KIY, G4KGC, G3JXN, G8AGU and G4NQC were worked from all sites.

From Coventry, G4ROA now has his 10w 23cm. PA all set up and tested. G8ATK is progressing well with 13cm. and G8KBQ is now QRV again on 23cm. with 1.3w through 15m. of LDF-4 *Heliax* to 4x 23 ele. *F9FT Yagis* at 10m. Anyone wanting a Somerset sked can ring John between 0930 and 1700 on 0458 33145. G8PNN nipped into YP sq. on July 12 worked 23 stations on 23cm. with 1w to a 28-ele. *Q-L-Y* at 10ft. in 46 mins. 18 PAs and 4 Ds in that tally for Gordon.

Pete Godfrey, G8ULU, (Kent) is another 1w station on 23cm. yet has managed SM6HYG (FS) at 1,018 kms. on July 12, and LA6LCA (FT) at 1,042 kms. on the 30th, along with ON, OZ, PA and Gs.

#### **Deadlines**

That's all there's room for this month. The next deadline is **Sept. 7**, the following one being Oct. 5; please make a note in your diary. Everything to:— "VHF Bands", SHORT WAVE MAGAZINE, 34 High Street, WELWYN, Herts., AL6 9EQ. 73 de G3FPK.

## BASICS FOR THE S.W.L. AND R.A.E. CANDIDATE, PART XII

### SUGAR-COATED THEORY

LAST time we devised a Yagi two-element beam, and indicated that the parasitic element could be either a *director* or a *reflector*. The difference, we agreed, was in the length of the parasite, a director being shorter than the driven element and a reflector being longer. Accepted standard information – and with aerials there is a lot that has 'ossified', as G6XN's book ("HF Antennas for All Locations") so brilliantly showed – has it that gain is highest with the parasite as a director; but the practice seems to suggest that it is a little less touchy in tuning-up if the parasite is used as a reflector.

It doesn't take much imagination to realise that one can go to three elements, using a director, a driven dipole and a reflector, with a corresponding increase in gain. At this point the design of a Yagi has left the realms of theory and come down to good old suck-it-and-see. However, even this method does require some idea as to what the goal is, so let us look at it. We want: (a) directivity, (b) that directivity to be maintained right across the band, and (c) gain. Now (a) is pretty obvious, and (b) is just saying we don't want a director to turn into a reflector at the band edge; (c) is a bit more complex and needs a few words. All the figures in the books are based on a lossless aerial, at the chosen spot frequency, whereas we are going to have a lossy construction and we are going to use the aerial over a band of frequencies – and we may not tune for maximum gain. Why not? Because maximum gain and best polar diagram do not coincide in terms of the dimensions of the aerial! In other words, we can adjust for maximum gain, or we can adjust for some gain and best polar diagram. (Don't let the pundits at the club kid you otherwise.)

So, we can add all this up, and in the end we can say that a good two-element will have around four dB gain in its favoured direction relative to a dipole, and a three-element with luck might make six. If you are talking dBi (relative to an isotropic radiator) add 2.15 to these figures. The practical limit of gain at HF is about the 6dB we have just quoted. So why do people with beams crow about the marvellous 'gain at DX' – simply, we believe, that so very often the *directivity* is in fact knocking down the QRM. So, for all normal purposes, the writer says adjust for best polar diagram (notice, not even best front-back ratio!).

How do we go about it? Firstly, each element must be made with some form of adjustment at each end to the lengths which can be reversed. One director, one reflector, one driven element, and one boom. The driven element length needs to be adjusted in setting-up, too, and so does the element spacing, which means each element is able to slide along the boom and be locked to a particular chosen spot; but if you settle beforehand on a spacing of, say, 0.15 wavelength at mid-band between each element you won't be far off. Now for the elements: the dipole length can start at the usual 468/f = feet, while for the reflector we can use 492/f, and the director 440/f. Hoist it aloft, with coaxial cable hooked on, and put a signal generator on the bottom of the coax. You want a receiver with an S-meter and any old bit of wire, located at least ten wavelengths away. This being so it's probably best to latch on to Old Joe down the road as the receiving set-up,

using a two-metre talk-back link. Be sure the generator is coupled to the aerial through some attenuation so that the aerial's impedance changes across the band won't upset the generator's output level. Likewise, Old Joe wants an S9 signal off the front of the beam, and you would like to be doing the tests with a flat band.

Now, you turn the beam by ten-degree increments while Old Joe notes the signal strength he is receiving; if you have a very good variable attenuator around, it is probably best to set the receiver to S9 by putting lots of dBs in the attenuator and then Joe can just remove dBs to come back to S9, working all the time on the attenuator and not touching the receiver gains (hence the VHF link). Do this at mid-band and plot; do it at the HF band limit and plot, and at the LF end of the band and plot. Sure as God made little apples the plots will be lopsided about the sides and between front and back (see Fig. 1). If the lop-sidedness between opposite sides is bad, you have a site problem, and you may find it better to either do the tests at a different site, or move Old Joe to another spot, and repeat. Disregard the SWR totally at this stage. (On a good site, your lateral lopsidedness might be pretty small and variable with the season, but a bad 'un will be caused by nearby electric wires, overhead telephones, and other metallic clutter, and you may have an awful problem). Anyway, now adjust one element a bit, say the reflector, and do a repeat run. If that seems better, go a bit further on the reflector in the same direction, and one more repeat the set of measurements. Again don't forget the band-edges if you have been shortening the reflector. Turn to the director, and see if you can improve the polar diagram by adjustment of this element while leaving the reflector alone. Finally, tweak the driven element a little. Bear in mind that your final adjustment will give you lengths very much like the ones you started off with.

Now we come to the tricky part. You have adjusted for your preference in the matter of the polar diagram across the band. Now you must get the SWR to stay within bounds across the bands, so first you must define what those bounds are: 2:1, 1.5:1 or flat across the band? The writer reckons that the best way is to aim at better than 2:1 across the band, and be thankful if you are much better; in fact, maybe suspicious if it is too good! You will have some sort of matching adjustment to play with, perhaps a delta match, or a T-match employing capacitors as shown in Fig. 2. The idea is to adjust the length 'A' and the value of the capacitors until you get the best VSWR you can at mid-band. Lack of the capacitors isn't a disaster, if you've got lots of time to spare! Of course, the feeder must be balanced, and of 50-ohm impedance. Immediately you are clear of the matching section on the way down, you can fit a balance-to-unbalance (balun) transformer of

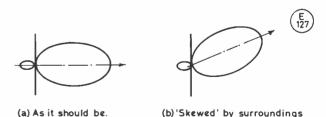


Fig. 1 YAGI POLAR DIAGRAM (Number of minor lobes related to number of elements : only one shown

for clarity.)

Fig. 1. Shows a theoretical polar diagram, such as might be achieved in 'free space' at (a), while in (b) we see the sort of thing that will arise from the effects of surroundings – RF is radiated into the surroundings where it is re-radiated in unwanted directions, producing the skewing. The effect is also sometimes seen as a result of improper construction or feeding practices. Polar diagram skewing will be seen quite markedly before any effect on SWR is noticed.

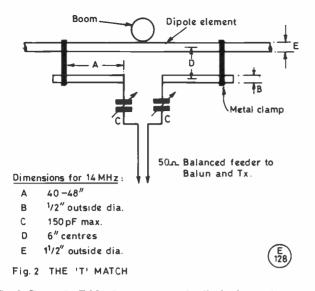


Fig. 2. Shows the T-Match system; note the dipole element is not split at the centre – this is known as 'plumber's delight' construction and is best for strength. The dimensions shown are approximate and would serve as a useful starting-point. In the absence of the capacitors, dimension 'A' would be different. The two capacitors must be adjusted 'in step' to maintain balance.

1:1 ratio, and continue down in coaxial to the shack. However the practical chap says, "I can't get 50-ohm balanced"! and hangs up his balun right at the aerial terminals. This, one feels calls for one of those toroidal jobs which you can buy pretty cheaply, as a simple one made out of a length of feeder would probably serve equally well as a sparrow-perch. Finally, check the SWR across the band to see it's within the chosen limits. If it isn't, start again, until you can get it right – plus fourteen days confined to barracks and extra gardening!

Summing up, we have shown how the matching process has to go; but if you have gone through the setting-up and adjustment process as discussed above you will have a reasonable certainty that, despite the lack of any test equipment, you have ended up with an aerial that works as well as its mechanical design will let it. If you have a goodly collection of SWR plots (you will probably, for instance, notice changes as a given frequency as you rotate the aerial - it is 'looking at' something or other in that direction - and as between the centre and the edges of the band), these should all be repeatable measurements, and should be so repeated at regular intervals. In general, a change of SWR for the worse is due to either the aerial itself or to a new erection for it to 'look at', but an apparent improvement in SWR says that either the feeders are going sick or something has changed in the aerial, with feeders being the favourite.

# Quads

The Quad is *not* the miracle aerial some people claim it to be, but it does *seem* to be better than a Yagi at low heights. Analysing it, a two-element quad can be regarded as two twoelement beams mounted one above the other and so bent that their ends touch; thus by feeding the lower driven element you feed the upper one as well. By the same argument, the parasitic elements are formed of a complete loop of wire. The Deltaloop is just a mechanical variation on the Quad. We don't recommend a newcomer to try a Quad unless he has built a few Yagi beams and found out what makes them tick, and he is ready to spend a lot of time getting the thing right. Not to mention that he has to have a healthy disbelief in his results!

# **Phased Arrays**

Having given some coverage to the Yagi and Quad, we can turn our attention to the other main class of directive aerials. These arrays are usually of two elements, such as the ZL Special and the W8JK, and are claimed to give bi-directional directivity and so to need no rotating. The only snag with them is very simple, and that is that usually they require the aerial to be feeding each element in *precise* phase relationships, and this is done by accurately adjusted lengths of coaxial cable. This is where the problem lies: for such an assumption to be true, one requires a defined load at the top end of the feeder, which implies each element is *exactly* the same as another, both in itself and in its environment so as to offer identical loads. Plus, of course, down below you have to so arrange things that each feeder gets its exact share of the transmitter RF output without any alteration in the phase relationships. . . . So, sometimes they work, and sometimes they don't, or they are superb at one frequency and a pain all over the rest of the band. All we can say is if you want to try them, get an ARRL Antenna Book, and G6XN's text, both of which are always in stock at Welwyn, and be prepared for battle. And, at the end, if your beam beams, great! - But if it doesn't, don't say we didn't warn you!

However, there are some variations on the phased array theme which obtain their phase relationships by the way the wires of the elements are arranged, such as the Vee and Collinear arrays. These are fine, if you've got enough realestate to lay them out on; but since the writer has never been that lucky he doesn't know enough about them from personal experience to comment; all we know is that those who've got them swear by them – or at them!

# Urbanitis

Just what the blazes can you do with the urban garden lot of the usual postage stamp size? Suggestion one: sell it in favour of more garden and fewer mod. cons!

Seriously, the terrace house dweller does indeed have a problem, and no two solutions are the same. If the house is

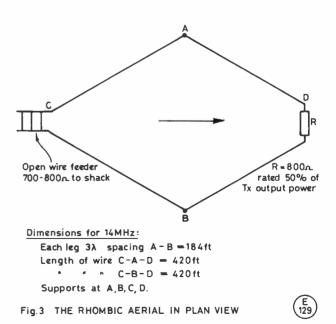


Fig. 3. The Rhombic is the 'Rolls-Royce' of aerials but needs much real-estate. This is a practical compromise design which should be able to yield 10-12dB gain in the preferred direction on 14/21/28 MHz, and be usable with some gain on 7 MHz. Refer to standard texts - *e.g.* ARRL "Antenna Book" – for deeper discussion.

right at one end of the plot, then one wants a basically end-fed arrangement, and about all you can do is to work hard on the earth and shove up a long-wire with its preferred directions the way you want to aim your RF. If you have a house at the centre of the plot, then the whole range of centre-fed devices comes to you, starting from the centre-fed Zepp arrangement plus an ATU; and the variant of this known as the G5RV either full or half-sized. Or you can go the whole hog and ask for a 120-foot tower with a four-element beam for each band up there – but get the planning permission through *before* you put it up, and spend at least as much on making the neighbours like it!

If there are no outdoor aerials allowed at all, then you have to apply low cunning, plus the knowledge that any bit of metal will radiate, albeit unpredictably, if you can match it to the transmitter – and there is *always* a suitable ATU for the chap who is prepared to work on the problem. As witness, ZE3JO and is Artificial Leg Aerial, hanging from the shack roof and fed, it is recorded, by a piece of wire from the ATU wrapped round the big toe of the peg leg (Mal doesn't load the one he's wearing, of course!). Another chap we know used to use the bedsprings as a counterpoise against an end-fed wire. Other possibilities include an indoor dipole for one-band operation (for example, a Top Band half-wave dipole bent into the loft), and a mobile whip on a hinged mount which can be poked out of a window as a vertical. In the end it's a matter of using your noddles!

# **Travelling-Wave Aerials**

Up to now, our elements have been open-circuit at the ends, so there has been nowhere for the current to go but back; and we know that on a transmission line that means standing waves-remember? Right, so what we've been doing in fact is to try and generate standing waves on the aerial while minimising them on the feeder. Now we come to the types where the end of the element is terminated in a resistor; for example the Rhombic shown in Fig. 3. Here we are looking at an aerial many wavelengths long on each leg, fed with balanced feeder, and giving a quite fascinatingly good gain and polar diagram. If you transpose the feeder and the terminating resistor, the polar diagram reverses; but if you just disconnect the resistor and feed it, the missing backward lobes on the polar diagram reappear at full strength so that the aerial has a big lobe down the line of the aerial and another one straight back. What happens is this: if the resistor is fitted the RF floats down the aerial to the far end, creating the polar diagram we expect, and then the resistor absorbs all the power left so none can be reflected. If the resistor isn't there, then the reflected RF sets off back to the start, and generates its own polar diagram but facing the opposite way. Notice that by terminating the Rhombic, despite its enormous gain, you aren't using more than about half the transmitter output power!

Another aerial of this general type, which is much beloved of Top Band addicts, is the Beverage. Here we are again talking about a long, long wire (several wavelengths long) pointed in the direction from which we want to hear the signals, and supported at intervals of, for Top Band, no more than twenty feet, and preferably ten feet, for between one and three wavelengths distance – five hundred to 1500 feet long roughly. The terminating resistance will be of the order of 200-400 ohms and could be a non-inductive variable resistor of carbon, or better, cermet type. To set it up, look for a signal from the backward direction, and tune the resistor for least signal. The Beverage is normally reckoned to be at its upper limit at 2 MHz, but there are recorded cases of them being



"... one of my other interests is Egyptology...."

successful at 3.5 or 7 MHz. And, of course, it is a receiving aerial, working best over poor ground, but requiring a good earth at the receiver end. You will find the signal levels are down a bit, but the QRM level and the static is down even more!

# Conclusions

We have talked about aerials and hopefully whetted your interest. If so, go to some other texts: the RSGB *Radio Communication Handbook*, the ARRL *Radio Amateur's Handbook*, the ARRL *Antenna Book*, and then come back to G6XN's *HF Antennas for All Locations*, published by RSGB, and read him – he will make you think and question all the assumptions you have been making. Then question all of his, too . . . and out of it all will come understanding in your own terms, which is what matters.

Next time, we will have another change of tack. Till then, cheerio and good DX!

For anything radio you want to buy, sell or exchange, use the Readers' Advertisement columns in "Short Wave Magazine"

# SHORT WAVE LISTENER FEATURE

By Justin Cooper

YOU will by now have realised how this piece can control the weather . . . we talked about heating shacks last time around!

SWL

Still inside the shack, we wonder whether some readers have a super method for coping with the records. Many there are who don't even keep a log (which is missing half the fun of a long-term involvement in the hobby), but it is more with the business of the ancillaries, such as the HPX list, the countriesheard totals, and so forth; and of course weeding-out the duplicates, or in the transmitting sense, avoiding duplicate contacts.

As to HPX, our own arrangement involves four bits of paper; firstly the log, secondly the large number of sheets that constitute the 'master list', thirdly a 'dupe sheet' and, fourthly, the current entry list. As a prefix is heard, it is entered in the log, the dupe sheet is then consulted to see if it has already been heard. If so, then no more action is taken; if not, then it is entered as a prefix in the appropriate column of the dupe sheet, and as a complete callsign with the other data in the master list and the current list. Finally, a little cross is made against the line referring to it in the log; absence of this little cross is then an immediate signal when looking back that for some reason, such as visitors, the 'phone, or writing this column, we have got a bit behind. Every ten pages or so of the log we do a check and pick up any errors or omissions.

Perhaps the most important of these lists is the 'duplicate' list; it comprises a number of A4 sheets of paper, initially one for each letter of the alphabet and one for each numeral which could be the first element of a prefix, and each page is in alpha-numerical order in a spring-back binder. The requirement is *quick* reference, and so it is necessary to have a good idea of your own reading speed (J.C. is a fast reader, so a given page is filled up 'as they come' while a slower reader would probably do better having at least the beginning of a sort-out by splitting the page up into smaller groups). When the page is about full, it is removed from the file, and the prefixes on it put into alpha-numeric order on a new piece of paper. We now refit the re-ordered list in the binder with a fresh sheet above it for any new entries. It is very important that all the sheets in the book use the same alpha-numeric scheme, so that all one needs to do is to 'skim' the re-ordered sheets for the desired spot and then if nothing is found, look at the current sheet. Experience tells us that it is in the rewriting of the list into alpha-numeric order where the errors creep in, and so this part of the task is done with care and doublechecked.

What about other documents around the station? Well, this is always a matter for debate, depending so much as it does on the operator's personal interests. The writer has the current volumes of the world and UK call books, and Geoff Watts' DX Prefix List. And if he had to cut down, Geoff's document would be the one to keep! At 75p a throw it has to be the best value for money in all amateur radio, and the writer allows his to get dcg-eared and then replaces it, rather than go to great lengths of preservation. It has plenty of spaces for entering the new prefixes that appear from time to time, and when new a Prefix List is as up-to-date as a new Admiralty chart.

A map of the world to the Great Circle projection looks nice on the wall, and if you have some coloured pins and labels, it can help you to see which way your aerial is firing and how well. QSL cards for outgoing reports are a matter for one's choice; the writer prefers to make each report individually, and different as the circumstances differ, with room for a covering letter. As to the incoming cards, the ones that matter are filed in suitable order, while the rest are used in the timehonoured manner to decorate the walls, contained in polythene hangers of ten, which is easier on the wall as well as providing a handy way of carting them about from A to B. The valuable ones are of two sorts: the ones of some sentimental value, and the sets of cards in alpha-numeric order covering DX countries in accordance with the DXCC list, accompanied by a check list showing which CQ Zone each card is in, and which band the contact was on.

# The Mail

The ladies first – Mrs. J. Charles (Colchester) says she has found it too hot to do much except sit and twiddle the receiver knobs, with a consequent rise in the HPX total. June is hoping against hope for a good enough collection next time to make it over the magic 1000; it would be nice to see. On a different tack, June has an interesting one in HW83BFI, a hot-air balloon flight from Annonay on June 4, 1983.

*Mrs. T. Parry (Blackpool)* seems to have been picking out the prefixes in good style, and finds it surprising that she has been listening for all but three years now in terms of table entries; perhaps Tina's most interesting catch this time was ISICK. The next thing is the question of whether or not to lash out on a second receiver or a small home-computer. Trouble with the home computer is that you need so much in the way of add-on extras to turn the box into a useful tool. For instance, much more memory is required for data storage, and since a tape is so slow, that means disc; and if one is to have a record, a printer becomes necessary. Then one needs to have the data and the programs stored somewhere else against the possibility of 'crashing' the machine and losing both program (not so important) and data. It depends on the space at one's command and also just how much one can find a use for it.

Mrs. R. Smith (Nuneaton) says she has been suffering from much QRM and family commitments too, not to mention a dearth of new prefixes – plenty of already-claimed ones of course! – so she offers an update of just three this time, which must be the shortest Ruth has ever entered!

We come now to the lads, and the first one on the pile is from A. F. Roberts (Kidderminster) who carries on adding CW prefixes to his score; but of late there has been some swing to VHF listening for a change – and of course staying outside in this hot weather.

Next we have three lists with no covering letters: *H. Bale* (*Cardiff*), *G. W. Raven* (London SE13) and *A. Pyne* (Bradford) are all over the 1000 mark, and it is of interest to compare their entries. Messrs Bale and Raven are both topping

# ANNUAL HPX LADDER Starting date, January 1, 1983

SWL PREF	IXES					
T. Morris (Headingley)	474	T. Kirby (Cheltenham)	353			
G. Skipton (Rye)	435	C.H. Kirk (Leeds 15)	353			
G.A. Carmichael (Lincoln)	432	S.J. Bedford (Wakefield)	327			
P. Oliver (Paisley)	390					
200 prefixes to have been heard since January 1, 1983 for an entry to be made, in accordance with HPX Rules, see this issue. At a score of						

500, transfer to the All-Time listings is automatic.

SWL

September, 1983

up their North American shortages, but reader Pyne has been combing the short-skip stuff to be heard in summer to help fill in a lot of the more local, European, prefix shortages. He has one oddity in A82LC/AK; this is known to be the Leprosy Control Project station, but the suffix /AK is not understood. One thought is that it may have been an outstation on a field trip, but we don't have anything definite. Any readers with ideas? We'd like to answer Alex's question and satisfy our own curiosity too.

B. F. Hughes (Harvington) has been making good use of the time he has been able to put into contests, and we suspect his change of QTH has made a significant difference too; whichever it is, Bernard is now well out ahead of S. Foster, who headed the list for so many years.

We come now to a couple of letters from *P. Oliver (Paisley)* who has been waving his Realistic DX-200 at the bands with some success; and between the two letters Pete found time for a holiday in Ilfracombe in the sun. It's an ill wind that blows no good at all: Pete was also off work with a throat infection, but during that period the receiver got to be well worked – to the benefit of the totals.

*E. W. Robinson (Bury St. Edmunds)* sends in his 71st list for HPX, and adds a few more notes on the HW83BFI we mentioned earlier; it was a commemoration of the Montgolfier brothers' first flight, from Annonay, 200 years ago in 1783.

The question of an SWL living in a fringe area and his neighbours' reactions to his aerials is referred to by *D. Woods* (*Swindon*); Douglas says his TV picture is often weak and snowy simply because the transmitter power has been reduced; and on occasion it is a complete wipe-out. Now, the neighbours have noticed his aerials, and promptly started accusing Douglas of being the cause of their poor pictures!

Turning to the letter from *H. M. Graham (Chesham)* we note that Maurice has all but drawn a blank on Ten metres, thanks to the fall away in sunspot count, the only one outside Europe being JY9CL on an otherwise dead band on June 24. Fifteen was a mite better, while on Twenty Maurice noted a couple of evening-time VKs. An interesting one was I8UDB/ID9, who said he was "in the little island of Dino in the south west Mediterranean". Dino doesn't appear on the Atlas we have here but we would guess it is one of the Lipari or Eolie group near the toe of the Italian boot.

T. Kirby (Cheltenham) wrote from Truro way, where he was holidaying, and remarks that he has observed on 28 MHz that if there is propagation at all, it is north-south, with east-west reserved for the very good days. This is indeed true, and is a sure sign of an open band beginning to fade away at sunspot peaks—the Ws disappear and are replaced by the South Americans as the MUF falls; and once it has gone below the level to support N-S activity the band goes dead except for the openings of relatively short duration which are down to what one may best describe as 'VHF-style modes'. These will continue to occur right through the sunspot minimum to come, but in the past have often been missed by the lack of activity on the band.

We come next to a letter from Newport, I.o.W. which cheerfully admits to being in a bad 'fist' and ends with an unreadable signature! However, a little detective work says J. Goodrick is the author. John is a bit of an award-hunter, as a means to give a bite to his SWL activities, and this of course means that he has to do two things: one is to arrange that his QSLs are easily retrievable from the files, and the other is to maximise his QSL returns. To this end he seems to have a special card of his own, on which he can give full details of band conditions, relative signal strengths both on the band and of any station nearby the one being reported on, level of activity, and so forth; plus room to say why a QSL is wanted from the chap, and room for up to twenty contacts to be recorded. Home-brewing the cards is much cheaper, once you have got the thing organised, says John, and with all the details fitted in there's precious little room for decoration!

# HPX LADDER (All Time Post War) PREFIXES

PHONE ONLY

THORE ORET			
B. Hughes (Worcester)	2727	P. Lincoln (Aldershot)	816
Mrs. R. Smith (Nuneaton)	2343	J. Heath (St. Ives, Cambs)	672
S. Foster (Lincoln)	2304	R. Wooden (Staines)	609
E.W. Robinson (Bury St.		B. Patchett (Sheffield)	605
Edmunds)	2203	A.J. Hall (Alvaston)	597
H.M. Graham (Chesham)	1600	D. Woods (Swindon)	589
G.W. Raven (London SE13)	1491	R.G. Hurst (London SE23)	548
Mrs. T. Parry (Blackpool)	1470	A. Pilkington (Chesterfield)	518
M. Toms (Barkingside)	1400		
M. Rodgers (Harwood)	1400	CW ONLY	
N. Askew (Coventry)	1282	E.B. Ward (Ruddington)	1661
J. Doughty (Bloxwich)	1190	J. Goodrick (I.o.W.)	1460
N.E. Jennings (Rye)	1165	A.F. Roberts	
H. Bale (Cardiff)	1138	(Kidderminster)	1177
R. Fox (Northampton)	1123	J.M. Dunnett (Prestatyn)	1127
A. Pyne (Bradford)	1113	H. Scott (Wetherby)	1105
D.J.S. Williams		R. Fox (Northampton)	380
(Wednesbury)	1051	D.J.S. Williams (Romsey)	273
R. Everitt (Bluntisham)	1018		
Mrs. J. Charles (Colchester)	966	RTTY ONLY	
S. Burgess (Stockport)	843	N.E. Jennings (Rye)	456
D.B. Shapiro (Manchester)	830	P. Lincoln (Aldershot)	392

Minimum score for an entry: 200 for CW or RTTY, 500 for Phone. Listings to include only recent claims and to be in accordance with HPX Rules, *see* this issue.

A very short note from A. J. Hall (Derby) – Tony has what he describes as a massive update of just two new ones, both heard on July 5.

Now we come to the familiar fist and wry humour of E. B. Ward (Ruddington). Barry has succumbed to the lure of the contests when he should have been working on the studies -shame on you! However, the real reason for the increased activity is that the long-threatened new set of aerials are now up and tried, thanks to the assistance of the daughter's boyfriend who seems to have done a creditable imitation of a monkey around the eaves. The arrangement might be of some interest to others, so here are brief details: there are four dipoles, for 7, 14, 21, 28 MHz, using a common feed-line. All four dipoles are clamped to a braided nylon line with plastic cable ties, and the feedline is 75-ohm twin - a balun has not been tried yet so no coaxial. The aerial was pre-made, using the formula of 478/f = feet, where f is the frequency; Barry aimed his at the low ends of the bands. Now, he lives in a Wimpey semi, so at the end of the house there is a bargeboard and the dipole is tacked to that, by way of the woven nylon, as a series of inverted-vees. Obviously the 7 MHz one is too long for this (so indeed is the 14 MHz one, but only by a whisker), so it is taken along the eaves at the front and the rear of the house. The feedpoint is thus at the apex of the roof at the end of the house, so the feeder comes down vertically, to above the ground-floor windows, where it is turned to horizontal and run neatly round to enter the ground-floor shack. All very neat and unobtrusive-and by the sound of it very successful. Signal strengths are improved, and for the moment at least the only snag is the absence of an ATU down below, or a balun at the feedpoint, which has the effect of allowing the TV timebase noises to be a little louder. As for Eighty, there are two possibilities: one is to use an ATU and load up what there is all-same centre-fed Zepp style, while the other one is an endfed aerial taken down the garden to the young sycamore tree at the end, which has at last realised its obligations and started to search for the sun!

N. Jennings (Rye) says the fine weather has been ideal for a

# **HPX RULES**

(1) The object is to hear and log as many *prefixes* as possible; a prefix can only count once for any list, whatever band it is heard on.

(2) The /M and /MM suffixes create a new series: thus G3SWM, G3SWM/M and G3SWM/MM all count as prefixes, and where it is known to be legal, /AM also. (3) Where a suffix determines a *location* the suffix shall be the deciding factor, thus W1ZZZ/W4 counts as W4. Where the suffix has no number attached, *e.g.* VE1AED/P/SU, VE3UJ/P/SU, they are arbitrarily counted as SU1 and SU2 respectfully, and the same holds good for similar callsigns.

(4) When the prefix is changed both the old and the new may be counted; thus VQ4 and 5Z4 both count.

(5) The object is to hear *prefixes* not countries, thus there is no discrimination between say MP4B and MP4K which count as one prefix.

(6) Only calls issued for Amateur Radio operation may be included. Undercover and pirate callsigns will not be credited, nor any MARS stations be claimed.

(7) G2, G3, G4, etc., all count separately, as do GW2, GW3, GW4, etc., and in the same way K2, W2, WA2, all count separately even though they may be in the same street.

(8) Send your HPX list, in alphabetical and numerical order showing the total claimed score. With subsequent lists, it is sufficient to quote the last claimed score, the new list of prefixes, and the new total. Give your name and address on each sheet, and send to "SWL", SHORT WAVE MAGAZINE, 34 High Street, Welwyn, Herts. AL6 9EQ, if possible to arrive before the SWL deadline for that particular month.

(9) Failure to report for two consecutive listings, *i.e.* four months, will result in deletion from the Table, although there is no objection to a "Nil" report to hold your place.

(10) Starting score 200. Phone Table is mixed AM/SSB, with a separate CW Table. No mixed Phone/CW Table, nor will AM-only or SSB-only entries be accepted.

(11) Lists will be based on those shown in the current "Radio Amateur Prefix-Country-Zone List", published by Geoff. Watts (*see* Advertiser's Index in any issue of SHORT WAVE MAGAZINE).

spot of bowls, and also has been trying his hand at photographing the screen of his decoder when there are Morse or RTTY signals being displayed. Photography of a TV screen isn't too difficult if you have a decent camera; the main thing to remember is that your exposure setting must not be faster than 1/25 second, as this is the time required for a full frame scan. Faster speeds will only result in a print of some part of the screen, depending on the moment of shutter opening relative to the part of the raster being scanned at that moment. So the shutter speed must be set to the slow speed, and the correct exposure obtained by adjustment of the lens stop and, if necesary, by a change to a different speed of film. Thus, the camera needs to be on a firm support – which means a tripod or a clamp – and it should be square-on to the tube face.

C. H. Kirk (Leeds) wants to know why SWL appears only on alternate months . . . so J.C. can get some listening in himself! Seriously, the reason is the general pressure on space in the Magazine.

*P. Lincoln (Aldershot)* refers to our comments last time about active aerials. Peter uses a Datong AD370 and an Icom R70 receiver, and finds that the AD370 is at least as good as his long-wire on Top Band while on the other bands it outperforms the wire, a five-band vertical and the dipoles; the

only problem seems to arise when, on 21 MHz only, the IC-R70 pre-amp is switched-in and some BC stations appear on the band. Otherwise – a satisfied user! And of course, as Peter says, the situation on 21 MHz is probably a combination of the high-gain active aerial having very wide bandwidth (as it must of course) with the octave front-end filters which feature in the IC-R70.

T. A. Morris (Headingley) says that the RAE rather put a damper on things – but he doesn't make it clear whether he means the studying, or the actual examination! We hope it was just a matter of the effort of getting down to study, Tom!

Both G. A. Carmichael (Lincoln) and B. Patchett of Sheffield sent in lists with no comments – both with good additions to their score, so doubtless not wanting to take time out for writing letters!

We come next to I. F. Thorpe (Bracknell) who has fallen into the old error of misunderstanding prefixes for callsigns. Perhaps for the benefit of other readers, lan won't mind this exposition: a callsign consists of two parts, namely the prefix, which tells you the nationality and sometimes the location of the station, and the callsign proper which follows the prefix. For example, GB2SWM; the prefix is GB3 and the call-proper is SWM, and the two together make a unique combination. There is only one GB3SWM, only one G3SWM, only one GM3SWM, and so on. The object of the exercise is to collect prefixes, so only one GB3 counts, only one G3, only one GM3, and so on. In some countries, the number in the callsign tells you where in that country the station is located, for example (in general) the U.S.A., where a W6 will always be in the state of California. Until recent years an American station would always use a callsign appropriate to his call area, for a 'permanent' station, and a suffix consisting of the number of the call area in which the station was located when out portable; thus W6AM/5 would have been W6AM out portable in the fifth call area. Nowadays, the position is that the call area number only indicates the call area in which the license was initially issued, so W6AM could have a permanent station in W1 and still sign W6AM. In general, though, if you hear a W6, or a WA6, or a WB6 or such, he will be in California. To clarify it still further, the rules are being reprinted in this issue.

S. Burgess (Stockport) wrote in about the rules, and as a result of our answer he has made an initial entry; his starting total is 843 prefixes, and he seems to have been actively listening for several years, on all bands 80-10 metres.

Two letters from *R. Everitt (Bluntisham);* he seems to be well on with Morse, receiving at 14 and sending at about 12 wpm; and Richard notes that the best conditions for the JAs occurred in March and have fallen off again since. True enough, although they are usually to be found if you pick the right times and have an aerial that 'fires' in the right direction; but the equinoxes are the favourite time for good conditions world-wide. The observation that the peak is not exactly at the equinox is probably related to the relative population of radio amateurs in the two hemispheres, rather than 'conditions' pure and simple.

S. J. Bedford (Wakefield) says he is the custodian of his club's FT-101ZD and S.E.M. Transmatch, and now goes to meetings in fear and trembling lest they want to take it out of his hands!

An interesting letter from *D. B. Shapiro (Manchester)*, who has been busy at the rig since the conclusion of the exams; and gaining experience log-keeping in VHF NFD with the Bury Club, the while keeping his own pad and pen at the ready so as to have a few more to add to the ladder score for himself. This lad's got *initiative*! Turning to a different theme, David wonders where he can find a list of the available DX nets which gives details of frequencies and bands. A little difficult, this one, as there are several, and we suspect that in the next few months there will be quite a bit of reshuffling of them to cater for the falling sunspot count. Some details appear in the *DX News Sheet* occasionally, and in most of the other DX

bulletins from time to time. Perhaps a keen reader has a list of his own already made up, and would be game to pass the word on in a letter to meet the deadline for next time?

Our last letter comes from R. G. Hurst (London SE23) who is mighty pleased to have his SWL time cut down – he has been out of work for a year but has landed himself a full-time job now. On a different line, Ray heard a 1A0 station, giving QSL address as I0MGM; this would have been the station of the Sovereign Military Order of Malta (SMOM) and rates as a country in its own right; it comes on at irregular intervals, and we believe the next effort will be fairly well on into autumn, say October or November.

# Finis

That's the end of the pile for another SWL and it just remains to say that the deadline for your letters for the next column is September 22, addressed as always to your old J.C., "SWL", SHORT WAVE MAGAZINE, 34 High Street, Welwyn, Herts. AL6 9EQ. Till then keep the ears going, and let's have all the prefixes and the queries. 73, 88.

# **SWL Competition**

Don't forget the competition we mentioned in the July column! See page 262, July issue, for details.

# **CLUBS ROUNDUP**

By "Club Secretary"

ONCE again we have a large crop of mail to deal with – quite unusual for this time of year! However, it no doubt tells us that the amateur radio movement is alive and healthy all over the U.K.

# The Reports

September's meeting for the Acton, Brentford & Chiswick crowd is on 20th; the venue as usual the Chiswick Town Hall, High Road, Chiswick. The subject is "Members Selected Items".

The **Bath** club has now been running for about 18 months and continues to grow. They foregather at the "Englishcombe Inn", Englishcombe Lane, Bath, at 7.45 p.m. on alternate Wednesdays. Other details from the Hon. Sec. – *see* Panel.

A new group is the one at **Belfast College of Technology**, formed at the beginning of the year. The group will be holding a series of talks on amateur radio subjects at the college, and open to the public. Subjects will include slow scan and fast scan TV, aerials, and more – details from the Hon. Sec. at the address shown in the Panel.

For details of the **Biggin Hill** gatherings we must refer you to the Hon. Sec. – *see* Panel – because the newsletter seems to hint at a change of Hq for the present term; however, we can tell you the date – September 20, which is for an RTTY Evening.

At **Bishops Stortford** the club foregathers at the British Legion Club in Windhill on the third Monday in each month. In addition, there is an informal gathering on the first Thursday of each month at the "Nag's Head" to drink ale and 'set the world to rights'. This is to be found on the A120 Dunmow Road.

Not far away is **Braintree**; indeed the two towns were once joined by a branch railway line. The club is based on Braintree Community Centre, Victoria Street (which is next door to the bus station), on the first and third Monday of the month. An additional event is on September 3, when they have their very own Garden Fete, at the QTH of G3OLU, the idea being to raise funds for equipment purchase. All the details from the Hon. Sec. – *see* Panel.

Turning to **Brighton**, the Hq is at the YMCA, Marmion Road, on alternate Wednesdays, with a Morse class on Mondays. September 7 is an Open Evening at the time of writing, but September 21 sees a talk on the 'Vision' side of amateur radio, to be given by the Worthing TV Repeater Group members.

September 13 is the date for the main meeting at **Bury** when G3CSG will be talking about 'Japanese Morse' and his experiences of it during W.W.II. Normally, all the other Tuesday evenings are used for informal gatherings, but this time September 20 is cancelled as the Hq will be closed. The venue is the Mosses Community Centre, Cecil Street, Bury.

Heading now to **Cambridge**, we find they foregather every Friday evening during term-time at the Visual Aids Room, Coleridge Community Centre, Radegund Road, off Coleridge Road, on the south side of the city. On September 2, as the college is closed, they are planning a social event elsewhere – details from the Hon. Sec. at the address in the Panel. He can also tell you about their Field Day weekend for the IARU Region 1 contest, and the talk on aerials planned for September 9.

**Cheltenham** have their place at the Stanton Room, Charlton Kings Library, Cheltenham. September 2 is down for a talk on 10 GHz, while on September 16 it is a natter night. They are also planning both HF and VHF contest activity on the weekend of September 3/4 – they must have lots of operators!

The **Cheshunt** group foregather every Wednesday evening at the Church Room, Church Lane, Wormley, near Cheshunt. For September they have natter evenings on September 7 and 21, a trip to Brookmans Part transmitters on 14th, and a visit from John Nelson, G4FRX, of the RSGB, on 28th.

Southwards now, to **Chichester**, where the Hq is at the Green Room, Fernleigh Centre, 40 North Street, Chichester, on the first Tuesday and the third Thursday of each month. In addition, they have a station at the Chalk Pits Museum on September 18, commemorating Gerald Marcuse, G2NM, the pioneer of broadcasting.

For the next talk at the **Cornish** club, on September 1, G3NPB will take the stand, to explain some of the ins and outs of propagation. The venue, for the next few months will be St. Stephens Church Hall, Treleigh, Redruth, which is just off the old Redruth bypass.

Now **Crawley**, and here the venue is Trinity Church Hall, Ifield, Crawley; it looks to be on the fourth Wednesday, but we feel you should check with the Hon. Sec. – *see* Panel for details.

**Cray Valley** have G8MLO giving an illustrated talk on September 1, while the 15th is a natter evening. The venue is Christchurch Centre, High Street, Eltham.

It's the third Saturday evening in each month for **Crystal Palace**, where the venue is at All Saints Church Parish Rooms, Beulah Hill, Upper Norwood.

The meetings of the **Dartford Heath D/F** club are tied to the dates of the Sunday hunts; for September we see it is

September 6 at the "Horse and Groom" near Dartford Heath (NGR: 520 726).

On to **Derby** which means 119 Green Lane, every Wednesday evening. September 7 is the junk sale, and on 14th they have film show. G8SSL will be talking about ambulance radio systems on September 21, while on 28th it is Doug Pitt's talk on narrow-band television, postponed from last June.

**Derwentside** have their corporate being at the R.A.F. Association Club, Sherburn Terrace, Consett, Co. Durham, where the booking is for every Monday evening. We cannot give you programme details as it is their custom to only finalise the details a short while ahead.

We turn next to **East London RSGB** group, where the meetings are held on third Sunday of each month, at Wanstead house, Wanstead, London E11, which is about 100 yards behind Wanstead tube station. More details from the Hon. Sec. – *see* Panel.

Over now to **Echelford**, and here the routine is to get together on the second Monday and the last Thursday in the month, at The Hall, St. Martin's Court, Kingston Crescent, Ashford, Middx. On September 12, G3WZT will talk about M/S and Sporadic-E propagation.

The members of **Edgware** club all head for 145 Orange Hill Road, Burnt Oak, Edgware, on the second and fourth Thursday of each month; September 8 is informal, and on 22nd they have a talk on Basic programming by G3SJE.

On now to **Farnborough**; here the Hq is the Railway Enthusiasts Club, Access Road, off Hawley Lane, near the M3 bridge, Farnborough. The dates are September 14, for a pre-AGM discussion, and September 28 for the Constructional Contest.

We now turn our thoughts over the water, to **Fingal**; they can be found every Monday evening at the Scout Hall, Ballygall Road East, Dublin 11, where they have a new club HF rig and trap vertical erected. They also have two-metre FM gear available. Monday, September 5 should be interesting, as it is down for a talk by E12W, on "Fifty Years of Amateur Radio".

On first and third Tuesdays **Fylde** meet at the Kite Club at Blackpool Airport. September 6 is down for G4DGR to talk about what it's like to be rare DX - he was 5N2ABG. Then on September 20, the Morse classes will be starting and the rest of the meeting will be an informal.

September 18 is AGM time for **Glenrothes**, at their Hq at Provosts Land Centre, Leslie, Fife, Scotland. They have other gatherings there too, for the details of which we must refer you to the Hon. Sec. – *see* Panel.

Another AGM – that of **Gloucester** comes in September, on 7th, at St. Barnabas Church Hall, Stroud Road, Gloucester. The lads are to be found there, in fact, every Wednesday evening.

The **G-QRP Club** comes up for mention next, and this is a national one with some 2,000 members on the books now. Anyone interested in simple equipment, low power operating, or home-brew should seriously consider becoming a member.

A video evening is noted for the **Greater Peterborough** gang on September 22, writes the Hon. Sec. Find them at Southfields Junior School, Stanground – at least that's on our record, but the current letter doesn't say so for sure!

There are always lots of meetings for the **Hastings** group; the third Monday in the month is the 'main' meeting for which the venue is West Hill Community Centre, while the remaining Monday evenings are micro nights. Tuesday is Morse night, and on Fridays it is chat night, these latter being at Ashdown Farm Community Centre.

Havering have informals on September 7 and 21. September 14 is a junk sale, and on September 28 they have a talk on circuit theory by G8MKN and G8HRC. All are at Fairkytes Arts Centre, Billet Lane, Hornchurch, Essex.

If you want to visit the **Hereford** club, the routine is to have meetings on the first and third Friday of the month.



Sefton A.R.C. organised a special event station, GB4WMS, at Wigan Motor Show in June. Above, the 52-ft. multi-purpose 'mast', which sported a 19-ele Jaybeam for 70cm., 16-ele Tonna for 2m., and four 15-over-15 slot Yagis for 23cm. Below, some of the members of Sefton A.R.C. who helped run the station: back row, left to right, G8ZWZ, G8YPL, G61CR (Hon. Sec.), G6PZW, G4KIN, G6NRK and G6WFE. G6NIN (left) and G6EXC are at the front.



Unfortunately the club are for the moment without their normal Hq, and so for the details of the venue and the programme we have to refer you to the Hon. Sec. – see Panel for his details.

Away up north now to **Inverness**, where the group now meets at the Cameron Youth Club, Planefield Road, Inverness, every Thursday evening, with various activities on the go.

Ipswich are based on the "Rose and Crown" at the junction

### Names and Addresses of Club Secretaries reporting in this issue:

- ACTON, BRENTFORD & CHISWICK: W. G. Dyer, G3GEH, 188 Gunnersbury Avenue, Acton, London W3 8LB. (01-992 3778)
- BATH: T. Whitehead, 14 Arundel Road, Bennetts Lane, Bath BA1 6EP. (Bath 319150)
- BELFAST (College of Technology): James Barr, 121 Kitchener Street, Belfast BT12 6LF. BIGGIN HILL: I. Mitchell, G4NSD, 37B The Grove, Biggin Hill, Westerham, Kent TN16 3TA. (09594 75785)
- BISHOPS STORTFORD: B. J. Salt, G4ITL, 135 Kingsland, Harlow, Essex. (0279 20478)
   BRAINTREE: Mrs. P. Penny, G6TAF, 13 Newnham Close, Braintree.
- (0376 26487) BRIGHTON: W. Firmager, 26 Brownleaf Road, Brighton. BURY: B. Tyldesley, G4TBT, 4 Colne Road, Burnley, Lancs. (Burnley 242541
- CAMBRIDGE: D. Wilcock, G2FKS, 6 Lyles Road, Cottenham, Cambridge CB4 4QR. (0954 505917)
   CHELTENHAM: Mrs. G. Harmsworth, G6COH, 42 Leckhampton Road, Cheltenham, Glos. (Cheltenham 25162)
   CHESHUNT: R. Frisby, G4OAA, 2 Westfield Road, Hoddesdon, Herts. ENULY 60X
- EN11 802
- CHICHESTER: T. M. Allen, G4ETU, 2 Hillside, West Stoke, Chichester, Sussex PO18 9BL. (West Ashling 463) CORNISH: J. Vinton, G6GKZ, Cheriton, Alexandra Road, St. Ives,
- Cornwall. (Penzance 795860)
- CRAY VALLEY: P. Clark, G4FUG, 42 Shooters Hill Road, London SE3. (01-858 3703)
- CRYSTAL PALACE: G. M. C. Stone, G3FZL, 11 Liphook Crescent, London SE23 3BN. (01-699 6940)
- DARTFORD HEATH D/F: A. R. Burchmore, G4BWV, 49 School Lane, Horton Kirby, Dartford, Kent DA4 9DQ.
   DERBY: Mrs. Shardlow, G4EYM, 19 Portreath Drive, Darley Abbey, Derby DE3 2BJ. (032 556875)
   DERWENTSIDE: P. Howes, G8WEJ, 26 Hadrians Way, Ebchester, Co.
- Durham DH8 0PE. EAST LONDON RSGB: C. Ramsay, G8VZD, 45 Bulwer Court, Bulwer
- Court Road, Leytonstone, London E111DB. ECHELFORD: A. H. Othen, G8FSZ, 5 Millan Close, New Haw Weybridge, Surrey KT15 3NP.
- EDGWARE: H. Drury, G4HMD, 11 Batchworth Lane, Northwood, Middx. (Northwood 22776)
- FARNBOROUGH: I. Ireland, G4BJQ, 118 Mychett Road, Mychett, Camberley, Surrey. (Farnborough 543036)
- FINGAL: G. Birkhead, EI9DZ, 103 Roselawn Road, Castleknock, Co. Dublin. FYLDE: H. Fenton, G8GG, 5 Cromer Road, St. Annes, Lytham St.
- Annes, Lancs. FY8 3HD
- GLENROTHES: A. Givens, GM3YOR, 41 Veronica Crescent, Kirkcaldy, Fife. (Kirkcaldy 200335) GLOUCESTER: A. J. Martin, 12 Redwood Close, Podsmead, Gloucester
- GL1 5TZ.
- G-QRP: Rev. G. C. Dobbs, G3RJV, 17 Aspen Drive, Chelmsley Wood, Birmingham B37. (021-770 5918)
   GREATER PETERBOROUGH: F. Brisley, G4NRJ, 27 Lady Lodge Drive, Orton Longueville, Peterborough. (0733 231848)
   MASTDICS: C. Discher C211 (27 Exercise)
- HASTINGS: G. North, G2LL, 7 Fontwell Avenue, Little Common, Bexhill-on-Sea. (Cooden 4645)
- HAVERING: A. Negus, G8DQJ, 17 Courtenay Gardens, Upminster, Essex RM14 1DH. (Upminster 24059)
   HEREFORD: S. Jesson, G4CNY, 181 Kings Acre Road, Hereford.
- (Hereford 273237) INVERNESS: R. Irwin, 40 Lawers Way, Kinmylies, Inverness IV3 6NU.
- IPSWICH: J. Tootill, G4IFF, 76 Fircroft Road, Ipswich, Suffolk IP1 6PX. (0473 44047)
- ISLE OF MAN: Mrs. A. Matthewman, GD4GWQ, 20 Terence Avenue,
- Douglas, I.o.M. (0624 22295)
   ITCHEN VALLEY: S. W. Bone, G4PPJ, 19 Tickner Close, Botley, Hants. SO3 2SW. (04892 3312)
   KIDDERMINSTER: A. F. Hartland, G8WOX, 22 Granville Crescent,
- Offmore Farm, Kidderminster. (Kidderminster 61584)

- LINCOLN: Mrs. P. Rose, G8VRJ, Pinchbeck Farmhouse, Mill Lane, Sturton-by-Stow, Lincoln, (Gainsborough 788356)
- MALTBY: I. Abel, G3ZHI, 52 Hollytree Avenue, Maltby, Rotherham,
- Yorks. MEDWAY: P. J. Poole, G4EVY, 5 River Drive, Strood, Rochester, Kent ME2 3JW. (0634 76463)

- ME2 3JW. (0634 76463)
  MID-WARWICKSHIRE: Mrs. C. Finnis, G4TIL, 37 Stowe Drive, Southam, Warks. CV33 ONZ. (092681 4765)
  NORTHERN HEIGHTS: G. Milner, G8NWK, 3 Briggs Villas, Queensbury, Bradford. (Bradford 882 945)
  NORTH WAKEFIELD: S. Thompson, G4RCH, 3 Harlington Court, Morley, LS27 ORT. (0532 536603)
  PERTH: R. H. Barnes, GM6ESY, Pittendynie Cottage, Moneydie, Nr. Luncarty, Perth. (073882 575)
  PLYMOUTH: C. Stevens, 196 Lipson Road, Plymouth.
  PONTEFRACT: N. Whittingham, G4ISU, 7 Ridgedale Mount, Pontefract, W. Yorks. WF8 ISB.
  QTI (Talking Newspaper): Hon. Sec. c/o 79 Narrow Lane, North Anston, Sheffield S31 7BJ.
  REIGATE: C. S. Barnes, G8FEE, 25 Hartswood Avenue, Woodhatch,

- REIGATE: C. S. Barnes, G8FEE, 25 Hartswood Avenue, Woodhatch,
- Reigate, Surrey RH2 8ET) R.A.F. (Lancs. Area): F. S. Jackson, G6FTB, 27 Prairie Crescent, Burnley BB10 1EU.
- ST. NEOTS: S. Foote, G4FOH, Whiteknights, 10 Old Farm Close, Needingworth, Huntingdon, Cambs PE17 3SG.SKELMERSDALE: G. Rogers, G60MN, 113 Foxfield, Fosters Green,
- Skelmersdale, Lancs.
- SOUTHAMPTON: K. Stanley, G6CPE, 35 St. Blaize Road, Romsey, Hants. (Romsey 514811) SOUTHDOWN: T. Rawlance, G4MVN, 18 Royal Sussex Crescent,
- Eastbourne. S.E. KENT YMCA: A. Moore,G3VSU, 168 Lewisham Road, River, Dover. (03047 2738)
- SOUTH ESSEX: D. V. Pritchard, 55 Walker Drive, Leigh-on-Sea, Essex. SOUTHGATE: J. Fitch, 16 Kent Drive, Cockfosters. (01-440 7353) SPALDING: I. Buffham, G3TMA, 45 Grange Drive, Spalding, Lincs.
- PE11 2DX. (Spalding 3845) STEVENAGE: C. Barber. G4BGP, 13 The Sycamores, Baldock, Herts.
- (0642 893736)
- STOCKTON: J. A. Walker, G6NRY, 7 Widdrington Court, Stockton-on-Tees, Cleveland TS19 8UF
- STOURBRIDGE: M. Davies, G8JTL, 25 Walker Avenue, Quarry Bank, Brierley Hill. (Lye 4019) SURREY: R. Howells, G4FFY, 7 Betchworth Close, Sutton, Surrey SM1
- 4NR. (01-642 9871)
- 4NK. (01-642 3671)
   SWALE: B. Hancock, G4NPM, Leahurst, Augustine Road, Minster, Sheerness, Kent ME12 2NB.
   SWINDON: W. Orr, G41YW, 44 Fairlawn, Liden, Swindon. (0793 27227)
   THAMES VALLEY: J. Axe. G4EHN, 65 Ridgway Place, Wimbledon, London SW19 4SP. (01-946 5669)
- THANET: I. B. Gane, G4NEF, 17 Penshurst Road, Ramsgate, Kent.
- (Thanet 54154) TORBAY: Mrs. M. Rider, 7 Kingston Close, Kingskerswell, TQ12 5EW. (08047 5130)

- HORBAY: MIS, M. Rider, J. Kingston Close, Kingskersweil, 1012 3E.W. (08047 5130)
  UK FM GROUP (Southern): T. Emery, G3KWU, Wilverley, Old Lyndhurst Road, Cadnam, Southampton SO4 2NL.
  VALE OF WHITE HORSE: I. White, G3SEK, 52 Abingdon Road, Drayton, Abingdon, Berks. (0235 31559)
  VERULAM: E. Bailey, G4KLQ, 50 Bettespow Meadows, Redbourn, St. Albans, Herts. AL3 7EW. (Redbourn 3291)
  WAKEFIELD: W. Parkin, G8PBE, 14 Cleveland Grove, Lupset Park, Wakefield, WF2 8LD. (Wakefield 378727)
  WEST KENT: P. Reeve, G4GTN, 2 Court Road, Tunbridge Wells, Kent. (Tunbridge Wells 24689)
  WESTMORLAND: N. Martin, G6OPO, Flat 8, Broom Close, Sedbergh Road, Kendal, Westmorland LA9 6BG. (0539 31476)
  WIRRAL: N. B. McLaren, G4OAR, 596 Woodchurch Road, Oxton, Birkenhead. (051-608 1377)
  WORCESTER: A. C. Lindsay, G4NRD, 11 Durcott Road, Evesham, Worcs. WR11 6EQ. (Evesham 41508)
  YORK: K. R. Cass, G3WVO, 4 Heworth Village, York.
- YORK: K. R. Cass, G3WVO, 4 Heworth Village, York.

of Norwich Road (A45) and Bramford Road, where they can be found on the second and last Wednesday of the month; we have it that there are usually meetings of the clan on the other Wednesdays too, but this is dependent on other activities and should be confirmed with the Hon. Sec. His details are in the Panel.

A little nearer the mainland and we are in GD, where we find the Isle of Man group making its base at the Keppel Hotel, Creg-ny-Baa, every Monday evening with, as a general rule, an alternation of social evenings and activity nights.

Over to Itchen Valley, where the Hq is at the St. John Ambulance Hq at the corner of Blenheim Road and Desborough Road, Eastleigh, every other Thursday. There seem to be all sorts of activities going on or planned.

September 13 is the AGM for Kidderminster, and on 27th they have a talk on RSGB by G4EQI. Both are at Aggborough Community Centre, Hoo Road, Kidderminster.

At Lincoln, September 14 is down for a talk on the Lincolnshire Fire Brigade, and on September 16 they step out of the routine to have a junk sale and social evening; then on

September 28, G40SB will talk about home-brew gear. The intermediate Wednesdays are occupied with RAE/CW classes. All are at the City Engineers Club, Central Depot, Waterside South, Lincoln.

The **Maltby** gang have just completed their first year of activities, with a great deal of success to look back on - and they mean to go on the same way! Find them on any Friday evening at the Methodist Church Hall, Blythe Road, Maltby.

September 2 and 23 are the dates for **Medway** meetings, and on the other Fridays there will activity from the club station, at the Number One Hall, St. Luke's Church, King William Road, Gillingham.

On September 6 there is a junk sale and on 20th a two-metre fox hunt starting at 7.30 p.m. for members of the Mid-Warwickshire club, at 61 Emscote Road, Warwick.

On Wednesday evenings at the "Bradshaw Tavern", Bradshaw, Halifax, you can find the **Northern Heights** club gatherings. There are buses from Halifax passing the door, and we understand the Tavern is at Grid Ref 303 083.

Every Thursday evening is the form at **North Wakefield**, where the venue is the Working Men's Club, Carr Gate. Once monthly at least they have a formal meeting with talk, films, or whatever, the other evenings being of a more social nature.

Up now to **Perth**, where the locals have their Hq at the Perth City Sports and Social Club, Leonards Street, Perth, where they are to be found on Tuesday evenings.

A new venue is noted by the Hon. Sec. at **Plymouth**; they have moved to Penlee Secondary School, Somerset Place, Stoke, Plymouth, where on September 5 they have a talk on microwaves by G3VVB and a junk sale on 19th.

We head now to **Pontefract** where the meetings are held at Carleton Community Centre, Carleton, Pontefract, on Thursday evenings. September 1 was still open at the time they wrote, but on September 8 they have a talk on repeaters by G4EZV.

The group known as QTI Tape Magazine up till now is changing its name to QTI Talking Newspaper; they are now putting out their service of free recorded readings from amateur radio magazines to over 100 blind amateurs and SWLs world-wide, and new members are always welcome. Contact the Hon. Sec. for details at the address in the Panel.

At **Reigate** the club members head for the Constitutional and Conservative Centre, Warwick Road, Redhill, where they have the Upstairs Meeting Room booked on the third Tuesday of each month.

Another new club is up for reporting now; this is **RAFARS** Lancashire Area, and not surprisingly they have Hq at the R.A.F. Association club in Preston, and they will be there again on September 12.

The St. Neots crowd foregather on alternate Mondays at the "Horseshoe Inn", Offord D'arcy, near Huntingdon, and membership is open to all with an interest in amateur radio and electronics. More details on the current programme from the Hon. Sec. – *see* Panel.

The first session at the **Shefford** Hq after the summer recess is on September 1, when they clear up the important details for the SSB NFD; from then on it is every Thursday evening at the Church Hall, Shefford.

Deadlines for "Clubs" for the next three months -

October issue—August 26th November issue – September 30th December issue – October 28th January issue – November 25th

Please be sure to note these dates!



Geoff Pollitt, G4NPQ, won the G4INY Memorial Trophy with his home-brew transceiver, at the recent York A.R.S. home-brew night. photo: G4EMA

**Skelmersdale** are based on the Dunlop's Sports and Social club, White Moss Road, where they get together on Thursday evenings.

The **Southampton** club recently had their AGM, and elected some new officers, which reflect in our Secretaries Panel. The gang meet every Wednesday evening at Bittern Park School, Bittern, Southampton, and are eagerly awaiting the outcome of the committee's deliberations on the programme no doubt.

Now **Southdown**, and this means the Chaseley Home for Disabled Ex-Servicemen, Southcliff, Eastbourne, on the first Monday of each month. This gives us September 5, but we don't have details of the programme for that evening, even though we know October's!

September 8 is the **Southgate** date, for a talk on QRP operating by members of the G-QRP Club; the venue is St. Thomas' Church Hall, Prince George Avenue, Oakwood, London N.14.

**Spalding** have a visit from Mike Bowthorpe from the Peterborough *Tandy* store on September 9; the place for this – and all other meetings – is Maples Room, White Hart Hotel, Market Place, Spalding.

At **Stevenage** the venue these days is *TS Andromeda*, Fairlands Valley Park, Shephall View, Stevenage. On September 6, there is a talk by G4MEO on "Aluminium for Aerials and How to Use It"; then they have a beginners evening at Fairlands Community Centre on September 8, returning to Hq on September 20 for a subject to be confirmed.

**Stockton** is a new club to these columns, although it seems to have been running for a while; they are to be found in the Oxbridge Hotel in Stockton-on-Tees every Monday evening. We understand that they are starting an RAE class on September 5.

The **Stourbridge** group are to be found at "The Garibaldi" in Cross Street on first and third Mondays. September 5 is an informal and will be used to settle the last details of the club entry in the Stourbridge Carnival on 10th. The main meeting is on September 19 and will feature a talk on matching circuits and SWRs by Dave Yates, G3PGQ.

To **Surrey** now; they are based at *TS Terra Nova*, 34 The Waldrons, South Croydon, on first and third Mondays. September 5 is a surplus equipment sale, and on 19th they have a book sale, followed by the club station on the air and some Morse practice.

Still ploughing down the pile we come next to Swale, who have their Hq in Nina's Restaurant, 43 High Street,

Sittingbourne, Kent, every Monday evening. If you are visiting, it should be noted that the club stations G4SRC and G6SRC will be looking out on S20 FM between 7.30 and 8 p.m. for you.

Down now to Swindon, where the locals have a place at Park School, Marlowe Avenue, Swindon, every Thursday. September 8 is a Special General Meeting at which all members should attend for thirty minutes. They will also be taking enrolments for the RAE course. On September 15 they have an informal plus the opening night of the RAE course, followed on 22nd by an Open Evening, and on 29th another chat night and RAE class.

The first Tuesday of each month it is for **Thames Valley**, at Thames Ditton Library Meeting Room, Watts Road, Giggs Hill, Thames Ditton. Unfortunately we don't have the other details.

The meetings of the **Thanet** group continue to be held at the Grosvenor Club, Margate, on the second and fourth Tuesday of each month; September 13 is down for a talk by members of the RSGB Interference Committee, and on September 27 there is a talk by an official of *Seeboard*. The club is also setting-up an RAE course this winter – details from the Hon. Sec., *see* Panel.

On September 24 the **Torbay** club will have a talk by G3PVB on VHF and UHF working, at the club Hq, Bath Lane, rear of 94 Belgrave Road, Torquay. The members also gather at this venue for an informal every Friday evening.

Now we turn to the **UK FM Group (Southern)** who meet at Chineham House, Shakespeare Road, off Popley Way, Basingstoke on the first Wednesday of each month; on September 7 they entertain Frances Woolley, G3LWY, who will talk to them about RAIBC and its work.

Visiting speakers are the rule on the first Tuesday of each month for the **Vale of White Horse** group. The new venue for the club is the Canteen and Social Club, Milton Trading Estate, Milton; turn left at the main gate and the club is on the left.

All the regular meetings of the Verulam crowd are now at the R.A.F.A. Hq in New Kent Road, St. Albans – this road is off Marlborough Road. For the gory details we must refer you to the Hon. Sec. – *see* Panel for his vital statistics.

At **Wakefield** the alternate Tuesday meetings give us September 6 for a natter night, and September 20 for a Home Brew Equipment Evening. All meetings are at the Holmfield House, Denby Dale Road, Wakefield, which lies about <sup>3</sup>/<sub>4</sub>-mile out of town on a good bus route and just inside the city parks. They have a bar and good parking facilities.

Now to West Kent where a new PRO takes over, and he tells us that they have formals on September 9 when G3LNM talks about Top Band and VHF D/F hunting, and September 23 for an Open Evening; both at the Adult Education Centre, Monson Road, Tunbridge Wells. The informals are on September 13 and 27 and these are at the Drill Hall in Victoria Road, Tunbridge Wells.

At **Westmorland** the revived club seems to be thriving; find them on the second Tuesday of each month at the "Strickland Arms", just south of Kendal on the A6, sign-posted Sizergh Castle which is just past the club Hq. All are welcome who have an interest in the hobby.

The Wirral (West Kirby) crowd have an interesting name for their informals – they call them "D's and W's" for "drinking and waffling"! On September 7 they are at the "Shrewsbury Arms", Chester High Road, and 21st at the "Red Cat" in Greasby. Main meetings are at Irby Cricket Club, Mill Hill Road, Irby; September 14 is a talk on fire protection techniques by G8TCC, and on 28th they have a talk on QRN, causes and cures, by G4EFP.

**Worcester** will be at the Oddfellows Club, New Street, on September 5 for a look at Trio equipment displayed by *Lowe Electronics*. Then on September 19 they head for the "Old Pheasant" in New Street for the informal evening. Finally, **York**, where to join in the fun just trot along to the United Services Club, 61 Micklegate, York, on any Friday evening, and meet this very friendly group.

# Finis

That's it for yet another month; deadlines for the next few months are shown in the 'box' as usual, and are for *arrival*, addressed to your scribe, SHORT WAVE MAGAZINE, 34 High Street, WELWYN, Herts. AL6 9EQ. Till then, don't forget to take the mower for a walk regularly!

# Welsh Amateur Radio Convention

The Welsh Amateur Radio Convention celebrates its tenth anniversary this year, and the venue will again be Oakdale Community College, Blackwood, Gwent, on **September 25th**. Admission will be £1 and there will be the usual trade stands, plus a lecture programme on amateur satellites by Ron Broadbent, G3AAJ, and other attractions. Doors open at 10 a.m., with talkin on S22.

# "Six Castles Award"

Swansea R.A.C.G. informed us, too late for inclusion in last month's issue (*see* p. 326) that their Six Castles Award special event station will now be operated on September 11th and 12th with the call GB2GC.

# More R.A.E. Courses, 1983-84

- Amersham: Amersham College of F.E., Stanley Hill, Amersham, Bucks., Mondays 8-9 p.m. (Morse), Tuesdays 7-9.30 p.m. (Theory), commencing Sept. 19th, postal enrolment Aug. 24th to Sept. 6th, enrolment at College Sept. 7th. Further information from course tutors G4HES and G3NCL, both QTHR.
- Beckenham: Beckenham Adult Education Centre, 244 Croydon Road, Beckenham, Kent (01-650 4208), beginners' Morse class Tuesdays 7.15-9.15 p.m., commences Sept. 20th, tutor Mr. Henschel. Intermediate Morse class Tuesdays 7.30-9.30 p.m., commences Sept. 20th, tutors Steve Palmer and Peter Grant.
- Borehamwood: De Havilland College, Elstree Way, Borehamwood, Herts. (01-953 6024), Tuesdays 7-9 p.m., enrolment Sept. 12/13th 2-8 p.m., course starts Sept. 20th lecturer G. L. Benbow G3HB. Full details from the College.
- **Dudley:** Dudley College of Technology, The Broadway, Dudley, West Midlands (Dudley 53585), Tuesdays 6.30-8.30 p.m., enrolment Sept. 6th. Further details from the College.
- Stockton-on-Tees: Stockton & District A.R.G., Course starts Sept. 5th Full details from Club PRO, J. Walker, G6NRY, 7 Widdrington Court, Stockton-on-Tees, Cleveland TS198UF.
- Welwyn Garden City: De Havilland College, Applecroft Centre, Applecroft Road, Welwyn Garden City, Herts., Thursdays 7-9 p.m., enrolment Sept. 2/13th 2-8 p.m. at De Havilland College, The Campus, W.G.C. (W.G.C. 26318/31344), commencing Sept. 22nd, lecturer G. L. Benbow G3HB.

# Correction

There are three errors in "Display Modifications for 10-Metre Rigs" which appeared in last month's issue. The final sentence on p. 316, and the final sentence of the first paragraph on p. 317 should both read ". . . (SW1 *open* for simplex)"; also, in Fig. 8(a), S1 should be connected in series in the 'goes low on Tx' line, and not as shown. -

# "A Word in Edgeways"

# Letters to the Editor

*Dear Sir* – This letter is prompted by two things: first, the publication of my article on the passive CW filter in the August issue of *Short Wave Magazine* and, second, the publication of the active CW filter article by Steve Price, G4BWE, in the March issue of *Radio Communication*.

Over the past 15 years, I have been observing the trends in the design and construciton of audio filters for application to CW, speech and RTTY. In the last few years, I have noticed a pronounced emphasis on the publication of designs of active CW filters. The article by G4BWE in the March issue of *Radio Communication* is the most recent example of this trend. Other less recent examples of published active filter designs are:

(1) "Build an Audio Filter With Pizzazz!," Robert E. Lee, K2TWK, *QST*, February 1982.

(2) "Understanding and Using Audio Filters," D. DeMaw, W1FB, *QST*, April 1983. (This article includes the schematic diagram of a 3-section R-C active CW filter.)

I have no objection to the publication of active filter designs as it brings practical applications of this new technique to the attention of the radio amateur. What I do object to is the lack of information regarding the attenuation response of the active filter so its performance can be compared to other filters such as the passive LC 5-resonator CW filter using surplus loading coils, which was published in last month's issue of Short Wave Magazine. For example, both Price and DeMaw provide no information regarding the shape factor of their filter responses so they can be compared with other filters. Lee does specify the 6 and 60dB attenuation bandwidths of his 8-pole CW filter (Fc = 750 Hz) as 120 and 1125 Hz, so the shape factor can be calculated. Comparing the 9.4 shape factor of Lee's active filter with the 3.5 shape factor of the Short Wave Magazine filter indicates the S. W.M. passive CW filter is considerably better than Lee's active filter.

Mr. Price uses four active stages in his filter design, and this is equivalent to an 8-pole bandpass filter. He does not specify the bandwidths at the 60dB and 6dB levels so the shape factor cannot be determined. However, it appears that the 5-resonator (10-pole) passive CW filter will have a better attenuation response because it has two more poles as compared to Price's active filter.

In the second paragraph of his article, Mr. Price explains that by elminating features such as tunable centre frequency, variable bandwidth and notch controls, it is possible to formulate a relatively simple, straightforward design having a high level of performance. This active design may be simple and straightforward relative to other active filter designs, but not when compared to the passive LC filter! For example, looking at Figures 3 and 4 of Mr. Price's article, we see that six integrated circuits and numerous resistors and capacitors are required. In addition, a power supply with positive and negative voltage regulators, filter capacitors and a mains transformer are needed. In comparison, the Short Wave Magazine 5-resonator LC filter requires only 5 inductors and 5 capacitors if the filter is to be used with a high impedance (1000 ohms or so) audio system. If the filter is to be used in an 8-ohm audio system, then two 8/1000 or 8/1200-ohm transformers are needed. In addition, because surplus inductors are used, the cost of the passive filter is less than that of the active filter, and the construction is simpler.

I want to state again that I have no criticism of the active filter designs that are currently being published, and I am grateful to the authors for making the effort to have their articles published. However, I do wish that the authors would provide information regarding both the passband and stopband attenuation performance so the 3, 6, 30 and 60dB bandwidths can be determined and two shape factors can be calculated. This will permit the reader to intelligently compare the attenuation performance of different filters.

I suggest that editors request that stopband and passband bandwidths are provided by the author if this information is missing. I also suggest that editors request the author to provide the reader with reasons why any particular active CW (or speech) filter is superior in any respect to the passive LC 5-resonator CW filter described in the Short Wave Magazine article. Unless the active filter has better performance, is easier to construct, is less costly, or has some other significant advantage over the passive 5-resonator filter, there is apparently little reason to publish any more articles on the active CW filter. This recommendation is made with the intent of advancing the present state-of-the-art regarding amateur CW filters. I contend that the 5-resonator passive LC filter using surplus loading coils represents the current state-of-theart of the CW filter for amateur radio applications, and the amateur should use this design until a better CW filter design is found.

I feel that it would be well worthwhile if those who have constructed and used the Price active filter or the 5-resonator passive LC filter communicate their experiences to the Editors of *Short Wave Magazine* and *Rad Com* so that readers may share other opinions regarding this matter.

Ed Wetherhold, W3NQN, ARRL Technical Adviser Passive LC Filters.

Steve Price, G4BWE, was sent a copy of W3NQN's letter, and responds as follows:

Dear Sir – I have read the letter from W3NQN with interest and would like to make the following points in reply:

Firstly, the relevant performance figures for the G4BWE CW filter are detailed below:-

- (i) -6dB response 692 and 965 Hz.
- (ii) -60dB response 375 and 1850 Hz.
- (iii) -6dB bandwidth = 273 Hz
- -60dB bandwidth = 1475 Hz
- (iv) 6/60 shape factor = 5.4

I must emphasize that the prototype filter has been constructed using standard 5% tolerance resistors and capacitors, as recommended in my article (*Rad Com*, March 1983, pages 226-229). None of the components were selected or matched in any way.

Not surprisingly, the performance of any 8-pole design falls short of that achieved by the 10-pole filter of W3NQN. However, in my article I have described how a 12-pole (6 stage) version offering a predictably superior shape factor may be built as an alternative.

Before leaving the subject of performance figues and, in particular, shape factors I must take issue with W3NQN over his rather simplistic analysis of the design by K2TWK (QST, Feb. 1982). The K2TWK filter employs four cascaded stages, each stage being resonant at 750 Hz. The use of a common resonant frequency produces a narrow, peaked response characteristic and, in consequence the -6dB bandwidth is only 120 Hz. The resultant high figure for shape factor (9.4) may look disastrous on paper, but in practice the subjective performance of K2TWK's filter is undoubtedly very impressive. Clearly, we should not try to read too much into figures.

Regarding the 'complexity' of my design I should point out that it is by no means necessary to build a mains PSU. Any 13.8 volt power unit, now almost a standard item in the amateur's shack, will power the filter quite adequately. All necessary modifications for single-rail operation of the filter are detailed in the article. Another possibility, not mentioned directly in my article, is the installation of active filters into the transceiver or receiver itself. Indeed, one of the greatest strengths of active filter technology is that the finished product may be constructed in an extremely compact form - perhaps on only 3 or 4 square inches of vero or PCB. The filter is then easily fitted into whatever empty space is available inside the rig and draws its power from the rigs supply rail. In contrast, LC filters are, to say the least, rather bulky. Also, the LC filter requires fairly precise impedance matching; and this factor alone makes it difficult to interface such a filter with existing circuitry. I note, for instance, that in order to use the W3NQN filter in a loudspeaker line it is mandatory to employ two matching transformers.

A further disadvantage of LC filter networks is that they introduce significant attenuation. This insertion loss, 3.3dB for the W3NQN design, does not itself constitute a large theoretical drawback. In practice, however, it is advantageous for a CW filter to possess considerable insertion gain. Gain is preferred so that when the filter is switched into operation, the total acoustic energy presented to the listener's ears is comparable to that perceived when listening in the much wider SSB filter bandwidth.

In answer to the argument regarding the publication of specific performance figures for filter designs appearing in the amateur radio press, I can only comment that I find the suggestion rather impracticable. It would be totally unfair to restrict writers in such a manner, and who is going to verify these figures anyway? Ultimately, it will be the demands of the ordinary reader and constructor that will dictate the form and content of constructional articles.

In conclusion, I feel that it is impossible, and indeed unconstructive, to attempt meaningful comparisons between very different filter designs with the object of naming any one example 'the best' for all applications. Finally, we should bear in mind that the amateur constructor is not necessarily obsessed either with absolute performance or simple cost effectiveness. The sheer pleasure and educational value of being able to explore at will both old and new, passive or active design techniques, without overriding economic or 'marketing' constraints is surely a freedom that many professional engineers must envy.

# Steve Price, G4BWE

Editorial comment: We feel that an exchange of ideas and experiences is always valuable and constructive and would very much like to hear from readers who have built W3NQN's design.

Dear Sir-I have read with interest the article by N. E. Montanana, G8RWG, in the August 1983 issue of Short Wave Magazine in which an integrated circuit power controller is used to vary the input voltage to the primary of a high-voltage transformer. Having some small knowledge in this field of power control – you were good enough to publish one of my essays on this topic as part of a series on power supplies for 4CX amplifiers — I wonder whether I might be permitted to make some comments on G8RWG's approach? I apologise in advance for doing so at some length, but the use of an integrated circuit power controller under these conditions is likely to lead to expensive and, possibly, dangerous failures if certain factors are neglected.

The power control IC specified by G8RWG consists essentially of a triac and part of the appropriate trigger circuitry; depending on the device manufacturer and its precise

type, a diac or an asymmetrical silicon bilateral switch (ASBS) is used for triggering purposes. Integrated power control components of this nature are intended principally for resistive loads wherein the current and voltage waveforms are in phase. When triacs, or indeed thyristors, are used to control the power in an external load, it is a fact that an inductive component in a predominantly resistive load acts to soften the current waveform and to introduce a lagging power factor; this is a good thing from the point of view of reapplied dV/dTand RFI suppression considerations, and also the dI/dT demands on the switching device are somewhat reduced. This is, in fact, the reason why an IC power controller of this type can be used for applications such as speed control of some types of AC/DC electric motors in which the load impedance is chiefly resistive but in which there is an inductive component: a little inductance is a good thing. However, the device data sheet is quite specific concerning highly inductive loads. Integrated circuit power controllers are not suitable for driving such loads, and synchronous and induction motors fall into this category.

When the load is *predominantly* inductive, as is the case with the primary winding of a transformer in some circumstances, it is necessary to design specifically for this case and my own Figure 5 (S.W.M., Dec. 1981, page 547) represents one approach to the problem. The main difficulty facing the designer is that an inductive load impedance can cause failure of the switching device to commutate; this is due to the fact that when a voltage zero is reached at the end of a mains cycle, the current zero will be lagging some way behind and - depending on the parameters of the switching device and also those of the transformer and its applied load-it is commonly found that commutation does not take place. Allied to this latter point is the fact that a triac does not display symmetry of holding current in each quadrant. As a general rule, the holding current for operation in the first quadrant (i.e. MT2 positive) will exceed the holding current in the third quadrant by a factor of anything between 10 and 40 per cent. Although it is of less importance in this particular case, it is also true that the forward breakover voltage  $(V_{bo})$  of a triac is not symmetrical in each quadrant either. Conversely, there is also the problem of ringing in the transformer which can oppose the holding current of the switching device and cause premature commutations.

The net effect of all this, as well as other factors associated with the internal architecture of the IC and the method used to trigger the triac, is that the voltage applied to the primary of the transformer is likely to show some asymmetry. At worst, there is a grave risk of the phenomenon known as "singlecycling", whereby only half of the mains cycle is supplied to the transformer primary winding. This will inevitably lead to its destruction unless adequate fusing is provided, but even a small asymmetry in the primary waveform implies a DC component and subsequent heating. Bearing in mind the low primary resistance of most large transformers and thus the high prospective DC current which would flow, this is an important point.

These effects are especially likely to be manifest in the case of phase angles corresponding to about half-power, although single-cycling is also very likely at low phase angles (*i.e.* low power) due to ringing in the transformer and at phase angles somewhere near maximum. As will be seen shortly, the parameters of the transformer itself have a good deal to do with the actual results which will be experienced in practice, and it is for this reason that G8RWG's approach cannot be recommended as a general solution for power control with any transformer. Perhaps I should mention that in the course of development of my own circuit, two power devices of the type used by G8RWG and one transformer were destroyed.

The transformer is a crucial component, and to some extent one may "get away with it" when a component such as those commonly used for HV supplies in linear amplifiers is being

383

driven by an IC power controller. This is due to the high leakage reactance which is often (but by no means always) associated with transformers of this type and size. The conventional Norton transformation shows that the combination of high leakage reactance with heavy loading of the transformer secondary acts to make the primary impedance appear rather more resistive insofar as the switching device is concerned than is actually the case: it is in these circumstances that the power control IC is likely to work reasonably well. However, the combination of low leakage reactance (i.e. a smaller or, in most cases, a more efficient transformer) and a low degree of loading provides a predominantly inductive load impedance to the device. The effects of this have already been mentioned; failure to commutate implies loss of control and asymmetry or singlecycling imply stress in, or destruction of, the transformer.

The next important point is the effect of failure of the IC, possibly induced by one or other of the effects described. Invariably an IC power control device of the generic type used by G8RWG will fail short-circuit, and this possibility needs to be considered most seriously. The data sheet for almost any power semiconductor will mention the failure case: "the device . . . may physically fail by package rupture or expulsion of material", to quote the data sheet for G8RWG's device. If anything this is a considerable understatement: the device literally explodes, with unpleasant consequences for anything which happens to be in the way. I have seen a ragged hole of about an inch in diameter blown in a substantial heatsink by an exploding triac for which no fusing had been provided and which had carried a high fault current due to single-cycling in a small transformer. Most parts of the human body are somewhat softer than a heatsink.

To obviate this, there should be a fuse in the circuit: however, there was no fuse shown in the circuit of G8RWG's design and no mention of this topic. Correct fusing of power semiconductors is crucial, and the  $I^2T$  of both the fuse and the semiconductor require to be properly co-ordinated. Standard "mains" fuses are much too slow for this application, and a high-speed HRC fuse with optimised characteristics for semiconductor protection is required. An HRC fuse of the E-1000 class is recommended on the data sheet of the device used by G8RWG, and the E-1000-8 would be a good choice.

The matter of radio frequency interference (RFI) also requires consideration. Since thyristors and triacs generate essentially a step function of current when turning on into a resistive load – admittedly this is not quite true for a load possessing some inductance because of the consequent softening of the current waveform - the RFI generated has the frequency distribution of a step function; that is, a continuous spectrum of noise with an amplitude which decreases with frequency at a rate of 20dB per decade. This suggests that in the absence of filtering, severe interference would be caused to the MF broadcast and low HF bands at least. The filtering in G8RWG's design could contribute another 6dB per octave at best depending on the constructional techniques used - the capacitance of the heatsink in conjunction with stray line capacitance would tend to shunt the inductor and reduce its effectiveness - but unless built in a screened box and well filtered, there would still be a danger of heavy RFI. When I tried out the design I discovered that MF broadcast reception was affected up to a range of about 200 yards unless some precautions, not given in the write-up, were taken, and in an age when radio reception is often spoilt by extraneous noises perhaps more of a point should have been made of this factor. Predictably, the problem was worst at phase angle settings corresponding to about half-power. A related and inseparable problem is that of dV/dT suppression, which was covered in some depth in my own article. Given that the power control IC uses essentially a triac, which tends to be self-protecting by breakover in both forward directions, the unit is still vulnerable to spikes on the mains from various sources and, in

certain circumstances, the "soft start" feature in G8RWG's circuit could be defeated by a spurious dV/dT turn-on of the device. Insufficient dV/dT suppression could cause anything from uncontrolled full-power surges (followed by lack of commutation and, conceivably, single-cycling) to a permanent full-power state, depending again on the precise characteristics of the transformer and IC in use. Both RFI attenuation and dV/dT suppression could be provided by a mains filter upstream of the IC, together with a proper snubber network, a VDR to assist in surge suppression and such constructional techniques as would also be relevant: properly earthed die-cast or screened boxes, for example.

General safety would also be enhanced, along with RFI and dV/dT suppression, by using the device in the neutral side of the circuit instead of the line side.

In conclusion, as an avid home-brewer myself I realise that much of the fun and satisfaction of our hobby comes from seeking simple and easy ways to do difficult things and I am sorry to sound like an old killjoy. However, there is an important matter of safety involved in the control of high power and, having destroyed a good many components myself in the process of developing various approaches to the requirements, I feel bound to say that the G8RWG approach is very liable to cause expensive, if not explosive, damage. The use of a single and readily available device looks an attractive approach to the problem of power control in an inductive circuit but, although it may well work with some ICs and some transformers, it should not be taken as a satisfactory generalised solution. In this particular realisation, there is not much margin for design spreads in the triac and variations in the internal architecture of ICs from different sources, surges on the mains and other potential problems – and in any event the actual transformer used will be the ultimate determinant of how well or badly the system works. Certainly the singlecycling syndrome is extremely unhealthy for any transformer and the "half-power" setting in this design, particularly when used with light or no loading, would be the most potentially worrying case. This is, incidentally, why the circuit shown as my Figure 5 - which has, I understand, been built by several people as an entity on its own to perform essentially the same function as G8RWG's design-is quite elaborate. It is necessary to ensure that the switching devices cannot fail to commutate under any circumstances, that a DC offset cannot appear in the transformer primary and that the unit will successfully and safely drive any and all transformers.

I apologise for writing a mini-essay on this topic and for pouring cold water on what G3VA refers to as the KISS (keep it simple, stupid) approach. In my defence, it is a fact that there is more to the control of high power into an inductive load than meets the eye, and loud explosions and other disasters can occasionally turn out to be a little more than hard on the nerves.

John H. Nelson, G4FRX

Editorial comment: We apologise for not adequately vetting Mr. Montanana's deceptively simple circuit and will not insult readers' intelligences by offering lame excuses. We agree completely with Mr. Nelson's authoritative and detailed criticisms and can only reiterate that it is not advisable to use the circuit on page 306 of the August issue for power control of an inductive circuit. It is, perhaps, pertinent to mention that, while the manufacturers' data sheets for the particular devices make this point quite clear, neither Maplin Electronic Supplies Ltd. nor RS Components Ltd, do so in their catalogues.

Address your letters for this column to "A Word in Edgeways", SHORT WAVE MAGAZINE, 34 High Street, Welwyn, Herts. AL6 9EQ.



## DRAKE EQUIPMENT

Digital Transceiver	499.96 D
P.S.U.	124.95 D
N. Blanker for TR-5	69.00 A
RCAT SCANNING RECEIVI	ERS
16 channels (h/held)	345.00 D
10 channels	144.90 D
50 channels	258.75 D
40 channels,AM.FM.	258.75 D
THINSCAN 4 ch. 2 Bands	87.29 C
THINSCAN 6 ch. 4 Bands	106.26 C
<b>BENCHER PRODUCTS</b>	
Paddle (black base)	35.84 C
Paddle (chrome base)	43.73 C
Paddle (gold plated)	92.00 C
Balun (Dipole) 3.5-30MHz	15.00 A
Balun (Beam) 14-30MHz	17.25 A
CW AUDIO EIL TER	57.50 B
	P.Š.U. N. Blanker for TR-5 <b>RCAT SCANNING RECEIVI</b> 16 channels (h/held) 10 channels 50 channels 40 channels.AM.FM. THINSCAN 4 ch. 2 Bands THINSCAN 6 ch. 4 Bands <b>BENCHER PRODUCTS</b> Paddle (black base) Paddle (chrome base) Paddle (gold plated) Balun (Dipole) 3.5-30MHz

Plus all our other goodies including: COLLINS, HY-GAIN, ICOM, JAYBEAM, YAESU, FASTFIT, DRAKE, TRIO, HUSTLER, G-WHIP, DATONG, ASTATIC, C.D.E., MICROWAVE MODULES, FDK, CONNECTORS, STRUMECH TOWERS.

Telex: 23718

30p in stamps for price list and details of Creditcharge Budget Account.



RADIO SHACK LTD. (Just around the corner from West Hampstead on Jubilee Line) 188 BROADHURST GARDENS, LONDON NW6 3AY Giro Account No. 5887151 Telephone: 01-6247174 Cables: Radio Shack, NW6



# UNION MILLS, ISLE OF MAN Tel: MAROWN (0624) 851277



PLEASE NOTE that all our Dual Gate MOSFET 2m pre-amp and Power/Pre-amps have always used the BF981.

### S.E.M. TRANZMATCH

S.E.M. TRANZMATCH The most VERSATILE Ant. Matching system. Will match from 15-5000 Ohms BALANCEO or UNBALANCEO at up to 1kW. Link coupled balun means no connection to the equipment which can cure TV1 both ways. SO239 and 4mm connectors for co-ax or wire feed. 160-10 metres TRANZMATCH £75.50, 80-10 metres £67.50. EZITUNE built in for £34 strate. (See below for details of EZITUNE). All ex stock. We sell many more with EZITUNE fitted.

3 WAY ANTENNA SWITCH 1Kw SO239s. Good to 2 metres. £15.00 Ex stock. Or 4th position to earth output £17.50. Ex-Stock.

S.E.M. 2 METRE TRANZMATCH. 5½ " x 2" , 3" deep. SO239s. £24.90 Ex stock. S.E.M. EZITUNE (with New Look)

Because no similar unit is made, its usefulness is not appreciated until you have used one.

We could not improve its performance, but we've improved its appearance.

We could not improve its performance, but we've improved its appearance. Clean up the bands by tuning up without transmitting. Connects in aerial lead, produces S9 + (1 – 170MHz) noise in receiver. Adjust A.T.U. or aerial for minimum noise. Youhavenow put an exact 500Hms into your transceiver. Fully protected, you can transmit through it, save your P.A. and stop QRM S0239s. £29.50 Ex stock. P.c.b. + instructions to fit in any A.T.U. £24.00 Ex stock.

NEW RF NOISE BRIDGE. Adjustable 0-1,000 Ohms 3" x 11/2 " x 2" only. SO239s, 1-170 MHz. £29.50 Ex stock

SENTINEL 2M LINEAR POWER/PRE-AMPLIFIERS Now feature either POWER AMP alone or PRE-AMP alone or both POWER AND PRE-AMP or STRAIGHT THROU when OFF. Plus a gain control on the PRE-AMP from 0 to 20dB. N.F. around 1dB with a neutralised strip line OUAL GATE MOSFET. (BF981).

Ultra LINEAR for all modes and R.F. or P.T.T. switched. 13.8V nominal supply. SO239

- SENTINEL 36 Twelve times power gain. 3W IN 36W OUT. 4 amps. Max. drive 5W. 6" x 2% " front panel, 4%" deep. £62.50 Ex stock.
   SENTINEL 50 Five times power gain. 10W IN 50W OUT. Max. drive 16W 6 amps. Same size as the Sentinel 35. £74.50 Ex stock.
   SENTINAL 100 Ten times power gain. 10W IN 100W OUT. Max. drive 16W. Size: 6% " x 4" front panel, 3% " deep. 12 amps. £115.00 Ex stock.

POWER SUPPLIES for our linears 6 amp £34.00. 12 amp £49.00.

SENTINEL AUTO 2 METRE or 4 METRE PRE-AMPLIFIER

400W P.E.P. power rating. Use on any mode. 12V 25mA. Sizes 1½ " x 2¼ " x 4" . £28.00 Ex stock.

PA5 Same specification as the Auto including 240V P.S.U. £33.00\*

SENTINAL STANDARD PRE-AMPLIFIER £ 15.00\* Ex stock

PA3. 1 cubic inch p.c.b. to fit inside your equipment. £10.00 Ex stock.

70cm versions of all these (except PA5) £4.00 extra. All ex stock.

S.E.M. AUDIO MULTIFILTER (improved appearance)

To improve ANY receiver on ANY mode. The most versatile filter available. Gives "passband" tuning, "variable selectivity" and one or two notches. Switched Hi-pass, Lo-pass, peak or notch. Selectivity from 2.5KHz to 2014z. Tunable from 2.5KHz to 250Hz. PLUS another notch available in any of the four switch positions which covers 10KHz to 100Hz. 12V supply. Sizes: 6" x 2% " front panel, 3% " deep, all for only £57.00 Ex stoc

SENTINEL AUTO H.F. WIDEBAND PRE-AMPLIFIER 2-40MHz, 15dB gain. Straight through when OFF, 9-12V. 2% " x 1½ " x 3". 200W through power. £19.55° Ex stock. SENTINEL STANDARD H.F. PRE-AMPLIFIER. No R.F. switching. £12.62\* Ex stock.

S.E.M. IAMBIC KEYER

The ultimate auto keyer using the CURTIS custom LSICMOS chip. Tune and sidetone Switching. £34.50 Ex stock. Twin paddle touch key. £12.50 Ex stock. S.E.M. VISA 80 METRE RECEIVER

Already a great success. If you want an 80 metre (3.5-3.8MHz) Rx. Only 2½ " x 6" x 3". 12 volt operation. I.W. o/p. This is for you. £45,00.

FREQ. CONVERTERS from 10KHz to 2 metres in stock

12 MONTHS COMPLETE GUARANTEE INCLUDING ALL TRANSISTORS.

Prices include VAT and delivery. C.W.O. or phone your credit card number for same

 Means Beiling Lee sockets, add £1.90 for SO239s or BNC sockets. Ring or write for
 Means Beiling Lee sockets, add £1.90 for SO239s or BNC sockets. Ring or write for more information. Place orders or request information on our Ansaphone at cheap rate

# ICS



# MBA-RO RTTY/ASCII/CW READER

Tune into a new world of H.F. data communication. Simply connect to the speaker output of your receiver to read Amateur and new agency transmissions on the MBA-RO's built-in 32 character fluorescent blue display. Entirely self-contained. Required only an external 12V D.C. power supply. All connectors and full instructions provided.

Add a new dimension to your hobby for

DEWSBURY

\* SPECIAL OFFER \*

CED DECTRONIC ADDITCATION

MORSE BRUDOT RSCII CONVERTER

# ONLY £198. inc. VAT & POSTAGE



**MBA-RC** 

ICS Electronics Ltd. PO Box 2 ARUNDEL West Sussex BN18 0NX England Phone: (024 365) 590

**G**4(

MBA-RC

32



VISA

# RTTY WITH A MORSE KEY?????

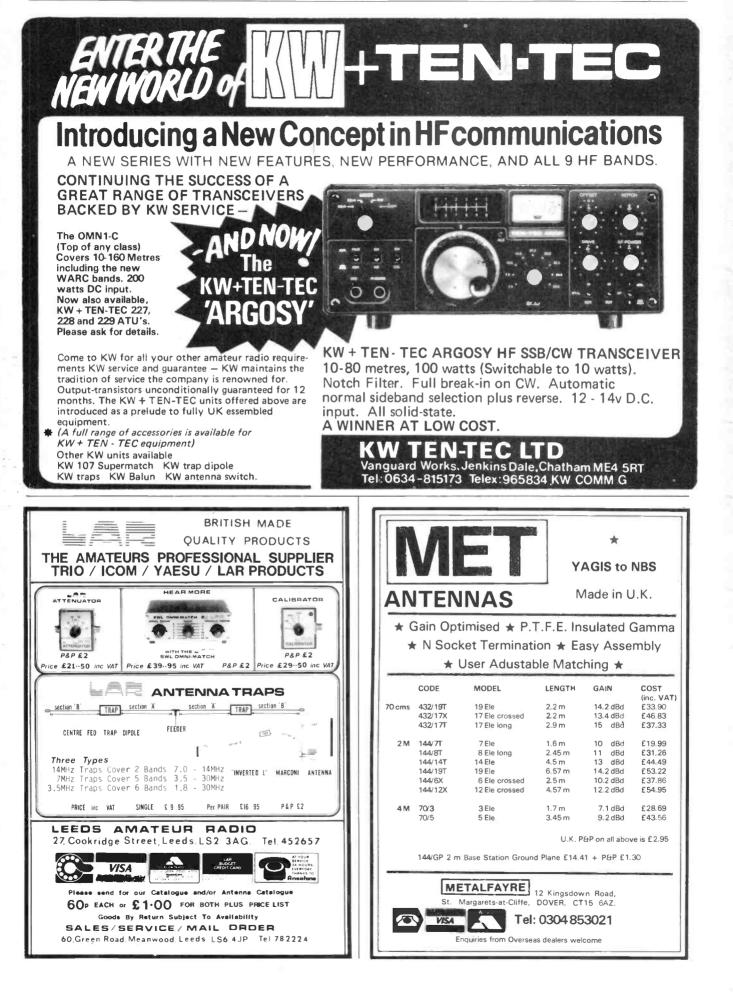
The new model MBA-RC (Morse, Baudot, ASCII Reader/Code Converter) represents another significant breakthrough in data communications equipment from Advanced Electronic Applications, Inc. The MBA-RC is actually several sophisticated devices all wrapped up in one package.


The unit performs as a full function decoder and display unit for Morse, Baudot (teletype) and ASCII (teletype/computer) coded signals. The MBA-RC operates directly from the audio output of any stable communications receiver, with no other accessories necessary except a 12 VDC source. The MBA-RC also encompasses a feature-packed Morse, Baudot and ASCII encoder and code converter. The unit will perform serial to parallel and parallel to serial code conversions as well as crossmode conversions. All the necessary analog processing and tone generation for two way contacts in any of the MBA codes is included in the standard unit.

PRICE: £375.00 inc. VAT +  $\pounds 2p + p$ : SAE for further details of this and other AEA products.

Dewsbury Electronics, 176 Lower High Street, Stourbridge, West Midlands. Telephone: Stourbridge (0384) 390063. Closed Thursday. Licensed credit brokers.

September, 1983





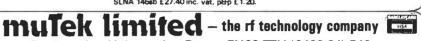
Pictured left with its companion ATCS 144s controller is the GFBA 144e high performance 'masthead' preamplifier for the 144-148 MHz amateur band. It is unique in using a noiseless' negative feedback circuit (the result of several months research at muTek) around a MGF 1202 gastet — resulting in a combination of very low noise figure (typically <0.9dB) with quite outstanding large signal performance (the input third order intercept point is typically around + 14dBmI). Through power handling in the transmit mode is 1kW pep (500W carrier) for vswr's of <1.1 1 and 500W pep (300W carrier) for vswr = 2.01. The companion ATCS 144s aware of!) currently in use.

Need more information? - then an sae or 'phone call will do the trick GFBA 144e (incl. ATCS 144s) £ 129.90 inc. vat, p&p £2.50.

At the other end of the range (but manufactured with no less attention to detail) is our SLNA 145sb Transceiver Optimised Preamplifier for the popular FT290transceiver. Fitting in the location occupied by the tone squelch unit in some foreign models this preamplifier will ensure an externally noise limited receiver. The use of an on-board antenna relay and the provision of a variable output attenuator allow this level of sensitivity to be obtained with a minimum of strong-signal performance degradation. The excellent bandpass filtering incorporated in this design also results in venume of actory signal performance degraadoor many of the breakthrough from aircraft band will eliminate much of the breakthrough from aircraft band which seems to plague some people. The SLNA 145sb is supplied complete with step-by-step fitting instructions and a high-quality cable kit to simplify installation. It's not difficult to do but if you'd rather not attempt fitting yourself please contact Amateur Radio Exchange who are offering a fitting

service

SLNA 145sb £27.40 inc. vat, pErp £1.20.



Bradworthy, Holsworthy, Devon EX22 7TU (0409 24) 543

**ELECTRONIC** SERVICES 2 ALEXANDER DRIVE, HESWALL, WIRRAL, MERSEYSIDE., L61 6XT Telephone: 051 342 4443 Telex: 627371

Actes

### PRICES EXCLUDE VAT - U.K. CUSTOMERS PLEASE ADD 15% VAT

CRYSTALS MANUFACTURED TO ORDER TO AMATEUR SPECIFICATION					
6to 9.999 kHz HC13/U £32.80	1.5 to 2.59MHz (fund) HC6/U	£5.36			
10 to 19.99kHzHC13/U £31.00	2.6 to 21 MHz (fund) HC6/U	£4.87			
20to 29.99kHz HC13/U £23.08	3.4 to 3.99 MHz (fund) HC 18& 25/U	£6.75			
30 to 59.99 kHz HC 13/U £21.73	4 to 5.99 MHz (fund) HC18 & 25/U	£5.36			
60 to 79.99 kHz HC13/U £15.69	6to 21MHz (fund) HC6, 18& 25/U	£4.87			
80to 99.99kHzHC13/U £13.08	21 to 25 MHz (fund) HC6, 18& 25/U	£7.31			
100to 149.9kHz HC13/U£11.32	25 to 28MHz (fund) HC6, 18& 25/U	£9.00			
150to 159.9kHzHC6/U £11.32	18to 63MHz (30/T) HC6, 18& 25/U	£4.87			
160to 399.9 kHz HC6/U £7.83	60 to 105MHz (50/T) HC6, 18& 25/U	£5.61			
400to 499.9 kHz HC6/U £7.00	105 to 125 MHz (50/T) HC18& 25/U	£8.44			
500to 799.9 kHz HC6/U £7.83	125 to 147MHz (70/T) HC18& 25/U	£11.25			
800 to 999.9 kHz HC6/U £11.01	147 to 175 MHz (90/T) HC18& 25/U	£12.66			
1.0to 1.499 MHz HC6/U £11.25	175 to 250 MHz (90/T) HC 18& 25/U	£13.50			

TOLERANCES: Up to 800kHz — Total tolerances =  $\pm$  100pm 0°C to + 70°C. Over 800kHz — Adj. tol. =  $\pm$  20ppm, Temp. tol. =  $\pm$  30ppm — 10°C to 60°C. Unless otherwise specified, fundamentals will be supplied to 30pf circuit conditions and

overtones to series resonance. DELIVERY: 1MHz to 105MHz – 4/6 weeks, other frequencies – 6/8 weeks. Prices shown are for "one off" to our standad amateur specifications, closer tolerances are available. Please send us details of your requirements.

### COMMERCIAL AND PROFESSIONAL CRYSTALS

**NEW FASTER SERVICE** 

We are now supplying crystals to most commercial and MIL specifications in the range We are now supplying crystals to most commercial and MIL specifications in the range 1MHz to 60MHz ordered in small quantities within 2/s weeks AT NO EXTRA CHARGE. We also have even faster EXPRESS SERVICE for that very urgent order. We can also supply crystals for commercial applications e.g. Microprocessor, TV, etc., at very competitive prices. Let us know your needs and we will send you a quote by return, alternatively telephone or telex our Sales Engineer Mr. Norcliffe who is normally available in the office for technical enquiries between 4.30 and 6.30 p.m.

### DOUBLE BALANCED MIXER

We are now stocking two new double balance mixers which are pin compatible with both the MD 108 we used to stock and also the SBL 1, but have much superior specifications covering 500 kHz to 500 MHz. The M8 is hermetically sealed @ £7.83. The M 18 is non hermetically sealed @ £6.09.

4 METRE, 2 METRE AND 70 CENTIMETRE STOCK CRYSTALS We stock crystals for 70.26MHz on 4m. On 2m we stock R0thru R8and S18thru S24. For 70cm we have RB0 thru R815 plus SU18 & SU20. For full details of the above stock crystals plus details of our Converter, Marker and Alternative IF crystals, crystal sockets and our AERIAL RANGE see August, 1983 Short Wave Magazine page 294 or send SAE to the above address



QUARTZ CRYSTALS							
	STOCK CRYSTALS			MA	DE TO ORDER		
	STOCK SITURES		FUNDAMENTALS			OVERTONES	
CRYSTALS FOR 2 METRES			FREQUENCY RANGE	PRICE	0.00	FREQUENCY RANGE	PRICE
	DNECRYSTAL	£1.74 WHEN 2OR MORE PURCHASED	6 TO 30kHz 30 TO 80kHz	£23.00 £15.00	3rd OVT 5th OVT	21.00 TO 65.00MHz 60.00 TO 110.0MHz	£4.55 £5.10
TX CRYSTALS	RX CRYSTALS	CHANNELS IN STOCK	00 20 450 45	£ 10.50	5th OVT	110.00 TO 125.0MHz	£7.00
HC6/U 4 & 8 MHz 30PF	44 MHz SERIES RES	ROTO R7, S11, S20TO S23	160 TO 999kHz	£7.00	5th, 7th &	125.00 TO 150.0MHz	£8.00
HC25/U 12 MHz 30 & 40PF HC25/U 18 MHz 25 & 20PF	44 MHz SERIES RES 14/15 MHz 20 6 30 PF	ROTO R7, S8 TO S23 ROTO R7, S8 TO S23	1 TO 1.5MHz	£ 10.75	9th OVT	150.00 TO 250.00MHz	£9.50
4 METRE CRYSTALS FOR 70.26 in		101010, 3010 325	1.5 TO 2.5MHz	£5.00			
TX 8,78250 RX 29,7800 6,7466			2.5 TO 4.0MHz	£4.75		0 TO 125.0MHz 2 TO 3 weeks	
70CM CRYSTALS £5,00/pr or £2,5	0 each		4 TO 21MHz	£4.55		0 TO 2.0MHz 3TO 4 weeks	
For Pye PF1 PF2 & PF70 series. Wo	od & Oouglas and FDK Multi UII		21 TO 25MHz	£6.50	. 0	ther frequencies 6 TO 8 weeks	
SU8 (433.2) RBO RB2 RB4 RB6 F ALSO for Multi U11 SU12 SU16 S	RE10 RE11 RE13 RE14 RE15.		25 TO 30MHz	£8.50			
CONVERTER CRYSTALS IN HC18/				ndamentals v	vill be supplied	for 30pf load capacitance and overton	es for series
22,000 38,666 70,000 96,000 10			resonant operation.		0050000	else HC25/U supplied for XTLS a	26.614
FREQUENCY STANDARDS £2.75	ach		HOLDERS: PLEASE SPECIFT HC13/U 6-200kHz HC6/U & HC3				Dove Jivinz
IN HC13 100 kHz	159kHz 1000kHz 3.50MHz	5.00MHz 10.00MHz 10.700 MHz				uency/spec. or bulk purchases of mixed	fraguadaian
	155kHz 1000kHz 3.50MHz 00MHz 10.70MHz 48.00MHz		We supply stals for use in U.K. I		its to same neu	loency/spec. of bolk purchases of mixed	requencies.
TONEBURST, I.F. & MPU CRYSTA		100.001112			atebre vevilet	ompetitive prices. Please send for list stat	ing interests
7, 168 MHz (for 1750 kHz Tone). 1	0.245 MHz (for 10.7 I.F.)					urcharge for each XTAL. Days refer to w	
3.2768 4.000 5.06888			4 days + £12. 6 days + £7.				orking days.
YAESU CRYSTALS for FT101's FT Many available ex stock. (A list is a	SU1, etc. £4.00 each	E)	CRYSTAL SOCKETS HC6 & HC				
	addressed envelope with ALL er		TERMS: Cash with order post in				
A starry	addressed envelope with ALC of				incland. Oneque		
	101 1	ALL PRICES ARE EX.	VAT. PLEASE ADD 15%	.O. Box 1	Telephor	ne: 01-690 4889 24Hr Ansatone: Erith (	032240 30830
	rtSLab MARKETIN	GLTD		rith	T	elex: 8813271 GECOMS G (Attention	QUARTSLAB

Erith Kent DA8 1LH

# **TONY JOHNSON** G40GP For feeder spacers. baluns and A.T.U's Tel. Tony on 069527948

# FOR THE BEST IN AMATEUR RADIO **116 DARLINGTON STREET EAST.** WIGAN. LANCASHIRE.

# **AMPLE PARKING FACILITIES**

Dear Fellow Amateurs and S.W.L's,

Are you fed up with not hearing good signals on L.F., namely 160-80 and 40, because of all the noise, etc. Well, this is where we can help. Why not use open feeder (balanced)? Too much hastle, too heavy!!! Not any more.

Have you not tried the revolutionary, unique, clip on feeder spacer which can be fitted in seconds? You can make 80 foot of feeder in minutes at a cost of only £10.00 for a packet of twenty. Not only that, you get a bonus - two spacers double for your end insulators and one for the centre tee piece. Send P.O. or cheque for £10.00 + 99p postage and packaging and all our

other technical information We also make baluns and A.T.U's for the S.W.L., O.R.P. amateur or Q.R.O.

YOUR RADIO AMATEURS

**EXAM SUCCESS** 

Study at home – pass first time with

amateur, aerials, etc.

# For Yaesu, H.F. and V.H.F. P.S.U. accessories Tel. Jack on 0942497609

New 2 metre tranceivers and H.F. transceivers, power supplies and all accessories, aerial wire, etc.

For all information on feeders, aerials, A.T.U's, baluns, etc., etc., please send P.O. for 85p to:-


116, Darlington Street East, Wigan

Lancs. We can supply most of your needs, so why not ring either Jack on 0942 497609 for transceivers or Tony on 0695 27948 for feeders and aerials. ′73s

G3LRB and G4OGP JACK TONY

September, 1983

**G3LRB** 



# R. T. & I. ELECTRONICS LTD.

Ashville Old Hall, Ashville Road, London E11 4DX Tel. 01-539 4986

Nearest Station: Levtonstone (Central Line)

We are MAIN DISTRIBUTORS for AVO, MEGGER, TAYLOR and SULLIVAN INSTRUMENTS

CULLY OVERHALLED COLURNAENT

FULLY OVERHAULED EQUIPMENT		
EDDYSTONE 830/7. RECEIVER	00	
EDDYSTONE 880/2. RECEIVER£420.0		
EDDYSTONE 840A, RECEIVER£100.0	00	
EDDYSTONE 1001. RECEIVER	50	
KW 201. AMATEUR B.S. RECEIVER£158.4	õί	
KW VESPA TRANSMITTER	റി	
HAMMARLUND. SP600. RECEIVER	<u>∞</u>	
RACAL RA 17. RECEIVER	<i>"</i>	
NEW EQUIPMENT		
TRIO R-300 Receiver£ 193.		
YAESU FRG-7700 Receiver£335.0	00	
YAESU FRG-7700M Receiver£399.	00	
AVO & MEGGER EQUIPMENT (A Few Examples)		
AVO Digital Multimeter Model DA211£82.	12	
AVO Digital Multimeter Model DA212£114.		
AVO Digital Multimeter Model DA212	20	
AVO Digital Multimeter Model DA 117 Auto Range£ 186.		
AVO Digital Multimeter Model DA 117 Auto hange	76	
Taylor Analogue Multimeter Model 131£26.		
Taylor Analogue Multimeter Model 132£34.	31	
Cases for AVO, TAYLOR & MEGGER instruments in stock. Send for Details.		
We also repair all types of instruments. Trade and Educational enquiries invited.		

SINCLAIR PDM35 Pocket Digital Multimeter.....£309

BROWNS TYPE F HEADPHONES, 4K, 2K & 15ohms £29.95 per pair. RUBBER EARPADS 3.26 per pair

CROTECH OSCILLOSCOPES IN STOCK. TMK METERS: Model TP10S, £27.16. Model 500TU-B, £48.66. Model TW20CB, £54.68. Model TP5SN, £31.59. Model 700, £94.20. Also in stock Leather Cases for above. Model 700B, £ 101.48. Full details on request.

In present conditions we regret that all prices are subject to alteration without notice. ALL PRICES INCLUDE VAT AND CARRIAGE. Terms: C.W.O., Approved Monthly Accounts, Part Exchange. Special facilities for export

HOURS - 9.30 am - 5.30 pm MON.-FRI. CLOSED SATURDAYS



# ("SITUATIONS" AND "TRADE")

25p per word, minimum charge £3.00. No series discount. All charges payable with order. Insertions of radio interest only accepted. Add 50 per cent for Bold Face (Heavy Type). No responsibility accepted for transcription errors. Box Numbers 40p extra. Send copy, with remittance, to the Classified Dept., Short Wave Magazine Ltd., 34 High Street, Welwyn, Herts. AL6 9EQ.

Copy must be received by September 15th to be sure of inclusion in the October issue.

# TRADE

Anti-QRN, anti-TVI, kill electrisical interference. G2DYM's trap-dipoles do; Tx-ing, SWL-ing. Send s.a.e. for data.—G2DYM, Uplowman, Tiverton, Devon. (Tel: 03986-215).

New amateur radio/electronic component shop now open, serving the West Country: AVCOMM LIMITED, 25 Northload Street, Glastonbury, Somerset BA6 9HB (tel: 0458-33145). Special offers: BF981 MOSFET, 85p; 3SK88 MOSFET, 90p; 2SK19 FET, 45p. BLW29 RF power: 1.5W in for 20W out, 12v., 145 MHz, £5. BLW31 RF power: 2.5W in for 30W out, 12v., 145 MHz, £6. All plus VAT and 40p post/packing. Many items stocked, please send large s.a.e. for lists.

**Tuition:** Gain invaluable experience with "Questions & Answers", the new publication for R.A.E. students, £2.75. Available from Peter Bubb (Tuition), 58 Greenacres, Bath BA1 4NR. Send s.a.e. for details.

Course for City & Guilds, Radio Amateur's Examination. Pass this important examination and obtain your licence, with an RRC Home Study Course. For details of this and other courses (GCE, Career and professional examinations, etc.) write or phone: THE RAPID RESULTS COLLEGE, Dept. JV4, Tuition House, London SW194DS. Tel: 01-947 7272 (9 a.m. to 5 p.m.) or use our 24-hour Recordacall Service, 01-946 1102 quoting Dept. JV4.

October issue: due to appear Friday, September 30th. Single copies at 85p post paid will be sent by first-class mail for orders received by Wednesday, September 28th, as available.—Circulation Dept., Short Wave Magazine, 34 High Street, Welwyn, Herts, AL6 9EQ.

**QSL** cards. Sample pack and price list forwarded on receipt of 24p stamp.—**Derwent Press**, 69 Langstone Drive, Exmouth, Devon EX8 4HZ.

Advertising used equipment is fast and easy with List-A-Rig. Send £1 for every 40 words or less, for immediate entry. For a copy of the latest list send two first-class stamps.—G3RCQ, 65 Cecil Avenue, Hornchurch, Essex.

Aerial wire, 14 s.w.g. hard-drawn copper, 70ft. coils, £5.50; 140-ft., £8.90 (inc. VAT and postage). Amidon toroidal cores, TVI/AFI ferrite rings. Send s.a.e. for lists. Business hours: 9.30-5.00 Tues-Sat.—SMC/TMP Electronics, Unit 27, Pinfold Workshop, Buckley, Clwyd CH7 3PL.

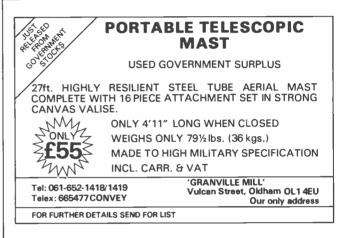
Ham holiday in Sri Lanka. Write to Spangles Travels, 84 Templers Road, Mount Lavinia, Sri Lanka. (Tel: 010 941 713437).

CALL SIGN LAPEL BADGES Professionally engraved, by return of post, £1.50 cash with order/state name and callsign).—AYLMER-KELLY (S), 2 Pickwick Road, Corsham, Wilts. SN12 9BJ.

New! Scientifically prepared courses to get you through the R.A.E. examination.—Ring 01-346 8597 for free booklet.

**Personalised QSL's 1000 for £13.75,** 5000 for £46.20. Jumbologs available, send s.a.e. for samples.—**Printshop**, 89 Derwent Street, Consett DH8 8LT.

AMA	TEUR RAD	IO EQUIPME	INT IN THE	SOUTHWEST
VAESU YAESU	SU APPOIN	TED AGENTS	FOR	
FT ONE	FT 780R	FT 708	IC 2E	IC 720
FT 980	FT480R	FT 230	IC 4E	IC 730
FT 102	FT 290R	FT 730	IC 25E	IC 740
FT 77	FT 790R	FRG 7700	IC 45E	IC 290E*
FT 726	FT 208		IC 251E	IC 290H
		dels normally alwa		IC RX70
	wer, Himound, Sh	ave Modules, Mute ure, Tono, Toyoar : Jaybeam, T.E.T. I	nd SEM.	Hansen, Hamptron,
		CO — CW/RTTY/ F Imy Loads, Rotato		
	RSGB	Publications - SA	MS, ARRL.	
	ACCESS - I	NSTANT CREDIT	- BARCLAYCA	RD
Conta	ct or visit — New	showroom now op	en - Mail Order	on all items.
REG		RD &		LTD.
GEORG	E STREET,	AXMINST	ER, DEVO	NEX 13 5DP Rodney G6LUJ
Reg G2BSW	Telep	ohone (029)	7) 33163	Rodney G6LUJ



{	CALL BOOKS
	NATIONAL: AMATEUR CALL BOOKS (1983)
	ign (''DX'') Listings
	Listings£15.50
<b>X</b> U.K. C	allbook, 1983 Edn. (RSGB) £5.25
3	MAPS
	RT WAVE MAGAZINE" DX ZONE MAP
2	EAT CIRCLE) in colour. New 10th edition £4.35
	EUR RADIO MAP OF WORLD Mercator Projection — h DX Information — in colour. Latest 15th editon £1.10
3	AMATEUR MAP OF THE U.S.A. AND NORTH
	<b>RICA</b> State Boundaries and Prefixes, size 24" x 30",
	er. Latest 7th edition
	AMATEUR'S WORLD ATLAS In booklet form,
	cator projection, for desk use. Gives Zones and ixes. Latest 12th edition £2.20
<b>}</b>	
2	LOG BOOKS
	eur Radio Logbook
	ving Station Log£2.70 b Logbook£1.30
<b>\</b>	(The above prices include postage and packing)
8	Available from:
\$	
3	Publications Dept.
5	Short Wave Magazine
\$	34 High Street, Welwyn, Herts. AL6 9EQ
3	Tel: Welwyn (043871) 5206/7
5	(Counter Service, 9.30-5.00 Mon. to Fri.) (Giro A/c No. 547 6151)
S	



Space donated by SHORT WAVE MAGAZINE LTD

**G2VF** Inventor and proprietor of Patent for **VARIABLE HIGH FREQUENCY FRAME ANTENNA** wishes all Hams and SWL's to benefit from his invention and offers circuit and full assembly details for the modest sum of £5. A Do-It-Yourself project. Components required to be found in most Ham shacks. Most expensive components, two variable tuning capacitors. Antenna twenty-one inches square, mounts on top of control box, fully rotatable from operating position, tunable all the way 80to 10metres there being only one inductance. SWR One to One 40, 15 and 10 and One Point Five to One 80 and 20. R9on CW from JA, W areas 0to 9, VE 1 to 6 and all Europe. Ninety awards obtained with frame. Maximum power 100 watts. Ideal for flat dwellers.

Cheques or Money Orders to: --F. G. Rylands, 39 Parkside Avenue Millbrook, Southampton SO1 9AF

**NEW H100 50** $\Omega$  **COAX** has half the loss of UR67 yet is about the same size and takes normal connectors — 80p per M (post 5p/m) — Quantity discounts. Send SAE for full data and sample.

**Other High Quality Cables** 

UR43, 50 ohm, 20p per metre (post 3p/m) UR70, 50 ohm, stranded conductor, 20p per m (3p/m) UR70, 75 ohm 5mm dia, 20p per m (5p/m) All prices AG 174U Miniature coax 50 ohm 25p per m. (1p/m) LOW LOSS UHF TV FEEDER, 20p per m (3p/m) 75 ohm DOUBLE SCREENED 8mm dia COAX, 25p per m (4p/m) 300 ohm TVIN RIBBON FEEDER, 12p per m (2p/m) 75 ohm TWIN FEEDER, 18p per m (2p/m) 14 SWG HD COPPER AERIAL WIRE, 20p per m (2½ p/m) STRONG PVC COVERED AERIAL WIRE, 6p per m (2½ p/m)

ALLUNIRADIO CABLES ARE TO BS2316 SAE for LISTS or Sample of any of above W. H. Westlake, G8MWW, Clawton, Holsworthy, Devon

# MORSE MADE EASY BY THE RHYTHM METHOD! FACT NOT FICTION • No expensive equipment required only a turntable

If you start RIGHT you will be reading amateur and commercial Morse within a month. (Most students take about three weeks). That's why after 25 YEARS we still use three scientifically prepared special records with which you cannot fail to learn the MORSE RHYTHM automatically. It's as easy as earning a tune. 18w.p.m. in 4 weeks guaranteed. Complete course comprising 2x 12" + 1 x 7" multi-speed records + books & U.K. p.p. £7.00. Overseas, sufficient for 750 gms.). Despatch by return from: – S. Bennett, G3HSC, (Box 14), 45 Green Lane, Purley, Surrey CR2 3PO. 01-660 2866.



Data Sheets, Large 23p S.A.E. Aerial Guide 75p G2DYM, UPLOWMAN, TIVERTON, DEVON Callers Welcome By Appointment Tel: 03986 215

# **READERS ADVERTISEMENTS**

10p per word, minimum charge £1.50 payable with order. Add 25 per cent for Bold Face (Heavy Type). Please write clearly, using full punctuation and recognised abbreviations. No responsibility accepted for transcription errors. Box numbers 40p extra. Send copy, with remittance, to the Classified Dept., Short Wave Magazine Ltd., 34 High Street, Welwyn, Herts. AL6 9EQ.

Copy must be received by September 15th to be sure of inclusion in the October issue.

# **READERS**

For Sale: Racal RA-17 receiver, coverage 0-32 MHz, £120. — Ring Laidlaw, Wakefield 897308.

Selling: National RF-3100 32-band digital receiver, mains/battery, £125. — Ring Matthews, Newcastle-upon-Tyne 677877.

Sale: Eddystone 880/2 high-stability receiver, coverage 0.5-30 MHz, 30 bands, excellent condition, £200. *Wanted:* Transmatch ATU. — Ring Redway, G4TRA, 0793-613221 (day), 0454-775988 (evenings).

Sale: Microwave Modules MMT144/28 2-metre transverter, £65. Tech TE-22D audio generator, £30. Heathkit AV-3U AC valve voltmeter, measures any type of AC voltage, range 10 Hz to 400 kHz, £30. High-impendance microphone, on stand, £8. All items plus postage. — Michaelson, G3RDG, QTHR. (Tel: 01-455 8831).

For Sale: Trio TS-120V transceiver, £255. Yaesu FT-290 2m. transceiver, complete with charger, nicads, mobile mount and <sup>1</sup>/<sub>8</sub>-whip aerial, £220. — Ring Bayliss, G4FJJ, 021-561 1031.

Selling: Kenwood TS-830M, mint, 5 months old, £525. Owner going overseas. — Ring Quantick, G3UGL, Bedford (0234) 750050.

For Sale: Collins 651S-1 receiver, nearly new, full documentation, only serious enquiries please. — Ring 0628-30920.

Selling: FT-480R, with 2m. gutter-mount  $\frac{1}{6}$ -whip and 2m. 5-element beam, ideal for new G6, the lot for £375. — Ring Roberts, G4PIA, 0922-682393.

Sell or Exchange: Nems-Clarke Rx with frequency extension unit, 60-450 MHz, £120. Canadian No. 58 Set and PSU, £15. Collins HF monitor head with frequency displays, £20. Ultrasonoscope monitor 'scope, £25. Would exchange any of the above for HF mobile or solid-state RTTY equipment. — Ring McCallum, G6LEJ, 0733-231639.

Sale: Trio R-1000 receiver, little used, original packing, etc., £195 or near offer. — Ring Hatton, G4SLT, Reading 478729.

Shack Clearance: Everything must go, so first sensible offer secures. Receivers, very high power amplifier components, VHF miscellany, you name it and I've probably got it somewhere. Too much to list so telephone evenings to make a bid. — Ring 03543-3508 (Chatteris, Cambs.).

For Sale: Hygain 18-ATV/WB vertical antenna, £25. Approximately 90 metres UR-67 coax, £25. Both items plus carriage. — Michaelson, G3RDG, QTHR. (Tel: 01-455 8831). Sale: Eddystone 940 Rx, re-valved, fitted plinth speaker, excellent condition, with manual, £195 carriage extra. (Surrey). - Box No. 5792, Short Wave Magazine, 34 High Street, Welwyn, Herts. AL6 9EQ.

Selling: Icom IC-25E 2-metre 25-watt mobile transceiver, still under guarantee, complete, mint, £200. Also Koyo 11-band receiver, £40. — Ring Blythe, St. Austell (0726) 65340.

For Sale: R.512 air-band VHF scanning receiver, 8 channels, automatic or manual, as new, with outdoor antenna, £60. - Ring Lincoln 684081.

Selling: Datong FL2, unused, boxed with paperwork, £75. Yaesu ATU, £35. Datong Morse Tutor with key, £50. - Ring Baines, Amesbury 22157 evenings.

For Sale: KW-77 receiver manual with review, £3. Viceroy Mk. II transmitter manual, £3. SSB transmitter working 160m. (see "Short Wave Magazine", Nov. 1966), 6146 PA, 10 watts p.e.p. output, valved, with VFO and data, suit enthusiast, £25. Maintenance manual for FT-101 to EE/EX, £7. - Edwards, G3MBL, OTHR. (Tel: 01-445 4321).

Sale: 2m. receiving station: SR-9 with 9 crystals, PSU, Slim-Jim and pre-amp., £60. — Ring Mike, 0625-876952.

Selling: Yaesu FRG-7, boxed, mint condition, £120. Also Arac 102 2/10m. Rx., £40. - Ring Dave Austin, 0742-644632.

October issue: due to appear Friday, September 30th. Single copies at 85p post paid will be sent by first-class mail for orders received by Wednesday, September 28th, as available. Circulation Dept., Short Wave Magazine, 34 High Street, Welwyn, Herts. AL6 9EQ.

For Sale: Yaesu FT-DX401, 80-10m. with ext., 560 watts p.e.p., good condition, £250 or near offer. Also Realistic DX-200 communications receiver, coverage 150 kHz to 30 MHz, as new, £85. — Ring John, Troon (0292) 314081.

Sale: FT-480R 2m. multimode, will deliver 50-mile radius of Cardiff. — Ring Davies, GW8UCQ, Blackwood (0495) 227550.

For Sale: 10-metre, 4-element beam antenna and rotator, very good condition,  $\pounds75.$  — Ring Derby 557705.

Selling: Collins TCS transmitter (less tank coil), two Collins receivers (one working), home-made 600/220v. power supply unit. What offers? - Taylor, 25 Rectory Place, Loughborough, Leics.

For Sale: R-444 search receiver, £45. Tuners available, 36 MHz to 12 GHz. Plessey receiver, £45. BC-312, £45. HRO spares. Valves, Eimac 7609's and 2C39A's, £3. - Wright, 249 Sandy Lane, Hindley, Wigan. (Tel: Wigan 55948).

Offering: Hammarlund HQ-180AX general coverage receiver, commercial performance standard. - Ring Edge, Bognor Regis 824539, evenings.

Sale: Icom IC-730 transceiver, Yaesu FRG-7700(M) communications receiver complete with three matching units. All as new. Reasonable offers invited, in writing please. -Kenneford, G3MIN, QTHR (Shoreham, Sussex).

For Sale: Sommerkamp 788DX, 26 to 30 MHz, mint, boxed, £235. Avanti PDL-II antenna, £35. K40 mag. mount antenna, £15. — Ring Redditch (0527) 25928.

### **SAMSON ETM-8C** NEW! MEMORY KEYER

 8 memories leach one will store approx. 50 Morae characters) — can run once only, or repeat continuously.
 Easy chaining of memory texts to build up longer message sequences.
 Keypad control of memories, REPEAT, & key-down TUNE functions.
 Speeds 8-50 wpm, self-completing, variable (weighting) ratio.
 Normal or squeeze keying with the well-known built in Samson fully-adjustable precision twin paddle unit.
 Uaes 4 AA betteries: only 1 µA idling current — Why switch off?
 Keys tx by reed relay or transistor.
 8 Gidetone oscillator.
 Complete C-MOS keys for controls on one PCB (ICs in sockets).
 New style case, 4½ "W x 2" H x 6% "D. ETM-8C, £124.95. ETM-3C C-MOS KEYER. Used worldwide for years by Pro. & Amateur stations. Fully-adjustable Samson twin paddles built in for normal or squeeze keying. 8-50 wpm. Relay or transistor keying. Sidetone. 1µA idling current (uses 4 AA batts.). ETM-3C, £68.86. JUNKER PRECISION HAND KEY. Still going strong after 50 years in professi Front & back contacts, fully adjustable. Hinged cover. Free-standing, £41.65. ssional use.

All prices INCLUDE delivery UK and 15% VAT. Please send a stamp with enquiries. SPACEMARK LTD.

Thornfield House, Delamer Road, Altrincham, Cheshire. (Tel: 061-928 8458)

J. BIRKETT 13 THE STRAIT, LINCOLN, LN2 JJF. Phone. 20767 LOW CONSUMPTION 200mW AUDIO AMPLIFIERS 10 Lead TO5 Case. With circuit at 50p each. TRANSFORMERS 240 Volt input, 15-0-15 Volt 1 Amp @ £1.60 (PBP 35p). 20 ASSORTED TANTALUM CAPACITORS for 85p. 20 SILVER MICA CAPACITORS assorted @ 500. 100 MINIATUE SILICON DIODES Lika 1N4148 @ 600. 5 VHF TRANSMIT-RECEIVE PIN DIODES for 600. VHF R.F. WIRE ENDED CHOKES 10.H., 4.7U.H., 10U.H. 47U.H., All at 10p, 100mH @ VHF R.F. WIRE ENDED CHORES 10.11, and 10.11 20p. POWER FETS VK 10KM @ 50p. VHF FETS SILICONEX J304 @ 6 for £1, J230 @ 20p each. GENERAL PURPOSE MICROWAVE TRANSISTOR NPN, FT4GHz, 18 Volt, 50mW at 2GHz @ £1.95. MIDGET CERAMIC ROTARY SWITCHES 2 Pole 5 Way 4 Bank @ £1.50. MIDGET CERAMIC ROTARY SWITCHES 2POIE 5W39 4 Bank @ 1.50. ITT PMT CAPACITORS S0.1/uf 400.vw. 6 for 25b, 0.1/uf 100.vw. @ 5p each. POWER TRANSISTOR SDI7608, 80V, 10Amp, 117W, 60MHz, T03 @ 75p. 25 FERRANTI ZTX 108 (BC108) for 60p. VARIABLE CAPACITORS 5pf @ 85p, 10+10+20pf @ £1.15, 150+100pf @ £1.30, 125+125pf @ £1.40, 208+176pf @ £1.40, 250+150pf @ £1.15, 350+150pf @ £1.30, 500+500pf. Small @ £1.50, Pre-Set Butterfly 25+25pf @ 50p. POWER TRANSISTORS BDY 57, 120V, 25 Amp @ £1.30. WOOD ADD COLLOS KUTS AVAILABLE TO CALLERS WOOD AND DOUGLAS KITS AVAILABLE TO CALLERS. Please add 30p for post and packing, unless otherwise stated. Orders over £3 post free.

# RADIO AMATEUR PREFIX-COUNTRY-ZONE LIST

published by GEOFF WATTS

Editor of "DX News-Sheet" 1962-82 The List you have always needed, the list that gives you everything, and all on one line! For each country: -a, its DXCC ''status''

- e. the continent
  - f. the "CQ" Zone No. g. the ITU Zone No.
- c. the special prefixes d. the ITU callsign block allocation

b. the normal prefix

Full information on Antarctic stations, USSR Klub-statipns, obsolete prefixes used during the past 10 years, and much more

The List can be kept always up-to-date because ample space has been provided for adding every new prefix, each new ITU allocation, etc. Everything arranged alphabetically and numerically in order of prefix. Ideal

for Contest operators and SWL's. Tell your Club-members about it. Order an extra copy for that overseas friend. 15 pages. Price 75p (UK), overseas (air mail) \$2.00 or 5 IRCs.

**GEOFF WATTS** 62 BELMORE ROAD, NORWICH NR7 OPU, ENGLAND



New fast service for C.W.O only (state holder style). Clock oscillators for microprocessors in stock from £9.30.

> McKnight Crystal Co Ltd, Hardley Industrial Estate Hythe, Southampton SO4 6ZY Tel. 0703 848961

ALL VALVES & TRANSISTORS

Call or phone for a most courteous quotation 01-749 3934

We are one of the largest stockists of valves etc. in the U.K.

COLOMOR ELECTRONICS LTD. 170 GOLDHAWK ROAD

# THE SHORT WAVE MAGAZINE



### 

# **Technical Books and Manuals**

# (ENGLISH AND AMERICAN)

# **AERIAL INFORMATION**

AERIAL INFORMATION	CA EE
Antenna Handbook (Orrand Cowan) Practical Aerial Handbook, 2nd Edition (King) Beam Antenna Handbook. Cubical Quad Antennae. 2nd Edition. Simple Low Cost Wire Antennas, by Orr. Aerial Projects (Penfold) 73Dipole and Long-Wire Antennas (E. M. Noll) Antenna Book (ARRL) <i>new 14th Edition</i> The (ARRL) Antenna Anthology Two-metre Antenna Handbook, F. C. Judd G2BCX HF Antennas for All Locations (RSGB),	£4.55 £9.95 £4.35 £3.90 £4.85 £2.30 £6.55 £6.70 £3.65 £5.90 £6.10
How to Build Hidden, Limited-Space Antennas That Work, by WB4KTC (Tab) The Antenna Construction Handbook for Ham, CB and SWL (Tab) Home-Brew HF/VHF Antenna Handbook (Tab)	£8.95 £6.55
Home-Brew HF/VHF Antenna Handbook (Tab) The Shortwave Listener's Antenna Handbook (Tab) 25 Simple Amateur Band Aerials (E. M. Noll) <i>new</i>	£6.50 £8.80
title	£2.25
BOOKS FOR THE BEGINNER Amateur Radio (Lutterworth Press) Questions and Answers on Amateur Radio, by	£9.60
F. C. Judd G2BCX Electronics Q& A (Newnes), 2nd Ed. Elements of Electronics, Book 2. Elements of Electronics, Book 3. Elements of Electronics, Book 4. Solid State Short Wave Receivers for Beginners	£2.25 £2.35 £2.50 £2.50 £3.35
(R. A. Penfold) Beginners Guide to Radio (8th Edition) Beginners Guide to Electronics, <i>new</i> 4th Edition Beginners Guide to Amateur Radio (Newnes),	£1.50 £4.50 £4.50
new title Guide to Amateur Radio, new 19th Edition (RSGB) Morse Code for the Radio Amateur (RSGB) Understanding Amateur Radio (ARRL) Radio Amateur's Examination Manual, Latest	£4.80 £3.40 £1.20 £4.70
10th edition (RSGB)	£3.35
GENERAL Projects in Amateur Radio and Short Wave Listening (Newnes) How to Build your own Solid State Oscilloscope	£3.65
(Rayer). How to Make Walkie Talkies (Rayer). How to Design and Make Your Own PCB's <i>(new</i>	£2.25 £1.75
<i>title)</i> . How to Build Advanced Short Wave Receivers Better Short Wave Reception, <i>(5th Ed)</i> . FM & Repeaters for the Radio Amateur (ARRL) Easibinder (to hold 12 copies of ''Short Wave	£2.25 £2.25 £4.30 £4.35
Magazine'' together) World Radio & TV Handbook 1983 Edition The World's Radio Broadcasting Stations and	£4.65 £12.15
European FM/TV (Newnes)	£6.60

World DX Guide	0/S
Guide to Broadcasting Stations (18th Edition)	£4.30
Radio Stations Guide .	£2.05
Long Distance Television Reception (TV-DX) for the Enthusiast (revised edition)	£2.25
Solid State Basics for the Radio Amateur (ARRL) .	£4.35
An Introduction to Radio DXing	£2.30
Radio Amateurs DX Guide (14th Edition)	£2.35
Electronic Test Equipment Construction (Rayer)	£2.05
Power Supply Projects (Penfold)	£2.05

## HANDBOOKS AND MANUALS

£11.05 £13.70	Radio Communication Handbook, Vols. 1 and 2 combined (paperback), RSGB Teleprinter Handbook. New 2nd Ed. (RSGB)
	TVI Manual (2nd Edn.) (RSGB)
. £11.95	soft cover
O/S	The Radio Amateur's Handbook 1983 (ARRL), hard cover
	Learning to Work with Integrated Circuits (ARRL). Weather Satellite Handbook
. £5.75	Test Equipment for the Radio Amateur (RSGB)
ley	Amateur Radio Operating Manual (RSGB) 2nd Ed Oscilloscopes – How to Use Them, How They
£4.45	Work (Newnes) Practical Handbook of Valve Radio Repair
£14.90	(Newnes), new title
ook £9.65	The Complete Shortwave Listener's Handbook 2nd Ed. (Tab).
£ 10, 10	Radio Propagation Handbook, by W4LGF (Tab)

### **USEFUL REFERENCE BOOKS**

Solid State Design for the Radio Amateur (ARRL) .	£6.35
Foundations of Wireless and Electronics, 9th	
Edition (Scroggie)	£ 7.10
Amateur Radio Techniques, 7th Edn. (RSGB)	£6.00
U.K. Call Book 1983 (RSGB)	£5.25
Hints and Kinks (ARRL)	£3.60
Electronics Data Book (ARRL)	£3.15
Radio Frequency Interference (ARRL).	£2.40
Amateur Radio Awards, (RSGB)	£3.40
Electronics Pocket Book, 4th Edition (Newnes)	£6.20

# VALVE AND TRANSISTOR MANUALS

Towers' International Transistor Selector, latest	
Edition (Up-Date No. 2)	£ 10.60
Semiconductor Data Book, 11th Edition (Newnes)	£7.10
International Transistor Equivalents Guide	£3.35
International Diode Equivalents Guide	£2.60
international Bload Equit Bload Equit	

### **VHF PUBLICATIONS**

VHF Handbook, Wm. I. Orr W6SAI new 3rd	
Edition	£8.50
VHF/UHF Manual (RSGB) new 4th Edition	£10.30
The UHF-Compendium, Parts 1 and 2	£ 12.00

O/P (Out of print)

orders despatched by return of post THE ABOVE PRICES INCLUDE POSTAGE AND PACKING

O/S (Out of stock)

Many of these titles are American in origin

(Terms C.W.O)

Prices are subject to alteration without notice.

**Available from** 

SHORT WAVE MAGAZINE

# **Publications Dept.**

34 High Street, Welwyn, Herts. AL6 9EQ - Welwyn (043871) 5206/7

(Counter Service: 9.30-5.00 Mon. to Fri.)

(GIRO A/C No. 5476151)

iii

SEPTEMBER

ATEUR RADIO EXCHANG

# A PERSONAL APPROACH

Advertising in magazines is a very important part of our business, and judging by the response that we have a great many amateurs and radio enthusiasts do read these ads. But we've often wondered if in fact the repetition of page after page of similar ads offering identical products at similar prices does not indeed become boring and monotonous to our readers.

So in the way of a change let us take time to discuss what after all you really want to know about, and that is what is new and even more important what items constitute real bargains.

First of all let it be said that nearly every item advertised by our competitors can be purchased through AMATEUR RADIO EXCHANGE - AND NEARLY ALWAYS AT BETTER PRICES AND WITH BETTER SERVICE THAN ELSEWHERE. Ask around if you want proof of that statement. We mail order all items, just phone before midday and give us a credit card No. and we will despatch the same day, if it is in stock.

# NOW FOR THE BARGAINS

Firstly ICOM's now well known and tried IC 740 solid state HF transceiver listed at £769, available from us while stocks last at £599, including VAT & delivery.

Our second offer is the YAESU FT 102, an HF transceiver proved beyond doubt as a fine piece of equipment. Employing 3 x 6146B PA valves, a super receiver with notch and IF shift also FM facilities. List price £839 but from us £695 including VAT & delivery.



# FT 102

How about VHF? There is no need to reveal once again all the excellent qualities that go to make up the performance and reliability of the YAESU FT 290. Just look around any Radio Rally and see just how many people are carrying one over their shoulder. Then consider this; we can supply the FT 290R at £249, or with Mutek Board fitted £279, whilst most of our competitors are still asking £289 for the rig alone.

SPECIAL THIS MONTH FRG7700 £279.00 inc.

# LET'S GO ON

FC 902 ATU - List Price £135 - Our Price £99 + £5.50 Securicor. FTV 901 Transverter - List Price £285 - Our Price £149 + £5.50 Securicor. FV 101 DM Digital VFO - List Price £260 - Our Price £129 + £5.50 Securicor.

You may well ask, how do we do it? Why is it that we can usually make the opposition look silly when it comes to price. Well its no secret. We buy big and very often straight from the manufacturer. Where our competitors think twice about buying five pieces of a model we will not hesitate in buying 50, and by doing so we will obtain a very much better price.

So enough of the ego, let's consider our old friend TRIO - or is it KENWOOD? Call it what you will it is still excellent equipment, all made by KENWOOD in Japan and marketed throughout the world as KENWOOD, except in the U.K. where, probably by accident in translation or purely for convenience, it became known as TRIO. Different perhaps, but so is the price. Why pay £469 for a TRIO TW 4000 when we will supply the KENWOOD TW 4000, with full European specification, 25 watts out on each band at £425. Why pay £736 for the TRIO TS 430 when the KENWOOD TS 430 can be bought for £695, or if your pocket will stretch to it the fabulous TRIO TS 930 can be bought elsewhere for £1216 and from us at £1095.

Then also remember at these prices there is available to you interest free H.P., Securicor delivery and a first class service department with 3 full-time engineers and an excellent supply of spares.

Now for the bits and pieces that are essential in completing any radio shack. We stock over 5000 different items from power supplies, capable of 50 amps, to 500 MA fuses. Items advertised in this magazine can be supplied by us from Towers to Transistors, from LOG periodics to HALO's - nothing is too much trouble and no order is ignored, even if it is just for a few pence. We now also stock a full range of PMR equipment and have available our own VHF Community Repeater situated in the centre of London.

# REMEMBER THIS

We started business seven years ago with three pieces of new equipment and lots of empty boxes, a tin of coffee and an electric kettle, and in seven years we have become one of the largest suppliers of Amateur Equipment in the country. Of course the coffee helped, but the goodwill, the service and the smile did a lot more. So phone us now let's talk about that new rig or the second-hand one, or the part-exchange, or if you like, perhaps the weather. We are available to you five days a week from 9.30 till 5.30, or if those times are not suitable leave a message on the ansafone and we will return your call.

11



- Mi

Trio/Kenwood - Icom - FDK Tono -Yaesu Tasco – Weltz – Mutek – Adonis – Diarmond – Bencher – TET – Alinco – Drae – Bnos – Datong – Strumeck – Tonno – J Beam – Microwave Modules

373 UXBRIDGE ROAD, ACTON, LONDON W3 9RH. Tel: 01-992 5765/6/7. Just 500 stops outside.

.





FT 290B

IC 740