SHORT-WAVE Magazine

VOL. XXXV

APRIL 1977

NUMBER 2



FOR THE MAN WHO DEMANDS THE BEST

For this man, the choice in amateur band receivers must be the TRIO R599D. This is the receiver packed with features and facilities which make it the most sought after equipment in the amateur market. All band coverage from 160 to 10 metres also includes the 27 MHz CB section and WWV for accurate frequency checks. Provision is made for fitting optional VHF or UHF converters to extend your listening activities and all the converter switching is built in to the receiver so there are no connectors to fiddle around with.

Local stations—loud and clear with the unique TRIO feature of being able to use any filter on any mode. Weak DX; simply switch to AUTO selectivity and the R599D will match the bandwidth to the mode in use. Noise; ust switch in the noise blanker to take out impulse interference. Want to read out the frequency? Just use the 25 kHz calibrator to check the dial and read off the frequency in use to better than 1 kHz. The velvet smooth dual reduction dial drive is a joy to handle

Extensive use of the latest dual gate FET devices endow the R599D with all the sensitivity and freedom from cross modulation that you could wish for. All mode operation is standard, giving AM, USB, LSB, CW and FM with separate detectors for each mode at optimum performance. The AGC time constant can be switched for fast or slow characteristics and can also be turned off for the CW operator An effective squelch system is fitted for suppressing inter station noise and works on any mode.

The D600D see he woof feet as praise supplies or from a 12 volt

The R599D can be used from ac mains supplies or from a 12 volt dc external source using the power cord supplied. Used in conjunction with the matching T599S, you can assemble a station

which is second to none.
Contact us soon for full details of the R599D and the other exciting TRIO products. 30p will bring you the full catalogue.

Sole Importers: LOWE ELECTRONICS Cavendish Road, Matlock, Derbyshire Tel.: Matlock 2817 or 2430

The 2m First Family



2m FM Mobile Transceiver TR7200G

The TR7200G is the best selling 2 metre FM mobile transceiver in Europe. Some of the reasons why this is so may not be oovious from the basic specification. It's not just the high sensitivity (0.34V 15dB quieting) or the superb finish, it's the full, range of accessories and the finest service backup in the country. It's the little details like the LED under the channel number indicator that is RF powered and only lights when you have a receive crystal fitted. The "transmit" lamp gives the same function for the transmit crystals. This means that you no longer have to wonder which channels are operational when you are mobile.

Did you know that wher you use many 2 metre repeaters in this country the repeater receiver is a TR7200G? Why? because the repeater groups decided that it was the best receiver around—

Did you know that the SWR protection system is not the "sudden death" variety but gradually reduces the Tx power with increasing SWR so that you are not put completely off the air when your mobile whip antenna gets wet. The same system protects the PA and driver from over voltage damage when the rig is used in a which have been supported by the same system. vehicle having a high charge voltage from the alternator.

Only Trio equipment has the unique tuning fork controlled repeater access tone generator to ensure access first time, every

All these features and more, can only be provided in equipment made to professional standards by θ professional company. The Trio Corporation is the largest electronics manufacturer in Japan offering a range of amateur equipment and you, the customer, benefit every time.

TR7200G complete with all accessories and fitted ten channels. £175 including VAT (12½%)

2m FM Portable Transceiver TR-2200GX

The TRIO TR2200GX is the latest model in the most successful line of 2 metre FM handy portable equipment ever produced. Logical development, aided by suggestions from happy owners has produced the best 2 metre portable available today.

and overload protection.

antenna without

amplification.

Look at the features:—over 2W output; receive sensitivity of 0.4 Look at the features:—over 2W output; receive sensitivity of 0.4 microvolts for 20 dB quieting; IF shape factor of 2:1; exclusive tuning fork controlled 1750 Hz access generator; 12 channel capability with factory fitted crystals for \$20, \$22 and \$R7\$; designed for maximum flexibility of use, on internal batteries or external supply for mobile/fixed station operation; built-in telescopic antenna and standard socket for external antenna connection. Built in metering allows checking of signal strength, transmit output and battery voltage. The TR2200GX is housed in a rugged steel case for ultimate protection against accidental damage, with steel case for ultimate protection against accidental damage, with all operating controls placed for maximum operator convenience on the top face of the rig.

The most important asset of course is TRIO quality of design. No other manufacturer can match TRIO's vast experience in producing high quality electronic equipment and as a result, TRIO lead, not only in instruments and Hi-Fi, but also in the amateur

Unlike other portable equipment, the TR2200GX is supplied complete with all accessories including a protective carrying case and shoulder strap, external power leads and the all important battery charger for the optional NiCad pack. A set of rechargeable batteries cost £9.72 including VAT. The same option on comparable gear can cost up to £30 so be sure to ask what you get for your money.

TR2200 GX, £130.50 including VAT. (121 %)

Sole Importers LOWE ELECTRONICS 119 Cavendish Road Matlock. Derbyshire Tel: 0629 2817/2430



TRIO TS700G

NOW THE BEST COSTS
EVEN LESS

(AND INCLUDES AN ADDED BONUS)

TS700G

SPECIFICATION

FREQUENCY RANGE 144–146 MHz MODES USB, LSB, FM, CW, AM


RF OUTPUT

More than 15W. FM
30W. SSB input power

ANTENNA IMPEDANCE
50Ω coaxial

CARRIER SUPPRESSION Better than 40dB

SIDEBAND SUPPRESSION
Better than 40dB
MAXIMUM DEVIATION



FULL BAND COVERAGE 144-146 MHz
ALL MODE OPERATION, USB, LSB, FM, CW, AM
240V ac/12V dc POWERED

BEST SOUNDING SIGNAL ON THE BAND
REPEATER/REVERSE REPEATER FUNCTIONS
AUTOMATIC TONE BURST

PLUS THE UNBEATABLE TRIO QUALITY AND RELIABILITY



TRIO VOX-3 NOW INCLUDED IN THE TS700G PRICE

£392

INCLUDING VAT

VAT RATE AT 121%

±600 kHz TONE BURST Automatic 1750 Hz MICROPHONE Dynamic 500 Ω AF RESPONSE/ Speech optimised 400-2600 Hz RECEIVER SSB, CW, AM, Single conversion FM Double conversion INTERMEDIATE FREQUENCIES 10·7 MHz, 455 kHz SENSITIVITY SSB/CW. Better than IOdB S/N at 0.25 microvolts FM. Better than 20dB QS at 0.4 microvolts
IF SHAPE FACTOR Better than 2: | all modes AUDIO OUTPUT More than 2W in 8Ω STABILITY Within 150 Hz in any 30 minutes after warm up POWER SUPPLY 120-240v. AC or 12v. DC All supplies built-in **DIMENSIONS** 278 x 124 x 320 mm.

REPEATER SHIFT

WEIGHT II Kg. Sole Importers

LOWE ELECTRONICS


MATLOCK, DERBYSHIRE


Telephone: 0629-2817/2430

CAVENDISH ROAD.

ELECTRONICS







TD224

This amazing little box replaces that clanking old teleprinter that was needed to copy RTTY signals. The TD224 accepts mark/space inputs from your terminal unit (normally TTL but 80-80 can be provided as an option) and converts them into a composite 625 line video signal for display on a TV monitor. A UHF modulator is available as a low cost option to enable use of any 625 line domestic TV set as a monitor. From jingle bells to displayed text -it's easy and silent with the TD224 and a terminal unit DM170.

TD224 £209.25 inc. VAT

KF430

Positively the best buy in 70 cm. FM mobiles. Small size $(9\frac{1}{2} \times 3\frac{1}{2} \times 10^{-2})$ 2½") and light weight disguise an amazing performance. Transmitter output is 10 watts and receiver sensitivity is 0.4 microvolts for 20dB quieting so it really is good. The KF430 is supplied complete with 9 channels fitted, automatic tone burst, microphone, mobile mount, etc., etc. and costs only £202 including VAT at $12\frac{1}{2}\%$. Super performance. Super value for money.

KF430 £202.00 inc. VAT

NR56

This remarkable little receiver gives the 2m. FM listener everything he wants at a very reasonable price. Excellent sensitivity, stability and selectivity coupled with a built-in VFO and very effective squelch make it the ideal receiver for both beginner and keen listener. Although the built-in VFO more than covers the entire 2m. band, crystal control of FM channels offers many advantages (particularly in mobile operation), so crystals, which are ex-stock, may be fitted for the popular channels and repeaters. It requires 12v. DC for operation and is thus an excellent mobile receiver for mounting in the car, boat or caravan as well as for NR56 £54.00 inc. VAT home use.

THE BEST VALUE OF ALL IS OUR CATALOGUE. JUST SEND 30p IN STAMPS TO RECEIVE DETAILS OF ALL OUR PRODUCTS, MAKE IT 50p AND WE NCLUDE THE ANTENNA BOOKLET THAT EVERYONE IS TALKING ABOUT.



TR7010

Following the special price offer on the TR7010, more and more operators are discovering the excitement of real DX working on VHF using SSB and CW. The TR7010 with its clean transmitter and sensitive receiver brings long distance capability into your mobile or home station operating. It also allows you to carry out your contacts free from bleeps, callsigns, K's and other strange noises in the night. Still at the very advantageous price of £175 including VAT. Full details in our catalogue.

TR7010 £175.00 inc. VAT

NEWS FLASH
Following the recent successful use of the "leaky feeder" technique for providing radio communication in mine shafts and tunnels, we have been carrying out trials aimed at adapting this system for amateur use.
The idea of underground aerials is not new, having been described by Curzon in the "Submarine Communication Journal" as long ago as 1963, but has not been brought to the attention of the radio amateur fraternity.
The basic requirement is a length of heavy duty considil feeder having specially woven loose outer copper braid. This is buried in the ground at a depth of The basic requirement is a length of heavy duty considil feeder having specially woven loose outer copper braid. This is buried in the ground at a depth of The basic requirement is a length of heavy duty considilated having specially woven loose outer copper braid. This is buried in the ground at a depth of The braid to the loads should be a multiple of a half wave of the lowest frequency band to be used i.e. 132' 188' and as far as possible in a straight line. The length of the proposed 80 metric aerial to only 87 feet thus making it rather easier to install. The remote end of the cable should be left open circuit electrically but physically well waterproofed before burying.

I good quality. SWR oridge should be used between the transmitter and the buried feeder, in order to monitor system operation although the actual value of SWR does not matter too much owing to the unique method by which the signal is radiated.

As you know, standing waves on a coaxial feeder can cause radiation from it—this is the heart of the system. Any power fed into the leaky feeder will be completely radiated into the earth and, as we use the earth as one half of the antenna in vertical radiators such as the ground plane, the buried feeder system is simply the reverse of this.

completely radiated into the earth and, as we use the Earth as one has one has one has one has simply the reverse of this system is simply the reverse of this page to be involved in the Excellent signal reports have been received using the experimental systems at Matlock and Southampton and we were most pleased to be involved in the trials at the request of the originator Mr. Curzon. The only note of caution in respect of this system is that use of high power may cause some dielectric heating of the ground and damage to grass roots so one must not bury the antenna across lawns or other grassed areas. Further details on the buried antenna and supplies of the special poor quality loose braid cable can be obtained from Mr. Curzon at Sub-Marine Communications (SMC) Ltd. in Southampton. A HAPPY APRIL TO ALL MY READERS

munications (SMC) Ltd. in Southampton. A HAPPY APRIL TO ALL MY READERS
HEAD OFFICE
BRANCH OFFICES
Communications House, 20 Wallington Square, Wallington, Surrey. Tel. 01-669 6700
Soho House, 362-4 Soho Road Handsworth, Birmingham. Tel. 021-544 0708
27 Cookridge Street, Leeds. Tel. 0532 452657
AGENTS
EVENINGS AND WEEKENDS
Sim GM3SAN, 19 Elismuir Road, Baillieston, Nr. Glasgow. Tel. Newton Llantwit 3809
John G3JYC, 16 Harvard Road, Ringmer, Lewes, Sussex. Tel. Ringmer 812071
Sim GM3SAN, 19 Elismuir Road, Baillieston, Nr. Glasgow. Tel. 041-771 0364
OPENING HOURS: 9-5.30 TUESDAY TO SATURDAY INCLUSIVE
SEND 30p IN STAMPS FOR FULL CATALOGUE AND PRICE LISTS OR 50p TO INCLUDE OUR ANTENNA BOOKLET

Gall the best way to get from 130 to 10 meters

Wide Frequency Range and Selectivity Flexibility



Drake C-Line

Both the R-4C and T-4XC cover extra 500 kHz ranges throughout the HF spectrum. Additional crystals, which are front panel selectable. provide new bands as they are needed such as those discussed for 10, 18, and 24 MHz.

The excellent performance of the system makes weak signal DXing on 160 meters a pleasure.

Both units employ the famous Drake PTO for super stability and 1 kHz direct dial readout. Calibration remains the same when switching between modes.

With the proper use of the passband tuning, notch filter, and eight-pole crystal lattice filter (SSB supplied, five others for AM, CW, and RTTY available as accessories), the R-4C gives outstanding results in severe QRM as compared to fixed selectivity systems.

Complete transceive capability using either PTO is provided, with spot signal for zero beating.

The C-4 integrates a myriad of functions together, including phone patch, rotor control, remote motor controlled antenna switch, master station control, wattmeter, and many others.

C-LINE ACCESSORIES

- Matching Speaker ● Antenna Matching Networks ● RF Wattmeters

For more information on this and other Drake products, please contact:

SECURICOR

188 BROADHURST GARDENS

BARCLAYCARD

HP

CLOSED I-2 p.m. Giro Account No.: 588 7151


LONDON, NW6 3AY Just around the corner from West Hampstead Underground Station Telephone: 01-624 7174 Cables: Radio Shack, London, N.W.6



STEPHENS-JAMES LTD. 47 WARRINGTON ROAD, LEIGH, LANCS. WN7 3EA

Please note new telephone number TEL. 0942 - 676790


The North West's leading supplier for all your requirements. EASY ACCESS FROM THE M61-62.63—we're 5m. from M6, turn at the Greyhound Motel on the A580 (East Lancs, Road). OPEN 9.30 to 5.30, MONDAY TO SATURDAY.



UNIDEN 2020. AC/DC power supplies. CW filter. Noise blanker, wer. Digital and analogue display give direct readout. 2-6146B in 80-10 metres. Receiver is pre-mixed single conversion using phase lock loop oscillator circuit. Separate filters for USB/LSB. Price £495.00



UNIDEN 2030. 144-146 MHz FM Transceiver. 12 channels. 12v. DC operation. 10 watt or 1 watt output. Antenna impedence 50 ohm. Complete with microphone and mounting bracket. Price £178-74



Mk. I MULTI TUNER. Designed and manufactured by us. 50 tunable switched positions for antenna lengths over 5 metres in the 2-30 MHz range. Five different circuits to give an excellent match between your receiver and antenna. Now in use in over 35 countries. Price £17.50. Including VAT and Postage.

YAESU

FTIOLE	Transceiver	7	4,00		8.8%		£482 · 50
FT200	Transceiver				508		£326 · 00
FT401	Transceiver						£412.00
FRIOIS	Receiver		2.40	1.61			£336 · 37
FRIOID	Receiver		250	***		2.5.	£438 · 75
FRIOID	Digital Receive	r ,,,,					£540 · 00
FRG7	Receiver	200	PE NO.		0.300		£167.00
FT221R	VHF Transceive	r	4244	47.	2505	8.474	£403 · 50

ATLAS

210X 215X	Transceiver Transceiver	17.50	wit	7	100	25.5 14.2	£482·50 £482·50
210/1	· · angeen en	 10.00	*** *	1.55	507.75	2.5.5	

CALLETTI

Introducing a new range of V	HF mo	bile ar	nd stati	c ant	ennas.	All these
were exhibited at the Leices	stershir					
5/8" Gutter mounted whip					4/4.4	£12.00
4 wave standard mount 5/8" Standard mobile base me		e		915		£11.50 £12.00
Base station ground pane 4 ra						£13.59
Professional an			Ama			2.5.57

BARLOW WADLEY
WE ARE PLEASED TO ANNOUNCE WE
HAVE BEEN APPOINTED SOLE DISTRIBUTORS FOR THE BARLOW WADLEY
RECEIVERS FOR THE MIDLANDS AND
NORTHWEST. BADLOW WADLEY XCR30 EX-STOCK AT £145 INC. VAT.

Complete with FM range

MCC69901 ICS	
	£7.85
Auto-Cq-Sender (post free) £	41.11
Eddystone 898 Dial Assembly	
(post 75p) £	15.00
	18.00
Omega TE-701 Antenna Noise Bridge	
	21-00
Omega TE-702 Antenna Noise Bridge	
(post 25p) £	74.00
Whip antenna gutter bracket	
	C7 01
(post 25p)	
UR43 Co-ax 18p metre : UR76 45p n	
post 2p metre; 75 and 300 ohm twin f	
10p metre, post 1p metre; Heavy du	ity 75
ohm twin feeder 20p metre. PL269	50p
SO239 46p. Cable reducers 16p	

We carry a substantial stock of equipment and probably a larger variety of models than most dealers. Having established ourselves as the North Wests leading supplier of Amateur Radio equipment for over 11 years. We are a totally independent company and have no retail outlets through any agents or any other establishment in the North West. We can supply and mostly from stock, equipment from the worlds leading manufacturers. We import some items direct, and we export and manufacture equipment of our own design.

DRAKE-VAESILIBIDEN CTE CALIFTI

DRAKE-YAESU-UNIDEN-S.T.E.-CALLETTI-JAYBEAM — MICROWAVE MODULES — G-WHIPS — TECHNICAL ASSOCIATES — SWAN — ATLAS — BARLOW WADLEY — C.D.E. — BELCOM — SPACEMARK — DECCA

Send us a large S.A.E. or 15p in stamps and we will forward you all the latest details and prices. All our prices include VAT at the current rate at the time of going to Press.
S.A.E. with all general enquiries please.
H.P. and Credit facilities. Barclaycard and Access facilities. Trade-ins always welcome. We would be pleased to sell your unwanted equipment on a commission basis.

For the caller we have a wide range of accessories—cabinets, hundreds in stock, chassis, plugs, sockets, valves, aluminium tubing, publications, keyers, panel meters, etc.

Secondhand Equipment

	(available at the time of g	okng	to pre	ess)
	Yaesu FLI01 Transmitter			£300.00
	Yaesu FRIOID Receiver			£335-00
	Yaesu FT401B Transceiver	.78	Sept.	€360.00
	Trio TX599 Transmitter			£195.00
	Trio QR666 Receiver			£90.00
	Eddystone 830/7 Receiver		A 45	£395.00
	Eddystone 730/4 Receiver	.7.		£125.00
	Swan 1200X Linear Amplifie	г		£200 · 00
	ARACI02 Receiver			£80.00
	Sentinel HF Preamplifier			£9.00
	Yaesu FT401 Transceiver and	Spea	ker	£325.00
	Trio 9R59DS Receiver		2221	£40.00
	Codar CR704 Receiver	1000	200	£30.00
	KW2000A Transceiver	4.8	77.	£195.00
	KW DC Mobile PSU	- 69		£30-00
	Liner 2 Transceiver			£125.00
	Heathkit IB-1100 Frequency	Cou	nter	£75.00
	Heathkit RAI Receiver			£40.00
,	Trio TS510 Transceiver			£190.00
	Barlow Wadley XCR30 Rece	iver	22.	£100.00


As you can see we have a substantial turn overi n secondhand equipment. If you require a specific model let us know and we will inform you when we have it available.

S.T.E. MILAN VHF EQUIPMENT

ASP 154

ATAL 228

ARAC 102



SPEAKER AC POWER SUPPLY UNIT 144 - 146 MHz AM FM TRANSMITTER with Microphone

28-30 MHz 144-146 MHz AM-FM-SSB RECEIVER


We enter our third year as sole distributors for the S.T.E. range in the U.K. The popularity of this equipment is growing all the time. With the kind help of the Directors of S.T.E. we have managed to keep the prices stable for the past three years. This equipment sell for about 20% in some of the ECC countries and to keep cost to

the customer down we have not sold to the trade and therefore you get the benefit of lower prices. The quality of these P.C.B's are the finest we have ever seen. Following on from the ARAC 102 receiver for 28–30 MHz and 144–146 MHz fully tunable we now have the ARAC 107 28–30 and 430–440 MHz with AM FM and SSB Facilities. The base statign AK20 transceiver will be soon supplied with mobile mount and also available in kit form. We also look forward to many new models from S.T.E. in the next year.

,		
stage))	
	• • •	£170.00
		£100-00
		£126.00
h spe		£35.00
		£37 · 50
4 474		€4-10
150		€5.00
100		£27.00
		€50.00
		£50.00
	and of	€36.00
2		€10.00
		£4.50
MHz		€20.00
		£110.00
	th spe	sstage) th speaker



AR10 Mosfer receiver. 28–30 MHz Double conversion superhet. RF and amplifiers stages are gate protected mosfets for good sensitivity and low intermodulation. Noise limiter and squelch circuit. AM, SSB and CW reception. 12v. DC.



AT 222. A complete transmitter exciter unit for 144-146 MHz on AM or FM. VFO controlled or fixed channel operation. Complete with microphone pre-amp., speech processor including active audio filter. I watt output. FM. '25 watt AM. Output impedance 50-75 ohm adjustable. Frequency deviation 3-10 kHz adjustable.



AK20, STE. Latest model from the famous STE Milan range of equipment. 12 channel operation in the 144-146 MHz range. 11-15v. DC operation. 8 watt output. Sensitivity 0:2 uv R.I.T. tone burst. Complete with microphone. and mobile bracket.

Price £170:00



AR20. 12 channel FM receiver 144-146 MHz. Input impedance 50-75 ohm. AM-FM modes. Sensitivity 0-2uV AF output 3 watts. 12v. DC operation.



AT23. 12 Channel FM Transmitter. 3 watts. 144-146 MHz. Frequency deviation 3-10 kHz adjustable. 12v. DC operated AF input sensitivity 2mV adjustable to 50 mV.



455 kHz FM Discriminator Amplifier. Limiting threshold 100 V. Amplitude modulation rejection 40dB. Audio output voltage at 1 kHz 200-300mV frequency deviation + or — 3 kHz.



NEW MODEL ELECTRONIC KEYER Jambic operation—Weighed transmission— Three memory lengths up to 1024 bits. Internal monitor. Transmitter keyed through internal relay. Silver plated contacts. 220v. AC operation. Price £106.00

STEPHENS-JAMES LTD. Internal monitor. Transmitter keyed through the plated contacts internal relay. Silver plated contacts 220v. AC operation. Price £106-0 47 WARRINGTON ROAD, LEIGH, LANCS. WN7 3EA

Please note new telephone number 0942 - 676790




South Midlands

TOTTON (H.Q.), LEEDS, CHESTERFIELD, LINCS.,

On these pages we make a few suggestions on equipment that you may find suitable or necessary in setting up or maintaining a H.F. station. Items detailed below give some idea of the tremendous range offered by Yaesu Musen for the discerning radio amateur, and brought to you with a two year guarantee, and a technical back-up service second to none by S.M.C.

The new FT~301 transceiver range (with options installed) offers : Full solid state 12v. DC working external matching mains power supplies with speaker, and an external VFO are available. Plug in board construction, 160-10m. operation in 500kHz segments, MSF and CB receive, RF speech processor, noise blanker, front-panel controlled VOX (with M.O.X.) and P.P.T., semi break-in keying with side tone, clarifier with separate ON/OFF switch, 11" x 5" x 13\frac{1}{2}", 25kHz crystal calibrator, internal VFO or 11 crystal per band (or external VFO with same facility) 3W audio to internal or external speaker.





The digital FT501 (80-10m.) is an engineered blend of old and new techniques: valve front end and PA (for dynamic range and low intermodulation) and solid state devices (for high component density with exceptional reliability) combined with separate, shaped, crystal filters for upper and lower sideband (to avoid carrier shift) (1.6: I shape factor!) and the optional CW filter (and switchable AVC). It offers to the discerning user a high power (500W PIP) yet compact home station.

The FT-101E a complete mains or 12v. DC station contained in a compact 30 lb. package, 260W, P.I.P. of SSB (with in-built R.F. speech processor) 180W., CW and 80W. or AM 10 to 160m. (inc. 10 MHz RX). The sensitive and selective (permeability tuned RF stages and 8 pole crystal filter) receiver offers; threshold adjustable noise blanker, switchable 25 and 100 kHz calibrator, ± 5k clarifier (with separate on/off switch), etc., etc.

The VFO is stable and linear (readout to 1 kHz), external VFO or crystal control can be selected, with LED indicators illuminated accordingly. Carrier level is adjustable for : tune up, AM and for CW operation, whose performance with the semi break in keying, with side tone, and the optional 600 Hz filter installed is of high order. Linear and transverter provisions are made with sockets for : relay contacts, ALC output, all internal HT supplies, low level RF, heater links and switches, etc., etc.





The FT200B. The "Best Buy"-260W. PIP (A3j, A1) 75W (A3), 80 to 10m. (28·5-29 MHz, 3 other crystals optional) Sensitive and selective 2.3 kHz at 6 dB (1.75: ISF). Solid state, stable, linear (readout to 1 kHz), gear driven VFO. 100 kHz calibrator. VOX/PPT, clarifier (±5 kHz). Semi break in CW with sidetone, etc., etc. The pre mix oscillator system used, yields : low spurii outputs on transmit, and the good signal handling and low noise capability of a single conversion superhet (whilst retaining a 9 MHz IF with high image rejection) and single range VFO stability.



FL2100B

SPIOIPE

FL101

FRIOI

The FRIOID (de luxe) wide coverage (23 (from 1-5 MHz), 500 kHz bands + 4 and 2 metres) receiver. Analysis of the signal path shows:—0-20dB switchable attenuator, two section permeability tuned input filter, Mosfet R.F. stage and mixer (crystal controlled), 3 section top coupled bandpass filter, no gain at first I.F., IC balanced mixer, 20 kHz wide crystal filter, shunt diode noise blanker, single FET buffer stage, AM, CW or SSB (RTTY) filter, appropriate detector and audio stage. Add to this, two excellent vHF converters, squeich, FM detector, I kHz readout, excellent stability, Tx monitor control, crystal control facility, switchable AGC, transceive capability (FT or FL, 101) and that digital readout options are available of this (de luxe), or the standard (less the plug in optionals), converters, broadcast band crystals, filters, etc.) version.

The FL101 transmitter is the ideal companion to the FR101 forming a superb base station. Operation 160 to 10m. (+ two auxillary bands) using SSB, AM CW or FSK at 260W. PIP, and if desired the optional RF processor.

The FL2100B operates 80 through to 10m. using two rugged 572B carbon anode valves in class B grounded grid, individual tuned input coils for each band and bifiler wound ferrite filament chokes are employed.



SOUTH MIDLANDS COMMUNICATIONS LTD.

SOUTHAMPTON SO4 4DN Hours of business: 9-5.30: 9-12.30 Saturday

Head Office, Showrooms
Cables: Aerial Southampt on
Telex: 477351 SMCOMM G Telex: 47735| SMCOMM 6 Tel: Totton (04216) 7333 (3 1 in e s) S.M.C. NORTHERN BRANCH "THE CHAMBERS" No. 3 THE PARADE, NORTH LANE, HEADINGLEY LEEDS (0532) 782326

Open: 9-5 Tuesday-Saturday, 9-8 Thursday

AGENTS: ENGLAND, N. IRELAND, SCOTLAND, WALES


ANTENNAS THE BIGGER THE BETTER


ON HF

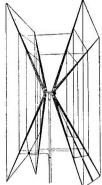
Tune your antennas for best front to back ratio, you will only lose a dB or so in forward gain but the elimination of QRM will be well worthwhile.

ON HF/M

Try an extenda rod with your G whip to boost your LF mobile signal and make sure of a good earth connection.







TELOMAST WITH TA33
TELESCOPIC GALVANISED sections without or c/w rigging.

rigging.
Carriage £2:75 ex-stock VAT 8%
30' £22-85 or £41-75 c/w rigging
40' £29-75 or £53-75 c/w rigging
50' £37-95 or £69-95 c/w rigging

HAMTOWER with TH3 Jnr. SELF SUPPORTING

Galvanised lattice 10' sections. Free standing with climbing steps. Carriage £3-50 ex stock 8% VAT. 30' c/w base grillage ... £165.50 40' c/w base grillage ... P.O.A.

HY GAIN HF RANGE (Carr. £1.00-£2.50) VAT 121%

The most common approach to the H.F. band beam is the compromise one of a Tribander. The TH3 range being particularly recommended. A more elaborate multi-bander is the mighty TH6DXX which overcomes by a total of 6 elements problems of non-constant spacing. Optimum back to front and gain is offered only by the mono-banders. A 203BA with 4 elements on 20 metres provides a big signal. Many stations are restricted by space, planners, finance or a temporary location. The 18AVT vertical offers coverage 10–80m. with a single slender 25'self supporting radiator. It is probably the most popular single antenna of list type on sale today. For greater power handling elimination of traps ultra low radiation angle for good DX without the use of a rotator, the Hy-Tower standing to a total of 50°, entirely self-supporting (occupying only 4 sq. ft. of land) is strongly recommended.

acrongly recommended.
BN86 1 : I ferrite Balun £12.00
103BA 10m. 3 element £43.50
153BA 15m. 3 element £54.50
203BA 20m. 4 element £103-40
402BA 40m. 2 element £146.00
18V 10-80 Load Vert £24.50
12AVQ 10-20, Trap Vert. £33-50
14AVO 10-40m. Trap Vert. £47-50
18AVT/WB 10-80m. Vert. £64-50

TH2MKIII 10-20m. 2 ele. £94-00
TH3INR 10-20m. 3 ele. £96-00
TH3INKIII 10-20m. 3 ele. £137-00
TH6DXX 10-20m. 6 ele. £164-50
HY QUAD 10-20m. 2 ele. £151-80
DR1015A 10-15m. 3 ele. £99-00
LAI Lightning arrestor gas £20-30
LAI Lightning arrestor. £3:30
HY TOWER Vert. £162-80

CABLES RF FEEDERS (Carriage extra) VAT 8%

Feeders are the point where amateurs often falsely economise. For use: mobile a cable with a stranded centre (UR76 etc.), for fixed a long unsupported run without a cattenary, or allowing the cable to slap against the mast are troop, breakages of the centre conductor will arise with disastrous results.

If you are using a 3/16 cable changing to $\frac{2}{3}$ can be the most cost effective

improvement.

UR43 1-6B at 10, 4-1 at 70, 6-5 at 144, 12-3 at 432 MHz per 100' RG8/U 0-6dB at 10, 1-5 at 70, 2-5 at 144, 4-7 at 432 MHz per 100'.

UR67 50 ohm Heavy UR57 75 ohm Heavy 75 ohms Flat twin 300 ohm Ribbon ... yd. 10p yd. 12p

UR39 75 ohm Medium ... yd. 24p T327 ohm Distribution yd. 20p UR43 50 ohm Solid Cent. yd. 15p UR76 50 ohm Strand Cent. yd. 33p

TELETOWER with TH3 Mk.III TELESCOPIC GALVANISED

Carriage and rigging (RX) extra. £121.00 (RK £28) £174.00 (RK £28) £224.50 (RK £49) £303.50 (RK £76) 42' 57' 79' 101'

VERSATOWERS

Tilt over telescopic (£20ft. sections) post mounted versions ex-stock. Tilting action for ease of maintenance and changes of

SMC TRAPPED DIPOLES (Post 45)p VAT 121%

For those with limited space, or restricted interests the SMC trap dipole offers cover ge of 10-80 (160)M in 108ft, Suspended as a "V" from the tower excellent results on 80 and 40m, are obtained.

S 500W P.I.P. 14 SWG ... £19-60 HP IK P.I.P. 14 SWG ... £21-75

P500W. P.I.P. Cu/Terylene braid c/w75' feeder, etc. £21.75

MOSLEY TRI-BAND BEAMS (Carriage £2.50) VAT 121%

Ever popular for HF bands are Triband (10-15-20M) beams such as the TA33 (or for higher powers the Mustang) providing DX potential from the typical urban enviroment.

TA33 3 ele. 200W R.M.S. £70-00 MUSTANG 3 ele. ... £90-00 TA32 2 ele. 300W. A.M. £49.00 MUSTANG 2 ele. 1kW T.B.A.

GEM QUAD FIBREGLASS QUAD (Carriage £2-00) VAT 123%.

The advantages gained by boomless quad construction are not only mechanical. By the provision of optimum element spacing, on all bands covered, back to front and forward gain are optimised.

GQ3E 2 element GQ3E 3 element

... £119.00

GQ4E 4 element ... £238.00 CKIQ I ele. Conv. kit. . £66.00

COAX PLUGS (p. & p. extra) VAT 8%

Whilst it is undoubtedly true that the UHF, PL259 range leave much to be desired over 200 MHz, their mechanical performance is excellent. We offer olugs in standard or P.T.F.E. insulation for \$\frac{2}{3}\$ or (with reducers for) smaller cables, PL259A for specific cable types, nut, 2 or 4 hole lixing sockets and a range of adaptors and convertors. For the discerning BNC, N and C types are stocked. For accessory connections we hold from stock phono plugs, plastic or metal barrelled, jack plugs, \$\frac{1}{3}\$ stereo or mono, mic plugs, power plugs (for the Yaesu range), and a wide collection of similar ancillaries.

PL259 Standard UHF plug "Solderless" UHF RGBU
"Solderless" UHF UR43
UG** Reducers

56p 51p

258 Back to back (female)
"T" adaptor (2F + IM)
Right angle (IM + IF) Phono car to SO239 ... SO239 2-hole socket...

£1.20 90p 55p

SEND A LARGE (10 × 12") S.A.E. OR 15p STAMPS FOR YAESU CATALOGUE, STOCK/PRICE, S/H LISTS, ETC.

J & A TWEEDY ELECTRONIC SUPPLIES LTD (IME)

79 CHATSWORTH ROAD, CHESTERFIELD, DERBY Tel.: (0246) 34982

EVENINGS — AGENTS — ALL OTHR G3ZUL Sturphrige (03843) 5917 Brian Kennedy GMBDOX 5. or Allan (078683) 3223 Ian McKechnie GW3TMP Pontybodkin (035287) 846 Howarth Jones G13WWY Tandragee (0763) 840656 Mervyn Anderson



Open: Tuesday-Saturday 9-5

"HAM SHACK"
ROUGHTON LANE,
WOODHALL SPA, LINCS,
Tel: (0526) 52793



I & A TWEED

ELECTRONIC SUPPLIES

DERBYSHIRE AND LINCOLNSHIRE

2 YEAR GUARANTEE YAESU MUSEN **'24 HOUR' SECURICOR SERVICE**

THE FRG7, GENERAL COVERAGE RECEIVER Ex-Stock UNPARALLELED IN ITS CLASS AND ONLY £145 (VAT 121%)

The FRG7 is a general coverage solid state receiver with specifications unparalled in its price range. It uses a Barlow Wadley Triple-mix, drift cancelling loop for continuous, spin-tuned inclusive coverage of 0.5 to 30 MHz with calibration accuracy better than 5 kHz. Frequency selection is accomplished by setting the RF (pre-selector and range switch), dialling up the required number of megahertz, then tuning the VFO

The receiver is sensitive (0·5µV for 10dB S + N/N (SSB) and stable (within 500Hz for any 30 minutes after warm up) with A.M., SSB and CW modes catered for A 3 position audio filter, RF attenuator, dial lamp conservation switch, recorder and phone sockets are fitted. It is mains powered, but should the supply fail, or portable operation be required, grary cells are automatically switch in.





FT223 THE NEW 2M-FM TRANSCEIVER

£139.50, 3 crystal pairs; £152.50, 8 crystal pairs (+ VAT $12\frac{1}{2}\%$)

The FT223 is an FM transceiver operating on 23 crystal controlled channels (or by external VFO) across 144 to 148 MHz. For mobile use it is safe, illuminated; meter (Rx "S" and TX out) and main dial (when crystal up), LED's indicate; squelch open, high 10w, or low live operation, or air, or if the special frequency is selected. Housed in heavy metal case and supplied complete with mounting bracket cables, connectors, eitcrophone, etc., it is equally at home as a compact (7" x 2½" (3)" x 8½" (10)") base station with a 12v. PSU, (0-45A RX, 1-2A LTX, 2-3A HTX). The dual conversion receiver is sensitive (mosfet RF and mixer), and selective, (12 kHz at 6 dB) delivering 2w. to the internal 3" or an external 4 Ospaker. A switchable repeater access tone burst and a tone squelch option (sub audible selective calling tone T/RX) are all features of this new hish quality low price transceiver. features of this new high quality, low price, transceiver.



DIGITAL II from KYOKUTO SCANNER AND CRYSTAL T.B. OPTIONS

The Digital II offers complete 5 kHz step coverage across 2 metres and now with the Scanner 33, 25 kHz channels from 145 MHz upwards covered in around 10 seconds. It offers full lock and lockout on all channels. The scanner stops on a required channel for 7 seconds, then unless locked moves on. The bright digital readout comes from 6 seven segment LEDS. Selectable 10 or 1 watt output for simplex or duplex (up and down shifts), across 144-146 (rx to 149 MHz) from a tiny 6½" x 2" x 7½". Easily underdash mounted with the supplied mounting bracket, or slipped in place of the broacast wireless.

800 ...

DIGITAL II (235: CRYSTAL T.B. (10:00: SCANNER (49:50 All prices exclude VAT at 121%

For strong handling, and low noise the R.F. mixer, first IF (16.9 MHz) second mixer (and LO) are all FET's. The front end is tuned by varicaps by the DC output of the P.L.L. with superb selectivity provided by a 15 pole (± 8 kHz at—6dB ± 15 kHz at —70 dB) Ceramic filter. LED lamps indicate if the P.L.L. is unlocked or the squelch open. The V.C.O. is directly modulated (for exceedingly linear deviation). Unitary 6 circuit block construction (for serviceability and screening). Selective calling socket.

The SMC73 General Coverage Receiver

The SMC/3 General Coverage Receiver

The SMC/3 is an all Solid State, Mains and 12v., communications receiver covering 550 kHz to 30 MHz in four overlapping ranges. Frequency readout is by two illuminated dials tuned by coaxial spun aluminium knobs, the larger for general coverage, the inner for amateur band (40-80m.) band spread (set by use of internal 3.5 MHz crystal calibrator).

FET's are employed in the R.F. Amplifier, mixer, VFO and BFO (these latter two stages being fed from independent stabilised supplies) ensuring good sensitivity, stability (electrical and mechanical) dynamic range, (helped by adjustable RF attenuator), and marked freedom from "pulling" of both the local and beat frequency oscillators. An internal loudspeaker (but with Jacks for 'phones and external speaker), illuminated signal meter, 50/239 (UHF) coax, socket and binding posts for antenna switchable envelope (A.M.) and product detectors (SSPCW) (provision on switch for possible filling of FM demodulator) are all features of this exciting new low price receiver.



SMC 73 Ex-Stock £114-50 (+VAT)

Microwave Modules Transverters

From Ten, Six or Two Metres (a '101, etc., a '620B or a '221R). 10W output, balanced Tx mixers, low spurious content, high sensitivity with dynamic range. Full converter range stocked S.A.E. details (VAT + 12½%).

MMT 144/28 or 50 2 metres MMT432/28 or 50 70 centimetres MMT432/144 Double conversion

£79.00 £97.00 £133.00

Analog clock with automatic advancing 24 hour time zone hour disc giving, at a glance, time in principal cities or time zone. Battery powered, self starting, shock resistant.

Yaesu Clock

QTR24 only £13.00 (VAT + 8%) p. & p. 30p



CRYSTAL FILTERS AND CRYSTALS P & P 20p. VAT EXTRA @12.5%

YAESU FM crystals, FT2 Auto, FT224, FT2F. FTZFB (£3.75 pair, £2 singles)
SIMPLEX S (0, 12, 16, 19, 20-24)
DUPLEX R (0-9) and IR (0-9
YF30F350 350 Hz F*101
YF30F600 600 Hz F*101
YF30F12 12 kHz F*101 (T & R) CW £18 CW £18 FM £18

TRIO & STANDARD FM CRYSTALS (£3-75 pair)
TR2200(G), C146A, C826MB
SIMPLEX S (0, 20-24)
DUPLEX R (3-7) and IR (3-7) R
YF90H600 600 kHz 9 MHz CW £16
YF90H24 2.4 kHz 9 MHz SSB £16
YF90F12 12 kHz 9 MHz FM £18

YAESU AND OTHER CRYSTALS (£2-20 each)
FT75(B), 38-666, 42, 50-5 MHz
FT221(R), FT200(B), FT301(S), FT101(EX)
SSB carrier crystals (HC18(U)) 9, 8 10-7 MHz
YF107M600 600 Hz, 10-7 MHz CW £16
YF107M2-4 2-4 kHz 10-7 MHz SSB £16
YF107M12 12 kHz 10-7 MHz FM £16

G WHIP HF MOBILE (Carriage 90p) VAT 121%

Tribander 10-20m. (+LF) £14-61 LF 40,80 or 160 ... £4-87 Multimobile 10/20 (+MM) £18-06 MM40, 80 or 160 £4-87 Flexiwhip 10m. (+FF) £12-42 FFI5, 20, 40, 80 or 160 £5-04 Basemount ‡" hole mount £2-20 Telescopic whip for coils £1-85

TAVASU HF MOBILE (Carriage 90p) VAT 121/2%

Whip Chrome 2 sect. 60" Base section chrome 16" ... £3.88 £1.94 Base heavy duty Complete monobander ... Complete 5 bander ... £14.95 Resonators 160-15m. Adaptor 24 to 20 thread £3.88 55p

ROGER BAINES, G3YBO

79 Chatsworth Road, Chesterfield, Derby Tel.: Chesterfield (0246) 34982 Open: Tues.-Sat. 9-5

VAT EXCLUSIVE (8 or 12½%) PRICES ACCESS - BARCLAYCARD - MAIL ORDER -H.P.
Items on this or other SMC advertisements are available from SMC, SMC Leeds, Tweedy and Agents.

JACK TWEEDY G3ZY

"Ham Shack," Roughton Lane, Woodhall Spa, Lincs. Tel.: Woodhall Spa (0526) 52793 Open: Weekends & Evenings by Appoint-ment



AMATEUR RADIO

CHAS. H. YOUNG LTD. G3VFV

YAESU BARGAINS now in BIRMINGHAM

WITH A 2 YEAR GUARANTEE

ANTENNAS AND ACCESSORIES: We now have a large range from stock
JAYBEAM, HYGAIN, CUSHCRAFT, MOSLEY, BANTEX. CDE
FOR DETAILS AND PRICES SEE THE MAIN SMC ADVERTISEMENTS IN THIS MAGAZINE

We take great pleasure in announcing that in association with S.M.C. we are able to offer the largest range of HF and VHF equipment in the West Midlands. Our renowned servicing facilities for Eddystone are now extended to cover all SMC's range. We literally hold millions of components in stock, for the enthusiastic constructor.

Come and browse around, callers are made very welcome.





FT221R—NOW costs less, we have beaten inflation and can offer at lower prices than last year. As an added bonus all new SMC supplied FT221Rs cover 4 MHz and are equipped with 600 kHz and 1-6 MHz shifts.

YAESU's state of the art, fully modular plug in board, multimode, 2m. transceiver renders over the boards "rats nest" wiring obsolete. A 134 MHz VCO automatic varicap tuning of transmitter and receiver, gives you an exceedingly clean signal sensitive receiver combined with good strong signal handling.

FRG7—General coverage receiver unparalled in its class. Ex-Stock. With 2 year guarantee. NOW IT COSTS LESS.

The FRG7 is a general coverage solid state receiver with specifications unparalled in its price range. It uses a Barlow Wadley Triple mix drift cancelling loop for continuous spin tuned inclusive coverage of 0.5 to 30 MHz, with calibration accuracy better than 5 kHz. Frequency selection is accomplished by setting the RF (pre-selector and range switch) dialling up the required number of megahertz, then tuning the VFO knob as normal.



The receiver is sensitive (0.5uV for 10 dB, S + N/N (SSB)) and stable (within 500Hz for any 30 minutes after warm up) with AM SSB, and CW modes catered for. A 3 position audio filter, RF attenuator, dial lamp conservation switch, recorder and phone sockets are fitted. It is mains powered, but should the supply fail or portable operation be required, 8 dry cells are automatically switched in.

YAESU + KEN + KYOKUTO + SMC + BELCOM + MICROWAVE MODULES + KW, etc.

ANTENNAS AND ACCESSORIES : We now have a large range from stock

JAYBEAM, HYGAIN, CUSHCRAFT, MOSLEY, BANTEX, CDE

For details and prices see the main SMC advertisements in this magazine.

EDDYSTONE SALES AND SERVICE: Our usual full, personal attention to your requirements Manuals for Eddystone receivers are available phone for details.

Eddystone EB35 Mk. III in stock at £200.00 + VAT

Multimeters and Injectors (Carriage 75p VAT 8%)

80 Microtest ... £14-50 68R Microtest £22-50 68G Microtest ... M63 Injector ...

... £18·50 ... £5·95



AMATEUR RADIO (Chas. Young Ltd.)
170/172 Corporation Street, BIRMINGHAM B4 6UV
Tel.: Birmingham (021) 236 1635. Open: Monday-Saturday 9.00-5.30
MULTI-STOREY CAR PARK AT REAR OF SHOP NOW OPEN





YAESU MUSEN

FRG7 Synthesised General Coverage Communications Receiver.

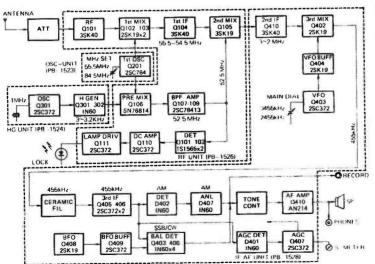


The FRG7 is a solid state mains and 12v. receiver offering continuous coverage 0.5-30 MHz at a constant tuning rate and specifications unparalled in its price range.

Its advanced circuitry provides superb performance either as a standby receiver or for SWL's (BC and Amateur Bands

It provides equivalent performance to 30 crystal controlled converters feeding a low IF, but without the image and other problems of such an arrangement, by the use of a Wadley loop (using the same VHF oscillator to mix up, then after pre-mixing with a stable crystal source down again (this cancelling all drift from the variable oscillator)).

The signal path starts with the choice of 3 antenna connectors : for 1-6-30 MHz, a 50/75 ohm feed (to a SO239 (UHF) coax socket and a binding post) and for 0.5-1-6 MHz (medium wave) a separate high impedance binding post. A 3 position 0-40dB switchable attenuator aids reception of very strong signals and reduces adjacent channel interference. The low noise MOSFET RF amplifier provides a SSB sensitivity of 0.25 µV (for IOdB N + 5/N at 10.5 MHz) and is sharply tuned by a well calibrated "pre-selector" capacitor with 4 band switched coils. Its output is low pass filtered (fc = 35 MHz) removing VHF image problems from the following mixer. This comprises a pair of JFETS, driven by the "MHz set" 55-5-84-5 MHz, oscillator, which upconverts the signal to the band pass first IF to 55 MHz + 500 kHz where it is MOSFET amplified. The secondlF of 2-3 MHz is produced by a FET mixer by hetrodyning with the synthesiser derived 52-5 MHz signal. A 1 MHz crystal oscillator and diode harmonic generator produces a 3-32 MHz comb spectrum. This, with the first hetrodyne oscillator (MHz set) is fed to a dual balanced i.c. pre-mixer. The output is expurged by a multiple stage selective amplifier producing the 52-5 MHz second oscillator. A small fraction of this is rectified, DC amplified and lights the "lock" LED (saving power) when the MHz oscillator is malset. The 2-3 MHz signal is MOSFET amplified and fed to the third mixer (a JFET whose input and output are tuned by capacitors ganged to the main tuning control) where it is hetrodyned to the final IF by the main VFO which covers a 1 MHz range (2.455-3.455), is clearly calibrated, to 5 kHz (or better), well buffered, and highly stable. The third (455 kHz) IF starts with the ceramic selectivity element and is followed by two stages of bipolar (the first in the



signal path) amplification before the choice of detectors; twin diodes for AM, or a 4 well diode product detector, with buffered switched frequency (for selectable sidebands) B.F.O. A diode rectifies, a fraction of the output from the final IFT, this is boosted to drive the illuminated "S" meter and automatically gain control the MOSFET amplifier in the RF, second and third IF stages, reducing fading and distortion. Immediately following the demodulator is an automatic noise limiter, highly effective in suppressing pulse type interference on AM signals, and a three position "tone" switch a (high, low or band pass) audio filter, reducing the bandwidth to that required. A transformerless AF amplifier; delivers a generous 2W to the internal 5" x 3", or external speaker, drives a phone jack, and a "volume" independent output for tape recorder. The receiver is, mains (234VAC), external (12v. DC) or internal dry cell powered, the most economic source being automatically chosen. This is reduced to a scable regulated 10v. (or 9v. for oscillator and the harmonic generator). A dial lamp switch is provided to conserve power on battery operation.

SUPER, STABLE, SYNTHESISED, GENERAL COVERAGE RECEIVER

OUR AGENTS

Amateur Electronics, 508-514 Alum Rock Road,

South Midlands Communications Ltd., Western Electronics (UK) Ltd., S. M. House, Osborne Road, Totton, Alum Rock, Birmingham B83HX Southampton, Hampshire SO44DN

Fairfield Estate, Louth, Lincolnshire LNII 0JH

THE COMPLETE RANGE

Keep it to yourself, won't you, but did YOU know that we have the widest range of VHF and UHF equipment available to meet the most stringent requirements of the discerning amateur radio enthusiast, who is continuously endeavouring to keep his shack up to date without upsetting his bank manager. It's no secret, though, that we have recently expanded our entire production capacity, enabling us not to just manufacture our standard range of first class VHF/UHF converters and varactor triplers, which

have gained world wide acclaim over several years, but to ahouse new interest by launching on to the market certain new products such as our 50 MHz and 500 MHz frequency counters. 10 500 MHz prescaler and our latest range of all-mode linear transverters for 144 MHz and 432 MHz. This month we are briefly reviewing this wide range, but please do not hesitate to contact us either by post or telephone for any technical details, or to request detailed data sheets for any of the products mentioned below

> 422 MH-432 MHz all-mode linear transverter, Features: 10 watts RMS output power

DIGITAL PRODUCTS

Six digit 50MHz frequency counter. Frequency range: 0.45-50 MHz. Input sensitivity: Better than 50mV RMS. £66-96 inc. VAT.

Six digit 500 MHz frequency counter.
Two ranges: 0.45-50 MHz.
50-500 MHz.
Combined version of MMD050 and MMD500P.
485-32 inc. VAT.

Acrial changeover achieved by a bin diode switch.

432 MHz DOUBLE CONVERSION all-mode linear

transverter.
Features: 10 watts RMS output power for 10 watts reatures: 10 watts RMS output power for 10 watts
144 MHz input,
10dB receive gain.
3-0 dB noise figure.
Aerial changeover achieved by as pin diode switch.
2144-146 MHz.
2149-63 inc. VAT.

432 MHz receive converter featuring 2 RF amplifiers and a MOSFET mixer. Typical gain 30dB. Noise figure: 3-8dB. 14-16, 18-20, 28-30, 144-146 MHz. £24-75 inc. VAT.

Features: 10 watts 30dB receive gain. 3.0dB noise figure.

28-30 MHz. £109-13 inc. VAT.

MA MH

MMT144/28

J44 MHz linear all-mode transvertes. Features: 10 watts RMS output power, J0dB receive gain. 2-5dB noise figure.

Aerial changeover achieved by a pin diage switch. 28-30 MHz.

I.F. : Price : £88-88 inc. VAT.

Single conversion 144 MHz receive converter with protected dual gate MOSFETs. Typical gain: 30dB. Noise figure 2:5dB. 12-14, 14-16, 18-20, 24-26, 28-30 MHz. 620-25 inc. VAT. MMC144/28

OTHER LE.'s :

Double conversion 144 MHz receive converter which achieves good image rejection at low intermediate frequencies. 2-4, 4-6 MHz. 220-25 inc. VAT. MMC144/2 :

OTHER LE'S

MMA144 : Low noise preamplifier with two independent

Typical gain: 18dB. Noise figure: 2-5dB, ALSO AVAILABLE FOR 70 and 136 MHz. £14-63 inc. VAT.

Price :

1,296 MHz.

1,296 MHz receive converter utilising a hybrid ring mixer, with a matched pair of schottky diodes driving a MOSFET 1.F. amplifier. MMC1296/28 /

Typical gain: 25dB. 28-30, 144-146 MHz. £28-13 inc. VAT.

OTHER I.F. s

MMV1296 :

Price

1,296 MHz variator tripler.
Will accept up to 30 watts of \$32 MHz drive mod achieve 60% efficiency
£33-75 inc. VAT.

MMC70 /28 :

Receive converter for 70 MHz: Similar to MMC144/28. 4-47, 14-14-7, 18-18-7, 28-28-7 MHz= £20-25 inc. VAT.

OTHER LF.'s :

70 MHz.

Price :

M'MT432 /28 9

MMT432/144

MMC432 /28 =

OTHER LEAST

MMD050 8

MMD050/500 :

MMD500P

Price .

Price :

Price :

Price >

MMC70/28LO: Similar to MMC144/28LO.

Features buffered local oscillator facility at 43 MHz for transverter use.

E85-31 inc. VAI.
Divide by 10 prescaler to help 500 MHz kapability when used with MMD050.
Fully TTL compatible.
Output level is 2-5 volts p.p.
Input sensitivity: Better than 200mV
Frequency range: 50-500 MHz.
£27-00 inc. VAI.

Price .

Just a phone call will put you in touch with our experienced sales and technical staff, who will be pleased to assist you with any queries you may have,

Incidentally, ALL of our products are FULLY GUARANTEED FOR 12 MONTHS

MICROWAVE MODULES LIMIT

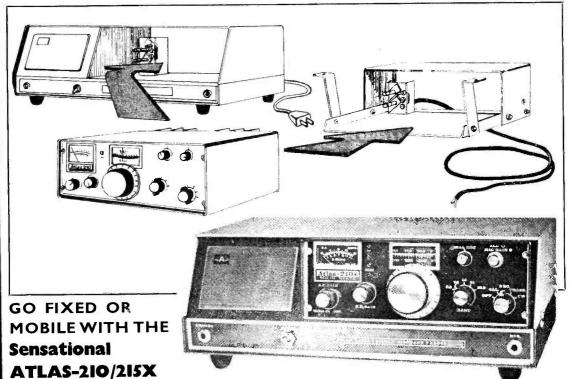
Brookfield Drive, Aintree, Liverpool L9 7AN.


Telephone: 051-523 4011

Telex: 628608 Micro G

AMATEUR ELECTRONICS UK

ATLAS SOLE SWAN PLUS-AGENT SELECTRONICS





* Super Selectivity: The Atlas transceivers feature an 8 pole crystal ladder filter designed especially for Atlas by Network Sciences of Phoenix, Arizona. This filter represents a major breakthrough in filter design with unprecendented skirt selectivity and ultimate rejection. Its superior selectivity has been tailored to take full advantage of the extremely wide range of signal levels that the Atlas front end is capable of handling.

NOT JUST AN IDEAL MOBILE RIG — BUT A SUPERB BASE STATION BY ANY STANDARDS

The Plug-in Mobile Mount has specially designed rear connectors for DC power input, antenna jack, and mic. jack, that match the same connectors on the Atlas transceiver. Thus all necessary connections for mobile operation are made in seconds by merely sliding the unit into the mobile mount.

Fixed station operation is achieved in the same easy manner, since the Atlas Model 220 CS Console Supply has the same rear connector system as the mobile mount. The internal speaker is automatically disconnected and the front facing speaker in the console is turned on. Also the mic. jack is brought out to the front, as well as a headphone jack. The Model 220–CS operates on either 110 or 220 volts. selectable. 50–60 cycles.

AMATEUR ELECTRONICS UK

YOUR FIRST CHOICE FOR YAESU MUSEN!

WHEN YOU BUY YAESU, SWAN OR ATLAS FROMIAMATEUR ELECTRONICS UK YOU HAVE THE CERTAIN KNOWLEDGE THAT YOU ARE PURCHASING YOUR EQUIPMENT FROM A FACTORY APPOINTED MAIN AGENT WITH EXTENSIVE STOCKS OF MAIN ITEMS, ACCESSORIES AND SPARES. EVERY SALE IS BACKED UP BY A FIRST CLASS SERVICE DEPARTMENT AND WARRANTY SERVICE IS SECURICOR COLLECTED AND RETURNED! NO COMPANY HAS BETTER CONNECTIONS WITH THE FACTORIES.



As direct importers we offer you —



- ★ Largest selection
- ★ Large stock of spares
- ★ Full warranty service
- ★ Free Securicor delivery on major items

The FT-221R and FRG-7 pictured here are only two items in the large Yaesu range we carry.

Please note OM's—we never advertise items we do not normally carry in stock.

KEN PERFECT, G3FIK



General coverage RX

A COUPLE OF STAMPS (NO ENVELOPE) BRINGS THE FT-22IR, FRG-7 OR ATLAS LEAFLET. A POSTAL ORDER OR STAMPS FOR 25 PENCE BRINGS THE LATEST YAESU MUSEN MAIN CATALOGUE TOGETHER WITH OUR CREDIT VOUCHER VALUE £1 FOR USE AGAINST YOUR FUTURE YAESU PURCHASE.

GM's PLEASE NOTE—Our full-time branch—Amateur Electronics UK-Scotland—is now open at 287 Main Street, Wishaw, Lanarkshire. Gordon McCallum, GM3UCI, is at your service during normal business hours and will be very pleased to show you the latest products. Tel.: Wishaw 71382.

BRANCH: AMATEUR ELECTRONICS UK—COASTAL, CLIFTONVILLE, KENT

KEN McINNES, G3FTE, THANET (0843) 291297

AGENT: WALES & WEST-ROSS CLARE, GW3NWS, CAERLEON 422232

508-514 ALUM ROCK ROAD 021-327 1497
BIRMINGHAM 8 Telex 337045 6313



PAUL G3VJF



THE ICOM RANGE FOR 1977

- IC-240

 The revolution in 2 metre transceivers. This rig uses a synthesiser in place of a bank of crystals. It has 22 channel capability, and you can programme for any of the 80 channels at 25 kHz spacing between 144 and 146 MHz. A scanning facility and external VFO will be available as optional extras in due course. We supply the set ready programmed for 5 repeater and 10 simplex channels and a facility to listen on repeater input channels is built in. If you think of the cost of crystals you can see why the IC-240 is the best value for money at £198 inc. VAT and delivery.
- 1C-215 The new 15 channel 3 watt portable from ICOM. This is a sturdy little set ideal for use with repeaters—see last month's RADCOM for further details. This set is becoming very popular. Fitted with 12 channels for £162 inc. VAT and delivery.
- 1C-202 The popular SSB 3 watt portable which is sweeping the market. The VXO gives continuous coverage over the ranges 144-0 to 144-2 and 144-2 to 144-4 MHz. The coverage can be extended with extra crystals. See the August 76 copy of Radcom for a review. £172 inc. VAT and delivery.
- IC-211E The most attractive multimode 2 metre rig on the market for use on SSB, CW or FM. There are two fully synthesised VFOs which are tuned with a single knob—a feature of the patent ICOM "LSI" synthesiser. Features include repeater, reverse repeater, VOX, automatic RIT, digital frequency display to the nearest 100Hz, two rate and electrically lockable tuning and mains or battery operation. Send for more details on this aristocratic 2m. rig. 6529 inc. VAT.
- IC-245E A digital p11 controlled FM/CW/SSB rig for mobile or fixed station use—again with the single knob tuning covering 5 kHz steps on FM and 100Hz steps on CW and SSB. Another new concept in amateur radio £396 incl VAT.
- IC-30A The ICOM 70cm, mobile transceiver that sets the pace in sensitivity and quality—not the cheapest on the market but well worth considering. 22 channel capability. Comes fitted with SU8 for £225 inc. VAT.
- IC-225 SPECIAL OFFER. For a limited period we can offer this 80 channel rig at £198 inc. VAT and delivery. See previous adverts or send for details.
- IC-3PA The companion mains power supply for the IC-22A, IC-240, IC-225 or IC-30A. This supply has built in electronic protection which is far faster than any fuse and incorporates an extra forward facing speaker. There is a bracket supplied to hold ICOM transceivers. ESB inc. VAT.
- IC-3PS The companion power supply to the IC-202 and IC-215 which is designed to incorporate the IC-20L linear and supply power for it. £70-29.
- 1C-20L A linear amplifier for the IC-215 or IC-202 to increase the output power to a full 10 watts. A neat compact module with PA protection and automatic change over powered from the rig. 674.
- IC-SM2 An attractive swan neck condenser microphone with a built in pre-amplifier in the base for use with the 202 or 215 which supply power for the amplifier via the mic cable. £26.
- RECHARGEABLE BATTERY PACK AND CHARGER BC-20. An ingenious ICOM product of a set of 10 ni-Cads which fit into two of the battery channels of the IC-215 or 202 giving a full supply voltage, and a charger which fits into the third channel which operates from 12 volts—ie you can charge it from your car or bench power supply while using the rig. The charger incorporates an inverter and current regulator to ensure correct charging conditions. £42.

C TYPE Ni-Cads. A set of nine "C" type (U11) rechargeable cells £22 00. 75p p. & p.). External charger for use with above £12:00 -75p p. & p.). Flexible antenna for IC-215 £4:75.

FOR DETAILS LEAVE YOUR NAME AND ADDRESS ON OUR ANSAFONE (02273 63850) DURING THE EVENING WHEN CALLS ARE CHEAP

Why not see and buy the extellent ICOM range at your nearest Thanet agent—phone for an evening or weekend demonstration.

LONDON—Terry G8BAM (01-556 9366) SCOTLAND—lan GM8DOX (078683 3223) DEVON—Bob G3PQH qthr

WALES—Tony GW3FKO (0222 702982) MIDLANDS—Tony GBAVH (021-329 2305) NORTH WEST—Gordon G3LEQ (Knutsford (0565) 4040)

NORTH—Peter G3TPX (022678 2517) Peter has outlets in HULL—Tony (0482 886392) and the NORTH EAST

HP TERMS AVAILABLE



YOUR SOLE AUTHORISED UK IMPORTER FOR ICOM

THANET ELECTRONICS

143 RECULVER ROAD, BELTINGE, HERNE BAY, KENT (02273 63859)





DAVE G4ELP

JUST A FEW OF THE EXCITING RANGE OF ICOM 2 METRE AND 70 cm EQUIPMENT



ICOM - FOR QUALITY IN 1977

I LIKE ICOM - DON'T YOU?





THANET ELECTRONICS

HERNE BAY

KENT





NOW PUBLISHED -

the WINTER 1976 edition

which includes designs for -

500 MHz DFM PRESCALER 13 cm. RECEIVE CONVERTER 13 cm. & 23 cm. INTERDIGITAL FILTERS 23 cm. POWER AMPLIFIER CALLING-TONE DECODER

Send £1.15 for a copy of this edition or £4.35 for all 1976 editions. Also 1977 subscription, £4.30

VHF COMMUNICATIONS is the English language edition of the German publication UKW-BERICHTE, a quarterly amateur radio magazine especially catering for vhfjuhfjshftechnology. It is published in spring, summer, autumn and winter.

All special components required for the construction of the described equipment, such as printed circuit boards, coil formers, semiconductors and crystals, as well as complete kits, are available for despatch direct from Germany. Many of the printed circuit boards, in addition to a few selected kits, are stocked in the U.K. A price list of kits and materials is available—send sae for your copy ORDERS TO: VHF COMMUNICATIONS AT ADDRESS BELOW

atronics

The Eurocat ST5B RTTY Terminal Unit is now available from stock. A few of the features are:

- Tuning indicator arrangement using LED's to aid receiver tuning.
- Built-in AFSK oscillator for use with AM, FM, or SSB transmitter.
- Front panel controls for 170Hz/425Hz shift. Normal/Reverse shift, Normal/Reverse AFSK. Receive/Transmit.
- * Ready assembled, Tested and GUARANTEED for 12 months. Metal Cabinet 11 x 3 x 8".
- Available exclusively from Catronics Ltd. Price only £70.00 + VAT (£8.75 + carr. (£1.25).
- Receive only version (without AFSK oscillator) also available £60.00+ VAT (£7.50) + carr. (£1-25).

Cheques and P.O.s should be crossed and made payable to "Catronics" or "VHF Communications" as appropriate.

COMMUNICATIONS HOUSE (Dept. 714), 20 WALLINGTON SQUARE, WALLINGTON, SURREY, SM6 8RG Telephone: 01-669 6700

Can YOUR Antenna do all this?

A small selection from our huge file of testimonial letters on the JOYSTICK VARIABLE FREQUENCY ANTENNA (0.5 30.00 MHz).

Carl V. Guest, Mount Vernon, Ohio, writes—"I set the Joystick antenna on the floor of my operating room which is at street level. On 40 meter CW I worked out to a distance of 700 miles in the afternoon."

"CQ" Magazine-"If you are high enough the antenna will operate (especially at 15-20) as well as the well-known 3-element beam with which we compared it. The tests were 'operational, not compared it. The tests were 'operational, not theoretical!'. We find that if we can hear 'em we can work 'em-and in most cases with a 100 watts input.'

K6MDJ-"Early results are astounding. I've been using a trap dipole for 40-20-15. This JOYSTICK out-performs the dipole 2 x 1."

G3UGB—"Extremely good reports on 160 meters and 80 meters."

W5CJV—"Do I like the JOYSTICK? I guess so! I took five antenna down and now use the Joystick

IN USE BY AMATEUR TRANSMITTING AND SWL STATIONS WORLD-WIDE AND IN GOVERNMENT COMMUNICATION.

> SYSTEM 'A' £36.00 250w. p.e.p. OR for the SWL

SYSTEM 'I' £42.60

500w. p.e.p. (improved 'Q' on receive)

PARTRIDGE SUPER PACKAGES

All packages feature the World Record Joystick Aerial (System "A"), with 8ft, feeder, all necessary cables, matching communication headphones. Delivery Securicor our risk. ASSEMBLED IN SECONDS! — BIG CASH SAVINGS!

PACKAGE No. 1

As above with R.300 RX SAVE £17.28 !

£210.55

PACKAGE No. 2

Is offered with the FRG7 RX. SAVE £12.21 !

£193.11

PACKAGE No. 3

NEW — LOW PRICED PACKAGE. The all all solid state SMC 73 with all the Partridge extras. SAVE £17-28! plus.

£154.86

RECEIVERS ONLY, inclusive delivery, etc R.300 £184.50

SMC73 £128.81 FRG7 £162.00



Just telephone your card number



Phone 0843 62535 (or 62839 after office hours) or write for details—send 8½p stamp

NOTE: All prices are those current at time of closing for press, inclusive of then current VAT and carriage.

BOX 4, PARTRIDGE HOUSE, PROSPECT ROAD, BROADSTAIRS, CTI0 ILD. (Callers by appointment).



ADVERTISERS' INDEX

		Page
Amateur Electronics Amateur Radio Exch. Baginton Electronics B. Bamber Electroni	UK 1	76. 77
Amateur Radio Exch.	ange	82
Baginton Electronics		127
R Ramber Electronic	cs back	cover
Daarman	cs buch	126
I Distratt		114
D. Birkett		114
British National Radi	io and	
Electronics School		117
C. & C. Electronics		119
Cambridge Kits	400.00	12/
Catronics Ltd.		80
C.B. Electronics		113
I. N. Cline		119
Colomor Electronics I	Ltd	126
Com-Tek (Mids.) Ltd	d	118
Crayford Electronics		124
Datong Electronics L	td	113
G3HSC (Rhythm !	Morse	
Courses)		126
G2DYM Aerials		126
G.W.M. Radio Ltd.		125
Hamgear Electronics		125
Ham-Spares		115
D. P. Hobbs I td		123
I Vu		115
K W Communication	e I td	82
Lee Electronics I td	is Ltu.	112
Love Electronics	Frant	COUR
inside fro	nt cover	65 66
Baginton Electronics B. Bamber Electronic Bearman J. Birkett British National Radi Electronics School C. & C. Electronics Cambridge Kits Catronics Ltd. C.B. Electronics I. N. Cline Colomor Electronics Lomy Electronics Candridge Kits Comy Electronics Lomy Electronics Datong Electronics Datong Electronics Datong Electronics Datong Electronics Datong Electronics Lomy Electronics Lomy Electronics Lomy Agrials G.W.M. Radio Ltd. Hamgear Electronics Ham-Spares D. P. Hobbs Ltd. J. Yu K.W. Communication Lee Electronics Linside from S. May Ltd. M.H. Electronics Microwave Modules I Mosley Electronics Long Mosley Electronics Long Electronics Microwave Modules I Mosley Electronics Partidge Electronics Partidge Electronics Partidge Electronics Partidge Electronics Partidge Electronics	in cover,	127
M H Flectronics		126
Microwave Modules I	td	75
Mosley Electronics I t	d.	110
Northern Padio So	rieties	117
Association	cictics	117
Partridge Electronics	Ltd	80
D M Electronic Service	Ltu.	119
Padia Shack Ltd	CS	67
Northern Radio Soc Association Partridge Electronics P.M. Electronic Servic Radio Shack Ltd. Radio Society of Britain R.T. & I Electronics L	Grant	07
Duitain	Great	122
DT & Flastropies I	٠	116
Carall Advention and	10	1 126
Small Advertisements	12	1-120
Solid State Modules	• • •	110
Britain R.T. & I Electronics L Small Advertisements Solid State Modules Southern Valve Co. South Midland Comm		120
South Midland Comm Ltd Spacemark Ltd Spacemark Ltd S.S.B. Products Stephens-James S.W.M. Publications cover, Tape Talk Technical Associates	unication	S 72
Consequents I 4 d	70, 71, 7	2, /3
Spacemark Ltd		119
S.S.B. Products		127
Stephens-James	68	, 69
S.W.M. Publications	Inside	back
cover,	120, 122	, 128
Tape Talk		12/
Technical Associates	(A 4) A	121
Teleradio Electronics	***	126
Inanet Electronics	78	79
TMP Electronic Suppl	ies	127
Tape Talk Technical Associates Teleradio Electronics Thanet Electronic Suppl. Reg Ward & Co. Ltd. Waters & Stanton	4 4/4	124
Waters & Stanton		
Waters & Stanton Electronics Geoff Watts W. H. Westlake Yaesu-Musen Co. Ltd	110), 111
Geoff Watts	8.3	122
W. H. Westlake	• • •	127
Yaesu-Musen Co. Ltd	. 084	74

SHORT WAVE MAGAZINE

(GB3SWM)

ISSN: 0037-426f

Vol. XXXV	APRIL, 1977			No	. 402
	CONTENTS				
					Page
Editorial—Policy	100 Yest 100 Inc		,	grade	83
Communication and DX	News, by E. P. Essery.	G3KFE	163	world.	84
40-Watt P.E.P. Linear by D. Johnson, G4		Metres,		.,.	88
All-FET Transmitter for		urst, B.A.			90
Simple Receive Adaptor	r, by G. C. Dobbs, G31	RJV	. 174	kinia.	92
Weather-Proofing a Di by M. J. Frost, G30		Aerial,	• 4	2.60	92
QRO Power Supply for by J. Macassey, O2		ıt, 		14.2 (6)	94
Calibrating your Reflect	tometer, by L. J. Carpe	nter, G40	CNH	ios e	95
Lecher Lines, by F. G. R	Rayer, T.Eng.(C.E.I.), A.	I.E.R.E.,	G30G	R	96
Dial Lighting the Trio 22	200GX, by I. M. Cage, (G4CTZ			96
VHF Bands, by N. A. S	S. Fitch, G3FPK	150		O	98
R.F.I., by E. P. Essery	, G3KFE	844			102
The Month with the Clu	ıbs—From Reports		***	25.00.0	105
Vertical for Home Stati	ion Use, by W. R. Long	mire, G3	TKL	*:4 *	109

Editor: PAUL ESSERY, G3KFE/G3SWM

Advertising: Charles Forsyth

Published at 34 High Street, Welwyn, Herts., AL6 9EQ, on the last Friday of the month, dated the month following.

Telephone: 04-3871 5206 & 5207

Annual Subscription: Home: £4.80, 12 issues, post paid Overseas: £4.80 (\$10.00 U.S.), post free surface mail

Editorial Address: Short Wave Magazine, 34 High Street, Welwyn Herts. AL6 9EQ, England.

Prices shown in advertising in this issue do not necessarily constitute a contract and may be subject to change.

AUTHORS' MSS

Articles submitted for Editorial consideration must be typed double-spaced with wide margins on one side only of quarto or foolscap sheets. Photographs should be lightly identified in pencil on the back with details on a separate sheet. All drawings and diagrams should also be shown separately, and tables of values prepared in accordance with our normal setting convention—see any issue. Payment is made for all material used, and it is a condition of acceptance that full copyright passes to the Short Wave Magazine, Ltd.. on publication.

C Short Wave Magazine Ltd.

E. & O. E. VAT Reg. No. 239 4864 25

Get the Optimum from your



-STOP MISTREATING IT!

Match your antenna system to the PA stage with a KW 107 - observe your TX 'Waveform' with a KW 108



KW 202 RECEIVER
One of the finest Amateur Band
Receivers on the market. SSB filter
and "Q" multiplier. Excellent
sensitivity and stability. Two speed
tuning 10–160 metres.

Write or phone for catalogue.



KW202





*Easy terms equipment available over 12, 18 or 24 months.

The Shop with the Smile!

AMATEUR RADIO EXCHANGE

PROPRIETORS; BRENDA APTAKER, BERNARD GODFREY (G4AOG)



by telephone Easy terms

up to 3 years Securicor delivery

The Aladdin's Cave for the enthusiast, with a secondhand selection that is second to none. Come and browse . . . Come and buy . . . Come and have a cup of Brenda's coffee either way!

SECONDHAND

Hundreds of items, including as we go to press, Heathkit SB104, Drakeline 4C. IC202, FT101E and 221R, Trio and Eddystone Receivers, Termiprinter and VDU.

Phone for full details of current stocks and opening hours.

NEW EQUIPMENT

Full range of Yaesu, Icom, Standard, FDK, Swan, Microwave Modules, QM70, Antenna Specialists, Bantex, Jaybeam, KW. Hy-Gain. etc.

> * NOW IN STOCK * IC 202/215/240 FRG 7. Multi II and UII

2 NORTHFIELD ROAD, LONDON, WI3 9SY

Tel.: 01-579 5311

The SHORT-WAVE Magazine

FDITORIAL

Policy

Ever since its first issue, the SHORT WAVE MAGAZINE has been independent independent in the sense that it will not act as a mouthpiece for any group of peoplemany have tried to buy the approval of this column, none have succeeded. That goes for the new regime as much as the old.

We come to our task when the hobby is at the crossroads, both technically and in relation to the world in general. On one hand, ever-increasing sophistication of equipment, to the point where the owner sends it away to be mended because it is beyond his abilities and test gear to repair it. On the other hand, an increasing awareness of elegance in the station, in the beautiful simplicity of some of the QRP gear—a good signal with a minimum component count. On the one hand, a breed of amateur who has never tuned a receiver but simply has a switch to take him from channel to channel, repeater to repeater, with his black box; his ambit depends on his local repeater not failing. On the other hand to this we have the techniques of Moonbounce, and Oscar, taking amateurs right to the limit of their abilities both technically and on the operating plane.

To write fairly, and well, of all these things, is a daunting task; the measure of success the approval of you, the reader, expressed by your continued support. For our part, we will do our utmost to justify that support.

Moliens (3KFE.

COMMUNICATION and DX NEWS

TT is really quite remarkable how all-embracing Mr. Murphy and his (in)famous law are, in the practice of any activity. For example, one morning we noticed the lead-in to the long-wire was snapped-off at the window, leaving the aerial end flying merrily in the breeze, so, we made a mental note to fish it back in and remake it as soon as convenient. However, next time we looked at the gear, it didn't seem to load up quite like it normally does on the HF aerial-not surprising when we discovered the flying end of the long-wire was nicely wrapped around one of the more important parts of the anatomy of the HF aerial.

Luckily no damage was caused to the rig by this mishap, as we always "tune up" the ATU first as near as can be on receive before offering it any RF.

On the Air

No doubt about it now, things are quite definitely beginning to show a slight upturn. Indeed, at one look at the sun, it had a definitely "measles" look about it, although not much of the sun spots seem to have stamina, with the result that conditions in practice have been somewhat like the curate's egg.

Ten Metres

One supposes, having made the statement in the previous paragraph, it behoves us to prove our point-and what better way than by mentioning Ten-metre activity? However, before we look at the recent past, let us gaze into the crystal ball. The Ten-metre Activity Day game, designed to ensure retention of the band by demonstrating 28 MHz activity at the bottom of the solar cycle, has been quite entertaining; the next one will be for 24 hours from 0001 GMT. and to add a little to the fun, it will be in the form of a contest with some interesting prizes. Electronics are providing a Hansen SWR bridge, Cambridge Kits a tunable AF notch filter kit, Polar Electronics Development a VHF wavemeter, and G4MH's Amateur

Radio Shop a copy of Part 1 to the new RSGB Communications Handbook; it is hoped there will be another one as well, so that it will be possible to present first and second places in the CW lists, and the same for the Phone types, the while leaving a prize to be picked up by the leading SWL entrant. Even if you don't like contesting as such, please, as many as can, come on and swap a few reports and numbers, and if you have any thought for the retention of the band, show an entry. Swap the usual RS plus three figure serial number: the frequencies to watch should be 28 to 28.1 MHz for CW, 28.5 to 28.6 MHz for the Phone wallahs. Send your logs in to D. A. Whitaker, Hillcourt, 57 Green Lane, Harrogate, N. Yorks, posted to arrive not later than May 31. Even that deadline is going to make some hard work for SWL Whitaker if he is to get some results out in time to be "news."

Turning to the last one, it fell, sadly, on the day when the ARRL Contest was on, and so much activity was syphoned off to 21 MHz. However from the 22 logs, there were a total of 178 U.K. stations active, mainly having groundwave contacts, although the band did open to Africa around 1100 with ZEIAM, and again at 1345 to ZESJB, and yet again around 1500 to ZS6—this latter opening seemed to have two peaks in short order, ZS60S being reported at 1459 and again at 1511z.

The only other mentions of Ten in the reports came from G3PKS (Wells) and our old friend ex-To deal with 'PKS first, Jack worked G31CH near Cullompton in Devon-G3ICH has an indoor loft aerial, and clearly the path must be good between them as the OSO was repeated some days G3PKS comments that he wonders who was most surprised, G3ICH or G3PKS, at the 599 each Jack also mentions the Hinckley Point Radio Club, who have a net on 28.9 MHz at 1900z. in which he has been made most welcome; he feels sure they would be pleased to receive other check-ins

E. P. Essery, G3KFE

from people within range, each Tuesday evening.

Fifteen Metres

This one seems, in general, to have been more "open" than most of us had realised, with the result that the few users of the band were able to chase their DX relatively Ex-G2XC is still experimenting with his 21 MHz loft aerials, getting them right "on the nose"-he has now built up the "Antennascope" from the September 1976 SHORT WAVE MAGAZINE, and finds it an extremely useful tool; one interesting thing he did with it was to use it to measure the input impedance of his SB303, which turned out to be around 100 ohms rather than the "nominal 50 ohms" given by the maker. This is indeed very true, and the writer knows of no receiver, amateur or professional, right up into the very expensive beasts, where the input impedance is always what it should be; and indeed to hold the nominal figure over several bands and across the whole of any individual band is as near as dammit to an impossibility. It is for this reason that yours truly prefers to use a noise bridge for his aerial measurements in which the receiver becomes no more than a null detector, and even then is "padded off" by an attenuator between the bridge and the receiver to make quite sure the receiver input reactance is not yielding false answers. To his DX; Ted noticed this "DX on a dead band" business several times, particularly involving 9M2DQ and his regular 1000 skeds, and again with ZS6CR running his twice-weekly skeds with the Horndean club locals. CW has accounted for A2CED, FRØDCK, HK1DP, KZ5VV, VP8PL, this last believed to be in S. Orkney, VS6HY, plus FMØCOO, SSB contacts with PJ2ARI, FR7ZL/T, PJ31DP, VP2AAB, VP2MXW, ST2SA. VP2SAU, VP8HA, VS6DO. VS6EG, XEIKB, YBICS, ZL2NY, ZL3PX, 5U7AG, and 9D5D.

G3CED/G3VFA with the QRP rig seem to have managed to find a





The husband-and-wife Top Band team of Ludek (OK1HAS) and Dagmar (OK1DDL) Lendl.

bit more time for operating, and the CW made the grade with UA6BF, K4AIZ, WB2SJG, UK6AAJ, and a considerable number of Europeans, not to mention an indication of the presence of the Poltava Pest in the log whenever it surfaced—this last seems a good idea, particularly in the knowledge that the West is also getting ready to test out and operate an over-the-horizon radar if newspaper reports are to be trusted.

Nice to have a log in again from G4EVO (Broadstairs), not a thousand miles from G3CED, and also with QRP and a Joystick. A note in the log indicates that on New Year's Eve the OM went down with 'flu, and no sooner was he up again that he acquired a poisoned forefinger and thumb on the left hand—a good start to the year! However, once the offending digits were back in condition, they were given, shall we say, an adequacy of exercise in pounding the brass.

A distinct change of tune is to be noted at G4EAN (Nottingham), who is actually finding time to operate-the saltmine must be running dry! Seriously though, it is most frustrating to have a shack well equipped and a good aerial system and have to see it go to waste for want of a few spare manhours. 21 MHz last month yielded a "first" which Ian forgot to mention in KV4CI, while the present crop include EA8OA at noon, WB4VHE and WB2IMU both CW and worked as the "afters" bit of the lunchbreak, plus K4DUZ, I8ZFO, and

ZS5BH which were all taken at the

time of the afternoon tea break.

Down in Newton Abbot lives G4EDG, who comments on the way the JA's-even the strongest-seem to drop out so suddenly at noon, almost in mid-sentence. However, the bad take-off to S. America on didn't prevent Steve from knocking off YBØACT, OA7BI, 6W8LX, ZD8DO, VP2KJ, WB3BEV/ YV1. JA8UI/PZ. W6OL/VP2A, JR3XMG, JA2SE, JR2STX. VP9AT, LU9CV, W's, VU2LO, KØKES (Nebraska), and K4RID/Ø in Colorado.

G8PG (Wirral) seems to be a real ORP fanatic, with 40 countries worked in five continents; and so far this year the improvement in band conditions has been noticed, 9 watts of RF vielding contacts with UA9, UL7, and EP2; during the CW leg of the ARRL contest, the first weekend saw 3 watts to a long-wire at 22 feet produce some thirty transatlantic contacts in six hours, W1-2-3-4-9 plus VO1AW, the latter being of considerable interest to Gus in that he flew right over it on his trip to the States, and what he saw makes him reckon that VO1AW has the best location in all North America for working Europeans.

Next we have A4XGZ (Salalah) who used 21 MHz quite a lot, and his SSB seems to have been used to satisfy the European demand during the mornings, while after lunch it was the DX trail, over to South America; an odd one noted in the log was BU5CZ—surely not a genuine Chinese station, or was it a typing slip? On an entirely different

tack it is very noticeable how Tony can when the band is open, run through a whole log page without ever moving his own frequency—so much different to logs from, say, G, who are for ever "on the move" around the band in the search for DX.

G3PKS (Wells) has a sense of humour-he remarks that February 19 there was a contest on and so he "exchanged 599 reports fairly truthfully—with half a dozen stations in a half-hour!). Pressing on to February 24, W6QL/VP2A was raised, and the first three days of March were productive of LU1HDC, 4X4HO, W5AC who was lost in noise, WB8HOG, A9XS, PY4BYI, and UAOBL. March 2 also yielded an interesting contact with YU3EO/ MM, who sounded as though he was well into the Bristol Channel but in fact was near CT3; he was again 599 on the following day when he was getting close to Gibraltar. On to March 4, and this was a bundle indeed. with bumper UJ8AQ, UB5UBM. JR6RRD. EP2LA, YO9APK, W2MNK, and, after the call to eat had been responded to, PYIDUB was hooked just as the band was dropping out. A Gotaway was VU2BK, who went back to an OH; both sides of this contact were heard and all was set to call him again when the dreaded dinner bell called!

Twenty

As usual, this is where the big business is transacted; and our first reporter here is G2HKU (Sheppey), who incidentally seems to have been rather more "radioactive" than your conductor can ever recall: SSB contacts were made with ZLIVN, ZL3RS, ZL3SE, ZL2GG, ZL1AAE, ZLIVE-which at least showed quite definitely that Ted was getting out on the one hand. and on the other that ZL was still conductor. there-your who admittedly cannot be on at the best times for ZL has almost forgotten what ZL means! A rather greater variety of stuff was anapped up on CW, such as JA4AQZ, WA7BSZ (Montana), W7ISY (Utah). VK3UOT, UH8BZ, W6MTJ and ZLIBLR who is ex-G3RHJ.

F9UO is another of the Joystick brigade, and to make life more interesting he lives in one of these enormous tower blocks. This makes his log all the more interesting in that one can hardly imagine a worse location for an amateur station, and yet, like last month, F9UO seems to be quite able to hold his own; all continents were worked with the exception of Oceania: 9D5A. umpteen stations in North America, VE6, a goodly crop of South Americans, and a varied assortment of Asians. Africans were there too. but not in the same quantity a situation which, one fears, is only too common in this day and age.

G3EVO, once he was operational again, seems to have found his happy hunting-ground on Twenty. and has to a considerable extent left Forty and Eighty alone. Looking through the G4EVO log pages one can imagine his frustration when the "HM3" turned out to be no more than an HA3 sending Martian morse! Summing it up, G4EVO seemed to be out of luck over the period under review, working umpteen Europeans but not managing to penetrate further.

On the other hand, G3CED, so close to G4EVO and with, broadly, similar gear, seems to have fared rather better, though to be fair George has comments on his log about "dead lucky here!" on the DX log entry lines. Apart from W's a call to JA7YC/MM was returned, and Aki was 'way down in the Antarctic; while the UA1ZBQ in Murmansk brought back lots of memories — George's last contact with this area was back in 1928, when he was working from HMS

Godetia in what history will probaly call the first cod war; the ship had a rotary spark transmitter, and ashore George also used a Poulsen Arc—but the 2-watt contact of 1977 was much easier to complete, such is the nature of progress!

Digression

A polite way of saying we've lost the trend of thought! seriously for a moment, that remark about spark in the last paragraph rings a bit true - the broad bandwidth of the damped wave from a spark rig would mean that the actual power on a particular frequency was probably pretty low, so that a guy with a narrowband receiver would be at a disadvantage compared with the wider band older receivers. And. come to think of it, the actual rate of progress in the communications field back in the 1920's was much faster than it has been in the last twenty years.

If you are quick on the draw, this reminder of the CQ WW QPX Contest weekend is of use -- swap a five-figure number comprising RS plus the usual serial number starting with 001. QSO points are three for each contact on 14, 21, 28 MHz, and six on 1.8, 3.5 and 7 MHz; the multiplier is the total number of different prefixes worked. contest starts at 0001 on Saturday. March 6, and finishes at 2359 on March 7, which should give you plenty to do: but you must take 18 hours out of this for a rest period. divided into up to five periods all to be clearly marked in the log.

From ARI, we have advance information that to celebrate the 50th anniversary of that society's founding, there will be some form of celebration in Florence in September this year it all sounds quite interesting, and includes, we note, a session at which the ITU Convention in 1979 can be subjected to international scrutiny. For the rest there would appear to be a nice balance between ceremony, the appetite, history (by way of an exhibition) the future (by way of seminars on this-and-that), an operational station IK50ARI on all the permitted bands, and an effort at both EME and satellite working. I5XRR is the chap with all the data at his finger-tips; but we understand he will in due course send more details. However for the record Renato Regazzini, I5XRR Via Dell'-Agnolo 76, Firenze 50122, Italy, should reach him if you feel you have anything to contribute or want him to make you a reservation.

Top Band

Gets hardly a mention this time, with only G2HKU showing a goodly number of contacts. yielded GD4BEG, GM3TMA/A (Fair Isle), KIPBW, PADHIP and PAOPN and YU2HDE; CW was used to work YU2RQG, YU2RTW, OL8CGB. OLOCFI. OL5ATG. OL5AUZ, YU2OB, OH3PE/OH0, OEIKTW. KV4FZ. GM3CFS. OK5TLG/P, GM3ZSP, GW3GWX. GM3PFQ, OKIHCH, DL1FL, YU3AR, OL9CGL. DL8CT. EI4BK. El9J, GD3FXN, OKIDDL.

Steve at G4EDG is intrigued with the band, he having got one of Holdings mod-kits for his FTDX560; it worked out easily on the receive side, but there were some minor snags with the transmit position, which were soon sorted out. An initial trial with the eighty-metre aerial plugged in and the rig on Top Band seems to have been mildly pleasing, with the Europeans in the bag and a couple of W's heard at good strength, so a special exercise now is to build a dedicated Top Band aerial and take a serious interest in the band-Steve seems to have progressed ever downwards in frequency since he has been writing-one begins to wonder whether he'll end up at DC and then furn into a negative frequency?

Eighty

Seems largely to have been only mentioned seriously by the QRP gang on CW-and yet, the more one digs into the letters and logs, the more one realises that a tremendous amount of work is being done on the band in a quiet sort of way. F9UO's use of different coloured pens for his loggings on each band emphasises the point somewhat, Rene having covered all of Europe, and kept a weekly sked with G3VMK which they both seem to have no problem whatsoever in keeping, as the "time" entries in the log attest, not to mention the reports exchanged.

G2NJ (Peterborough) seems to have had a fight with his typewriter:

a close-run battle but Nick eventually beat the machine into submission. However, from your conductor's point of view it was a little odd to receive a report on several sheets of paper each smaller than any standard size, which when married-up in the correct order ended up as a coherent thought! A later letter indicated, as we say, that the G2NJ machine had been cowed into typing whole sheets of paper. Looking at the reports, G2NJ felt the most interesting was with G6AB in Holland-on-Sea, who had a halfwatt and a very potent signal. G6MU in Bognor Regis was another QRP chap with a big signal, and G6MU/G2NJ were having QSO's in those halcyon pre-1939 days; and G2FWA, just in the testing process after building an HW8. G2CAS of Harrogate, who had three watts to a bit of war-surplus gear and was getting out well enough for him to be tail-ended just as Nick was closing his own QSO. G3KPT of Birmingham, G3FMW of Harrogate, G3UYM of Hitchin, Herts., and G2CP of Scarborough who disappeared before G2NJ could raise him-all the contacts around the mid-day time.

G2BJY (Walsall) seems to have had fun in the Contest with his CW. with all W call areas worked. VE1-2-3 likewise, VE6 and VE7 escaped. For the rest of the month, under non-contest stations. Geoff worked A9XBC, EA8AT, EA8FO, IKOLYN. IT9GXE. IK9PBR. ISØIGV. and IK9USV, both in Sicily, JA31G. JA5CP, KV4AA, OH3XT/OH0. TF3YH, lots of UA9's, UH8HBR, lots of UK and UA7's, a rubberone with UKIZAA/P. stamp UAOGWB, UWOIX and VE7CM, apart from the W call areas and VE1-3.

Eighty for G4EDG was largely CW, Steve having decided that the SSB QRM is too much for him to be bothered with. The static level has been creeping up a bit over the latter part of the period, but there were some good times; CW QSO's with UH8HAI, 3AØGZ, JW9WT, OY2H, U18CC, ZL1ST, WA8TOB/C6A, ZL4AV, DK4BP/5N/MM, YV1AD and W5UN, and SSB with FP8ZZ, FM7WE, 9K2DR, KG4FU, and 9Y4NP.

Now Forty

A good band, largely wasted. That is, if you want QRM! Also, insomnia is required if success with the real DX is desired. That situation suits G4EDG down to the ground. even though his Gotaway list contained such as JDIAFH, HSIALD, and WA6EGL/VQ9; the latter had the right idea when he went to split-frequency working, but he went just too far for Steve's RIT to cope with; so, an external VFO adorns the rig now, against a repetition of the incident. One bad thing about the band is that the Plague from Poltava appears to have found a new home on the band, in which it is strong enough to compete with the BC stations. With all these problems, G4EDG still managed to communicate PYOZAE, with JW9WT. KP4ECS. LU6EF. ZP5AO, LU2JV, CN8CF, PY7ND, FG7XA, UM8MBA, WIHUY/VP9, AP2MC who said he had ten watts to a dipole, W7ZMD in Arizona. YVIAD, K5RC, 9D5B, ZL2UV and of course the W's.

It was all CW for G2HKU, who tangled with W1DA, W2GW, N3EA, W4DHZ, K2UME/4, W4QM, ZL3LM, and YV1AD.

Blue is the colour to look for in the F9UO log, for his 7 MHz contacts: but one gets the feeling that Rene just switches the gear to Forty for one whole day once in a while, so he can recover strength for the other bands. Be that as it may, the F9UO signal found its way to various European locations.

As for G2BJY, Geoff seems to have concentrated on the I and IK signals, for the ARI award. However, he would have liked to work the VK and ZL signals but they have not been very good to him despite the fact that G4DF in Kenilworth can work them at will.

Miscellany

A letter from A4XGQ (Masirah) indicates that he is now QRT, as his gear is all packed away for the trip home even though he himself does not expect to be away until April 12 or thereabouts.

The first Malpelo effort for some years will have come and gone by the time you read this, HKOTU having been operational over the

weekend March 12-13. They were allowing a goodly margin for landing and leaving, and when one looks at the photograph of the place that appeared in the columns of West Coast DX Bulletin, one rapidly realises why! QSL's should go to de Radio-Colombiana aficionados, P.O. Box 584, Bogota, Colombia. VR3AH and VR3AR look to be hitting the DX-pedition trail, taking in such places as VR ! (Tuvalu), VR1 (Gilberts), 3D2 (Fiji), FK8 (New Caledonia), FW8 (Wallis), 5W1 (Western Samoa) and ZK2 (Niuie) if the plans fall into place as they should.

That S8AAA on whose authenticity we quibbled last time does look to be the Real McCoy.

At the time of writing F6BBJ was planning to go to Comoro, either with his own call or to visit D6AA, and play over the contest weekend; so again by now he will have departed, and, if all goes well, will surface at Mayotte, and then, if the augurs are on his side, Geyser Reef, followed in its turn by a session on Glorioso.

Looking a little more forward (why the blazes do we always get to know just in time to tell you it's all over?), we see an operation from Kure being planned, KM6EB being the instigator of the plot.

The problem of the Southern Sudan and its country status is now complicated a little more in that DL7FT reports that he will handle cards for ST2RK/ST0, and ST0RC (the latter will be the "proper" call once the licence has been sorted out), and Frank also says the papers will be forwarded to ARRL for their DXAC to decide—which may well mean that at long last they will declare the Bill IRindone's ST2SA/ST0 was also legal.

Sign-Off

Out deadline for next time will be April 8; if you are in any doubt on a given month the rule is: Look for the *last* Friday in the month, and then work back 17 days. This will give you the deadline for the month concerned. Then, write out your reports (not forgetting a Table entry!) and send them to: CDXN, SITORT WAVE MAGAZINE, 34 High Street. Welwyn, Herts., AL6 9EQ.

40-WATT P.E.P. LINEAR AMPLIFIER FOR TWO METRES

D. JOHNSON, G4DHF

WITH the similarity in power output from most commercial VHF equipment, it is often desirable to be able to increase power to overcome QRM, and to increase the DX working potential of the existing SSB transceiver. The unit described was designed as an "add on" unit to be driven by a 10 watt SSB transtransceiver, is of small size, and can be switched in and out of operation easily.

Several thousands of PT4176 series VHF power transistors have poured onto the market in recent years. The PT4176D is a 60-watt dissipation device, designed originally for Class-C operation and has a maximum rated power input of 240 watts around 80 MHz. This device has retailed for under four pounds! The unit described utilises this single device, but similar transistors may also be used provided that HT voltage and bias arrangements are altered accordingly.

Circuit Description

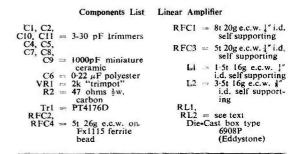
When no voltage is present on relays RL1 and RL2, transmit power and receive input are unaffected to the transceiver. When RL1 and RL2 are wired into the 12 volt p.t.t. line of the transceiver, on transmit drive is applied to the base of Tr1 via the impedance matching network consisting of C1, C2, L1 and C3. TR1 operates as a Class-A amplifier, receiving bias from the potential divider of VR1 and R2. For reasons of stability in the bias network it is important that a "trimpot" of the specified value is used. Miniature carbon presets are not suitable. The RFC's in the base and collector circuits provide isolation from RF travelling to the HT rail. Miniature ceramic capacitors C4, C5, C7, C8 and C9 provide the necessary decoupling. It is important that

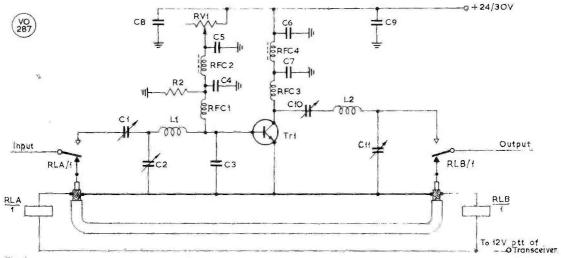
C6 is not omitted and is of the type specified, as without it there would be a great tendancy for LF oscillation of the PA.

The collector circuit of Tr1 is matched into 50 ohms by means of C10, L2, and C11. No switching of HT to the PA is provided. This was found unnecessary as in operation the PA idles during receive at about 50 mA. Only when drive is applied on transmit does the PA draw about 4 amps on speech peaks. Relays RL1 and RL2 are miniature 12 volt s.p.c.o. relays which were chosen because of their large change-over contacts. Although obviously not the "state of the art" method of switching they have proved entirely satisfactory, and have simplified construction.

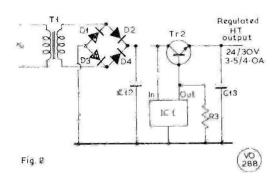
Construction

The PA is built on double sided fibreglass circuit board. Large earth planes are provided for the large circulating currents around Tr1. Islands etched into the earth plane allow components to be mounted directly on the board. The unit is housed in a diecast box which provides both adequate screening and suitable material for dissipating heat with the aid of a large heatsink mounted on the box. Tr1 should be the final component





	Components List	Power Supp	ly
TI -	Primary 240 volts. Secondary 24-30 volts at 3-5-4 amps	ICI	i.e voltagë stabiliser, e.g. MC78240P (24 volts)
Dl ₂ D4	Bridge rectifier, or silicon rectifier diodes, e.g. 1N4001	R3 C12 C13	390 ohms, 5-watt wire-wound 100 uF electrolytic 2000 uF electro-
Tr2	2N3055		lytic

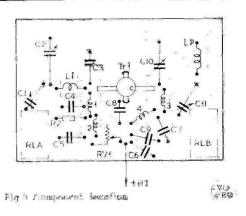


Power Supply G4DHF

mounted, the capstan of which passes through a hole drilled through the circuit board, diseast box and heat-sink where it is securely bolted. Only then should the collector, base and emitter leads be soldered into position.

Power Supply

To ensure linear operation of the PA it is important that a suitable power supply capable of supplying between 24-30 volts at 3.5-4 amps is provided. Fig. 2 describes a suitable supply, IC1 being a I amp i.c. regulator at the supply voltage used. This is used to control the base of TR2 which supplies the necessary output to the




linear. Again, adequate heatsinking for both ICI and Tr2 should be provided.

Operation

The output from the amplifier is connected to a dummy load via a powermeter. With VR1 set at maximum resistance, and a milliameter connected in Tr1 collector circuit, VR1 is carefully adjusted until 30-50 mA standing current is drawn under no signal conditions. The meter should then be disconnected from circuit, reset to a range capable of measuring at least 4 amps and placed in the HT supply. With drive applied, power from the transceiver is matched into the base of Tr1 by adjustment of Cl and C2. C10 and C11 are then adjusted for maximum RF output on the power meter.

No compromise in circuit construction, or power supply requirements can be taken if the performance expected is to be obtained. The prototype has been in operation for several months, is stable and linear in operation, and provides a power gain of over four times that of the driver transceiver. On-the-air reports give between 2-3 "S" points increase, with no deterioration in audio quality or excessive band width.



G4DHF linear amplifier; finished unit mounted in die-cast box

ALL-FET TRANSMITTER FOR TOP BAND

CW FOR THE QRP ENTHUSIAST VFO CONTROLLED

P. DEWHURST, B.A. (Hons.)

THIS very low power transistor transmitter began as an oscillator-buffer chain for a Top Band direct conversion receiver. The receiver used a four diode ring demodulator which required rather more power than a transistor oscillator could conveniently provide, so a buffer amplifier was added followed by a tuned amplifier with a low impedance link winding on the final tuning coil so as to give a reasonable power output at the correct low impedance for the ring demodulator. The power output was found to be enough to light a small bufb connected across the link winding; the bulb was rated at 3v, 40mA which is 120mW. Now, 120mW of RF on Top Band can be made to go places; anyone who

Table of Values

Circuit of All-FET Transmitter for Top Band

Circuit Fig. 1	
C1 == 120 pF	TR 1,
C2, C3,	TR2,
$C12 - 0.001 \mu F$	TR3 2N3819, 2N5248,
C4, C8,	etc.
C10 == 100 pF	L1 - · 45 turns 36 swg
C5, C6,	enamelled wire
$C9, C11 = 0.01 \mu F$	closewound,
$C7 = 25 \mu F$	lin. dia. with
R1, R4,	adjustable čust
R5 = 68,000 ohms	core
R2 = 1.200 ohm	corc
R3 = 470 ohm	L2 == 30 turns plastic
VR1 = 10,000 ohm	covered connect-
variable	ing wire close-
VC1 = 100 pF variable	wound 1-25in.
VC2 = 500 pF variable	dia.
T1 == 3-30 pF trimmer	
RFCI,	£3 = 5 turns 26 swg
RFC2 = 2.5 mH, preferably	enamelled wire
physically	closewound over
dissimilar	earthy end of 1.2

doubts this should look through their old copies of S.W.M. for the Fifties and read the regular feature then entitled "Transistor Topics" in which will be found accounts of many long distance contacts using such QRPP; anyone who hasn't got those copies is recommended to borrow them and read them anyway as they will be found to make fascinating reading these days.

As the author is not licensed and is mainly interested in reception anyway, the rig was given to a local Amateur, G3UJO, who very kindly tested it with the aid of several other Amateurs in the Oxford and Abingdon area. It was found, generally speaking, that if phone communication was possible between G3UJO and other station using the usual transmitter, about 6 watts, then the other station could read G3UJO on the FET CW rig.

The Circuit

The circuit is shown in Fig. 1. As can be seen, this is more or less an FET equivalent of a normal valve arrangement; FET's can in fact replace valves in most circuits. The VFO is a straightforward Clapp circuit tuning from 1.8 to 2.0 MHz. The bias resistor is not necessary with all FET's but as many seem to prefer a small amount of bias it was included so that any FET wired in would oscillate this has, in fact, been found to be the case. The output for the buffer is taken from the source just as it would usually be taken from the cathode of a valve. The buffer is quite normal except for the variable bias resistor in the source; this is adjusted to give maximum RF output, though the increase is so small that it can be left out without much loss of power simply by connecting the source straight to chassis. The output from the drain of the buffer then passes to the power amplifier- using the term "power" very relatively, of course -which is just like its valve counter-part. Although strictly speaking the FET is a "triode," neutralization was not found necessary, this is presumably because the drain-to-gate capacity is not nearly so large as the anode-to-grid capacity in a valve triode, so that the FET, although looking like a triode, in fact operates more like a pentode. Keying takes place in the source of the power amplifier, again in a manner analogous to a normal valve arrangement.

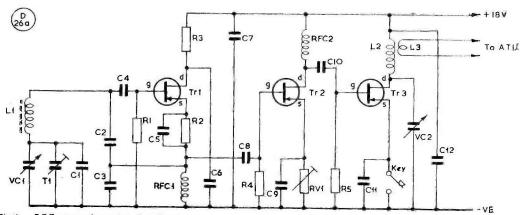


Fig. F.E.T. transmitter for Top Band.

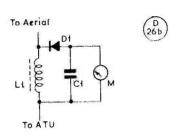


Fig. 2 Aerial tuning indicator for very low power tx.

Tuning Up

The link winding on the PA tuning coil should be taken via the normal aerial matching arrangement to the aerial. With such low power as much aerial as possible is probably the best rule. During tests by G3UJO the usual 132-footer, tuned against earth Marconi-fashion, was used connected direct to one end of the link winding, the other end being connected to earth. As tuning a very low power transmitter by the usual "dip" method is

most difficult and apt to be rather misleading, tuning up was performed by using a small fieldstrength meter. An even better method, adapted from the 18 Set sender used in the Second World War, is to use the circuit shown in Fig. 2. The number of turns on the coil is adjusted to give a useful indication on the meter, which can be anything from a 50μ A to a 10mA unit. This enables one to tune exactly, knowing that everything is "on the nose." Finally, the set will give a reasonable output using a supply of 9 volts but the RF output is about quadrupled by using two 9 volt batteries in series; the 18 volt supply is therefore recommended if anything other than crosstown working is envisaged.

Table of Values

Circuit of All- FET Transmitter for Ton Band

Circuit of All— FET transmitter for 10p Band

Circuit Fig. 2

C1 0-01 μ F

D1 Crystal Diode

The control of t

THE RADIO AMATEUR EXAMINATION, CITY AND GUILDS OF LONDON INSTITUTE.

THE Radio Amateurs examinations from 1979 will be in the form of Objective Tests containing multiple-choice questions.

If you are preparing for your Amateur Licence on your own and live in the London area, you may be able to assist the City and Guilds of London Institute.

In the preparation for this change it is the Institute's policy to pretest objective questions, trying them out on candidates who have reached examination standard. Pretests are intended to test the performance of individual questions and syllabus coverage. Information is obtained which assists the Institute's reviewing panels in judging whether each individual question should be included in the question bank for use in future examinations. In order to obtain reliable information, pretests must be administered to a sample of students which is as representative as possible for those who will take the examination. Many would-be Radio Amateurs prepare for examinations without following a college course, and the Institute invites such candidates who live in the London Area to assist in these pretests.

The Pretests are to be held at City and Guilds of London Institute, 75 Portland Place W1 on Tuesday, May 3, 1977 from 10.15 a.m.

As well as helping the City and Guilds, the tests may help would-be examines to revise their work and gain some examination experience.

If you are willing to assist please contact Miss Jackie Clifford (01-278 2468 Ext. 491). Invitations will be issued to eligible candidates.

Subscription rate to
Short Wave Magazine
is £4.80
for a year of twelve
issues, post free.

SHORT WAVE MAGAZINE, LTD.

34 HIGH STREET

WELWYN, HERTS AL6 9EQ

SIMPLE RECEIVE ADAPTOR

USES VFO OUTPUT TO PRODUCE A DIRECT-CONVERSION RECEIVER

G. C. DOBBS, G3RJV

A LOT has been written, and said, about the use of direct conversion techniques in amateur bands receivers. Their use has frequently been in the field of QRP operating. The real vindication of the technique perhaps came in its commercial use in amateur equipment. Heath used direct conversion in their popular QRP transceiver the HW7 and it has been used by Ten Tec in the U.S.A. for their range of QRP transceivers and for an amateur bands receiver the RX10. The argument goes on. Can such a simple technique compete with the superhet? Meanwhile, the many direct conversion receiver users appear to smile and get on with successful operation on the amateur bands.

The direct conversion technique is simple to understand. Whereas in the superhet, the incoming signal is converted to an intermediate frequency (IF) and thence demodulated to give an audio output; in the direct conversion receiver, there is a single conversion from the incoming signal to the audio frequencies. A local oscillator produces a signal, different from the incoming signal by the required audio frequency, and this is mixed with the incoming signal. The sum or the difference between these two signals appears at the output of the mixer where it passes through an audio filter to extract the required audio output.

Another way to put this would be to say that the receiver converts in one stage, from the input signal to the modulating frequency, by heterodyning. The incoming signal is applied directly to a product detector, a very familiar technique to the CW or SSB user with a conventional superhet. This means that the direct conversion technique is really only suitable for reception of CW and SSB signals (are there any others?) although it is possible to demodulate AM signals by zero-beating.

Like most simple systems, direct conversion has its limitations. The product detector must be designed to keep noise and cross-modulation to a minimum. This usually calls for some form of balanced mixer, although such techniques are now common in amateur radio use. The sensitivity of the receiver is governed by the overall gain of the audio stages, but once again low noise, high gain audio amplification is becoming commonplace. The local oscillator must also be very stable, but this is a usual design requirement for all receiver and transmitter oscillators.

It is common to have no RF stage in a direct conversion receiver, but to have a good aerial input tuned circuit. This means that the selectivity can only be improved in the audio stages. For reasonable selectivity, a direct conversion receiver requires a fairly sharp audio filter. This is discussed later in the text. The use of

audio filters to increase receiver selectivity has greatly increased in recent times. There are several commercial filters on the market, and simple filters are not difficult to build

The unit described here is a simple way to "get one's feet wet" in this technique, with a very small financial outlay. The unit is merely a simple, but effective, product detector and first audio stage. The local oscillator can be any popular circuit, or the VFO of an existing transmitter. This unit combined with a simple transmitter, like the Codar AT5, can provide a ready transceiver with little extra cost.

This circuit is shown in Fig. 1. A dual-gate mosfet acts as a product detector, providing a low noise conversion with the minimum of cross-modulation. The circuit is designed around the diode-protected 40673 mosfet. The prototype used an inexpensive type substitute sold by *J. Birkett* of Lincoln, who advertises in this magazine.

The input is tuned by L1 and is coupled via C2 into one gate of the mosfet. The VFO is coupled via Cx into the other gate. The value of Cx will have to be determined by experiment. In the prototype a 160 metre VFO was used and Cx was found to give enough signal injection with 47 pF. The two signals are mixed in the mosfet and appear across the lead resistor R4. There is no sophisticated filtering in this simple circuit. C5 decouples the RF and C6 couples the AF to an

Table of Values

Fig. 1. Circuit of Simple Receive Adaptor

R1 - 47K ohms	$C4 = 02 \mu F$
R2 - 33K ohms	$C5 - 01 \mu F$
R3 = 1K ohms	C6, C7 - 22 μ F
R4, R7 4-7K ohms	$C8 = 100 \mu\text{F}, 16\text{v. wkg.},$
R5 220 ohms	electrolytic
R6 1-2M ohms	VC1 100 pF variable
C1 200 pF	Cx = see text
C2 100 pF	L1 see text
$C3 = 25 \mu F 16v$, wkg.,	Tr1 40673, or say text
electrolytic	Tr2 BC109

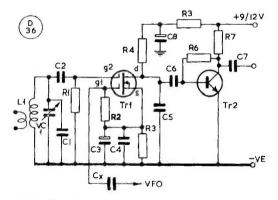


Fig.f Simple receiver adaptor circuit

audio pre-amplifier TR2.

This unit only provides the basic direct conversion function, and the output from TR2 is fed to an audio amplifier, although it is possible to connect high impedence headphones between C7 and earth. The prototype was fed into a small audio amplifier, via a simple audio filter. The filter was the circuit featured in Short Wave Magazine, June 1976, under the title "Simple Active Filter."

At the first attempt, this unit was built on 0·15-inch matrix perforated board—without copper strips. Later a simple PCB was made using the dimensions of the prototype. This is shown in Fig. 3. The component layout is shown in Fig. 2. This layout could apply to a perforated board or PCB layout; in the case of the perforated board component interconnections are made with suitable wire.

used in conjunction with a 160 metre transistor transmitter and therefore the input circuit was designed to tune 1.8 to 2.0 MHz. The coil was 50 turns of 30 s.w.g. wire close wound on a $\frac{3}{8}$ in. former with a ferrite core. VCI was 100 pF and CI was 200 pF. A poorly tuned circuit could give trouble with strong local broadcast break-through. I tried bandpass tuning with a couple of tuned circuits, but a single circuit was found to be adequate. In the case of a home built VFO, it may be possible to repeat the tuned circuit of the oscillator for the input circuit.

The unit is very simple to build and there should be no problems in getting it to work. Once the level of injection has been found from the VFO, it is also simple in use. VC1 is used as an RF peaking control, and may remain untouched for small excursions of the VFO. One small problem occurs when using direct conversion

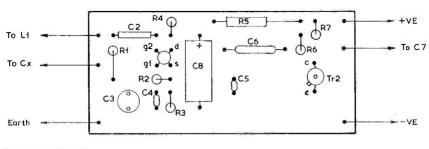


Fig. 2 Component layout

for SSB reception in that both the sum and the difference between the two signals are demodulated. This produces both sidebands either side of the zero beat and one has to tune in the signal on the correct side to resolve the modulation.

A lot has been said about the techniques of handling mosfets, and protection against static. The 40673 is diode protected and appears to be quite robust. The inexpensive version I used was subjected to a fair amount of abuse. Originally I wired it the wrong way round in the circuit, and had to remove and resolder it back into place. In spite of this clumsy treatment it still functioned without problems.

The input of the unit is tuned by the simple network L1 with VC1 and C1. These will depend upon the frequencies the unit is required to cover. My unit was

This unit should, for a modest outlay of money and time, provide an interesting introduction to direct conversion techniques for those who have yet to try the system.

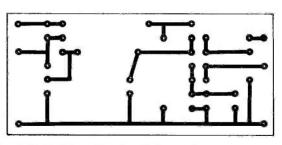


Fig. 3 Printed circuit board (foil side) or 'Veroboard' (see text).

WEATHER-PROOFING A DIPOLE OR INVERTED-VEE AERIAL

NEAT AND CHEAP

M. J. FROST, G3GNL

FOR a long time the writer has been unhappy with the deterioration of the feed-point connections of his dipoles or inverted-vee aerials, from the ravages of the English climate. Some thought was given to the problem, and a satisfactory result obtained. The sketch -see Fig. 1—is more or less self-explanatory. suspension cap can be of SRBF, or suitably strong metal, with, in the case of an inverted-vee type of dipole, the support arrangements as shown. The body is a heavyduty bottle of the plastic variety, turned upside down, with a hole cut in the bottom through which access is gained for making-off the connections, and a hole in the cap for bringing out the coaxial cable; and small holes in the side walls serve to carry away the two legs of the dipole. The wrapping of plastic tape round the coaxial cable is to ensure the coaxial cannot slide down far enough to bring stress on to the connections. Once the connections are properly made, the suspension cap is fitted on, to cover the hole in the bottle bottom, by way of three or four 4BA brass nuts and bolts; to avoid any risk of cold-flow problems, oversize washers should be used on the inside of the bottle, and on final assembly plenty of sealant should be used to ensure all is watertight.

The end result is a long-lasting and effective dipole centre junction, $% \left(1\right) =\left(1\right) \left(1\right) \left($

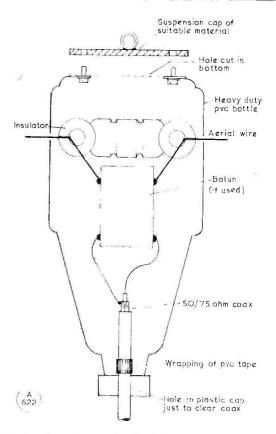


Fig. 1. Shows the use of a plastic bottle to weatherproof a dipole, as discussed in the text.

QRO POWER SUPPLY FOR TRANSISTOR EQUIPMENT

J. MACASSEY, OZ91Y/G8LUK

TRANSISTORISED transmitters are becoming more and more powerful and the total array of Amateur equipment requiring twelve volts is increasing.

This means that if you wish to be QRV these days you can be mobile-only and steal the volts and amps. from the car battery, or cope at home with accumulators and chargers. But the easiest solution is to build yourself a power supply that can handle the escalating amps as extra PA's, transceivers, receivers, and bits of test gear clutter up your shack.

The power supply described is not one of those designer's wonders with more transistors than your QRO transmitter and more trim pots than a large communications receiver. This power supply can give up to 16 amps. at twelve volts with only two active components.

Exactly how many amps you can pull from this supply is dependent on your wallet, the transformer, the rectifier diodes and the transistor you use.

The circuit diagram should be self-explanatory, the components specified are the ones needed for a full 16 amps; with a cheaper pnp power transistor you can pull fewer amps out of the circuit, so the resistor wattage and filter capacitor C1 can be derated.

Regulation and ripple are very much dependent on the amount of capacitance you put after the rectifier: if you want less ripple and better regulation, put in a bigger filter capacitor.

If you have put in a twelve volt regulator IC and want a couple more volts out, or the regulator does not actually give twelve volts as it should, place diodes between pin three and ground (Fig. 3), silicon diodes will raise the voltage by about 16 volts per diode.

The regulator can be obtained in various voltage ratings so using the same basic circuit you can build a supply for almost any voltage you want.

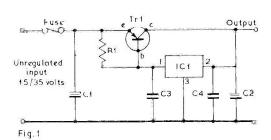
The transistor may go into oscillation, even if you have bypassed the regulator as shown in the diagram, this is easily handled with a $0 \cdot 1 \, \mu \text{F}$ capacitor between the base and ground.

You may still have some germanium pnp power transistors lying around and wonder what you can do with them. They can be used in this circuit, bearing in mind that a germanium transistor will need better heat sinking for a given current. The base resistor should be around 1 ohm for germanium transistors.

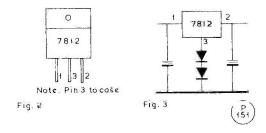
For real economy and not so much current an MJE 2955 (plastic) transistor can give you an excellent power supply for up to 6 amps. But the final rule of thumb for finding the transistor for your current needs is that its collector current rating should be a little over *double* the maximum current you wish to pull from the supply.

Fig. 1. Table of Values

C1 30,000 uF	ICI 7800 series type	
C2 100 µF	7812 (Fairchild,	
C3, C4 = 0.33 μ F	National. Motorola)	
R1 = - 3 ohm, 5 watt	Fuse 25% over maximum current	
TR1 = 2N 4398	rating	



The circuit, discussed in detail in the text, of OZ91Y/ G8LUK's power supply



CALIBRATING YOUR REFLECTOMETER

HANDY CONVERSION CHART
— METER — SCALES TO VSWR

L. J. CARPENTER, G4CNH

It is possible that some readers have winced at the thought of calculating where the exact ratios of SWR, fit onto the scale of the particular meter that they have used. The table below should solve your problems once and for all. SWR ratios are listed on the left with columns A, B and C on the right, indicating the correct scale positions for the ratios when using meters scaled 0—1, 0—3 and 0—5 respectively.

If your meter is $0-500 \mu A$, you would use column C multiplying the answer by 100 (shifting the decimal point two places).

e.g. $2:1 - 1.67 \times 100 - 167 \mu A$

The same treatment would apply if the meter was scaled 0—100 or 0—300, but this time one would obtain the figure from the appropriate column A or B. If the meter has an odd scale like 0—750, then take the figures of column A and multiply by 750.

e.g. $1.5:1 = 0.2 \times 750 = 150 \mu A$

If your meter has no scale, then assuming that the movement is linear, you may work on the total angular movement of the pointer. A protractor would then be used to establish the correct positions of SWR markings.

e.g. Meter movement 110° SWR of 2·5 : 1 0·429 (from column A) x 110° 47·19° from zero point.

As you can now probably see, the figures from column A are the main working figures, those of columns B and

C are added to save you the job of multiplying, assuming of course that most meters are scaled 0—1, 0—3 or 0 5!

In all respects the figures are accurate only if the bridge is adjusted to full scale deflection when taking the "Forward" reading, and properly "nulled" in "Reverse" using an accurate non-inductive reference dummy load resistor. The bridge must be working correctly of course!

SWR Ratio: 1	Scale 0-1	Scale 0-3	Scale 0-5
	Column A	Column B	Column C
1	0	0	0
1-25	0.111	0.333	0.555
1.5	0.2	0.666	1
1.75	0.273	0.819	1.365
2	0.334	1.002	1.67
2 25 2 25 2 5 2 75 3	0.385	1.155	1.925
2.5	0.429	1.287	2 145
2.75	0.467	1.401	2.335
3	0.5	1.5	2.5
3.25	0.529	1.587	2.645
3.5	0.556	1.668	2.78
3.75	0.579	1.737	2.895
4	0.6	1.8	3
4-25	0.619	1.857	3.095
4.5	0.636	1.908	3.18
4-75	0.652	1.956	3.26
5	0.667	2.001	3.335
5 5 25	0.680	2.04	3.4
5.5	0.692	2.076	3.46
5-75	0.703	2.109	3.515
6	0.714	2.142	3.57
6.25	0.724	2.172	3.62
6.5	0.733	2.199	3.665
6.75	0.742	2-226	3.71
7	0.75	2.25	3.75
7.25	0.758	2.274	3.79
7.5	0.764	2.292	3.82
7-75	0.771	2.313	3.855
8	0.778	2.334	3.89
ğ	0.8	2·334 2·4	4
10	0.818	2.454	4.09
15	0.875	2.625	4.375
20	0.905	2.715	4.525
30	0.935	2-805	4.675

LECHER LINES

USES - CONSTRUCTION -BACKGROUND

F. G. Rayer, T.Eng. (C.E.I.), A.I.E.R.E., G3OGR

To check multipliers, the order of harmonics, and frequencies generally and above about 100 MHz, a lecher line is highly practical. It is much less discussed than in earlier years, but is one of the few pieces of gear which can be built in ten minutes and from which we can directly read frequency with a metric rule.

It can be used as an absorption wavemeter, or with the aid of a hook-up VHF oscillator, can calibrate an absorption or indicating wavemeter. The latter can then be used to tune oscillators or multipliers for correct harmonic and best output, in converters or transmitters.

and similar RF sniffing purposes.

The lecher line needs a clear length of substantially over a half wave at the lowest frequency wanted. As a half wave is 15 cm. at 1,000 MHz, 30 cm. at 500 MHz and 60 cm. at 250 MHz, we see that it is a reasonable device for VHF, but not for Top Band. So a 4 x 1 in. or similar stout plank, 6ft. or 7ft. long is suggested. Fit stand-off insulators or tag-strips on blocks, so that the two wires will be an inch or so from the wood, and an inch or so apart. Spacing should be uniform. The wires (20 swg tinner copper can be used) are strained like a 2-string fiddle. At one end use a few inches of insulated wire to make a coupling loop, and solder this on. The length here is not significant.

To use the device, place it so that the loop gets a little RF from the circuit to be checked. Some means of showing that the line is drawing RF power is also required. One way is a DC meter in the power supply to the oscillator or other stage considered. Or some means of indicating RF can be used -- such as a DC meter with diode, connected to a loop which is a little clear of the lecher line loon.

With everything prepared, move a metal edge which shorts the lines along from the looped end, until a flicker on the meter shows resonance. Place "zero" on the metric rule level with the shorting edge, and move this on until a second indication arises. Now, 15,000 cm. (distance between two indications) MHz. If a start is made with tight coupling to get a good indication, subsequently loosen coupling to the minimum required, for best accuracy. If the frequency is high for the line length, a further indication may be found, Fig. 1.

It is convenient to cut a strip of card and to calibrate it directly in MHz with the metric rule. Set zero at the first indicating point, and read frequency from the second indication.

The lecher line offers a ready-made means of calibrating a homebrew VHF dipper. Fig. 2 is an easy circuit for the latter. Resonance won't make the meter jump off the bench, but it can operate up to some hundreds of megahertz.

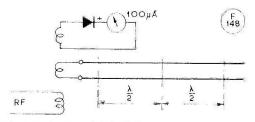


Fig.1 Lecher line with RF indicator coupled to loop

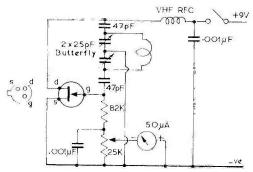


Fig. 2 Circuit for FET VHF Dipper.

DIAL LIGHTING THE **TRIO 2200GX**

SIMPLE MODIFICATION SAFER /M OPERATION AFTER DARK

I. M. CAGE, G4CTZ

NE disadvantage of the Trio 2200GX transceiver as NE disadvantage of the 11to 22000.

a mobile rig is the lack of any panel illumination after darkness falls. After putting up with this inconvenience for a time, the possibility of illuminating the twelve-position channel selector switch was investigated.

Conveniently, on the 2200GX there is a white plastic insert and cut-away behind the channel selector, and with a little effort a small lamp of the type found in many car radios can be fitted in here. By so doing, the lamp's position is such as to illuminate both the dial and the meter. To avoid unnecessary drain on the internal batteries, the lamp only operates when the external power lead is inserted. The circuit, Fig. 1, shows how this is achieved. The transistor, Tr1, conducts when there is a voltage present at its base of a suitable level, as there is when the external supply is connected; but the diode D1, already incorporated in the transceiver prevents the transistor operating to the internal battery,

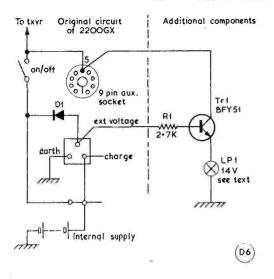


Table of Values

Tal BFY51 RL 2,700 ohm k watt LPI 14v. pilot and


The photograph shows how the additional few components are incorporated. The lamp in the prototype model was attached by means of a spade tag to one of the screws which hold the meter in position. The positive supply to the collector of TrI is obtained from pin 5 on the nine-pin socket on the rear of the transceiver. The voltage for the base of TrI, is obtained from the top pin on the power socket on the rear of the transceiver. Access to both these points can be obtained by removing the loud-speaker.

The only drawback to the modification occurs when the transceiver is switched off; if the external supply is connected via the power lead, a small current, of the order of five milliamps is still drawn with the 2200GX switched off. No current is used in this manner when the external power lead is withdrawn, thanks to the action of D1 as already discussed.

This disadvantage, such as it is, is far outweighed by the advantages gained in mobile operation, the more so as the "external lead would be wired through the ignition switch anyway under normal conditions; but it is well to notice that this slight extra drain can occur if prolonged "fixed-station" operation from batteries is contemplated, the simple remedy being to always remove the external power lead as part of the switchingoff procedure in the shack.

The TR2200G

The dial on the 2200G is slightly different from that of the 2200GX, in that there is no cutaway in the metal plate, and the dial markings are not quite the same. However, it should be possible, given careful workmanship, to cut a hole behind the dial and embody the modification. In this case also, the positive supply for TrI would have to be taken from some convenient point in the set, by reference to the circuit diagram and Handbook.



A close up view, showing the method of fixing the lamp.

VHF BANDS

NORMAN FITCH, G3FPK

VHFCC Awards

TWO readers have qualified for membership of the VHF Century Club this month, both for 2m. activity. Award number 276 goes to Nigel Roberts, G8JEF, from Prescot. Merseyside. First licensed in 1974 at the age of 16, he began operating in May the following year using an Icom IC-21XT and indoor aerial. However, disappointed with the lack of DX on 145.0 MHz FM a Yaesu FT-200 was acquired in August, 1975 which is used with a 100 watts transverter and Datong RF The aerial is an 8-ele. Jaybeam at 15m., the site being 76m. a.s.l. The country score has accumulated to 13 with 45 OTH squares worked. Nigel lists the high point of his amateur career as getting the licence, the low point being when he heard IT9ZHA in last summer's E's season at S9-plus, plus on FM in the SSB part of 2m, and being unable to call on that mode. Future plans include going for the Class A licence for excursions on to the HF bands.

Bryn Llewellyn, G4DEZ, receives certificate number 277 for 2m. to go with No. 186 issued to him under his old call, G8DOT, in April, 1973 when he was living in Essex. Current operation is from Didcot in Oxfordshire and Bryn's list of stations comprised confirmations from a dozen countries. All the contacts were made with 10 watts of SSB using a Liner 2 initially but more recently a Microwave Modules transverter driven by a Trio TX599/JR599 combination. The aerial is a 10-ele. Yagi at 35 feet.

Beacons, A Maltese View

In the January column, reference was made to a proposal to set up a 2m. beacon on Malta. Our correspondent Henry Souchet, 9HICD, who gave so many readers their

first 9H1 contact last summer, disagrees with the proposal both as to frequency and power. On the matter of frequency he writes: "144-120 MHz is certainly . . . "a part of the band monitored by the DX fraternity." You will agree with me that the real DX fraternity monitors not only that part of the band, but goes to much greater trouble and effort monitoring other bands, carefully watching developments in the MUF. Consequently it should not be considered as being too much trouble to tune up to just below 145.00 MHz for a beacon check. In this fashion, the DX portion would be safeguarded from unnecessary and avoidable ORM for the locals. The small size of our island would add further weight to my counter proposal to keep the beacon QRG as far away as possible from the DX portion.'

Concerning power levels, Henry says; "The reference to 50 watts e.r.p. induces me to believe that some form of directivity is being contemplated. I do not agree that such a beacon should bear any particular directivity and most of all, such a power. My counter proposal would be an omni-directional 'big wheel' with no more than about 4 watts e.r.p. When we reach a stage of having accumulated a significant amount of long distance propagation information, then it would certainly be most interesting to pick up on various particular routes and directions leading to further research. You will agree with me that we have not as yet reached such a stage."

Your scribe merely passed on this Malta beacon proposal from G3COJ and had naturally assumed it would have been discussed with the Maltese VHF fraternity. However, it seems that this was not the case as Henry wrote that he; "... was literally shocked stiff and dumb at G3COJ's proposal to set up a 2m. beacon on Malta having such characteristics as stated."

It is to be hoped that all parties will get together to conclude a mutually satisfactory solution since all seem to agree that a 2m. beacon in the central Mediterranean area would be a very useful to E's studies.

Other Beacon News

The French beacon service has now been rationalised. Eventually,

call signs of 2m. beacons will be in the form FXOTHF, the number corresponding to the REF region the beacon is in. There are ten of these. G3CHN has heard FXOTHF in Al46h (Dept. 28). Roger said this was on 144-74 MHz and quite strong. FXOTHF was also heard at G3FPK in flat conditions on Feb. 8 about midday. From the February edition of *Radio-REF* it would appear that F7THF in DH15g is now on a QRG of 144-940 MHz and not its IARU assigned one of 144-985 MHz. The aerial is a simple dipole.

The average strength of the Durham beacon, GB3NEE, seems to be higher lately with G3CHN in Devon, also at G3FPK, so maybe it is now on full power?

Intruders

In the January column, mention was made of a nasty buzzing noise that is heard from time to time in the 2m. band. G8HUY, our sleuth from Ripon who is determined to ascertain the source, played your scribe a tape recording of the racket and it certainly must be very potent in North Yorkshire. John's latest theory, suggested by an astronomer acquaintance, is that it could be a Russian satellite operating between 143.6 and 144.86 MHz, for what purpose we know not. G8HUY reckons to ask the Kettering School pupils for assistance. Readers may recall that they have chalked up some notable "firsts" in detecting new Russian and Chinese space shots and calculating when and from where they were launched.

Another source of annoyance noticed occasionally by many London area amateurs is "The Burbler." This comes in two varieties. The first has been dubbed, "The Happy Wanderer" and it gurgles its way majestically down the 2m. band, passing through ones frequency in a few seconds. The more objectionable form, however, sits around one frequency all day. A few weeks ago, one of these beasts was parked on the SSB calling frequency with an S7 signal, masking all weak stations that might have been calling, thereunder.

With the BFO off, the signal is a deep hum with a rhythmical cycle of some kind. G8GGK, G8CUQ, G8JHX and G3FPK attempted to take some bearings on one of these

G4EZN, Church Farm Cottage,

intruders, but errors of a few degrees can give misleading results. cussing these phenomena with other amateurs up and down the country suggests that these things are prevalent. One theory is that they are faulty dust extractor devices on top of tall chimneys. Have readers any reports and/or ideas on this? these noises affect the amateur band they could well be a nuisance to the aircraft and police frequencies in adjacent areas of the spectrum.

The Phantom Aurora

In last month's column mention was made of a reported aurora on January 9. Mike Dormer, G3DAH, has offered a solution to this mystery. It seems he mentioned to someone that he had heard two Swedish stations talking about an auroral event that day on an HF band. Somewhere along the line this was wrongly elaborated and Mike confirms that he, like the rest of us, heard nothing that day.

The GB2RS News Bulletin on Feb. 27 mentioned an aurora on the 23rd from 1630 to 1845 GMT but there are again no reports of anything in the U.K. so far. A propos the January 30 aurora, a very fleeting affair in the south of England, G3POI reports that his OSO with LA3UU was heard by SM3CUI in IT09b.

DX Notes

The DB5NA trip to the Aland Islands, OHO, is scheduled for July 30 to August 28. Operation is planned from JU, KT and KU squares with 450 watts HF and a receive system with a 1.2 dB noise Those seeking CE square should listen for ON6ID who will be operating portable there from April 1 to 20, presumably with an FO call. Those looking for QTH squares YH and ZG should listen for F1BLO and F5JC respectively.

Satellite News

conductor's "Beginner's Guide to Oscar" in the March issue seems to have helped a few readers judging by comments received over the air. On page 33, the 5th line from the bottom in the right hand column should have read "145.85-145.95 MHz" of course. The address of the secretary of the AMSAT-UK was omitted. It is:-J. H. Keeler,

Banningham, Aylsham, Norwich,
NR11 6LS.
The satellite linking tests on
Feb. 9-11 were not too successful,
mainly due to users clobbering
Oscar 6 with direct 2m. signals.
G3IOR had 8 contacts in all with
S6 signals, but only one of these was
possible in the evening periods. The
tests on the last day were cancelled
due to the low battery voltage of
O-6. This satellite now has two
duff battery cells but still manages
to relay good signals although the
passband is very noisy at times.
O-6 was on for orbit no. 20,000 and
your scribe celebrated this by
working 6W8AK in Senegal on SSB
for a new country. Please note that
<i>O-6</i> is <i>not</i> now available for use on
the descending orbits on Sunday
mornings. The operating schedule
is Monday, Thursday and Saturday,
ascending orbits only.
Oscar 7 is now back on alternate

OTH LOCATOR SQUARES TABLE 23 cm. 70 cm. 2 m.

Station

Total

G3PO1	140	22	173	173
G8FUF	Į	79	172	252
G3CHN		B-1-20	O1	131
G3FPK	W31		125	125
G4BWG	perior-	23	110	133
9H1CD	MSA	2	110	112
G4CDF	\$6.597		109	109
GM4CXP	. MOREOTO .	21	107	128
G3OHC	Rettle	27	94	124
G4BAH	\$4,040	32	105	124
G8HVY	CEXes	10	92	102
G6UW	750-1	Same and	85	8.5
G3XCS	10150(1)	14	*2	96
G8BKR	Ĭ	6	79	86
G8GML	1	34	75	110
G8IWA	، سوتر(17	74	91
G8HHI	4detury	7	71	78
-G3JXN	16	50	66	132
G4DKX	2	23	66	91
G4DEZ	10000	450,0	65	65
G3COJ	T's	49	63	127
G8JJR	office)	0 (101 0)	163	63
G8GH	2-2	ff	62	73
G8KLN	MARKED	I	62	63
G4CIK	إساسق	104.2	62	62

				~ .
G8HAF	· natu	#	δt	6.1
G3KPU	Quality.	#kd tide	60	60
G8KSP	-	20.27	60	60
G2AXI	3	34	59	94
G8KKX	49-100)	n 	59	59
G8JHX	60188	2200	59	59
G3FIJ	-095	25	57	82
GJ8AAZ	145 MA	17	54	65
OZ9IY	Sec. 9	·-	53	53
GD3YEO	Registry.	49500	52	52
G8LHT	S	2	48	48
GW8HVP		140/4	48	48
G3BW	/a	21	47	68
GD2HDZ	8	24	45	77
G4AEZ	56 18	15	44	59
G8ITS	, A\$5.4(1),	1	44	45
G8JEF	2	120	44	44
G4EYL	-92-94-	78-	41	41
G8EOP	S	36	38	82
G8IFT	5	16	35	56
G8JAH	Q#256871	T	35	36.
G8LLG		ľ	24	25^{i}
G8JAJ	200	-43	24	24
G4CIK/A	minut.	Ţ	23	24
G81KA			21	21
Starting Date or repeater C		y 1, 197 "Band	75. No of the	satellite Month

Mode "A" and "B" schedule. For those wishing to calculate which mode any day day, April I will be Mode "A." Note that neither O-7 nor O-6 should be used on Wednesdays, even if they appear to be on. On Feb. 20, O-7's Codestore was transmitting the following message: -- "To implement control of A-O-7 to rectify mode jumps pse send times and dates to AMSAT and/or VE3SAT" which says it all. The AMSAT address is: -- P.O. Box 27, Washington, DC 20044, U.S.A.

The latest date for the launch of A-O-D is now November 15, the third anniversary of the launch of O-7. If successful, it will become Oscar 8. It will carry two transponders, one with a 2m. uplink and 10m. downlink as O-7 Mode "A," the other again 2m. uplink but with a downlink in the 435 MHz part of the 70 cm, band. This latter is the JAMSAT transponder and it will have a 100 kHz bandwidth. O-8 will. be commanded by the University of Surrey, AMSAT command station and two weeks after launch, the ARRL will take over control from AMSAT

Up to date information on the satellite programme can be obtained from the UK net at 1015 local on Sunday mornings on 3780 kHz and from the Sunday evening VHF net on 144-28 MHz at 1930 local. G8CSI (New Malden, Surrey) is MC of the 2m. net and your scribe is usually on too.

Two Metre Band Plan

In the February feature, your scribe made some comments on the use of the 2m. band and suggested adherance to the band plan. One new reader, Ken Osborne, G8KSS (Bristol) wrote at length on this. He said; "Whilst you have the right to your opinion, which I fully respect, I feel you are wrong to try and force it upon people, especially through a magazine." Well, it is not G3FPK's band plan, is it? It was painstakingly agreed after long discussion by delegates from many IARU Region 1 countries. It was formulated as the best compromise between the various interests and modes. Ken continued; "I have worked 300-plus SSB stations on 2m. with my AM, only two of them refusing to work me. That I think, speaks for itself.'

Ken suggests that SSB operators do not tune above 144.50 MHz because of lack of activity there or because some of the commercial rigs cannot tune above 144-33 MHz. He wrote; "I feel it only fair that if they don't come to me, I go to them, but I do so with one thought upperpost in my mind; not to cause unnecessary QRM." On the subject of high power he stated; "Lots of SSB people I hear on 2m. are only interested in DX and usually they are running high power. I still get through with my low power so why run high power?'

To sum up, and having heard G8KSS on AM in the SSB part of 2m. during the 144 MHz Open Contest, one can only conclude that Ken feels the band plan should be waived in his case to increase his number of contacts. If all AM stations followed this example, those of us who get our enjoyment from trying to work real DX under adverse or marginal conditions

would have their pleasure ruined. No doubt some readers may wish to comment on the foregoing.

Twenty-Three Centimetres

G3DAH (Herne Bay) has been busy with building SSB gear for the band having dismantled the CW/ FM TX. On the bench, Mike has 25 watts of A3j and is now " . . . tarting it up in cabinets," as he G8MWR (Coventry) puts it. during a recent QSO with your conductor, mentioned that there are twenty "local" stations interested in 23 cm. operation. Glen referred to G8AIM. G8KYH. G8MDI, G8MFP, G8MIA and himself using it initially as a natter band with simple gear to start with. He has 8 watts of FM from a varactor tripler and the "MWR" part of the call indicates the main interest, Micro-Wave Radio.

Seventy Centimetres

G3CHN passed along the good news that EAICR in XD square is now fully operational on 70 cm. During the very fine conditions over the weekend March 5/6, it seems that G8AGU (Devon) was working into the Pyrénées so it will

be very interesting to learn if any U.K. station has already contacted EAICR on this band. G3POI says that F9FT, of *Tonna* aerials fame, has worked EA and in a QSO with your scribe, ON5NY (BK05d) said he is ORV with a 22-ele, aerial.

Writing before the recent spell of good conditions, Alan Scott, G4BYP, (Liverpool) reported fruitless evenings calling "CQ" on SSB. Most of his QSO's have been as a result of a QSY from 2m. G4DGU (Oxon) is now back on the band and G4CMV (Leeds) should be on by the time this appears. From Coventry, Glen Ross, G8MWR, mentioned he has 12 watts of FM available.

Graham Membury, G8DJW, from Dorchester, informs of a fair bit of activity in Dorset. In addition to himself, G8HVY and G8LKP are on from Weymouth, G8BBN from Bournemouth, G3OBD from Poole, G4FAZ from Radipole Spa and G3VPF with SSB from Weymouth. Graham says he is the only Dorchester station at present with SSB on both 2m. and 70 cm.

Two Metres

Up till the very end of February,

THREE BAND ANNUAL VHF TABLE January to December 1977

Station	FOUR N	METRES Countries	TWO N	1ETRES Countries	70 CENTI Counties	METRES Countries	TOTAL Points
G8HQJ	,,,,,,,		56	14	21	8	99
G3FIJ	20	1	43	9	5	ι	79
G8GML	}	- 4	52	8	14	4	78
G4FOR	-		56	1 \$	^7	2	76
G4CMV	-	1	62	(2	4	-	74
G3FPK	_		55	11	_	Alema	66
G3OHC	7	ſ	39	8	3	2	60
G8JHX			50	10	-		60
G4FCD	_	AZELO.	51	7		.—	58
GM4CXP	6	2	34	6	ula	1	50
G4BYP			30	4	7.	4	45
G4DEZ		6 _ 3	35	5	-		40
G8ITS	_		35	5	-	-	40
G4ERX		*	26	6	4	-	32
G8KSS		, project to the	28	3			31
GD2HDZ	1	1.	4	2	Ğ	2	16

the persistent succession of depressions sweeping in from the west had resulted in generally mediocre con-From Nottingham, s.w.l. Glen Sweeney heard only relatively local stations and expressed regret at the lack of CW activity apart from Monday nights. Colin Chilton is another listener from Nottingham. Since April 1 last year, he has heard 48 counties and 8 countries with a pre-amp, converter and FR-50B set up with a rotatable 7-ele. Yagi. Ray Elliott, G4ERX (Brentwood, Essex) has TVI troubles and found things generally quiet. He wonders if we could publish a list of repeaters and beacons in the U.K. and Europe as they are useful indicators to propagation. Such lists do exist but it is difficult to obtain accurate beacon details since many of the beacon keepers appear reluctant to keep IARU informed as to status. It is suggested readers compile their own lists from the details given in this feature each month.

Dr. Peter Skolar, G4EYV, is a new correspondent from North London who has been licensed since April 1976. He went straight for the Class "A" ticket and has been QRV on 2m. with a TS-700 and Magnum amplifier since last November. The aerial is an 8-over-8 slot fed device, Writing before the 50ft. a.g.l. contest weekend. Derrick Dance, GM4CXP (Borders) confesses to the "ultimate sin"-he went on to the HF bands! Most of his activity was weak signal CW into the Midlands and Home Counties. He has just acquired a Yaesu FT-221R multimode transceiver and has been dabbling in AM and FM as well as SSB.

Two Metre Open Contest

For once, the legendary Murphy was dumbfounded since, for the period of the contest over the March 5/6 weekend, the conditions were excellent in an arc from east through south and at least 16 countries were worked by U.K. participants, via; DL, DM, EA, EI, F, G, GD, GI, GJ. GM. GU. GW. HB9, OE, ON and PA. There were rumours of at least one Italian station being about. The Welsh and Irish stations seemed to be enjoying some super ducting into the low countries and Germany. Several Welsh portables worked literally hundreds of continentals.

When the buzzer went—literally!—GW8BiHH/P on Beacon Hill, Powys, was into the 800th QSO.

There was a high level of activity from the south of France, right down to the Pyrénées. 8IWD/P, operating from Hardy's Monument in Dorset, had a 20 minute QSO with EAICR and confirms the fine propagation to the south. On a somewhat sourer note, operators G8DJW and G8LKP were appalled at the bad manners of some of the DL and U.K. stations whilst they were doing their best to sort out the pile-ups by calling specific stations.

G3FPK heard G8KOM/P saving they had worked into DM as well as (GH16c). OE2CAL An outstandingly consistent signal was F2OZ/P in DI47f, well into the 900 serial numbers with a couple of hours to go. At G3FPK, more listening than transmitting was done, the event being used to seek new OTH squares, counties and countries. This resulted in one new square, thanks to DAIAA/P in EK50c. Towards the end of the contest, signals from the north and Scotland were much better.

Many operators anxious to work the rare XJ square were asking, "Where is G4ASR/P?" David eventually got going about two hours before the end. He told your conductor afterwards that since his previous visit, the farmer, whose field he had permission to use, had gone bankrupt. Not wishing to upset anyone, he got permission from another farmer to use one of Unfortunately, it was his fields. waterlogged and David's car was stuck in the mud for four hours and had to be pulled out by tractor. When he did come on, he was standing in five inches of mud in his "wellies!" The gear used was a Yaesu FTdx560, Europa transverter and a Datong RF clipper. Single handed, he could not manage to put up the two Quads so made do with one at 16ft. He made 70 contacts into England and the continent during his brief period of contest working. There's dedication for you!

Summing up then, everyone should have got a lot of satisfaction from this contest after so many months with no really good lifts. Inevitably there were some substandard signals. In most cases,

when the offenders were told, they investigated the problem. Perhaps it is high time an extra number was introduced into the serial number in telephony contests, to indicate modulation quality. There is an RSM system, after all. people gave honest reports, then the judges would be able to pick out those stations which were frequently given poor quality reports. number could range from 1, indicating a really foul signal, through to 5, meaning a perfectly acceptable signal, free from noticeable distortion and narrow in bandwidth. This would bring the reporting system into line with that for CW where tone reports are given.

Other News in Brief

To commemorate the Queen's Silver Jubilee. The Home Office has sanctioned the use of the prefix "GE" for all the U.K. e.g. GE4CXP, GE3FPK, etc., completely baffling everyone as to country status. This concession is entirely voluntary and only applies between 0001 on June 4 and 2359 on June 12. The Lord have mercy on the QSL bureau! The 70 cm. Brighton repeater on RB6 started up on Feb. 12. Details from G8HVV (QTHR 1977 Callbook). The 31 Phase 2 UHF repeaters are expected to be licensed on April 7 including the Charing Hill, Kent, one GB3CK, now to be on RB14.

Contests: The 4m. Open event is on April 3 from 0900-1700 GMT and the 2m. CW affair is on April 24.

Readers visiting Cornwall are invited to meet Newquay and District ARS members at the Treviglas School in Newquay. The club meets on alternate Wednesdays at 7.30 p.m. First April meeting is on the 13th.

Deadlines

Please send all your comments, claims, etc. for the May issue by April 6—note the earlier date due to Easter. For the June issue, the date is May 6. And how about some more mod. details for the *Liner 2 Clinic* series? Everything to:

"VHF Bands," SHORT WAVE MAGAZINE, 34 High Street, WILWYN, Herts., AL6 9EQ. 73 de G3FPK.

RFI

E. P. ESSERY, G3KFE

RFI—Radio Frequency Interference—is becoming daily a bigger threat to our occupancy of the bands, bigger even than ITU frequency allocations; after all, what is the use us of having bands to use if they are going to be rendered untenable by the local noise level at the receiver? Lucky indeed the chap who has the advantage of an electrically quiet site for his station, and can keep it that way. For the rest of us, it is a matter of "Doing our Best" just like the Scouts.

Perhaps the time is ripe for some few comments on the subject, so here goes. Firstly, before we go into a muck-sweat over our local local noise-level, it would be as well to try and see what "the form" is like. The important initial step is to try and define what we are talking about, which is: Interfering signal coming out of the loudspeaker which are man-made and not the product purely of having two genuine amateur stations so close to each other that we can't separate them. Thus, we can include in our list images, receiver overload effects, crackles and bangs from local electrical equipment, and equally we are, for the moment, neglecting natural effects such as fading, rain static, and so on.

As always with such cases, it is well to have one's own house in order! And, we may add, if a few hours of work on rig and aerials makes a very marked change in the "local QRM" situation, leaving you feeling all red-faced and foolish, don't let it worry you; thousands of amateurs have had this situation happen to them, and it will go on like this until the day when there is no more amateur radio.

However, before you even think about the station, think about the various electrical items around the house. and the house wiring, both light and power. If the house wiring itself is a bit dicky, the flexes worn and fraved. plug-tops run warm, and so on, start right in there. Even if they aren't cuasing any interference, you will have made a big improvement in the safety of the electrical gear around the house. Incidentally, never, ever, take the lid off a plug-top without first reaching for a small screwdriver and: checking that all three terminals are making contact with the wires, that the screws trapping the wires are tight, that the fuses are of the right type and rating and that the wires are connected to their proper pins. Green, or yellow-green, depending on the age of "the beast" goes to the earth pin, red or brown likewise to the live pin-which is the one marked L or alternatively the one through which the fused connection is taken. That leaves you either blue or black for the Neutral, or line, connection. While you are about it, don't forget the rig and the test gear. If you guess that last sentence had something to do with personal experience you'd be, as our Aussie friends would say, "too damn right, cobber!" For the record, it came about thuswise: Junior op. has a problem with his bedroom TV. which doesn't want to lock on frame. Go and look, see revolting mess on screen, and reach for box of tools, multi-range meter, and trusted double-beam oscilloscope, not to mention wide-range signal generator in the form of an electronic calculator. As always, the most important part of the service sheet is the table of voltages

which one has marked up to the readings actually measured with my meter and this TV. Seems to be largely OK: no voltages far enough away to justify throwing away energy carting umpteen valves to the valve-tester. and then going to the bother of trying them all, sorting them, and putting the good ones back all in their proper sockets—if you, say, mix-up the IF bottles, even though you put all the same set of valves back in the set, you will almost certainly find some deviations. That may be O.K. on the neighbour's TV, and he probably wouldn't notice, but this harmonic seems to make a "thing" of watching the test-card pattern! Anyway, the main thing was that things looked to be, by the large, pretty fair, so the next step was the oscilloscope, as normally, using the 10:1 probe to make the connection between the 'scope and the TV. Looking at video waveform which seems just fine, and then pulled the end of the long extension lead to which both 'scope and TV were connected for their mains supply—and the TV set nearly went berserk! Pulled the 'scope mains plug out, and it all calmed down again; and just as we were re-connecting the scope's mains-plug to the adaptor—as it happened, the orientation was such that the mains lead was rising vertically from the plug and so we could look straight down. through the cable-entry, and observe, faintly, a blue glow inside. Immediately, we opened up that plug, and we found 1. That the earth lead screw was a bit slack; 2. The blue glow was caused by the current trying to get from the fuse-holder clip to the fuse, and out again the other end; and 3. When we took all the leads off so as to completely rectify the situation, it was found that in the connecting of the "live" connection, the PVC sheath of the wire had been pushed too far into the hole, and so the screw, before it could start even thinking of connecting, had to bore it's way through the red PVC! Now, all the above is true, and it should be noted that the writer is very much conditioned to safety by his design responsibility for a power-supply project that delivers up to 35 kilovolts at a large number of milliamps DC; and of course he is not "just an amateur" but a professional electronics engineer. In other words, if the writer can "fall in," so can you!

So; we might already have disposed of weeks of work. especially if yours is an old house and/or if the wiring is in the plaster and not protected by conduit. But, let us for the moment take it as having been done. Now, back to the station. Switch the receiver on, and short the aerial terminals to the earth ones. Wind all the gains on the maximum; hopefully, no "noises off." switch on each items of test gear, the rig, and everything else in the station, one by one until everything is on; you may have to get some help to key the rig on to an internal dummy load if your rig (which includes most) won't stand being left sending a long dash for ten minutes of so. Anyhow, everything in the shack is now on; and if anything is thermostatically controlled (electric fire. dimmer switches, crystal oven, or whatever), make it to cut in and cut out again. Make a note of every item which causes problems; and we hope there aren't any!

Now you can cut back down to just the receiver, and start the same sort of ploy with everything electrical in the house, stressing all the time that if an item has a thermostat, check it and be certain. Most folk have, for example, electric blanket, electric kettle, central-heating

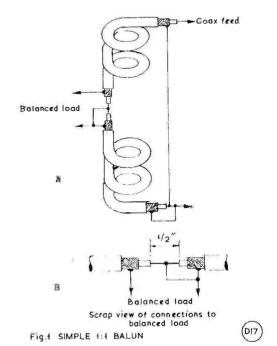
whatever the prime source of the heat, we will be ready to lay a small bet the *control* will be electrical!), the pump in the case of small-bore and micro-bore heating sustems, by switching it on and off, the anti-QRM capacitor fitted to some types of pump which, comically enough, can kick up a fiendish electrical noise if its fixings come slack; any electric fires, whether or no they have thermostats, but checking the latter if there is one; electric lights, both of the fluorescent-tube type or the ordinary hot-filament ones; washing-machines, both as to timers and as to heaters, both with extra great care because of the usage they get; the spin-drier; and so on.

THE

By now, it is to be hoped that your receiver is quite satisfactorily quiet, and it is a fair bet the XYL will be wondering at the reason for this sudden outburst of enthusiasm! But, you will now know that your station receiver is clear of noise either mains-borne or nicked up on the station wiring and you will also have the peace of mind from knowing all the electrical goods are checked and are both quiet and safe. The next move is not quite so simple insofar as it very largely depends on you. your attitude to your hobby, and your neighbour's attitude to you and yours! You see, in general, this type of mains-generated interference is pretty local in its effect, and so get your aerial up in the clear and out of the way of the noise generators, bring the signal to and from the aerial by way of screened feeders such as coaxial or "triaxial" which prevent the noise getting on to the signal on the way between aerial and shack.

Perhaps the easiest way to attack this part of the exercise is to take a length of coaxial long enough to connect to one's aerial, and plug it into a tin box fitted with a suitable resistor of 50 to 75 ohms and a connector, and hoist the tin, with feeder plugged in up in to the place where the aerial-feeder connection would be were there an aerial for it to connect to. In this connection, it would be as well to check very, very carefully, the condition of the feeder, the more so if it has been aloft before. When the writer last had his coaxial cable down, and it was inspected, it was found that even though protected by PVC insulation tape as well as we had thought it would need, when unwrapped, the two aluminium-based Belling-Lee coaxial connectors had both rotted away to powder, which we can only assume to have been a combination of slight ingress of moisture coupled with the occasional draught of air from the chimney—any ex-Navy type will tell you how corrosive funnel-gases are, and the output of central-heating boilers is in the same class! Likewise, check for any signs of abrasion in the outer PVC sheath of the cable, right along its length. If you must join two or more pieces of cable, don't forget the ever-present risk of corrosion duc to the presence of dis-similar metals, and avoid any problems by slathering the whole assembly of two connectors and, maybe, back-to-back adaptor with one of the silicone-rubber compounds available these days at most garages—the clue that you have the right stuff is that somewhere the name mentions silicone rubber, or the letters RTV, and invariably there is a statement that the stuff gives off acetic acid fumes in "curing" or setting. Hermetite do a black one, and the writer has also seen and used at one time and another the same stuff in white and "clear" forms always direct from a tube, like toothpaste. This stuff, slathered all over the connectors until there is no chance of water getting in, and then left for 48 hours to fully cure before hoisting, should stop any more corrosion problems. However, there is one more thing to be noted, which is that in bright sunlight the older "surplus" coaxial cables suffer from a tendency for the plasticiser to leach out of the sheath, which results in corrosion of the coaxial braid, and a higher loss of power in the feeder.

Anyhow, now you should have the feeder up in the final place and no significant noise entering. Your last sten is to reconnect the aerials proper, check that the SWR reaches minimum at the middle of the band, and you can say, with some confidence, that you cannot fault the aerial system. You can say that-but it wouldn't be true! Before you can warrant that the coax hasn't turned into part of the aerial from the ORM pick-up point of view, you must have a balun at the top of any "balanced" or centre-fed, aerial; and if you have one, you must get it down and check that it is "all ship-shape and Bristol fashion" because most of the ones your scribe has seen make use of dis-similar metals, which are prone to electrolytic corrosion, to the point where in a wind it is not impossible that the balun is making more noise than anything else! The answer is either a good clean-up and remake of all the connections, plus the silicone-rubber treatment already outlined, or, if in doubt, scrap and replace it. There are some handy home-brew baluns about—see Fig. 1 for a simply-made coaxial-cable one due, the writer believes, to W6SAI, which is very easy and also broadband, so that it may be



Wind a length of solid dielectric cable 16ft. 6in. long into a nine-turn coil, first making the centre as shown in "B" and covering with waterproof PVC tape; where the drawing shows "coaxial feed" a suitable coaxial connector should be fitted, to mate with the one on the feeder. Use RG58A/U or UK equivalent for 50-ohm impedance, RG59A/II or UK equivalent for 72-ohm impedance (solid-polythene dielectric).

used between 7-30 MHz. At Fig. 2 is another one, this time having a step-up ratio of four to one.

Now, we have done a lot of talking about finding what is making the din; what do we have to do about it? It is often—and truly—said that interference of this sort should be cured at source; we all know it is no good using a low-pass filter if the transmitter is kicking the RF out down the key-leads or the anode meter, and the principle is largely similar here.

However, never forget you are dealing with mains voltages which are *lethal*; so make absolutely certain that your "fix" is as safe as it can be. This writer's own policy is to make as good a job of it as he can, and then ask a professional engineer friend of his to look at the work to see if it can be done better; if there is any doubt, we discuss it in depth before we finalise anything. The point of course is that we can all make a silly mistake (or mistakes!) and miss it in checking.

If you can, suppression gadgets should be fitted inside the machine's housing; capacitors alone may be sufficient, but chokes also may be required, to make, as it were a pi-net in each of the legs of the mains. It may be that a good mains filter fitted at the receiver is sufficient; and in any case the shack mains should be filtered in case of the risk of TVI from mains-lead radiation. Winding several turns of the mains lead round a suitable toroid ferrite (à la TVI braid-breaker practice) will do the trick in many cases. Thermostats which are noisy should be stripped and any rectification necessary done-they usually are O.K. when new but noisy through arcing after a year or so, in which case proper treatment of the contacts with a fine file, or replacement, may do the trick. Bonding things to earth is worth a try-chain-link fences have been known to play up like this! However, all capacitors used should be either rates for AC mains use, or at least 1000 volts DC; and it should be quite impossible to touch any live parts, even if the case of the filter is dented (and that alone rules out the humble tobacco-tin where mains are connected!).

Take it from Here

Sorry about that heading, but it is so apt! Now you have rid yourself of so much local noise, or at least identified it and done as much as you can about it, you can start thinking about unwanted signals reaching the receiver. In the course of the tests we have already done, we have eliminated pick-up on the receiver mains wiring, and on the receiver's own internal wiring. Now we have the problem of the big signals hitting the nice quiet aerial system; big signals, that is, which we don't want to listen to!

Any receiver of the superhet type will inevitably have some spurious responses. In the case of a general-coverage receiver with its input-end shorted, these will appear whenever a harmonic of the BFO or carrier-injection oscillator beats with the first—and/or second, in the case of a double-superhet—local oscillator feeding the mixer; these will of course occur at predictable spots, and you can work out a few for yourself; calculate the BFO harmonic frequencies up the band, consider what the local oscillator frequency must be (the same, of course!) and, knowing the receiver IF, subtraction of the IF from the calculated oscillator frequency will give the dial reading at which such a spurious may crop up. An amateur-bands-only receiver shouldn't show many such

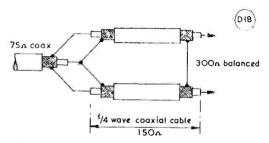


Fig. 2A SIMPLE 4:1 BALUN

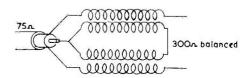


Fig. 2B BALUN 'COILS' DERIVED FROM 2A

(a) Simple 4:1 Balun; a quarter-wave of cable, connected in series at one end and in parallel at the other, to effect the impedance transformation.

(b) As the circuit of Fig. 2(a) is large physically, it is turned into the circuit of Fig. 2(b); the 150-ohm lines are made longer than 1-wave at the lowest frequency desired, and then coiled up. Properly made, such a balun may be made to show 4:1 balun properties over a 4:1 frequency range. An example of the type of thing is the G3HZP design.

beats if the second (or only in a single-conversion job) IF is reasonably high; if you have an older double superhet such as the Eddystone 888, with a low second IF, you are going to have possible beats aplenty in the bands, and the quality of the original engineering will show whether these are acceptable in normal use; the more modern box featuring crystal control of the first local oscillator and a tunable IF should have very few beats anyway if the calculations were done properly, as they will have been engineered to fall outside the amateur bands.

About all you can do with them is to tune each band with a well-warmed receiver, and note and log the places where they lie within our bands, and pray they are not too big! Incidentally, when a receiver spec says "internal spurii below the equivalent of 1 microvolt at the input" that sounds pretty small—but a modern receiver giving, say, 10 dB signal-noise ratio on 0.25 microvolt is going to make them seem pretty potent!

The second area where problems can arise, is in the IF, and its ability or otherwise to reject adjacent amateur signals; this is one where you get what you pay for in a sense, and a SSB transceiver used on CW without a CW filter in the IF is going to need very careful driving indeed, because the selectivity you can add will be at audio, which is really far too late in the chain. If you have an older, single-crystal receiver, such as the HRO, AR88, or similar types—one thinks of the Eddystone S640 in the same bracket—and one wants SSB, it is worth considering putting a half-lattice crystal filter in (the wartime RSGB Handbook had some useful thoughts on the subject) or going the other way and using a mechanical filter provided one is available for your IF.

A third area, fortunately not too common, is the presence of *untunable QRM*; the Minimitter receiver the

writer once had in his shack displayed the effect very badly on Top Band—the cause being leakage in to the receiver at the IF of unwanted signal, which in this particular case was supposed to be removed by a frontend trap. Another receiver the writer recalls which had this problem due to leakage of the offending signal in to the receiver by pick-up on a front-panel shaft and straight in to the IF. Curing one of these can be a bit of a brute.

A fourth problem due to the receiver is for it to have an excess of gain, coupled with a bad gain distribution along the receiver; essentially, the ideal is to have all the gain behind the filter, so that at no time does a signal reach any of the mixer stages (in particular) in large enough amount to cause that mixer to go away from its proper operating conditions. In other words, nothing should be allowed to hit the mixer other than the wanted signal and the correct local oscillator voltage, in the correct proportions. Obviously, at the present state of the receiver art this is patently impossible at an economic price, and all but impossible anyway! The effect, if it is present, can be best demonstrated by tuning the receiver to, say Forty, and putting on a good aerial. A quick tune round will show the band to be full of just noise; now go down to around 7010 kHz or lower still, and wind up to full audio, BFO on, and some back on the RF gain. If your receiver shows the effect (it will!) then you will find that as you back off the gain control at RF, there will come a point at which the noise drops, almost suddenly, down, and quite a few CW signals become audible, which were not audible before. This says that the noise was due to receiver overload noise swamping the audio with so much mush that the signal has just disappeared below the noise. If you have "separates," you could build an attenuator, such as the one diagrammed, which has been pretty well "lifted" from recent years of the ARRL Handbook. However, if you are transceive, then you either have to live with it by the careful use of the RF Gain control, or you have to build in a PIN diode attenuator, plus the necessary pot with which to control the thing.

Conclusions

What we have been talking about is an activity which was, before the War, probably unheard of and quite unnecessary in most amateur stations. Now, it is a commonplace situation-how many of you, for example are suffering from TV line timebase problems when listening on 14 MHz and below, let alone all the other noises? And, recalling that domestic electrical gear, wonderful though it is, is built down to a price—a price which does not allow long-term environmental testing, and which is not to any significant degree required by U.K. legislation or British Standards, at least in the area of RFI. Thus we have a situation in which we radio amateurs are going to have to combat incoming interference or give up operating; just think how every house is sprouting electrical gadgets, thyristor dimmers for the lights to please milady, thyristor speed controls for the OM's electric drill, the fridge, the freezer, the central heating system (at least three thermostats there!) and so on ad infinitum. We amateurs could turn a blind eye to the TV problem by operating out of hours, or on bands where no TVI was caused; but make no mistake, in a few years the level of RF pollution by faulty domestic and industrial equipments will be such that amateur radio at least on the HF bands will be impossible, unless we are prepared to set about the problem of tracking down the problems and curing them.

THE MONTH WITH THE CLUBS

By "Club Secretary"

(Deadline for May issue: April 6)

BY the time this comes to be read, winter will be, very definitely, on its way out; but at the moment of writing, winter is equally definitely still with us-and that hardly encourages your scribe to go outside and field the down-lead of his long-wire, which is slatting quite merrily in the breeze as a novel addition to the usual noises of high winds. However, it brought with it the thought that, like aerials, clubs need maintenance if they are to function properly; and most of that maintenance can and should be done at the Annual General Meeting. Just as any committee member who expects to get every member to become "involved" in a club activity is being rather dense, to put it mildly, so also the club member who fails to both turn up and vote at the group's AGM is also being dense, in that there must be feedback between the Top Table and the members and the AGM is precisely the point at which the feedback is executive; if you don't like the Hon. Sec's. work, or the things he does for the club, you vote against him and for a different candidate of whose ideas you approve. So simple, and, on the surface, so ineffective —but if you doubt how effective it is, take a copy of SHORT WAVE MAGAZINE, say, March 1977, and compare it with the first post-war issue. Readers of that age will probably admit to having thought there had been little or no change in the style and format; but when 1947 and 1977 are compared, all the little changes clearly have wreaked in total an enormous change. Not to change is to die, and make no mistake about it.

New Club

There is a proposal to try and form a new club in Widnes so if anyone in that area is interested will they please contact Mr. B. Parsons, 33 Baguley Avenue, Halebank, Widnes WA8 8UY, either by letter or by telephoning (after 9.30 o'clock, please) 051-424 4011. Mr. Parsons says he knows little enough of Amateur radio and little about running a club, so in addition, we hope to hear that local club secretaries drop him a line or talk to him over the phone about the "progressing" of a club from one AGM to the next. For ourselves, all we can add is that we sincerely hope this is yet another group to get off the ground and become a success.

Newsletters

Many a group runs one of these, as we know from reading them each month; but it is also true that an overambitious Newsletter usually falls by the wayside. One

of the ways to beat this problem is for clubs to have a common newsletter between several groups, which gives the editor a wider readership on the one hand, and could enable a better costing in these times of high paper and postage costs. One group who are thinking along these lines are Harlow, Bishops Stortford, and Cheshum, and at the time of writing a draft first issue is circulating for member comment. We hope this one succeeds too.

The Mail

Almost all of it landed on your scribe's mat in one great wodge, and so we are going to "take it from there" straight down the pile.

Shefford lead the troops, and their letter-head says that Hq. is at the Church Hall, Ampthill Road, Shefford, and the normal arrangement to foregether there every Thursday. However April 7 is a "no meeting" date, followed by 14th when G4BEL will give a talk on the 23, 13 and 9 centimetre bands; on April 21 the stage is G4BBA's, and his topic will be, mainly, WARC in 1979 and its implications to the average amateur, plus no doubt some talk about RSGB, and lots of questions on both topics—sometimes a bind to the speaker when he gets a question he finds it hard to answer, but a sure sign of a relaxed speaker and an attentive audience. That leaves 28th, and on this evening, G8HHO will be showing some films.

Over to Worcester and their private room in the Old Pheasant, New Street, Worcester: Monday, April 4 is the Annual Construction Contest, and on April 16 G8IDK will talk about the question of Safety in the Shack. Looking a little way ahead in their programme. we note they have a Magazine Evening in May 66!

Nottingham have had quite a lot of publicity locally, which can't be bad, and now they are taking part in a

ninety-minute programme on Radio Trent on April 20 at 2000 hours. Returning to the programme—they forget to mention it, and who can blame them if they are a little excited at the prospect of the Radio Trent outing? However, we know they have a place at Sherwood Community Association, Woodthorpe House, Mansfield Road once weekly; and other details can be obtained by getting in touch with the Hon, Sec.—see Panel.

At Cray Valley they seem to be outgrowing their Hq. room-ninety-odd attendances seem to make for some cramped feelings! The situation at the time of writing is that they are booked on the first and third Thursdays of each month, at Eltham United Reformed Church Hall, 1 Court Road, London S.E.9.

First and third Wednesdays are the ones for the gang at Surrey; in April the meeting on 6th is the AGM. and Presentation, while on 20th there will be some Morse and a discussion on the Club station. The venue is at T.S. Terra Nova, 34 The Waldrons.

GW3IGG indicates that he is still Hon. Sec. of BARTG by pointing out that anyone who would like a talk on RTTY should get into contact with him, when he will try and fix up a speaker for them. He also gives an Advance Notice of the BARTG Annual Convention, in the Village Hall. Meopham, Kent on May 21-all the usual attractions and all trains arriving at Meopham station up till 13.15 will be met by a car.

Cheltenham (RSGB) are booked in on the first Thursday in each month at the Old Bakery, Chester Walk; the April 7 date is at the time of writing still not all settled, but it is very rare for this group to not have something of interest for the visitor.

A special interest for the Horndean crowd comes up on April 14; Ron Ham will be talking about the "Hissing Phenomenon," at HMS Mercury, Leydene. However,

Names and Addresses of Club Secretaries reporting in this issue;

ACTON, BRENTFORD & CHISWICK: W. G. Dyer, G3GEH, 188 Gunnersbury Avenue, Acton, London W3 8LB. ADDISCOMBE: P. J. Harr, G3SJX, 42 Gravel Hill, Croydon, Surrey CR0 5BD.

BARKING: N. Dowsett, 44 St. Annes, Barking, Essex. (01-594)

6584.)
BARTG: J. P. G. Jones, GW3IGG, Heywood, 40 Lower Quay Road, Hook, Haverfordwest, Dyled SA62 4LR.
BOURNEMOUTH (Wessex ARG): G. D. Cole, G4EMN, 6 St. Anthonys Road, Bournemouth (20027), BH2 6PD.
BRISTOL CITY RSGB: B. L. Goddard, G4FRG, 2 Greenfield Portishead, BS20 8NQ. (Brixtal 848140.)
CHELTENHAM RSGB: G. D. Lively, G3KII, 26 Priors Road, Cheltenham (34785), Glos.
COLCHESTER: T. A. Mills, G3YAI, 75 Lymington Avenue, Clacton-on-Sea, Essex CO15 4PL.
CORNISH: S. Halfyard, G4EIS, Studio 12, Rosewall Terrace, St. Ives (5576), Cornwall.

St. Ives (5576), Cornwall.
CRAY VALLEY: J. M. B. Tripp, G3YWO, 57 Catheart Drive.

Orpington (38199), Kent. ECHELFORD: R. S. Hewes, G3TDR, 24 Brightside Avenue, Laleham, Staines, Middx. HEREFORD: S. Jesson, G4CNY, 181 Kings Acre Road, Here-

HORNDEAN: S. Jenkins, G4CHO, 31 Briar Close. Horndean,

Hants. HULL: J. Dunnington, G3LZQ, 73 West Hall Garth, South HULL: J. Dunnington, G3LZQ, 73 West Hall Garth, South Cave, Brough, Humberside HU15 2HA. (Hull 2700.) MEDWAY: P. J. Poole, G4EVY, 5 River Drive, Strood, Rochester, Kent ME2 3KW. MILTON KEYNES: D. Stimson, G3THC, 108 Cambridge Street, Milton Keynes (316730), MK12 5AH.

NORTHERN RADIO SOCIETIES: G. L. Adams, G3LEQ, 2 Ash Grove, Knutsford, Cheshire WA168BB.
NOTTINGHAM: M. C. Shaw, G4EKW, 50 White Road, Nottingham NG5 IJR.

PETERBOROUGH: L. Critchley, G3EEL, 36 Waterloo Road, Peterborough, Cambs.

RAIBC: H. Boutle, G2CLP, 14 Queens Drive, Bedford MK41

NOYAL NAVY: FCRS M. Matthews, G3JFF, c_jo Royal Navy A.R.S., HMS Mercury, Leydene, Hants, ROYAL SIGNALS: Li-Col. (Ret.) Sir E. Y. Nepean, Bt., G5YN, Goldens, Li-Col. (Ret.) Sir E. Y. Nepean, Bt., G5YN, Goldens, LeCol. (Ret.) Sir E. Y. Nepean, Bt., SCUNTHORPE: H. Garner, G4CFD, 4 Kealholme Road.

Messingham Road, Scunthorpe, Lines. SHEFFORD: M. J. Strange, 19 Wilsheres Road, Biggleswade.

SHEFFORD: N. J. Stimps. 1985. Sheets, SG18 0Bt. SouthDown: B. Chuter, G8CVV, 15 Coopers Hill, Willingdon, Eastbourne, East Sussex BN20 9JG. SOUTHGATE: B. Oughton, G4AEZ, 48 Morley Hill. Enfield, Middx. (01-366 7166.)

STOURBRIDGE: A. Dewshury G4CLX, 10 Rectory Road, Oldswinford, Stourbridge (3530), West Midlands, SURREY: S. A. Morley, G3FWR, 22 Old Farleigh Selsdon, South Croydon CR2 8PB. (01-657 3258.)

SUTTON & CHEAM: A. Keech. G4BOX, 26 St. Albans Road. Cheam. Sutton, Surrey. (01-644-4157.) VERULAM: B. H. Pickford, G4DUS. 130 The Drive, Rickmans-

worth, Herts. WAKEFIELD: I. R. Forth, G3WWF, 6 Eastfield Drive, Woodles-

ford, Leeds LS26 8SQ. WORCESTER: D. Cowden, G4DXE, 20 Constance Road, Worcester (33017).

YORK: K. R. Cass, G3WVO, 4 Heworth Village, York,

Bury Radio Society- G3VVQ Trophy: This award is presented annually to the person voted by members to have done the most to help the society during the preceding year. Here Mrs. Melanie Keegan, daughter of the late G3VVQ, is presenting the Trophy to the 1976/77 winner Mr. John Monohan. Behind is the Society's chairman Mike Horrocks, GGCTP.



seats are limited in number, and so anyone who intends to attend this meeting is to please get in touch with the Hon. Chairman, Chris Heavens, on Horndean 591871 forthwith. The May meeting, for the record, will revert to the Merchistoun Hall, Horndean.

Scouts Ahoy!

We have a letter from Scout Hq. in which all Scouts, past and present are asked to pass on their name, address and callsign, the details of their past and present connection with Scouting, special radio fields of interest, and if the organiser of a Scout Radio Club, details of it, to The Activities Secretary, The Scout Association, Gilwell Park, Chingford, London E4 7QW. The idea is to circulate information of interest to the parties concerned on the one hand and on the other to coordinate radio activities.

Back now to our last; top of the pile now is the letter from Southgate, to advise us on the goings-on there. They are at the Scout Hut, Wilson Street, in Winchmore Hill Green area, on the second Thursday of each month: last month G3TZZ gave them all the griff on planning applications, with an official of the local planning office present to answer questions. This was definitely a bright idea, which could be followed up by other clubs, particularly when they have as in this case a licensed amateur or SWL on the council. Looking on to April, they have a sale of second-hand equipment and Open Evening rolled into one.

Milton Keynes are QRT on April 11, owing to their Hq. being closed on the Bank Holiday, so they have gone all informal and you should be able to trail them into the Rose and Crown in Silver street from 2000 hours.

It's quite a while since we last heard from Medway; it seems that the current Hon. Sec. was imprudent enough to mumble "yes" to a question and so found himself in the Hot seat before he had a chance to realise what was happening! Whatever the truth of it may be.

he is glad to pass on the word that they are still at the Aurora Hotel, Brompton Road, Gillingham, every Friday (save for Good Friday of course). On a different tack, they had G5MW issued in 1932, but gave it up "temporarily" in 1935, when it was re-issued to a chap in Leeds by the authorities; he died in 1973 or thereabouts and after some negotiating they have finally recovered their old G5MW—and it was recently aired on Two Metres operated by G2M1 and G6NU, both of whom were members forty years ago. The Hon. Sec. winds up by saying that if any amateurs are in the Medway towns and would like to visit, if they drop him a line, he will be pleased to supply the latest details.

On the South Coast, we have Wessex (Bournemouth/Poole), who have a large catchment area, from Brockenhurst through Salisbury to Bridport; but there is now a Poole group, and so the Hon. Sec. suggests we should now file him under Bournemouth—so be it, m'lud! The gang get together on the first and third Fridays of each month at the Dolphin Hotel, Holdenhurst Road, Bournemouth; April 1 is down for a talk on Raynet by the Hon. Sec., Ron Bassett (Hon. Sec. of Raynet, that is, not the club). He is followed on April 15 by a talk and demonstration by G8CKZ of SMC Ltd., in which he discusses the latest development and tries to forecast what will come next.

Elsewhere in this issue, will be found an advertisement for the Northern Radio Societies Association Convention on April 24, at Belle Vue, Manchester; let us here just mention that this joint activity by many clubs each year is something which we down South could well follow up—details of the event generally from G3LEQ, on Knutsford 4040 or QTHR, or if you are going to make an entry in the Home Construction competition your man is G4BVE, who is also QTHR.

Pressing steadily on, we now come to **Barking**; they had a tenth anniversary last December, and yet it seems but yesterday we were writing of their first forma-

tion! They are set up at Westbury Recreation Centre, Westbury School, Ripple Road, Barking, Essex IG11 7PT. Mondays is construction-night, Tuesdays the Morse class, Wednesday the CCTV evening, and Thursdays the evening when the whole body of troops get-together. More details may be obtained by contacting the new Hon. Sec.—see Panel, although with so many meetings each week it is probably as easy to just roll up.

It's years since last we heard of Bristol RSGB, but it seems that they are now in new Hq. at Bristol University; on April 25, Mr. Gower of Bristol University will be talking about the uses of the Laser in modern communication. The place to aim for is the small lecture theatre in Queens building, and the Hon. Sec. can supply a map if you care to get in touch with him; he can be found at the address in the Panel.

Hull's letter is simply a note that their mobile rally will be running, on May 29 even though the venue is not yet settled. All the latest details, on rally or club, from the Hon. Sec.—see panel.

Pressing on regardless, we next come to the Royal Signals newsletter; your scribe always reads it from cover to cover, which is not calculated to help one meet deadlines! However, the current issue of "Mercury" is well worth a year's subscription on its own, without all the other doings. It is open to present and past Royal Signals types, and some other categories—all the details from the Hon. Sec.—see Panel.

RAIBC come next, with their "Radial" issue. This group is for all those interested in our hobby in any way; full members are the handicapped or blind, the rest are supporters. Both categories definitely wanted; and the newsletter alone is worth the cost of membership. All the details from the Hon. Sec.—see Panel.

Another service group is the Royal Navy, and this one has members in various navies, and MN, both past and present, with the 1000th membership number recently allocated, no less than 136 members having joined between 1975 and 1976 AGM's—which must mean they have quite a bit to offer besides mere nostalgia; and the writer, having at one time and another had quite a bit to do with them, can verify that they have indeed much to offer.

Stourbridge give their March dates in the Newsletter currently to hand, but we can't from this fathom out just how the April dates will pan out—or are we being a bit dim? The formal session is at Longlands School, Brook Street, Stourbridge, and the informal is at the Shrubbery Cottage pub, Heath Lane, Oldswinford, starting at nine; the very latest is also to be heard on Beacon Radio during the third Monday and the Sunday evening preceding, at various times. For the rest, it is suggested you contact the Hon. Sec. at the address in the Panel.

G4AOG is the speaker at Acton, Brentford & Chiswick on April 19, his subject being "What's new in Amateur Radio gear"—and as usual the group will be at 66 High Road, Chiswick (Chiswick Trades and Social Club) to hear him.

A change in routine occurs at **Sutton** & **Cheam** in April owing to the normal Hq. being closed. This being the case the *AGM on April* 20 will be at Ray's Social Club in London Road. More details from the Hon. Sec.—see Panel for his address.

We have no less than three letters from Verulam this time—they are meticulous in making sure we get the "gen" despite anything the posts or Murphy's Law can do to them! On a different tack, it is with surprise as well as sorrow that they report the recent death of G3PAO, he having been on the air the previous evening and apparently his normal cheerful self; he was one of the "workers" both for the club and for the hobby generally, and his passing is a severe blow to the Verulam team. Turning to the dates, they are down as April 14 and 28; the first is the informal at the RAFA Hq. in Victoria Street, St. Albans, and the second the regular formal affair at the Market Hall, in St. Albans, at which various committee members will lead a talk and discussion on Constructional Techniques.

The Echelford arrangements are to have meetings in the hall at St. Martins Court, Kingston Crescent, Ashford, Middx., on the second Monday and the last Thursday in every month; as they have just recently had their AGM we cannot expect to have the details of the activities on the April dates, but from past form we would think there will be something of interest going on.

At York they recently had the pleasure of seeing their ex-member G3GDA on one of his occasional visits to the city. For the meeting routine, think of every Friday except the third one; and that April 28 is down for a Junk Sale.

For a trial period, the **Southdown** chaps will be having their meetings at the Chaseley Home, South Cliff, Eastbourne. On April 4 they have a discussion on the modification of the Pye Bantam unit for amateur radio and RAEN use.

We now move over to **Hereford**, who are based on County Control, Civil Defence Hq., Gaol Street, Hereford. They can be found here every Friday, and we notice that the "big" evening for April is on 1st, when they have a demonstration of Ceefax by Ken Clegg and Grant Cratchley, G8MZV.

It is a pleasure to hear again from **Addiscombe** after quite a long lapse. Nowadays they are basically a contest club, and they get together informally every Tuesday evening in the saloon bar of the Spread Eagle, Portland Road, South Norwood from 9 p.m.

The AGM is set for the Cornish crowd, on April 7, at the usual venue, the SWEB Clubroom, Pool, Camborne

At the time of their letter, the April 7 doings had not been finalised by Cheltenham RSGB, but there will no doubt at all be something fixed in good time. The venue will be the old Bakery, Chester Walk, Chaltenham.

Next comes a very brief note from G2NJ—a past master in the art of compression is Nick!—to say that the **Peterborough Radio and Electronics** gang have their Hq. in the Scout Hut, Occupation Road, where, on April 15, they have, provisionally, G5XB as the speaker, the start being set for 7.30.

Scunthorpe have The Shack at Grange Farm Hobbies Centre, Franklin Crescent, Scunthorpe, where they are to be found every Tuesday evening. On April 5, they have a talk on Integral Calculus, followed by Digital IC's on 12th. Complex Numbers are the subject on April 19, and on 26th, they will be hearing all about the BATC; BATC of course is the group of amateurs who are interested in amateur TV, either fast or slow-scan.

Wakefield have a "free" evening on April 12, and the AGM on April 26, the location being Ings Road School.

A new venue is notified by Colchester, they having moved to a place over Candor Motors, 114 Ipswich Road, Colchester, where they can be found on every Wednesday evening.

Finale

Which is where we give a deadline for next time around at Wednesday, April 6—one day earlier than it would normally be, to allow for the Bank Holiday—to contain all the details of your doings for May, plus Hq. address and the name and address of your Club Secretary for our files, and a telephone number if he has one. Meantime, on with the gardening!

VERTICAL FOR HOME STATION USE

W. R. LONGMIRE, G3TKL

THE results obtained from this whip can be overrated but on average are usually good, and are brought about by paying attention to numerous small details. The quality and strength of materials used, simplicity of design and good weatherproofing are important; every joint from the top of the whip to the transmitter and receiver should be soldered. Resonate the whip assembly after it has been erected outside. The resonating should, of course, be carried out from inside the shack so that the full length of feeder is included in the aerial assembly. It is *most* important that a good earth system is used; also there should be a simple method of tuning the whip up and down the band by employing say, a Roller Coaster.

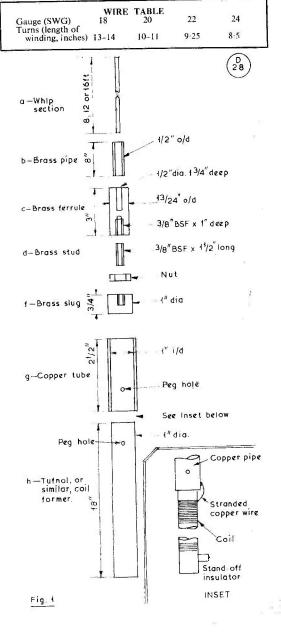
The whip section, which is 8, 12 or 16 feet long, can be war surplus type but with no thread at the bottom. All points should be tinned and sweated together. When assembly is complete, and after the whip has been soldered into the brass pipe below it, undercoat and paint and then wrap with PVC tape from bottom to top for additional strength and water proofing.

The brass pipe, mentioned above, is now fitted into a brass ferrule having an 0.5 inch diameter hole in its top approximately 1.75 inches deep; the bottom end is tapped {inch BSF 1 inch deep. Next, a brass slug is tapped for {inch BSF and a brass stud is screwed into this and locked by a nut. This assembly is sweated into the copper pipe below it and the brass ferrule is screwed onto the stud which should protrude above the brass slug.

The coil, on a 1-inch diameter former, is close wound enamelled copper wire (see table). Terminate its bottom end at a stand-off insulator which should be strong enough to take the complete weight of the feeder; Tufnol or similar quality material would be suitable for the former. Where the enamelled wire is jointed to other parts of the assembly there should be 3 or 4 inches stranded copper wire to prevent strain and possible breaks in the connection. The top end of the former is glued, by Araldite, into the bottom end of the copper pipe containing the brass slug. After glueing, drill and peg the two together; the ends of the peg, which is brass, could be riveted if the copper of the pipe is countersunk before driving the peg.

For final weather proofing of the former it should be painted with polyurethane varnish and wrapped with 1-inch wide PVC tape.

Reference to Fig. 1, a - h should make the method of assembly clear.





WATFRS

Telephone: HOCKLEY (03704) 6835 2 lines



MULTI-2700 SUPERB ALL-MODE 2 METRE TRANSCEIVER

USB/LSB/FMn/FMw/CW/AM PLUS IOM DOWNLINK OSCAR RECEIVER

Normal/Reverse

Repeat

VOX/IRT/Calibrator

DX Speech Clipper

High/Low Power

Noise Blanker



10W/IW Output

12v/230v Supply

Dual VFO Control

Digital or Analogue

PLL for Stability

IN STOCK NOW

STILL AT £449 inc. VAT

Don't consider any othermodel until you have sent for the 4-page booklet on this superb transceiver. The 200, crystal controlled channe synthesizer (at £2.50 per crystal) is worth £500 alone. Send today for full details.

MICROWAVE MODULES		NIHON DENGYO
MMC 2m. conv. IF 2-4, 4-6, 28-30 £20.		Liner-2 Mk, II 2m. ssb tcvr. 12v. DC £184-50 (£2 50)
MMC 70 MHz con. 28-30 £22- MMMC 70 MHz conv. 28-30	50 (36p)	Liner-430 70cm. ssb tcvr. 12v. DC £296-25 (£2 50)
+ local osc £22. MMC 2m. conv. 28-30 + local	50 (36p)	RIISE reg. p.s.u. for liner-2
osc £22.	50 (36p)	SOLID STATE MODULES
144-146 £22•		2m, or 4m. Europa transverter 200W pip £109-15 (n.c.)
MMC 1296/144 or 28-30 £28- MMDO 50 50MHz counter £66-		2 or 4m, converters IF 2-4:4-6)
MMD 500P 500MHz pre-scaler #27- MMT 432/28 70cm, transverter #94-		70cm, converter F 44- 46 (n.c.)
MMT 432/144 2m. transverter £149- MMT 144/28 2m. transverter. £88-	62 (36p)	2m, boxed pre-amp £8-72 (n.c.) PA3 2m, miniature pre-amp
transverter. 688	87 (36p)	board

WATERS				
Stable tone-burst	modu	les		
1750Hz	***		€3.93	(25p
POLAR ELECTRO	NICE	EVE	LOPMI	ENTS
Magnum 2m, transve	rter	£	151-90 (:	(1·50)
Wavemeter 65-230 N		1	19.00	(50p)
Magnum 2m, linear 23		£	51.90 (£1 -50)
432 MHz linear 230v.		£	151-90	
QM70 PRODUCTS	5			
2 & 4m. converters 2	8-30		18-00	(36p)
70cm, converters 28-	-30 IF		£19·50	(36p)
1296 MHz converters			£24-00	(36p)
Cobra 70cm, transve	rter		00-683	(75p)
Solid state amplifier		1	52.00	(50p)



FAST MAIL ORDER SERVICE

BY PHONE BY POST CALLERS

Simply telephone your Barclaycard or Access No. for immediate despatch-

State clearly your requirements enclosing cheque or postal order.

You are always welcome to come and inspect the equipment at our showrooms.

£11-10 (£1-00)



FOR 70cms FM MULTI-UII



IN STOCK NOW £249 inc. VAT

Price includes: 9 Channels fitted Automatic Tone-Burst New FDM-10 Microphone 24-hour Delivery.

This transceiver has to be the ultimate in 70 cms. fm. Like all FDK models it combines performance with those little extras that others leave out. The December RSGB review confirms its extremely sensitive front-end (-4uror 20 dB) and generous power capability (13 watts output). Add facility for safer driving and R.I.T. control, and you have to admit there is no other choice!

VHF ANTENNAS BY JAYBEAM 4Y/4M 4 element yag: £11-45 (£1-75) 5Y/2M 5 element yag: £6-96 (£1-00) 8Y/2M 8 element yag: £9-10 (£1-00) 10Y/2M 10 element yag: £9-10 (£1-05) PBM 10/2M 10 ele, parabeam £23-00 (£1-50) PBM 14/2M 14 ele, parabeam £23-30 (£1-50) 228-35 (£7-55) £28-35 (£7-56) £19-35 (£1 £23-00 (£1 £28-35 (£1 £14-50 (£1 £18-10 (£1 £23-95 (£1 PBM14/2M 14 ete, parabeam 5XY/2M 5 ete, crossed yagi 8XY/2M 8 ete, crossed yagi 10XY/2M 10 ete, crossed yagi Q4/2M 4 ete, quad -25) -75) -75) -75) -75) £14.85 (£1 £19.80 (£1 £12.35 (£1 Q4/2M 4 ele. quad Q6/2M 6 ele. quad D5/2M 5 ele. slot fed D8/2M 8 ele. slot fed XD/2M crossed dipoles UGP/2M ground plane vertical HO/2M Mobile halo head only HM/2M Mobile halo with mast PMH/2C 2 way phasing harness for circular polarisation PMH2/2M 2 way phasing harness for 2 of 2 metre antennas £12-35 (£1-25) £16-\$5 (£1-50) £6-40 (£1-00) £6-95 (£1-00) £3-55 (50p) £3-09 (£2-75) £4.60 (75p) 66-15 (75p)

antennas PMH4/2M 4 way phasing har-£14-85 (£1-00) SVMK/2M mounting kit for vertical pot, for 2 slot feds ... £3-45 (75p) 5 dB co-linear UHF ANTENNAS BY JAYBEAM DB/70cm, 8 ele, slot fed ... PBM18/70cm, 18 ele, para-£16-95 (£1 50) MBM48/70cm. 48 ele. mu ti-£19.65 (£1.50) MBM88/70cm, 88 ele, multi-£26+30 (£1 75) 12XY/70cm, 12 ele. crossed £27.00 (£1.50) PMH2/70cm. 2 way phasing £5.30 (75p)

harness PMH4/70cm. 4 way phasing

ness

NEW MODEL!



TM56-B VHF MONITOR RECEIVER IN STOCK NOW



AMAZING VALUE!

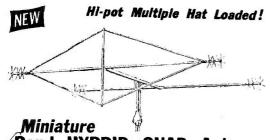
Introductory Price £69:50 inc VAT

12 Manual Channels 4 Scan Channels 12v. DC/230v. AC Built-in Speaker 5 Channels Fitted

This sensational monitor receiver has exactly the same configuration as the Multi-II famous for its sensitivity. Its 1-5 watts audio output makes it ideal for mobile use whilst the 230 wolt p.s.u. enables it to be used as a base station. This is yet another winner from FDK and at £69-50 you had better get your order in quickly.

ELECTRONICS STANTON

Telex: 897406



Band HYBRID QUAD Antenna HURRY... PRICE INCREASE SOON!

HQ-I Af urther stock of the fast selling HQ-I aerials' rom USA has arrived. This amazingly compact beam covers 10-15-20 metres and has a turning radius of 6ft. 2in. It will take the full UK legal limit and is the ideal way of putting out a big signal from a small garden.

Price: £84-37 (£2-00)

NEW **FDK** MODEL PSIIO



The FDK PS-II0 power supply is the ideal unit for powering 12 volt mobile transceivers, its generous ratings provides up to 4 amp, capacity and the front selector switch permits selection of 9v., 10-5v., 12v., 12-5v. and the front selector switch per mis assected in the front said and 15v. outputs. An over current indicator is incorporated and 3 sets of output terminals are provided (2 at the rear and one at the front) to add to its versatility as a general bench supply. A matching DC power cord for FDK transceivers is also supplied. Price (inc. VAT) 663-50



FOR 2M FM THE SUPERB MULTI-11



Fitted 7 Channels + Autoscan + Toneburst £199-68 inc. VAT Special Offer: \$21, 22 and 23 £10 inc. VAT if ordered at the same time as Multi-II

MULTI-II This transceiver is now undoubtedly the best on the market. No other model has greater receiver sensitivity or cleaner transmitter output. And there's plenty of power output too; whilst other models struggle to give 10 wats out the Multi-II loafs along at 13-13 watts output, effortlessly. But FDK doesn't stop here, they have gone on to add those extras which makes owning an FDK mobile a pleasure. Things like auto-scan, IRT control, tx monitor switch and of course that superb audio quality that brings you excellent reports. Send for full details today and see why others have changed to FDK.

NEW MODEL FDK VFO 11



Matches Multi-11 transceiver, 144-146 Rx,Tx, Plus 600 kHz repeater Price (inc. VAT) £89.00

FREE CREDIT

For a limited period you may purchase an FDK transceiver and spread your payments over 6 months without paying a penny extra. This offer applies only to UK licensed amateurs. Example: Multi-II deposit £49-68 and 6 payments. Multi-III deposit £62-50 and 6 payments. Phone or write for full details and beat inflation. For longer periods up to 30 months we can offer very competitive rates 1

YAESU MUSEN EQUIPMENT	
FTIOIE transceiver, 160-10m.	
230/12v £482.62 (n.c.)	STATION ACCESSORIES
SPIOIB matching speaker con-	
sole £17-43 (£1-25)	
FVI01B matching remote vfo £70.60 (£1.25)	MFJ audio filter boards 80/110/
FT200B transceiver 80-10m.	180 Hz £14-62 (50p
260w £280.00 (n.c.)	
FP200B matching AC p.s.u £60.75 (n.c.)	Shure 444 table microphone £21-95 (£1 00
LIOI transmitter 260w, 160-	
10m £365-62 (n.c.) R101S receiver standard 160-	Shure 526 with pre-amp 625-50 (£1-00
FRIOIS receiver standard 160~	Shure 201 hand microphone £9.95 (50p
10m £336-37 (n.c.)	
RIOID receiver de-luxe 160-	Drake fow-pass IkW filter
2m. plus short wave broad-	80dB £18-00 (75p
cast £438.75 (n.c.)	
RIOIDD as above with digital	SWR single meter £8.95 (50p
counter £540.00 (n.c.)	
L2100B linear 1200w. input £279.00 (n.c.)	SWR dual meter £12.65 (50g
YPI50 dummy load/wattmeter £47.52 (£1.00)	Telegraph key £9.75 (50g
Yo 100 monitor 'scope £127 • 44 (£1 · 50)	7 - 1 - 1 - 1 - 1 - 1 - 1 - 1 - 1 - 1 -
YC355D 200 MHz counter £150.12 (n.c.)	Ferrite rings 1½" for a.f., 30p (8p
FT221 2m, ssb/cw/fm/am	11534 11 1 (CI: (3 53 (15
transceiver £381.00 (n.c.)	HP3A high pass tv filters £2-53 (15p
YD844 table microphone £20-25 (75p)	Set of 10 HP7 ni-cads £9.72 (75g
YD846 hand microphone £8-43 (75p)	
FRG7. General coverage	Set of 9 HP11 ni-cads £16-20 (£1 00
receivers £163.00 (£2.00)	
	Balun insulator 50 ohm (beams
TRIO	or dipole)
HC2 ham clock £13-50 (48p)	
New R.300 General coverage	
receiver in stock £184.50 (£2.50)	
received in stock LIOT-30 (LZ-30)	

TESTED TRADE INS Liner 430 as new ... Icom IC30A 70 cms. FM Trio QR666 ... Codar PR30 Preselector Codar Q-10 Q-multiplier IC202 Demo model ... £150.00 £129.00 £15.00 £15.00 2M FM HANDHELD TRANSCEIVERS KP202 fitted 6 channels plus t/b £129-00 KCP2 charger ... £12-65 Flexible antenna £6-46 Leatherette case

ROTATORS	
AR30 antenna rotator	 £44.40 (£1 50)
AR40 antenna rotator	£51 . 75 (£1 - 50)
CD44 antenna rotator	£106-85 (£1 75)
Ham II antenna rotator	 £145.00 (£2:00)
CD bearing	 £4.21 (50p)
Stolle 2010 antenna rotator	 £46.50 (£1.50)
Stolle 2030 antenna rotator	 £51-05 (£1-50)
Stolle alignment bearing	

Stolle alignment bearing	£11.25 (50p)
HY-GAIN ANTENNAS	
12AVO 10-20m, vertical 2kW	£37-60 (£1-50)
14AVQ 10-40m, vertical 2kW	£53-40 (£1-50)
18AVT/WB 10-80m, vertical	
2kW	£72.45 (£2.00)
TH3 JNR 10-20 yagi 600W	£198.00 (£2.00)
TH3 MK3 10-20m, yagi 2kW	£154-12 (£2-50)
BN86 balun 2kW	£13.50 (50p)

MAIL ORDER & HEAD OFFICE: Hockley Audio, 31 Spa Road, Hockley, Essex. Tel.: 03-704 6835 (2 lines) ALL PRICES INCLUDE VAT CARRIAGE AT COST




AGENTS: G3XTX J.R. Electronics, 198 Collier Row Lane, Romford, Essex. Tel.: Romford (0708) 68956

CG3OQT Bredhurst Electronics, Willowbrook, School Lane, Bunbury. Cheshire. Tel.: (Bunbury) 0829 260708 GM3GRX Eric Simpson, 6 Drossie Road, Falkirk, Stirlingshire. Tel.: 0324 24428

Monday to Saturday 9 a.m.-5.30 p.m Early closing Wednesday





LEE ELECTRONICS

01-723 5521 CLOSED THURSDAYS 400 EDGWARE RD., PADDINGTON, W.2

LONDON'S LEADING STOCKISTS OF . YAESU ● ANTENNA SPECIALISTS ● STANDARD ● ICOM BANTEX . JAYBEAM . REVCO . QM70 . ETC.

SPECIAL EXCLUSIVE OFFER

Perspex Dust Covers designed and manufactured by us to keep your Yaesu equipment in mint condition. Suitable for Models FT101, 1018, FL101, FR101, FT101, FT101E, FL2100, FT277, FT288A, FRG7.

atc. Price 64-00 each inc. VAT. Carriage 45p.
FT301, FT221, FT220, FT620, £3-00 each inc. VAT. Carriage 45p.

YAESU MUSEN PRICES WITH FREE DELIVERY

FT301 T/R× 1·8-30, 100W	FT223 T/Rx 2m.
12v, £485•00	chnl. 12v
FT301D Digital Readout	FT224 T/Rx 2m.
'301 £585.00 FT301S 10W PEP'301 £340.00	channel, 12v
FV301 External VFQ £62.00	FT2Auto T/Rx 2 Auto Scar
FP301 PSU/Speaker £79.00	Sig 80R T/Rx. 2
FP301D FP301 + Clock,	80 x 25 kHz 12
ldent £125.00	FTV2S0 Transvert
FT/5B T/Rx 3·5-30 XVO £175-00	12/230v
FP75B AC PSU/Speaker £43.50	FTV650 Transvert FTV650B Transver
DC75B DC PSU/Speaker £43.50	FTC212 T/Rx 4m.
VC75 VOX and Com-	channel 12v.
pressor £18.75	FT620B T/Rx 6m.
FT200B T/Rx 3·5-30 £249·00	Mode" 12/230v.
FP200B AC PSU/Speaker £54.00	FT501 T/R× 3·5-30
FRG7 Rx ·5-30 Cont.	Digital
AC/DC £145.00	FP501 External
FT221R, T/Rx 2m, "All	Speaker
Mode." £339•00	YD844 Desk micro
the same and the s	N-159
VILE ANTENIAL DV LAVOR	- A MI

FT223 T/Rx 2m, FM 23 chnl. I2v	£139·50
FT224 T/Rx 2m, FM 23 channel, I2v,	
FT2Auto T/Rx 2m. FM	£215-00
Sig 80R T/Rx. 2m. FM 80 x 25 kHz 12v FTV250 Transvertor 2m.	
12/230v. FTV650 Transvertor 4m.	£139.00
FTV650B Transvertor 4m. FTC212 T/Rx 4m. FM 12	£120.00
channel I2v FT620B T/Rx 6m. "All	£205·00
Mode" 12/230v	£280.00
FT501 T/Rx 3·5-30-500W Digital	£440·00
FP501 External PSU/ Speaker	
YD844 Desk microphone	£18.00

£24.00 (£1.50)

£4.75 (7Sp)

£9.90 (£1.00)

YV500E	500	MHz	0.02	
YCSOOS 5	 00 M			£285.00
I. P.P.	4.	HZ CO	unter	£225.00
1. P.P.I YCS001 50	0 M	Hz cou	ınter	
10 PPM. YV35\$D 2	20 6	1 4 2 2 2		£155.00
AC/DC YC355_3\$	201		unter	£139.00
YC355 3\$ AC/DC	M	dz cou	inter	
AC/DC YC601 Di	e. C	Display	ioi	£105.00
and 401 YC301 Mo				£110.00
YO100 M	nito	rscop	e	£123.50
osc.				£118-00
YPI50 Dui	mm	load/	watt-	
meter				
FF50DX L				
Fan as for				
QRT24 W	orld	time o	lock	£13.00
YD846 Ha	nd	mic.		£7.50
	_	_	4	

FRIOIS Rx 1.8-30. 12/ 240v FRIOID De luxe "S" BC,	(200 00
FRIOID De luxe "S" BC,	£ 299 · UU
FM FRIOISD Digital readout	£390 · 00
FRIOIDD Digital readout	£387.00
SPIOIB External speaker	£480.00
FLI01 Tx 1-8-30 MHz	
FL2100B Linear 1.2 KW	£325-00
PIP FTIOIEE T/Rx 1-8-30	£248·00
AC/DC FTI0IE "EE" with RF	£408.00
Clipr. FTIOIEX "EE" less DC	£429.00
PSU etc. FVI0IB External VFO	£369-00
FT401B External VFO FT401B T/Rx 3·5-30	£62·75
FT401B T/Rx 3:5-30 560W SP401 Exgernal speaker	£365.00
or sor Experimal speaker	£13.30

VHF ANTENNAS BY JAYBEAM

4Y/4M 4 element yagi	£10-20 (£1-75)
SY/2M 5 element yagi	£6.20 (£1.00
BY/2M B element vagi	£8 - 10 (£1 - 00)
IOY/2M 10 element yagi	£17.20 (£1 .50)
BM10/2M 10 ele. parabeam	£20.50 (£1.50)
BMI4/2M I4 ele. parabeam	£25 . 20 (£1 . 75
XY/2M 5 ele. crossed yagi	£12.90 (£1 ·25)
CY/2M 8 ele. crossed yagi	£16.10 (£1.50)
XY/2M 10 ele. crossed yagi	£21 - 30 (£1 - 75)
4/2M 4 ele. quad	£13.20 (£1-50)
6/2M 6 ele. quad	£17.60 (£1 .75)
5/2M 5 ele. slot fed	£11.00 (£1.25)
B/2M B ele. slot fed	£14.75 (£1.50)
D/2M crossed dipoles	£7.95 (£1.00)
GP/2M ground plane vertical	£5.70 (£1:00)
O/2M Mobile halo head only	£2.65 (50p)
M/2M Mobile halo with mast	£3.15 (£2.75)
1H/2C 2 way phasing harness	(,
for circular polarisation	£4.10 (75p)
1H2/2M 2 way phasing harn-	, -/
ness for 2 of 2 metre	
antennas	£5.50 (75p)
antennas 1H4/2M 4 way phasing har-	
ness	£13.20 (£1-00)
UHF ANTENNAS BY JAY	BEAM
08/70cm, 8 ele. slot fed	£12.50 (£1.25)
BM18/70cm. 18 ele. para-	-12:50 (2: 25)
beam	£15.00 (£1.50)
BM48/70cm. 48 ele. multi-	to (E1 30)
beam	£17.50 (£1.50)
BM88/70cm. 88 ele. multi-	(2. 30)
beam	£23 · 40 (£1 · 75)
XY/70cm. 12 ele. crossed	(,
	134 00 (CL EO)

- **EXPORTS**
- ACCESS BARCLAYCARD SECURICOR FREE-PARKING

PMH2/70cm. 2 way phasing

RED STAR SERVICE

SPECIAL NOTICE

Will customers kindly note that we will be closed from 6th to 20th April inclusive for Easter holidays and Stocktaking.

Sé Habla Español

FOR YAESU CATALOGUES Send 26p in stamps

MICROWAVE MODULES	
MMC 2m. conv. IF 2-4, 4-6, 28-30	£18.00

MMC 70 MHz con. 28-30			£18.00
MMMC 70 MHz conv. 28-	-30 +	local	
osc			
MMC 2m. conv. 28-30 +			
MMC 70cm. conv. 28-30	or 144	-146	£22.00
MMC 1296/144 or 28-30		16	£25.00
MMDO 50 50MHz counter			£62.00
MMD 500P 500MHz pre-se	caler	100	£25.00
MMT 432/28 70cm, transve			£97.00
MMT 432/144 2m, transve			£33.00
MMT 144/28 2m. transverte			£79.00
MMD050/500 Counter	100		
ASP ANTENNAS			
ASP 201 ±W	14		£3 · 23
ASP 629 ½ wave mobile		411/4	£7-60
ASP 677 } wave mobile	104		
ASP 655 2m base antenna	-664	444	£14.44
ASP 393 1 wave mobile	444	333	
ASP E667 70 cm. 5D13 mob		5197	£16.90
			£7.23
		in.	E1.73
ASP E462 70 cm. 3D13 mob ASP. Mag. mount with cab			£9.19

MULTI II 2m. mobile £177-50 V·A.T. MUST BE ADDED TO ALL PRICES

MULTI UII 70 cm. IOW mobile

MULTI 2700 2m. FM/SSB. ...

-	 	

TIMENTE WANTE			
C146A. 2W H/held		,	£105.00
C828. 10W. 12 ch. mobile			£159.00
C8600. 10W. 12 ch. mobile			£105.00
C830. IW marine H/held	144		£139.00
Mains charger			£3.50

ELECTRONIC DEVELOPMENTS

MAGNUM EDT 144/28		£135.00
MAGNUM 2m. Linear	***	£135-00
MAGNUM 70 cm. Linear	b	£135.00
MAGNUM Wavemeter		£17.60

ICOM RANGE

IC22A.	12 channels 2m mobile	£150.00
IC 240.	22 channels 2m mobile	£176.00
IC 215.	H/held	£144.00
IC 202.	H/held. SSB 3W P:E.P.	£152-90

SPECIAL OFFER

A.T.P. Electronics. Ex-Computer, fully stabilised. DC power supplies 6v. 30v. DC at 7-5 amps (+8% VAT) £20-00 ldeal for working your mobile rig at home. Carriage £1-95.

THE FRG7 GENERAL COVERAGE RECEIVER - IMMEDIATE **DELIVERY**

... £219.00

... £399·00

UNSURPASSED IN ITS CLASS! NOW DOWN TO £145 + VAT

The FRG7 is a general coverage solid state receiver with specifications unparalleled in its price range, truses a Barlow Wadley Triple-mix, drill cancelling loop for continuous, spin-tuned inclusive coverage of 5 to 30 MHz with calibration accuracy better than 5 kHz. Frequency selection is accomplished by setting the RF (preselector and range switch), dialling up the required number of megahertz, then tuning the VFO knob as normal.

The receiver is sensitive (0.5 µV for 10dB, S + N/N (SSB)) and stable (within 500Hz for any 30 minutes after warm up) with A.M., SSB and CW modes catered for. A 3 position audio filter, RF attenuator, dial lamp conservation switch, recorder and phone sockets are fitted. It is mains powered, but should the supply fail, or portable operation be required. 8 dry cells are automatically switched in.

ADVANCED TECHNOLOGY FOR THE DISCERNING AMATEUR

UNIVERSAL R.F. SPEECH CLIPPER

Still unmatched after two highly successful years, the "Datong r.f. Clipper" has become the standard by which other speech processors are judged. It is used the world over by serious DXers and professionals. As reviewed in Rad. Com. (Aug., 1974) and Short Wave Magazine (July 1975).

**Comparable to a linear for improving your SSB DX potential, the Dating r.f. clipper introduces negligible distortion, while raising your average radiated power. A Datong and a linear put your signal in the multi-kilowatt class.

**Gives true r.f. clipping yet with no installation headaches. Simply connects in series with the microphone.

**Works with virtually any make of transmitter.

**Eoually effective for FM and AM as well as SSB.

Model RFC price £39-88 plus 12½% VAT (£43-74 total). Also available with Jap 4 pin connector and complete with matching output lead, inclusive price, £41-90 plus 12½% VAT (£47-14 total). Please state pin

sive price, 1911/10 plus 121/0 VAI (1911/14 total). Flesse state price connections required.
Fully aligned and tested P.C. Module, Model RFC/M: price £19-50 plus 121/9 VAT (total £21-94).

FREQUENCY AGILE AUDIO FILTER MODEL FLI

Fast becoming a classic, Model FL1 delights and amazes all who hear it in action. This unique product improves any receiver and is installed simply by connecting in series with the receiver's loudspeaker. It offers the following advanced features:

the following advanced features:

* A notch filter which tunes itself for fully automatic removal of unwanted whistles in phone reception. With Model FLI in circuit you can ignore tune-up whistles.

* Fully variable bandwidth tailoring for enhancing phone reception in the presence of interference and sideband splatter.

* Band pass filtering with fully variable centre frequency and bandwidth (1,000+z to 25Hz) plus a fice, for the kind of CW reception which you would not have believed possible.

WOULD NOT HAVE BETTEVED POSSIBLE.

Supplied with connectors and full instructions. Ready-made connecting leads also available. Price £47-50 plus VAT 12½6.

All Datong products are designed and built to professional standards using high quality components and glass-epoxy printed circuit boards. FOR DETAILED INDEPENDENT TEST REPORTS OF MODEL FLI, PLEASE SEE RADCOM JUNE 1976 AND SHORT WAVE MAG. JULY 1976.

DATONG ELECTRONICS LTD.

11 MOOR PARK AVENUE, LEEDS LS6 4BT. TEL. 0532-755579

THE UP-CONVERTER - MODEL UC/I

SYNTHESISER CONTROLLED GENERAL COVERAGE RECEIVING ADAPTOR FOR RECEIVERS TUNING 28-29 GIVES COMPLETE MHZ AND/OR 144-145 MHz. COVERAGE FROM 90 kHz TO 30 MHz

Until now if you owned amateur bands only transceiving or receiving Until now if you owned amateur bands only transceiving or receiving equipment and wanted general coverage reception, you had two alternatives: (I) Spend substantially more than the cost of good amateur bands-only equipment on a general coverage receiver of equipment performance and accept the expensive duplication of hardware; (2) Put up with inferior performance on general coverage and purchase a "low-cost" general coverage receiver.

The Datong Up-Converter now provides a very attractive third option. By connecting this unit in the aerial lead to your existing equipment you get the following advantages: (1) There is no wasteful duplication; (2) Expensive features of your existing equipment are fully utilised; (3) Performance on other frequencies is a good as you are used to on the amateur bands; (4) You get a two-metre converter "thrown in"; (5) The extra cost is even less than for a "low cost" general coverage receiver.

Quite simply, you get more performance for less money. If you own one of the increasingly popular all-mode two-metre transceivers you now have the basis of a high performance semi-synthesised general coverage receiver. What better way for a G8 to sample what the HF bands have to offer (including Morse practice)?

If you later exchange your two-metre transceiver for a HF bands transceiver your Up-Converter will still supply general coverage reception, and in addition will provide a continuation of two-metre reception facilities.

PRICE: including delivery in the UK: £97.50 | 121% VAT (total price: £109-69)

Data sheet available on request.

SEE PHOTOGRAPHS IN PREVIOUS THREE ADVERTISEMENTS

C.B. ELECTRONICS

UNIT 3, 771 ORMSKIRK ROAD, PEMBERTON, WIGAN, WN5 8AT

Telephone: Wigan (0942) 216567

Also at: NORTH WEST ELECTRICS, 769 STOCKPORT ROAD, LEVENSHULME,

MANCHESTER 19. Telephone; (061) 224 4911

Not just another new firm, but people with a wealth of technical experience and know how, relating to amateur radio techniques, requirements and servicing—who will aways be pleased to advise and assist in all respects, whether it be Sales, Service or Information.

HOW TO FIND US: From M6 junction 26 follow signs for Wigan A577 at first traffic lights (T junction) turn right towards Wigan. At next traffic lights you are there, BUT turn left and 10 yards further turn right by telephone kiosk. Premises are slightly to your right. Plenty of parking space. Mileage from motorway ½ mile. From Wigan follow the A577 ORMSKIRK ROAD to traffic lights at Pemberton (Swan Hotel on your left). Turn right then 10 yards right again. By relephone kiosk. Mileage from Wigan 2½ miles.

YAESU:

HF and VHF Receivers. Transceivers, etc.

UNIDEN:

HF and VHF Transceivers.

ELECTRONIC DEVELOPMENTS:

VHF Transverter Linears, Wavemeters, etc.

HY GAIN:

HF Antennas

C.D.E.:

Rotators.

BELCOM:

VHF Transceivers.

S.S.M.:

VHF Converters, Transvertors, etc. Antennas, Multiband Traps, Antenna Switch, Towers, etc.

WESTERN ELECTRONICS:

H.P. AND CREDIT TERMS S.A.E. ALL ENQUIRIES

Radio Component Suppliers

LINCOLN . LN2 1JF 25 THE STRAIT Telephone: 20767

EDGEWISE 200 UA CENTRE ZERO METERS at 90p CRYSTALS. 5 MHz 10X Type at 50p, 600 kHz 10XA3 Type at 50p SUB-MINIATURE 1 TO DAL 8 OHM LOUDSPEAKERS at 75p 200 ASSORTED 4.4 WATT RESISTORS for 75p 10,000 U.F. 16 V.W. ELECTROLYTICS. Size 3 To 1 to 15p, 4 for 50p

A for 50 p

AUDIBLE ALARM SYSTEM with Transistors and I.C. 12 volt at 75p

20 PHOTO DARLINGTON AND PHOTO TRANSISTORS.

Untested for £1

RF TRANSISTORS BF194, BF332, Both at 12 for 50p

100 ASSORTED MULLARD C280 CAPACITORS for 57p

20 ASSORTED FT241A CRYSTALS 96th Harmonic 72 to 96 MHz

AR88 LF. CHOKES at £1 each
-000 5 U.F. 75 KVW VISCONEL CAPACITORS at 50p each
BRANDED TO 92 PLASTIC TRANSISTORS. BC 108. BC212 types

10 for 60p 0-5 VOLT 5MA SILICON SOLAR CELLS at 35p each BD207 90 WATT PLASTIC TRANSISTOR at 55p each UNMARKED GOOD 2N 3866 VHF POWER TRANSISTORS

50 BC107-8-9 ASSORTED TRANSISTORS. Unitested at 57p TEXAS PNP R.F. TRANSISTOR TYPE 2G106 at 20 for 57p GLASS WIRE ENDED CRYSTALS. 28 kHz or 28-5 kHz both 50p each 38 MHz IF TRANSFORMERS. 3*16 Formers

SOLDER-IN FEED THRU'S 300 P.F., 1000 P.F.

both 20p doz. PLASTIC SCR's. 6 Amp, 50 PiV at 15p, 400 PIV

at 40p PLASTIC TRIACS. 6 Amp. 50 PIV at 15p 400 PIV at 60p MULLARD SEMI AIRSPACED TRIMMERS.

20 P.F., 60 P.F. both 8p each 10.7 MHz CERAMIC FILTERS with Data at

6 ASSORTED 80M 10X CRYSTALS at £2-16 VARI-CAP DIODES. Untested 20 for 45p

VHF TUBULAR **TRIMMERS**

P.F. at 5p P.F. at 8p P.F. at 5p Nut fixing Mullard 18 P.F. at 15p

FETS LIKE 2N3819 at 20p each, 6 for 75p 2-5 GHZ DUAL NPN TRANSISTORS, Untested with Data 4 for 57p

TBA 1205 FM I.C. Untested with Data, 6 for 60p TUNING CAPACITORS WITH SM DRIVE. 300 + 100 PF at 45p, 300 + 300PF at 45p, 500 + 500 + 17 + 17 P.F. at 45p

ITT OR STC 10-7 MHz CRYSTAL FILTERS.
B. W. + 6 kHz at £4

UA709 OP-AMPS. 8 pin Round at 4 for 60p 13 MULTI TURN TRIMPOTS. values for 60p

TEXAS 800 VOLT 2 AMP NPN TRAN-SISTORS at 50p, 3 for £1-10

SUB-MINIATURE DISCS. 50 V. A. 22 PF. 33PF, 100 PF, 150 PF, 1000PF, 2,200 PF, -01UF All at 20p doz.

DIVIDE BY 4 150 MHz COUNTER with

TRANSFORMERS. 250 VOLT AC input type 1 22 Volt 1 Amp at 88p, Type 2 22 Volt 300MA 7; Volt 1 amp at 99p, Type 3 18 Volt 500 MA at 85p
PHILLIPS 3 TO 30 P.F. CONCENTRIC TRIMMERS at 10p each MICRO MINIATURE CERAMIC TRIMMERS. 3:5 P.F. to 10 P.F.

At 10p each
AUDIO IC's. SN76001N at 50p, TAA611B at 65p, TBA641B at 80p,
SN76013ND at 61, TBA800 at 85p
10 GLASS SINGLE POLE MAKE REED SWITCHES for 50p
30 WATT PLASTIC POWER TRANSISTORS. NPN at 22p, PNP

30 WATT PLASTIC POWER TRANSISTORS. NPN at 22p, PNP at 15p, 35p pair
GENERAL PURPOSE UNIJUNCTIONS. Like T1S43 at 20p each FT243 CRYSTALS. 8040, 8100 kHz at 75p, 7620, 7720, 7966 7, 8166 7, 8233-3, 8300, 8366-7, 8184-3, 8650, 8716-7 kHz, All at 40p each RADIO I.C. ZN414 with Data at 41.

VHF TRANSISTORS. 2N918 at 25p, 8FY90 at 50p
DIVIDE BY 2 300 MHz CO'J NTERS with Data at 80p
39 ASSORTED 10XAJ CRYSTALS. 5 to 7900 MHz for £1-10 50 ACI28 TRANSISTORS. Branded but Untersted at 57p
BRANDED 10 WATT ZENERS. 15, 18, 22, 33, 56, 100 volt. All at 100 each

10p, 7 for 57p 100 SUB-MINIATURE DISC CERAMICS, 50 V.W. assorted 3 3 PF 200 + 200 | 100 UF 300 V.W. ELECTION
10 for £1-80
BY X94 1250 PIV I AMP SILICON DIODES at 12 for £1
CERAMIC PL504 VALVE BASES at 6 for 50p
2 AMP RF CHOKES at 6 for 50p
30 AF117-OC170 TRANSISTORS. Untested at 57p
BOOXS. "Practical Test Equipment," at 75p, "Simple Short Wave
Receivers," 60p, "Practical Electronic Frojects," at 75p. The three

DUBILIER 50 U.F. 450 V.W. ELECTROLYTICS, Size : 3" x 1" at

Receivers, "60p, "Practical Test edulpment," at 73p, "simple Short Wave Receivers," 60p, "Practical Electronic Frojects," at 75p. The three books for £1-60
TO I FRICTION SLOW MOTION DRIVES at 55p
"DIA CERAMIC ROTARY SWITCHES. I pole II way 2 bank at £1-80

ELECTRET CAPACITOR MICROPHONE CAPSULE with Tran-

sistor Pre-Amp in Sub-miniature package at £1-85 MULLARD VHF TUBULAR TRIMMERS. N. 1 using 18PF at 15p 2N3533POWER VHF TRANSISTORS. Unmarked good at 3 for £1-10 OFF-CUTS OF VERO BOARD. -1 Spacing

COMMUNICATION SERIES OF IC's UNTESTED

Consisting of 3 x R.F., 1 x I.F., 2 x VOGAD, 2 x AGC, 1 x Mike amp. 2 x Double Balanced Modulator, I x Mixer The I2 IC's with Data for £3

VARIABLE CAPACITORS WITH DIRECT DRIVE

200 P.F. at 55p 150 300 -300 P.F. at 55p 125 P.F. at **55p** 500 P.F. at **60p** 125 500 200 - 200 - 25 - 25 P.F. at 55p

Transmitting 80 P.F. at £1.95 - 180 P.F. at 60p 180

MIDGET BUTTERFLY AIR-SPACED PRE-SET VARIABLE CAPACITORS

25 P.F. at 50p 25 P.F. Wide Spaced at 55p 38 P.F. at 60p 38 P.F. Wide Spaced at 65p Spindles easily Extend

GENALEX FERRITE RINGS. 4" DIA. INT. CENALEX FERRITE RINGS. 4" DIA. INT. DIA. 1" at 15p each STG CRYSTALS. 90, 99, 99, 962, 146.5, 147-250 kHz. all at 40p. BF117. 100 VOLT NPN 800 M.W. TRANSISTORS at 10p, 6 for 50p. 500 P.F. TRANSMITTING CAPACITORS, £3.50 each SPECIAL. J. F. D. TUBULAR TRIMMERS. 50 P.F. at 15p each 600 MHz. TRANSISTORS. Type BF224 at 10 for 57p. VERY SMALL 180 + 180 PF VARIABLE CAPACITOR. Direct Drive at 60p. ERIES PECIAL -8 to 18 P.F. VHFTUBULAR TRIMMERS at 18p each SUB-MINIATURE 30 P.F. AIR SPACED TRIMMERS at 22p each

MINIATURE AIR SPACED **BUTTERFLY TRIMMERS**

10 - 10 P.F. at 22p

CERAMIC TRIMMERS

4.7 to 20 P.F. at 10p each 2.5 to 6 P.F. at 10p each 2 to 8 P.F. at 10p each

EX. GOVT. UHF POWER AMPLIFIER with 4 x 150 and Disc Scaled Triode, few only at 68 eich. Ex-equip.
MINIATURE SILICON DIODES. Assorted

MINIATURE SILICON DIODES. Assorted PIV as 100 for 57p.

OXLEY 10 P.F. F. SO P.F. AIR SPACED TRIMMERS at 15p.

10 AMP SCR'S. 100 PIV at 25p. 400 PIV. 50p. 800 PIV at 80p.

X BAND GUIN DIODES with Data at £1-65

X BAND DETECTOR DIODES. Like SIM2 at 15p. 1v23 at 25p.

100 ASSORTED SUB-MINIATURE DISCS. 100 ASSORTED SUB-MINIATURE S

nections at 55p

ASSORTED WIRE WOUND RESISTORS. It of 05 57p
60 ASSORTED WIRE WOUND RESISTORS. It of 07 57p
60 ASSORTED WIRE WOUND RESISTORS. It of 07 57p
60 ASSORTED WIRE WOUND RESISTORS. It of 07 57p
60 ASSORTED WIRE WOUND RESISTORS. It of 07 57p
60 ASSORTED WIRE WOUND RESISTORS. It of 07 57p
60 ASSORTED WIRE WOUND RESISTORS. It of 07 57p
60 ASSORTED WIRE WOUND RESISTORS. It of 07 57p
60 ASSORTED WIRE WOUND RESISTORS. It of 07 57p
60 ASSORTED WIRE WOUND RESISTORS. It of 07 57p
60 ASSORTED WIRE WOUND RESISTORS. It of 07 57p
60 ASSORTED WIRE WOUND RESISTORS. It of 07 57p
60 ASSORTED WIRE WOUND RESISTORS. It of 07 57p
60 ASSORTED WIRE WOUND RESISTORS. It of 07 57p
60 ASSORTED WIRE WOUND RESISTORS. It of 07 57p
60 ASSORTED WIRE WOUND RESISTORS. It of 07 57p
60 ASSORTED WIRE WOUND RESISTORS. It of 07 57p
60 ASSORTED WIRE WOUND RESISTORS. It of 07 57p
60 ASSORTED WIRE WOUND RESISTORS. It of 07 57p
60 ASSORTED WIRE WOUND RESISTORS. It of 07 57p
60 ASSORTED WIRE WOUND RESISTORS. It of 07 57p
60 ASSORTED WIRE WOUND RESISTORS. It of 07 57p
60 ASSORTED WIRE WOUND RESISTORS. It of 07 57p
60 ASSORTED WIRE WOUND RESISTORS. It of 07 57p
60 ASSORTED WIRE WOUND RESISTORS. It of 07 57p
60 ASSORTED WIRE WOUND RESISTORS. IT OF 07 57p
60 ASSORTED WIRE WOUND RESISTORS. IT OF 07 57p
60 ASSORTED WIRE WOUND RESISTORS. IT OF 07 57p
60 ASSORTED WIRE WOUND RESISTORS. IT OF 07 57p
60 ASSORTED WIRE WOUND RESISTORS. IT OF 07 57p
60 ASSORTED WIRE WOUND RESISTORS. IT OF 07 57p
60 ASSORTED WIRE WOUND RESISTORS. IT OF 07 57p
60 ASSORTED WIRE WOUND RESISTORS. IT OF 07 57p
60 ASSORTED WIRE WOUND RESISTORS. IT OF 07 57p
60 ASSORTED WIRE WOUND RESISTORS. IT OF 07 57p
60 ASSORTED WIRE WOUND RESISTORS. IT OF 07 57p
60 ASSORTED WIRE WOUND RESISTORS. IT OF 07 57p
60 ASSORTED WIRE WOUND RESISTORS. IT OF 07 57p
60 ASSORTED WIRE WOUND RESISTORS. IT OF 07 57p
60 ASSORTED WIRE WOUND RESISTORS. IT OF 07 57p
60 ASSORTED WIRE WOUND RESISTORS. IT OF 07 57p
60 ASSORTED WIRE WOUND RESISTORS. IT OF 07 57p
60 ASSORTED WIRE WOUND RESISTORS. IT OF 07 57p
60 ASSORTED WIRE WOUND RESIS

antenna specialists

THE ULTIMATE CHOICE ANTENNAS FOR EVERY REQUIREMENT FROM 27 - 512 MHz

Listed below are examples from their wide range of products eir wide range of products

ASP655

130–174 MHz ½W 3dB Gain DC grounded base station ant. Power capability 100W. Termination SO-239. Complete with mounting brackets for masts up to 14**O.D. Available Now (plus 75p carr)

425–440 MHz 5 dB gain base station collinear. Power capability 100W. Termination female 'N' type connector. Complete with mounting brackets for masts up to 14**O.D. Available now. ASPA680UK

ASPA680UK

144–148 MHz 6 dB gain base station collinear. DC grounded, power capability 350W. Length approx. 12'. Weight approx. 4 lbs. Rated wind velocity 118 mph. Termination Male 'N' type connector (plus £2 carr.)

ASPN701UK 430–440 MHz 12 dB pain DC grounded base W, 108–512 MHz mobile ant. (plus 75p P.P.)
W, 130–174 MHz 3 dB gain, DC grounded mobile ant. (plus 75p P.P.)
W, 40–174 MHz 3 dB gain mobile ant. (plus 75p P.P.)
W, 420–440 MHz 3 dB gain mobile ant. (plus 75p P.P.) ASP201 ASP629 63.73 £14.44 ASP677 £7.23 (plus 75p P.P.)
425 440 MHz 5 dB gain Collinear mobile ant. ...

427 440 MHz 5 dB gain Collinear mobile ant. ...

428 Hi-Band Splitter ASPE667 ASP749UK ASP619 £16.91 €15.49 £28.30 Hi-Band Splitter
No hole boot mount, suitable for ASP201, ASP677,
ASPE667, easily adaptable for ASP629 (plus 50p PP)
Gutter mount suitable for use with ASP629,
ASP393, complete with 10' RG-58U cable and
PL-259 connector ... (plus 50p PP)
Gutter mount suitable for use with ASP679 K-203 62.70 velocity 118 mph. Termination (plus £2 carr.) t47-15
ASPN701UK 430-440 MHz 12 dB gain DC grounded base station collinear. Power capability 250W. Length approx. 9:5 lbs. Rated wind velocity 128 mph. Termination male "N" type connector. Available now (plus £250 carr.) t105-00
NEW !! Helical Ants. for the following portables:
Trio TR2200GX (plus 40p P.P.) t3-85
Trio TR3200 (plus 40p P.P.) t3-85
Icom IC215 (plus 40p P.P.) t3-85 ASP332 Gable and plus 50p PP)
Gutter mount suitable for use with ASP677
ASPE667, easily adaptable for use with other antennas. Complete with 10' RG-58U cable and PL-29 connector fR.no ASPR332 €8.09 PL-259 connector

New Magnetic Mount

Fits ASP629, ASP393, ASP677 and ASPE667.

Complete with 10' RG-58U cable (plus 50p P.P.) f0.19

Please add 12.5% to above prices for VAT

AVAILABLE FROM :---LONDON
LEE ELECTRONICS LTD.
AMATEUR RADIO EXCHANGE
TERRY BARNETT, G8BAM 01-723 5521 01-579 5311 01-556 9366 KENT THANET FLECTRONIC 02273 63859

0225 833433

BEDFORDSHIRE ALAN R. MORRIS, G4ENS 0582 414179 CHESHIRE BREDHURST ELECTRONICS 0829 260708 YORKSHIRE
THE AMATEUR RADIO SHOP
NICK SHEARD, G8KLY.

SCOTLAND
IAN McKECHNIE, GM8DOX 078683 3223 S. WALES
J. J. DOYLE, GW4FOL 0639 294

N. WALES BILL DAVIES. GW8AHI QTHR. N. IRELAND
G.I. AMATEUR SUPPLIES ENNISKILLEN 2955



I. YU

21. LANGLEY AVENUE, SURBITON, SURREY, KT6 6QN

SOLE DISTRIBUTOR TO THE AMATEUR TRADE

INTRODUCING

HS

D. G. SMITH, G3UUR

HAM-SPARES G3WCS & G4COO

At Last: A comprehensive range of electronic components and hardware for the constructor and radio amateur. Both mail order and personal callers welcome. We offer a return of post service, all orders received will be dispatched the same day—that's our promise. No more waiting for components to arrive—any out of stock item will be advised to the customer by return of post, together with an approximate delivery date, and if required a full refund will be made immediately.

Stock includes: Resistors, Capacitors, Transistors, Diodes, Integrated Circuits, Chassis and Boxes. Cabinets and Diecast Boxes, Plugs & Sockets, Veroboard, Microphones, Soldering Irons, Knobs, Panel Meters, Tools and much, much, more. All components (unless advertised as surplus) are Brand New and are not surplus or out of specification in any way. Next Month: We shall be advertising a full range of British made extremely high quality plugs and sockets for R.F. These will include: PL259, SO239, BNC plugs and sockets and "N" type. See next month's edition for further details. Our Catalogue is now available and we invite you to contact us either by Letter or Telephone for a copy.

SPECIAL OFFERS FOR APRIL

and WATT RESISTORS

PTT MICROPHONES

PL 259 PLUGS

NE555 TIMERS

2200 GX USERS

5% tolerance/gold band, carbon film. All preferred values in stock. Any

quantity, Ip each. Normally 48p each. Special Price 40p each. Reducers 11p.

Dual impedance 600 ohm and 50k ohm. Rather similar to Trio TS700/7200 microphone but with slightly less bass. Good communication quality. Smooth action

PTT button. Normal Price £8.50. Offer Price £7.50. SOLDER

Special purchase of 1-1 lb. reels of multicore solder. Only a limited quantity of these, so first come-first served. 43 per reel.

Normal price 65p each. Offer price 55p each. CASSETTE TAPES All screw fixing in library bases—C60, 30p, C90, 40p. ANTEX SOLDERING IRONS

15 Watt and 25 Watt versions. Normally £3.75. Offer £3. TAPE RECORDER LEVEL METERS Very small uncalibrated meters. Ideal as battery state indicators when suitably

shunted. Various uses, 45p each.

Still available, small replacement microphone inserts with smooth response. Same output as original inserts so no adjustment to the rig required. Suit any

rig with 200–600 ohm input, £1·50 each. BUSINESS HOURS:—MONDAY TO SATURDAY 9 a.m.-5.30 p.m. HALF DAY WEDNESDAY Terms:—Cheque with order or you may telephone with an access card mail order. Postage on all orders 25p extra. 262 KENSINGTON, LIVERPOOL, L7 2RL Telephone: 051-264 9924

QUALITY COMPONENTS AND ACCESSORIES BY RETURN - ALWAYS

S.S.M. SOLID STATE MODULES

63 Woodhead Road, Solid, Lockwood, Huddersfield, HD4 6ER

Telephone 0484-23991 Manufacturers and Suppliers of Communications Equipment

TRANSVERTERS 2 METRE OR 4 METRE EUROPA B

200W input 50% efficiency. 200mW drive.

2dB N.F. 30dB gain on receive.

* —80dB spurious reponses.

* Price: £97-78; VAT — £110-00 complete to plug into Yaesu equipment. EX-STOCK.

EUROPA COMPLETE POWER SUPPLY TYPE CPSIO

Price: £40.00 : VAT . £45.00 **NEW SOLID STATE EUROPAS**

EUROPA SS 2 metre transverter

Price : £80.00 - VAT £90.00 Ex-Stock EUROPA 70 70cm, transverter

Price: £84.45 | VAT = £95.00 Ex-Stock Operates from 12v, AC or DC.

IOW. OUTPUT.

* 2dB N.F. for 2 metres, 3dB for 70 cms.; gain 30dB, IF 28–30 MHz. CONVERTERS SENTINEL DUAL GATE MOSFET

CONVERTERS 2 metres, 4 metres, Marine Band, Satellite Band, other frequencies to order. 2 metre IFs: 2-4 MHz, 4-6 MHz, 28-30 MHz, 4 metres IF;

28-28-7 MHz. Performance cannot be bettered.
Price: £18-00 | VAT - £20-25. Ex-Stock
SENTINEL 2 METRE CONVERTER KIT. 28-30 MHz IF only.

Price : £11-50 |- VAT -- £12-94 A well proven kit supplied with printed circuit board, drilled and with all coils mounted to make assembly easy. IF it doesn't work, send it back with £2.25 and we will fix it.

SENTINEL X 2 METRE CONVERTER

Contains a mains power supply and a front panel RF gain control. Stock IFs for 2 metres, 2-4 MHz, 4-6 MHz, 28-30 MHz. Price: £22-00 + VAT = £24-75

SENTINEL MF. Another Dual Gate MOSFET 2 metre converter which converts to medium wave in two switched bands.

Price : £18.00 | VAT === £20.25 70 CMS. SM70 70 cms. to 2 metre FET converter. N.F. 3dB. gain 30dB. Price : £18.00 | VAT == £20.25. Ex-Stock

SENTINEL 70 70 cms. to 28-30 MHz converter. 3dB N.F. 30dB gain. Price : £20.00 · VAT · £22.50. Ex-stock

PRE-AMPLIFIERS

NEW-THE SENTINEL AUTO 2 METRE PRE-AMPLIFIER Same outstanding and well known performance as our standard Sentinel Pre-amplifier but including an RF operated relay for connection direct to your transceiver or transmitter antenna.

Price: £13-00 · VAT := £14-62

THE SENTINEL LOW NOISE FET PRE-AMPS. The ultimate performance. N.F. IdB. Gain IBdB. Ex-stock, 2 metres, 4 metres. Marine Band, Satellite Band. Other frequencies to order. Isolated supply rails, 12v. (9-15v.) at 5 mA. Price : £7.75 + VAT - £8.72. Ex-Stock

To fit inside your 2 metre transceiver, size I cubic inch. N.F. 2dB. gain 18dB, supply 12v. (9-15) at 5mA.

Price: £5.57 : VAT

70 cm. SM71 FET pre-amplifier, gain 18dB.

Price: £8.89 · VAT £

£6.27. Ex-Stock

£10.00. Ex-Stock THE SENTINEL H.F. PRE-AMPLIFIER A wideband pre-amplifier covering 1-40 MHz, gain 15dB, N.F. 1dB. Input and output Z 50 ohms, supply 12v. (9-15v.). The box size is $2\frac{1}{2}$ " x 3" x $1\frac{1}{2}$ " and an internal c/o relay allows the unit to be inserted out of circuit.

Price: £9.00 : VAT £10-12. Ex-Stock THE PAI0 printed circuit board version of the above—less c/o relay. Size only I cubic inch. Price: £5.00 VAT == £5.62. Ex-Stock

SSM Z MATCH. 80-10 metres matches 15-5000 ohms. 2kW at 50 ohms. Size: 8½ x 4" front panel, 7" deep.

Price: £28-00 VAT = £31-50. Ex-Stock

SSM IAMBIC MORSE KEYER

CMOS circuit for use with "Squeeze" or single paddle keys.

Price: £30.00 + VAT - £33.75 Twin paddle key to complement our keyer, £10.00 - VAT £11.25

ACCESS BARCLAYCARD H.P. or C.W.O.

Our products are in stock at The Amateur Radio Shop, 13, Chapel Hill, Huddersfield.

T. & I. ELECTRONICS LTD.

where equipment is fully overhauled

TRIO 9R-59DS. Receiver	Street	5/9.4	7.7	91.0	£65.00 (£3.00)
TRIO JR500. Receiver	9-45	55%	3.63	(A)	£75.00 (£3.00)
TRIO QR666. Receiver	width	ANDS	. 104	222	£100.00 (£3.00)
EDDYSTONE 840C. Receiver	1742			w.	£80.00 (£3.50)
HAMMARLUND HQ170A. B.	S. Re	ceiver		ši.	£180.00 (£4.00)
R.C.A. AR8516L. Receiver			99		£240.00 (£4.50)
R.C.A. AR88D. Receiver	2005	3000	100	5.9 1	£90.00 (£4.50)
YAESU FRDX400. Receiver	190720	200	X601	54.	£150.00 (£4.00)
KW.201. B.S. Receiver	4 dly	818	er 6	75 .	£130-00 (£4-00)
Liner 2. Transceiver with mike	4	Sit. or	9929-	P	£120-00 (£1-50)

We are MAIN DISTRIBUTORS for AVO, MEGGER, TAYLOR and SULLIVAN INSTRUMENTS

All types of AVOMETERS and MEGGERS, normally in stock also accessories and spares

We also repair all types of instruments Trade and Educational enquiries invited

G. BROWN'S HEADPHONES. Type "F" 120 ohm, 2000 ohm, 4000 ohm, 412-65 (60p); Rubber Earpads for same, 85p per pr. (20p); Standard Jack plugs, 24p (4p).

EDDYSTONE EQUIPMENT. Please enquire.

YAESU MUSEN FRG-7 Receiver in stock £148.50 (£3.00) YAESU MUSEN FT-221-R Transceiver ... £359.00 (£4.00)

In present conditions we regret that all prices are subject to alteration without notice.

NOTE: 12½% VAT must be added to all prices, new and secondhand, except Test Equipment which is 8%, inc. carr. and packing.

Carriage for England, Scotland and Wales shown in brackets, Terms: C.W.O., Approved Monthly Accounts, Hire Purchase and Port Exchange. Special facilities for export.

At R.T. & I.

- * We have full H.P. facilities.
- * Part exchanges are a pleasure.
- * We purchase for cash.
- * We offer a first-class overhaul service for your electronic equipment, whether you are an amateur or professional user.

FREE SHURE MIC. WITH EVERY KW TRANSMITTER

or TRANSCEIVER purchased

- * We have EASY Parking facilities.
- * We welcome your enquiries for specific items which although not advertised, may very well be in stock.
- PARTRIDGE "JOYSTICK" New improved VFA . £17-25. Joymatch IIIA £17-75. Joymatch IIIB, £15-76. LO-Z500X, £21-86. Joymatch A.T.U. Kit. £7-17. A.T.U. Kit Assembled, £8-67. Artificial earth and bandswitch £7-17. Note—Partridge prices include postage, packing and VAT.

TRIO EQUIPMENT.

New Trio R-300 Receiver, in stock £164.00 (3.00) All Bands with xtal calibrator.

SHURE MICROPHONES, 526T, £27-80 (£1-00); 444, £23-00 (£1-00); 401A, £12-10 (£1-00); 202, £10-90 (£1-00); 201, £10-30 (£1-00); 414A, £18-00 (£1-00); 414B, £18-00 (£1-00). Full details on request.

KEYNECTORS, piano key mains connector units, £4-25 (40p). Trade enquiries welcome.

VALVES. Please state your requirements.


ADVANCE TEST EQUIPMENT—we are agents—your enquiries please. TNK METERS: TM500, £19.75 (75p), TW20CB, £23.75 (50p), TP5SN, £14.50 (60p), Model 700. £39.75 (75p), also cases for same.

PHILIPS PM2403 ELECTRONIC MULTIMETERS, £55-00 (£1-00), etc., etc. We also supply PHILIPS & LABGEAR COLOUR TV TEST EQUIP-MENT, including Colour Bar Generators, Cross Hatch Generators. Degaussing Colls, Oscilloscopes. CRT Testers, Transistor Testers, etc., etc.

Degaussing Cools, Oscilloscopes, CKI Lessers, Fransistor Foscers, etc., exc., KW E QUIPMENT: (Don't forget your FREE mic., with every TX, and Txcr. I) KW2000E & P.S.U., £342-00 (£3-50); KW202, £210-00 (£2-50); KW204, £250-00 (£3-50); KW1000 Linear, £220-00 (£4-00); KW107, £66-00 (£1-50); KW E-Z MATCH, £25-00 (80p); KW109, £80-00 (£1-50); KW108 Monitor Scope, £85-00 (£3-00); Speaker for KW202, £18-00 (50p) KW103, £16-00 (50p); KW Antenna Switch, £6-00 (25p), etc.

R. T. & I. ELECTRONICS LTD.

Ashville Old Hall, Ashville Road, London E11 4DX Tel. 01-539 4986 NEAREST STATION: LEYTONSTONE (Central Line)



Become a radio amateu

Learn how to become a radioamateur in contact with the whole world. We give skilled preparation for the G.P.O. ticence.

Brochure, without obligation to:

BRITISH NATIONAL RADIO & ELECTRONICS SCHOOL,

P.O.Box 156, Jersey, Channel Islands.

NAME

ADDRESS

(Block caps please)

THE NORTH'S PREMIER AMATEUR RADIO EVENT!

NORTHERN RADIO SOCIETIES ASSOCIATION

CONVENTION & EXHIBITION

BELLE VUE-MANCHESTER

SUNDAY, 24th APRIL 1977—doors open at 11 a.m.

★ Trade Stands

★ Inter-Club Quiz

★ Construction Contest

★ RSGB Bookstall

★ Club Display Stands

★ Grand Raffle

★ Club Stand Trophy

* RTTY and Repeater Exhibits

AMPLE CAR PARKS AND FACILITIES FOR THE FAMILY INCLUDING ZOO AND FUN FAIR!

Talk-in for FM mobiles on 2 metres S22 and R6 (GB3MP) and on 70 cms. 433.2 MHz and RB4 (GB3MR)

EXHIBITION HALL ENTRANCE IS AT REAR OF BELLE VUE, OPPOSITE MAIN CAR PARK-OFF HYDE ROAD, A57

ELECTRONIC SERVICES

N. B. NEW ADDRESS

2, ALEXANDER DRIVE, HESWALL WIRRAL, MERSEYSIDE, L61 6XT

Tel.: 051-342 4443 or 051-677 8918 (4.30-7p.m.) Cables CRYSTAL BIRKENHEAD

AT—PRICES EXCLUDE VAT WHICH SHOULD BE ADDED AT THE HIGHER RATE (12½%) FOR ITEMS MARKED (H) AND AT THE LOWER RATE (8%) FOR ITEMS MARKED (L)—OVERSEAS ORDERS (inc. Eire and Channel Isles) NO VAT CHARGEABLE

2M TX & RX	CF	SA2.	TAL	. A\	/AII	LAB	ILI	TY	& i	PRI	ÇE	CH/	ART	
CRYSTAL FREQUENCY RANGE USE (Tx or Rx) and HOLDER OUTPUT FREQUENCY	4 MHz-TX-HC6/U	6 MHz-TX-HC25/U	8 MHz-TX-HC6/U	10 MHz-RX-HC6/U	II MHz-RX-HC6/U	12 MHz-TX-HC25/U	14 MHz-RX-HC25/U	18 MHz-TX-HC25/U	36 MHz-TX-HC6 & 25/U	44 MHz-RX-HC6/U	44 MHz-RX-HC25/U	48 MHz-TX-HC6 & 25/U	52 MHz-RX-HC25/U	72 MHz-TX-HC25/U
144-030	b a b b b a a a a a a a b b b b a a a a	b b b b b a a a a a a a b b b b b b b b	babbbaaaaaaabcbaaaaabbbbbbba	bbbbbbbbbbbbbaaaaaaaaa	DDDDD	b c b b b a a a a a a a b b b b b b b b	b b b b b b b b b b b b b a a a a a a a	b c b b b a a a a a a a b b b b a a a a	D D D D A D D D D D D D D D D D D D D D	bbbbbbbbbbbbbbbabcbaaaaaaaaaaaaa	bbbbbbbbbbbbbbabcbaaaaaaaaaaaa	000000000000000000000000000000000000000	bbbbbbbbbbbbbbaaaaaaaaaa	

(b) and (c) £2.90 + VAT (H). PRICES : (a) £2-36

AVAILABILITY: (a) and (c) Stock items, normally available by return (we have over 4,000 items in stock). (b) Four weeks normally but it is quite possible we could be able to supply from stock.

N.B. Frequencies as listed above but in alternative holders and/or non stock loads are available as per code (b).

ORDERING. All we require to know is (1) Output frequency, (2) Crysta frequency range, (3) The Holder and, (4) Either the Load Capacitance (pfs) or equipment. It is not essential to give the exact frequency, though it would be of assistance to quote it if known.

With the ever increasing popularity of Japanese equipments we have further expanded our range of stock crystals. We can now supply for YAESU (FT2F, FT2FT, FT2 Auto, FT224), most of the ICOM range and the TRIO-KENWOOD range.

We can also supply, from stock crystals for the HEATHKIT HW202 + HW17A

YAESU FT21 CRYSTALS NOW IN STOCK, ALL AT 22.90 + VAT (H). All popular channels—For repeater use advise xtal frequency required as earlier models have different shift stals to latter FT221R. We can also supply the crystal to give NORMAL "tune to RX" working (as FT221R) For 70 cm we can supply the 1-6 MHz shift xtal for direct use with a MICROWAVE MODULES MMT432/144 which we can supply for £133.00 + VAT (H)

CRYSTALS FOR THE NEW BRITISH 70 cm. CHANNELS We are stocking the following channels:

NE are stocking the following channels:

RBO (434-65)/433-00). RB2 (434-65)/433-05), RB4 (434-70)/433-10),

RBO (434-75)/433-15), SUB (433-20), RB10 (434-85)/433-25), RB14 (434-75)/433-15),

SUB (433-45) And SU20 (433-50)—TX & RX for use with: PYE UHF Westminister (WI5U), UHF Cambridge (U10B),

Pocketfone (PFI) and STORNO CQU/CQM 662 all at £2-36 plus VAT (H), For the U450L Base Station we have the TX crystals for all the above channels plus the RX crystals for SUB and RB14 also at £2-36 plus VAT (H). The RX crystals for RB2, RB4, RB6, RB10, SUB& SU20 for use in the U450L Base Station, together with the TX & RX crystals for TB2 and TB3-40) for all the above equipments are available at £2-90 plus VAT (H) delivery as per class (b) 2m. items.

4m. CRYSTALS for 70-26 MHz — HC6/U
TX 8-7825 MHz and RX 29-7800 MHz ... at £2-36 each + VAT (H)
RX 6-7466 MHz at £2-90 each + VAT (H) 10-245 MHz "ALTERNATIVE" IF CRYSTALS (2:36 + VAT (H))
For use in PYE and other equipments with 10-7 MHz and 455 kHz IFs to get rid of the "birdy" just above 145-0 MHz. In HC6/U, HC18/U and HCC25/U.

CRYSTAL SOCKETS—HC6/U HC13/U and HC25/U (Low loss) lop + VAT (H) plus lop P & P, per order (P. & P, free if ordered with crystals).

CONVERTER/TRANSVERTER CRYSTALS — HCI8/U All at £3.00 + VAT (H). 38.6666 MHz (144/28), 42 MHz (70/28). 58 MHz (144/28), 70 MHz (144/4), 71 MHz (144/2), 95 MHz (432/52), 96 MHz (1296/432/144) 101 MHz (432/28), 105.6666 MHz (1296/28) and 116 MHz (144/28).

CRYSTALS SPECIALLY MANUFACTURED FOR AMATEUR USE TO CUSTOMERS REQUIREMENTS

OSE 1-0 CUSTOMERS REQUIREMENTS

Now supplied to our new improved amateur specification (temp tol ± 30ppin 0-60°c, adj tol ±30ppin) as follows: in HC6/U 1-5 to 2MHz, 63·95 + VAT (H) and HC6/U 2 to 105 MHz and HC18/U and HC25/U 4 to 105 MHz 2 to 105 MHz

MODULAR COMMUNICATIONS SYSTEMS
For the RTTY enthusiast we can recommend and supply the "MCS"
Range of products. This includes Terminal Units, AF5 Keyers, Magnet
Drivers for TTL interface, Telegraph Distortion Measuring Adaptor,
RTTY Audio processor, Power units, etc., etc.
For the CW MAN we have the "MCS" CW Filter which gives three
stages of active filtering. Please send S.A.E. for full details of the "MCS"

ANZAC MD-108 DOUBLE BALANCED MIXER 5-500 MHz supplied with full details for only £5-95 plus VAT (L).

CRYSTALS FOR PROFESSIONAL USE

CRYSTALS TO COMMERCIAL SPECIFICATIONS
We can supply crystals to most commercial and MIL specifications, with
an express service for that urgent order. Please send S.A.E. for details or
telephone between 4.30–7 p.m and ask for Mr. Norcliffe.

TERMS: CASH WITH ORDER—MAIL ORDER ONLY—S.A.E. WITH ALL ENQUIRIES—PRICES INCLUDE P. & P. (BRITISH ISLES) EXCEPT WHERE STATED—OVERSEAS CHARGED AT COST.

PLANET COMMUNICATIONS LIMITED. (Reg. in England No. 128541 in 1976). We wish to announce that the above Company will in future trade as COM-TEK (Mids.) Ltd. This will avoid any confusion which may have occurred with products bearing the same name but not manufactured or sold by us.

Reg. Office: 506 Alum Rock Road.

Birmingham, B8 3HX

Tel.: 021-326 6343

Telex: 339938 (RSSBMG)

(MIDS.)

LTD

2 M L 144 MHz Linear Amplifier FM-SSB

100w. PEP Output

28/144 MHz Transverter TV2A

100w. PEP output

EXPORT ENQUIRIES WELCOME-UK Agent : Stephen-James Ltd., 47 Warrington Road, Leigh, Lancs, WN7 3EA Tel.; 0942-676790

THE SHORT WAVE MAGAZINE

TOWERS "Mosley"-the tested **ROTATORS** and proved Antennae ROPES

Send for HANDBOOK containing full details of Antennas and other technical information. 33 pages 40p. Refundable upon purchase of

SOME ANTENNAS

Mustang	3 Elements, 10, 15 and 20 metres	£90-00
TA-33 Jr.	High Power Model incl. Balun 3 Elements, 10, 15 and 20 metres	€82 • 00
TA33 Jr.	3 Elements, 10, 15 and 20 metres	£70.00
TA32 Jr.	2 Elements, 10, 15 and 20 metres	£49.00
TA31 Jr.	Rotary dipole, 10, 15 and 20 metres	£30.00
ELAN	3 Elements, 10 and 15 metres	£58.00
TD-2	Trap Dipole 40 and 80 metres	£27.00
TCD-2	Trap Dipole 40 and 80 metres compressed	£33.00
V-3 Jr.	Trap Vertical 10, 15 and 20 metres	£22.00
Atlas	Trap Vertical 10, 15, 20 and 40 metres	£40.00
SWL AN	ITENNAS	
SWL-7	Dipole 11, 13, 16, 19, 25, 31 and 49 metres	£21.00
RD-5	Dipole 10, 15, 20, 40 and 80 metres	£21-00
Orbit	Vertical 11, 13, 16, 19, 25, 31 and 49 metres	£36.00

Prices correct at time of going to press

MOSLEY **ELECTRONICS** LIMITED

196 Norwich Road. New Costessey, Norwich, NR50EX **ENGLAND**

Administrative Address only

(All antennas available ex works carriage and VAT extra)

NEW SAMSON ETM-3C C-MOS KEYER

I μA battery drain-Why switch off? Self-completing dots/dashes/spaces. Can be used either as normal electronic keyer or as an iambic mode squeeze keyer.

● 8-50 wpm. ● Constant 3:1 dash-dot ratio. ● 6 C-MOS ICs and 4 transistors. Plug-in PCB. Long battery life-typically I μA drain when idling—Built-in battery holder for 4 x 1.5v. batteries (but will work over 3-10v. range).

PCB has both a reed relay (250v., 0.5 amp., 25w. max.) and a switching transistor (300v., 30 mA max.)—either keying method can be used.

Has the well-known fully-adjustable Samson precision twin keying lever assembly. Operate/Tune button. Sidetone oscillator.
Grey case 4" x 2" x 6". ETM-3C, £63-88.

ETM-4C: As ETM-3C but with 2 combinable memories.

BUILT FOR DEPENDABLE MARINE AND COMMERCIAL SERVICE

JUNKER PRECISION HAND KEY

A superbly engineered straight key used for many years by professionals afloat and ashore. With this key you can't help but send good morse. Free-standing-no screwing down. Front and back contacts-fully-adjustable gaps/tension, Key-click filter, Hinged grey cover. £28-64.

BAUER KEYING PADDLE

Single-paddle unit on 11" x 2" base for home-built El-bugs. Adjustable gaps/tensions, £9.97.

88 mH TOROIDS

For CW, RTTY, SSTV and other filters, 90p each.

All prices post paid UK and include 121% VAT.

Please send stamp with enquiries.

SPACEMARK LTD. THORNFIELD HOUSE, DELAMER ROAD ALTRINCHAM, CHESHIRE (Tel: 061-928 8458)

C&C electronics 10 WEST PARK, LONDON SE9 4RQ



THE MADE TO ORDER CRYSTAL SPECIALISTS I OFF CRYSTAL PRICES

Fundam	rentals				-	
Group	1.	0.030 to	0.009 MHz	100ppm	Prive	£14.25
	2	0-100 to	0.369	100ppm		69.75
	3.	0.370 to	0.730	100ppm		£10.00
	4	0-731 to		100 ppm		£9·75
į.	5	1.500 to	1.999	30ppm		£3.45
Į.	6.	2.000 to	3.999	30ppm		£3.00
ŀ	7	4.000 to	20-999	30ppm		£2.85
	8.	21-000 to	24.000	30ppm		€3 - 25
3rd Ov	ertone	\$				
	9.	23:000 to	54-999	30ppm		£2.85
5th Ov	ertones					
	10.	55-000 to	104-999	30ppm		62.95
	11.	105.000 to	119 999	30ppm		€3.85
1	i 2.	120-000 to		10ppm		£8⋅50
5th 7t	h and 9	th Overtone	2			
	13	130.001 to	216.000	10ppm		£10.25
Unless	otherv	vise request	ed fundament	als will be	supplied	with 30pf
load ca	pacity :	and overtone	s for series re	esonance op	eration.	HOLDERS
1 0.030 (0.200	0 MH> HCI	3/U. 0-170 to	196-000 MI	42 HC6:U	J. 4.000 to
216:000	MHT	HCI8 or HC	25/U. Prices o	n applicatio	n for oth	er holders.
210 00						

216-000 MHz HC18 or HC25/U. Prices on application for other holders, DELIVERY Groups 1 to 4.12 & 13—6 to 8 weeks.

DISCOUNTS 5% mixed frequency discount for 5 or more crystals within any price group. For orders of same frequency and spec discounts start at 5 off in groups 1, 4.12 and 13. In all other groups discounts start at 10 off. Special rates for bulk purchase schemes including free supply of crystals for UK repeaters.

CRYSTALS FOR POPULAR VHF TRANSCEIVERS, Crystals supplied in approx. S weeks to any stated frequency for the following VHF transceivers: Heathkir, Icom, Ken, Standard, Trio and Yaesu. Price 42-50 over crystals.

er crystal.

FC RYSTALS 10-245 MHz. HC18/U 20ppn, -20 to ±70°C Price. £2-20.

LOW FREQUENCY STANDARDS (8% VAT) 100 kHz in HC13/U

Price £2-95. 100kHz in HC6/U. Price £2-80.

CRYSTAL 50CKETS HC6/U and HC25/U. Price 16p.

MINIMUM ORDER CHARGE 42.00 PRICES ARE EX VAI—
PLEASE ADD 123% UNLESS OTHERWISE STATED

All prices include postage to UK and It is addresses. Crystals supplied
to any specification for industrial, mobile radio or marine use etc. State
equipment/specification when enquiring Please send s.a.e, with all
equipments. enquiries.

The ideal combination for a good FM station

THE EMUPRESSOR
This old favourite will give your audio a lift at low cost. No clipping, so minimum distortion, practically the same output whether you speak into Mic, or ten feet away. No knobs to adjust, fit and forget. A sample tested gave a 6dB change of output for 60dB change of input. Fitted with coax sockets for in and output, Needs 12v. DC at 35mA supply. Size is only 4½ x 2½ x 1½° so you should be able to find room for it somewhere.

THE EMU VFO
This unit is proving a huge success so it is now available for 6, 8, 9 or 12 MHz to give others a chance to take advantage of this small VFO. There is a sine wave output of not less than 2v. p-p into low impedance via a co-ax socket. It is tuned by a potentiometer (supplied) and the VFO is housed in a die-cast box 114 x 64 x 30mm, and a polythene box for optional thermal insulation. A separate diode to give you good quality FM or FSK is employed. A supply of 12v. DC Neg. earth is required to power the unit. Stability is adequate for most Amateur applications. Price £11-00

THE EMU FM-UNIT
This will look after the Rx side of the FM station. A compact add on unit measuring $6 \times 2\} \times 2$, containing limiters, squelch, audio and output stages giving approx. I wait for a low impspeaker. There is also an output from the "S" curve that can be used for AFC etc. There is only one connection needed to the main Rx, a small capacitor to the last IF stage and fed via co-ax to the Unit. A negative earth 12v. DC supply is required to power it, For those wishing to include unside an Rx there is a PC board version. 450/465 kHz or 1-6 MHz. Price £13-50, PC version £11-50

THE EMUMARKER

The well-known crystal cabbrator still available in a $4\pm\times2\pm\times13''$ box. There are 3 co-ax sockets on top, one for each of the outputs which are 1 MHz, 100 kHz and 10 kHz or in the Emumarker 25 the last output 55 kHz instead. Most useful for finding spot frequencies. This needs a supply of 9v. DC at 100mA.

EMU-CALL

EMU-CALL
This will send your own callsign at intervals in Morse from a small speaker or from a jack socket to wire in to the modulator if preferred. It is all solid state with TTL 74 series and will give your station a distinctive yound.

Price £28-50

Price £28-50

Post and packing all units to UK 25p

Money-back guarantee if not satisfied. Please write for any further details required to

I. N. CLINE (G3EMU) IS KNIGHT AVENUE, CANTERBURY CT2 8PZ, KENT

NEW !!

WORLD RADIO/TV HANDBOOK 1977

The World's only complete reference guide to International Radio & Television Broadcasting Stations. It includes: Frequencies, time schedules, announcements, personnel, slogans, interval signals and much more besides of value to the listener.

Lists all International short-wave stations, including frequencies, for each country; foreign broadcasts, long and medium wave stations (AM broadcast Band), TV stations and domestic programmes. Long recognised as the established authority by broadcasters and listeners. It is the only publication that enables you to identify BC stations quickly and easily. Enables you to fill more pages in your log book on the SW BC bands and helps you add more BC-station QSL cards to your collection.

£5.60

(The above price includes postage and packing).

from:

SHORT WAVE MAGAZINE 34 High Street, Welwyn, Herts. AL6 9EQ.

"DX ZONE MAP"

SEVENTH REPRINT!

In four colours, on durable paper for wall mounting, 35in, wide by 25in, deep. Giving essential DX information—bearing and distance of all parts of the world relative to the U.K., the 40 Zone areas into which the world is divided for Amateur Radio purposes, with major prefixes listed separately. Distance scale in miles and kilometres. Time scale in GMT. Marking of Lat./Long. close enough for accurate plotting. Hundreds of place names, mainly the unusual ones, and most of the rare islands.

With Prefix List revised to Sept. 1973 Price £1.50

including postage and special packing in postal tube to avoid damage in transit. Publications Dept.

Short Wave Magazine Ltd., 34 High Street, Welwyn, Herts. AL6 9EQ. Tel: Welwyn (043871) 5206/7

BUTTERWORTH TITLES NOW IN STOCK . . .

The Practical Aerial Handbook, 2nd Edition

by Gordon J. King

232 pages (Hard Cover) £6.10 inc. post

Foundations of Wireless and Electronics, 9th Edition

by M. G. Scroggie (Soft Cover)

£4.40 inc. post

Radio and Electronic Laboratory Handbook, 8th Edition

by M. G. Scroggie

(Hard Cover)

£8.65 inc. post

Available from Publication Dept.

Short Wave Magazine Ltd. 34 High Street, Welwyn, Herts. AL6 9EQ

RADIO AMATEUR HANDBOOK (ARRL 1977)

54th Edition

This HANDBOOK, the most widely used manual of communications theory, design, and construction, contains descriptions of the latest solid-state devices and their application. The construction projects included cover the entire field of Amateur Radio interest. Written in a no-nonsense the HANDBOOK style. appeals beginners and advanced amateurs alike. This new edition contains nearly 700 pages, including index. Priced at £6.60, also available in a hard-covered cloth bound edition at £9.85 (including postage). Order from

Publications Dept. SHORT WAVE MAGAZINE LTD. 34 HIGH STREET, WELWYN HERTS., AL6 9EQ

HAM RADIO

by R. H. Warring

Written by a well-known author, this book deals with transmitting and receiving equipment; its installation and maintenance; the operation of amateur stations; call signs; amateur transmitting licences; Morse Code transmission described in detail.

Excellent reading for those wishing to gain a sound know-ledge of Amateur Radio without the need to become too technically expert.

152 pages

£2.50 inc. post

Publications Dept.

Short Wave Magazine Ltd., 34 High Street, Welwyn, Herts. AL6 9EQ. Tel: Welwyn (043871)5206/7

BEGINNER'S GUIDE TO RADIO

(7th Edition)

For many years "Beginner's Guide to Radio" has been extremely popular as an introduction to the subject of radio-and-how-it-works. The many advances made in recent times have rendered a new edition necessary.

This saventh edition has been completely rewritten and brought up-to-date to take account of the latest techniques and methods, and covers every aspect of the modern radio scene, while including the important basic information necessary for the newcomer to the subject.

important basic information necessary for the newcomer to the subject.

The reader is guided from the first principles of electricity and magnetism, through radio waves, modulation and radio components: including valves and transittors, taking in radio transmitters and stereo broadcasting, and ending with hi-fi reproduction.

The book will be of interest to all who wish to understand the how-and-why of radio, whether it be for a hobby or a profession.

194 pages

£2.60 inc. post

Publications Dept.

Short Wave Magazine Ltd., 34 High Street, Welwyn, Herts. AL6 9EQ. Tel: Welwyn (043871) 5206/7

SMALL ADVERTISEMENTS

("SITUATIONS" AND "TRADE")

9p per word, minimum charge £1.50. No series discount. All charges payable with order. Insertions of radio interest only accepted. Add 50% for Bold Face (Heavy Type). Box Numbers 25p extra. No responsibility accepted for transcription errors. Replies to Box Numbers should be addressed to The Short Wave Magazine, Ltd., 29 High Street, Welwyn. Herts., AL6 9EE.

TRADE

Derwent Press for QSL cards. Send 10p stamp for our sample pack. -69 Langstone Drive, Exmouth. Devon.

Take cover for your Amateur Radio equipment: consult with confidence for all your insurance requirements. Established 22 years in the Insurance industry.—Ted Endersby, G4DTA, QTHR.

RTTY picture perf. tapes. Dozens to chose from. Standard 5-level paper tape. Send 9" x 4" s.a.e. for free catalogue.—M. Watson, G3WMQ, 74 Bowrons Avenue, Wembley, Middlesex.

May issue: Due to appear April 29th. Single copies at 45p post free will be sent by first-class mail for orders received by Wednesday, April 27th, as available.- Circulation Dept., Short Wave Magazine Ltd., 34 High Street, Welwyn, Herts. AL6 9EQ.

QSL cards with your photograph on them. Send s.a.e. for sample. — Leo, G4EQI, Haines Clark Printers, Gooch Street, Birmingham B5 7HE.

Radio Amateurs Examination City & Guilds. Pass this important Examination and obtain your G8 Licence with an RRC Home-Study Course. For details of this and other Courses (GCE, professional examinations etc.) write or phone: The Rapid Results College, Dept. JV/1, Tuition House, London SW19 4DS. Careers Advisory Service, 01-947 7272 or ring 01-946 1102 for prospectus only (24 hr. answering service).

Japanese Equipment: Ask us about all Japanese Equipment. Write: Overseas Section, Yokohama Sogo Ham Centre, 5-42 Minami Yoshida Minami, Yokoharma 233, Japan.

QSL cards: s.a.e. for sample by return of post. Quick service. - Hogan, 14 Sunnymead Avenue. Mitcham, Surrey.

READERS' ADVERTISEMENTS

5p per word, minimum charge 70p, payable with order. Add 25% for Bold Face (Heavy Type). Please write clearly, using full punctuation and recognised abbreviations. No responsibility accepted for transcription errors. Box Numbers 25p extra. Revoles to Box Numbers should be addressed to the Short Wave Magazine, Ltd., 34 High Street, Welwyn, Herts., AL6 9EQ.


READERS

Wanted: General coverage Rx, Trio 9R-59DS or similar; also RF signal generator. Full details please.

—Alston, 21 Hilltop Road, Wingerworth, Chesterfield (32553), Derbys.

For sale: Panoramic adaptor, IF 450-470 kHz, purchased new, mint condition, with complete set of spares, £50. Panadaptor, IF 30 MHz, £15. TV2C/4 Complex American valve 'ester with all manuals and valve data to 1974, £45. Crystal calibrator, 10 kHz, 100 kHz and 1 MHz, mint, £15.—Fletcher, 62 Moorbridge Lane, Stapleford, Nottingham. (Tel: 0602-397446)

TECHNICAL ASSOCIATES **COMMUNICATION AIDS**




AUDIO COMPRESSOR & Suitable for SSB/AM/FM & pure compression, no clipping 1 & 24 to 26dBs of compression, with less than 1% distortion & variable decay time, on front panel & variable noise gate on front panel prevents ambient noise level tripping vox or being tx in pauses in speech & all functions routed to output in "off" position & goes between mic and tx no mods involved & these compressors have been tested alongside commercial rf clippers, the only difference at the receiving end was superior audio quality. £22.50 + VAT (12½%) + 50.9 P. & P.

50p.P. & P.
PRINTED CIRCUIT MODULE. Supply your own case and knobs.
Assembled and tested. Type A.C.I, £12-50 + 12½% VAT + 25p.P. & P.



RX PEAK AND NOTCH FILTER * no gimmicks * all integrated circuits * will clear QRM in seconds * l watt o/p stage * headphone socket * goes between RX and loudspeaker * by-pass switch * notch-width control for optimum width of notch * tune control allows you to pu the notch or peak where you want it * runs from internal PPP battery or any supply from 9v. to 15v. * will also peak up CW signals, £24·50 + VAT (12½%) + 50p P. & P.

PRINTED CIRCUIT MODULE. Including all pots and switch. Assembled and tested, £13·50 + VAT (12½%) + 25p P. & P. (Type P.N.I.)



RX BAND PASS FILTER \$ 9 integrated circuits \$ 1 watt O/P stage \$ headphone socket \$ 8 switched positions of filter \$ high pass—2.5 kHz-2:00 kHz-1:05 kHz-2:00 Hz-1:10Hz-80Hz \$ Bandwidths selected for optimum readability on AM, \$58, FM, CW \$ giving the operator total control over bandwidth and QRM conditions \$ makes the poor RX superb and the superb RX better \$ runs from internal PP9 battery or any supply from 9v. to 15v., £24.50 + VAT (12½%) + 50p P. & P. PRINTED CIRCUIT MODULE including rotary switch, £13.50 + VAT (12½%) + 25p P. & P. (Type B.P.11).

XTAL CALIBRATOR ★ A deluxe unit with seven ranges down to 1 kHz ★ Switch selected from front panel ★ 1 MHz-500Hz-100 kHz-50kHz-10kHz-5kHz-1 kHz ★ Radiates from its own 8 inch ant. ★ Markers usable from 1 MHz to UHF ★ Complete with ant. ready to use, just connect a 9v. battery, £19.00 ★ VAT (8%) ★ 25p. P. & P.



64 CRIMPLE MEADOWS, PANNAL, HARROGATE, N. YORKS.

CA	ALL BOOKS	
"DX Listing	TEUR CALL BOOK	\$ (1977) £9·55 £10·20 £2·10
	MAPS	
	with Country/Prefix	£1.50
Mercator Pr	ADIO MAP OF WORL ojection — Much DX n — in colour, Second	
U.S.A. AN	TEUR MAP OF THE NO NORTH AMERICA aries and prefixes, size paper	A
ATLAS In booklet f	ATEUR'S WORLD orm, Mercator projec- esk use. Gives Zones es (New Edition).	
L	OG BOOKS	
Standard Log	(New Glossy Cover)	£1.05
		£1.15

Available from

SHORT WAVE MAGAZINE

Publications Dept., 34 High Street, Welwyn, 89
Herts. AL6 9EQ-Tel. Welwyn (043871) 5206/7

(Counter Service, 9.30-5.15, Mon. to Frl.)

(GIRO A/C No. 547 6151)

RADIO AMATEUR PREFIX-COUNTRY-ZONE LIST published by GEOFF WATTS

Editor of "DX News-Sheet" 1962-1976

Editor of "DX News-Sheet" 1962-1976

The List you have always needed, the list that gives you everything, and all on one line! For each country:—

a. its DXCC "status"

b. the normal prefix
c. the special prefixes
d. the ITU callsign block allocation
e. the continent
f. the "CQ" Zone No.
g. the ITU Zone No.

Full information on Antarctic stations, USSR Klub-stations, obsolete prefixes used during the past 5 years, and much more, and the List can be kept always up-to-date because ample space has been provided for adding every new prefix, each new ITU allocation, etc.
Everything arranged alphabetically and numerically in order of prefix. Ideal for Contest operators and SWL's.

Tell your Club-members about it. Order a gift copy for that overseas friend 15 pages. Price 35p (UK) or sent overseas (air-mail) for \$1 or 5 1RCs (55p)

GEOFF WATTS

62 BELMORE ROAD, NORWICH, NR7 OPU, ENGLAND

Sale: Electronic Developments two-metre linear amp., as new, £85.—Dowsett, G4EHS, QTHR. (Tel: 057-93 2566, Cornwall).

For sale: Trio 9R-59D Rx, with SP-5DS speaker, OA-2, manual, Microwave Modules converter, ground plane, £50. Heathkit HW-30 AM Tx/Rx, with mic., manual and accessories, £15.-G8NAK, 15 Enfield Street, Beeston, Nottingham. (Tel: 0602-259448).

Selling: Trio 9R-59D receiver with matching speaker, coverage 0.5-30 MHz, £40.-Ring Wood, 061-790 0709 (Manchester).

Sale: K.W. Viceroy Mk.IV, with 160-metres, £75. Two-metre 6-element Yagi, £3.50.—Craske, G3ZLS, QTHR.

For sale: FT-75B and DC-75B, only one year old, £200. Two-metre all-mode receiver (same as Arac 102), £60. Two-metres centinel mosfet converter, £10.

Ring Dore, G4CGE, Princes Risborough 5537.

Wanted: VHF receivers, 140-250 MHz. Also backnumbers for sale and wanted of "The Radio & Electronic Engineer". - Hughes, 11 Henley Road, Ludlow, Salop.

For sale: KW-77 amateur bands Rx with speaker and handbook, £120. Eddystone S.640 Rx, 1.7-32 MHz, £15.—Ring Byrom, Tadworth 3252 (Surrey).

Selling: Pye Cambridge, six channels, SO, S20 and RO6 installed, AM transceiver but has FM transmit, needs attention, £30.—Ring Illidge, Llandudno 78229. Sale: Eddystone 1001 communications receiver, mint condition (cost £500), £250. Hamgear preselector/ ATU, brand new (cost £21), bargain £15.--Ring Leighton, Guildford 66543.

Sale: Trio R-300 Rx, 5 months old, £140.—Ring Clark, Wickford (Essex) 4317, evenings.

For sale: Eddystone EC-10, mains/battery, mint condition, £65. Home-built 2m. converter, £5. Buyer collects.—Ring Hart, Kearsney 3093 (Dover).

Wanted: Racal RA-17/RA-117 with/without SSB attachment, or late model Collins S-Line Rx. Also ST-6 RTTY T/U. Must be in mint condition. Details and price please.-Scott, 38 The Gardens, Monkseaton, Whitley Bay, Tyne and Wear NE25 8BG.

Selling: Trio R-599S Rx, coverage 160-2 metres, less than 12 months old, nearest offer to £300. Reason for sale: gone VHF and bankrupt. Would suit SWL or G4's etc. going HF; requires matching Tx (or any Tx) to provide first-class twin VFO separates at below present prices .- Ring Oldfield GW8MVA, 0222-862168 (Caerphilly).

Wanted: Eddystone 770R, or similar VHF receiver. Details and price please.-Ring Peacock, Witney 2860.

Wanted: Redifon GR-470B marine R/T, or other marine gear, working or faulty. Details and price please.—Stopford, 3 Biggins Wood Road, Folkestone, Kent. (Tel: 0303-76623).

For sale: TS-700, fitted pre-amp., reverse repeater, auto tone-burst, tailored FM audio, £285. IC-22A, 15 channels, £140. Regulated PSU, 4-15v., 10A., with circuit, £25.—Ring Cragg, G3UGK, Dunstable (0582) 600358.

Sale Yaesu FRDX-400 Super Rx, with two and four metres, plus matching FLDX-400 Tx, both in mint condition, £325.—Crabbe, G3CON, QTHR. (Tel: Cheltenham 54357).

Sale: Racal TR-38B1 transceiver, solid-state, mobile SSB/CW, HF band, 160/80/40m., 100w. p.e.p., £150. Wanted: Ten Tec Argonaut.—Ring Hunter, G4AQY, 01-858 1448.

For sale: Pye 3302V base station with new QQVO6-40A, £20. Hudson AM-108 Mk.II, £12. Pye AM-10, mint condition, £25. Two Pye Bantams, £25 each. All hi-band with manuals.—Ring Sefton, Guildford (0483) 34307.

Sale: Trio TS-520 HF transceiver complete with matching TV-502 2m. transverter and SP-520 speaker, excellent condition, £465. Would prefer to sell as complete station, but may consider splitting.—Cage, G4CTZ, QTHR. (Tel: Derby (0332) 71875).

Wanted: Heathkit HW-101 with PSU and CW filter, if possible. Other similar transceiver considered.— Ring Walker G4FHF, Stockton 64106.

Wanted: IC-21 or IC-21A FM transceiver.—Ring Fulcher, Norwich 55236 (evenings).

Selling: 138 copies of "Short Wave Magazine", 1963/ 76, 9 full years, very good condition, £20. Or exchange for Rx. W.-H-Y?—Morris, 15 Temperance Place, Brixham.

For sale: Yaesu FT-DX400, 500w. p.e.p. Offers? BC-221 with mains supply and charts, £15. Toshiba Vertical-Five tape recorder, £15. Prefer buyers collect.—Sharratt, G3XKF, 64 Marsworth Road, Pitstone, Leighton Buzzard, Beds. LU7 9AS.

Wanted: VHF receivers: MS-2 or MR-2 or monitor AS-6 or Sentry pocket AM receiver.—Ring Bancil, Derby 23809 after 6 p.m.

May issue: Due to appear April 29th. Single copies at 45p post free will be sent by first-class mail for orders received by Wednesday, April 27th, as available.—Circulation Dept., Short Wave Magazine Ltd., 34 High Street, Welwyn, Herts. AL6 9EQ.

For sale: Codar CR-70A Mk.II receiver, in very good condition, with speaker and manual, £30.-Pearson, West View, Upsall, Thirsk, Yorks.

For sale: Yaesu FR-101S with SP-10B speaker, in mint condition, £290.-Ring Matthews, Newcastleupon-Tyne 864346.

Sale: RTTY Creed 7E/RP teleprinter, complete with silence cover and base, good order, £30. Creed 6S6 auto-transmitter, £10. Carriage extra by arrangement on both items.—Michaelson, G3RDG, QTHR. (Tel: 01-455 8831).

The Amateur Radio Event of Jubilee Year

RSGB INTERNATIONAL RADIO COMMUNICATION EXHIBITION AND CONVENTION

Alexandra Palace, London N22 6-8 May 1977

LARGE TRADE EXHIBITION

Equipment and components from leading manufacturers by well-known suppliers

LECTURES

On Microwave, VHF/UHF, HF and SWL topics (See April Radio Communication for details)

MEMBERS' MART DINNER/DANCE ...

Sunday, May 8 Saturday, May 7

FOR THE FAMILY all the free facilities and attractions of Alexandra Park

Opening Hours

11-7 Friday;

II-6 Saturday; 11-5 Sunday

Admission

Exhibition and Lectures (at the door): Adults 40p; children under 14, 20p

Dinner/dance (tickets in advance): £5.50

Bookings for trade exhibition and members mart space, and application for dinner/dance tickets, should be made to J. Hitchins, RSGB, 35 Doughty Street, London WCIN 2AÉ.

G4DSG

G3HEO

D. P. HOBBS LTD.

THE COMPONEN	T SF	PECIA	LIS	TS	
Trio OR666 Communications Receiver					£145-00
Belcom Liner 2, Mk, 2, 2 metre Transce	iver				£164-00
Uniden 2030 12 channel, 2 metre Transce	iver, fi	tted five	e chan	nels	£131-00
New Cobra 2m./70 cm. FM Transceiver	with I	Mic. Au	dio		£76.45
2 metre Solid State Linear Amp					£46·23
28/144 Solid State Transverter	4,378	Teatr's	4.5		£53.34
2FM70 2m. to 70 cms. FM Transverter	1.635	nda	,		£48.89
144-28 Converter	5	3964			£16.00
432-28 Converter		-> *			£17.34
1296-28 Converter					£21.34
Microwave Modules 2 metre converters	2-4, 4	-6, 28-	30 MH	z IF	£18.00
MMC 144/28 LO 2 metre Converter		Viv.			£20.00
MMC 70 4 metre Converter any IF	42%	2650	14.69	Va2	£18.00
MMC 432 70 cm. Converter any IF	- 687	4808	2	00,	£22.00
MMC 1296 23 cm. Converter any IF	2.0	100.90		11.	£25.00
MMA 144 2 metre Preamp	ated	200	12.0		£13.00
MMT 432/28 Transverter	4.2	19/2%)	/		£97.00
MMT 432/144 Transverter	1910	268,97	***		
MMT 144/28 Transverter		y k +*			£79.00
MMV 1296-70-23 cm. Varactor tripler		0,000			£30.00
NR 56 VFI, 2 metre Monitor Receiver		the end			£48.00
FDK Multi -11, 2 metre Transceiver 23	chann	el			£190-55
FDK Multi –UII 70 cm. Transceiver 23	chann	el	47.		£221 · 33
50K Push-To-Talk Mics	300		10. 17		£3.75
ALL ABOVE PLUS	121%	VAT			
Microwave Modules Counters 50 MHz			.25	400	£62.00
50 MHz Counter with Built-in Pre-Scale	er	**9-	1.00		£79-00
50 MHz Pre-Scaler			186	5	£25.00
ABOVE PLUS 8% VAT					
PART EXCHANGE WELCOME	ACCI	ESS OR	BARG	LA'	Y CARD

PART EXCHANGE WELCOME II KING STREET, LUTON, BEDS.

Telephone 20907

REG. WARD			(G2BSW) (G8CA)
KW 103 VSWR Meter : KW 107 Combined	and Combined P	ower Meter	£16-00
Indicator, Dummy Li	sad and Antenn	a Switch for 3 Ou	tlets £68-00
KW Trip Dipole Coa	cial Feeder		£26-00
KW Trap Dipole with	Balun		£29.00
KW 3-way Antenna Sv	witches (for coa	x)	66.00
KW Dummy Load 50 S	2. (Encased with	th SO239	£16.00
KW Dummy Load Res	istor only 50Ω		£13.00
YARSU			,
Yaesu FT 301D All soli-	d etate TCVP	247	£599.00
Yaesu 101E	d state 1 C 11		£429.00
FT200B Transceiver and	EPONO AIC PC	Y 140 500	£289.00
Yaesu FRIOIS RX			£299.00
Yanau FRIOID		** *** ****	£299.00
Yaesu FRIOID Yaesu 4018 TCVR:		3156 Att	£390.00
Yaesu YO100 Mon. sco		•••	£365.00
Yaesu FT224 VHF/FM.	2- M-11- 70		£118.00
ATTO AN TOWN COM	Am. Proble 10		£148-00
T221-2M TCVR: CW/	AM/FM		£359 · 00
Yaesu FRG7 New Gene	eral Coverage R		£144-00
Yaesu 401B	22 22 2		£365 • 00
Sentinal 2m. Preamps a		ers/Europa Trans	erters.
Model 444, £19-20; Mo	odel 201, £7-89		
KW 2000 TCVR. AC-	PSU and Mic.	Good condition	£115-00
Audio Compressor		5-0 40777	£21.00
USED			
Heath SB610 Excellent	man and t	W G. ma	£60-00
WANTED			
Ysesu FR50B's in good	condition.		
VALVES for YAESU, at	c. GBM8, 6BZ	GU8, CE17, 6	AV6. 6KD6
IZAX7A, IZBY7A IZAL	J7, R.C.A. VA	LVES for KW a	nd Heathkit
VALVES for YAESU, et 12AX7A, 12BY7A 12AU equipment, 6146, 6146B 6CM6, 6CL6, 6CB6, 6BN	. 6HF5, 6LO6.	6GES. 6EAB. G	6WB 6GK6
6CM6, 6CL6, 6CB6, 6BN	8, 6HS6, 6EW6	12BA6, 12BE6, 1	2B26 6IS6C
JBeams and Stolle Rotat	ors : 140ft. 14	E CODDET ant. v	vire . Ribbed
and Talesulators • 52 and	d 75 () co-av 1	and LIME pluce	and analyses
Mast Couplers for 2in. I	Masts. Wightr	aps. G-Whins m	oh antennse
Mast Couplers for 2in. I 12AVQ and 18AVT, etc.	SWR.10 (Twin	Meters), SWR/PW	/R Meters
	AMTRON 8	ITS	
TRADE INS WITH PLEA	ASURE. OUR	STOCK OF GOO	D SECOND
HAND EQUIPMENT C	HANGES DAIL	Y - LET US KA	IOW YOUR
	REQUIREMEN	NTS.	
Due to currency fluctuat	tions prices of	mported equipm.	not are liable
to alteration. Add 1240	VAT to all t	rices except use	d equipment
HP TERMS AVAILABLE			
FIF TERMS AVAILABLE	6,	ARRIAGE EXTRA C	N ALL ITEMS
AXMINSTER -	DEVON	Telepho	ne : 33163

VHF Roger G8AYN



ANTENNAE Bryon G8IWX

145 MHz Mobile Aerials

We can supply either $\frac{1}{4}$ λ (unity gain) aerials or loaded $\frac{5}{6}$ λ with 4dB gain. All are 50 Ω impedance and can be supplied with hinge or 2BA screw fixing. See our previous adverts (Rad Com. p.80, p.153) or S.A.E. please for lists. All piece parts are available separately. The following list represents a small part of our range.

Hinge	2BA Screw	Notes	Price
A5-6	A65		£6.22
A526	A62-5	1	£7.51
A5-2	A6-i	2	£4.27
B36	B4-4	1, 4	£9-20/£7-64
	CPW58	6	£9.47
M8-6		7	£12.44
LM58H	LM58S	8	£3.96

VAT Extra $12\frac{1}{2}\%$. Carriage extra, f.1.60 (up to 5 items) for $\frac{5}{8}$ f.70p each $\frac{1}{4}$ f.70tots: I—Has moulded 4m. UR76 cable; $2-\frac{1}{4}$ f.70tothers $\frac{5}{8}$ f.70to mount; 6—Window clip with BNC socket; 7—Magnetic mount; 8—Whips only, no base.

We will be at many of this years rallies, so collect your aerials and save on carr. charge.

CRAYFORD ELECTRONICS 6 Lovelace Close, West Kingsdown, Sevenoaks, Kent, TN15 6DJ Selling: Trio TS-520, in 'A1' condition, £330. Trio 2200G, fitted Nicads, with R6, R7, six popular simplex and R7 input, £100.—Ring Moscrop, G4EMG, 01-534 3460.

Sale: Trio 9R-59DS, with Trio SP-59 speaker and new Stephens-James Ltd. ATU, £60 or near offer.—Ring White, Wigan 216007.

Selling: SB-200 1kW linear, £250. Heathkit HD-1410 Iambic keyer, £30. 'Mustang' 3-ele HF beam, £45. Telford TC-7, £35. All good condition, with haggle. Or will exchange for hard-top Landrover with cash adiustment.—Ring Trollope, G4FAT, Bishampton (038-682) 260, Worcs.

For sale: Lafayette HA-600A general coverage receiver, with bandspread amateur bands, S-meter, product detector, virtually unused, £55.—Ring Shadrach, Limpsfield Chart 3319 (Surrey).

For sale: Lafayette HA-800 amateur bands receiver, with xtal calibrator, good condition, £60.—Hartley, 31 Armadale Close, Davenport Estate, Stockport, Cheshire.

Selling: Hammarlund 100A communications receiver, 0.54 to 30 MHz, SSB/CW, AM. with auto-transformer and manual, good condition, £42. Buyer arranges carriage.—Nunn, 7 Hartslock View, Lower Basildon, Reading, Berks.

Sell or exchange: Belcom FS-1007P transceiver, 16-channel, auto-scan, 10w. base, 6 simplex channels, mint condition, £125. Or exchange for FRG-7, R-300 or Trio 7010.—Ring Devine, 0924-825025.

Selling: FT-DX401, SP-401, YD-846, mic., excellent condition, fitted 160m., £300. Two-metre converter, £8. Pair of 813's: offers? SP-8630B with 10-630 MHz divider, £15.—Walker, G3EFB, QTHR. (Tel: High Wycombe 28038).

For sale: Liner-2, in brand new condition and little used, £130. Buyer collects. (North Kent).—Box No. 5570, Short Wave Magazine Ltd., 34 High Street, Welwyn, Herts. AL6 9EQ.

Selling: Trio 9R-59DS receiver with head set, excellent condition, £45. Joystick, as new, £11.—Ring Cornish, Birdham 512927.

Selling: AR88 receiver, £55. UHF radio/transmitter performance tester, £10. Type 51 waveform generator, £8. Pye Cambridge mobile two-metre radiotelephone, with microphones, £35. BCC VHF basestation transmitter, £10. Hudson amplifier/control unit for VHF transmitter, £6. AC-mains stabilised PSU. will drive many ex-govt. equipments, £1.50. Carriage extra. s.a.e. with enquiries. — Hayward, Sunnyfields, Lighthouse Road, St. Margarets Bay, Dover, Kent.

For sale Complete amateur radio exam. course (cost £65), now passed, accept £25. Heathkit SW-717 receiver, £25 or near offer. Modulator, make good PA amplifier, £20.—Ring Marriage, G8MVN, Newbury 41613.

For sale: Eddystone 770R receiver, with speaker and phones, £150. Heathkit VHF scanning monitor, £50. Both excellent working condition.—Ring Taylor-Bacon, Brighton 777887 6-8 p.m.

Wanted: HW-100 or similar, for Warwick University Radio Club. Sale: HW-17A AM/FM, tone burst, with repeater/simplex xtals, AC/DC. Offers? Buyer collects. - Trickey, G4DCX, QTHR, (Tel: 0272-671409).

Sale: Liner-2 with PA-3 pre-amp., £105. 40-watt linear pre-amp. combined, 12v. operation, £35. Or £140 for both.—Berry, G3PLI, 46 Park Drive, Bradford BD9 4DT. (Tel: 0274-41405).

Selling: Trio TS-700G, as new, boxed and complete, £400 or near offer.—Ring Mollatt, 0782-535316 after 7 p.m. (Staffs.).

Selling: Storno 600, fitted 10 channels and tone burst, immaculate, £130; or exchange for Standard 828. Pair of pocket-phones, 70cm. 46-ele multi-beam, mobile colinear, 2-70 MHz converter, £30 the lot. BCC walkie-talkie, low band, with nicads and charger etc., £25. Advance signal generator, 10-250 MHz, £20.—Ring Baddeley, G8LXI, West Kingsdown 2733.

Sale: FT-200, FP-200, excellent condition, £195. Eddystone 940 Rx, £60. Buyers collect.—Ring Barker, G4AZT, Oxford (0865) 770101, evenings.

For sale: Hallicrafters SR-400 transceiver (Cyclone), 80-10m., 1 kHz readout, 400w. p.e.p. input, precision equipment with refinements, with HA-20 separate VFO, 117v. PSU/speaker unit, 230v./110v. transformer, full instruction and service manual, spare valves (new), £325 complete.—Berry, G3PLI, 46 Park Drive, Bradford BD9 4DT. (Tel: 0274-41405).

Wanted: FLDX-400/500, TS-599, FL-101 or similar. —Ring Brown, G3FBU, 01-651 1865 (Croydon).

For sale: Telequipment S-51A Serviscope, good condition, with manual, £48. Wayne-Kerr Type 022D video oscillator, 10 kHz to 10 MHz, £25. The following American test equipment: TS-382D/U audio oscillator, £26; Advanced Measurement Inc. FM deviation meter, 20-1000 MHz, £65. Offers for seven each of the following: 2J42H Magnetrons; 6781 Klystrons; 2C42, 2C46 light house tubes.—Austin, G4FLN, Monday's Lane, Orford (328), Woodbridge,

Sale: Codar CR-70A with PR-40, £32. Joystick, £12. All 'as new'.-Harmer, 28 Chase Side Crescent, Enfield, Middx.

Selling: Creed Type 8B teleprinter, brand new and unused, £25. Marconi TF-329G Q-meter, £35. Carriage extra. (Yorks.)—Box No. 5567, Short Wave Magazine Ltd., 34 High Street, Welwyn, Herts. AL6 9EO.

Complete station for sale: Trio JR-500S, 'G8AEV' two-metre converter, Pye AM/FM base station, Shure 201 mic., Stolle automatic rotator, 8/8 slot-fed, SWR bridge, all cables, £150.—Ring Zarattini, Derby 54139 weekends only.

Selling: KW-2000E with 6146B's (mint), KW-103 SWR meter, E-Zee Match ATU, Shure 201 microphone (last three items new), complete station circa £340. Or will separate.—Becket, G4DHQ, QTHR. (Tel: High Wycombe 28682).

HAMGEAR

We have a three stage preselector covering from 1.5 to 32 MHz in five switched and overlapping bands, giving a good boost to weak signals and giving your receiver a better signal to noise ratio. Built on VHF principles, good de-coupling short leads, etc. It has standard a PI tank A.T.U. to make the best of your antenna situation, also on some models just a hint of regeneration is allowed, fully controlled by the operator, we think this is a quite exciting front end unit and probably the best we have made.

This month also we are introducing a new separate calibrator, the P.M.IXA 77. This gives marker harmonics from 1 MHz to 2.5 kHz with "Bleep" tone modulator and mains powered.

Prices are :--

P.M.IID preselector, £15.20

P.M.IIDX 76 Super preselector with regen, £20.50 P.M.IIDX 76 Super with built in 100 kHz calib., £35.50

Oscaramp Super 77, with regen, £15.50

P.M.IXA 77 Calibrator, £62.00

Postage/packing 75p

Why not send for six large pages of information/ antenna experiments using these units? Please send three 81p stamps.

2 Cromwell Road, Sprowston, Norwich

G. W. M. RADIO LTD.

All prices include VAT and post/carriage. Discount for callers

A fresh delivery of BC221 FREQUENCY METERS. Complete with charts, less power supply. These are recently recalibrated, £20.

ISOLATION TRANSFORMERS. Double wound 0-250 in, 0-115-250 out or vice versa. 250 watts. 5" x 4\frac{3}{2}", weight 12 lbs. Shrouded type, £4-50. AIRLITE model 62 head and boom mike sets, with NATO plus and very clean, £5-50.

NATO plus and very clean, £5-50.

INTRUDER ALARMS. Solid state photoelectric. Three units, transmitter, receiver and control/relay unit. Instruction sheet, £10. SAN WEST edge type meters. Offset zero, FSD 5 voles starts at I volt, scaled 0-100. Very suitable for VU meter, £2. AERIAL INSULATORS, egg type, white china 1½" 6 for £1. Transmitting CAPACITORS. IB 100pf twin stator, £1-50. Reed relays for recent auto keyer designs, 200 ohm coil, 15p plus 10p post any number. WRIST WATCHES GS Smiths, sweep second hand, £9-50. Lemaniad if the second wrist stop, £16-75. Both screw back fully overhauled and genuine ex-Ministry. Sent by Registered post. Quality jewelled action ALARM CLOCKS. Wehrle commander. Steady/repeat alarm. Large, magnificent and brand new, £9-50. 829B valves with base, ex-equipment, £2. T418B units with 2 off 4X150 valves, etc., as previously advertised, £11.

RADIO TELEPHONES

POCKETFONES PFI for 430 Mc/s. Clean and complete, untested because crystals removed by supplier, less batteries, with circuit and tuning instructions, £20 pair (one Tx one Rx).

WESTMINSTER WISAM "P" band ruggedised ex-Police motor cycle, With accessories, £50. Unit only £30.

ULTRA VALIANT MR4A6 AM. 12½ kc/s. Lo band. Solid state except driver and PA are quick heat valves, £25 and

COSSOR COMMANDO CC303, similar specification to MR4A6, and both types complete with control gear, £25.

VANGUARDS units only, single channel valve Lo band, no accessories, fil.

PFI BATTERY CHARGERS, only a few left at £11.

CAMBRIDGE Lo band complete cable, box, mike and speaker, £35. ITT STAR AM7. Mid-band (buyers report tunable to Hi band). All solid state. 12v. with dropper unit for 24v. in separate mounting rack with speaker. Weighs 11½ lbs. complete, unit only 6½ lbs. Single channel, £32-50 or four channel, £37-50.

All Receivers and Test Equipment are in working order at time of dispatch Carriage charges included are for England and Wales only. Terms: Cash with orders. Early closing Wednesday.

40-42 PORTLAND ROAD, WORTHING, SUSSEX



P.S.U. for Mobiles. Spec. 220-240v. 50hz input. Up to 3 amp and 13 volt adjustable (output). Fully regulated.

Basic Kit (less case, meter) £12.00 Full Kit as illustrated ... £19.70 Ready made £23.00

+ Tax at 8% P.P. £1.25
TELERADIO ELECTRONICS 325 Fore Street, Edmonton, London, N.9

RADIO/TV VALVES, huge range, s.a.e. lists. Special postal service, same day despatch. CWO only, no COD. Competitive prices, huge stocks. ECC81, 2, 3 35p; EL84 38p; EL34 £1. Prices incl. VAT. Post 12p Ist valve, 2nd, etc. 6p. No callers.

SOUTHERN VALVE CO.

P.O. Box 144, Barnet, Herts. Tel.: 01-440 8641

G2DYM AERIALS

Anti-T.V.I., aerials individually designed by ex-BBC Transmitter and Aerial Engineer, all custom built for the Amateur Transmitter or S.W.L. GSRV's, G2DYM's, Trap Dipoles and S.W.L. Wideband Specials, etc. Baluns, A.T.U.'s, etc. to order.

Full details: large s.a.e. and 3 8}p stamps. LAMBDA ANTENNA STUD FARM

WHITEBALL, WELLINGTON, SOMERSET

MORSE CODE RECEIVING AND SENDING

Receiving:

CASSETTE A For Amateur Radio examination preparation, Speed slowing increasing from I-12 w.p.m.

CASSETTE B For Professional examination preparation, Computer produced morse from I-2-24 w.p.m. Including international procedure signs and compute and their incorporation into messages. symbols and their incorporation into messages.

Sending: Morse Key and Buzzer Unit for sending practice and own Tape preparation. Phone output. Headphones available. Prices: each cassette, including booklets, £4. Morse key and buzzer unit. £4. Headphones, £3.50

Prices include VAT, postage, etc.

M H ELECTRONICS 12 LONGSHORE WAY, MILTON, PORTSMOUTH, PO4 8LS

WANTED

TEST & COMMUNICATION EQUIPMENT, single items or quantities, also RF plugs, sockets and connectors.

Call, write or phone. 01-743 0899

COLOMOR ELECTRONICS LTD. 170 GOLDHAWK ROAD LONDON WIZ

VALVES/TUBES/AERIALS, etc. S.A.E. for lists. Callers welcomed. Mullard/Mazda/Tungsram/Philips,

PHILIP H. BEARMAN 6/8 Potters Road, New Barnet, Herts. 01/449 1934-5

Next door to Post Office, return post service Open Saturday mornings

For sale: TC-7 Mk.II 2m./10m. Rx, all-mode, new, £40. Bandsearcher module, £4. Xtal 38.700, conv. type, £1. Complete RAE correspondence course, £10. Topmobile Rx, with BFO, 1.8-2 MHz, £6.-Ring Houghton, Worcester 354679.

Tired of talking to yourself? Try my automatic, infinitely adjustable Repeater Timer, RF activated, no connections to rig required, cheap to build (PP3 lasts for ages), send 50p to cover costs for circuit diagram.-Clarke, G8KKP, 2 Cornwall Drive, Hindley, Wigan, Lancs.

Sale: IC-30A 70cm. transceiver, fitted 9 channels and tone burst, as new, £195. Cushcraft Ringo-Ranger aerial for 70cm., unused, in original carton, £18.—Ring Todd-White, G3OJZ, Folkestone 58685. Sale: Pye U.450L base station, ideal for 70cm., £35. Jaybeam PBM18/70 18-ele parabeam, 50-ohm, new, £10. Fifty metres of new UR67 coax., £10.—Ring Dunn, G8KOV, Falfield 8213 (Glos.).

For sale: Liner-2, unmodified, little used, £130. Trio JR-500SE, with Top Band and built-in 100 kHz calibrator. Both with manuals. Offers considered.-Rathbone, 36 Portland Street, Southport. (Tel: 0704-34872).

Short Wave listening: I wish to start in SWL-can you help with some good equipment or advice? No highly priced or dodgy equipment, please! (Leics.)

Box No. 5568, Short Wave Magazine Ltd., 34 High Street, Welwyn, Herts. AL6 9EQ.

Sale: FT-277B (FT-101B) transceiver, 160-10 metres, AC/12v.DC, £280. HQ-1 Minibeam, 20-15-10 metres, new and unused, with WZAU balun, £60. Prefer buyer collects.—Woffenden, G3UGB, QTHR.

Wanted: 10 GHz wavemeter, waveguide, other equipment. Details and prices please.—Williams, G8JAG. QTHR. (Tel: Dalton-in-Furness 63921).

Sale: Belcom FS-1007P, nine channels fitted including S20-S22, R4, R5, R7, with narrow filter, 'as new' and boxed £150.—Ring Leach G8MQL, 0342-87 334 after 5.30 p.m. (Sussex).

Wanted: FT-75 with AC/DC PSU. Reasonable price paid. Can collect in London. (Eire).—Box No. 5569, Short Wave Magazine Ltd., 34 High Street, Welwyn, Herts. AL6 9EQ.

For sale: TN-16 tuning unit. Mel Model L-675 telegraph distortion test set, 45-5000 bauds. Marconi UG-6 undulator. BC-221AK frequency meter. Airmec Model 265 AF frequency meter. Hammarlund SP-600 for spares. Various other items.—Passfield, 30 Greenleaf Close, Tulse Hill, London S.W.2. (Tel: 01-674 5825).

Selling: KW-160 AM/CW Tx, £17. Jaybeam 2M10XY beam, £12; two 12m. lengths of low-loss coax. for beam, £4. Four-digit DFM, 22 MHz, £27. Electronic clock, 6-digit 24/12-hr., £11. Joymatch Tx ATU, 160/ 10m., 150w., £5. Carriage extra.—Denman, G3MEW, 24 Ascot Road, Copnor, Portsmouth (20315), Hants.

MORSE MARF BY THE RHYTHM METH

FACT NOT FICTION. FACT NOT FICTION.

If you start RIGHT you will be reading amateur and commercial Morse within a month. (Normal progress

amateur and commercial Morse within a month. (Normal progress to be expected.)

Using scientifically prepared 3-speed records you automatically learn to recognise the code RHYTHM without translating. You can't help it. It's as easy as learning a tune. 18-W.P.M. in 4 weeks guaranteed. For Complete Course 3 Records & Books send £5:00 including P.P.I. etc. (overseas surface mail 60 expend). For further details of course 3 Revented 10 expenditure for the course of the course of

G3EKX S.S.B. PRODUCTS G3EKX TELEPRINTER. Teletype 19. As New HALLICRAFTERS HTIIB. TX/RX. €50-00 ... £2.00 AERIAL RELAYS. 12v. easily adapted for co/ax PLESSEY H.F. RX. PR-53A. Plus 5 ch. Preselector* ... £40.00 *SPARE PLESSEY PR-53A. Given FREE with above AVO SIGNAL GENERATOR. 50 kHz to 80 MHz ... £20.00 EAGLE MULTIMETER. Brand New. Type G23 ... £15.00 XTALS! XTALS! XTALS! 15,000 in stock (NEW) from £1.50 each. State requirements. S.A.E. essential. PRICES INCLUSIVE. Please ADD Carriage and safe packing

TOWN QUAY . TRURO

CORNWALL

Telephone 0872-862575

GOT YOURS YET?

TWO TONE OSCILLATOR, for linear after-care	£5·50			
LOW FREQUENCY CONVERTER, 100-600 kHz, 20dB gain antenna tuner, feeds 3-5-4 MHz receiver	£8·80			
ANTENNA NOISE BRIDGE. Measure radiation resistance 20–200 ohms and resonant frequency I–150 MHz (2–1,000 ohms I–30 MHz)	£8·20			
SPEECH COMPRESSOR, get 4 times the punch	£8.60			
V L F TUNER, antenna in-audio out, 10-150 kHz £9.70				
Each kit includes ALL parts, coils, printed circuit, $I_{\frac{1}{2}}^{\frac{1}{2}} \times 3^{n} \times 5^{n}$ case, battery, etc., instructions, postage, money back assurance, so SEND TODAY.				

CAMBRIDGE KITS 45(SR) OLD SCHOOL LANE, MILTON, CAMBRIDGE

10% OFF ALL PRICES

All used equipment in stock at present is being offered this month only with 10% discount for customers paying cash. Prices below are the normal ones. Carriage extra on all equipment. ... £365·00 FT401 3 available with and without CW filters ... £250-£285 SWAN 500 & 350C with AC PSU's £225-£260 HW-101 with CW filter and AC PSU ... £180·00 ... £160.00 *** *** *** *** TRIO TR7200 Tone Burst, 10 Channels £160.00 LINER 2, a few £120-£130 KP202 £90.00 TRIO JR599 Custom Special, 160-2m. £180.00 . . . A few other receivers available, telephone for details.

T.M.P. ELECTRONIC SUPPLIES 3 BRYN CLYD, LEESWOOD, MOLD, CLWYD Telephone: Pontybodkin 846 STD 035 287

A FREE introduction to MORSEMASTER 77

Our new MORSEMASTER series is so good we'd like you to listen to a trial lesson and judge for yourself.

WRITE NOW FOR YOUR FREE CASSETTE (or phone us during the cheap rateit's quicker and cheaper than a letter)

Send Name, Address, and approx. speed required for by-return despatch. (Offer applies to UK only)

TAPETALK PO BOX 99 MILTON KEYNES, MK3 5BR Tel.: Milton Keynes (0908) 77710

YAESU FT221R

from Western Electronics

at the new super

Price £299 plus VAT

J. BEAMS - PENETRATOR -S. S. MODULES in stock

S. MAY (Leicester) LTD.

12-14 and 27 CHURCHGATE, CITY CENTRE, **LEICESTER**

Telephone: Leicester 58662

G8MWW OFFERS . . .

UR70 COAX. 75 ohm ... (post 2½p per metre) 19p per metre COPPER PCB. Bargain pack of approx 14 mixed sized pieces at (post 50p) £1 1,000 mixed wattage/value CARBON FILM RESISTORS, not more than 7 of any one type ... (post 75p) £4 not more than / of any one type:

10 MIXED Miniature HC25/18U CRYSTALS. My choice (post 10p) £1 UR95. Miniature 50 ohm NYLON COAX at (post paid) 42p per metre 30,000 XTALS in stock. S.A.E. for full lists.

REVCO SOLDER SUCKERS. Heavy duty quality type (post 30p) £5-50

F XTALS. Wire ended HC6U in 240K, 256K, 384K, 667K, 929K, 960K, 1-065 MHz, 1-629 MHz, 1-663 MHz, 1-696 MHz, 1-784 MHz UR43. 50 ohm Coax at ... (post 2½p per metre) 10p per metre

W. H. WESTLAKE, CLAWTON, HOLSWORTHY, DEVON

EX GOVERNMENT SURPLUS

FL5 AUDIO FILTER, cw or voice, accept or reject, in makers box. £4 12 or 24 VOLT DYNAMOTOR with reduction gearbox, 12v in 240v out, 3 and 10 RPM., 24v in,

480v out, 6 and 20 RPM. £7

12 or 24 VOLT GEARED MOTOR, & inch shafts, 12v. 3amp, 3 and 7 RPM, 24v. 7 amp, 6 and 15 RPM. £4 Microphones, throat LL No. 2, used, £2; in original packing, £3

Oxygen mask type microphones No. 48; in original packing, £3

Valves by the thousand, octals, UX, B4-5-7-9, B7g, B9A, B9G, etc., suitable for AR88, CR100, CR150, Command, E358, HRO, RAIB & J, R107, R1155, R1475, SP400, SP600, SX17, and many other receivers. Send list of valve requirements for quotation.

CRYSTALS: Still 1,000's in stock per previous adverts £2 each BAGINTON ELECTRONICS

COVENTRY AIRPORT Tel. (0203) 302449

S.A.E. **ENQUIRIES**

a selection of specially recommended titles

	* SIMPLE, LOW-COST WIRE ANTENNAS, by W. Orr W6SAI	-94.8	60° 80%	£3.30
	* A GUIDE TO AMATEUR RADIO, 16th Edition (RSGB)	-34	9090-	£1.30
	* HAM RADIO, A BEGINNERS' GUIDE	6. gam	erace	£2.50
1	* THE RADIO AMATEUR'S EXAMINATION MANUAL 6th Edition (RSGB)	36.4 S	970.9	£1.15
	* SUN, EARTH and RADIO	584	5-27	£2.70
	* WORLD RADIO TV HANDBOOK 1977	. 4.50		£5.60
	* RADIO AMATEUR OPERATORS HANDBOOK (Data)	4.0	***	85p
	* WORKING WITH THE OSCILLOSCOPE	::H009	509730	£1 · 85
	* AMATEUR RADIO TECHNIQUES, 5th Edition (RSGB)	6 408	100	£2.90
	* TRANSISTOR AUDIO & RADIO CIRCUITS, 2nd Edition (Mullard)	Pops	reac	£3.00
	* TOWERS' INTERNATIONAL TRANSISTOR SELECTOR	20.00	***	£3.45
	* VHF/UHF Manual, 3rd Edition (RSGB)	* 158	CHIE	£6.60
	* VHF HANDBOOK, by W. I. Orr W6SAI (New Edition)	Wiles	2616	£3.90
	* RADIO VALVE AND SEMICONDUCTOR DATA, 10th Edition	1953-04	成张小桥	£2.35
	* RADIO COMMUNICATION HANDBOOK, VOL. I (New 5th Ed.) RSGB	1.4	0.00	£8.31
	* TEST EQUIPMENT FOR THE RADIO AMATEUR (RSGB)	254	3.83	£2.35
	(all prices include post/packing)			

Available from SHORT WAVE MAGAZINE

Publications Dept.,
34 HIGH STREET, WELWYN, HERTS., AL6 9EQ Telephone: Welwyn 5206/7

Latest 1977 (55th Edition)

CALL BOOK— DX LISTINGS

(i.e. all amateur call-signs outside the U.S.A.)

In this issue . . .

- * 263,975 licensed radio amateurs
- * 112,713 changes in listings
- * QSL Managers around the world
- * Radio Amateur Prefixes of the World, with Map
- * ARRL Countries list
- * Great Circle bearings
- * Standard Time charts
- * World-wide QSL Bureaux
- * Plus much, much more!

576 pages

£9.55 inc. postage

Order from :

Publications Dept., SHORT WAVE MAGAZINE LTD., 34 High Street, Welwyn, Herts., AL6 9EQ Latest 1977 (55th Edition)

CALL BOOK— U.S. LISTINGS

In this issue . . .

- * 303,590 U.S. licensed radio amateurs
- * Repeater Stations
- * SSTV Directory
- * Zip codes and licence class on all listings
- * Stop press-late QTH's
- * ARRL Countries list
- * International postal information
- * Census of Amateur Radio licences of the World
- * Plus many other features

720 pages

£10.20 inc. postage

Order from:

Publications Dept.,
SHORT WAVE MAGAZINE LTD.,
34 High Street, Welwyn,
Herts. AL6 9EQ

Technical Books and Manuals

(ENGLISH AND AMERICAN)

Radio Communication Handbook, Vol. 1. (NEW 5th Edition) RSGB £8-31	HANDBOOK AND MANUALS Radio and Electronic Laboratory Handbook, 8th Edition (Scroggie) £8.65 Amateur Radio DX Handbook . £3.30 Electronic Circuit Handbook Vol. 1 £1.73 Electronic Circuit Handbook Vol. 2 . £1.73
AERIAL INFORMATION	New RTTY Handbook £2.75
Practical Aerial Handbook, 2nd Edition (King) • £6-10	Radio Amateur Handbook 1977 (ARRL) . £6.60 Radio Amateur Handbook 1977 (ARRL) Hard
Aprial Handbook (Brings) £1.05	Cover · · · £9·85
Cubical Quad Antennae. 2nd Edition. £3.05	Radio Amateur Operators Handbook
Beam Antenna Handbook	Slow Scan Television Handbook £3·10 Television Interference Manual (G3JGO) . £1·00
(F. M. Noll) £3.20	Specialized Communications Techniques for the
73 Dipole and Long-Wire Antennas (E. M. Noll) . £3-35	Amateur (ARRL) £2-55 Practical Wireless Service Manual £2-45
S.W.L. Antenna Construction Projects (E.M. Noll) 0/S	Advanced Communications Systems . £9.97
Antenna Handbook (ARRL) 13th Edition £3.38	Working with the Oscilloscope . £1.85
	Know your Oscilloscope
	Kilow your Signal Generators
	USEFUL REFERENCE BOOKS
BOOKS FOR THE BEGINNER	Foundations of Wireless and Electronics,
"Short Wave Magazine" R.A.E. Questions and	9th Edition (Scroggie) £4·40 Amateur Radio Techniques, 5th Edition (RSGB) £2·90
Answers, 1971-1975 £2-10	Engineers Pocket Book, 6th Edition £1.98
Solid State Short Wave Receivers for Beginners	U.K. Call Book 1977 £2·10 Hints and Kinks (ARRL) £1·83
(R. A. Penfold) £1.05	Radio Data Reference Book (3rd Edition) RSGB £1.35
Beginners Guide to Radio £2.60	Single Sideband for the Radio Amateur (ARRL) . £3.25
Electronics Self-Taught £2.15 Beginners Guide to Radio £2.60 Beginners Guide to Electronics £2.25 Course in Radio Fundamentals, ARRL £2.13 Guide to Amateur Radio (16th Edition) (RSGB) £1.30	Sun, Earth and Radio (Hard Cover) £2-70
Course in Radio Fundamentals, ARRL £2-13	NREM Manual (RSGR) £1-13
Ham Radio (A Beginners Guide) by R. H. Warring £2.50	Q and A on Short Wave Listening C/P Electronics Data Book (ARRL) £3-20
Learning the RT code (ARRL) 70p	Electronies Bala Book (7 in 112)
Morse Code for the Radio Amateur (RSGB) • 45p	VALVE AND TRANSISTOR MANUALS
Radio Amateur Examination Manual (RSGB) . £1·30 Simple Short Wave Receivers (Data) £1·00	Field-effect Transistors (Mullard) £2.15 MOS Integrated Circuits & their Applications
Understanding Amateur Radio (ARRL) . £3-23	(Mullard)
	Transistor Audio & Radio Circuits-2nd Ed.
	(Mullard) . £3.00 Towers' International Transistor Selector . £3.45
GENERAL	Principles of Transistor Circuits (5th Ed.) . £3.43
Better Short Wave Reception, New 4th Edition . £3-30	Service Valve and Semiconductor Equivalents . 50p
FM & Repeaters for the Radio Amateur (ARRL) £3.00	Radio Valve and Semiconductor Data (10th Ed.) . £2.35 Transistor Pocket Book £1.70
Easibinder (to hold 12 copies of "Short Wave	Popular Valve/Transistor Substitution Guide £2.10
Magazine" together) £1.75 Guide to Broadcasting Stations (17th Edition) 95p Practical Wireless Circuits £2.45	
Practical Wireless Circuits £2.45	VHF PUBLICATIONS
Prefix List of Countries	VHF Handbook, Wm. 1 Orr (New Ed.). £3.90 VHF Manual (ARR/) £3.15
Radio Engineers Pocket Book (Newnes) . £2.05 Test Equipment for the Radio Amateur (RSGB) £2.35	VHF Manual (ARRL) £3-15 VHF/UHF Manual (RSGB), New 3rd Ed £6-60
World Radio & T.V. Handbook 1977 Edition £5-60	The fact that the same of the
World's SW, MW, LW, FM and TV Broadcasting	Amateur Radio Awards (RSGB) £2.05
Stations Listing	Amateur Radio Awards (RSGB) £2.05 Teleprinter Handbook (RSGB) £6.75
Walkie-Talkie Radio Operators Guide £1-95	Telephinter (Mindbook (Moop)
0/P (Out of print) THE ABOVE PRICES INCLUDE	POSTAGE AND PACKING
al. American	

O/S (Out of stock)

Many of these titles are American in origin

(terms C.W.O.)

Available from

SHORT WAVE MAGAZINE

Publications Dept.

34 High Street, Welwyn, Herts. AL6 9EQ - Welwyn (043871) 5206/7

(Counter Service. 9.30-5.00. Mon. to Fri.)

(GIRO A/C. No. 547 6151)

B. BAMBER ELECTRONICS

DEPT S, 5 STATION ROAD, LITTLEPORT, CAMBS., CB6 IQE Tel.: Ely (0353) 860185 (Tuesday - Saturday)

CALLERS WELCOME BY APPOINTMENT ONLY

TERMS OF BUSINESS: CASH WITH ORDER. MINIMUM ORDER OF £2.00. ALL PRICES NOW INCLUDE POST & PACKING (UK ONLY)

EXPORT ENQUIRIES WELCOME PLEASE ENCLOSE STAMPED ADDRESSED ENVELOPE WITH ALL ENQUIRIES.

PLEASE ADD VAT AS SHOWN

ALL BELOW - ADD 8% VAT

RED LEDs (Min. type), 5 for 70p.
VIDICON SCAN COILS (Transistor type, but no data) complete with vidicon base, £6.50 each. Brand New.
FULL RANGE OF BERNARDS/BABANI ELECTRONICS BOOKS IN STOCK. S.A.E. FOR LIST.
NEW FOR THE VHF CONSTRUCTOR. A

range of tuned circuits on formers with slugs and screening cans. Frequencies quoted are approximate, and range can be greatly extended by using varying capacitors in

extended by using varying capacitors in parallel.

Type S ($\frac{1}{2}$ " square, dumpy type).

Type SA 20 to 30 MHz (when 33pf fitted in

Type SA 20 to 30 MHz (when 33pt litted in parallel).

Type SB 35 to 50 MHz (with link winding). Type SC 70 to 100 MHz (with link winding). Type SC 135 to 175 MHz(with link winding). Type M (Min. ½" square types).

Type MA 19 to 28 MHz (when 33pf fitted in parallel). parallel).
Type MB 22 to 32 MHz (when 33pf fitted in

parallel).
Type MC 25 to 35 MHz (when 33pf fitted in

parallel). Type MD 38 to 50 MHz (when 33pf fitted in parallel).
Type ME 45 to 60 MHz (when 33pf fitted in

parallel).

Type MF 100 to 200 MHz (without slug) when 0 to 30pf variable fitted in parallel.

when to soly variable fitted in parallel, All the above coils available in packs of five only (same type) at 50p per pack of 5.
PYE TRANSISTORISED UHF BASE-STATIONS (WESTMINSTER TYPE) 450 to 470 MHz type,

PYE TRANSISIONISE C.I.

(WESTMINSTER TYPE) 450 to 470 MHz type, 50 kHz channel spacing, complete, but untested. (Ideal for 70 cm. repeater or home station), 6150 each. Two only.

HAMMARLAND SP600-JX6 COMMUNICATIONS RECEIVER (working, but needs overhaul). Complete with case, £85. One only. Buyer collects only.

PLASTIC PROJECT BOXES with screw on lids (in Black ABS) with brass inserts.

TYPE NB approx. 3* × 2± * x 1± * 409 each.

TYPE NB3 approx. 3* × 2± * x 1± * 509 each.

TYPE NB3 approx. 4± * x 3± * x 1± * 509 each.

TYPE NB3 approx. 3* × 2± * x 1± * 509 each.

TYPE NB3 approx. 4½" x 3½" x 1½", 60p each.

SPECIAL OFFER.

STARPHONE HIGH BAND RF BOARDS, with conversion data for making into a GOOD 2M. CONVERTER. (All that is needed: I xtal, 7 caps., 2 resistors, and 9v. DC), CB contains 2 dual gate Mos Fet RF stages (3N140), Diode ring mixer, 3 stage Osc./ Multiplier. All on one PCB, approx. size 6'x 1½", ext. connections, 9v. DC supply, AGC (can be left fixed bias, or RF gain control) Ant. input, IF output (works from a few MHz to over 30 MHz), All Brand New, £6-50 each, while stocks last.

rinz to over 30 MHz). All Brand New, 26-50 each, while stocks last.
PYE SSB125T P.C. BOARDS (All brand new with circuit diagrams), 12v. DC.
SSB RF FRONT END PCB. 4 channel, 3–15 MHz, RF and Mixer stages, ant in, 1-4 MHz out, 22-00.

SSB CHANNEL OSCILLATOR PCB. 4 channel, with trimmers, for 4 fundamental xtals (2 stage), £1.00.
SSB AUDIO AMP PCB (3 stage), £1.50.

SSB 1-4 MHz OSCILLATOR & AGC AMP PCB (less xtal), £1-50. IMMTED SUPPLY ONLY ORDER NOW! PYEFFI UHF POCKETFOUS, can be converted to 70 cms. Complete, but untested, with ns. Complete, but untested, with less batteries, £25.00 pair (ITX

to 70 cms. Complete, but untested, with circuits, less batteries, £25.00 pair (ITX + IRX).

THIS MONTH'S SCOOP PURCHASE, PYE CAMBRIDGE AM AUDIO PCB. Brand new, 60p each, or 4 for £2.00.

CHARGER PCBs for ITT Starphone batteries (12v.), with battery compartment. Requires 22v. DC at 50mA. Contains transistorised circuit for constant current limiting, £2.75.

TELEPHONE HANDSETS with "PRESS-TO-TALK" buttons, on curly lead, brand new, £3.50 (few only).

AND SPIRALUX. Tools for the Electronics enthusiast. S.A.E. for list.

AEI CS10B/R MICROWAVE MIXER DIODES, up to X-Band, max. noise figure 8-5dB at 9-375 GHz, 80p each.

14 DIL REED RELAYS, 5 to 12v. DC, 450 ohm coil, designed to work directly from TTL logic, single pole change over. Contact ratings, 28v., ±A, 3W, £1.75 each.

ALL BELOW - ADD 8% VAT | ALL BELOW - ADD 8% VAT

PLUGS & SOCKETS

BNC PLUGS (ex-equip.), 5 for £1.50.

PL259 PLUGS (PTFE). Brand new, Packed with reducers, 65p each or 5 for £3.00.

SO239 SOCKETS (PTFE). Brand new (4 hole fixing type), 50p each or 5 for £2.25. N-TYPE PLUGS, 50 ohm, 60p each.

GREENPAR (GE30015). Chassis Lead Terminations. (These are the units which bolt on to the chassis, the lead is secured by screw cap, and the inner of the coax passes through the chassis), 30p each, 4 for £1.00.

WELLER TCP2 and PU2D PSU. Temperature controlled soldering iron with matching Power Supply Unit, containing sponge and spring stand, £27.00.

SPARE TIPS (for TCF1/2) Three types available: TYPE CC7 (Standard), TYPE K7 (Long fine tip), TYPE P7 (Very fine tip) £1 each.

WELLER W60D mains operated temperature control soldering iron, £13-80.

SPARE TIPS (for W60D) Two types available. TYPE CC7 (W60D) Standard, TYPE AA7 (W60D) Finer tip, £1-15 each.

110v. NEONS, screw-in type 4 for 50p. SUPER SERVISOL (SWITCH CLEANER). 65p can.

SUPER FREEZIT (FREEZER), 65p can. MULTICORE SOLDER. Size 5 Savbit, 18 SWG in alloy dispenser. 32p; Size CISAVI8 Savit, 18 SWG, 56p; Size 12 Savit 18 SWG on plastic reel, £1-80; † Kg. (1-1 lb.) 60/40, 20 SWG on plastic reel, £63-00.

AU-SOL ALUMINIUM SOLDER (Made by Multicore) Solders Aluminium to itself or Copper, Brass, Steel, Nickel or Tinplate, 165WG with multicore flux with instructions, approx. I Metre coil 40p pack, Large Reel £2-75.

SOLDER SUCKERS (Plunger type).
Standard model, £4.50, Skirted model, £4.95.
Spare nozzles, 60p each. MHz XTAL PACKS

(10 assorted xtals between 4 MHz and 5 MHz) our selection only, £1:00 pack.

MAINS ISOLATION TRANSFORMERS, Tapped

mains input, 240v. at 6A output, Made by Gardners, £18.00.

PERSPEX TUNER PANELS (for FM Band 2 tuners) marked 88-108 MHz and Channels 0-70, clear numbers, rest blacked out, smart modern appearance, size approx. 8½" x 1½", 2 for 35p.

DIECAST BOXES. We still stock these but, owing to frequent price rises from our suppliers, and costly postal charges, it has been found impossible to publish up to date prices on these items. Please ring, or write (with SAE), for latest mail-order prices.

HEAVY DUTY RELAYS, 24v. DC operated (will work on 18v.) 3 heavy duty make contacts (around 10A rating) + 4 change contacts + 1 break contact. New, complete with mounting bracket (ideal for switching HT on Linears). Many uses for this high quality unit, £1-50 each.

CERAMIC TAG STRIPS (4 on 1 mount), 10 mounts for 50p.

TUNED COILS, 2 section coils, around I MHz, with a black smart tuning knob, which moves an internal core to vary the inductance, many uses, easily rewound, 3 for 50p.

2-6pf, 10mm. circular, ceramic traimmers (for VHF/UHF work), 3 pin mounting, 5 for 50p.

ON/OFF/RX STANDBY SWITCHES for AMIOB Cambridge and Vanguard control boxes, Cambridge and Va 40p each, 3 for £1.

ARIABLE STABILISED POWER SUPPLY, mains input, 0-24v. input, stabilised and current limiting at 50mA + 32v. at 50mA, Brand new by British manufacturer. Size approx...7 x 24 x 4", complete with externa--5kohm 3-turn pot for voltage control. Connection data supplied, £7-00. VARIABLE STABILISED POWER

TRANSISTORS

TO3 TRANSISTOR INSULATOR SETS, 10 sets for 50p.

BSX20 transistors (VHF OSC/MULT), 3 for 50p. BC108(metal can), 4 for 50p.

PBC108 (plastic BC108), 5 for 50p.

NP AUDIO TYPE TOS TRANSISTORS, 12 for 25p.

BFY51 TRANSISTORS, 4 for 60p. BFI52 (UHF AMP/MIXER), 3 for 50p.

2N3819 Fet, 3 for 60p. BC148 NPN SILICON, 4 for 50p.

BCISS PNP SILICON, 4 for 50p.

BAY31 Signal Diodes, 10 for 35p. BYX 38/300 Stud Rectifiers, 300v. at 2.5A, 4 for 60p.

BA121 Varicap Diodes, 4 for 50p. IN914 DIODES, 10 for 25p.

VALVES

QQVO3/20A (ex equipment), £3-00. QQVO3/10 (ex equipment), 75p or 2 for £1.20.

2C39A (ex equipment), £1.00 each.

DET-22 (ex equipment), 2 for £1.00. 6BH6 (ex equipment), 2 for 50p.

MULLARD 85A2 85v. STABILISER VAL (Brand New), 70p each or 2 for £1.20. VALVES

ALL BELOW - ADD 121% VAT

BARGAIN PACK OF LOW VOLTAGE ELECTROLYTIC CAPACITORS, Up to 50v. working. Seatronic manufacture. Approx. 100, £1-50 per pack.

ARICAP TUNERS. Mullard type ELC1043/05. Brand New, £4-40.

A large range of capacitors available at bargain prices, S.A.E. for list.

TV PLUGS (metal type), 5 for 50p.

TV SOCKETS (metal type), 4 for 50p.

TV LINE CONNECTORS (back-to-back skt.), 4 for 50p.

DIN 3-pin LINE SOCKETS, 15p each.

3 PIN DIN PLUGS, 15p each.

DIN 6-pin RIGHT ANGLED PLUGS, 20p each.

ELECTROLYTICS

ELECTROLYTICS, $50\mu\text{F}$, 450v., 2 for 50p.ELECTROLYTICS, $100\mu\text{F}$, 275v., 2 for 50p.ELECTROLYTICS, 470µF 63v., 3 for 50p. ELECTROLYTICS, 1,000µF 30v., 3 for 60p. ELECTROLYTICS, 1,000µF 180v., 3 for £1. ELECTROLYTICS 5,000 mfd. at 35v., 50p each. ELECTROLYTICS, 5,000µF 50v., 60p each. ITT ELECTROLYTICS, 6,800 mfd at 25v., high grade, screw terminals, with mounting clip, 50p each.

ELECTROLYTICS 10,000 mfd. at 63v., 75p each. I Meg. Lin. POTS 1" plastic spindle, 2 for 50p. 50k ohm lin. POTS 4" plastic spindle 40p

each. TWIN IF CANS, approx. I" x ½" x 1" hig around 3.5 to 5 MHz, 2 separate transformers in one can, internally screened, 5 for 50p.

Printed by The Courier Printing Co. Ltd., Tunbridge Wells for the Proprietors and Publishers, The Short Wave Magazine Ltd., 34 High Street, Welvyn, Herts., AL6 9EE. The Short Wave Magazine is obtainable abroad through the following: Continental Publishers & Distributors, Ltd., William Dawson & Son Ltd.; Australia and New Zealand — Gordon & Gotch, Ltd.; America—International News Company, 131 Varick Street, New York. Registered for transmission to Canada by Magazine Post. April 1977.