

# STOP mistreating your rig

Match your antenna system to the PA stage with a KW 107—observe your TX "Waveform" with a KW 108.

#### KW 108 Monitorscope

- Monitor your transmitted "Waveform" 10-160 metres.
- Can be left permanently in antenna feed.
- Two-tone generator incorporated to ensure optimum linearity for SSB.
- Displays SSB, AM and CW "Waveform."
- A further safeguard for your PA tubes.











### **Communications**

(Decca Communications Limited) I Heath Street, Dartford, Kent Tel: Dartford 25574/21919

Easy terms on Equipment available over 12, 18 or 24 months.



#### KW 107 ANTENNA TUNING SYSTEM

The KW range of aerial matching units will ensure optimum power transfer from the PA stage to the antenna system.

- Longer life for your PA tubes.
- KW 107, suitable for most transceivers and transmitters (250 watt rating).
- The KW 109 is for use with linear amplifiers.
- Antenna selection.
- RF power and SWR measurement.
- Dummy load incorporated.
- Observation of SWR with and without antenna tuner.
- Attractive "G" line case.

The antenna tuner in the above unit can be purchased separately if you already have the KW 101/103, dummy load and antenna switch. This unit is known as the KW E-Z match.

Other KW Favourites: KW 2000E Transceiver 10-160; KW 204 Transmitter; KW 1000 Linear Amplifier; KW 202 Receiver; KW 160 ATU; KW 103 SWR/RF Power meter; KW Dummy Load; KW Traps (the original and best); KW Trap Dipoles; KW Low Pass Filter; KW Balun; KW Antenna Swirch

Stockists for Hy-Gain beams and verticals, CDR rotators. Shure microphones, etc.

KW spares are normally carried for a minimum of five years after date of manufacture of equipment.

# Complete the coupon and we'll send you our new catalogue. Completely free.



The new Heathkit catalogue is now out. Full as ever with exciting, new models. To make building a Heathkit even more interesting and satisfying.

And, naturally, being Heathkit, every kit is absolutely complete, Right down to the last nut and bolt. So you won't find yourself embarrassingly short of a vital component on a Saturday evening—when the shops are shut.

You'll also get a very easy to understand instruction manual that takes you step by step through the assembly.

Clip the coupon now and we'll send you your free copy to browse through.

With the world's largest range of electronic kits to choose from there really is something for everyone.

Including our full range of test equipment, amateur radio gear, hi-fi equipment and many general interest kits.

So, when you receive your

catalogue you should have hours of pleasant reading.

And, if you happen to be in London or Gloucester, call in and see us. The London Heathkit Centre is at 233 Tottenham Court Road. The Gloucester showroom is next to our factory in Bristol Road.

At either one you'll be able to see for yourself the one thing the catalogue can't show you.

Namely, how well a completed Heathkit performs. Heath (Gloucester) Limited, Dept. SW-25, Bristol Road, Gloucester, GL2 6EE, Tel; Gloucester (0452) 29451.

The new solid-state SB-104 Transceiver.







### The new Heathkit catalogue. Out now FREE.

Address\_

To: Heath (Gloucester) Limited, Dept.SW-25, Gloucester, GL2 6EE. Please send me my free Heathkit catalogue.

To The attr (Choucester) Entitled, Dept. 5 W - 25, Choucester, Ch.2 012. Freas Scharife my free Freathkit Catalogue.

Remember easy terms are available with the Heathkit Monthly Budget Plan.

 $\_Postcode\_$ 

Schlumberger



# SOUTH MIDLANDS

### YOUR MAIN YAESU MUSEN DISTRIBUTOR One stop source supplying all your radio needs

NEWS FROM SMC NEW LINES COMING FOR '75 Phone or write for further information.

144 MHz LINEARS (12v. DC) Require 10W drive, switchable FM/SSB, RF sensing and adjustable hang time. Low price (half of some FM only units) 75W output £50 100W output £70 150W output £95.

RF SPEECH PROCESSOR Audio to audio, mains powered, illuminated meter. Suitable for all phone modes (superb on FM) £44.

CRYSTAL FILTERS. 9 MHz, 2.4 kHz at 6 dB, 6 pole. With USB + LSB crystals £12.50, with USB crystals only, £11.50.

2 Metre WALKITALKIE 2 watts. Hand sized supplied with telescopic whip, carrying handle, F type coax plug. Fitted 6 CHANNELS—145·00, 145·50, 145·55, 145·125/725, 145·150/750, 145·175/775 (save £23 in crystals alone) for any pair not required deduct £1 from price £75.

Accessories include set of 10 ni-cad batteries £7.50 (save £2.50) Hod type battery charger £7.50 (save £7.50). Flexible helical whip, leather case, F to BNC adaptors. Burst unit. 70 cm. Multibeam now with 18.7 dB gain, £16.10.



#### FR-101

The receiver for the 70's

FR-101S (standard) ex stock £245

FR-101D (de luxe) ex stock £330

FR-101DL (digital) **£330** 

Write or call for details

### PRICE/STOCK LIST BACK IN PRINT SAE or PHONE FOR FREE COPY SECONDHAND AND SHOP SOILED LIST—Phone 04216-2785 for latest

S.M.C. TRAP DIPOLES (Carriage paid) Trap dipole 10-80m £16-85	Type HP (I kW pep) £18-75	Type P Portable 419-50
MICROWAVE[MODULES (All 28-30 MHz I 70 MHz Converter £15-20 144 MHz Converter £15-20	IF others to order) (P. and P. 30p) 432 MHz Converter £18+10 1296 MHz Converter £24+00	144 Pre Amp 2 outputs £9-00 144 MHz Converter with LO out, £16-30
	with Amp £17-20 401B—Hand-Low Z.	£7-20 201—Hand Hi Z £6-00
MOSLEY TRI BAND (10-15-20m.) BEAMS ( TA33 Jnr. E 3 ele. 200W RMS £45-90 TA32 Jn	(Carriage £1-75) r. E 2 ele. 300W AM _£32+00	W PIP £60-00 Mustang 2 ele. KW AM £48-00

PLEASE NOTE — THESE PRICES DO NOT INCLUDE VAT (8%)

ACCESS BARCLAY

Terms c.w.o. or just phone with credit card number or same day despatch of ex stock items.

Our HP facilities now include instant clearance for holders of a current (U.K.) callsign.

TRICITY

# ENMMUNICATIONS LTD.



#### ANTENNAS, TOWERS, MASTS, ROTATORS, COAX

#### **TELOMASTS**

£50ft.-25-00 50ft.--£49-00

**HAMTOWERS** 

Galvanised lattice 10ft. sections 30ft, height with climbing steps on poe face. From: £990-50

#### **VERSATOWERS**

Tiltover, Telescopic, post mounted ex-stock. The tilting action allows ease of maintenance and changes of antennas. The relatively low weight allows ease of installation.

#### **ALIMASTS**

A/Alloy Telescopic 1-5, 2, 3 metre sections, 6-21 metres from £11-60; 6m, to £38-00, 21m,

#### THE COMPLETE RANGE OF JAYBEAM (AND MORE!) (Carriage extra)

OMNI-DIRECTIONAL YAGI'S									
HO/2M	Halo head only	-3dB	60 ahm	£1 · 85	5Y/2M	5 element Yagi	7-8dB	60 ohm	£4-30
HM/2M UGP/2M	Halo with mast Ground plane	-3dB 0dB	60 ohm 60 ohm	£2·20 £4·15	8Y2M 10Y/2M	6 element Yagi 8 element long Yagi	10dB 13dB	60 ohm 50 or 75 ohm	£5.60 £11.00
XD/2M	Crossed dipoles	-3dB	60 ohm	45-15	14Y/2M	14 element long Yagi		50 or 75 ohm	£14-00
CIRCULAI					SLOT-FED				
XD/2M	Crossed dipoles	0dB	60 ahm	65-75	DS/2M	5 over 5	10-3dB	50 or 75 ohm	£7 · 92
5XY/2M	5 element crossed	7-8dB	50 or 75 ohm	£8-20	D8/2M	8 over 8	12-6dB	50 or 75 ohm	€10-50
8XY/2M LLXY/2M	8 element crossed	10dB	50 or 75 ohm	£10·20	PARABEA	м			
	10 element crossed	13dB	50 or 75 ohm	£14-10	PBM 14/2M	14 element parabeam	15-2dB	50 or 75 ohm	£16-90
4 METRES			1	4	70 CENTIF	4ETRES			
4Y/4M	4 element	7dB	50 ohm	£6-80	D8/70	8 over 8	12-6dB	50 ohm	£9.00
BEARING:					PBM18/70	18 element parabeam	16-5dB	50 ohm	410-90
RZ100	Alignment bearing			£7-60	MBM46/70	46 ele Multibeam	17-3dB	60 ohm	£12-10

ALL PHASING AND MATCHING HARNESSES AVAILABLE

#### ANTENNAS FROM HY-GAIN (carriage paid)

*****	THE PERSON AND PROPERTY OF THE PERSON AND PROPERTY OF THE PERSON AND PERSON A	alc)	
Hy Tower, 10-80m, Self supporting tower		LA 1 Lightning arrestor LA 2 Lightning arrestor 12RMQ Roof mounting kit 14RMQ, Roof mounting kit	£3.00 £11.00 £13.00 £139.00 £9.50
tower £132-00 189. 10-80m. Vertical self supporting £15-50 124VQ, 10-20m. Vertical self supporting £20-00 144VQ, 10-40m. Vertical self supporting £29-50 LC80Q Loading coil for AVQ, 80m £9-30 18AVT/VB 10-80m. Vertical £42-50 TH6DXX 10-20m. 6 element beam £117-00	Hy Quad 10-20m. 2 element 40m £90-00 DB10-15A 10 and 15m. 3 element beam £69-00 DB24B, 3 element 20m. 2 element 40m. £129-00 402BA, 40m. 2 element £110-00 204BA 20m 4 element beam £96-00 203BA 20m. 3 element beam £87-00	LA 1 Lightning arrestor  LA 2 Lightning arrestor  12RMQ Roof mounting kit  14RMQ, Roof mounting kit  400 Rotor  BN86 Balun	£17-50 £3-00 £11-00 £13-00 £139-00 £9-50


#### ROTATORS: EX-STOCK FAST DELIVERY



Carriage (B.R.S.) Free. Securicor delivery 60p Ex.

AR30 for Stereo FM TV and small VHF ... £25-00 ... ... AR40 for Medium VHF arrays. Small HF ... £30-00 CD44 Arrays up to 2½ sq. ft. of wind area £60-00 Hamm II Arrays up to 74 sq. ft. of wind area £90.00

Control Cable 5 core (ex-stock) at 18 p/m THE NEW CONTROL UNIT FOR Control Cable 8 core (ex-stock) at 26p/m



THE NEW SILENT CONTROL UNIT FOR THE AR30 and AR40

THE CD44 AND HAM 2

K.W. EQUIPMENT (Carriage extra) KW103 SWR/PWR meter ... £16.00 KW107 (KW103 + EZ + Load + Switch) ... £68.00

G W HIPS The British Mobile HF Antennas Range (Carriage 75p)
This This Till Tool 15, 20 ... £12-30 LF40m, LF80m or LF160m £4-10
Multimobile "71." 10, 15, 20 £14-30 MINO, MM30 or MM160 £4-10

 VHF/UHF Mobile Antennas (Carriage 75p)

 VBSU § Wave 432 MHz £5-00
 Magnetic Base Mount
 ... £7-50

 Tol. 70 § Wave 70 MHz ... £3-00
 Trunk Lip Mount
 ... £5-10

KW108 Monitorscope ... £85-00 KW109 QRO A.T.U. ... £78-00

R.F. CABLES (Carriage up to 20m. 40p, over 50p less for lighter cables) 50 ohm RGBU/UR67 33p/m 75 ohm UR39 25p/m 75 ohm Economy 10p/m

Flexiwhip, 10m, with base £9-50 Basemounts ... £1-85

KW160 Topband ATU ... £18-00 KW EZ match 10/80m. ATU ... ... £22-00

75 ohm Flat twin T.O.S. 300 ohm Ribbon 6p/m

75 ohm BICC 2378 22p/m 50 ohm UR43/UR76 15p/m

COAX PLUGS (P and P extra) PL259 42p Reducers 12p PL259A 54p

UHF Angle 90p

S0239 33p

VHF back to back 66p

8NC plugs 42p N plugs 82p

F15, F20, F40, F80 or F160m 44-25 Telescopic Whips for Coils 41-10

Note deduct 50p from price of aerial if standard base not required

Dummy Load 75/50 ohm £12-00 Antenna switch 3-way ... £6-00

Formerly trading as South Midlands Construction Ltd. and Western Electronics (U.K.) Ltd. OSBORNE ROAD, TOTTON, SOUTHAMPTON SO44DN, Tel.: TOTTON (84216) 4930 or 2785

A MEMBER OF THE ARRA Agent : Brian G3ZUL, Droitwich (09057 4510) Hours of business: 9-5,30 9-12,30 Sat. CABLE : "AERIAL SOUTHAMPTON"



### TRIO FOR HF



#### **TS900**

Top of the line. 300W p.e.p. 0-1 µV sensitivity. All modes including RTTY. Vox, max, PTT. The rig with everything.

£480 (VAT exc.)

Optional remote VFO 900 available.


#### TS520

The go-anywhere rig. AC mains or 12v. operation built-in. Speech compression built-in. Marker built-in. Vox built-in. Superb RX performance and unbeatable transmit voice quality.

#### £290 (VAT exc.)

Optional remote VFO 520 and speaker SP 520 available.





#### **QR666**

New general coverage receiver. 3 way power supply. AC mains, 12v. external supply or built-in batteries. 170 kHz-30 MHz coverage. Product detector. 2 position selectivity.

#### £130 (VAT exc.)

Optional broadcast FM unit and marker unit available.

#### LOWE 2 METRE MONITOR RECEIVER REC-1420C

Here is a simple, low cost F.M. monitor receiver which monitors up to six channels and has an excellent performance/price ratio. Ideal for mobile use and when fitted with popular F.M. frequencies along with a repeater or two ensures that it is in the midst of any F.M. activity.

No necessity for a bulky and costly tunable 1.F.—no fiddling around when driving—just scan the channels and if there is much F.M. activity you are sure of hearing it. Being F.M., ignition etc. suppression is not essential, and thus makes it the ideal mode for mobile. It's diminutive size (4ins. W x  $2\frac{1}{2}$ ins. H x 8ins. D) and weight ( $2\frac{1}{2}$ lbs) make it a snip for portable. In fact it is the one receiver that is cheap enough for everyone to carry around anywhere.

R.F. STAGE REQUIRES 12 to 15v. D.C. 6 CHANNEL CAPABILITY 4 1.F. STAGES DOUBLE CONVERSION EXCELENT SQUELCH

EXCELLENT SQUELCH
PRICE (Less crystals) £19-95 plus VAT

145-525

145-725

145-500 calling 145-750 Repeaters 145-525 channels 145-775

145-550

CRYSTALS 145-000 Popular

£1.50 each plus VAT

ALL IN PRICE, FITTED SIX CHANNELS, £31-26 INC. VAT & POSTAGE



### TRIO FOR VHF

#### **TS700** Specification

FREQUENCY RANGE MODES VFO COVERAGE CRYSTAL OUTPUT POWER OUTPUT ANTENNA IMPEDANCE CARRIER SUPPRESSION SIDEBAND SUPPRESSION SPURIOUS RADIATION DEVIATION REPEATER TONE

SENSITIVITY
IMAGE REJECTION
IF REJECTION
IF SHAPE FACTOR AE OUTPLIT STABILITY

REPEATER SHIFT

CALIBRATOR DIAL READOUT

NOISE BLANKER

ALC INPUT

144-146 MHz usb, Isb, cw. am, Im 144-145 and 145-146 MHz 22 Channel capability IOW minimum 50 ohms 50dB Greater than 40dB Greater than 40dB
Better than—60dB down in all modes
± 10 kHz or ± 3 kHz
1750—Hz Tuning Fork Oscillator
10.7 MHz for ssb, am, cw, single Conversion
10.7 MHz and 455 kHz for fm, double 10-7 MHz and 455 KHz for im, gouble Conversion 0.5V for 10dB 5 +N/N Greater than 60dB Greater than 60dB Greater than 60dB Modes Better than 21 all modes Greater than 22V into 8 ohms Better than 20MZ in any 30 min. period after warm-up Standard 600 kHz transmit downshift

provided Bullt-in I MHz Calibration points To better than I kHz all modes 4 kHz shift of receiver with respect to transmit frequency Advanced circuitry noise blanker for noise

free mobile or fixed operation
Socket provided for ALC input from linear
Socket provided for switching external linear



CONSUMPTION DIMENSIONS (mm) WEIGHT

POWER REQUIREMENTS 120/240v. 50/60Hz AC; 12-16v. DC negative Receive 45 watts AC; 800 ma DC Transmit 95 watts AC; 4A DC 278 wide x 124 hlgh x 320 deep 11kg 24-2 lb

Price £300 (VAT exc.)



#### TR7200G 2m Mobile Transceiver

22 Switch selected transmitting and receiving frequencies in the 2m. FM band between 144MHz and 146 MHz, five of which are factory-equipped with TX and RX crystals. Illuminated channel Indication.

Channels Fitted 145-50 Simplex 145-15/75 Duplex 145-55 Simplex 145-15/75 Duplex Price £125 (VAT exc.)



#### **TR2200G**

The world's most popular 2 metre handy transceiver now comes complete with tuning fork controlled repeater access tone and facilities for 12 channels. With the advent of repeater operation in this country, it is now possible to work long distances with low power equipment and the sudden popularity of portable 2 metre equipment testifies to this fact. The TRIO TR200G is a high performance transceiver with features not found in other rigs. Supplied with 3 channels fitted:

145-50 Simplex 145:55 Simplex 145:1775 Duplex Most other 1.A.R.U. channels available.

Price £80 (VAT exc.)

#### REMEMBER IC210 STILL AVAILABLE AT £200 (VAT EXC.)

2 METRE FULLY TUNABLE

PHASE LOCK VFO

AC/12v. OPERATION

**HEAD OFFICE** 

119 Cavendish Road, Matlock, Derbyshire, Tel. 2817 or 2430 (9 a.m. - 9 p.m.) Telex 377482 (any time)

**BRANCH OFFICES** 

Goring Road, Steyning, Sussex. Tel. Steyning 814466 Soho House, 362-4 Soho Road, Handsworth, Birmingham. Tel. 021-554 0708

**AGENTS** 

Alan GW3YSA, 35 Pen-Y-Waun, Efail Isaf, Nr. Pontypridd. Tel. Newton Llantwit 3809 John G3JYG, 16 Harvard Road, Ringmer, Lewes, Sussex. Tel. Ringmer 812071 Sim GM3SAN, 19 Ellismuir Road, Baillieston, Nr. Glasgow. Tel. 041-771 0364

OPEN 9.00 — 5.30 TUESDAY TO SATURDAY INCLUSIVE

73 from BILL G3UBO/VE8DP, ALAN G3MME, JOHN G3PCY/5N2AAC, IAN G3ZYC

### BELCOM LA106 2m Linear Amplifier

A reasonably priced, compact, high performance linear for 2m. SSB/FMCW operation. 10W of drive for more than 200W input gives your signal the extra kick to get it out of the noise. Built-in receive preamplifier with adjustable rf gain and using helical filters for extra selectivity and reduced intermed, from out of band signals. Built-in regulated 13v. 2-5A power supply for Liner 2 or any similar drive unit.

Frequency range: Modes :

144\_146 MHz SSB, FM, CW

Input power:

200W p.e.p.

1000 Drive power:

Receiver preamplifier adjustable gain up to 10 d8

Accessory supply: 13vA 2·5 regulated Power supply:

240v 50 Hz 315 x 148 x 280

Dimensions (mms)

Price :

12 kgs £165 plus v.a.t. MADE SPECIALLY BY NIHON DENGYO FOR THEIR LINER 2



### SSB 144MHz MOBILE **TRANSCEIVER**

### Liner 2



The brilliantly conceived and designed Liner 2 has revolutionised 2m. sideband and is responsible for the enormous increase in activity. It combines the advantages of switched channels with direct frequency readout (e.g. Channel 20 is 145-20 MHz) with the ability to tune between channels with the VXO. In addition the provision of R.l.T. which enables the Rx to be tuned to a kHz or two either side of the Tx frequency is a useful feature. The VXO gives, as one would expact, crystal stability which, coupled with an extremely effective noise blanker makes mobile operation a delight without detracting from its use (with an AC p.s.u.) as a base station,

Most important is the surprisingly low level of spurious emissions which sets a new standard. This low level is achieved by very careful design and alignment and owners are most strongly urged not to attempt alignment without a laboratory spectrum analyser.

For the first time, here is a completely solid state, fully tunable 2m. SSB rig which an electronically protected PA at a reasonable price which truly performs with the utmost reliability.

Price: Including microphone and bracket, spare DC power lead, mobile amount, spare dial lamp and fuse, £145 plus VAT.

SEND 20p FOR OUR COMPREHENSIVE CATALOGUE

PRICE LIST — FE	BRUARY 1975
Carriage Callers	Carriage Callers
Paid Only	Paid Only
Weir 2m. Mosfet Converter, 28 MHz I.F £15-20 £15-00	D8/2M 8 over 8 slot fed Yagi with 1" boom £13-65 £11-35 PMH/2C* 2 way phasing harness for circular
	polarisation* £3.62 £3.00
MICROWAVE MODULES EQUIPMENT	SVMK/2M* Mounting kit for vertical polarisation  for 2 slot fed Yagis* £2.70* £2.20
MMC144/28 LO £17-93 £17-80	tor 2 stoc ted ragin
MMC70/28 £16-72 £16-60 MMC432/28 £19-91 £19-80	ADJZIT Crossed dipotes
1110102/2011	OGT/211 Ompole and ground plane in
	PHM2/2M* 2 way phasing harness for 2 aerials* £4-78 £4-27 PMH4/2M* 4 way phasing harness for 4 aerials* £10-52 £9-88
	70cms, "J" BEAMS
111010101111	D8/70 8 over 8 slot fed Yagi with \( \frac{1}{2} \) boom \( \frac{11.92}{1.92} \) \( \frac{49.72}{2.93} \)
407 70 407 30	MBM46/70 46 element multibeam £15-27 £13-07
MMV1296 £27-30 £27-35	2M MOBILE WHIPS
	"J" BEAM 5/8 vertical swivel mount £8-64 £6-48
ROTATORS	G-WHIPS
CDR AR 22 Light duty for VHF Beams £30-78 £29-70	Tri-bander 20, 15, and 10m £15-44 £13-28
AR 40 Solid State Control Box £33-48 £32-40	Multimobile 20, 15, and 10m £17-60 £15-45
The first bully house.	160, 80, or 40m. coils for the above, each* £4.75* £4.43
CD 44 Improved version of TR 44 £65.88 £64.80	Top whip section for the above £1-45° £1-19
Ham-2 Improved version of rugged Ham-M £98-28 £97-20	Base mount for all G-Whips* £2.00° £1.78
	H.F. BEAMS
VALVES	Hy-Gain TH3 inc. 20, 15 and 10m, 3 element £67-20 £65-04
For the very common valves, it pays to shop at one of the large London importers who buy in such enormous quantities that they	Hy-Gain TH3 Mk, 3 20, 15 and 10m, 3 element £97-75 £95-59
can sell retail at a lower price than we can buy wholesale. We do,	Hy-Gain TH6 20, 15 and 10m. 6 element£126-36 £124-20
however, maintain stocks of the more unusual valves which are	
used in the equipment we sell, and which you may find some	
difficulty in obtaining.  Carriage Callers	VERTICALS  Hy-Gain 12AVO 20, 15 and 10m, £22.00 £20.00
Paid Only	117 00111 12111 0 1111
6AH6, 6BZ6, 6CB6A, 6CL6, 6U8A, 6EW6, 6EH7,	
00110, 120171	11/ 00111
0000	ASHI Echo 8G 40, 20, 15, and 10m £22-00 £20-00
01700, 32001 6801	ANTENNA ACCESSORIES
6LQ6 matched pairs £5-50 £5-25	Please note that the carriage paid price assumes parcel post.
	Coaxial cable 50 ohms type UR43 per metre •16 •15
CRYSTALS	Coaxial cable 50 ohms type UR67 per metre ·40 ·38
Popular channels for Yaesu, Inoue, FDK, Trio and many other FM	Coaxial cable 50 ohms type RG-8/U per metre ·45 ·43
transceivers.	Twin feeder either 300 or 75 ohms per metre •06 •05
Simplex channels S20, S21, S22, S23 and S24.  Repeater channels R3, R4, R5, R6, R7 plus other channels as they	Rotator cable 8 core for TR44 or Ham-M per metre -35 -33
come into use.	Rotator cable S core for AR40 per metere20 -19
A 'phone call will confirm current stock position.	Rotator cable 4 core heavy duty per metre ·22 ·20
Price £2-50 per crystal, £4-50 per pair.	Rotator cable 12 core fleary out, per finest
THE ABOVE PRICES INCLUDE VAT.	PL257 plugs
TERMS: CASH OR CHEQUE WITH ORDER (sorry we do not	SOZ39 matching sockets
have facilities for credit accounts).	Keduter to strew into 1 2237 biogs
In the event that we are temporarily out of stock of any	2.44.V. Diecel Valletti Lic-Lip com
item, your money will be refunded in full immediately.	
FULL MONEY BACK GUARANTEE ON UNSATIS-	Hy-Gain dipole tellitle histiator of town test in
FACTORY ITEMS.	Morse Keys £5-25 £4-75  Katsumi Keyers EK105D (DC) £15-70 £15-40
	Katsumi Kejers Ekroso (50)
ANTENNAS	Katsumi Keyers EK108D (DC) £30-00 £29-60 Katsumi Keyers EK108A (AC) £33-40 £33-00
Carriage Callers	C.W. Practice Oscillators £2.95 £2.75
Paid Only	Low Impedance Padded Headsets £3-50 £3-30
2m. "J" BEAMS 50 ohms only. 5/2M 5 element Yagi with 1" boom £6-84 £4-64	Teisco DMS01 Hand Mike with P.T.T £6.00 £5.80
S/211	Trio Dual Impedance Table Mike £19-44 £19-10
	THE Dust impossible ratio time
IOY/2M 10 element Yagi with 1½" boom £14-08 £11-88 PBM14/2M 14 element parabeam with 1½" boom £20-46 £18-26	
5XY/2M 5 ele. crossed Yagi with 1½" boom £11.06 £8.86	FILTERS
8XY/2M 8 ele. crossed Yagi with 1½" boom £13-22 £11-02	9.0 MHz Crystal filters complete with both carrier crystals.
10XY/2M 10 ele, crossed Yagi with 11" boom £17.43 £15.23	S.E.I. QC1246AX S.S.B. filter £20-40 £20-25
D5/2M 5 over S slot fed Yagi with I" boom £10-75 £8-55	SEIWA YF90F S.S.B. filter £16-50 £16-30

### Wind, frost or rain— MOSLEY is the name WE ARE THE ANTENNA **PEOPLE**

**TOWERS ROTATORS** COAX **ROPES &** LINES

BASIC PRICES. ADD VAT

#### SOME ANTENNAS

MONO-BAND	ERS		
A-310	3 Elements, 10 metres		£30.00
A-315	3 Elements, 15 metres		£34-00
Classic-203-C	3 Elements, 20 metres	***	€85 - 00
A-92-S	9 Elements, 2 metres		£14-00
DI-10	Ground Plane, 10 metres		€24-00
D1-2	Ground Plane, 2 metres		£9.00
MCQ-20	20 metre Quad		455.00
DUAL - BAND	ERS		
Elan	3 Elements, 10 and 15 metres		£38-00
Elan	2 Elements, 10 and 15 metres		€28.00
TD-2	Trap Dipole, 40 and 80 metres		€18-00
TCD-2	***		£18.50

Send for HANDBOOK containing full details of Antennas and other technical information. 33 pages 25p. Refundable upon purchase of Antenna.

Mustang Mk 2 3 Elements, 10, 15 and 20 metres 2 Elements, 10, 15 and 20 metres Mustang Mk 2 £48.00 TA-33 Jr. TA-33 Jr. TA-32 Jr. TA-31 Jr. Classic-36 V-3 Jr. MCQ-3B El-Toro Vertical, 20, 40 and 80 metres **QUAD - BANDERS** Atlas SWL Antennas SWL-7 Trap Vertical, 10, 15, 20 and 40 metres Dipole, 11, 13, 16, 19, 25, 31 and 49 metres £14-00 Dipole, 10, 15, 20, 40 and 80 metres... £14-00 RD-5

All antennas available ex works carriage and insurance extra Administrative Address only

£7 - 34

40 Valley Road, New Costessey, Norwich, Norfolk NR5 0BD, England

#### - YAESU SWAN - MINI-PRODUCTS - JAYBEAM

FAST MAIL ORDER SERVICE FROM OUR NEW P SIMPLY PICK UP THE TELEPHONE AND QUOTE YOUR BARCLAYCARD OR A

	- F	HOME	AND WOOTE TOOK BAKCLAT
MFJ PRODUCTS (USA)			JAYBEAMS VHF ANTENNAS
		£13-95	4 Metres
		£14-58	
		(21-06	4 element yagi
	• • •		
UNF IA-TOM, E12-42 matching Vio		£12.42	
		411-50	2 Metres (50 or 75 ohm)
CWF3 Module		€5.00	SY/2M yagi £4-64 8Y/2M ya
			10Y/2M yagi £11-88 5XY/2M
MINI-PRODUCTS "Mini-Beams"			8XY/2M crossed
		€54-00	crossed £11-03 10XY/2M
		642-12	D5/2M slot £8-56 crossed
		624-30	UGP/2M G D8/2M si
	• • •	627.00	
NNS Netlector Kit for 824	• • •	E27.00	
			HO/2M halo £2-00 dipole
MICROWAVE MODULES			PBM 14/2M £18-25 HM/2M h
New 1 70 cm, transverter		£67 · 00	
		£16.42	
		619.55	70 Cms.
3-		69.72	D8/70 cm. slot £9-72 PBM18/70
1206 20 20	•••		MBM46/70 cm. £13-07 MBM69/7
1276 converter 28-30		€25.92	12XY/70cm, £18-04
2m. converter 28-30   16 MHz o/p	•••	£17.60	Send S.A.E. for full range
4m. converter 28–28-7		£16-42	3000 335.E. (01 (01) 100)
SOLID STATE MODULES			ROTATORS
4m. or 2m. Europa transverter		£88 · 00	AR30 £27-00 : AR40 £32-40 : CI
		£74.00	Stolle 2010 £33-48 : Stolle 20
2- 2 4/4 4/20 20		£16-20	3cone 2010 E33-48; Stone 20
70 144 16		£16-20	S core cable 18p per yard,
2 (0 72 042	• • •		
	* * *	65-94	
70 cm, pre amplifier			MOBILE ANTENNAS
			G-Whips tribander 10-15-20
SHURE MICS (note our low prices!)			Multiwhip basic 10m
		£13.95	Basemount £2.00 Extra coi
			Antenna Specialists vhf antennas :-
SPEECH PROCESSORS			4m. z wave £3-94 2m. ± wa
New Technical Associates model		£22 - 68	2m. 5/8 wave £8-65 De luxe ?
		€45.00	5/8 v
Manager Co. (c) B. H. B.			
sin (the holls hoyce)	• • •		Jayoeam 3/8 wave whip

2 Metres (50 or 75 ohm) 5 Y/2M yagi
70 Cms. D8/70 cm. slot £9-72 MBM46/70 cm. £13-07 MBM68/70 cm. £11-77 MBM68/70 cm. £17-39 12XY/70cm. £18-04 Send S.A.E. for full range.
ROTATORS AR30 £27-00; AR40 £32-40; CD44 £64-80; Stolle 2010 £33-48; Stolle 2030; £37-80. S core cable 18p per yard.
MOBILE ANTENNAS G-Whips tribander 10-15-20
Jaybeam 5/8 wave whip £7-50

REMISES
CCESS NoDESPATCH SAME DAY I
YAESU
QR666 receiver 160 to 10 metres plus general coverage. 230v. AC or 12v. DC £140-00
ATLAS 180 transceiver £275-40
SWAN (ex VAT)   700 cw transceiver plus psu
2m. SSB Liner 2 transceiver
STATION ACCESSORIES  Headphones 8-ohm £2-95  SWR metres 160 to 2m £6-20  SWR meter/power meter, dual meters  160 to 2m £11-50  50 ohm coax 17p yd.; 75 ohm UHF 14p yd.;  300 ohm feeder 8p yd.; insulators 12p; High power Wightraps £4-60 pair; PL259 plugs 42p;  Belling Lee 12p.
HP3A TV interference filter £2-16 1} inch ferrite rings 23p each NI-CAD BATTERIES HP2 £3-20; HP11 £2-20; HP7 £1-30

S.A.E. WITH ALL ENQUIRIES PLEASE ACCESS HIRE PURCHASE BARCLAYCARD HOCKLEY AUDIO CENTRE

, PRICESTINCLUDE\_VAT

Early closing WEDNESDAY


TRADE-IN-

HOCKLEY

Tel.: 03-704 6835

### STEPHENS-JAMES

#### G3LRB - G3MCN



#### ARAC MOSFET RECEIVER

#### **ATAL 228**

<b>STEPHENS</b>	-JAMES	G3LRB - G3MCN
70 PRIORY ROAD, LIV		THE NORTH WEST'S DING STOCKISTS OF AMATEUR RADIO EQUIPMENT
AF CAIN AMI-SQ RF GAIN	STRY ATT AM FM	ARAC MOSFET RECEIVER  28 - 30 MHz 144 - 146 MHz AM FM SSB  12v. DC operation. Built in speaker. IuV for 10 dB S/N. Output 1.5 watt 8 ohm PRICE £87.30
	ANTENNA ROTATORS AR2ZR (Post 65p) £29-70	ATAL 228  Solid State 8 watt AM/FM Transmitter PRICE £123 Delivery April  HY-GAIN ANTENNA RANGE 12AVO [0-15-20m Vertical £31-91 14AVT/WB 10 to 40m. Vertical £31-91
FT20  Transceiver	AR30 (Post 65p) £27-00 AR40 (Post 75p) £47-01 CD44 (Post 75p) £64-80 Ham H (Post 2010) £13-48 Stolle Automatic 2010 £13-48 Stolle Multimatic £17-80 BARLOW WADLEY XCR-30MK2 Solid state Receiver £125-00 TR801 CM Tuner £17-15 SPACEMARK SPACEMARK S.T.V. Monitor £140-40	14AVT/WB   0 to 40m. Vertical   £31-91     18AVT/WB   0 to 80m. Vertical   £45-66     N86 Balun
MICROPHONES (post free) Yaesu 844 Desk Microphones £16-12 Yaesu 846 Hand Microphone £6-30 Shure 201 Hand Microphone £6-00 Shure 444 Desk Microphone £16-00 Shure 444T Desk Microphone £16-50 Electro Voice 729SR Desk Microphone £13-50 JAYBEAM Send large 5AE for latest catalogue and price list of beams, clamps, masts, etc. 2 metres. 4 metres.	SWAN   700CX Transceiver	ATLAS 180 watt PEP Solid State Broad Band Transceiver. 20-40-80-160M. 12v. DC operation
KW ELECT HONICS           KW 2000E Transceiver         £373-68           KW202 Receiver         £214-38           KW204 Transmitter         £273-78           KW Linear Amplifier         £198-18           KW 107 Matching Unit         £74-31           KW 109 Matching Unit         £85-10           KW 108 Monitorscope         £95-04           KW 160m. Antenna Match         £20-05           KW E-2 80-10 metres         £24-41           KW103 SWR/Power Meter         £17-72           KW Balun         £3-46           KW Antenna Switch         £6-70	ACCESSORIES Twin Meter SWR Bridge (20p) £11-20 Single Meter SWR Bridge (20p) £6-60 Single meter SWR Bridge (20p) £6-00 Jin. Ceramic Insulators 28p	ECOND-HAND EQUIPMENT
Instant HP and Credit facilities available. Full after sales service. All our prices include VAT. We urgently need good second-hand equipment. Spot cash paid. Send details and price required. Collections and deliveries can be made in some areas. Postage extra. Delivery cost by arrangement on larger items. All items in stock despatched same day as order received.	Members of the Amateur Radio Retailers Associa- tion.  Shop Hours: 9.30 a.m. till I p.m. 2.15 p.m. till 6 p.m. Half day Wednesday	S.A.E. is appreciated with all general enquiries. Three months guarantee on secondhand equipment. If you have equipment for sale and wan good price, we will sell it for you on commission.

7.....

### AMATEUR ELECTRONICS UK

OFFICIALLY APPOINTED DISTRIBUTOR

CLOSE LIAISON WITH YAESU INTO BIRMINGHAM AIRPORT HOWEVER. THE DEMAND

for



High Power Base Station FT-401B \*



#### 560 Watt 80 thru 10 Meter Transceiver

YAESU's years of experience in the amateur radio field is exemplified in the FT-401B.

- Built-in 110/117/200/220/234v. AC power supply. 560 Watts PEP SSB, 430 Watts CW and 90 Watts AM (Slightly Lower on 10 meter).
- Automatic break-in CW operation with sidetone
- Selectable 25 kHz and 100 kHz calibrator
- ±5 kHz receiver clarifier Built-in WWV/JJY reception.
- Built-in Noise Blanker, threshold adjustable, for effective DX operation.

This is a professionally engineered transceiver for the uncompromising radio amateur.

- \* Six pole, passive IF crystal filter with 1-6: I shape factor for optimum SSB audio quality.
- Stable, solid state linear tuning VFO with I kHz readout and velvet-smooth, zero backlash, planetary gear tuning. All mode operation—SSB, CW and AM.
- Built-in final amplifier cooling fan.
- Complete line of compatible accessories for flexible station

### DON'T SETTLE FOR SECOND-BEST,

#### **FULL DEMONSTRATION FACILITIES**

A COUPLE OF STAMPS (WE'LL PROVIDE THE ENVELOPE) WILL BRING YOU DETAILS OF ANY ITEM—PLEASE STATE SPECIFIC EQUIPMENT IN WHICH YOU ARE INTERESTED

ALSO AVAILABLE FROM OUR ACCREDITED STOCKISTS

RADIO SHACK LTD. 188 Broadhurst Gardens LONDON, NW6 3AY 01-624 7174

STEPHENS - JAMES LTD. 70 Priory Road Anfield LIVERPOOL, L4 2RZ 051-263 7829

## 508-514 ALUM ROCK ROAD BIRMINGHAM 8

021-327 1497



# ENSURES REGULAR CONSIGNMENTS EVERY MONTH-PLEASE REMEMBER, ALWAYS VERY HIGH!

Low Cost Base Station FT-200



FULL YAESU WARRANTY SERVICE

The best value-for-money rig on the market without doubt. 240w. PEP input and a specification leaving nothing to be desired.

### The Deluxe FT-101B

For the man who must have the Best — here we show it with the FVI01B matching VFO





### YAESU MUSEN LEADS THE REST!

PART EXCHANGES WELCOMED. EXCELLENT ON-THE-SPOT CREDIT TERMS.

IF YOU WOULD LIKE THE **FULL** YAESU MUSEN CATALOGUE SEE OUR OTHER ADVERTISEMENT IN THIS MAGAZINE.

J. & A. TWEEDY LTD.
79 Chatsworth Road
Chesterfield
DERBYSHIRE
0246 34982

TAURUS ELECTRICAL SERVICES 26-28 Nottingham Road LOUGHBOROUGH 05093 5131 THE AMATEUR
RADIO SHOP, G4MH
13 Chapel Hill
HUDDERSFIELD
0484 20774

### SOLID STATE MODULES

#### 63 WOODHEAD ROAD, SOLID, LOCKWOOD **HUDDERSFIELD. HD4 6ER**

Telephone: 0484-23991

Manufacturers of V.H.F. and U.H.F. Receive and Transmit Converters and Pre-amplifiers for the Amateur and Professional

MEMBER OF THE A.R.R.A.



#### EUROPA B 10 METRE TO 2 METRE (OR 4 METRE) RECEIVE AND TRANSMIT CONVERTER—EX STOCK

If you have any doubts about the Europa please read the equipment review in the January 1975 Radio Communication.

We have now introduced the Europa B. The improvements include :-

- \* New front panel design.
- \* ROUND knobs "at last."
- \* Internal aerial change over relay.
- \* SO259 aerial socket, so you can fit thick co-ax.
- \* 10 times more accurate frequency and more stable oscillator crystal.
- \* No increase in price!

The Europa makes sense! For the cost of the Europa and a 28-30 MHz transceiver or transmitter-receiver combination you get :-

- \* Coverage of the HF bands with your HF gear.
- \* Highest 2 metre transmit power available. Up to 200W input. Adequate for reliable Oscar communication.
- \* Highest receive sensitivity available, 2dB noise figure.
- \* Extremely high stability and clean output spectrum.
- \* Very well established, constructed and attractive appearance.
- \* Well established and highly reliable basic design.
- ★ 2 metre or 4 metre version—off the shelf,
- \* Low price: £88-00 complete, £74-00 less valves—valves required are 2 off QQVO3/10, 1 off QQVO6/40A. Additional 12-6v. transformer for use with 6-3v. AV heater Yaseu equipment (FT401, etc.) £3-24 or in a case to match the Europa £6-37.

#### 2 METRE OR 4 METRE DUAL GATE MOSFET CONVERTERS —EX STOCK

#### THE SENTINEL 2 OR 4 METRE CONVERTERS—ALL I.F's FROM STOCK

The highest performance and the most popular converters on the market:

- \* Noise figure-2dB. Gain-30dB.
- ★ I.F's 2-4 MHz and 4-6 MHz double conversion for general coverage
- \* I.F. 28-30 MHz for amateur band receivers.
- ★ Other I,F's: 9-11 MHz, 14-16 MHz, 18-20 MHz, 24-26 MHz.
- # 4 metre I.F., 28-28-7 MHz.
- \* Size: 2½" × 3" × 1½" except the 2-4 MHz and 4-6 MHz I.F's which are 4" long. long.
- ★ Price only £16-20.

#### THE SENTINEL 2 METRE CONVERTER KIT, 28-30 MHz. EX STOCK

Very few "come-backs" on our kit, thus confirming the reliability and stability of the design.

The kit is supplied with the printed circuit board drilled and all coils mounted to make assembly so simple. All components, metalwork, nuts and bolts etc. supplied. Performance data is the same as our Sentinel and Sentinel X converters. Price: £11-00,

#### THE SENTINEL MF DUAL GATE MOSFET 2 METRE TO MEDIUM WAVE CONVERTER. EX STOCK

Receives 2 metres on a conventional MW BC receiver, very good used with a car radio. I.F. output of 0.5 MHz for 144.5 and 145.6 MHz in two switched bands. Size: 5" x 1\frac{3}{2}", front panel 4" deep. Price: \( \frac{420.25}{2} \).

#### SM70 70 CM. CONVERTER. EX STOCK

- ★ 1.F. output 144-146 MHz. Noise figure 3-5dB. Gain 30dB.
- ★ By using an I.F. of 2 metres we can produce this high performance unit for only £16-20.

#### EUROPA 70 CM. 28-30 MHz RECEIVE CONVERTER. EX

This completely new receive converter is called a Europa converter because it will plug into our Europa 70 cm. transmit converter, which will be available in a month or so. The oscillator chain in the converter will drive the Europa transmit converter.

- ★ The two FET RF stages are based on our already successful SM71 70 cm, pre-amplifier.
- \* The mixer also uses an FET.
- The oscillator chain starts with a 101 MHz crystal.
- \* Noise figure 3-5dB. Gain 30dB.
- \* Size: 21" x 4" x 11".
- \* Price of this extremely high performance unit, £20-52.

#### EUROPA 70 CM. TRANSMIT CONVERTER

Designed like our Europa 2 metre unit to have sufficient power for Satellite communication 70W input Hybrid design similar to the Europa B. Size: 6" x 6" front panel, 12" deep. Price: £43-20,

#### Join several 1000, other pre-amp users—PRE-AMPLIFIERS FOR 2 METRES & 70 CM. EX STOCK

Some other frequencies ex stock, e.g. satellite and marine band. Other frequencies on short delivery.

#### SENTINEL LOW NOISE FET PRE-AMPLIFIER. EX STOCK

- If you want the ultimate in 2 metres sensitivity :-
- \* Built in a box which matches our converters.
- Isolated supply lines make it compatible with any existing supply polarity.
- ★ Low noise figure—IdB. Gain—I8dB.
- \* High selectivity tuned circuits. Price £7-36.

#### THE PA 3 DUAL MOSFET PRE-AMPLIFIER. EX STOCK

- ★ Small (about one cubic inch) printed circuit board pre-amplifier developed to fit inside transceivers where it can be wired into the receiver aerial lead after che (or relay.
- ★ Low noise figure—2dB. Gain—18dB. Price: £5-94.

Other items (please note prices include VAT): 5wan-700 NEW £426, Atlas 180 NEW £470, FT101 Mk, II with 160 metres £270, FT101 Mk, II with 160 metres £270, FT101 Mk, II with N.B. etc. £290. Crystals: 15-5 MHz HC6U £2, 39-1 MHz £2, 38-666 MHz £2.

All the prices include VAT (8%) and British Isles delivery. We export goods daily so this is no problem. We can give same day C.O.D. service (650 limit). All our products carry a 12-month guarantee. If you have any doubts, ring or write for assistance.

We carry many popular converters and pre-amps for Satellite band etc., in stock, other frequencies on short delivery. G3MXG.



# Now there's Doram, you need never wait for electronic components.

#### 7-day service.

Buy the new Doram catalogue and you could have your components within 7 days of our receipt of your order.

If you don't, you'll have your money back and no questions asked.

What you won't get is a tedious wait. Which goes on. And on. And on. You know just where you are with Doram

#### Millions of components.

Doram is a brand-new deal for serious amateurs. It's a complete door-to-door components service operated by mail order.

You buy the Doram catalogue for 25p (that's a yearly reference book for the price of a pint) and then you order from it.

We're big enough to offer you stocks of millions of components on over 4,000 product lines.

And so confident of our service that if we can't supply the part you want within 7 days of receiving your order, we'll give you your money back.
Immediately.

#### No-quibble guarantee.

It's just about impossible to buy a defective part from us. Because our checking is so pains-taking.

But even if the unthinkable does happen-and you're unlucky-then we'll still make you happy quickly.

Because we offer a noquibble replacement part service.

And our guarantee is guaranteed by the fact that we belong to the biggest electronics distribution Group in Britain.

#### All branded goods.

All goods supplied are branded goods. Made by bigname manufacturers like RS, Mullard, SGS-ATES, Ferranti, Siemens etc. Doram brings the amateur the sort of service only professionals have enjoyed before.

So don't delay. Use the coupon. Send today for your first Doram catalogue. It can make your life a whole lot easier.

For 25p that can't be bad.can it?

I ENCLOSE 25p* PLEASE SEND ME THE NEW DORAM CATALOGUE.
Name. Address
Doram Electronics Limited, PO Box TR8, Wellington Road Industrial Estate, Wellington Bridge, Leeds LS12 2UF.
*This will be refunded on orders of £5 (less VAT) or more received by us before March 31st, 1975.
DOTAM SW/2/75



# NEW! TOP VALUE AND PERFORMANCE YAESU—YOUR ASSURANCE OF QUALITY—introduce THE FT-201 10-80m. AC/DC TRANSCEIVER



YAESU now brings you the newest addition to its growing family of solid state transceivers the FT201. Performance and portability are among the key features of this economical transceiver along with YAESU innovated modules to simplify servicing. The FT201 has features which you would expect to find only in units costing much more. £290 + VAT (Ex-stock)

#### FEATURES :

- ★ Built-in ac/dc psu
- ★ 260W p.e.p.
- \* I kHz readout
- # Effective noise blanker
- Break-in cw keying with sidetone
- ★ ±5 kHz receiver clarifier
- # Built-in www reception
- \* All mode operation for am, cw and ssb
- ★ Fast/slow/AGC
- \* Built-in cooling fan
- ★ Complete line of compatible accessories

Full details in our "Communications Equipment" Catalogue, 20p.

#### The superbly engineered FR-101 RECEIVER



- # 23 BANDS
- **★** 160m-2m
- ★ Plus general coverage
- \* SSB/FM/AM/CW
- ★ Digital readout option available later
- ★ Transceives with FL-101 Transmitter for 160-10m.
- ★ Operates with FT-I0IB Transceiver

\*D\* De-luxe model is complete \*S' Standard model is less certain bands and filters

FT-1015 ... £245 + VAT

FR-101D ... £330 + VAT

Full details of both the above models in our "Communications Equipment" Catalogue, 20p.

SPECIAL OFFERS! (Inc. VAT)
NEW! THE FL-101 TRANSMITTER 160-10m. EX-STOCK, £270

FT-401 500 W Transceiver £268.92 YC-355 35MHz Frequency £70.20

651

# ectronics (uk) ud

### TWO 2-METRE WINNERS.

#### THE STANDARD C146A

it's twice the power!

it's half the weight!

and about one third the size (of its competitors)

and



G6-144A 6 dB GAIN COLINEAR

. . the real performer

STANDARD

The Standard C146A is a 5 Channel 2 watt unit fitted with adjustable tone-burst for 1700 and 1750 Hz repeaters. The C5A Base Charger unit enables the C146A to be used as a main station and re-charges Ni-Cad batteries (set of 10 required).

#### 432 MHz

The C432 is a UHF 2W 5 Channel Hand transceiver with a full range of accessories as the CI46A. The C430 is a 10W 12 Channel as the Crook. The Crooks a low rich came size as the Crook. This is the first professional 70 cm. transceiver available and will enable you to get going on 70 cm. with the advantage of smaller antennas and greater band space.

#### Prices (Carriage paid, exc. VAT)

CV100, VFO for C826MB	. 627.00
CVII0, VFO for C140	£37.00
C140, 2m. Transceiver	. 698.00
C146A. 2m. Hand Transceiver	
5 channel	£74.00
C826MB 2m. Transceiver	£110.00
SY-200 Synthesizer	£79.00
C430. UHF Transceiver	. 6129.00
C432 UHF Hand Transceiver	
5 channel	. 193.00

ACCESSORIES		
C-12/230-5AE AC P C-12/230-6E AC		
C146A and C432		£3-00
Ni-cad Batteries, se		
2-205K remote spea	ker for all model	\$ £8.00
CAD external ante	nna coupler	£1.95
CSA Base charger unit for C146	£14.00	
CATOBE, Rubber		
flexible antenna	£2.75	
CMP08 External	-	
C146A and C432	68.00	
CPM02 Telephone		
4.1	422.00	

6 dB gain compared to | wave dipole MASTER GAINER

#### HUSTLER for REPEATER or ANY FIXED STATION OPERATION

The Hustler Master Gainer is specially The Huster master Gainer is specially designed for rugged mechanical performance and optimum gain achieved through two 5/8 wavelength radiators correctly phased in colinear configuration. Stated gain figure is conservative and maximum radiation is at the horizon i

#### ELECTRICAL.

6 dB gain over 1/2 wave dipole. Omni-directional radiation pattern. Maxi-mum radiation—at horizon, 50 ohm mum radiation—at horizon. 50 ohm feed impedance. Field adjustable—140–150 MHz. SWR at resonance—1-2:1 measured at antenna. Bandwidth —6 MHz for 2:1 or better SWR. Power—one kilowatt FM. Feed—Shunt with D.C. grounding. Radiator—5/8 wave lower section, 1/4 wave phasing, 5/8 wave upper section.

#### MECHANICAL

MECHANICAL

Vertical element—117" long, 1-12"
telescopic to 2" OD high strength
aluminium. Radials—four, 21" x 15"
OD aluminium rod, Connector—50-239,
Wind lead—26 pounds at 100 mph.
Wind sarvival—100 mph. Completely
self-supporting, Mounting—fits vertical
pipe up to 1-2" OD. Shlpping Wt.:
6.8 lbs. Price: £35-90

#### PRICES (exc. VAT)

G6-144A		£35.90
GGT-144	2.4.4	€25-00
CGT-144 is	the	mobile

for boot mounting.

models ... £23.00 C-12/230-2. AC Charger/Speaker £66.00 EXTENDED WESTERN ELECTRONICS SERVICE

We are pleased to announce the following part-time agents whom you will find will be most helpful in dealing with your enquiries during evenings and weekends., All will hold stocks of the popular items.

TONY BLACKMORE, GW3, ALAN CAMERON, GM30 PENARTH (0222) 702982 GM3OGJ,

ALLOA (02592) 4653 NORWICH, SWAINSTHORPE 365 (available daystime also) SOLIHULL, WARKS., 021-744 4438 TOM CHESSLEY, G4CHP, DAVID LACEY G8IYP.

CATALOGUE. We will be pleased to send you a copy of our COMMUNICATIONS EQUIPMENT catalogue (20p) or TOWERS, ANTENNAS and ROTORS catalogue (20p). No SAE required.

#### Western Electronics (UK) Ltd

Agent: G3PRR Chesham (02405) 4143

Hours of business: 9.15 - 5.15, 9 - 12.30 (Saturdays)

1-3 WEST PARK ROAD, SOUTHAMPTON

TELEPHONE: SOUTHAMPTON 27464

CABLES: WESTRONICS, SOUTHAMPTON

TELEX: 47388 WESTRONICS



### Radio Shack Ltd \*

London's Amateur Radio Stockists

Just around the corner from West Hampstead Underground Station

# BEST VALUE! The DRAKE TR-4C Transceiver



£349 · 92p

Inc. VAT, Power Supply and Speaker

The Drake TR-4C is a product of years of transceiver experience and design improvements. The resulting performance makes it one of the finest transceivers available. Its operating handiness is not only evident in circuit design, but also in packaging. Compact and lightweight, it is ideal for mobile use, portable excursions, and vacations. USB, LSB, CW or AM operation is at your finger tips with 300 watts P.E.P. of communications power.

#### **INCLUDED FEATURES:**

- 300 Watts PEP input on SSB, 260 watts input on CW.
- Complete Amateur Band Coverage; 80 through 15 metre bands complete and 28·5-29·1 MHz of 10 metres. Rest of 10 metre band obtained with accessory crystals.
- Separate Sideband Filters; separate USB and LSB filters eliminate oscillator shifting and insure long term carrier vs filter alignment.
- Nominal 1.7; I Filter Shape Factor; These filters stand among the industry's finest with 6 dB bandwidth of 2.1 kHz (chosen to slice thru QRM), 60 dB bandwidth of only 3.6 kHz and 100 dB ultimate rejection.
- Provision For Highly Effective Accessory Noise Blanker.
- Heavy Irridited Cadmium Plated Chassis.

- CW Side Tone Oscillator for monitoring your CW transmission.
- Finish; scratch resistant epoxy paint.
- Crystal Calibrator built-in.
- VFO Indicator Light eliminates confusion of which main tuning knob controls the frequency when using an RV-4C remote VFO.
- Automatic CW Transmit Receive Switching sometimes called "semi" break-in.
- Full AGC with Drake dual time constant system confines a 60 dB signal change to a 3 dB audio change.
- Effective Transmitting AGC insures clean SSB output.
- Solid State Permeability Tuned VFO for low drift and accurate I kHz divisions on all bands. New easy to read dual concentric dials.
- VOX or PTT for use on AM or SSB.
- Receiver S-Meter automatically switches to indicate transmitting AGC on transit.
- Transmitter Plate Ammeter indicates Relative RF Output by depressing load control shaft.
- Adjustable Pi-Network output circuit.

DRAKE - SALES - SERVICE

SECURICOR \* ACCESS \* BARCLAYCARD

#### RADIO SHACK LTD.

OPEN 5 DAYS 9—5 p.m. HALF DAY SATURDAY CLOSED I-2 p.m.

188 BROADHURST CARDENS LONDON, NW6 3AY

Just around the corner from West Hampstead Underground Station Telephone: 01-624 7174 Cables: Radio Shack, London, N.W.6. Giro Account No.: 588 7154

#### ADVERTISERS' INDEX

ADVERTISERS' INDEX	
I	age
Aero and General Supplies	695
Amateur Electronics 646, 647,	679
(G3FIK) 646, 647, Antenna and Electronic	
Consultancy Co	688
Ashley Dukes (Honda)	693
Baginton Electronics	687
B. Bamber Electronics	00.
back cover,	695
J. Birkett	683
British National Radio School	685
C. & C. Electronics	692
1. N. Cline	691
Cohen T.V. Aerials	685
The little of th	689
	649
Doram Ltd G3HSC (Rhythm Morse	047
	695
G3LLL Holdings	695
G.W.M. Radio	694
·	690
_	637
D D Habba Ltd	692
D. P. Hobbs Ltd	092
K.W. Communications Ltd. inside front c	over
Lowe Electronics 640, 641, 642,	643
Marketing Services International	688
	692
	681
	644
Partridge Electronics Ltd.	682
	684
Radio Shack Ltd	652
R.T. & I. Electronics Ltd	680
	654
Shure Electronics Ltd 689-	
Solid State Modules Southern Surplus Merchants	693
	5
1.1	639
Spacemark Ltd 638,	680
S.S.R. Products	695
Stanbane-lamae 1 td	615
S.W.M. Publications inside be cover 693, 695,	ack
cover 693, 695,	696
	686
Telecommunications Inter-	
national Agency Ltd	682
Telford Communications	690
T.M.P. Electronic Supplies	688
Waters & Stanton Electronics	644
Reg Ward & Co. Ltd	694
Western Electronics Ltd. 650,	
W. H. Westlake	691
Chas. H. Young Ltd	684

### SHORT WAVE MAGAZINE

(GB3SWM)

Vol. XXXII	FEBRUA	RY, 19	75			No	376
	CONT	ENTS					
							Page
Editorial	•••	• • •	• • •	•••	•••	•••	655
Communication and DX	News, by E.	P. Ess	ery,	G2KFE	•••	•••	656
Integrated-Circuit Rotato by C. J. Doran, B.Sc		ZH		•••		•••	660
Results—The 29th MC	С			•••			662
Answers For The R.A.E.	, May 1974			•••		•••	663
Simple Sideband for Top	Band, by R. S	. Harri	s, G4	BWZ	• • •	•••	668
Test Oscillator for VHF	, by R. Rew,	G2H	1Z	•••	•••	•••	670
"VHF Handbook for Ra	dio Amateurs	''—Re	view	•••	•••		670
Yaesu FR-50B Modified f	or Top Band,	by B.	4. M.	Herber	r, G2W	7	671
VHF Bands, by A. H. I	Dormer, G2D	AH		•••			672
The Month with The Club	s—From Rep	orts	•••	•••			675
New QTH's	•••	•••	•••	•••	• • •	•••	678

Managing Editor: AUSTIN FORSYTH, o.B.E. (G6FO/G3SWM)

Advertising: Charles Forsyth

Published at 55 Victoria Street, London, SW1H-0HF, on the last Friday of the month, dated the month following. Telephone: 01-222 5341 & 5342

Annual Subscription: Home: £3.75, 12 issues, post paid Overseas: £3.75 (\$10.00 U.S.), post free surface mail

Editorial Address: Short Wave Magazine, BUCKINGHAM, MK18 1RQ, England

Prices shown in advertising in this issue do not necessarily constitute a contract and may be subject to change.

#### **AUTHORS' MSS**

Articles submitted for Editorial consideration must be typed double-spaced with wide margins on one side only of quarto or foolscap sheets. Photographs should be lightly identified in pencil on the back with details on a separate sheet. All drawings and diagrams should also be shown separately, and tables of values prepared in accordance with our normal setting convention—see any issue. Payment is made for all material used, and it is a condition of acceptance that full copyright passes to the Short Wave Magazine, Ltd., on publication.

C Short Wave Magazine Ltd.



SB-er:

### increase talk power, cut "splatter"



Our 444 base station microphone not only gives you increased talk power, but cuts "splatter" (and QRM complaints) to an absolute minimum! It has superbly tailored response, with sharp cutoffs below 300 and above 3,000 Hz and a rising response characteristic for maximum intelligibility. The 444's rugged, reliable Controlled Magnetic element has been proved in safety communications, and other tough professional communications applications. It delivers a clean signal to the transmitter at levels as high as crystal units! (And, unlike crystal and ceramic units, the element is totally immune to the effects of temperature and humidity.) The 444 also features an adjustable height stand that makes for comfortable "ragchewing" sessions, an optional-locking bar for push-to-talk or VOX operation, and a practically indestructible Armo-Dur® case. Write:

Shure Electronics Limited Eccleston Road, Maidstone ME15 6AU Telephone: Maidstone (0622) 59881





#### EDITORIAL

#### Division

The pattern of Amateur Radio as we know it now has taken a somewhat unexpected form from that we have known in the past and with which most readers of this piece will have grown up.

Aside from the "operating a black-box" fraternity—applicable to any band—there are now two distinct and almost unrelated bodies of U.K. licensed amateurs: Those free to rove round all bands, and those who are confined to the VHF/UHF areas. There is no harm in this, nor are the G8/3's (of whom the numbers increase steadily) to be regarded as in any way "peculiar".

But what it does mean is that, for the first time in the long history of Amateur Radio, we have a large and active body of radio amateurs who, because they are VHF/UHF specialists, really know nothing about Amateur Radio in the wider sense because they are confined to a relatively narrow and restricted field of on-the-air activity.

There is no harm in this. It is just a newly-developed situation which we recognise and understand. And, of course, there is nothing (except passing the Morse Test!) to prevent a G8/3 breaking out of his confinement to become a G4/3, as indeed many are doing—see the "New OTH" lists in this and recent issues.

What is rather difficult to understand is why the Morse Test should be regarded as such a barrier. Nowadays, there are far more aids to learning Morse than ever there were before, while in the early days there were none at all. Yet great numbers of amateurs were able to qualify by being entirely self-taught. And to them, possession of "a good fist" was a matter of pride, something to be striven for and developed—like that nice, steady, correctly spaced, rhythmic sending, readable at any speed, that today you hear only from the ace operators, who strive to make their Morse as readable as print.

Auchin Forsyll

#### **COMMUNICATION and DX NEWS**

E. P. Essery, G3KFE

THERE is one thing about the combination of mid-winter band conditions and a sunspot low—it at least enables one to become re-acquainted with the merits of using the soldering-iron or reading up the literature. On the other hand, at least we know it can't get much worse, and that in about seven years we should be getting ready for the next downhill slide.

#### The Contest Scene

Lack of sunspots does not seem to inhibit the contest-minded types. This time we have (courtesy WIWY, as ever) the results of the 1974 CQ WW WPX Contest. Although for 1974 there were no U.K. stations in the top-scoring box, a look down the listings shows that there are still some congratulations to be handed out. As compared with the winning score for a single-operator all-band of 1,936,938 points by CQ6LF, and the leading 14 MHz single-band score of YU2CDS, (845,568) we see G3HTA rolled up 306,138 for an all-band best G entry, and YL G4AYL/A clocked up 397,544 from no less than 776 QSO's and 229 prefixes. GM5BCV was the only GM entrant, with a nice 191,967 from 634 contacts with 183 prefixes, and GW4BLE upheld the honour of the Welsh by making 114,608 points on 7 MHz only. As for the 1975 Contest this will run during March 29-30 with the rules being the same as they have for the past few years.

SS/TV operators have their own world-wide battle over the weekend February 8-9. Eighty to Ten metres, SS/TV only; operators to exchange picture, call-sign, signal report, and QSO number starting from 001. One point a contact, saving for 28 MHz where they count two points. Multipliers: Five for each continent worked and two for each DXCC country, plus each W/K and VE call area. Final score is QSO points times the sum of the multipliers from each band; previous contest winners to deduct 6% from their score. Logs, by March 25 to Prof. Franco Fanti, Via A. Dallolio n.19, 40139 Bologna, Italy, including a summary sheet showing the scoring and a station description. You are expected to observe rules and courtesy in your operation.

March 22-24 sees the B.A.R.T.G. Spring RTTY affair, 0200 to 0200 GMT; not more than 30 hours out of the 48 to be "used," the 18 hours rest to be taken in chunks of not less than three hours. Exchange time GMT, QSO number and RST. Contacts within one's own country, two points, other countries ten points; a bonus of 200 points for each new country worked on each band, including one's own country. Same station may be worked on different bands for QSO and multiplier credit. Multiplier, the sum of all countries worked and the number of continents worked, once only, maximum six. ARRL Countries list is the standard plus each W/K and VE/VO call area. Final score is computed as follows: (a) Total QSO points times country multiplier; (b) Country points times bonus points times continents worked: (c) Add sum of (a) and (b) And, if your calculator hasn't burst a blood-vessel by then, write to the maker and congratulate him! But first, of course, send your entry, to be received by May 31, to Ted Double, G8CDW, QTHR.

Still on the contest theme, we shouldn't forget the ARRL DX event. *Phone* will be over February 1-2 and March 1-2, while *CW* will burst out during February 15-16 and March 15-16, times 0001 GMT Saturday to 2359 GMT Sunday. Logs to go to ARRL Communications Dept., 225 Main St., Newington, Conn., 06111. W's will give RST plus their state or province, we DX(!) types will give RST plus three digits indicating power input. Single-op stations can either enter as all-band, as High-band (10, 15, 20 only) or as Low-Band (40, 80, 160 only).

Now to the Awards. A Sheffield Award and a South Yorkshire Award are now in being, sponsored by the Association of Sheffield Amateur Radio Clubs. All the details obtainable from Peter Day, G3PHO, QTHR, to whom also go the applications, accompanied by 15p in stamps or three IRC's.

Most U.K. amateurs know of the WAB game, where you swap your grid number with every QSO and try to fill in all the grids in the country; it has one distinction in that it makes G3KFE rare DX, he being in TL52 (Herts) and so unique! However, to be serious, G4BFY the WAB contest manager, writes to mention the WAB contests, dates as follows: HF Phone, March 16; HF CW, April 6; LF Phone, May 11; LF CW, June 1—and, for relaxation, VHF on July 20, All are twelve-hour affairs, 0900 to 2100z, and of course all the profit from the whole WAB/HAB complex goes straight to RA1BC, which must be the most worthy cause for any amateur to support. Details beyond this can be obtained from G4BFY—QTHR.

The first week in August sees the World Scout Jamboree, at Lillehammer in Norway, and from July 29 to August 7, LC1J will be on the air from there, operating a CW, SSB and SS/TV station setup, all bands Eighty to VHF—and of course a special jamboree QSL to all QSO's and for SW1. reports.

#### Top Band

Between the time this piece leaves your scribe and arrives on your respected door-mats, dear readers, One-Sixty is to undergo the annual war-dance, better known may be as the CQ WW 160 Contest, on January 24-25. Doubtless there will be the jubilant ones, and there will be the would-be aerial designers muttering "Curses—back to the Drawing-Board!"

Talking of DX, a fine Christmas Day present came the way of G2BJY (Walsall) when he raised his first W, in the shape of K1PBW. This effort should go a long way to encourage the "tiddlers" to take some pains with the aerial/earth system, as the writer would think Geoff has the smallest aerial system, other than a vertical, that has ever got over; one recalls years ago a G who made it with ten watts to a quarter-wave, but Geoff's little bit of real-estate won't allow anything near that-forty feet would be nearer the mark-but of course, he has "done something" with the earthing system and has around three hundred feet of wire down in the garden under his lovely crop of vegetables. Unlike so many other of the "backmarker" stations who bleat about the Big Boys, Geoff realises that besides the big aerials they have the good ground from which to launch their big signals, and so, by emulating the work there he gets over, too. And, we could comment, he is a pretty colossal signal to your scribe. And, incidentally, G2BJY is now on SSB, having changed his home-built ten-metre Sideband rig to Top Band.

Turning now to the vexed question of the new administrative areas, G3KFE managed with the help of his local library service to obtain a copy of the relevant document, namely the Local Government (Scotland) Act, 1973. Studying this, it becomes quite clear that the Geographia map we originally worked from is seriously in error; the Regions are correctly titled as follows: Highland, Grampian, Tayside, Fife, Lothian, Borders, Central, Strathclyde, and Dumfries & Galloway, plus the Orkney, Shetland and Western Isles, leaving us to retain our original "Inner Isles" definition as it was, namely Arran and the off-shore islands within the existing county of Argyll. Thus, our "Inner Isles" are all taken out of the Strathclyde Region, for our own purposes. If you can lay hands through your local public library on a copy of the Act, the parts to look at are Schedule 1, starting at around page 150 and going on to 159, the later pages referring to the actual parishes and districts involved, and if you take a Zerox copy of these pages, you are "home and dry."

G4BWP (Henlow) reports his operations on the Top Band scene, and his Table entry, comprised of AM and CW contacts; he seems to be getting nicely into the swing of things here.

The Stateside news this time comes in from W4WFL/I (Farmington, Conn.). Morgan notes, first, that K2FJ is planning an exercise in the Caribbean, to include Top Band; the calls to look out for in February are, 13th to 19th, VP2EEC and February 20 to March 2, K2FJ/VP2D. During the CQ WW DX contest CW leg, 6Y5BF (a disguise for our old friend W2EQS that was, now W9NFC) has a party; staying on a few days after the contest, Charlie ended up with 327 QSO's in 15 countries. Back home, 54 weeks of W9 operation have yielded a country score of 36—not bad going for 160 metres! W4WFL/I himself made the odd contact on the band, notably HH2WF, KZ5AA and PYIRO, all new countries picked up during the ARRL test.

GM3YOR (Kirkcaldy) seems to have had quite a busy time on Top Band. Drew worked 22 countries during the CQ WW event, including all continents, the notable ones being VK6HD and VP8NP; nearer home one notes DJ6QT/CT3, who does not seem to have been mentioned by others.

Another player in the contests was G3ORP (Maidstone) who, at the time of his letter, was still putting things back together after carting the rig to G3TRF for MCC. Peter must be the original sleep-less wonder, for apart from his operating activity, he has been carpetlaying, designing a small beam for the HF bands, a VSIAA variant for VHF-refugee G3VTT, a T-Notch filter with Q-Multiplication for 1-8 to 2-0 MHz use (fitted in the receiver feeder), an HF crystal-controlled converter, a Q-Multiplier for the 5-9 MHz region for use with these SSB transceivers on CW, and an AF low-pass filter to add

into the loudspeaker leads, not to mention an intent (New Year reolution?) to tidy up the shack! The G3ORP signature this time was a delightful-looking drawing of a pot of foaming ale.

The usual interesting letter from G2HKU (Sheppey) comes in duplicate this time, his offering having just missed last month's collation. During a QSO on Eighty, 4S7UD asked him to listen on 1832 kHz for him, with no result; however, Ted tried for thirty minutes to raise DLIFF, who was blocking his receiver front-end, to tell him to listen for the 4S7—but no joy. G2HKU is yet another to complain about the Phone natterers on 1836 kHz, moaning at the lack of DX while OK and DL are sitting underneath them on CW. On a dilferent tack entirely, G2HKU recounts how PAØHIP got himself an inverted-Vee at 220 feet high during the contest, by borrowing the local building-site crane jib as the "mast" for the weekend! PAØPN, PAØABM and PAØINA operated from a pumping station on the dunes, and found the noise level to be zero, when at home it was its usual S7.

G4AYS (Moira) still presses on with his QRP, 600 milliwatts on 1844-79 kHz, and managed to raise GM3ANO for Sutherland. GD3FXN in the Isle of Man, and a couple of OK's; his claimed score now goes up to 52 points.

On to G4BOH (Bury), who goes up by 24 points to 59; Chris is having a struggle to get out to the North, OK's being far easier to raise, so a plan is afoot to get the current portion of the aerial up above the house level and more in the clear. One is interested to note that the proportion of CW loggings for G4BOH has risen from less than 20% to above 40%, obviously indicating that Chris is finding CW more of a pleasure than it previously was—and also that there is more CW activity on 160 metres?

G3ZKE writes to remind us of the Grafton Contest. As before, there are three legs: AM on March 22, CW on March 29, and SSB on April 5, in each case from 2130 to midnight zulu. You must enter two sections only if you intend to submit a log and entry; it is "individual"—not a Club affair. Certificates to the first and second overall, and additional parchments to the winners of each individual section. Logs to be postmarked not later than April 20, addressed to B. C. Bond, G3ZKE, QTHR, to whom also should go requests for further information. All your old conductor needs to add is that this affair is far from being a purely-Grafton "do" it having grown over the years to embrace the whole country, with entries from folk who have never been within 100 miles of the Grafton Club.

#### QRP Points

The devoted work of G3RJV in the formation of a U.K. QRP Club is definitely showing signs of bearing fruit, and George has received many letters indicating support; he has also produced the

first issue of the proposed newsletter, called Sprat, a name invented by G3DNF from "Small Powered Radio Amateur Transmission." A subscription level of £1-25 per year has been suggested, to include the quarterly (at first) Bulletin, plus, as may be felt necessary, "ORP Briefs" which will cover additional material of interest to the QRP fraternity. There is also the possibility of a get-together, either as a convention or a meeting somewhere in the middle of the country and convenient to all. In general, the aims will be the support of the QRP operators as far as possible, and the encouragement of QRP working, plus, hopefully, the attraction of the younger and more impecunious would-be licensed operators into the licensed ranks by way of the cheap and simple ORP home-built rig. At present, the proposal is that the limit be a nominal five watts, with an absolute maximum of ten watts, the latter to attract the Top Band types into the ranks; in fact five watts of output "up the spout" is about right for the average ten-watt rig, once the losses in the coupling arrangements are accounted for. Please, all those interested in QRP working, write to G3RJV, at 61 Park Street, Cleethorpes, Humberside, and preferably include a sub. G2NJ (Peterborough) again reports a number of interesting contacts with U.K. QRP operators, on 80 metres, mainly day-time.

#### The Lighthouse

Some more notes, which should be read in conjunction with the picture on p. 598 last month. The lighthouse was completed on Bishop Rock in 1887, and is 170 feet high, standing on a bit of rock measuring 150 by 50 feet at low water, submerged at high tide. The rig there is a Heath HW-12A, to a vertical aerial, from the kitchen to the top of the Lantern glazing, the kitchen being four floors down from the summit of the Tower proper. The lightning conductor is used as the "earth" and since this is joined to the wind-vane on the top of the Lantern, the earth is about fifteen feet higher than the top of the vertical aerial-how the blazes does that work? There are plans to put a vertical dipole up the tower side in the Spring when things are a bit quieter-the waves have a nasty habit of climbing seventy feet up the side of the tower at this time of year! If you want to work Bishop Rock, there is a regular sked between G3UUZ there and GW3ASW at 1430 clock around 3720 kHz when Andy is "abroad" and breakers will be made welcome.

#### Ten Metres

Interest in Ten-metre activity is far higher this time then ever it was at the trough of the last sunspet cycle, as the number of reports both of contacts and of listening watches indicate. Now comes a Ten-Metre Activity Day which has been publicised world-wide to ensure greatest cover. It is set for Sunday March 16, 0800 to 2000z. Amateurs

For the 17th J-O-T-A, the annual Scout International QSO party on the amateur bands, GB3BHK (of the International Dept. of the Scout Association) was located in the hallowed precincts of the Appleton Research Laboratory Radio Club, at the Lab. Hq. near Slough (formerly known as the Radio Research Laboratory). This picture is of particular interest because it shows Leslie Mitchell, G3BHK (left) operating the rig—he baving inspired the Jamboree-on-The-Air concept, 'way hack in 1957. It is now an annual non-contest event, supported by Scout groups and associations throughout the world.



and SWL's are asked to use the band between these times, and log their results, giving stations heard/worked, time GMT, mode of operation, QRG if possible. Comments on propagation and band conditions can be added to the report, and the whole sent to SWL D. A. Whitaker, 57 Green Lane, Harrogate, North Yorkshire. This is a propagation-research exercise, not a contest; as such it is doing something the professionals find hard to research, and so it is one of the "sales points" in the favour of Amateur Radio when the next allocation conference comes to be fought out. If you want a detailed summary of the results, send an s.a.e., or IRC's to OM Whitaker with your report. But, primarily, if you can come on Ten on that day and operate/listen, do just that, and send in your results.

#### Fred Phoney Again

Someone, signing himself "ZC4EJ," is quoting G3ZCC as his QSL manager, and the latter is being inundated with QSL cards. Where IRC's are enclosed, G3ZCC is returning the cards, but it is all an unwelcome chore for him, particularly as he himself is Top Band only. If anyone comes across this ZC4EJ goon on the air, please unmask him for what he is.

#### Planners

Are making a nuisance of themselves for G4BUE (Brighton), he having had his application for planning-permission for a sixty-foot Versatower of the crank-up type refused. However, he is at the moment exploring avenues for a compromise, the while preparing material for an appeal in the formal sense. To this end, he wants details from any other amateur who has achieved planning consent to his mast/aerial system, either initially or as the result of an appeal; please write to Chris Page, G4BUE, QTHR, direct, or alternatively make your comments on a separate bit of paper, enclosed with your report to this piece next time round, and 'KFE will forward to G4BUE.

#### IRC Note

Thanks to W4WFL/I we have a paragraph in Linn's Stamp News, referring to the introduction of the new IRC design from January this year. Basic changes are that the front is now entirely in French, with the back carrying the statements in various languages, as of yore. Old-type IRC's will continue to be honoured, in U.S.A. at least, until December 31, 1976.

#### Eighty Metres

Not so neglected as usual, thanks largely to the QRP merchants. Let us look through the clip, "as it comes,"

First off, we have a letter from G2FUX (Ringwood) on the RAOTA, open to those with 25 or more years of licensed Amateur Radio operation. There is a net, 1100 clock-time, formally on the first Thursday in the month, and informally on every other Thursday. So far, about sixty members have chipped in, and there are still more to be recorded; so make yourself known. As for RAOTA itself, the details can be obtained from Miss M. Gadsden, 79 New River Crescent, London, N13 5RQ, or by breaking in to the Net.

G8HX (Mansfield) worked four W stations on the run on Eighty one night during the Christmas break, with reports varying between S6 and S9, but is now QRT, having tried, accidentally, to tune up on Ten with the 14 MHz dipole connected to the output, which culminated in the pi-choke in the DX-100 departing in a cloud of blue smoke. Frank is a bit pessimistic about his chances of laying hands on a direct replacement, but surely, somewhere, someone, has an old DX-100 kept for spares, from which he could spare the choke? If that fails, a possible design appears to be the American Millen 34300-752 type which is current production—this firm have been supplying to the amateur market for years.

Playing with QRP has occupied G2NJ (Peterborough), Nick having had QSO's with G3FMW (Harrogate) his input being two watts; G3DNF in Leeds who had three watts; G3GET, Sittingbourne running 1·5 watts; G3YCC, Hull, three watts, and G3IGU near Doncaster who was down to 850 milliwatts. A different sort of QSO came up on Christmas Day, when, around 2330, a contact was made with PIILC/MM, on the Dutch weather ship Cumulus (c/s PDMV), at 2° East on the Arctic Circle.

G3YHC and G4CTU, with GW4AES (Anglesey) get together on 3795 kHz every Saturday morning; they are all employed by, or connected with the textiles industry, and they would like anyone else in the same industry who is interested to join their group.

G4DMN (Wirral) wrote just before returning to school at Shrewsbury. The gear at Parkgate is the FT-501, coupled, for Eighty, to a dipole sloping from forty down to 20 feet at the opposite end, Operating times were 1700 to 0100 and 0600 to 0800, and this routine yielded best contacts as CN8HD, CN8BF, EA8CR, FC2CA, HI8LC, CR4BS, CT2's, CT3AT, WI, W2, W4, KP4AN, KP4BCL, KZ5ED, OA51O, OE5CA/YK, OJ0MA, PY2FXH, some Russians, OX3RA,

### Reporting the HF Bands

VPIFF, VXIFG, 9M2DQ, SUIMA and YV5ANS.

The two letters from G2HKU indicate some CW and SSB activity; on SSB there was OJOMA, while on CW there was a contact with 4S7UD, plus QRP encounters with DK7EH, OK1JRS and SM4CFL.

G4BWP has been playing with a VS1AA on Eighty, energised by his FT-DX100; the aerial seems to improve European coverage, but to date the only other contact has been W1EBC, 57 both ways. On the QRP side, Derick is building a two-watter which he hopes to have going soon; he has a rock for 3580 kHz and intends to get some more frequencies. A couple of good QSO's were with G3VFA and GW4DOO both of whom had five watts.

G3RJV (Cleethorpes), who we have already mentioned in connection with the QRP Club, writes to let us know that there is to be a QRP Net on 3550 kHz, at 1400 on Sundays; G2NJ monitors 3575 kHz and usually works somebody QRP, around noon every day. A source of crystals for 3550 kHz for the net is J. Birkett (Lincoln) a regular advertiser in SHORT WAVE MAGAZINE—but if you do contact him, mention the G3RJV note and he will sort you one out of the box he has of "various frequencies," which otherwise you would have to rummage through. We might add, that since friend Birkett is doing so much to help, an s.a.c. with your letter would be no more than courteous.

#### Forty Metres

Still largely ignored, which is rather strange considering the way Twenty has been behaving this winter. G2HKU worked CW with PJ3SF, PY7ADL, FG7AN, UD6HU, 8P6AK and UL7NAR, while the SSB accounted for EP2TW, EP2VJ, FY0BHI and H18XKP. It is interesting to note that Ted had several contacts with PJ3SF, and each time it was the PJ that called G2HKU.

G4DMN, as has already been remarked, worked Eighty more than anything; it seems the forty-metre plans received a bit of a setback when Richard discovered that his inverted-Vee for 40/15 metres was working the neighbourhood TV sets—we know the feeling, it's a bit discouraging!

G3ZGCMM is on Esso Scotia—ship's commercial call GZJG. Richard uses an FT-75 with crystals on 7025 and 14025 kHz. Forty has produced, for the best QSO, one from between 4S7 and 9M2 with a JA who claimed the /MM signal was stronger than the BC station on the frequency!

Forty for G2BJY was largely a question of chasing the DOK's for the DLD award; and just earlier. Geoff had received his R-100-0 award from Box 88, together with his cards and a letter.

#### Twenty Metre Band

G3ZGC/MM mentions an interesting contact on 20m., when he was near Sri Lanka (Ceylon); his CQ was replied to by BV2A, in Tai Pei. This station is quite OK and has been around for a while now, though rarely if ever mentioned by correspondents. On the general run of contacts, few were with Europeans, mainly Asia/USSR/VK filling the log.

G4DMN reckons the noise on the band probably obliterates his dipole signal, to judge by the lack of response from the DX. However he did manage to work HV3SJ, W's and K's, MII, SM5CGA/YV5, TF3HP, various Russians of whom the best were UL7YP, a YL operator, some VE's, ZL3QN and 9Y4CR.

The Belgian raft we mentioned last time was worked by G2HKU, as were ZLIVN, ZLIKB, ZLINW, ZL3RS and ZL3SE, all SSB, plus KP4EAS on CW.

W4WFL/I has pretty limited operating time, so most of his contacts were achieved by being tipped-off about a choice bit of DX, nipping into the shack, and (hopefully) working it; this procedure accounted for KC4NI on both modes and several bands, EP2VJ and 3B9DL, this last on the key. As for the latter, Morgan reckons the pile-up on him on 14 MHz CW was quite as bad as anything ever heard on SSB—it made him feel inclined to QSY to Seventycems!

CW it was for G3UZ. George suffered a certain amount of bother with his aerials, the 300-ohm ribbon not being strong enough to stand up to the environment at Goring-by-Sea! Nonetheless, the odd CW contact was made. among them VU2GW, ZS1A, ZS1RM, 6Y5AR, FG7AO, CO2VG, VP2MSO, HR2RM, W7ZC, W7NHG, W7NW, EA6CD, EA6BP, FP8BR, K6ZR, FA8BK, 9H1CH, PY7DF, PY1DUB, PY7ASV/5, PY7APS, UH8BAU, U18CQ, UA0YAD, UK0BAE and a load of OK30, LB and LJ stations.

(For the feeder problem, try slotting the ribbon by cutting out

9in. or so between half-inch "bridges" left by the slotting. This can be done quite easily with a pair of sharp scissors, bending the ribbon back 4½-5in. to do it. Thus, windage is much reduced and also the tendency of the ribbon to "hold water" in heavy rain. You are left with a 300-ohm line in "ladder" configuration, the impedance characteristic not being affected. The make-fast at the aerial end should take in the insulation, to maintain the line-strength of the ribbon.—

Editor.)

G4BKY (Dursley) uses an HW-7 into a dipole at fifteen feet, with which modest installation he has WB2MAN, WITW, UN1BR, UR2RDI a load of UAI, UA2, UA3 stuff, also about twenty of the more common European prefixes—which all goes to show what QRP can do, and what it does for the skills of the operator.

The Mini-Beam at G3YRR (Grimsby) took an awful pasting during those pre-Christmas gales which gusted far higher than the claimed performance of the aerial. When it was all over, a little tweak on the guys brought the upright section back as vertical as ever. Not so, one has to admit, the G3KFE aerial which now has a list to the eastward from about half-way up the radiator, giving the thing a markedly drunken look—but the 28 gauge long-wire didn't budge an inch! As for conditions, G3YRR thought so much of the HF bands that he retired to Top Band!

G4CXM (Bristol) has dropped his /A at this location at last, but the didn't help to work any more DX—his total "take" included ZL2UW, ISOXWP and some W's, with SSB working to CT3AF, FC9UC, G6ZY/CN/M and W4TXL—who was running a six-over six with the elements at, respectively, sixty feet and ninety feet! On an operating note, G4CXM comments on the usefulness of the IRT, or "clarifier," on transceivers or SSB receivers with an audio filter tacked on; looking only where the filter lets you frequently misses calls a bit off frequency, which a little twiddle in either direction will usually reveal.

Nice to hear again from G3NOF, back on the bands after his illness. Don finds Twenty opening around 0800 with Italians, the VK/ZL long-path stuff following at around 0830 until, sometimes, as late as 1045. West Indians, and PY's show up by 1000, and the East Coast W's around 1200 to about 1900. From 1600 these have been sometimes joined by VE7, W6 and W7, and Africans have been noted from 1700, usually fading out by 2000. A few ZS's were heard as late as 2345, working the U.S. An interesting point is that, although Twenty has often gone dead for DX at about 1900, there have followed several brief openings lasting about five minutes. The G3NOF log shows contacts with A2CCY, JR6EA, KP4EAK, TU2CJ, VE6APJ, VE7GZ, VE7MT, VK2AMD VK2ASC, VK2BZM/VK9 (Norfolk Is.), VK3ALH, VK3TG, VP80A, W7HQC, ZD7FT, ZL2BS, ZL4AV, ZL4BX, ZSIANT, SZIDD, ZSIKZ, ZSIOU, ZSSDP, ZS6DI, ZS6IR, ZS6JL, ZS6JV, SZ4RT, 8P6FW and 9G1AR.

Next we have to note the return to the fold of G3DCS (Ipswich) whom we thought had sunk in the North Sea. Enver has been kicking around the bands as usual but, sadly, with no more than Europeans and W's, which he considered not worth reporting until it dawned on him that most of us were in the same boat; G3DCS is yet another to comment on how the bands have dropped since this time last year, when already we were griping about conditions! Just to show he has done something in the shack, Enver enclosed a colour photograph of a painting, done by himself, of G3DCS operating NFD in 1949, based on a colour picture taken by G5WW, who also owned the gear-one good way of making an old, and maybe dog-eared, photographic print into something a little more permanent. On a different tack, G3DCS has turned his 14 MHz ground-planes upside-down with great success. Basically, what he has done is to tape the two radials for each ground-plane to the eighty-metre dipole, and let the vertical portions hang straight down instead of straight up; this means feeding the ground-planes at the junction with the radials, just as usual except that this point is now up in the air and in the clearthus, the useful parts of the aerial are many feet higher in the air with correspondingly better results. Also, having the two of them, they can be used either alone or fed as a pair in various phases to give directivity and gain. Over the Christmas holiday, G3DCS was able with this set-up to work W9BR, WICY, W1PL, WA11CU, WB9LDW, VE2BYR, K9DDA, WB0HHC, WA5JMK, W2SR. WA3NGH and several Europeans.

#### Fifteen

Perhaps the most revealing comment is that of the chap who remarked of 21 MHz—"A Good Band—when it's open!"

G4DMN was pleased that it did co-operate with the school authorities by staying fairly good while he was on holiday: this helped him work A4XFP, CTJAR, EL9C, K1-2-3-4, K5AJ, W5KMZ, WA5ORP (all Texans), KP4BCL with whom G4DMN nattered for an hour about aerials, also KP4DLO, LU2AFH, LU7AJF, PY2FJP, PY2GNR, PY4SA, PY6AFZ, YV5ENS, 3B8AX, 6W8FP, 8P6FU,

Ton	Rand	Counties
II UP	LEGINA	Commercia

October — September					
Callsign	AM	CW	SSB	Total	
GM3YOR	_	114	22	136	
G2BJY	9	120	5	134	
GD4BEG		82	11	93	
G4BWP	27	54	_	81	
G4BOH	9	28	12	59	
G4AKY		46	16	62	
G4AYS (ORP)	_	52	_	52	

Each county may be worked once in each mode. AM contacts score three points, CW two points, and SSB one point, a maximum of six points per county. AM contacts made by changing from SSB after establishing contact are not allowable, neither are cross-mode QSO's. New U.K. County designations apply.

Starting date October 1, 1974. Closing September 1975.

and 9G1LZ. Not at all a bad haul—in spite of what "conditions" are alleged to be!

Fifteen for W4WFL/I seems to have been pretty good, too— 5WIAU, 5WIAV, ZM7AH, HH2WF, FWODX, FWOIC and 5H3JL all counted as new ones.

Two phased vertical dipoles provide the link with the outside world on 21 MHz for G3DCS, and they worked out (CW of course) to 9H1DP, W9BR, UA6CP and some Europeans over the Christmas holiday break.

G3NOF heard nothing of VK/ZL in the mornings, nor yet from the Far East at times when he was able to listen round; Africans have surfaced at 0900 and stayed in till 1600, while the U.S. started to show around 1230 and stayed in till the band closed, around 1700 usually. SSB QSO's were made with East Coast W's, A4XFP, CR7AF, TR8VE, ZD3G, ZD3R, ZD7SD, ZE1AB, 5N2ESH, 9G1AR, G91LZ, 9J2DT and 9J2WR.

#### The QSL Front

G3NOF mentions 5Z4RT, to DL9ZB; ZD7FT, to VEIAIH; ZD3R, to G3LQP; ZD3G, PO. Box 165 Banui; 8P6ES, to K4GIJ; A4XFP to P.O. Box 248, Muscat, or through the Bureau; and ZS1ANT, to ZS5FA

G2HKU also usually jots a few down, this time giving us HI8XKP, to W0GX; EL4D, to WA5ZWK; VXIKE to WA1QBH; and 6W8FP to WA3NCP.

W4WFL/I has K9KGA/6W8 to Stan Burns, K9KGA, 129 Gaslite Square, Apt. 7, Madison, Wisconsin 53713, U.S.A.; 3B9DL to WA5ZWC; ZFIDM to W2BVN; ZM7AH to Irving Wernick, W5ZF, 11504 Golden Gate, Albuquerque, New Mexico, 87111, U.S.A.; 5WIAV, to W6KNC; and KC4NI to K2FT. As if all this were not enough, Morgan lists the stations who can be QSL'ed through INDXA, P.O. Box 125, Simpsonville, Md. 21150, U.S.A.: FY7AF, KP6AL, AP2KS, VP2DAE, VP2SBG, ZB2AY, ZD8AY, TY7ATF, EP2CC, EP2TC, EQ2CC, ST2SA, 3A0GC, ZK2AH, ZM7AG, ZK1AJ, VR1AA, VR1AB, VR1AC, KB6CU, XT2AA, VK9NP, VK9NP/W, VE8CB, HK0AA, KS4DX, K4AEB/5T, K9CNW/CEO, W91GW/CEO, VS5AA, VS5JA, 9M6AB, K3QOS/KB6, YK1AA, CR3AB and CR5AJ. A pretty lot of customers indeed!

#### Others

Space and time runs out on us, but we must conclude by making the odd mention, viz G3YRR making much of Amateur Radio on "Radio Humberside," the week after, on the same programme, members of the Scunthorpe Club had been interviewed about VHF and satellite work; the same G3YRR locking himself, out of earshot of anyone, into his third-floor shack, and actually going to the length of calling the Fire Brigade before he managed with a screwdriver to slip the lock and escape!

SWL J. Edwards writes from Leeds to say he has a QSL from LAISH/MM when the operator was on Weathership *Polarfront II*; so it becomes more likely that LAISH/BY might possibly have been OK.

#### Finale

We have now to thank all those who have written in, the copy of CQ Magazine's "Contest Calendar" so faithfully sent to us every month by WIWY; to West Coast DX Bulletin for lots of snippets, and of course Geoff Watts' admirable DX News Sheet.

For next month, the deadline will be February 11 latest, addressed: CDXN, SHORT WAVE MAGAZINE, BUCKINGHAM, MK18 IRQ. Till then, happy hunting and plenty of sunspots!

73 de G3KFE.

### INTEGRATED-CIRCUIT ROTATOR CONTROLLER

SOLUTION TO A MECHANICAL PROBLEM

C. J. DORAN, B.Sc., Ph.D (G3VZH)

BEAM rotator controllers seem to be a much-neglected item in the literature, and have so far escaped integration. This design uses a dual comparator as sense element in the self-balancing bridge type of automatic rotator which directs the aerial in obedience to a remote control box.

#### Op-Amp as a Voltage Comparator

Fig. 1 shows an operational amplifier without feedback and having its inputs driven from the sliders of two potentiometers. The open-loop gain of such an amplifier is usually many thousands, so only at the balance point where the input voltages are within a few millivolts of each other will the output be anywhere near zero. At other times it rises or falls to one or other supply rail depending on the relative polarities of the inputs.

The principle used in a rotator is to drive RVI, say, from a motor which also turns the aerial, and connect that motor in the output circuit of the op-amp. Then if RV2 is adjusted from the balance point, the motor starts and turns RVI, hopefully in the right direction, until the inputs are equal and the motor stops.

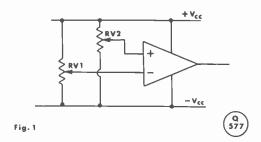
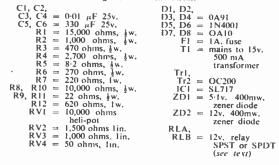


Fig. 1. Basic circuit

#### Table of Values

Fig. 2. Practical Circuit



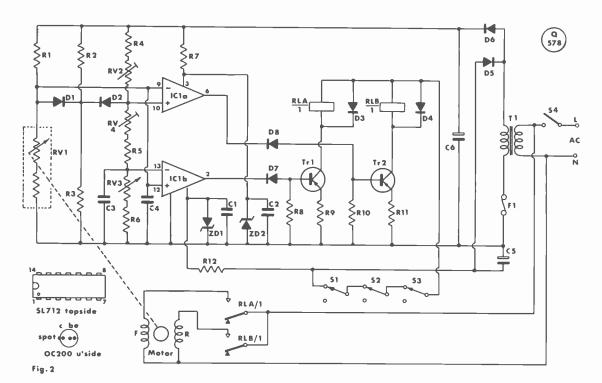


Fig. 2. A practical design

Such a simple system has been used in a chart recorder and would be suitable for a self-balancing bridge. The heavier engineering of a rotator creates problems, however. First, the motor is much more powerful, needing driving transistors external to the IC, and secondly, we must provide some dead-band to stop hunting since the large inertia of an aerial system prevents it being braked instantaneously. The second problem is solved in the present design by using two comparators, one of which senses "too far clockwise" and the other "too far anti-clockwise." A small potential difference is readily inserted to create a dead-band. We now use the "high" state of one output to drive the motor clockwise, and the "high" state of the other to send it in the reverse direction. In the dead-band, both outputs are "low" and the motor stops. Relays provide the easiest way to combine the two outputs and also circumvent the need for high power DC amplifiers.

#### Practical Design

The circuit of Fig. 2 is based on the SL717 dual comparator IC available from *J. Birkett*. As its name implies, the single 14-pin d.i.l. pack actually contains two separate comparator op-amps. The output swing of each is in fact -0.79v. ("low") to -2.25v. ("high"), quite small compared with the +12v. and -5.2v. power supplies, but perfectly adequate to drive a relay *via* a single medium-power transistor.

Referring to Fig. 2, RV1 is attached to the aerial shaft as sensor, and RV3 is mounted on the control box. RV2 is used to set up the bridge so that one turn of RV3 causes exactly one revolution of the aerial. The deadband is produced by a small voltage developed across RV4.

Switching arrangements will depend to some extent on the type of motor available. The author had an induction motor with built-in gearbox and separate forward and reverse windings, greatly simplifying the relay circuitry. With the aerial too far clockwise, pin 2 of IC1 goes to -2·25v. and Tr2 is switched on, actuating RL2A, so the motor goes forward. Similarly, if the beam is too far anti-clockwise, Tr1 operates RL1A to reverse the motor. Both relays are open in the dead-band. A

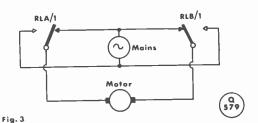


Fig. 3. Suggested switching arrangements for DC commutator motor

problem peculiar to the induction motor is that if running in one direction it must actually be stopped before energising the opposing winding. Otherwise, it continues to run in the original direction. This is a pity, because it makes it impossible to peak on a signal. The difficulty should not arise with a brushed DC motor, although the relay circuits (Fig. 3) are more complicated.

The OC200 transistors used are rather out-of-date, but it should be possible to substitute any p.n.p. transistor with adequate power (about 500mW) to drive the relays. A heat clip is desirable. The four  $.01\,\mu\text{F}$  disc ceramics were necessary to decouple a rather high RF level present in the shack; they should be mounted as close as possible to the IC. As failure in one of the potentiometers or connecting cables could destroy the IC by sending an input well above the +12v. supply rail, D1, D2, R2 and R3 clamp the inputs to +6v. It may be noticed during testing that the integrated circuit runs warm to the touch. This is merely due to the 500mW it consumes and need not cause concern.

#### Mechanical Considerations

The author's arrangement is shown in Fig. 4, but variations to accommodate individual circumstances will almost certainly be necessary. Motorcycle gears and a chain couple the motor to the mast, giving a final speed of about 1 r.p.m. To allow it to take up the strain of wind movement and abrupt braking, the motor was mounted on a sprung slide. To prevent winding the transceiver around the mast in event of a fault, two

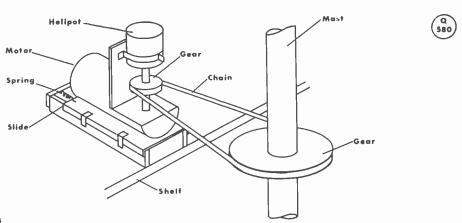


Fig. 4. Sketch showing mechanical details

limit microswitches were added to reduce the total rotation to about 450°. Because of high winds at an exposed QTH, a clamp brake was fitted to the pole and a third microswitch immobilises the rotator when the brake is on. These three switches are wired in series with the relay supply.

Various methods have been suggested for attaching sense potentiometers to an aerial mast so as to allow 360° of rotation. The author used simply a 10-turn helipot coupled to the motor shaft. This might seem an expensive solution, but these potentiometers can often be obtained on the surplus market, the exact value not being too critical as R1 can be adjusted proportionately. The gear ratio used means that only about three turns of the helipot are actually swept, and the wiper does not start at either end. Thus Fig. 2 shows it as a series combination of fixed and variable resistors equivalent to about 820 and 3000 ohms respectively. A helipot could have been used to get a 360° sweep on the control potentiometer RV3, but a geared-down tuning drive with 450° of rotation and an illuminated pointer was available from an ancient domestic receiver.

#### Testing and Setting-up

Those with electronic green fingers need only connect up and switch on. The motor should move to a balance point and stop. Adjustment of RV3 should result in its moving to a different balance. Normal human beings will almost certainly be met by one of Murphy's Laws, however—the motor continues to turn with the voltage between pins 9 and 10 of the IC increasing until the limit switch operates. This just means that the feedback is in the wrong sense and may be corrected by reversing the motor connections. If the voltage between pins 9 and 10 decreases but never reaches zero, the "fixed" part of the helipot is probably too large. Initial tests will normally be made without the aerial and limit switches, in which case the circuit should find its own zero.

Should these preliminary tests not produce correct operation, check the supply voltages on pins 3 and 11 (+12v. and —5v. respectively), as different power supply components could affect these. R7 and/or R8 should be adjusted if necessary. The next test is to uncouple the motor from RV1 and turn this potentiometer by hand whilst monitoring the voltage between IC pins 9 and 10. It should be possible to take this voltage through zero, accompanied by clicking of the relays. If this is not possible, check the bridge resistors and adjust if necessary so that balance can be obtained at all settings of RV3. The balance point should be mirrored by sharp voltage changes at IC output pins 1 and 2.

Once the circuit is working, setting up is quite easy. Firstly, adjust the dead-band control RV4 to the minimum resistance to prevent hunting as balance is reached. Now set RV2 so that one complete rotation of the aerial corresponds to 360° on the scale of the contro! potentiometer RV3. Lastly, position the aerial mechanically so that when the pointer on RV3 indicates North, the aerial actually faces in that direction. Over the next few days, check for hunting in high winds and increase RV4 if necessary.

The same basic system has obvious application to chart recorders, self-balancing component bridges, remote tuned ATU's, etc.

#### RESULTS

#### THE 29th ANNUAL MCC

#### Positions and scoring

POS'N		CALLSIGN	POINTS
1 1	CLUB NAME	CALLSIGN	FOINTS
1	Glenrothes Radio Club, "A" station	GM4DFF/A	24,693
2	Irish Leprechaun Contest Group, Dublin	EIIAA	20,293
3	White Rose Radio Society, Leeds	G3XEP	18,632
4	University College, Bangor, North Wales	GW3UCB	18,406
5	Glenrothes Radio Club, "B" station	GM3YOR	16,320
6	Addiscombe Radio Club,	G4ALE/A	14,425
7	Addiscombe Radio Club, Surrey, "A" station Sutton & Cheam Radio Society.	G2DMR	13,419
8	"A" station Edgware & District Radio	G3ASR/A	13,115
9	Society Nunsfield House Amateur	G3EEO	13,035
10	Radio Group, Derby Oxford University Amateur	G3OUR/A	12,215
11	Radio Society Echelford Amateur Radio	G3UES/A	12,152
12	Echelford Amateur Radio Society, "A" station Maidstone YMCA Amateur Radio Club	G3TRF	12,112
13	British Airways Amateur Radio	G3NAF	11,800
14	Group, London Chiltern Amateur Radio Club,	G3CAR	11,700
15	High Wycombe Kingston Amateur Radio	G3KIN	11,414
16	Society, London Technical College Radio Club,	GM4AAF	11,210
17 18	Dundee Worthing Amateur Radio Club Plessey Radio Club, Northampton	G3WOR/P G8ZK	10,491 10,330
19	North Staffs. Amateur Radio Society	G4BEM	10,024
20	Leyland Hundred Amateur Radio Group, Lancs.	G3WYY	9,730
21	Bromsgrove Amateur Radio Club	G3VGG	9,423
22 23	IRTS (Eire) Region I Club Acton, Brentford & Chiswick Radio Club, London	EI9ONE G311U	9,332 9,024
24 25 26 27 28	Wakefield Radio Society Shefford Radio Society, Beds. Grimsby Amateur Radio Society Bracknell Amateur Radio Club Addiscombe Radio Club, Sy. "B" station	G3WRS G3FJE/A G3YMF G4BRA/A G3WRR	8,764 8,640 8,446 8,126 7,956
29	Chippenham Amateur Radio	G3VRE	7,770
30 31	Mansfield Radio Society Sutton & Cheam Radio Society. "B" station	G3GQC G4ADM	7,695 7,306
32	Clifton Amateur Radio Society. London	G3GHN	7,045
33 34	Birmingham Univ. Radio Club Culham Radio & Electronics Club, Abingdon	G3IUB/A G3ZEF	6,670 6,240
35	Sutton & Cheam Radio Society. "C" station	G4CWH	5,264
36	Peterborough Radio & Electronic Society	G4BVM	5,058
37	Crystal Palace Radio Club, London	G3VCP	4,160
38	Thornton Cleveleys Amateur Radio Society, Lancs.	G4ATH	3,268
39	Echelford Amateur Radio Society, "B" station	G3SAZ	3,132
40 41	Surrey Radio Contact Club Southdown Amateur Radio Society	G3SRC G3WQK	2,975 2,360

Above are final corrected scores, in many cases significantly lower than totals claimed. It should be noted that only a few incorrectly claimed score points and one or two multipliers too many can make a large difference to the final score.

#### ANSWERS FOR THE R.A.E.

THE MAY 1974 EXAMINATION

The next City & Guilds Examination for Radio Amateurs-Subject No. 765 in the C. & G. syllabus-comes up in May. As in previous years, we give here a set of "model answers" to the 1974 Paper—noting that for completeness we deal with all ten questions, though in the Exam. itself only eight need be answered, the two in Part I being compulsory. What the Examiner expects is that candidates should show by their answers that they understand the questions and could expand on them if necessary. In other words, long and detailed explanations are not usually required. Formulae must of course be correctly stated and worked. To pass the R.A.E. involves getting at least 50% of the marks in both Parts, and there are grades

THIS script was done initially, by hand as for the Exam., in the required three hours; it was then necessary to check references, make proper "forpublication" drawings and type the script. However, although candidates are only asked to do eight out of ten questions in the three hours, it is nevertheless the case that one would not expect an answer given under examination conditions to be quite as detailed as some of those here presented.

It should be realised that the RAE is not, repeat not, intended to be either a test of English language or of spelling ability; however, for your own benefit you should try to make your script as "readable" as possible eschewing the sort of hasty scribbling which is all too easy under the pressure of time. The point here is that marks must be lost if the Examiner cannot make head nor tail of your scribble, even though pearls of wisdom be embedded therein!

Turning now to the paper itself, most RAE courses did not include details for a full-blown VHF converter in their syllabus. However, the key is the word "simple" and this must mean that a simple mixer-oscillator such as every candidate should have off by heart will do, the only changes being to the tuned-circuit values to account for the different frequencies involved—this would certainly have gained all or nearly the possible marks. The argument is strengthened by the fact that the highest VHF, as distinct from UHF, band is 144 MHz, where conventional tuned circuits are used, and valves such as the ECF80 will work tolerably well. However, in the answer presented, a simple double-triode mixer-oscillator is used for 70 MHz.

Some candidates expressed a certain unhappiness over Question 5. However, it is well to recall that had these candidates, instead of panicking, faced up to the requirement, and considered the nearest circuit they must have known the waveforms for, namely the half-wave powersupply rectifier and smoothing, they would have been all but "home and dry". Commonsense would have done the rest!

of "distinction" and "credit", though for the issue of an AT-station licence all that is needed is a pass. A certificate is awarded to all successful candidates, showing the grade achieved. Possession of this certificate is essential for the granting of a U.K. amateur transmitting licence—it is also accepted in the same way in many other countries in which an examination pass is required for an AT-station licence. Note that applications to sit the May Exam. must be in before the end of February; your Course Instructor will have details—Editor.

#### RADIO AMATEUR'S EXAMINATION, MAY 1974

The examination is divided into two parts; failure in either part will carry with it failure in the examination as a whole.

The maximum mark for each question is shown.

Answer *eight* of the following ten questions as follows: *Both* questions in Part I (which are compulsory), and *six* questions in Part II.

#### Part I-Answer both questions in this part

- Q.1. (a) What are the three conditions of the Amateur (Sound) Licence regarding recorded messages?
- (b) What are the requirements of the Amateur (Sound) Licence regarding interference to other wireless telegraphy arising from
  - (i) the apparatus comprising the station
  - (ii) the use of the apparatus?

Answer 1

- (a) They may be recorded from the transmission of an amateur station with whom the station is in contact, and played back to that station only; callsigns must be erased from any such re-play. Entertainment-type recordings are not to be used for any purpose. Modulation is prohibited by means of recordings of any kind other than as mentioned or by by means of special recordings of sinusoidal tones within the AF spectrum; they may be continuous or steadily changing in frequency.
- (b) (i) The station shall be so designed, constructed, maintained and used that it does not cause any undue interference with any other station. Use of "spark" sending apparatus is specifically forbidden.
- (ii) The station shall be used within the amateur bands, with a satisfactory method of frequency stabilisation, with due regard to avoidance of transients due to over-modulation and key-clicks, with adequate harmonic suppression in the aerial circuit.

(15 marks maximum)

- Q.2. (a) With the aid of a circuit diagram, explain the action of a low-pass filter having a cut-off frequency in the region of 30 MHz, and suitable for use in reducing harmonic radiation from an HF transmitter.
- (b) With the aid of diagrams explain the construction of such a filter and describe how it should be connected.

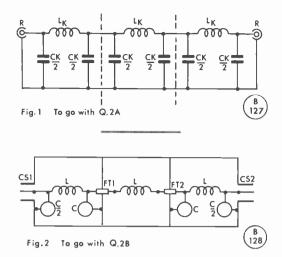


Fig. 2. The low-pass filter is built into a long narrow box (with a tight-fitting lid, not shown) divided into three sections by internal screens. These screens are pierced by feedthrough insulators, Ft, and the ends of the box carry coaxial sockets, CS. Coils are arranged as shown and capacitors connected by short leads to an adjacent earth tag.

#### Answer 2

See Fig. 1. The drawing shows a simple low-pass filter of prototype sections. The filter is designed to go into co-axial line and would be designed to have a terminating resistance equal to the characteristic impedance of that line; the formulae for the inductors and capacitors are:

capacitor of capacitance  $C_{\kappa}$ . Such a filter would permit the passage of signals in the amateur bands 1·8-30 MHz with substantially zero attenuation, but above this frequency attenuation would rise sharply. A practical filter would give very high attenuation indeed of all the frequencies from 40 MHz upwards, possibly as much as 80 or more dB.

As to the construction, see Fig. 2. The filter is in a long narrow box with a coaxial connector at each end, to suit the arrangements in the station. Inside, two screens divide the box into three separate compartments; the wiring from compartment to compartment is made by a feedthrough bushing fitted into the screens as shown in the drawing. The coils are arranged as far as possible at right-angles to each other, and as far as maybe from any of the metalwork, including the lid of the box, to reduce stray coupling and losses. The lid is made to be tight-fitting and should, preferably, make electrical

contact to all the sides of the box and also to the screens, to make each compartment as far as possible RF-tight.

A low-pass filter should be fitted into a coaxial line of the same characteristic impedance as its designed termination resistance, with the line operated unbalanced at low VSWR, lest harmonic energy flow over its outside. This means that the most convenient position to fit it is between the transmitter and the aerial tuning unit, one of these is used. Failing this, it can be used with any aerial having low-impedance unbalanced feed arrangement. If a balanced-feeder aerial such as a dipole is used, a balance-to-unbalance transformer will be necessary in the feeder, or the low-pass filter will have to be redesigned for balance feeder use.

(15 marks)

#### Part II-Answer six questions in this part

- Q.3. (a) What is meant by power in an electrical circuit?
  - (b) What is the unit of electrical power?
- (c) A 100-ohm resistor has a potential difference between its ends of 8 volts d.c.
- (i) What power is being dissipated in the resistor?
- (ii) In a practical circuit what power rating would be required for such a resistor?
- (iii) If a current of 250 mA was flowing in the resistor, what power would be dissipated?

#### Answer 3

- (a) Power is the rate of doing work and equals voltage multiplied by current.
- (b) The watt. An EMF of one volt and a current of one ampere in a circuit result in a power of one watt.
- (c) From W = EI, by transposition, W =  $E^2/R$ . Thus, putting in figures, we get W =  $8 \times 8/100$ , i.e. W = 0.64 watt.
- (d) Such a circuit would require a practical resistor rated at one watt.
- (e) From W = EI, by transposition, W =  $1^2$ R. Putting in figures, W =  $\cdot 25 \times \cdot 25 \times 100$ , *i.e.* W =  $6 \cdot 25$  watts.

(10 marks)

- Q.4. (a) Explain what is meant by
  - (i) resistance
  - (ii) inductive reactance
  - (iii) capacitive reactance
- (iv) the Q or magnification factor of an inductor.
- (b) What is the Q factor at 500 kHz of a coil of 1 mH inductance and having a series r.f. resistance of 20 ohms?

#### Answer 4

(a) (i) Resistance is that property of a DC circuit which limits the flow of current; in accordance with Ohms Law, where E = volts, I = current in amperes, R = resistance in ohms, R = E/I.

(ii) Inductive reactance is that property of an inductor in an AC circuit which limits the flow of current, and is related to the rate of change of current. Inductive Reactance,  $X_L = 2\pi f L$ , where L is in Henries, f in Hertz.

(iii) Capacitive reactance is that property of

capacitance which is akin to resistance, and is related to the rate of change of voltage across the capacitor.  $X_c = 1/2\pi fC$  where C is in *Farads*. Both inductive and capacitive reactance are measured, at the frequency in question, in ohms.

(iv) Q is the relationship between the value of  $X_L$  and R in an inductor, where R is the effective resistance at the frequency, taking into account skin effect, which makes it higher than the DC resistance. It is a pure ratio:  $Q = 2\pi f L/R$ .

(b) From this formula, and inserting values given in the question, we get

$$Q = \frac{2 \times 3.142 \times 500 \times 10^{3} \times 1 \times 10^{-3}}{20}$$

Cancelling through and simplifying, Q = 157.

(10 marks)

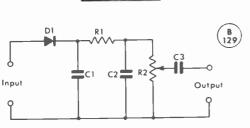
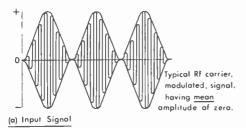
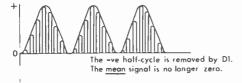



Fig. 3 Part of Q.5





(b) After rectification by D1.



(c) The mean (AF) signal, after decoupling the RF component: junction R1, C2.

Fig. 4 To go with Q.5



Q.5. See Fig. 3. Describe with the aid of waveform diagrams the action of the circuit of Fig. 3 when used as the detector stage of an amplitude receiver.

#### Answer 5

Assume the RF input waveform is sunusoidally modulated at AF; this will look like the waveform in Fig. 4(a). The diode, D1, conducts in one direction only, giving, in the absence of C1. C2, a waveform shown in Fig. 4(b). From this, the RF component is decoupled by C1 and C2, leaving the AF envelope only to appear at the junction R2, C2. A proportion of this audio is tapped off at the slider of R2, and fed, through the DC blocking capacitor C3, to the audio amplifier which follows this stage. The important point is that in the original RF waveform the mean voltage is zero and too fast for any AF amplifier to respond or for the ear to hear. After rectification, however, the mean level is now varying at a rate equal to the audio frequency and with the same shape. Therefore, consideration of the time constant of the circuit will ensure that the residual RF signal is decoupled away while the audio signal at the same time is not subject to any significant losses through the same capacitors. Similarly, C3 is selected, in conjunction with R2, to ensure that the desired range of audio frequencies is passed on to the following stages.

(10 marks)

Q.6. Describe the construction of a non-reactive dummy load of 75 ohms resistance and sketch a typical arrangement for use at high frequencies. Describe the purpose and use of the device.

#### Answer 6

See Fig. 5. A very suitable resistor for such an application is the tubular 100-watt Morganite carbon type, with plated ends in normal service to act as contacts to the Terry-clips by which the resistor is held. The resistor is mounted, at the left-hand end of the drawing, by means of a capacitor-clip (normally used to support

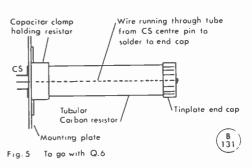


Fig. 5. Coaxial dummy load, constructed as shown, will be useful even up to VHF. The mounting-plate can be one face, or a sealed container on which the lid fits tightly. Filling this with oil of ordinary engine grade will greatly improve the wattage rating, while the container itself will function as an RF

electrolytic capacitors) to the mounting plate, through which is drilled holes for the coaxial socket CS, centre pin of which is arranged to protrude centrally into the tubular resistor. A wire is run through from the back of CS and out at the other end of the resistor, where it is soldered to an endplate made of metal cut out of an old coffee-tin, which is given several "lips" which can be bent over the plating on that end of the resistor, and then sweated quickly to the resistor plating. If the mounting plate is in fact made to be the lid of a suitable container, the dissipation can be improved by filling the container with transformer oil.

(10 marks)

- Q.7. State the meaning of each of the following terms when used in connection with the propagation of electro-magnetic waves.
  - (a) Polarisation
  - (b) Field strength
  - (c) Maximum usable frequency
  - (d) Skip distance.

#### Answer 7

- (a) Polarisation is taken as the direction of the electric lines of force. If they are vertical, the wave is said to be vertically polarised, if horizontal, the wave is horizontally polarised. Co-incidentally, this means that for the normal dipole, a vertical aerial will radiate vertically polarised signals and a horizontal dipole horizontally polarised signals.
- (b) Field strength is a statement of the strength of the field at the receiving aerial from a distant transmitter and is measured in volts per metre.
- (c) Maximum usable frequency can be defined as the highest frequency which will sustain communication at a given moment between two given points. It will vary with time, being in general higher for a daylight path and lower at night.
- (d) Skip distance is the distance in a particular direction between the last point at which the ground wave is to be picked up and the first point at which the sky wave returns to earth as a usable signal. It is often loosely given as the distance from the transmitter to the point at which the sky wave reappears, on the grounds that the local coverage given by the groundwave is negligible, compared with the skip distance itself.

(10 marks)

Q.8. Describe a simple VHF converter designed for use with an HF receiver.

Answer 8

See Fig. 6. In its simplest form the VHF converter is no more than a mixer-oscillator with values adjusted for the higher frequency. The circuit selected shows a triode mixer, with its input circuit made wide-band to avoid the requirement for gang tuning and with its anode voltage adjustable so as to obtain best noise-figure from the particular valve in use. The oscillator is made tunable around the 50 MHz region, and is also fed to the mixer grid, using the VHF Colpitts circuit.

As a result, the incoming signal at L1 is mixed with

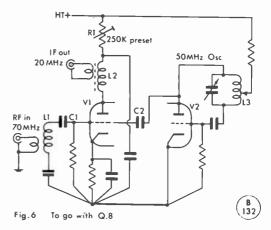


Fig. 6. This arrangement could allow the local oscillator to "see" the Ae. terminal, so that in practice an RF stage would be used. L1 is tuned to mid-band. C1, 33  $\mu\mu$ F, and C2, 10  $\mu\mu$ F, are the important values. Effectively, R1 adjusts the anode potential of the mixer, V1, to give best noise performance at the available oscillator output. The valve could be a 12AT7, or similar double-triode.

the oscillator injection signal in the mixer; as the circuit is intended to cover the amateur 70 MHz band, this will result in a signal coming out at signal frequency minus oscillator frequency which can be collected from the link winding associated with L2. The critical values, other than the actual tuned circuits, are C1 and C2, which act as a potential divider and are chosen to give the best compromise from the point of view of mixer injection.

The only other point is that in the oscillator the two fixed capacitors which one would expect to see in ser ies across the tuned circuit of a Colpitts circuit are in this case "invisible", the upper one being the anode capacity to earth and the lower one the grid capacity to earth.

(10 marks)

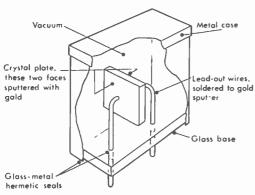
- Q.9. (a) What is meant by the piezo-electric effect of a quartz crystal?
- (b) Describe briefly the construction of a quartz crystal unit suitable for use in an amateur receiver or transmitter.
- (c) Draw the circuit diagram of a crystalcontrolled oscillator and name the components.

Answer 9

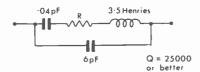
(a) See Fig. 7. The piezo-electric effect is the property of mechanical deformation under electrical stress and, conversely, of electrical output being given when mechanical deformation is applied. The effect is noted particularly in quartz and Rochelle salt crystals.

To utilise the effect, a quartz crystal is cut at very accurately controlled angles with respect to the main axes of the crystal and to a specific size and thickness: the cutting angle varies for different ranges of frequencies and for different temperature coefficients of the finished unit. The resulting piece of crystal shows very high mechanical resonance, with a Q in the region of 20,000 to even higher, and this is the property used in the oscillator.

(b) Fig. 7 shows a typical arrangement, with the



(a) Cut-away view of Crystal assembly



(b) Equivalent electrical circuit of 400kHz crystal.

Fig. 7 To go with Q.9

B 133

Fig. 7. Drawing of a metal-cased HC-6U or HC-36U crystal, such as may be found in modern equipment. It is sometimes made "piug-in", to go into a suitable base, or can be wire-ended for connection in circuit.

crystal fitted in a sealed can and the lead-out wires brought through a glass-metal seal. Various sizes are available, the bottom limit being to enclose a VHF crystal and its oscillator circuit in a TO5 transistor can. The crystal is sputtered over with gold, and the lead-out wires soldered to this at the "nodal points" to give the dual function of lead-out wires and the mechanical supports. The electrical equivalent circuit is also shown.

(c) See Fig. 8. The oscillator chosen is a FET version of the TATG circuit with the gate tuned circuit replaced by the crystal X1. R1 gives the gate a DC return and D1, a fast diode such as the 1N914 type, is a clamp which helps to reduce the oscillator generating too

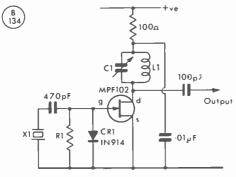


Fig. 8 To go with Q.9

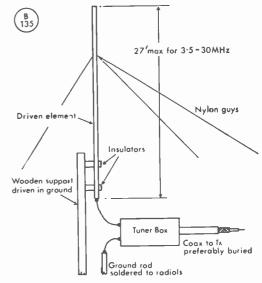
high a level of harmonic energy. The source is grounded, and the drain goes to a tuned circuit L1, C1. A few volts of HT are fed in through the 100-ohm resistor, and decoupled by the  $\cdot$ 01  $\mu$ F capacitor. Output is taken through the 100  $\mu$  $\mu$ F capacitor. HT should of course be fully stabilised for best results, and the FET could well be a type MPF102.

(10 marks)

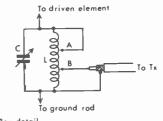
Q.10. Describe a multi-band aerial suitable for use in a situation where space is restricted. Why is it preferable to use a single-frequency aerial?

#### Answer 10

For restricted space perhaps one of the most effective aerials is the vertical quarter-wave arrangement with the outer of the feeder grounded, or its near relation, the ground-plane. The grounded quarter-wave is chosen here, and illustrated in a multi-band form at Fig. 9. To cover 3.5 to 30 MHz, the vertical driven element should have a maximum length of about 27 feet in order that



(a) General arrangement



(b) Tuner Bax detail

Fig. 9 To go with Q.10

Fig. 9. See text relating to Q.10 for detailed discussion.

at the highest frequency used it may still give low-angle radiation; the driven element is mounted, on stand-off insulators, to a large piece of well-creosoted timber set in the ground, the base of the driven element being as near the ground as is practicable. A ground-rod is driven in at the base of the aerial and to it are connected a fan formation of radials. The minimum number of radials is generally reckoned to be four, each a quarter-wave long at the lowest operating frequency, but as many as can be fitted in should be used, even if many of them are shorter than the ideal; they should be buried an inch or so below the soil, not more, and all joined to the ground rod and thence to the tuner box. The circuit of the latter is shown at (b) in the diagram, and taps A and B should be adjusted for best VSWR at the operating frequency. C may be omitted, but is a great help in tuning on the lower two bands and could be 100  $\mu\mu$ F maximum, variable. The tuner box should be well weather-proofed and the coaxial feeder should for preference be buried where it

runs away from the aerial to the transmitter. This aerial can be made to show good VSWR—better than 2:1—on all bands 3.5 to 30 MHz.

However, it is preferable to use a single-frequency aerial, in general, because the shortened aerial of this nature will have higher O and hence lower bandwidth on the one hand, and on the other a multi-band aerial may well display an unwanted resonance at an embarrassing frequency, possibly resulting in excessive harmonic radiation and consequent TV interference troublesalthough it is fair to say that the design sketched is less prone to the effect than those types which involve a multiplicity of traps to obtain half-wave resonance on each band by decoupling off the outer sections of the aerial, when the higher frequencies are being transmitted; in this case a harmonic may be radiated by a lowerfrequency section resonating on its third or other odd harmonic.

(10 marks)

#### SIMPLE SIDEBAND FOR TOP BAND

TEN-WATT DSB TRANSISTOR TRANSMITTER

#### R. S. HARRIS (G4BWZ)

TINCE first being licensed, the author has been trying DSB on 160m. with fair results, the advantages over AM being:-

(i) Higher talk power,

(ii) No need for high power modulator,

(iii) No requirement for bulky modulation transformers, etc.

Various published circuits have been tried, some with good success but have suffered from VFO stability problems, lack of good carrier suppression and lack of drive (in some transistor circuits).

PA balancing had been attempted with valve rigs. and then experiments with transistor PA's showed that unstable carrier suppression could be a huge problem. Balancing in an earlier stage using a symmetrical transistor circuit cleared up this difficulty.

The VFO is the heart of any rig, and pains taken with numerous PC boards being scrapped eventually ensured success-the conventional Hartley oscillator using an FET. The stability was excellent. The drift was measured to about ten cycles after one hour's continuous operation. Addition of another buffer stage cleared up the drive problem, and the circuit shown here was evolved.

#### Operation

VFO (Tr1) as stated is a Hartley Oscillator having excellent drift characteristics. The dust core is adjusted for 2 MHz with VC1 fully open. This should result in coverage of the whole band. The FET prevents much of the pulling noticeable in most bi-polar VFO's but since its output is taken directly from the tuned circuit a good buffer stage was required. This is also why the extra drive stage was incorporated before the balanced modula-

The buffer section Tr2-Tr3-Tr4 uses no tuned circuits so as to keep instability to a minimum due to mutual inductance effects. The collector of Tr4 is connected to the wideband transformer T1 which also serves as the phase-splitter for the balanced modulator.

#### **Balanced Modulator**

This uses the OC200 transistor Tr5 which is symmetrical, i.e., when modulation is applied to the base the capacitance of the two junctions will vary symmetrically, thereby maintaining carrier suppression. There should be no need for a balancing capacitor provided the

#### Table of Values

Fig. 1. Circuit of DSB Transmitter

R7 = 820  ohms	
C5, C7, $R9, R11 = 150 \text{ ohms}$	
C8, C17 = $0.1 \mu F \text{ disc}$ R12 = 33 ohms	
$C3 = 5 \mu\mu F \text{ disc}$ R13 = 4,700 ohm	S
C6, C16 = 5 $\mu$ F, elect. R14 = 10,000 ohi	ms
$C9 = .001 \mu\text{F disc}$ R16 = 27 ohms	
$C10 = .05 \mu F \text{ disc}$ $R17 = 560 \text{ ohms}$	
C11, C13, $RV1 = 1K \text{ var. li}$	near.
C14, C18 = $0.47 \mu F$ , poly panel con	
$C12 = 550 \ \mu\mu F \ disc$ RV2 = 100 ohm	
C15 = $\cdot$ 01 $\mu$ F disc for 50 m	
$TC1 = 10 \mu\mu F \text{ preset}$ Tr7	
$VC1 = 50 \mu \mu F \text{ var.}$ D1, D2 = 1N914	
VC2, $Z1 = 5.6v$ , zener	
$VC3 = 500 \mu\mu F \text{ var. BC} \qquad Tr1 = MPF102$	
type Tr2,	
R1 = 220,000  ohms $Tr3 = BC107$	
R2 = 390 ohms $Tr4$	
R3, R8 = $22,000$ ohms Tr6 = BFY51	
R4, R10,   Tr5 = OC200	
R15 = 1,000  ohms $Tr7 = BD123$	
R5 = 15,000  ohms	

#### TABLE OF COIL DATA

80 turns 30g. enam. close-wound, tap 25 turns from cold end.

L2 =

Primary: 30 turns 30g, close-wound; secondary 8 turns at cold end. L2 across Cq. Primary: 40 turns 30g, tapped 10 turns from cold end, close-wound; secondary, 8 turns 22g.

close-wound over cold end primary.

L4 = PA tank: 35 turns 22g, one-inch dia., taps at 26th and 32nd turns

TI = Primary: 21 turns 30g, on ferrite-pot core, 12mm. o.d., 6mm. i.d. x 3mm. high; secondary, six turns bi-filar wound.

Note: L1, L2, L3 are on \( \frac{1}{2} \)in. Aladdin or similar dust-

cored formers.

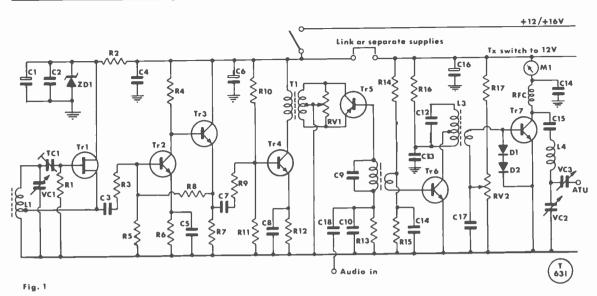


Fig. 1. Circuit of the Sideband Tx for Top Band

layout is kept symmetrical. This method provides better carrier suppression than the usual "matched" diode arrangement. The DSB output is now fed to L2 which is tuned so as to attenuate any harmonics generated in the balanced modulator stage. The link winding on L2 is connected to the driver stage.

#### **Driver Stage**

This is a conventional amplifying arrangement, Tr6, providing more than enough drive for the PA. The drive coil L3 has a reasonable Q adjustable by the tap on it.

#### PA Stage

Diodes D1 and D2 prevent overdriving the PA Tr7 (probably to destruction!) which is linear in operation. Layout of the PA is quite important and it is not suggested that the transistor uses the outside chassis as the heat sink but an internal screen connected to the chassis (see Fig. 2), so as to prevent any stray coupling

between output and input which could start oscillation in the PA (again destruction). An L-network output fed to an ATU provides good matching for the BD123. Note VC3 is insulated from chassis.

#### Tuning Up

Plug a dummy lead of 75 ohms into the output at the L-network. Set TC1 to half mesh and depress net switch. With L1 core full in and VC1 to half-mesh, the signal should be found somewhere on Top Band. If not check wiring and supplies. When it is found, reduce value of TC1 until oscillation just stops then increase it by half-a-turn. Adjust core in L1 for full coverage then seal VFO. Next set wiper of RV2 to earth and apply voltage only to the P.A. Adjust RV2 for 50 mA standing current. Then apply supplies to the whole transmitter. Apply an audio tone or connect junction of L2 and R13 through a 4.7K resistor to the positive line. Set RV1 to mid-travel. Peak L2 for a rise in PA current at highest S meter reading on station receiver. Now set VC3 to

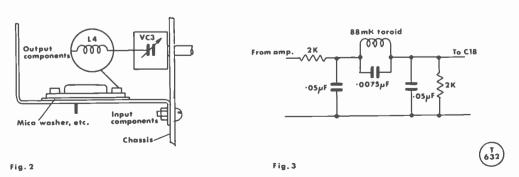


Fig. 2, Fig. 3. Circuitry as discussed in text

full mesh and peak VC2 for best signal strength or voltage on an RF voltmeter connected across the 75-ohm dummy load. Next peak L3, then VC2 again. Reduce VC3 in steps, peaking VC2 every time until 10-watt input is achieved.

Next remove tone or resistor connection and dip PA current by RVI. Modulation now applied to C18 will produce output.

#### Modulation

A simple 4-transistor amplifier could be used, but some kind of limiting in audio frequency should be incorporated to limit sideband range to about  $\pm$  3 kHz. The circuit in Fig. 3 limits very nicely. Care should be taken not to overmodulate.

#### Layout

This is not very critical except that the balanced modulator stage should be kept as physically symmetrical as possible so as to minimise stray capacitance, which could result in lack of carrier suppression.

Screening is important. The components before the balanced modulator were all built into a diecast box and the PA must be fully screened.

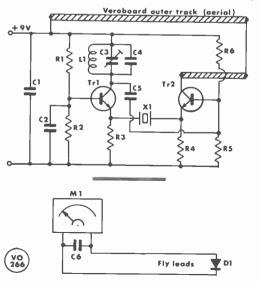
### TEST OSCILLATOR FOR VHF

AND AN RF SNIFFER

by R. REW (G3HAZ)

THE circuitry shown herewith is for items for lining up and testing VHF converters up to 23 cm., and is from notes first appearing in the *Newsletter* of the Midland Amateur Radio Society (issue for December '74).

First, the Test Oscillator/RF Generator: This can be mounted on a small piece of *Veroboard*,  $0 \cdot 1$  in. pitch, about  $1\frac{3}{4} \times 2$  in., layout being as suggested by the circuit diagram. The transistors to use are the BC107, or



Values for the Test Oscillator/RF Sniffer can be: C1, C2, .001  $\mu$ F; C3, 10  $\mu$  $\mu$ F trimmer; C4, 10  $\mu$  $\mu$ F silver mica; C5, 47  $\mu$  $\mu$ F s/m; C6, 220  $\mu$  $\mu$ F, disc; R1, R6, 15K; R2, R5, 2.2K; R3, R4, 100 ohms; Tr1, Tr2, BC107; Coil, 5 turns 20g, to  $\frac{1}{2}$ -in. dia. And for the Sniffer, D1 is 1N4148 or similar; M1, 0-500  $\mu$ A meter; and X1, 14 MHz crystal (see lext).

any similar with an Ft better than 100 MHz. Suitable values are given in the caption.

The crystals can be either a 14 MHz type on its 5th-overtone, or one of those marked for 42 or 72 MHz working.

Setting up the Test Oscillator is by checking against a receiver covering one of the VHF bands, adjusting C3 for take-off and starting. Actually, this unit was originally intended as a "signal generator" for the author's work on 23 centimetres, so that if it is to be used mainly on two metres or 70 centimetres, it will probably need to be in some sort of screened box, to give a weak-signal source.

#### RF Sniffer

This is a simple device, involving a 500 microamp. meter and a diode, such as a 1N4148 mounted on its own leads across a loop of stiff wire about an inch long, spaced a quarter-inch or so. Any RF lurking about will be indicated on the meter—depending, of course, on the coupling between the circuits. This device is not frequency-conscious, responding only to an RF field.

#### VHF HANDBOOK FOR RADIO AMATEURS

The name of William Orr, and the callsign W6SAI, are synonymous with authorship of excellent articles on a wide variety of aspects of Amateur Radio. In the latest edition of The VHF HANDBOOK FOR RADIO AMATEURS he has collaborated with Brier, W9EGQ, to produce a most comprehensive survey of the VHF field—from the early experiments of Faraday and Marconi, through the first amateur transmissions in the early 1900's, up to the present era of moonbounce and amateur satellite communication.

There is a happy combination of the practical with the theoretical here. The early chapters on VHF tropospheric and ionospheric propagation bring the reader right up-to-date with the latest theories developed from space probe observations. Succeeding sections translate into hardware the most recent advances in components and techniques for use at VHF. Of particular interest to the U.K. reader are the chapters devoted to the theory and practice of FM and the operation of repeaters. VHF antennae, from both the design and construction points of view, receive extensive treatment and the authors have included sections dealing with the latest solid-state components and circuitry, culminating with constructural details of converters and transmitters to which they are applied, together with the appropriate VHF test equipment.

This book of sixteen chapters and 336 pages, is well illustrated with photographs and diagrams and can be confidently recommended as a valuable addition to any library of VHF expertise. It is published by Radio Publications, Inc., in the United States, and is available from Publications Dept., Short Wave Magazine, 55, Victoria Street, London, SW1H 0HF, at £2.65, post free, immediate delivery from stock.

H.H.D.

### YAESU FR-50B MODIFIED FOR TOP BAND

B. A. M. HERBERT (G2WI)

A RECEIVER of this type having come into the writer's possession, and being minus "Top Band," it was decided to modify it, utilising the switch position marked "WWV" (or "AUX") for this purpose.

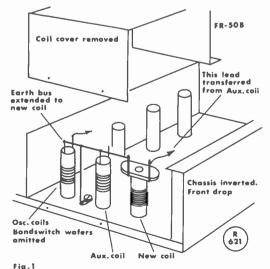
A survey of the circuitry and physical layout showed that the tuned circuits in the grid of the RF stage and of the mixer consisted of two coils in each case, one coil serving for 80 metres and 40 metres, the other for 20, 15 and 10 metres and also for the WWV (AUX) band. The resonance at these various frequencies is achieved by switching in a variety of padders and capacitors.

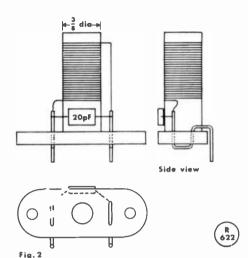
### Circuitry

With the bandswitch in the "AUX" position the grid coils in use were as for 20/15/10 metres; it was surmised that for 160-metre operation the 80/40m. coils would be a better choice. It is a simple matter to disconnect the 20/15/10-metre coil from the "AUX" contact (one snip with cutters!) and almost equally simple to bridge the isolated contacts across to those on the 80/40m. coils. The appropriate transfer was also made on the switch wafer which connects the aerial coupling coils.

The Grid Dip Oscillator was now brought out and it was speedily determined that about  $230~\mu\mu$ F needed to be added to the padding capacitances already in place. These values were soldered in. The two tuned circuits now peaked over the whole of Top Band. Attention was then turned to the Local Oscillator circuitry. A whole lot of things were learnt quite quickly!

Before attempting any changes the coil slug was run through its complete range (the Osc. is designed to work at about 15 MHz) and it was a surprise to hear Top Band signals at one setting! Admittedly they were





weak but undoubtedly there! The mathematics of quite how this was achieved with a double-superhet circuit was never worked out—but it promised well!

It was decided to wind a new oscillator coil which would resonate as required, with only a small amount of padding, and so afford full coverage of Top Band. Further calculations gave the answer that the coil would need to be 45 turns of 38 gauge enamelled copper wire close-wound on an Aladdin  $\frac{1}{2}$  in former, with 20  $\mu\mu$ F in parallel.

### New Coil

This coil was fabricated (see Fig. 2), a foundation of Sellotape (sticky side outwards) made the securing and retention of the winding easy, and the same material was used to cover it neatly. The soldering lugs were fashioned out of 16g. wire and the 20  $\mu\mu$ F capacitor also soldered into place.

When the Oscillator coils cover is removed (held by four screws) the "Aux" coil will be found nearest the edge of the chassis and the front panel. The earth busbar for this coil and its neighbour is extended by soldering on about one inch of 16g. wire; one of the soldering tags on the new coil is sweated on to the earth busbar, and the other connection on the "AUX" oscillator coil is transferred to the new coil. Thats all! The coil shielding can now be replaced.

On switching "on" calculations were vindicated—there was Top Band roaring in at full-strength! The band was covered in about 350 of a 500-division scale.

The Oscillator padder for the "AUX" position can readily be identified and a slight adjustment to this allowed 1800 kHz to be placed on zero; 2 MHz then fell at about the 350 mark. For the purist it would be simple to alter the Oscillator padding capacitors (the fixed ones) to get 1800 kHz on zero and 2 MHz on either 200 or 400—it's a matter of individual choice.

This leaves only one trifling adjustment—the "Preselector" control should be set at mid-position, then identify the variable padders for the respective grid circuits and peak these with the receiver tuned to 1900 kHz. The "preselector" will now peak the signals anywhere in Top Band

A. H. DORMER-G3DAH

### Oscars

Oscar VI: This satellite continues to function well after its planned life spanit has now completed over 10,000 orbits! It is still being abused by some European stations who are running excessive power with high gain antennae, and G2BVN. QTHR, should be advised of persistent offenders so that action may be taken to draw their attention to the schedules and power limitations. The satellite should be used for communication purposes only on Mondays, Thursdays and Saturdays (ascending mode) and Sundays (descending mode). Here are a few predictions for February:-

_	Date		Orbit No.	Time GMT	Bearing
	Feb.		10531	1557-05	287·3°
	Feb.	6	10567	1256-53	242-3°
	Feb.	8	10593	1446-45	269.70

Oscar VII: All systems are still "Go" with this satellite, and there has been a significant improvement in the sensitivity of the Mode "A" link which is now repeating input signals at just about the same strength as on Oscar VI. However, the 70 cm. beacon is still a bit on the blink, and the power output is sometimes down to a few milliwatts, although well-equipped stations are still able to copy, even at this low level. The sensitivity of the Mode "B" repeater receiver has been improved, and the e.r.p. required for access should not now exceed 100 watts. Access to Mode "A" is possible with 100 watts e.r.p.any higher power will activate the AGC, de-sensitise the repeater and is to be eschewed.

Although the orbital parameters of Oscar VI have been well established, there still appears to be some divergence of opinion on exact data for Oscar VII. The latest figure we have is 114-9450 mins, as the period time, which gives an orbital increment of 28-736°W. The inclination is 101.73°. Using these figures, here are a few predictions for February:

Date	Mode	Orbit No.	Time GMT	Bearing
Feb. 3	В	1000	1205-35	231·4°
Feb. 6	A	1038	1253-28	243·3°
Feb. 8	A	1062	1052-07	213.0°

Later orbits may be calculated with a reasonable degree of accuracy by deducting 115 minutes from, and adding 28.74°W to. each successive orbit. For longer term prediction, deducting 6.24 minutes and 1.50 from any reference orbit will give the parameter for a pass 25 orbits later (two days).

During December, 1974, the operating schedule for Oscar VII prescribed Mode "A" (2/10m.) for odd days and Mode "B" (70 cm./2m.) for even days of the year continuously. This has now been changed in that, once again. Wednesday passes are reserved for special experiments and observations and should not be used for ordinary communications purposes. The even and odd days of the year rota still applies as far as the operating mode is concerned, i.e., January 31 is an odd day and Mode "A" is in operation but February 1 is the 32nd day of the year and, therefore, Mode "B" applies.

It is interesting to note that Oscar VI and Oscar VII can now "see" each other, and that by the end of this month (January) will have caught up in space and time. It is already possible to hear stations calling into Oscar VI on 2m. while waiting oneself for the imminent downlink signal from Oscar VII on Mode "B." It appears possible, therefore, that a transmission on 70 cm. would be translated by Oscar VII into a two-metre signal which could be received by Oscar VI and re-transmitted on 10m. No reports have come in confirming this possibility, but it is perhaps early days yet. It may also be noted that when Oscar VII is in Mode "A" and Oscar VI is also on, two signals will be received around 29-475 MHz, so you should indicate which repeater you are using!

Last month, we dealt with the repeater operations of Oscar VII since they are the most important from the average amateur point of view, and we thought that this time we might have a look at the other facilities which are available. A comprehensive Command system operates with a decoder in the satellite giving control of 35 different functions appropriate to the operation (and non-operation) of the various repeaters, beacons and on-board experiments. Thus repeaters may be commanded into the appropriate mode for the day or for the circumstances prevailing (which might dictate that one of the emergency modes should be activated) or that they be switched on or off, while telemetry can be passed to any of the beacons and the Codestore facility brought into use. This latter is a storage unit which is capable of storing and repeatedly transmitting 18-word, or 896 bit, CW messages which are loaded into the store from ground control The RTTY telemetry encoder stations. amplitude modulates the telemetry beacons on 29.50 MHz (200 mW) and 145.97 MHz t200 mW) and frequency shift keys the beacon on 435-1 MHz (300-400 mW) as selected by ground control. The Morse telemetry encoder and Codestore message unit directly key these beacons, again as selected by ground control.

The two telemetry systems are designed work with simple ground terminal equipment. The first system telemeters 60 parameters in 850 Hz shift, 60 w.p.m., five-level Baudot teletype code to permit print-out on standard RTTY equipment in a format which is suitable for processing by a small digital computer. The second system telemeters 24 parameters as numbers in standard Morse code at a speed of around 20 w.p.m. Normally, the 10-metre beacon will carry the CW information and the 2m. beacon the RTTY messages, but these procedures may be varied from the ground. Safeguards are incorporated in Oscar VII which can be brought into operation in the event of failure of any of the component For example, should command decoder A fail, then decoder B may be swiftly brought into operation.

All in all, then, this is a pretty sophisticated piece of amateur satellite equipment of which designers and operators may be proud and all being well, which we should be able to use for many a year.

For several operators, prefix scores are

### 70 CENTIMETRE ANNUAL TABLE Final placings at December 31, 1974

		0=, =//2	
Station	Counties	Countries	Total
G3NHE	56	11	67
G8EOP	42	10	52
G4AGE	42	8	50
GD2HDZ	38	8 7	45
G3DAH	35	9	44
G5DF	38	6	44
G8FMK	34	3	37
G3XDY	21 23	8	29
G3SHY	23	5	28
G8GNE	23	3	26
G3BW	22	6 3 8 5 3 4 4 4 3 3 2 2 6	26
G4BMM	19	4	23
G3FIJ	15	4	Ī9
G4AEZ	14	3	19 17
G8HBQ	12	3	15
G3OHH	12	2	14
G8ECO	12	2	14
GM3ZBE	4	6	01
G8GHZ	9	1	10
G2AX1	9 7 5 5 4 2	1	10
G3AHB	7	1	8
G8FUI	5	2 1 1 2 2 1	7
G4DNJ	5	1	6
G8BGR	4	1	5
G3EKP	2	2	4
G8BPJ	1 1 1	2	3
GW8FKB	1	1	2
GW8BXQ	1	1	2
GI8EWM	1	1	6 5 4 3 2 2 2 2
G8GXE	1	1	2

### TWO-METRE ANNUAL TABLE Final placings at December 31, 1974

Station

Counties Countries

Total

. 7 C 8 C C C C 7 7 1	Counties	Countries	TOTAL
GW8FOL	81	16	97
CDMDZ	80	13	93
ODZIIDZ	00	13	
GW8FOL GD2HDZ G4CZP G3NHE GW8FKB	79	14	93
G3NHE	74	18	92
GW8FKB	77	10	87
	77		
G3XDY	72	12	84
G8EOP	71	13	84
G5DF	66	16	82
G3DAH	63	18	
CODAT		18	81
GM4CXP	68	12	80
GW3KGD	64	15	79
G3BW	68	11	79
G4AGE	67	ii	78
G8GHZ	67	10	77
GW8BXQ	60	13	73
G8HBO	61	9	70
G3OHĤ	6.6	1Í	67
COLUM	30		
G3AHB	55	10	65
G4DHF	56	9	65
G8DGR	56 55 56 55 56 52 52 52 48 52 48	- 11	63
G8FWB	63	10	62
COLUMN	32		
G8HHI	32	10	62
GM3ZBE GI8EWM	48	1.3	61
GIREWM	52	9	61
G8GNE	49	12	61
COCCE	47		
G8GGP	50	9	59
GW8HVP	51	8	59
G4AEZ	46	12	58
G8ECO	40	.5	58
G3FIJ	77		
USFIJ	44	13	57
G4BMM	45	11	56
G8CBU	48	7	55
G8HOA	37	7	44
G8FUI	3.6	8	43
Carui	33		
G8GLS	36	6	42
G8BBP	37	5	42
GW3XJ0	49 50 51 46 49 44 45 48 37 35 36 37 31 32 29 27 20	5 10	41
G2AXI	22	8	40
CARNI	32		
G4DNJ	32	5	37
G8GXE	29	5	34
G3SHY	2.7	6	33
GW4BXE	20	11	33 31
CIEVA	20	11	31
G3FKP	29	2	31
G8HYH	29	2 4 2 6	31 31
G8FMK	27	2	29
G3SXK	ži		27
	21	0	21
G8BPJ	23	2 4	25
G3EKP	15	4	19

### FOUR-METRE ANNUAL TABLE Final placings at December 31, 1974

Station	Counties	Countries	Total
G3NHE	56	6	62
G3DAH	51	8	59
G3OHH	46	7	53
G5DF	44	7	51
GD2HDZ	41	6	47
G3FIJ	33	4	37
G4AGE	29	4	33
G3XDY	29	4	33
GM3ZBE	28	4	32
G3EKP	21	7	28
G2AX1	21	3	24
G3SHY	15	3	18
G4AEZ	15	3 2 2	17
GW4BXE	12	2	14
G4BMM	8	2	10

now around the 28-30 mark in both modes but initiating and completing contacts is still being made difficult by the selfish habit of the power-crazy few who insist on running umpteen watts into multi-multi element beams. G3BHW can access Oscar VII with 11 watts into a 14-ele array on 70 cm., but this is perhaps exceetional, and cannot be achieved on the more distant orbits, but it is an indication that 100 watts e.r.p., is all that is required for reliable access to any orbit. Similarly, G3COJ finds he can access a Mode "B" overhead pass with as little as one watt to a helix, although he has had to up the power somewhat to get his 25 countries in the log. He is getting results into the U.S. after 2300z when the high power DL's are out of range.

Finally, useful gen on both Oscar satellites may be gleaned from the special Oscar nets which operate on 3780 MHz at 1015z each Sunday morning, stage-managed by G3IOR, and the 144-28 MHz net operated by G8CSI on Sunday evenings at 1930z.

We shall be very pleased to receive details of your results and gear in use. Good

### Contests

Results: The March & District ARS demonstrated once again the excellence of their contest gear when they followed up their success in the VHF NFD event with a win in the October VHF/UHF contest, in spite of the fact that they were operating on 432 MHz and 1296 MHz only. A lead of some 5000 points over G3WGD/P, Wiltshire, is pretty conclusive. G3JVL (Hayling Island) was the leading fixed station operator, scoring 64,000 points from 70 cm, and 23 cm. operation.

GW3UCB/P had a convincing lead over G3NHE in the November 144 MHz CW contest and were also the leaders in the 432 MHz SSB event. The latter attracted a smallish entry, hardly surprising perhaps in view of the date towards the end of the year when conditions are unlikely to be anything like their best, and it is to be hoped that the contest committee will find a space for a follow-up, perhaps during the summer or early autumn of this year, when the growing number of exponents of this art will have another chance to demonstrate the superiority of this mode over others.

Forthcoming Events: January 18/19, 144 MHz CW; January 19, 70 MHz CW; February 2, 432 MHz Open.

Annual Calendar: It may be noted that the contest calendar for 1975 eliminates the 432 MHz July Open and replaces it with one in November, and deletes the July 70 MHz Open. No Cumulatives have yet been announced for either of these two bands.

### VHFCC Awards

During 1974, 30 readers gained VHF Century Awards. Of these, 29 were for operating on 2m. and two for 70 cm. work, and before you correct the arithmetic, be it noted that G4AGE claimed for both bands. This compares with a total of 27 claims for 1973 and 44 for 1972—a bumper year.

Although the rules governing the issue of this Award are published at frequent intervals, we give them again here for the benefit of new readers,

To qualify for membership you must have worked, and got QSL cards for, 100 different stations on either 4m., 2m. or 70 cm. This does not exclude you from claiming the Award for all three bands provided you have the 100 cards for each. All contacts must have been made from one fixed OTH, although it is permissible to claim for QSO's with mobile and portable operators from your home location. This means that if you move OTH you may have to start collecting cards all over again, but this is just hard luck! Should your callsign change during the period you are amassing your cards, for example from G8 to G4, this should be noted on your claim and a mix of cards will he accented.

A list of the 100 stations worked anot cards), showing date, callsign and location. should be sent to: "VHF Bands," SHORT MAGAZINE, BUCKINGHAM, ICAPE MK18 1RO together with details of your station equipment and a brief resumé of your career as a radio amateur. You will then be asked to forward six QSL cards, chosen at random from your list, for verification purposes, and if these are all in order they will be returned to you with the Award. Quite simple really, isn't it?

Although 231 Awards have been issued for Two Metres, there have so far been only 18 for 70 cm, and seven for 4m., and this in no way reflects the growing activity on these bands. We should welcome, therefore further claims for "Centuries" on 4m. and 70 cm., representing as they do, a greater challenge and achievement than is the case for 2m, where the amateur population is so much higher.

Finally, we announce the Award of twometre Certificate No. 231 to G8HUU, Paul Newman of Thame, Oxon. He runs a Pye Vanguard with 28 watts input of AM or phase mod. to an 8-ele. Yagi at 40ft. Rx is a Sentinel pre-amp into an RA-1.

### Hic et Ubique

Four Metres: GB3SU, the erstwhile Sheffield beacon, has now been moved to a site 3 km. SE of Buxton, at Harpurhill, Derbyshire, a location some 1,000ft. a.s.l. The move was completed over the weekend of December 13 and, with the exception of a transformer fault in the PSU, has been operating perfactly since. Certainly, the signal is much improved in the South-East, and is reported as 5 & 9 + by G3OHH in Mow Cop as against 5 & 8 previously. In Herne Bay, the average is 5 & 5 against the earlier 5 & 3 with OSB to noise level. The new Sussex beacon, GB3SX, was received for the first time by G3OHH at 559 on January 5. Admittedly, conditions were a bit up, but the sooner the horizontal dipoles are in position the better. one would think, as the ground plane is

obviously not so bot. A newcomer to this band is G3ONX (Tuffley, Glos.). He runs the 4m, version of the DL6HA converter into a 6-ele, beam at 20ft, and although he only has some 5 watts of SSB available at the present time, this is shortly to be increased to 25 watts which should make him a good signal at DX range. He is QRV most evenings and weekends. Another newcomer to 4m, is G3SXK, who is putting out a good signal on the band on Sunday mornings, G3RSI (Camberley, Surrey) now runs 40 watts to a 4-ele, beam at 400ft, a.s.l. and G3XBY of Hatton, Warks., has increased his e.r.p. somewhat by a monster 8/8 slot-fed Yagi. He says that it is fascinating to watch it in a high wind when the elements, the booms and the mast all bow in different directions! In Wales, GW3XJQ is preparing to come on 4m. with a low band Ranger and provide thereby a signal from West Glamorgan.

Up in Lanarkshire, GM3MXN and GM3NRP are both operational and are looking for DX contacts on Sunday evenings from 2230z onwards. GM4CXP in Roxburgh also has plans well advanced for coming on with 10 watts of AM'CW, GM3ZBE in Inverurie now has the 4m, beam installed in such a way that he no longer has to go on to the roof to turn it every time there is an aurora! He has found 70 MHz to be the most interesting during 1974, and noted an increasing amount of activity. He runs 100 watts on the hand

Two Metres: GB3MH, the Malvern Hills repeater, was brought into service early in December and has been radiating a good signal on 145-775 MHz, input on 145-175 MHz. GB3SN in Hampshire is still transmitting a steady carrier and callsign pending completion of the installation at Four Marks.

Ex-GW8FOL is now GW4DRR and is on 2m. from Anglesey. He reports an El net on 144.2 MHz, or thereabouts, every Sunday morning at 1200z and this is confirmed by E17D. Over in Haverfordwest, GW8HVP hopes to have the QQV06-40A back in service again shortly, and this will give him 150 watts to feed the multi-element quad antenna which he proposes to erect. He and GW4CBR are planning a comprehensive series of tests on quad antennas during the Spring, and we shall look forward to hearing from them with some recommended designs for this type of radiator, which seems to be arousing increasing interest for VHF work. GW3KGD, also in Haverfordwest, is reckoning on pushing up his score for the 1975 VHF Tables with an FT-250 prime mover and a Europa transverter, which should give him some 60 watts output into the 6-ele, beam at 210ft. a.s.l. and will make him an attractive target for those looking for Pembroke.

G8JRZ should be on 2m. shortly with an FT-220 and a 5-ele. Yagi. He would particularly welcome SWL reports, to 42, Mora Avenue, Chadderton, Oldham, Lancs. OL9 ()EJ. G4DLU (Banbury) is certainly not wasting much time-he has had 600 + QSO's on the band. He runs 15 watts from a QQV03-20A and uses an 8 MHz VFO. The 7-ele. Yagi at 15ft, puts a good signal into the North of England-the 425ft. a.s.l. QTH helps, of course. G8JAJ (Cheltenham) is working against the odds in that he only has 500 mW of AM to an indoor 6-ele., but his Parabeam has now arrived and he proposes to feed that with some SSB, which should help. He is working

### THREE BAND ANNUAL VHF TABLE

Final Placings, December 1974

						_	
	FOUR METRES TWO METRES		70 CENT				
Station	Counties	Countries	Counties	Countries	Counties	Countries	Points
G3NHE	56						
G5DF	36 44	6 7	74	18	56	11	221
GD2HDZ	41	6	66	16	38	6	187
G3DAH	51		80	13	38	7	185
G4AGE	29	8 :	63	18	35	9	184
G3XDY	29	4	67 72	11	42	8	161
G8EOP		4		12	21	8	146
G3OHH	46	7	71	13	42	10	136
G3FIJ	33	4	56	11	12	2	134
G3BW		4	44	13	15	4	113
GM3ZBE		_	68	11	22	4	105
GW8FOL		4	48	13	4	6	103
GW8FUL G4CZP	_	_	81	16	i —		97
			79	14	<del>-</del>		93
G4AEZ	15	2	46	12	14	3	92
GW8FKB	_	_	77	10	1	1	89
G4BMM	8	2	45	11	19	4	89
G8GHZ	_	_	67	10	9	1	87
G8GNE	_	_	49	12	23	3	87
G8HBQ	_	_	61	9	12	3	85
GM4CXP	-	-	68	12	_		80
G3SHY	15	3	27	6	23	5	79
GW3KGD	_	_	64	15	_	— i	79
GW8VXQ	_	_	60	13	1	1	75
G2AXI	21	3	32	8	9	1	74
G3AHB		_	55	10	7	1	73
G8ECO		-	49	9	12	2	72
G8DGR	-	_	52	11	4	1	68
G8FMK	_	_	27	2	34	3	66
G4DHF	_	_	56	9		_	65
GI8EWM	_	-	52	9	1	1	63
G8FWB	_	_	52	10	-	_	62
G8HHI	_	-	52	10	_	_	62
G8GGP	_	_	50	9	_	_	59
GW8HVP	_		51	8		_ !	59
G8CBU		_	48	7		-	55
G3EKP	21	7	15	4	2	2	51
G8FUI		_	35	8	5	2	50
GW4BXE	12	2	20	11	_	_	45
G8HQA		_	37	7		_	44
G4DNJ	_	_	32	5	5	1	43
G8GLS	_	_	36	6	_	-	42
G8BBP	_		37	5	-	-	42
GW3XJQ	_	_	31	10	-	_	41
G8GXE	_	_	29	5	1	1	36
G3FKP	_	-	29	2	_	_	31
G8HYH	-	_	27	4	_	_	31
G8BPJ	_	_	23	2	1	2	28
G3SXK	_	_	21	6	_	_	27

### Notes:

- 1. This is the final Table for 1974.
- From January 1, 1975 the new county organisation for England and Wales will be used in the compilation of the Tables for 1975. Throughout 1975, Scottish counties will remain unchanged for the purpose of this Table.
- 3. Claims should be sent to: "VHF Bands," SHORT WAVE MAGAZINE. BUCKINGHAM, M.K18 1RO starting now.

for his full ticket and is to be congratulated on his initiative—he is only 14 years of age! We were sorry to learn that G3XDY lost his antennae in the winter gales and that that fact, and a change of job location, will keep him off the 2m. air for some time. He will try and do a little /P operating though.

Seventy Centimetres: G3BW up in Whitehaven has been plugging away getting some 70 cm. gear operational and is reaching finality with it. The final set-up will be a Microwave Modules transverter driving a 2C39A into a 4CX250B with a 46-ele. Multibeam on the end-which should make it very much easier to work Cumbria than it has been up to now! In Enfield, G4AEZ now has SSB available from a DJ6ZZ transverter (glad to know that someone can make them work!) into a 2N4430 and BLY98 which gives him about 5 watts of RF. The potential of SSB on this band was demonstrated to him when he worked G4BEL at 50 miles with only 40 mW of output!

Twenty-Three: GM3ZBE in Inverurie has completed his tripler (2C39A) for this band and expects to be QRV shortly as he has the rest of the gear ready to go. We are pleased to welcome G8AAY (Wimborne, Dorset) to the band and also to get a substantial claim for the All-Time Table from old-timer G3OBD in Poole, Dorset. His four countries and 24 counties include G, F, GC and GW (Monmouth and Brecon). He mixes 1152 MHz and 144 MHz from a Liner in a 2C39A and this in turn drives another 2C39A with 1,000 volts on the anode to 150 watts input. The Rx is a radial cavity mixer with a twostage BFR90 pre-amp into an AR88 tuning 24-26 MHz. The antenna comprises two. 26-ele. loop quads, to the G3JVL design, with a power divider. The All-Time 23 cm. Table will be published again next month.

Three-Band Annual VHF Tables We are very pleased to congratulate Martin Dann, G3NHE of Sheffield, on his leading place in these Tables with an outstanding score of 221, the first double century ever achieved. His thus repeats his success of last year. He adds to this feat by retaining the leading place in the 70 cm. Table and also heading the 4m. list. GW8FOL, now GW4DRR, retains his lead in the Two-Metre Table.

It is not easy to assess the reason for the drop in the total number of Table claims. It has been suggested that the arrangement is "unfair" to the G8/3 who is denied the use of 4m., and that separate Tables should be established for Class-B licencees, but this rather misses the point—you could still head the 2m. or 70 cm. list in competition with Class-A operators, and one would hope that the element of competition might encourage those who do not, or cannot, operate on 4m. to take steps to ensure that this band becomes available to them!

### Deadline

Deadling for the March issue is February 7 so please get all your notes and claims in by then. We shall be starting off the new Annual Tables with the next issue, but claims go from January 1 to December 31 as usual. Send it all to "VHF Bands," SHORT WAVE MAGAZINE, BUCKINGHAM, MK18 IRQ. That's it for now so cheers and 73 de G3DAH.

### THE MONTH WITH THE CLUBS

### By "Club Secretary"

(Deadline for March issue: February 6)

ONCE more the time comes round for a "Clubs" piece—the first one to be tackled by your conductor for 1975, although of course it will be the second one to readers. As one might expect, a few points fall to be mentioned. Last time out, as the tailpiece indicated, some eight unfortunate Club letters were in a packet of Christmas mail which went wildly astray—involving telephoning around in a frantic effort to get at least a mention into the piece and the secretary data into the Panel—quite a kerfuffle indeed.

For this time, space is once more at a premium, just when, partly because of that situation, we have a bumper crop to take in. This being so, it has been decided that the only way to "make" space is to revert to the old "Short Notices" box, in which appear basic data are given. So... if you can't find what you expect in the body of the piece, look at the Short Notices panel. Wherever they appear, each Club mention will result, as always, in an entry in the Panel of Secretaries.

### Southerly

A change of arrangement is noted at Mid-Herts.—there will be no more Thursday meetings in 1975, and instead the third Monday in each month is being booked at the Civil Centre, Prospect Place, Old Welwyn.

Having, as so many groups do, held their AGM in January, we could hardly expect the Edgware people to be too sure of their bearings. The booked nights are and will continue for the moment to be the second and the fourth Thursdays, at 8.0 p.m. for 8.30, at Watling Community Centre, 145 Orange Hill Road. It is generally the routine that the initial session in a given month is the "formal" do, with a speaker or films or whatever, while the second one is informal.

The February 15 date for Crystal Palace is the AGM, at Emmanuel Church Hall, Barry Road, London, S.E.22.

Silverthorn have so much for members to put in their Newsletter this time that they have no room to give details of the programme! However, they are known to assemble on a weekly basis, and the venue is Friday Hill House, Simmons Lane, Chingford, London. E.4,

where they have quite a nice set-up going.

Not only do they quote all the details about the venue in their Newsletter at Southgate, but one notes in addition that if one contacts the compiler of said newsletter, intending visitors can be fixed up with a map to help them home in—a good idea, this one. It is always the second Thursday of the month with this group, the Hq. address being the Scout Hut, Wilson Street, Winchmore Hill, London N.21. Looking at the newsletter, one cannot help wondering who was the subject for the radio amateur cartooned on the newsletter front cover?

While he hoped he was not too late, the Maidstone YMCA Scretary was in fact out of luck last month. This Club has a very nice set-up indeed, which can be seen by attending the Sportscentre in Melrose Close, any Friday evening. The general form seems to be for two "Beginners" nights of R.A.E. and Morse, all informally done, the other two being set aside for lectures of one sort and another. The class nights, then, are February 7 and 21, with the 14th and 28th given over to lectures, the former being for G3VTT on the curing of Breakthrough and Interference, the latter being for a talk about Slow Scan Television.

The Echelford offering currently to hand is rather more concerned with Christmas than February—but they found a corner to indicate, provisionally, that February 10 is scheduled for a BBC type to come and talk microphones, while the 27th should be equally interesting—it has G3KKQ distilling for the benefit of all the lore of the good operating, whether in contests, the DX chase or whatever.

Acton, Brentford & Chiswick have a secretary who has been serving them up with the sort of meetings they want ever since your conductor started this piece. This time it is G3PZK, to talk about and demonstrate the FT-75 in the mobile context, on February 18, at 66 High Road, Chiswick, London, W.4.

Although our Cray Valley newsletter is a little behind the times for us, covering as it does the January doings, it enables us to say that it is normal for them to foregather at Eltham United Reformed Church Hall, I Court Road, London, S.E.9 and to do so on the first and third Thursday in each month. Normally, the first one is the

formal talk, the second the informal or ragchew session.

Milton Keynes have their dates reserved at the Lovat Hall, Silver Street, Newport Pagnell, and it is here, on February 10, that G8COB of J-Beam comes along to talk about "VHF Aerials." And, one could ask, who better than Vic Hartopp?

The natter sessions for Reigate are the first in the month, this time February 4 at the "Marquis of Granby" in Hooley Lane, Redhill; as for the formal do, this is at St. Mark's Church Hall, Alma Road, Reigate, on February 18, and will be devoted to an evening of films.

It's the 6th and 18th you have to reserve if you mean to look in on Madenhead at their Hq. in the British Red Cross Hall, The Crescent The first meeting of the month is a Grand Junk Sale, and for the second one G4CDL and G4CDZ get together to discuss the Design and Construction of an Integrated-Circuit Transceiver for Eighty Metres—maybe a fit lecture to go on the circuit to other Clubs on tapeand-slide? (Or even an article for the MAGAZINE? Editor).

It seems to be a weekly-on-Tuesdays routine at West Kent. February 7 (for an Audio Night) and the 21st are at the Adult Education Centre, Monson Road, Tunbridge Wells, while the alternates are at the Drill Hall in Victoria Road.

Now to Verulam, who seem to have taken root in the Market Hall at St. Albans; on February 19 they will be there for a session on homebrew equipment, of the "ancilliaries" variety.

Some readers of the older generations may recall the Medway Hq., the Aurora Hotel, Gillingham, as it was in the first place built as the wartime NAFFI Club. Today's Amateur Radio group can be found there on any Friday evening, the details being obtainable from G8GHN—see address Panel.

### Westerns

Something we could all do to know about, even if it does not have any connection, directly, with radio, is the topic on February 22 at Torbay, when Peter Allen tells the group all about the Brixham Cheshire Home. In addition to this Saturday-evening affair, the group are at home on Tuesday evenings at Bath Lane, 94 Belgrave Road, Torquay.

For Plymouth, you have to find first of all the St. Andrews roundabout, then the "Breton Arms" in Buckwell Street, at the rear of which you will find the Virginia House Settlement, in which the

group meets on every first and third Tuesday in the month.

One always wonders, looking at the map, whether to put Hereford into the Midlands or the West; this time we plumped for West. They get together on the first and third Friday in February, and for details of the goings-on you will need to get in touch with G4CNY (as Panel) or just turn up at the County Control, Civil Defence Hq., Gaol Street.

A subject which is not too close to radio but which is available to fill a hole in a programme in most areas is one on Crime Prevention, with particular reference to the home; it is to be given at Cornish on February 6 by Sergeant Watmore of Devon/Cornwall Constabulary, the venue being the normal one in the SWEB Clubroom, Pool, Camborne.

### The Homeless Ones

We mean of course, those groups with no territorial ambitions in the local-Club context, not the candidates for the Shelter publicity treatment.

Our first one bears the neat title "Sprat" and is the first newsletter of the QRP Club, now fully in being. If you operate, or are interested in, real QRP working in the European 5-watt context, or QRPP in the W/K areas, then you should join up with this group. Drop a line to G3RJV at the address in the Panel for full details.

Another one your scribe looks forward to reading is the B.A.R.T.G. effort, although it must be admitted that the current issue of their newsletter is somewhat cluttered with advance notices of various contests for the RTTY fans. Anyone who runs a 'printer on the amateur bands should decide to become a member.

A good thought appears in the Christmas issue of Radial, the R.A.I.B.C. publication—we can hardly call it just a Newsletter!—

### PLEASE NOTE!

Closing dates for this feature for the next few months will be: February 6, March 6, April 3 and May 8. These are final dates after which material cannot be taken in but will be held over for the month following.

the idea being to become aware of any disabled members and to make a special effort to go and pay them a visit. In many cases, as the writer knows, life for the disabled SWL would be vastly lightened by a visit from a "real live ham," and a chat for a few minutes. If you don't know anyone to visit locally, try asking Hq.-the Secretary's address is in the Panel.

No need, surely, to define the R.A.F. A.R.S. as being for serving or ex-members of the Royal Air Force. One notices that G3WHM, QTHR, is involved with the restoration of the wartime Lancaster bomber at the Museum of the R.A.F., Hendon, and is looking for: The Rotary converters for the 1155/1154 rig, a Gee Radar Indicator (your conductor works for the firm that originally made Gee, but he couldn't find one!); the H<sub>2</sub>S equipment with its associated indicator. the Brown enclosed-type Morse key, and the D/F Indicator which was used with the R.1155 receiver. If you have any of these, even incomplete or modified ones, pass them on for this worthy objectiveand while you are at it, mention it at your local ATC Squadron or R.A.F. station, so they can make that Lanc. look just right.

British Rail covers all the various parts of that widespread organisation, and keeps in contact by way of a regular Newsletter on the one hand and net operations on the other; for details, contact G3ILC-

see Panel.

Finally in this section we have to mention the Amateur Radio News Service, in touch with almost every Club in the country by way of G3FPK's recent circular, and wanting to reach others. Briefly, the group is concerned with promoting co-operation between different Amateur Radio club Newsletters and their compilers. There is an annual Newsletter contest, in which yours is judged along with others in its class-there are numerous grades-for the title of Best. The

U.K. representative for this American ploy is N. A. S. Fitch, G3FPK, 40 Eskdale Gardens, Purley, Surrey, CR2-1EZ.

That part of the country where on old maps you find the inscription "Here be Strange Monsters!"

To go to a Hull meeting, on any Friday evening, you look for 592 Hessle Road, which is near the local flyover. At the time of their letter this programme was still provisional: February 7, a practical demonstration of the "/M QSO," with G4BHF as control; on the 14th, G8IED is to take as his subject "The Finishing Touch." G3PQY on "Aerials," will be on February 21, and finally, on February 28, G3RDM is down to give a mystery talk.

Also in that great city is the Hull University Club, from which G8EDS writes with a "view to proving we exist!" At the moment all but one of the licences held are of the G8/3 kind, and nine members took the R.A.E. this last time; so it looks a bit as though 145 MHz will be enlivened in the Hull area. For more details on the goings-on, contact said G8EDS-see Panel.

The Sunderland group have their Hq. at the Polytechnic, Priestmans Buildings, and the arrangement seems to be first and third Tuesdays. Again, more details from the Secretary, as in the Panel.

East Lancs, cover the area surrounding Blackburn, with their Hq. at the YMCA, on February 6-a good one on which to make the first visit, as it is a surplus equipment sale.

Over to Harrogate where a familiar handwriting not seen for many years has now turned up as their secretary, namely G81BB as he now is. The lads get together at Christ Church Further Education Centre, Church Square, every Monday evening; they have the facility to

### Names and addresses of Club Secretaries reporting in this issue.

ACTON, BRENTFORD & CHISWICK: W. G. Dyer, G3GEH,

188 Gunnersbury Avenue, London, W3-8LB, AMATEUR RADIO NEWS SERVICE: N. A. S. Fitch, G3FPK, 40 Eskdale Gardens, Purley, Surrey, CR2-1EZ, B.A.R.T.G.: D. Beattie, G3OZF, Mayerin, Churchway, Stone,

Aylesbury, Bucks. (0296-74 354.)
BEDFORD: S. Felts, G8FMG, 6 White Lodge Close, Kempston,

Beds. (Bedjord 852414.)
BISHOPS STORTFORD: C. Harlow, G8BTK, Thorn Cottage. Old Mead Lane, Henham, Elsenham, Bishops Stortford,

BRITISH RAIL: L. C. Carter, G3ILC, 35 Barnfield Gardens,

Kingston-upon-Thames, Surrey, KT2-5RH.

BROMSGROVE: J. Dufrane, 44 Hazelton Road, Marlbrook, Bromsgrove (7694), Wores.

BURY & ROSSENDALE: M. Howarth, G8ECM, 11 Worthington Avenue, Hopwood, Lancs. (Heywood 65911.)

CHELTENHAM (RSGB): G. D. Lively, G3K11, 131 Mandaring Way, Wymans Brook, Cheltenham (34785), Glos. CORNISH: H. Webster, G3XTF, Crandale, Gillyfields, Redruth

(6905), Cornwall, CRAY VALLEY: P. F. Vella, G3WVP, 78 Hurst Road, Sidcup,

Greater London.

CRYSTAL PALACE: G. M. C. Stone, G3FZL, 11 Liphook Crescent, London, SE23-3BN, (01-699 6940.) DERBY: F. C. Ward, G2CVV, 5 Uplands Avenue, Littleover, Derby (21931), DE3-7GE.

DERBY (Nunsfield House): I. Cage, G4CTZ, 25 Petersham Drive, Alvaston, Derby, DE2-0JU. EAST LANCS: D. Kitson, G3TRK, Roseville, Bent Lane,

Colne, Lanes, ECHELFORD: A. J. M. Wenham, G3ZXA, 28 Pinewood, Sunbury-on-Thames, Surrey, TW16-6SG, EDGWARE: A. J. Masson, G3PSP, 62 Coldharbour Lane, Bushey, Herts., WD2-3NY. (01-930 6427.) FERRANTI (EDINBURGH): N. F. MacLeod, GM4DHN, 54 Drumbraw South, Edinburgh 12. (031-334 1098.) HARROGATE & KNARESBOROUGH: D. Boniface, G81BB, 11 Halmefield Road Rinon Yorks Colne. Lancs.

11 Holmefield Road, Ripon, Yorks,
HARROW: L. Light, G3KDL, 22 Chippenham Avenue,
Wembley, Greater London. (01-902 2570.)
HEREFORD: S. Jesson, G4CNY, 181 Kings Acre Road,
Hereford (3237).

HULL: F. Moss, G8GDD, 334 Ings Road, Hull (76603), Humber-

HULL UNIVERSITY: J. Hind, G8EDS, Students Union, The University, Cottingham Road, Hull, Humberside, HU6-7RX. MAIDENHEAD: E. C. Palmer, G3FVC, 37 Headington Road, Maidenhead (20107), Berks., SL6-5LA. MAIDSTONE (YMCA): G. H. Taylor, G4BNI, 26 Valley Drive,

Loose, Maidstone (43976), Kent.

MEDWAY: C. R. Blackmur, G8FHN, 39 Harptree Drive, Walderslade, Chatham, Kent, ME5-0TH. MID-HERTS: J. U. Burke, G3HEA, 15 Daltry Road, Stevenage,

Herts., SG1-4AW.

Herts., SG1-4AW.
MIDLAND: A. L. Walton, G3ZKQ, 243 Barnes Hill, Birmingham, West Midlands, B29-54J.
MILTON KEYNES: T. M. Rabbitts, G8HUM, 39 Vandyke Close Milton Keynes, Bucks., MK17-8UU.
NOTTINGHAM: S. F. Claringburn, G8HLD, 49 Fernleigh Avenue, Westdale Lane, Nottingham, NG3-6FN.
PLYMOUTH: S. E. Croft, 2 Crozier Road, Mutley, Plymouth, Dayon Devon.

QRP CLUB: Rev. G. C. Dobbs, G3RJV, 61 Park Street, Cleethorpes, South Humberside.
R.A.F.A.R.S.: The Officer Concerned, R.A.F. Amateur Radio

Society, R.A.F. Locking, Weston-super-Mare, Avon. R.A.I.B.C.: S. R. Boakes, G3HXN, Cambridge Villa, Bristol Road, Cambridge, Glos., GL2-7BQ, REIGATE: R. H. Mundy, G3XSZ, 2 Conifer Close, Reigate

(43130), Surrey.
SILVERTHORN: C. J. Hoare, G4AJA, 41 Lynton Road, South Chingford, London, EA4-9EA. (01-529 2282.)

SLADE: J. E. Drakeley, G8GRC, 186 Conway Road, Chelmsley Wood, Birmingham 37, West Midlands. (021-770 3474.) SOLIHULL: L. G. Boswell, G4AEJ, 170 Kestrel Avenue, Yardley, Birmingham, West Midlands, B25-8QX.

SOUTHGATE: B. Oughton, G4AEZ, 48 Morley Hill, Enfield. Greater London. (01-366 7166.) SOUTH MANCHESTER: D. Holland, G3WFT, 7 Alcester

Road, Sale, Cheshire. SPALDING: R. Harrison, G3VPR, 38 Park Avenue, Spalding, PEH-IQX.

STEVENAGE: C. Barber, G4BGP, 473 Canterbury Way, Stevenage, Herts., SGI-4EQ.
SUNDERLAND: P. Barker, 15 Buttermere Street, Grangetown, Sunderland, Tyne & Wear, SR2-9NJ.
SUTTON & CHEAM: A. Keech, G4BOX, 26 St. Albans Road,

SUTION & CHEAM: A. Keech, G4BOX, 26 St. Albans Road, Chean, Sutton, Surrey.
TORBAY: M. Yates, G3UIQ, Top Flat, 23 Waverley Road, Newton Abbot (3025), Devon.
WEST KENT: M. Stanton, G4CCQ, Sweetbourne Cottage, Hastings Road, Lamberhurst (393), Kent, TN3-8JG.
WHITE ROSE: K. R. Robson, G3VTY, Flat 7, 34 Saint James
Drive Moreforth, Level Ware Verleber 7.

Drive, Horsforth, Leeds, West Yorkshire.
WIRRAL: H. Crofts, G3DLF, 3 Barmouth Road, Wallasey,
Merseyside. (US1-638 2515.)
WOLVERHAMPTON: J. Nicholls, G8GCV, 27 Denham
Gardens, Finchfield, Wolverhampton, West Midlands,
WV3-8LW.

YORK: K. R. Cass, G3WVO, 4 Heworth Village, York, North Yorkshire.

The Star Radio Club, Leeds, had their third annual Christmas Jolly on December 18, with a large and enthusiastic attendance—here is some of the party. This Club has good permanent Hq. facilities at the New Inn Hotel, Bramley Town Street, Leeds, and for the occasion had not only "a glass of wine for the YL's," but also a disco, a raffle and the Birkett trade stand. And they put G3ZWA on the air as talkin on two metres—and as talk-home too, we may presume!



operate all the HF bands there, running a KW-2000A.

Over the Border, to Edinburgh next, where the Ferranti (Edinburgh) group has just been formed; the intent is that activities will be tailored to suit the membership, half of which is licensed. On February 5, they have an array of talent to introduce them to Microwaves, tackled by GM3DXJ and GM3OXX, who will not only talk about it but demonstrate as well.

At York they have had several interesting visitors of late; meeting weekly as they do, every Thursday, they manage to catch most of the interested amateur population within their coverage. Hq. is at the British Legion Club, 61 Micklegate.

White Rose have only a provisional date for the talk by G8ENN on Semi-Conductors, but no doubt much of the time will be spent in getting fixed up for the Rally on March 30—the first mobile Rally of the 1975 season. They meet on Wednesdays at 83 Town Street, Leeds, and on the first Sunday in each month to operate around 3740 kHz to try finding other Club stations to work.

### SHORT CLUB NOTICES

CLUB NAME	HEADQUARTERS LOCATION	MEETING MONTHLY
Bedford	United Services Club, The Broadway	Thursdays
Bishops Stortford	British Legion, Windhill	February 17
Cheltenham RSGB Group	Royal Crescent Hotel, Clarence Street	February 4
Derby	119 Green Lane, Derby	Wednesdays
Echelford	St. Martins Court, Kingston Crescent, Ashford, Middx.	February 10, 27
Harrow	Harrow Sea Cadets Hq., Woodlands Road	Fridays
Nottingham	Woodthorpe House, Mansfield Road	Thursdays
Stevenage	Hawker Siddeley Dynamics, Gunnels Wood Road	February 6, 20
Sutton and Cheam	The Library, Cheam	February 25

N.B.—In each case the Secretaries Name and Address appears in the Panel,

### The Midlands

What better group to start this section off than Midland. They have their Hq. at the Birmingham & Midland Institute, where they will be on February 18; details on the doings are not yet known to your scribe. Incidentally, for anyone a stranger to the area, the Midland Institute is in Margaret Street.

Looking through the Wwlverhampton Newsletter, one notes that in addition to the usual Monday evening sessions it has now been agreed to open the Clubroom on Thursday evenings as well, mainly for operating G8TA and other "practical" activities. The Hq. is at Neachells Cottage, Stockwell End.

A discussion on SSB is the Bromsgrove fare for February 14, the venue being Avoncroft Art Centre.

The second Tuesday of each month is the "main" meeting at Bury and Rossendale, with a lecture and whatever, but an informal gathering of the clans takes place on every other Tuesday; always at Mosses Community Centre, Cecil Street, Bury, unless they are having a visit.

VHF and D/F aspects of the South Manchester life are catered for on Monday evenings at the Club shack, "Greeba," Shady Lane, Manchester 23; the more formal Friday evening affairs are at Sale Moor Community Centre, Norris Road, so they have two evenings a week of activity at least.

The compiler of the Witral newsletter seems to have got his wish for technical articles—your scribe eagerly awaits Part II of the G3EGX balun saga. The Club is at the Sports Centre, Grange Road West, Birkenhead, on the first and third Wednesdays of each month, though we notice the routine had to be modified in January.

Every Friday seems to be the routine at Slade, at Church House, Erdington High Street, Birmingham. G8FTU is to talk about Communications by Radiotelephone Systems on the 7th. An evening of informal discussion entitled "QRU?" is down for the 21st, and on February 28 they have Food—the Annual Meal!

One snag about being chairman of the Solihull group has occurred to G3CES—he's been bashed into filling a gap in the programme, and on February 18 he will be asking "Where's the Watts?" The Hq., as ever, is Manor House, High Street, Solihull.

Some of the Spalding members travel over forty miles to attend meetings. They next do this on February 7, at the Teachers' Centre, Knight Street, Pinchbeck, when G3LOC will demonstrate his homebuilt SSB transceiver and comparing it with a commercial design should be interesting!

Nunsfield House is in Boulton Lane, Alvaston, Derby, and the members assemble each Friday in Room 7. February 7 sees a lecture on "Car Electrics and Interference Suppression." This is followed by a discussion on the New Shack, Room 9, and on the 21st they talk about all the past Club projects. Finally, on February 28, G3TVU will entertain them with "TV Special Effects."

### Signing Off

That's the lot for this time. Deadline for our next is tight, at Fehruary 6 latest for arrival at: SHORT WAVE MAGAZINE, BUCKINGHAM, MK 18 1RQ, marked "Attention Club Secretary." And don't forget that you should, for most effect, specify the March programme, the address for meetings, the secretary's QTH and, if possible, a telephone number. 73 & BCNU.

# **NEW OTH's**

This space is for the publication of the addresses of holders of new callsigns, or changes of address, in El, G, GC, GD, GI, GM and GW of stations not already listed. All addresses published here will appear in the U.K. section of the American "CALL BOOK" in preparation. Please write clearly and address on a separate slip to QTH Section. Be sure to give correct County designation and post-code.

- EIICS, Rev. Fr. F. Buckley, St. Mary's, Drumcar, Dunleer, Co. Louth, Eire. (Tel. 041 51211.)
- G3GKQ/A, Ribblesdale Electronics Society. Physics Laboratory, Adult Centre, Queens Road, Clitheroe, Lancs. (G. A. Roberts, G3GKO.)
- GD3ZND, QSL via J. R. Bartlett, E12BB.
- GW4CCS, Porth Grammar Technical School, Grawen Street, Porth (2701), Rhondda, Mid-Glamorgan, South Wales.
- G4CVY, D. J. Lawrence, Estrala, St. Merryn, Cornwall.
- GM4DAE, W. McMilian (ex-GM8HVE), 149 Easterhill Street, Glasgow, G32 8LE,
- GM4DEX, I. Sharp, Auchmuir Bridge, Leslie, Fife, Scotland.
- GM4DFF, A. Thomson, 29 Hazel Place, Leslie, Fife, Scotland.
- GM4DGS, D. A. Macleod (ex-VO9DM). 4 Mayburn Court, Loanhead, Midlothian, EH20 9EX, Scotland. (Tel. 031-440 0129.)
- G4DHK, R. J. Stanleigh, 35 Queens Road, St. George, Bristol, 5.
- GM4DHN, N. F. MacLeod, B.Sc., 54 Drumbrae South, Edinburgh, 12.
- G4DIF, D. A. Banks (ex-G8DIF), 22 Denton Avenue, Leeds, Yorkshire, LS8 1LE.
- G4DIX, M. Bennett, 6 Parkland Close, Sevenoaks, Kent, TN13 1SG.
- G4DKA, G. J. Kaye, 12 Franklin Close, Whetstone, London, N20 9QG. G4DKK, R. D. Forsberg, 123 Harestone
- Hill, Caterham, Surrey, CR3 6DL. G4DLC, B. M. Bourne, 125 Armshead Road, Werrington. Stoke-on-Trent.
- ST9 OFL. G4DLJ, B. Whawell, 24 Greenbank Drive, Stoneyford Roac, Sutton-in-Ashfield (5473), Notts.
- G4DLR, C. E. Freeman, 32 The Paddocks, Nuthall, Nottingham.
- G4DLW, D. W. Plant, 13 Highfield, Elton, Chester, Cheshire, CH2 4PE. (Tel: Thornton-le-Moors 433.)
- G4DMN, R. A. Smye, Windle Marsh, Manorial Road, Parkgate, Wirral, Cheshire, L64 6QW.
- G4DMO, M. V. Rubeck, 129 Marine Parade, Leigh-on-Sea, Essex, SS9 2RF. (Tel: 0702 77081.)
- G4DMS, P. J. Freeman (ex-G81LA), 1 Littleworth, Greens Norton, Towcester (50632), Northants.
- G4DMX, J. H. Mitchell, 44 Elwood Road. Bradway, Sheffield, South Yorkshire, S17 4RH.
- G4DNJ, A. S. Grisley (ex-G8HQQ), 45 Ramsdell, Stevenage, Herts., SGI 1QY.
- GM4DNM, Rev. S. J. Smith, S.T.L., Ph.L., St. Ninians, Cardenden, Fife, KY5 0JG, Scotland. (Tel: 059-272 224.)
- G4DNU, M. F. Ward, 24 Queensway, Grantham, Lines., NG31 9QD.
- GM4DOF, R. Davidson (ex-GM8CZU), 67 High Street, Lochgelly, Fife, Scotland. GI4DOR, G. Alford (ex-GI81DB), 57 Sunnyhill Park, Dunmurry, Belfast (610007), BT17 0PY, N. Ireland.

- G4DOT, Dorothy Moreton (ex-G8FXK), 26 Hardres Road, Ramsgate, Kent, CT11 7L.J.
- G4DPW, P. A. Leslie-Read (ex-G8FEP), 443 Ford Green Road, Norton-le-Moors, Stoke-on-Trent, Staffs., ST6 8LX.
- G4DPZ, D. A. Johnson, 29 Chatburn Road, Clitheroe, Lancs., BB7 2AW.
- G4DQF, K. A. Simpson, 47 Sherborne Road, Cheadle Heath, Stockport, Cheshire, SK3 0SN.
- GM4DQJ, R. M. Grant (ex-GM8INY), 31 Stormont Park, Scone, Perth, Scotland. GM4DQK, J. T. Kinghorn (ex-GM8HUM),
- 86 The Glebe, Kirkliston, West Lothian. EH29 9AT, Scotland. G4DQS, A. V. Lee, 31 Olives Meadow.
- Grange Road, Uckfield (4561), Sussex, TN22 10Y.
- G4DSC, D. Boniface (ex-G81BB), 11 Holmefield Road, Ripon, North Yorkshire, HG4 1RZ.
- G4DSP, Spalding & District Amateur Radio Society, c/o R. Harrison (G3VPR), 38 Park Avenue, Spalding, Lincs., PE11
- IOX. G4DTC, R. J. Howgego, I Colin Road, Caterham (47667), Surrey.
- G8HNW, M. A. Hoare, 11 Millmead Terrace, Guildford, Surrey, GU2 5AT.
- G8IXN, R. H. Watkins, 28 Beaconfields, Beacon, Camborne, Cornwall.
- G8IXS, G. A. Barker, 49 St. Anne's Road, Claines, Worcester, WR3 7PQ.
- G8IZR, W. Higginson, 1 Clive Road, Daisy Hill, Westhoughton, Bolton, Greater Manchester, BL5 2HQ.
- G8JAN, P. R. Biggadike, 49 Willow Road, Downham Market (2857), Norfolk,
- G8JBX, A. H. Bird (ex-G2BLU), 32 Downs Road, Maidstone (58426), Kent.
- G8JEO, R. Oven, 300 Kingsnorth Road, Ashford (21011), Kent TN23 2LX.
- GM8JGB, W. Fleming, 137 Carden Castle Park, Cardenden, Fife, Scotland.
- G8JGF, P. Walters, 55 Wharf Road, Pinxton, Nottingham, NG16 6LH. (Tel: Ripley 810280.)
- G8JHY, S. G. Small, 270 Castle Road, Chatham, Kent.
- G8J1Z, R. B. Blatchford, Trelawn, Bickington, Barnstaple, Devon, EX31 2JE. (Tel: 0271 3893.)
- GM8JJN, J. A. Pryde, 71 Fir Park, Tillicoultry, Clackmannanshire, FK13 6PL.
- G8JKA, P. L. Farquhar, 95 Agnew Road, Fleetwood, Lancs.
- GM8JKG, C. A. Luke, T. Eng (CEI), 76 Bonally Grove, Edinburgh, 13, EH13 0QB, Scotland.
- G8JKP, C. L. Mitchell, 9 Hearsall Avenue, Broomfield, Chelmsford, Essex, CM1 5DD. (Tel: 0245 440256.)
- GM8JKT, G. Lucas, 135 Wellshot Road, Kennoway, Fife, Scotland.
- GW8JLY, L. Leach, 3 Glen View, Waun Brynmawr Ebbw Road, Nantyglo, (310903), Gwent, NP3 4QW, South Wales.

### CHANGES OF ADDRESS

- EI4BY, T. F. Campbell-Davis (G3YMM), The Manse, College Road, Sligo Town, Eire.
- G2CZH, F. R. Scott, 17 Dreswick Close, St. Catherine's Hill, Christchurch, Dorset, BH23 2SY.
- G3AVE, F. C. P. Flanner, 6 Millbank Grove, Erdington, Birmingham, West Midlands, B23 7XS.
- G3FCK, A. W. McNeill (ex-GM3FCK), 40 Turnpike Road, Newbury, Berks., RG13 3AS.
- GM3IBU, A. W. Wright, Crosslea, 18 Dundas Crescent, Kirkwall, Orkney, KW15 IJQ.
- GI3JLA, A. E. Latham (El6AS), 9 Thornville Park, Omagh (3479), Co. Tyrone, Northern Ireland.
- G3INQ, W. J. Fuller, 117 Pennyfields Road, Newchapel, Kidsgrove, Stoke-on-Trent, Staffs.
- G3LSL, D. I. Lunn, 4 Priory Close, Mossley, Congleton, Cheshire, CW12 3JL.
- GM3MCH, N. Stewart, 25 Newmonthill, Forfar, Angus, Scotland.
- G3NOM, R. Gerrard, 37 Godward Road, New Mills, Stockport, Cheshire, SK12 3BU.
- GW3O1N, J. G. Nicholas, 51 Teynes, Coedeva, Cwmbran, Gwent, NP4 4TQ. South Wales.
- G3OSH, A. W. Haines, 5 Goose Lane, Horton, Ilminster (3349), Somerset.
- G3PXV, R. E. Wiseman, 26 Kings Hedges, St. Ives, Huntingdon, Cambs., PE17 4XU. (Tel: 0480 63568.)
- G3SJJ, J. C. Burbanks, I Burleigh Square Chilwell, Nottingham, NG9 5EW.
- G3TMB, J. M. Baker, 13 Christines Crescent, Burscough, Nr. Ormskirk, Lancs., L40 7S1.
- G3TTC, K. M. Orchard (ex-ZD8KO), 23 Pound Close, Stalbridge, Sturminster Newton, Dorset.
- G3TXW, Rev. P. Williment, B.Sc., 37 Nunroyd Avenue, Guiseley, West Yorkshire.
- G3VFB, A. R. Matthews, 6 Stanley Road, Deal, Kent.
- G3VPS, P. J. Lennard, 20 Bayham Road, Hailsham, Sussex, BN27 2NQ.
- G3VTZ, R. Roebuck, 19 Park Road, Ashley, New Milton, Hants.
- G3WJN, R. Hassell-Bennett, 654 Evesham Road, Crabbs Cross, Redditch, Worcs.,
- GW3YBN, C. Davies, 31 Park Prospect, Mayfield, Pontypridd, Mid-Glamorgan,
- South Wales. G3YMM, T. F. Campbell-Davis, QSL via El4BY (Stn. in London).
- G3YRM, C. H. Stanley, MBE, 142 Elm Tree Road. Locking, Weston-super-Mare, Avon.
- G3YRU, P. R. Wilby, B.Sc., Flat D, I Montpeilier Road, Ealing, London, W5 2QS. (Tel: 01-998 8474.)
- G3ZHX, I. Somers, 4 Priory Crescent, Aylesbury (83506), Bucks., HP19 3NU.
- G4AFM, R. W. Appleby, 3 Bunyan Close, Clifton Shefford, Beds. (Tel: Hitchin 811550.)
- G4BEX, D. B. Jones, 8 Garlands Close, Burghfield Common, Reading, Berks.
- G4BJQ, I. F. Ireland, Sandlehurst, 118 Mytchett Road, Mytchett, Nr. Camberley, Surrey, GU16 6EZ. G4BLP, S. Wootton, Oxenton House,
- Oxenton, Cheltenham, Glos., GL52 4SE.

# 508-514 ALUM ROCK ROAD BIRMINGHAM 8

021-327 1497 6313

G3FIK

Atlas-180

SOLID STATE
SINGLE SIDEBAND TRANSCEIVER



Hot off the 'plane from sunny California! This is the rig that really captures the imagination — take a look into the future of Amateur Radio with an ATLAS 180, £260.00 (Plus VAT)

**Sensational Atlas-180** 

Performance Specifications that establish new standards in the amateur radio market. Value engineering combined with craftsmanship produces the utmost in reliability.

Enhance your signal AND your Station with the PLANET 808 Speech Processor Not just a featureless box but first-class engineering and styling makes this unit an attractive and valuable addition to your Station.



(PLUS VAT OF £2.39 AND P/P 75p)



LAST BUT NOT LEAST!
ALL MAJOR UNITS IN STOCK BY THIS
PREMIER MANUFACTURER

USED EQUIPMENT - MANY CHOICE ITEMS

COLLINS — DRAKE — RACAL, Etc.

PLUS SPECIAL OFFERS ON DISCONTINUED SOMMERKAMP AND TRIO MODELS

AERIALS — ROTATORS — ANCILLARY EQUIPMENT, Etc. SEE RECENT ADVERTISEMENTS OR GET OUR LATEST LIST

A COUPLE OF STAMPS (WE'LL PROVIDE THE ENVELOPE) WILL BRING YOU OUR LATEST USED EQUIPMENT LIST OR INDIVIDUAL INFORMATION ON SPECIFIC ITEMS—18 PENCE BRINGS THE LATEST GLOSSY SWAN OR YAESU CATALOGUE (FULLY REFUNDABLE AGAINST EVENTUAL PURCHASE).

Northern Agent—JOHN ROWLEY, G3KAE, Scarborough. Tel: West Ayton 3039 Scottish Agent—RON TURNER, GM8HXQ, Wishaw. Tel: Wishaw 72172

AMATEUR ELECTRONICS UK

FREE SHURE MIC. WITH EVERY KW TRANSMITTER or TRANSCEIVER purchased

### T. & I. ELECTRONICS LTD.

### where equipment is fully overhauled

HEATHKIT GR64 Receiver				 £25.00 (£2.00)
HEATHKIT SB300 Receiver				 £95.00 (£3.00)
HEATHKIT DX 100 Transmitte	Br			 £50-00 (£5-00)
HAMMARLUND SP-600-JX R	eceive	er		 £160.00 (£3.50)
HAMMARLUND HQ-170 Rec	eiver			 £120-00 (£3-50)
KW-201 Receiver				 £100-00 (£5-50)
KW-2000A with A.C. P.S.U.				 £180-00 (£4-00)
KW-204 Transmitter				 £180-00 (£4-00)
KW VESPA Mk. II, with A.C. P	.s.u.			 £105.00 (£4.00)
EDDYSTONE EA12 Receiver				 £160.00 (£3.50)
STAR SR-550 Receiver				 £50.00 (£2.00)
EDDYSTONE 730 Receiver				 £95.00 (£3.00)
HEATHKIT SW-717 Receiver				 £30.00 (£2.00)
R.216 Receiver, V.H.F. Receiver				 £105-00 (£3-50)
WE CAN ALSO SLIPPLY ANY MAKE O	FNFW	/ FOU	IPMENI	 d have bleasure in

giving a few examples which are normally in stock:—

AVOMETERS. Model 7, Mk. 2, £48-82; Model 8, Mk. 5, £52-24; Model 40, Mk. 2, £48-82; Model 72, £20-06; Multiminor Mk. 4, £17-35; Standard Leather Carrying Case (Models 7, 8, 40), £69.80; Ever Ready ditto, £11-35; Multiminor Leather Case, £5-05; 10KV D.C. Multiplier for model 8 or 9, £9-00; 30KV D.C. ditto, £13-06; Pair of Long Reach Safety Slips, £1-93; Model EA113 Electronic Avo, £96-60; Model 272 Electronic Avo, £34-30; Model TT169 Transistor Testor, £20-06. All above post free in U.K. Trade and Educational enquiries invited. All other AVO and TAYLOR products available, ask for quote.

S. G. BROWN'S HEADPHONES. Type "F" 120 ohm, 2000 ohm, 4000 ohm, 410-80 (\$0p); Rubber Earpads for same, 70p per pr. (10p); Standard Jack plugs, 24p (4p).

EDDYSTONE EQUIPMENT. Please enquire.

CODAR EQUIPMENT, PR40, £11-00 (60p). Leaflets on request.

present conditions we regret that all prices are subject to alteration without notice.

NOTE: 8% VAT must be added to all prices, new and secondhand, inc. carr. and packing.

Corriage for England, Scatland and Wales shown in brackets, Terms: C.W.O., Approved Monthly Accounts, Hire Purchose and Part Exchange. Special facilities for extart,

ALRT & L

- \* We have full H.P. facilities.
- \* Part'exchanges are a pleasure.
- \* We purchase for cash.
- \* We offer a first-class overhaul service for your electronic equipment, whether you are an amateur or professional user.
- \* We have EASY Parking facilities,
- We welcome your enquiries for specific items which although not advertised, may very well be in stock.

PARTRIDGE "JOYSTICKS," "New Lightweight VFA" £12-10 (60p): "JOYMATCH" 111. Aerāl Unit, £12-10 (60p). LO-Z500, £17-60 (60p); ATU kit. £5-00 (50p); ATU assembled, £6-05 (50p); Artificial earth, £6-00 (50p); Aerial Bandswitch, £6-00 (30p). Literature on request.

TRIO EQUIPMENT. Please enquire.

SHURE MICROPHONES, 444T, £15-00 (40p); 444, £13-00 (40p); 401A, £6-50 (30p); 201, £5-40 (30p); 202, £6-00 (30p). Full details on

KEYNECTORS, piano key mains connector units, £4-25 (40p). Trade

VALVES. Please state your requirements.

ADVANCE TEST EQUIPMENT—we are agents—your enquiries please.

TMK METERS: TM500, £13-75 (50p), TW20CB, £17-50 (50p), TP5SN, £9-75 (50p), Model 700, £30-00, also cases for same.

PHILIPS PM2403 ELECTRONIC MULTIMETERS, £53-00 (60p), etc., etc.

We also supply PHILIPS & LABGEAR COLOUR TV TEST EQUIP-MENT, including Colour Bar Generators, Cross Hatch Generators, Degaussing Colls, Oscilloscopes, CRT Testers, Transistor Testers, etc., etc.

Expansing Coins, Ostilloscopes, Chi. Insters, Intansstor lesters, etc., etc., etc. 
KW EQUIPMENT: (Don't forget your FREE mic. with every Tx. and Txcr. 1). KW200E & P.S.U., £342-00 (£3-50) ; KW202, £195-00 (£2-50); KW1000 Linear, £180-00 (£4-00); KW1007, £68-00 (£1-50); KW IO-2 (£1-50); KW100 Linear, £180-00 (£4-00); KW160, £18-09 (80p); KW160, £18-09 (80p); KW103, £18-00 (50p); KW103, £16-00 (50p); KW103, £16-00 (50p); Speaker for KW202, £13-00 (50p); KW103, £16-00 (50p); KW Low Pass Filter, £10-50 (30p); KW Antenna Switch, £6-00 (35p), etc., etc.

# R. T. & I. ELECTRONICS LTD.

Ashville Old Hall, Ashville Road, London, E11 4DX Tel: 01-539 4986 NEAREST STATION: LEYTONSTONE (Central Line)

### CW IS STILL VERY MUCH ALIVE!

### SAMSON ELECTRONIC KEYERS

-the choice of Ships and Coast Stations the world over. Two different models :---

### ETM-2b TRANSISTORISED KEYER

Developed from the well-established ETM-2. Printed circuit, Developed from the well-established ETM-2. Printed circuit, 11 transistors, 6 diodes. Ratio Control. Single paddle. Speed control. 8-50 wpm. Sidetone oscillator. Almost-inaudible sealed reed relay. Grey case 4" x 2" x 6". Powered by four ZM9 mercury batteries available world-wide (Price includes batteries.) Wellengineered keying lever, fully adjustable gaps and tensions. ETM-2b — with make-break relay contacts, (Ratings: 1A, 400V, 30VV max.) Complete with mercury batteries, £34-16 (or with penlite batteries, £32-73).

ETM-2bS — with spdt changeover relay contacts, (Ratings: 0.5A, 250V, 10W max.) Complete with mercury batteries, £38-72 (or with penlite batteries, £37-30). ETM-3b INTEGRATED: CIRCUIT SQUEEZE-KEYER

Printed circuit with 4 ICs and 13 semiconductors. Twin paddles.

Constant 3: I ratio. Speed control, 8-50 wpm. Operate/Tune button. AC mains power supply, 110/220-240v. Almost-inaudible sealed reed relay. Grey case 4° x 2° x 6°. The renowmed SAMSON keying lever movement with fully adjustable gaps and tensions. keying lever movement with fully adjustable gaps and tensions.

Can be used either as an iambic mode squeeze-keyer (characters one squeeze!)—or as a normal electronic keyer.

ETM-3b — with make-break relay of 400v., 30W max.), £37.85. contacts, (Ratings: IA,

ETM-3bS --- with spdt changeover relay co 0.5A, 250v., 10W. max.), £42-36. contacts, (Ratings:

### - OR IF YOU LIKE IT STRAIGHT...

### JUNKER PRECISION HAND KEY

A superbly engineered straight hand key used for many years by professionals afloat and ashore. With this key you can't help but send good morse.

Free-standing—it does not have to be screwed to the operating desk. Good weight distribution and large rubber feet stop it sliding or rocking. Weight: 2½ lbs. Front and back contacts of precious metal, with fine adjustment of contact gaps by positive click-stop action. Lever-action spring tension adjustment. Spring pigtail at action. Lever-action spring sensor adjustment. Spring pigtall at keying arm pivots ensures good contact. Insulated keying arm, moulded knob with rubber anti-slip insert. 3-way terminal block and cable clamp at rear. Key-click filter (I. C & R) built into base. Rear-hinged cover (with spring catch) and other metal parts finished in attractive hammerone grey. Base area:  $3\frac{1}{6}$ "W. x  $7\frac{3}{6}$ "D. Overall height:  $2\frac{1}{6}$ ", £16-29.

### **BAUER KEYING LEVER UNIT**

We have imported this popular unit for many years for inclusion in home-built electronic keyers. Adjustable contact gaps and spring tensions. Single paddle on moulded base 1½ x 2°. Height: I" (excluding paddle), so is compact enough to go inside most keyers, £5.77.

### **BUILDING CW FILTERS?**

Don't let RTTY and SSTV hog the 88 mH TOROIDS, 41p each.

ALL PRICES INCLUDE VAT

All goods post-paid U.K. Send stamp for Catalogue SP5.

### SPACEMARK LTD. THORNFIELD HOUSE, DELAMER ROAD, ALTRINCHAM, CHESHIDE ALTRINCHAM, CHESHIRE. (Tel. 061-928 8458)

# Reach for the Sky . . .

We believe that this year ahead holds much in store for the V.H.F. and U.H.F. amateur enthusiast. It is our policy to promote interest in the many exciting projects under way to extend the horizons of amateur communication. In particular the OSCAR satellite projects have attracted great attention and have brought together the V.H.F. amateurs of many countries. Our equipment has been used by both the U.K. and U.S.A. AMSAT groups in the trials and played an important part in the communication network set-up to facilitate the initial launch and positioning of OSCAR 7

As many of you may have seen from our adverts in the American magazines, our equipment is now gaining popularity in what must be one of the most discerning markets in the world. We have supplied equipment to the North American Space Authority and at the present time we are supplying the U.S.A. AMSAT group with communications packages for use with OSCAR 7. These packages are being sent to under-developed countries to establish the viability of emergency communications which might eventually lead to minimising the tragic losses of lives so common in earthquake and cyclone disasters.

Much interesting work is now being done by amateur enthusiasts in the 136 MHz satellite band. With modern integrated circuitry and sensitive receiving equipment it is feasible for the amateur to receive the pictures transmitted by both Russian and American weather satellites. We manufacture both pre-amplifiers and converters for this satellite band and have supplied these to many establishments researching this field. One British University used our equipment in Africa to investigate ionospheric phenomena associated with the total eclipse of the sun last year.

We employ a team of graduate engineers to design and develop our range of equipment and they are constantly investigating new devices and technologies with a view to improving and extending our product range. In this coming year we have exciting plans for the expansion of our company and its capacity and it is our endeavour to establish the supremacy of our British engineering across the world. Our two directors, G3YXK (ex G8AHQ) and G3YYB (ex G8AGG, G6ABM/T) both hold R.S.G.B. Certificates for achievements in the U.H.F. field and much of the success of our business can be attributed to the enthusiasm of the amateurs who work in and around our company.

### 136 MHz MOSFET CONVERTER-MMC136/28

With dual protected gate Mosfet RF Amplifier and Mixer stages. Input frequency 28-30 MHz I.F. output frequency 30 dB Typical gain Guaranteed maximum noise figure Maximum frequency error at 136 MHz 3 kHz (zener stabilised oscillator) Typical image rejection 12 volts DC ± 25° Power requirements at 35 mA £16-42 Price inc. VAT

136 MHz DUAL OUTPUT MOSFET PREAMPLIFIER-

MMA136

This two stage mosfet preamplifier has two separate isolated outputs, for feeding two receivers, for example.

Inout frequency 136-138 MHz

Typical gain Guaranteed maximum noise figure Bandwidth

Other I.F. output frequencies available.

Power requirements

Price inc. VAT

18 dB 2·5 dB 5 MHz at —3 dB 8 MHz at —10 dB 12 volts DC ± 25% at 25 mA

### 23 CM CORNER

It is now more than a year since we launched our 1296 MHz converter. Despite the many design and production pitalls that can beset the manufacture of equipment in the upper U.H.F. spectrum we are very happy to announce that our production line has run smoothly for the past year without any major headaches. We have sold several hundred of these converters across the world and hope that we have contributed in some small way to the occupancy of this interesting and extring hand.

### 1296 MHz CONVERTER-MMC1296/28-MMC1296/144

A hybrid ring mixer with a matched pair of hot-carrier diodes, driving a dual-gate mosfet  ${}^{\rm L}{\rm F}{}_{\rm L}$  amplifier.

Input frequency 1296-1298 MHz

I.F. output frequencies available 28-30 MHz, 144-146 MHz

Typical gain 2S dB

Guaranteed maximum noise figure 8-5 dB

Power requirements 12 volts DC ± 25% at 50 mA

Connectors

SO ohm BNC.

Price inc. VAT £25.92

### 1296 MHz VARACTOR TRIPLER-MMV1296

Broadband operation ensures complete stability with high efficiency and low harmonic output.

Input frequency 432-433-3 MHz
Output frequency 1296-1300 MHz

Typical efficiency 60%
Input power range 0-24 watts

Typical harmonic suppression (relative to output) Fundamental —30 dB 864 MHz —50 dB Others —40 dB

Connectors S0 ohm BNC
Price inc. VAT £27.00

All our converter and varactor units are housed in durable alloy diecast boxes, well-finished in matt-black stove-enamel. Each unit measures 110 x 60 x 31 mm, and weighs approximately 200 gms. With the exception of the 1296 MHz units, Belling-Lee 75 ohm sockets are used for RF input and output connections. Units can be supplied from stock fitted with S0 ohm BNC sockets at an additional charge of 40p per socket. PTEF feedthrough insulated terminals are used for DC power connection.

- # ALL UNITS AVAILABLE FROM US EX-STOCK POST FREE
- $\bigstar$  OUR EQUIPMENT AVAILABLE THROUGH ALL AMATEUR RADIO RETAILERS
- **★** ALL EQUIPMENT FULLY GUARANTEED FOR 12 MONTHS
- ★ FULL DETAILS AVAILABLE ON RECEIPT OF S.A.E.

# MICROWAVE MODULES LIMITED

11 CRANMORE AVE., CROSBY, LIVERPOOL L23 OQD Tel: 051-928 1610 9 a.m. to 8 p.m.

# TELECOMMUNICATIONS INTERNATIONAL AGENCY LTD.

		///	0113 11
COURIER TRAD	FMAN Por	tanaak TV	DM
5 channel		capack IA and	MA aircraft bands
NEW RADIO TEL	FPHONES	EM as AM III	273.00 Inc. carriage
bands. Catalogue	OR FREUERS	FIT OF AIT. HI	gh, low and Marine
LINER 2. Add or	amplifier m	odula samentata	-6 10
amplifier and press	me for the RY	Comprising	ple to use with any
liner 2 but could b	ne early adapt	catremely sim	ple to use with any ny TX RX requiring
more power and b	etter consisiul	ed for use with at	by IX KX requiring
With RX preamp	errer schisteren		
Without RX pream		£47	•42, carriage £1-00
VALVES	пр	£40	1.10, carriage £1.00
QQV03 10A	£1-50	ECC 85	40
ECC 83	30p	EI OF	40р
KT 66	62.00	E1 22	35p
EAC 91	61-50	E7 00	95p
ECF 82	38p	ECC 01	25p
EF 91		V T 77	22p
EY 84		E) 04	61.50
E 80 CF		EL 84	35p
5 pin type B din plug	s		14n
Painton 6 way plugs			
5 pin type B din sock	075		
LOUDSPEAKER.	Miniature 11"	3 ohm New	£1.50 postage 8p
MANU SEIS. Ne	w SG Brown I	nandcere	44.04 (F.
		type CC2/8 Mk.	2. V.H.F. Walkie
	d FM		£60.00 + carriage
TRANSISTORS			
PT 4176D 44w PT 4176C 20w	£3⋅00	AF 239	20p
PT 4176B 10w,	£2·23	OC 60	10p
	67р	OC 44	IOp
2N 4427 5w	45р	OC 75	15p
	67р	OC 35	25p
201 5100	18р	OC 200	10p
3513360A	48р	1N91	25p
DE LIE	[5р	V100	85р
00V 20	[5p	ACY 22	14р
BC 100	10р	ACY 20	10p
04.10	Юр	OA 200	4р
A C 7 21	15p	AC 128	8р
0 4 7 207	25p	OA 47	6р
DT 072/	30p	OAZ 200	30р
F1 8720	£14.80	CA 3011	92р
	Carriage	PT 4544 transistors, 5p	£8-52
25 Way Cable			carriage 5p per ft.
	177 276	I 3D Der It.	

NEW STUD UHF POWER DEVICES
TIA 7B 400 MHz 1 watt output 70p, carriage 5p
MC MURDO RED RANGE
24 way plugs 40n 12v 2.2 James MCC 642
32 way sockets 50p 10p for 10
32 Way plugs 50n 6.5v .3 ampelame MCC
r. & c. plues 45n 10n for 10
ULTRA FM & AM BASE STATION. 12 kHz type approved in
extremely good condition. In working order, complete with
desk controller
XTAL OVENS. Cathodeon reduced price RELAYS. Mains contact heavy duty   12v. coil 75p, carriage 10p
RELAYS. Mains contact heavy duty 12v. coil 75n. carriage 10n
DESK MICROPHONE kits including 200 ohm insert
(1.80 carriage 20s
SGB CLASSIC Ultra modern mobile microphone dynamic
£7.00, carriage 200
Stand to convert to base unit
NEW MURPHY PSU stabilised 12-5v. DC at 10 amps
£29.95, carriage 45p
S.G. BROWN MICROPHONE storage units. New 45p, carriage 5p
S.G. BROWN fist microphone. Dynamic 300 ohms.
£4-50, carriage 10p
S.G. BROWN DIPLOMAT 300 ohm headset and 300 ohm
microphone
3.G. brown DIPLOMA   headset 22 ohms with 22 ohms
microphone complete with din plug £5-50 each, carriage 20p VOLUME CONTROL BOX with jack socket 150 ohms 50p
PBX OPERATORS' PACIFIC HEADSETS. 150 ohms micro-
phone 3K ohms. Complete with earpiece assembly kit
£7.50 each, carriage 20n
STEREO HEADSET 8 ohms + 8 ohms £5.00, carriage 20p
SCHOMANDL frequency counter. Slight attention needed
(75.00 carriage
24v12v. converters (14.95 carriage 50p
SGB PACIFIC 4c400/5 3k ohms mic + 150 ohm RX
£7.50, carriage 20n
SGB DIPLOMAT HEADSET 68 ohm mic + 50k ohm RX
(7.50 carriage 20c
SGB HEADSET ONLY 250 ohm + 250 ohm series 750 carriage 200
SUB HEADSET ONLY 22 ohm 1 22 ohm 75 m annian 20m
SGB HEADSET ONLY 50k ohms 75p, carriage 20p
SGB HEADSET ONLY 50k ohms
ALL PRICES EXCLUDE VAT

BROCKENHURST STUDIOS, FIBBARDS ROAD, BROCKENHURST HANTS.

Tel.: Brockenhurst 2219, 3430 or 3434

"VFA 5ft. below ground, same as dipole, elevated 15ft., one "S" point UP on dipole"-W70E, retd. U.S. Govt. Electronics Engr.

# **ABOVE ALL**

it's the antenna system that counts! However good your equipment, if a PARTRIDGE SYSTEM cannot Improve your signals with the VFA at same height, return it (in re-saleable condition) for a cash refund.

PARTRIDGE have a complete VFA SYSTEM, correctly terminated for your equipment ranging from modern communications gear to a modest solid state radio. Don't be satisfied with anything less than the PARTRIDGE WORLD RECORD ANTENNA SYSTEM! Make your selection from the list below:—

(Each SYSTEM consists of the elegant gold stove enamelled 7' 6" VFA and a matching finish JOYMATCH A.T.U., despatched direct by parcel post—our risk)

(All prices delivered-our risk) SYSTEM "A" for modern Communications Receivers
SYSTEM "D" for other S.W. and M.W. receivers, all types
SYSTEM "J" for TXs and TCVRs up to S00w. PEP 160 thru 10m. (pa input) €29.58 £20.84 JOYMATCH A.T.U. kit (1-6 continuous to 30 MHz)
JOYMATCH A.T.U. kit (500 kHz continuous to 30 MHz) €33.59 £6.24 Either kit fully assembled

JOYMATCH "Aerial Bandswitch" tuned aerial, MW and SW

SUPER SENSITIVE general coverage DX-CRYSTAL SET that REALLY WORKS, not a toy, complete with Aerial and sensitive matching Earpiece

SOMMUNICATIONS HEADPHONES 8 ohms. matches most modern Comm. Rxs. €6.24 COMMUNICATIONS HEADPHONES, 8 ohms, matches most modern Comm. Rxs. €3.92 COMMUNICATIONS HEADPHONES, 8 ohms, matches most modern Comm. K YFA Stock Lasting (Massive VFA support on chimney stack)
VFA Heavy duty Wall Bracket (18" stand off)...
JOYMATCH Artificial Earth (ground) switch tuned.
A.G.T.U. Artificial Earth D.I.Y. add on unit for your A.T.U.
Radials for the A.G.T.U. cut to required band, each
"INVISIBLE AERIAL" wire, tough PVC covered tinned copper 22 swg, per 10m.
A.G.T.U. supplied fitted to JOYMATCH A.T.U.s (less radials)
Coax cable. RX type, 75 ohms. per 10 metres €3 - 39 £2.51 £6.24 60p 60p 60p Coax cable, RX type, 75 ohms, per 10 metres

AERIAL WIRE, heavy duty 16 swg enamelled aluminium, per 10 metres

VALVES. Complete set for 9R59DS and 9R59DE, including OA2 stabiliser 88p 59p Send 41p stamp for details and expert advice.

BOX 4 FIRST WAS MENT EMELAND FOR THE PROPOSITION OF THE PROPOSITION OF

Phone 0843 62535 or 62839 (after office hours)





# J. BIRKETT Radio Component Suppliers

### 25 THE STRAIT . LINCOLN . LN2 1JF

Telephone: 20767

50 ASSORTED MINIATURE TRANSISTOR ELECTRO-LYTICS at 50p.

100 ASSORTED TRANSISTORS, some marked, some unmarked, untested Silicon and Germanium NPN, PNP. For 50p. 75 ASSORTED MINIATURE POLYESTER CAPACITORS at 80p.

200 ASSORTED DISC CERAMICS for 50p.

20 AC 128 TRANSISTORS for 50p.

6 PLASTIC POWER NPN TRANSISTORS untested at 50p.
100 ASSORTED I.C's untested consisting of 74 Series, Audio
Amps., Line Drivers, Op-Amps. at 75p. 200 for £1-25.

100 2-WATT ZENERS untested at 50p, 100 400mW untested at 50p.

10 SILICON 10 Amp. BRIDGES untested for £1-25.

SPECIAL PACK OF 20 5-Amp. PLASTIC S.C.R's on Insulated Heat Sinks. 60p plus 15p post.

20 ASSORTED BRANDED 250mW ZENERS for 75p. SILICON PHOTO TRANSISTOR TO 8 CASE at 44p

each.
IN 4007 SILICON DIODES 1000 PIV | Amp. 16 for £1.08.

12 AC 176 TRANSISTORS for 40p.
100 ASSORTED BRANDED TRANSISTORS for £1.08.

TANTELUM BEAD CAPACITORS. 22uf 35v.w., luf 35v.w., 2uf 25v.w., 2·2uf 35v.w., 4·7uf 35v.w., 5uf 25v.w., 6·8uf 25v.w., 10uf 16v.w., 15uf 10v.w., 20uf 6v.w. All at 8p each.
25 PLASTIC TYPE BC 107 TRANSISTORS, 85% good for 50m.

5 ASSORTED GOOD UNMARKED TRIACS at 80p.

1000pf TUBULAR CERAMICS, 500v.w. at 15p dozen.
DUAL GATE MOSFET's 40601 at 55p, 40603 at 55p, 40673
at 55p, MEM 616 (40673) at 50p.

TEXAS HIGH-SPEED DIODES Type IN 3881R 200 PIV 6 Amp. at 20p.

INTEGRATED CIRCUIT AUDIO AMPLIFIERS with data TBA 800 at £1.08, SN 76013ND at £1, TAA 611B at 65p, unmarked 250mW Type at 35p.

TRANSISTOR TYPE TRANSFORMER 6 MHz at 6p, 10.7 MHz at 11p.

MULLARD 10 WATT AUDIO AMPS, Type LP 1173 at £2-16. ZN414 RADIO I.C. with data at £1-20.

UHF STRIPLINE TRANSISTORS. Similar to BFR 90 with data at £3.

150 MHz NPN TRANSISTORS ZT89 at 40p dozen.

X BAND GUNN DIODES with data at £1-65.

X BAND DETECTOR DIODES IN23 type at 25p, SIM 2 type at 15p.

2000uf 30v.w. ELECTROLYTICS size 2½" x 1" at 15p each. JAPANESE FULL VISION DIAL size 5" x 3" at £2. SMALL PANEL WITH I.C. TAA 350 plus 6 MHz filter at 40p. PLASTIC VHF NPN TRANSISTORS 200 MHz at 40p dozen. FM 1.C's like TAA 570 untested with data 5 for 55p.

MULLARD C280 Series POLYESTER CONDENSERS
-01uf, -015uf, -022uf, -033uf, -047uf, -068uf. All 2½p each or 18p
dozen; -1uf, -15uf at 3p each or 22p dozen; -22uf 4p each or
30p dozen; -47uf 5p each or 40p dozen; luf 10p each or 5 for
40p; 2-2uf 12p each or 5 for 45p.

Unmarked good 2N 3866 VHF POWER TRANSISTORS at 30p each.

GERMANIUM DIODES IN 34A, OA 85, OA 91, OA 95. All at 8p each.

SANYO IS WATT AUDIO MODULE at £3 with data. COLOUR TO CONVERGENCE POT 10 ohm, 50 ohm, 75 ohm. All at 10p each.

ohm. All at 10p each.

COLOUR TV DELAY LINES. Mullard Type at 40p each.

BRANDED 400mW ZENERS 3·3, 3·6, 5·1, 6·2, 6·8, 9·1, 10, 11, 12, 16, 18, 24, 27 volt. All at 10p each, 5 for 45p.

BRAND NEW 7 WATT VHF TRANSISTOR Type 2N 3375 at £2-16 each.

BF 271 I GHz RF AMPLIFIER NPN TRANSISTORS at 15p each.

AF 279 800 MHz PNP TRANSISTORS at 44p each. 0-2 Amp., 0-3 Amp., p-4 Amp. 0-5 Amp. MOVING IRON METERS BATTERY CHARGER Type. All at 60p each. 50 IN 4000 Series I Amp. DIODES untested for 50p.

BRANDED TRANSISTORS BC 107, BC 308, BC 177, 2N 706, 2N 706A, BSY 95A, BC 213L, BC 214L, Lockfit Types BC 147, BC 148, BC 149, BC 159, BC 159, BF 194, BF 195, BF 196, BF 197. All at 6 for 50p.

THYRISTORS S.C.R's 100 PIV 10 Amp. at 25p, 400 PIV 10 Amp. at 50p, 800 PIV 10 Amp. at 60p.

COMMUNICATION SERIES OF I.C's untested, consisting of 1 x R.F., 3 x I.F., 2 x AGC, 2 x VOGAD, 1 x Mike Amp., 2 x Double Balanced Modulators, 1 x Mixer. The 12 I.C's with data for £3. Separate I C's for 27p.

SSB DEMODULATOR, AM DETECTOR, AGC GENERA-TOR untested with data at 30p.

TRIPLE DEMODULATOR AM, SSB, FM, IC untested with data at 3 for £1.

AF AMPLIFIER AND VOGAD CIRCUIT WITH SIDE TONE untested with data at 30p.

CERAMIC TRIMMERS SUB-MINIATURE 2-5 to 6pf, 3 for 12p.

CERAMIC TRIMMERS SUB-MINIATURE, 4-7 to 20pf.

3 for 10p.
TRANSISTOR ARRAY Like CA 3045/6. Tested with data

at 35p.

DUBILIER TAG END ELECTROLYTICS 500uf 50v.w.
2" x 1", 4 for 25p. 2000uf 50v.w. 44 x 18 at 25p. 5000uf 50v.w.

2" x 1", 4 for 25p, 2000uf 50v.w. 4½ x 1¾ at 25p, 5000uf 50v.w. 4½ x 1¾ at 25p, 10000uf 12v.w. 4½ x 1¾ at 20p, 10000uf 25v.w. 4½ x 1¾ at 40p.

DUBILIER GREYCON MINIATURE METALISED POLYESTER CAPACITORS -01uf 400v.w., 15p dozen.

6 MHz TRANSISTOR I.F's at 6p, 10.7 MHz TRANSISTOR I.F's at 11p.

DUAL P CHANNEL MOSFET's untested with data at 5 for 40p.

STC I WATT ZENERS 3:3, 3:6, 4:3, 13, 16, 18, 20, 24, 30 volt. All at 15p each, 3 for 35p.

10.7 MHz CERAMIC FILTERS with Conversion Data to 10 kHz at 27p.

470 kHz CERAMIC FILTERS with data at 46p.

MECHANICAL FILTER 4 kHz Bandwidth with data at £1-15.

TRIACS 400 PIV 5 Amp. Push Fit Type at 44p.

G.E. BACK DIODES BDI at £1, BD3 at 75p, BD 4 at £1, BD 5 at £2, BD 6 at £2, BD 7 at £2.

MIE 340 at 35p, ME1100 at 11p, 2N 3563 at 22p, 2N 3564 at 12p.

MIE 340 at 35p, MEI100 at 11p, 2N 3563 at 22p, 2N 3564 at 12p-R.F. AMPLIFIER BFW 16 700mW 1-2 GHz at 60p each.

SUB-MINIATURE ROTARY SWITCHES, Small Spindle, 2 pole 5 way Two Bank at 22p, I pole 6 way at 15p.

FT 243 CRYSTALS 6200 kHz, 6317 kHz, 6400 kHz, 6525 kHz. All at 10p each.

LEDS TIL 209 at 20p, NATIONAL TYPE RED at 25p, GENERAL PURPOSE TYPES: Green LED at 15p, Yellow LED at 15p, Orange LED at 15p, Red LED at 15p, Seven Segment LEDS 3" at £1.65 each.

GOLD BONDED DIODES unmarked, good at £3 per 1000. MULLARD OP-AMPS. Type TAA 243 at 30p each.

TUNING VARACTORS Type BB 121A at 15p each.

BF 256B VHF N CHANNEL FET's 800 MHz 25p each, 5 for £1-10.

365pf Gang TUNING CONDENSERS size  $2\frac{1}{2} \times 1\frac{3}{8} \times 1\frac{3}{8}$  at 66p.

PROGRAMMABLE UNIJUNCTION DISTI at 30p each.

SPECIAL 60 mm. SLIDERS with Knob Single Gang 500 ohm Log or Lin, 1K Log or Lin, 2K Log or Lin, DUAL GANG. 500 + 500 ohm Lin, 1K + 1K Log or Lin, 2K + 2K Long or Lin, 5K + 5K Log or Lin. All at 50p each.

COMPRESSION TRIMMERS 10pf, 30pf, 50pf. All at 5p each.
50 Mixed PNP, NPN, SILICON TRANSISTORS 85% good

for 50p.
STANDARD SIZE CERAMIC ROTARY SWITCHES 3 pole

3 way 2 bank 30p each,
MIDGET TUNING CONDENSER with S.M. Drive 500 +
500 + 20 + 20pf at 33p.

Please add 100 for orders under £1.

# MATEUR RADIO CHAS. H. YOUNG LTD. 170-172 . CORPORATION STREET . BIRMINGHAM B4 6UD

021-236 1635

MICROWAVE MODULES	
70 MHz Converters 28-28-7 MHz IF	£16-42
136 MHz (Satellite Band)	
28–30 MHz IF	£16 · 42
144 MHz ., 2–4 MHz IF	£16-42
144 MHz ., 4–6 MHz IF	£16-42
144 MHz ,, 28-30 MHz IF	£16-42
144 MHz ,, 28-30 MHz IF	
with 116 MHz output	£17-60
432 MHz ,, 28–30 MHz IF	£19.55
432 MHz ,, 144-146 MHz IF	£19-55
1296 MHz ., 28-30 MHz IF	£25·92
1296 MHz ,, 144-146 MHz IF	625-92
432 MHz Varactor Triplers	£18-90
1296 MHz Varactor Triplers	627-00
144 MHz Preamp (2 outputs)	69.72
Other IF's to order. All above post	free
SOLID STATE MODULES	
144 MHz Converters 4-6 MHz IF (50p)	£16-20
144 MHz Converters 28-30 MHz IF (SOp)	£16-20
432 MHz Converters 144-146 MHz IF	
(50p)	£16·20
144 MHz Preamp in case (50p)	£7.36
144 MHz Preamp PA3 for equip. (25p)	£5-94
MICROPHONES	
5hure 201 (40p)	£6-60
Shure 444 (50p)	£16-50
(/	

### Midland Agents for EDDYSTONE, JAY BEAM. JOSTY KITS, AMTRON KITS

WE SPECIALISE IN THE SERVICE OF EDDYSTONE RECEIVERS AND CAN ACCEPT MOST MAKES OF COMMERCIALLY MADE COMMUNICATION EQUIPMENT.

WE ARE ALSO INTERESTED IN PURCHASING GOOD QUALITY UNIMODIFIED SECOND-HAND EQUIPMENT

EDDYSTONE	
EC10 Mk, II (£2.00) EC10 A2/I Marine 300-500 kHz	£165-00
1.5-30 MHz and 2182 kHz (£2.00) 770U Ex Dem. As New, 140-500 MHz	£230-00
	£500·00
(75p) Headphones LP3301 (padded) 400 Ω	£26 · 40
(75p)	
Headphones LP3242 (600 Ω) (75p) Slide Rule Geared Dial, Type 898 (75p)	£12.95 £15.79
Diecast hoves various sizes in stock	

	s with AT		(50p)	£7·56
KWZM KW103: KWBalu	52 Ω n 50/75 Ω I	::i	(£1:00) (£1:00) (30p)	£25.92 £17.28 £3.24
KW ANT	. SW 3-way		(30 <sub>p</sub> )	£5-40

Multi-storey Car Park at rear of shop.

NO C.O.D. PLEASE PRINT YOUR NAME AND ADDRESS. YOU MAY ORDER GOODS BY 'PHONE AND PAY BY ACCESS OR BARCLAY. Enquiries S.A.E. please. Prices include VAT and are subject to change without notice.

### AERIALS AND AERIAL EQUIPMENT Bantex | wave 2M Fibre Glass ... (40p) £3.08 Jaybeam

2 <sup>M</sup> Halo (head only) (40p)	£2.00
2M Halo (with mast) (40p)	£2.38
5 ele. 2m. beam (£1 00)	£4-64
8 ele. 2m, beam (£1-00)	66.05
10 ele, 2m, beam (£1-00)	611.88
14 ele, 2m, beam (£1 00)	£18-25
5 ele. 2m. crossed beam (£1 00)	£8-86
8 ele. 2m. crossed beam (£1 00)	611-02
5 over 5 2m. crossed beam (£1-00)	£8.55
8 over 8 2m, crossed beam (£1 00)	£11+34
4 ele. 4 metre beam (£1 · 50)	£7.34
18 ele. 70 cm. beam (£1 00)	£11.77
46 ele. 70 cm. beam £(1·00)	£13-07
Low loss 52 Ω coax per yd. (50p)	46p
Low loss 75 \O coax per yd. (50p)	20p
Twin Feed 300 Ω per yd. (30p)	4p
Twin Feed 300 Ω 110 yd. drum (75p)	£3-80
14 SWG H/D Copper Wire 140ft. (50p)	
Raymart INS 3" Ribbed (10p)	
Raymart AT (centre) INS (10p)	
5WR 50 SWR/Power (50p)	



FSI Field Strength Meter



... (30p) £3-68

# SERVICES

### TX CRYSTALS (MHz)

4:0111 in HC6/U (144:4-433:2)	62-10	8-0833 in HC6/U (145-500-520)	62-10
4-0277 in HC6/U (145-0)	62-10	8-0847 in HC6/U (145-525-521)	
4-0291 in HC6/U (145-050-R2)			62-10
	62-10	8:0861 in HC6/U (145:550-522)	£2-10
4-0298 in HC6/U (145-075-R3)	62-10		42-10
4:0305 in HC6/U (145:100-R4)	62-10		£2.10
4-0312 in HC6/U (145-125-R5)	£2-10	8-1000 in HC6/U (145-8)	£2-10
4-0319 in HC6/U (145-150-R6)	62-10		62-10
4-0326 in HC6/U (145-175-R7)	£2-10		62-30
4-0416 in HC6/U (145-500-520)	62-10		62.50
4-0423 in HC6/U (145-525-521)	62-10		62-10
4-0430 in HC6/U (145-550-522)	62-10		62 - 50
4-0437 in HC6/U (145-575-523)	£2-10		
			62.30
4-0444 in HC6/U (145-600-S24)	62-10		£2.50
8-0222 in HC6/U (144-4-433-2)	£2-10		62-30
8-0555 in HC6/U (145-0)	£2-10		£2 - 50
8-0583 in HC6/U (145-050-R2)	£2-10		62.95
8-0597 in HC6/U (145-075-R3)	£2-10	72-2000 in HC25/U (144-4-433-2)	62.95
8-0611 in HC6/U (145-100-R4)	£2-10		62.95
8-0625 in HC6/U (145-125-R5)	62-10		62.95
8-0638 in HC6/U (145-150-R6)	62-10		62.95
8-0652 in HC6/U (145-175-R7)	62-10		
8-0666 in HC6/U (145-2)			£2.95
0 0000 III (1C0/O (143·Z)	£2-10	72-9750 in HC25/U (145-95)	£3.50

### RX CRYSTALS (MHz)

10-3246 in HC6/U (145-0)	€2-10		£2·30
10-3603 in HC6/U (145-500-520)	£2 · 10		£2.50
10-3621 in HC6/U (145-525-521)	£2-10	44-8333 in HC6/U (145-2)	62-30
10-3639 in HC6/U (145-550-S22)	£2-10	44-9333 in HC6/U (145-500-S20)	£2-30
10-3657 in HC6/U (145-575-S23)	62-10	44-9333 in HC25/U (145-5)	62-50
10-3675 in HC6/U (145-600-524)	62-10	44-9416 in HC6/U (145-525-S21)	62-30
10-3710 in HC6/U (145-650-R2)	62-10	44-9500 in HC6/U (145-550-522)	62-30
10-3728 in HC6/U (145-675-R3)	62-10	44-9583 in HC6/U (145-575-523)	62 - 30
10-3746 in HC6/U (145-700-R4)	62-10	44-9666 in HC6/U (145-600-524)	£2.30
10-3764 in HC6/U (145-725-R5)	62-10	44-9833 in HC6/U (145-650-R2)	62-30
10-3782 in HC6/U (145-750-R6)	62-10	44-9916 in HC6/U (145-675-R3)	£2.30
10-3800 in HC6/U (145-775-R7)	62-10		62-30
10-3817 in HC6/U (145-800)	62-10		62.30
11-1916 in HC6/U (145-0)	62-10		62.30
	£2-10		62-30
	42.30		62.30
		15 0555 111 11 00 00 (145 0)	LA.30

### **ELECTRONIC** CRYSTALS FOR AMATEUR AND PROFESSIONAL USE

THE 70CM BAND

Many people think that the 70cm band is a difficult and/or expensive band to get on to—NOT 50—We can supply you with crystals for 144-4 MHz, if your standard 2m TX uses 4 or 8 MHz crystals, for only 42-10. This frequency will triple to 433-2 MHz with the addition of a VARACTOR TRIPLER. For those who wish to purchase rather than build, we can recommend you contact Microwave Modules Ltd. for details of their excellent product.

PYE POCKETFONE (PFI) Crystals for 433-2 MHz
TX I2-0333 MHz and RX 84-5000 MHz in HCI8/U per set ... £7-62

PYE CAMBRIDGE (U 10 B) Crystals for 433-2 MHz
TX 12-0333 MHz and RX 30-1785 MHz in HC6/u per set ... £5-00

### CONVERTER/TRANSVERTER CRYSTALS-HCIB/U-

4m 42-0000 (70/28) ... 43-50 2m 70-0000 (144/28) ... 44-10 2m 38-6666 (144/28) ... 43-50 2m 10-0000 (144/28) ... 44-90 70cm 101-0000 (143/2/8) ... 44-30 70cm 96-00000 (1296/144) ... 44-20 23cm 105-6666 (1296/28) ... 44-30 23cm 96-00000 (1296/144) ... 44-20

CRYSTAL SOCKETS—HC6/U & HC25/U (Low loss)
20p each plus 10p P & P per order (P & P free if ordered with crystals)

★ CRYSTALS SPECIALLY MANUFACTURED TO CUSTOMERS REQUIREMENTS, e.g. 30 ppm (±0:003%) at ambient in Hc6/U, HC18/U or HC25/U; ≥2.1 MHz (Hc6/U) or 4.21 MHz (Hc18, 25/U) £3.50; 21-63 MHz £3-66; 63-105 MHz £4-12. Delivery usually 4 to 5 weeks. We can also supply crystals to closer tolerances and specifications, please let us know your requirements.

CRYSTALS TO PYE SPECIFICATIONS
We are pleased to advise our commercial customers that we are able to supply crystals to most Pye specifications with a fast service available for that Urgent Order: Please send S.A.E. for details or telephone between 5-7 p.m., ask for Mr. Norcliffe.

TERMS: CASH WITH ORDER—SAE WITH ALL EN-QUIRIES—MAIL ORDER ONLY—PRICES INCLUDE P & P AND VAT EXCEPT WHERE STATED

7a Arrowe Park Road, Upton, Wirral, Merseyside, L49 OUB

Tel.: 051-677 8918 until 7 p.m. Cables: CRYSTAL, BIRKENHEAD

# AMATEUR AERIALS

J-BEAM, 2 METRE
& 70 CENTIMETRE ARRAYS

plus Stolle Rotators

plus 75 or 50 ohm cable


EX-STOCK

Ring Southend-on-Sea 32496 — ask for Ham Aerials

CASH WITH ORDER

MEMBER OF N.F.A.C.

COHEN T.V. AERIALS CO. LTD., 645 London Road, Westcliff-on-Sea



# Become a radio amateur.

Learn how to become a radioamateur in contact with the whole world. We give skilled preparation for the G.P.O. licence.

WAA

(ileg)

Brochure, without obligation to:

BRITISH NATIONAL RADIO & ELECTRONICS SCHOOL, Dept SWR 2/75

P.O.Box 156, Jersey, Channel Islands.

ADDRESS\_

(Block caps please)

# THANET ELECTRONICS

DAVE G8FLP



PAUL G3VJF

UK INQUE IMPORTERS

### IC-210 STILL AT THE AMAZING PRICE OF £200 + VAT

We are still able to offer this excellent FM 2 Metre transceiver at the low price of £200 + VAT for the time being. The 210 is fully VFO on both transmit and receive and is stable as a rock because it uses a special phase-locking technique. In addition 3 spot crystal frequencies can be used. The Duplex facility automatically drops the Tx frequency by 600 kHz and introduces a tone-burst (if bought from us) thus making the rig usable through all the proposed UK repeaters. The addition of an extra crystal makes reverse repeater operation possible. It will run off the mains using the built-in PSU or on 12v. negative earth in the car (if you have enough room). A 50 kHz crystal calibrator and centre-zero meter make netting easy and accurate—unlike some multi-mode rigs. We think that this is the best FM fully VFO transceiver available at amateur prices.

IC-225 This is an 80 channel FM mobile transceiver using a phase-locking technique which is the same size as some "one pair of crystals per channel" rigs (ie 58mm. x 156mm. x 247mm.) All 80 channels 144.000 to 145.975 MHz in 25 kHz steps are fitted and extra "in between" channels can be obtained by buying another crystal. The same duplex facility as that employed In the 210 is available and a tone burst is automatically inserted when switched to "Repeater." Thus the IC-225 can be used on all proposed UK repeaters without having to buy further crystals. With crystal prices constantly rising and the difficulty in supply for some rigs the advantages are obvious.

IC-22 We featured this rig last month—It really is good value for money!

**NORTHERN CUSTOMERS.** We are pleased to introduce Mr. Peter Avill, G3TPX, as our Northern Agent. Peter is near the motorway and keeps a stock of the above VHF rigs and a sample of the Sommerkamp range of HF equipment. Feel free to telephone him for an evening or weekend appointment.

### PRICE LIST — FEBRUARY 1975

INQUE		
IC-210 2m FM Transceiver-fully tunable 144-146 v	with	
built-in phase-locked VFO 240v. AC and 12v. DC		€200.00
IC-22 22 Channel mobile transceiver (3 channels supp	lied)	£109.26
Extra channels for above		£4.00
IC-225 80 channel mobile transceiver		£195.00
IC-3PA 13-5v. DC Stabilised Power Supply		£41 - 48
10-31 / 15 31. De stabilista i olici supply		241.40
MICROWAVE MODULE PRODUCTS  2m. Converters IFs 2-4, 4-6, 28-30  2 Converter 28-30 IF with 116 MHz LO output	for	£15·20
transverter use		£16.30
70 cm. Converters IFs 28-30, 144-146		
	4.8.6	
2m. Low noise preamp with 2 isolated outputs		€9.00
70 cm. Triplers 2m. in 70 cm. out. Max input = 2	W0.	
giving I2W out		£17.50
PRICES ARE NETT-F	leas	e add 8

SOLID STATE MODULES PR	ODUCT	S		
Converters 2m. IFs 2-4, 4-6, 28-	30			£15.00
70 cm. IF 144-146				£15.00
Europa Transverter complete				£81-48
or less 2x QQVO3/10 and 1 x Q	QVO6/40	A (2 and	4m.	
versions)			***	£68.52
PA3 miniature 2m. preamp for	building	into exis	ting	
equipment	127	111	***	£5.50
POWER AMPLIFIERS				
40w. Linear Amplifier, Transisto				£40.00
FM or SSB (suitable for Liner 2, T		10, IC-22,	etc.)	
Above with built-in Rx. Pre-amp	)	***		£44.00

SOMMERKAMP H.F. EQUIPMENT. We keep a range of the Sommerkamp HF Gear. Prices on application.

PRICES ARE NETT-Please add 8% VAT to all orders. Delivery is FREE

24-HOUR ANSAPHONE SERVICE TRADE ENQUIRIES WELCOME

THANET ELECTRONICS



3 SHEPPEY VIEW, WHITSTABLE, KENT, CT5 4PG, Tel.: (02272) 62555

Northern Agent: Mr. Peter Avill, G3TPX, 7 Moorland Crescent, Mapplewell, BARNSLEY. Tel.: Darton (022-678) 2517 By appointment evenings and weekends.

# **NEW! UNIVERSAL R.F. SPEECH CLIPPER**

INCREASES 'TALK POWER' - ELIMINATES 'FLAT TOPPING'

Easy to install - long battery life

- \* Simply connect in series with your microphone lead. Needs no internal connection to your transmitter. Push-to-talk facilities are retained.
- ★ Can give increased "punch" or "talk power" comparable to a times-ten power increase, plus improved speech characteristics
- ★ Ideal for SSB, AM, or FM.
- ★ Advanced circuit uses optimised combination of digital and analogue techniques for long-term reliability and stability.
- ★ Seven integrated circuits, one transistor, three diodes.

**DESCRIPTION**: The Datong R.F. Clipper brings the unique benefits of f clipping to any conventional transmitter. It should not be confused with agc-type speech compressors or af clippers. The Datong R.F. Clipper is a complete closed-circuit ssb transmitter and receiver. Amplitude clipping of the internally generated sb signal (at 60 kHz) greatly increases the average-to-peak amplitude ratio of the speech input signal. This is achieved without harmonic distortion.

Price, including delivery by parcel post, only £45 plus VAT. Add 43p for delivery by registered first class mail.

Write or phone for full information, including a copy of the installation and operating instructions:

# DATONG ELECTRONICS LTD.

II MOOR PARK AVENUE

LEEDS LS6 4

Telephone: 0532-755579



See August Rad. Comm. for a review of this equipment

LOW-IMPEDANCE MICROPHONE INPUTS

To remove any mis-understandings we wish to point out that the Datong r.f. Clipper matches perfectly well into transmitters such as the LINER 2. TRIO TS700, PYE CAMBRIDGE, which have low impedance microphones and low impedance inputs. In fact it matches any commercial microphone/transmitter combination which we know of.

The "minimum external load" of 4K referred to in our data

The "minimum external load" of 4K referred to in our data sheet applies only where a transmitter requires the full 400mV pk-to-pk output from the clipper. This is likely to arise only with home-built equipment.

COLLINS MODULATOR UNIT up to 130 watts AF from push pull 6159's (sim. 6146) driven by 250mV into 5751 and 5814 amps and 5726 clipper 300-3000 6dB filter. Power required, 600-750 volts HT, 250 volts MT, 24 volts heaters—60 volts bias. With circuit. Size: 5 x 3 x 6
RX RF UNITS 2–24, MHz 4 BANDS. 6AK5 RF 6BE6 MIX 6AU6 IF out also includes TX drive balanced modulator (2)6AU6. 6AU6 and 6AQ5 drivers. All inductive tuning with 5 tuned circuits at signal frequency. With circuit
RX IF UNITS 1:82 MHz input, 110 kHz 2nd, IF, AF output with BFO. 6BA6 1:82 MHz amp, 68E6 mlx, 6AU6 1:93 MHz osc, 2 6BA6 IF 110 kHz, 6BA6 BFO, 6AL6 det. AGC, 12AT7 AF CV448 NL, OA2 Stabilizer
145 MHx TX PA AND DRIVE UNIT. QQVO6-40A, 5763 doubler, 5763, 5686, 6AU6 valves, all stages gang turned, size 11 x 4 x 5 £15
UHF RX with 2 x 3 section through lines 4\[ a \] long, double superhet 54 and 6.9 MHz, B7G, B9A valves, size 8 x 17
70 MHz AUTO ALARM RECEIVERS, flashing light and audio tone outputs, 3 tone filters in some for selective calling. Several types available from
MARCONITX UNIT 100 watt output, 2–24 MHz, 6AQ5 driver, 8298 buffer, 2 x 829 BPA, tuning 23 turn 2 inch dia. roller coil, 2 gang capacitor, coil and capacitor turret. Size 8 x 10 x 16". Weight 26lb. WITH CIRCUIT
MARCONI MODULATORS. 90 watt output, transformer to match 2,000 ohms and screen winding speech clipper audio AGC, switched metering for: PA grid, Buffer grid, PA anode, Mod anodes and screens, 500 and 1,000 volts HT valves 12AX7, 12AT7, 6AL5, 6AU6, 12AX7, push-pull pair 829Bs. 6AQ5, 6AU6, OA2, etc. HT required, 600 volts, 275 volts DC, 250 volts AC, room for PSU Inside case. Size: 8 x 12 x 16". WITH CIRCUIT. Weight 32lbs.
SRI4/IS STC PAIR OF RECEIVERS, double superhets with control box and junction unit. Cover 75 MHz, 118-108 MHz, 329-335 MHz. 5 x 7 x 13" £10
MODULATORS, 4 58254M's in PUSH PULL PAFALLEL up to 240 watts AF out for 10mV input speech clipping, VOGAD, 300–3000Hz. Power required, 400–750 volts HT, 300 volts MT, 28 volts heaters and bias. With circuit. Size 5 x 5 x 9"
VHF TX/RX AND DIGITAL CRYSTAL UNIT, TYPE LRE35
I. Can be used as an air band receiver with digital crystal controlled tuning.
2. Can be used at a digital selected transverter signal source with 123-124 MHz or 130-131 MHz outputs to mix with 21 or 14 MHz for 2m. operation.
Power requirements: 265-300v. HT, 19v. LT, -500v. Bias. Size: 13" x 8" x 8". Weight: 18 lb. With circuits.
Air Band RX 118-131-9 MHz, 140 100 kHz spaced channels 625
Air Band RX 118-131-95 MHz, 280 50 kHz spaced channels 675
Transverter source 123, 123-5, 124, 124-5 for 21 MHz mix
Transverter source 130, 130-5, 131, 131-5 for 14 MHz mix 200
Extra channels In 100 kHz steps
Roller coil 22 turns 24" dia.; Cambridge boot and dash covers/pair : 500 0 500 micro amp meter unit : 500 micro amp 14" moter : QQVO3-20A,
06-40A bases per two: Boot Ranger leads and plugs: Coax 75 ohm UR203/10m

ALL PRICES INCLUDE CARRIAGE ENGLAND. SAE ALL ENQUIRIES

# BAGINTON ELECTRONICS

(GSTEC)

COVENTRY AIRPORT Phone (0203) 302449 or 302668 MSI MARKETING SERVICES INTERNATIONAL
(A COOKE INTERNATIONAL ELECTRONICS COMPANY)

RADIO TELEPHONES
PLEASE ADD 8% VAT TO ALL UK ORDERS
GCC Desk top base varion RC 700 H/B F/M single channel. Nearly new 12½ Kcs bandwidth 499-80. Can be installed and crystalled by our engineers.

STORNO CQM113C—a few only left—book mount, 1/B F/M main set valved. Transistor invereer. Single channel, but not difficult to convert to als. Supplied less control box, but otherwise complets, with copy of manual 47-00. Perfeir buyers collect and select to convert to als. Supplied less control box, but otherwise complets, with copy of manual 47-00. Perfeir buyers collect and select to convert to als.

Two only, Marched pair. Cossor CC124-ME28. Coover 38 channels in the VHE band 155-162 MHz. Valved, works off 240- AC. This againsment is large and heavy but crelainly increase the complete with control box, manual and marine serial Pair of se-VWD 88 test, complete in webbing harness, with Xtals. The pair 415-00.

One only musted GER Ce Oil 1/B F/M six-channel spot mount R/T. Recent manufacture, no manual, 460-00.

Shure Desk mikes Type 444T (contain creatistor pre-ampl). New but not boxed 416-00 p & p. 590.

GUARTY CRYSTAL DEVICES

NEW Xcal. filters for 107 HHz IF, 25 Kcs or 125 Kcs channel spacing. Details on application. S.A.E. please.

NEW actock crystals as Gollows: 1 Kc. 20, 60 es. inc. p & p.

I MHz HC GU 20 pbm 30pl parallel res. 43-90 es. inc. p & p.

I JO 201, 107-35, 107 and 108 HHz if crystals HC/180 at 18 cf. 30 es. inc. p & p.

I JO 201, 107-35, 107 and 108 HHz if crystals HC/180 at 18 cf. 30 es. inc. p & p.

I JO 301 HHz 30 pbm 30 pbm 30 pf par res.

44-35 es.

J 13-00 HHz 30 pbm 30 pf par res.

44-35 es.

J 13-00 HHz 30 pbm 30 pf par res.

44-35 es.

J 13-00 HHz 30 pbm 30 pf par res.

44-35 es.

J 13-00 HHz 30 pbm 30 pf par res.

44-35 es.

J 13-00 HHz 30 pbm 30 pf par res.

44-35 es.

J 13-00 HHz 30 pbm 30 pf par res.

44-35 es.

J 13-00 HHz 30 pbm 30 pf par res.

44-35 es.

J 13-00 HHz 30 pbm 30 pf par res.

44-35 es.

J 13-

	W	D	Ht	Price ea.		W	D	Ht	Price ea.
Type A	89 mm	35 mm	30 mm	£1-10 inc. p & p	Type C	114 mm	64 mm	55 mm	£1 • 50 inc. p & p
В				£1 · 45 ,, ,,					£2.00 ,, ,,

### T.M.P. ELECTRONIC SUPPLIES

FOR

SOMMERKAMP SWAN M FRITZEL AERIALS MINI-BEAMS

HQ-I MINI BEAM ...
WZAU BALUN AND LIGHTNING ARRESTER ...
PL259 PLUGS ...
UR43 COAX (per metre) ...
BALUN KITS :! or 4.! ...
READY WOUND BALUNS ...
AMIDON TYPE TORIDAL CORES ... £54.00 £7.50 50p 15p £2.00 £3.00 (Post paid) ... (Post paid) £2-(Post paid) £3-(S.A.E. for Lists

USED EQUIPMENT
TS-288A SOMMERKAMP. Same as FT-101B plus 24 CB channels
and silver satin finish. Brand new, used only approx 6 hours as
demonstrator. 12 month guarantee ... ... ... ... ... £330-00

CALLERS BY APPOINTMENT. SAE WITH ALL ENQUIRIES OR TELEPHONE ANYTIME

3 BRYN CLYD, LEESWOOD, MOLD, CLWYD, CH7 4RU Telephone: Pontybodkin 846 STD 035 287



### MOBILE ANTENNAE

We are sorry to announce that due to considerable increase in the cost of packing materials and transportation, the carriage charge on VHF GAIN ANTENNAE (A5-6, etc.) must be increased to 85p.

However, at this carriage charge, up to five units can be sent in the same package at no extra cost.

SO HOW ABOUT GETTING TOGETHER AND INDULGING IN SOME BULK BUYING TO CUT COSTS
IN THIS INFLATIONARY YEAR OF 1975!

Send a large stamped addressed envelope for our catalogue and price list.

ANTENNA AND ELECTRONIC CONSULTANCY

CO. LTD.,
74 Upper Sherborne Road, Basingstoke, Hampshire
Tel.: Basingstoke 27527

### SMALL ADVERTISEMENTS

("SITUATIONS" AND "TRADE")

6p per word, minimum charge £1.00. No series discount. All charges payable with order. Insertions of radio interest only accepted. Add 50% for Bold Face (Heavy Type). Box Numbers 15p extra. No responsibility accepted for transcription errors. Replies to Box Numbers should be addressed to The Short Wave Magazine, 55 Victoria Street, London, SWIH 0HF.

### SITUATION

WANTED: Part-Time service engineer familiar with Amateur Communication Equipment. Suit licensed amateur in Chelmsford/Southend area wishing to earn extra cash in evenings.—Ring Waters, G3OJV, 03-704 6835, 9.30 a.m. to 5.30 p.m.

### TRADE

QUALITY: QSL Cards: Rush orders welcome. Send 5p s.a.e. for samples.—Compalith Printing Services, 115 Promenade, Cheltenham, Glos., GL50 1NW. Printed Circuit Modules: Tone burst generator, you select either 1,700 or 1,750 Hz preset output level. 4.5 x 5.5cm., £3.90. FM detector, 400 kHz to 1.6 MHz, state frequency required, 5 x 5cm., £4.45. Product detector, use to 10.7 MHz, requires BFO, 5 x 5cm., £4.30. All inclusive, cash with order, s.a.e. enquiries.—Lye Communications, 238 Stamford Road, Brierly Hill, West Midlands, DY5 2QE.

ANTENNAE: G-Whip, J-Beam, 18-AVT, HQ-1.—Holdings, 39-41 Mincing Lane, Blackburn, Lancs. ((Tel: 59595/6).

QSL Cards: And GPO-approved Log Books. Also headed notepaper. Send 5p s.a.e. for samples.—Atkinson Bros., Elm Tree Press, East Looe, Cornwall, PL-13 1JT.

NEW FT-101 Modifications: VOX problems? Cross Modulation? Lack of gain when static-mobile? Short of talk-power or Rx selectivity? Want alignment details? RF feed-back through headphones? To make old FT-101 better than competition, send large s.a.e. to: G3l.l.l., Holdings of Blackburn, l.td., 39-41 Mincing Lane, Blackburn, Lancs., BB2 2AF. (Tel: 59595/6).

QSL CARDS: Full range, send s.a.e. for samples.— R. J. Craven, 6 Broadtree Close, Mellor, Nr. Blackburn, Lancs.

MARCH Issue: Due to appear February 28. Single copies at 36p post free will be sent by first-class mail for orders received by February 26, subject to supplies being available.—Circulation Dept., Short Wave Magazine Ltd., 55 Victoria Street, London. SW1H-0HF.

### READERS ADVERTISEMENTS

3p per word, minimum charge 50p payable with order. Add 25% for Bold Face (Heavy Type). Please write clearly, using full punctuation and recognized abbreviations. No responsibility accepted for Iranscription errors. Box Numbers 15p extra. Replies to Box Numbers should be addressed to The Short Wave Magazine, 55 Victoria Street London, SW1H 0HF.1

### READERS

FOR SALE: Yaesu FT-101 perfect working order, approximately 18 months old, with Osker SWR-200, £200.—Ring Riley, Shottisham 286 (Suffolk).

### DERWENT RADIO

5 COLUMBUS RAVINE, SCARBOROUGH. Tel. SCA 65996 Showroom open Tuesday/Thursday/Friday/Saturday

### SEE THE NEW ATLAS 180 IN SCARBOROUGH

KW 202 Rx and Spkr	£192.78	Reducer	10p
KW 204 transmitter	6230.58	Transistors 2N3819	38p
KW 107 match	£65-66	2N3053	26p
KW EZ match		RCA 3N 140 & 141	80p
KW 103 swr and power	£15.55	40673	60p
KW aerial switch	65-62	BC107 108 109	12p
KW Balun	£3 · D8	Dosemeters	12p
KW Atlanta vio	£39.00	IOPF variable capacitor	17p
TEIS GDO	£20-00	50PF Differential	19p
Sentinel 2m. converter	415-12	500pf two gang	66p
Sentinel 4m. converter	€15-12	All "J" Beam aerials stocke	d
Sentinel 70 cm. converter		Lilliput lamps, 6v. or 12v.	8р
Sentinel 2m. pre-amp	£7-15	Large Car Type crocs	8p
Microwave Modules :	21-13	Mono/stereo headphones	€2-85
2m 5w AM transmitter	£35.75	Decon printed cct. pen	95p
	£16.72	300 ohm twin feeder yd.	Βp
2m converter	£17.93	Telephone pick-up coil	38p
2m. converter & 116 out.	69.90	Veroboard assortment	60p
2m. dual output preamp	€19-25	Veropins · I or · I5	17p
432 MHz varactor tripler	£26 · 40	Egg insulators	9p
1296 MHz converter	£1-40	Panel "S" meter 2"	£1.80
2,000 ohm headset	£11-80	R substitution box	£1.80
1-20v. D.C. p.s.u. IA stab.	38p	C substitution box	£1-65
2½" speaker 8 ohm	48p	Carbon breast mic	40p
3" speaker 8 ohm	40p	Panel mains neon	20p
Aluminium Cabinets :	98p	Meter test prods and leads	38p
91" x 41" x 3" 7" x 41" x 3"	82p	In line fuse holder	8p
7" × 41" × 3" 5" × 41" × 11"	OZÞ	20mm, fuse links 500ma	
	€11-58	to 3A	2p
G Whip tribander	£4-40	36" chrome Whip serial	44p
Coils	19-46	56" chrome Whip aerial	88p
G Whip flexiwhip	£4-67	Mini push switches	13p
Coils	£1-59	Ali hawar 21" v 4" v 1"	30p
G Whip basemount	£3.00	21" × 41" × 1"	30p
Wightraps standard	£4-10	71" 8 54" 8 14"	33p
Wightraps high power	46-50	31" - 4" - 11"	33p
Shure 201	£3.95	31" - 3" - 11"	30p
Dynamic 50K ohm P.T.T.	£1.82	71" Q 4" Q 11"	55p
"J" Beam Halo	17p	7 × 2 4" × 1 1 " 3 1 × 4 1 × 2 1	45p
50 resistors	22p	3" × 5" × 12"	38p
50 12 resistors	55p	73" 2 51" 2 21"	55p
50 capacitors	336	91" x 61" x 2"	80p
50 disc caramics	15p	Wander plugs black or red	4p
20 wire wound resistors	50p	Banana plugs black or red	5p
10 mixed potentiometers	80p	Phone plugs	7p
10 mixed wafer switches	40p	Ferric chloride I Ib bag	42p
10 croc. clips	15p		170
Mixed sleeving pack	20p	10 · 1 mfd 400v. capacitors	
14 and 16 way DIL sockets	40p	10 mixed electrolytics	35p
Amphenol \$0239	40p	10 mixed silver micas	12p
Amphenol PL259	40p	Morse practice oscillator	£1-20
SQ239 single hold fixing		•	
	NAME AND	have several hundred con	105 01

MAM RADIO MAGAZINE. We have several hundred copies of various back numbers in stock at 35p each. S.A.E. FOR LIST.

### WANTED 10 KW2000A. Offering £130 cash

### WANTED 50 9R59DS RECEIVERS

We can offer £33 cash for receivers in top condition. S.A.E. with details please.

QSL CARDS. 10p stamp for quality samples and price list.

9R59DE owners. We have as 8 ohm loudspeaker with suitable bracket for internal mounting in your receiver. Fixed in 10 minutes. 85p. WE ARE LOOKING FOR GOOD CONDITION MODERN TRANSMITTERS AND RECEIVERS ETC. AND WILL PAY CASH

PLEASE ADD EXTRA FOR CARRIAGE. S.A.E. FOR LISTS

### ALL PRICES INCLUDE V.A.T.

### QSL DISPLAY POCKETS

These are plastic strips of 12 pockets for the vertical display of your QSL cards. 10 strips cost 44p including postage.

Secondhand equipment. As stocks are changing from day to day we do not find it worth while including a list in our ad. However a S.A.E. will bring our latest duplicated list. Please ask for our components and equipment stock list also.

# HAMGEAR PRESELECTORS

We think the best way to operate an H.F. preselector is with its gain control flat out, the receiver's audio control left at its normal position and overall gain of the system controlled by the receiver's R.F. gain control. Used like this the receiver's R.F. gain can be turned right down and only just "Ticking" over. signal to noise ratio being controlled by the preselector whilst the receiver's R.F. stage is acting as a tuned buffer giving very little gain or noise. A preselector used in this fashion will not produce enormous signals that cause the "S" meter to bend round the stop, but on most receivers will produce much less noise, allowing those little signals normally lost in the noise to stand up and be counted. Troubles with intermodulation and overload generally only come about when people run both preselector and receiver flat out, thinking perhaps they are getting more signals—of course they do get more signals but not the right ones, just extra ones produced by a grossly overloaded system.

Send for full details of our range,  $3\frac{1}{2}p$  stamp please

### HAMGEAR ELECTRONICS

2 CROMWELL ROAD, SPROWSTON NORWICH, NR7 8XH

# TELFORD COMMUNICATIONS

Sorry folks, but the time has come—In the face of ever increasing costs of components, labour, postage and transport, not to mention bread and butter, we have no choice but to increase our price for the TC7. From the 1st March we regret the price given below must apply. All Orders outstanding or received before this date will be invoiced at the old price.

The remaining items in our range will remain at the old price until our component stocks are exhausted when we shall regrettably have to revise them.

We also regret that our charges for Securicor delivery are now too low for most parts of the country. Previously we lost on the swings but gained a little on the roundabouts, now it's all swings!

You may rest assured that we shall endeavour, as in the past, to keep our prices as low as possible without sacrificing our Quality or Service.

Our range of equipment (all prices include 8% VAT) is :-

		( p			/0	,	
TC5 Transmitter							£37.80
TC6 48 MHz VFO							£32 · 40
TC7 Tunable I.F.							£54-00
TC9 Transmitter							£91.80
TC10 Multimode 1	ransı	mitter					£140-40
G8AEV Converter	(2 m	etre)					£14-04
2 Metre Aerial File	er						£5.89
TC7 Bandsearcher	Unit						£4-71
Securicor Delivery	of T	C7, TC9	or T	CIO			£4.86

For fully detailed leaflets please forward large S.A.E. or if in the London area contact our Local Agent: Reg Vincent on HODDES-DON 64285 (Evenings Only).

Terms: Cash or 10% Deposit-Balance Proforma Invoice.

HP readily available

78B HIGH STREET, BRIDGNORTH, WVI6 4DS, SALOP Telephone: 074-62-4082 FOR SALE: R.1155A Rx, aluminium case, D/F parts removed, internal power supply, S-meter, variable BFO, output to phones, £15 or near offer. Collins TCS-12 CMX Rx, very good electrically, power supply components available, output changed to 3 ohms, £12 or near offer. Home-built Rx, Electroniques G.C. front-end, circuit similar to "G3RKK"-type in RSGB Handbook, 6/36:1 dial, hand calibrated, strong aluminium case, internal power supply and speaker, £20 or near offer. Buyers collect please.—Lindars, 52 Heathcote Drive, East Grinstead (23950), Sussex.

FOR SALE: Eddystone 730-4 Communications receiver in perfect condition, £80 or near offer. Going abroad forces sale.—Pike, 58 Sunnyside Road, Parkstone, Poole, Dorset. (Tel: Castle Hill 3164, evenings).

SALE: Two Pye Bantams with cases and shoulder aerials, complete and sound.—Ring Dixon, Morpeth 55408. (Northumberland).

**SELLING:** Lafayette HE-30 Rx, coverage 550 kHz to 30 MHz, very good condition, got everything including Q-multiplier, BFO, etc., £20.—Ring Taylor, Reigate 47826.

**SELLING:** Nine HRO G.C. coil packs (one faulty), £18 or near offer. Delivery up to 30 miles.—Ring Richardson, Godalming 23332.

OFFERING: AR88D in excellent and almost as-new condition, with American SSB adaptor (455 kHz bandwidth). Offers? Buyer collects, WANTED: General coverage receiver with bandspread and SSB. (S. London).—Box No. 5388, Short Wave Magazine Ltd., 55 Victoria Street, London SW1H-0HF.

WANTED: 4CX25OB, with base, chimney and air system. Also 14-ele 2m. Parabeam.—Johnson, G4DHF, 3 Ethelstone Road, Grimsby, South Humberside.

FOR SALE: HRO-M with nine G.C. coil packs, PSU and bandspread coils for 10m. and 20m., £15. AR88D Rx with manual. £25.—Ring Hammond, Crowthorne 5672 (Berks).

SELLING: Packs of 500 components, new and exequipment, £1. New: CV4038 Thyratrons, £1. QQVO3-10, £1. Lists available, s.a.e. please.—Bailey. 29 Anstruther Road, Edgbaston, Birmingham.

WANTED: Eddystone receivers, Models EC-10, EB-35 and EB-37. Details and prices please.— Stoker, 67 Boldon Lane, South Shields. (Tel: 089-43 2630, 7-8 p.m.

WANTED: FT-2 auto, with mobile brackets and mic., up to specification.—Davies, GW8EHR, 153 Iscoed Road, Hendy, Nr. Llanelli, Dyfed.

**SELLING:** Collins 75A-3 amateur bands receiver, coverage 10-160 metres, £90.—26 Magnolia Close, Bomere Heath (419), Shrewsbury, Salop.

SALE: Yaesu FR-DX400 Rx, superb mint condition, with matching speaker, manual, accessories, almost unused, in cartons, £145. Two-element American fibreglass poly-quad, brand new and unpacked, £35. Will deliver at cost.—Thomas. 3 Torymynydd, Baglan. Port Taibot, South Wales.

**DEMONSTRATION MODEL K.W.** Atlanta transceiver with external VFO, £185. Also K.W. SWR bridge, £6.—Ring Parsons. G3YQE, 01-592 7800. (QTHR).

FOR SALE: Trio 9R-59DS with stabiliser, six months old, seldom used, unmodified and as-new, £40.

—Johnson, G3FQX. (Tel: Winchester 63906). OTHR.

WANTED: Heathkit HW-17A with HW-17-1 DC inverter, HG-10 VFO and handbook, Details and price please. (Middlesex).-Box No. 5387, Short Wave Magazine Ltd., 55 Victoria Street, London

SALE: Joystick V.F.A., used few days only, price £10.-Meikleiohn, Castle Steps, Bayards Cove, Dartmouth, Devon, TQ6 9AX.

FOR SALE: K.W. Dummy Load, £7. 8-ele twometre antenna and rotator, £20. Transistor tester, £3.—Ring Sissons, 01-460 8481.

SALE: RTTY Creed Model 7E teleprinter, very good order, £20. Delivery by arrangement.—Michaelson. G3RDG, OTHR. (Tel: 01-455 8831).

SELLING: K.W. Viceroy Mk. IV transmitter, £180. R.C.A. AR88 receiver, £60. Type 7180 tuning unit, £10. Bendix frequency meter, 125-20,000 kHz, £25. Taylor Electronics Model 171A test meter, £10.-Ring Lambert, Longton (0772) 612702, Lancs.

FOR SALE: HW-202 Tx/Rx, factory-built in August, fitted with 4-tone burst generators and xtals for 145.000, 145.500 MHz (Tx and Rx), R5 and R6 also. provision for two more each Tx and Rx channels. 12v operation, £80 or near offer. Post, packing and insurance included.—Head, 5 Woolvers Way, R.A.F. Locking, Avon BS24 7DW.

WANTED: FT-200, and FP-200 AC/PSU. Also K.W. E-Zee Match. Cash waiting. Details and price please.—Currie, GM8CAT, 71 Lamerton Road, Kildrum. Cumbernauld GD7 2HT.

SALE: FT-2F with 14 pairs of crystals, including GB3PI repeater, £85 or near offer, Matching AC/PSU. £20, The pair, £100.—Sutton, G3ZAJ, QTHR, (Tel:

FOR SALE: H.A.C. DX Mk. II shortwave receiver kit, complete with headphones and batteries (worth £9), £7.—Ring Ash, Guildford 62327.

WANTED: AR88D preferably with S-meter and product detector. Details and price please. Will collect or agree delivery .- Banks, 21 St. Mary's Avenue, Billinge, Nr. Wigan, Lancs. (Tel: 0744-892519).

OFFERING: Must Clear, moving house: Various items including 4-ft. rack, ATU, two rack power supplies, umpteen mics., relays etc., RSGB-type internal phone system, floor mic, stand, as-new Philips cassette recorder, giant Truvox corner speaker unit. Good homes sought. Offers please?—Ring Tarr, G3PUR, Sunderland 74499 (QTHR),

WANTED: Hallicrafters S.38 Rx, manual or wiring diagram.—Elam, 8 Adelaide Road, Redruth, Corn-

SELLING: KW-202 receiver and speaker, less than 50 hours total use, absolutely as-new, £140. Also Joystick lightweight VFA and Joyntach Mk. III ATU (Rx only), with UHF connector Type SO239 fitted in Rx line, £10 the pair.—Hopkins, 24 Cromes Place, Coltishall, Norwich, Norfolk NR10 5JT.

WANTED: Heathkit SB-220 linear amplifier. Eddystone 888A Rx. K.W. Vespa Mk. II or KW-204 Tx. Must be in good condition. Details and prices please.—Ring Rabjohns, G3YBG, Exeter 74607.

WANTED: BXI tower-raising motor in good condition. Good price paid. Details please .- Barnett, P.O. Box 10, Evesham, Worcs.

# The February Goodies .

STORNO LB VISCOUNTS in excellent order FM with selective tone panel. Only £6 each for the unit. Post £1.
CONTROL BOXES, with Cable and Mic. for the above, £5. Post 60p.

Some with slight faults or cracks, but still quite good, £3 each,

Post 60p.
NEW 455 STORNO IF BOARDS, FM for Viscounts, £1-50 each. Post 20p.

As above but ex-equipment, 80p. Post 20p. Data supplied with boards.

STORNO Ae C/o relay, 12v. with built-in SO259 socket, 50p.

MAINS ISOLATION TRANSFORMERS . . . 240 in 240 out isolated, 375 watt rating, ex-New equipment, weight 10 lbs. Only £2-95 each. Post 60p. EW MULLARD POWER TRANSISTORS OC35, 45p each.

OC36, 50p each. Post 5p any number.

Cable. Multicore, screened, coloured cables.

4 core screened, 8p per metre. 8 core screened, 10p per metre. 20 core screened, 13p per metre plus postages. Samples gladly sent on receipt of S.A.E.

CRYSTALS. HC6U. About 400 in stock at only 75p each. Send for lists. S.A.E, please.

tor lists. S.A.E. please.

RTTY. As new CREED 8SR Printing Reperforators, 100-260v. DC,
Only £10 each if you can collect as these are difficult to send.

BARGAIN BOXES. 14 lbs. of mixed new and used components and boards for £2. Post 50p.

REVCO STAINLESS STEEL MOBILE AERIALS. Top quality complete with base, 43 each. Post 25p. State frequency required, they are 1 wave whips. TOP QUALITY MAGNETIC BASES, complete with s/s whip, £11. Post 30p. Leaflets available with

only STORNO Signal Gens. Fixed frequency by internal xtal, with piston Att. FM, very expensive models, similar to Marconi types, 2 at 80.7 MHz, 1 at 146.2 MHz. Only £6 each. Carr. £2

each. Not tested but they look OK and clean.
COMING IN SOON. 160 Radio-telephones, low band, Vanguards/ Rangers/Murphy 820, all cheap. Send for details. 20 mixed ex-Pye Valves EC91/6BH6, etc., for £1. Post 25p.

### W. H. WESTLAKE

Clawton, Holsworthy, Devon. Tel.: Holsworthy 253758

### INTRODUCING THE EMU-VFO

This latest in the Emu-unit range is ideal for the Amateur wishing to oncorporate a VFO in his 2 Metre Tx. It operates on 8 MHz with a sine wave output of approx. 2v. p/p into a low impedance for coupling via co-ax to the Tx. Tuning is by Varicap diode, and a suitable value potentiometer is supplied. A separate diode is used to FM the oscillator which will give ample deviation at 2 metres. For sending Morse, a fraction of a volt keyed to the audio input will provide FSK. This unit is housed in a plain die-cast box 114 x 64 x 30mm, which is then further enclosed in an extruded polythene box for thermal insulation. It is intended that the user mounts it in the position most suited to his own particular system. You will find that stability is adequate for most Amateur applications. Price inclusive,

EMUPRESSOR. The low priced speech processor that gives a gain at low audio input levels and a loss at high levels, giving you a fairly constant output from the Mic. This can be effective in raising the average speech level, and correctly adjusted can prevent you overmodulating. Price only £7-80.

EMUMARKER. This compact Crystal calibrator will be found

most useful in the Shack for a Band edge marker, or setting your Tx on a particular channel. Two versions available, with I MHz.

100 kHz, and 10 kHz, or EMUMARKER "25" with 25 kHz as the lowest output. This is ideal for finding repeater channels. Price £9.50 either model. EMU FM-UNIT. One of the easiest ways of converting your Rx to FM reception. It requires only one connection to the main Rx. contains its own audio and output stages. Squelch and an AFC output. Approx I watt of audio is available to a low impedance speaker. Complete and housed in a two speaker. Complete and housed in a two tone box, £13-50 or

P.C. version, £11-50. EMU-CALL. A call sign generator employing TTL and transistors that is programmed to your own Call to give station identification. Output is from a small speaker or from a Jack to feed direct into your audio stages. This is a complete unit housed in a cabinet 97 x 180 x 75 mm, with built-in mains power supply, all ready to use. Delivery is approx. 3 weeks. Price £28.50. Money back guarantee, write for details on any Unit to:-

I. N. CLINE (G3EMU) 15 KNIGHT AVENUE, CANTERBURY CT2 8PZ, KENT

### C. & C. ELECTRONICS

CRYSTALS-MAIL ORDER ONLY

70-260 MHz 145-000 MHz 145-125 MHz R5 145-150 MHz R6	4·02777 MHz 4·03125 MHz	8·05555 MHz 8·06250 MHz 8·06389 MHz
145-175 MHz R7	4·03264 MHz	8-06528 MHz
145-500 MHz S20 145-525 MHz S21	4-04166 MHz 4-04236 MHz	
145-550 MHz S22	4-04306 MHz	8-08611 MHz
145-575 MHz S23 433-200 MHz	4·04375 MHz 8·02222 MHz	8-08750 MHz
	RX CRYSTALS	
70·260 MHz	29·78000 MHz	10.32444 MH=
145-000 MHz 145-725 MHz R5	45-00833 MHz	10-37643 MHz
145-750 MHz R6	45·01666 MHz	10-37821 MHz
145-775 MHz R7 145-500 MHz S20		
145-525 MHz S21	44-94166 MHz	10-36214 MHz
145-550 MHz S22 145-S75 MHz S23	44-95000 MHz 44-95833 MHz	10-36393 MHz 10-36571 MHz
Note: All the above cry	stals are in HC6/U. I	0 MHz crystals suitable

for Storno Viscount.

CONVERTER CRYSTALS IN HCI8/U
144 to 28 38-66666 MHz 432 to 28 101-000 MHz 144 to 470-0000 MHz

Converter crystals are 30ppm. Price: £2-90
10% discount on orders of 5 or more crystals. Add 10p for post and packing on orders under £12. Crystals supplied to any specification for PMR marine or military use, etc. State equipment/ specification when enquiring. Please send s.a.e. with all enquiring. Rapid delivery service is available; information supplied on requiest.

C & C ELECTRONICS
(Dept. F) 10 West Park London SE9 4RQ

### G3ACQ offers:

FT 75 — FR400DX — QR666 — SW Bridges — Yaesu microphones. All of the **SOLID STATE MODULES RANGE.** Bantex whips — Rotors — Hygain aerials.
XTAL CALIBRATORS — SW Bridges — Absorption wavemeters — Scopes — Meters — Trio Walkie Talkies — G.D.O.'s — J Beam — L.P.F.— Clocks — AND 60,000 Crystals, 75p each. S.A.E. please.

### S. MAY (Leicester) LTD.

12/14 CHURCH GATE, CITY CENTRE, LEICESTER, LEI 4AJ

Telephone: 58662

# D. P. HOBBS LTD.

Add 8% for VAT. Part exchanges welcome. Barclay Card or Access.

II KING STREET, LUTON, BEDS.
Telephone: 20907

FOR SALE: Drake R4-B Rx with MS-4 matching speaker, excellent condition, £170 or near offer. (Hants.)—Box No. 5383, Short Wave Magazine Ltd., 55 Victoria Street, London SW1H-0HF.

SELL OR EXCHANGE: Eddystone EA-12 receiver in excellent condition, with manual. Or part-exchange with cash adjustment for Eddystone 940 in similar condition.—Alford, 5 Parsonage Road, Berrow, Burnham-on-Sea, Somerset.

SALE: HRO GC coils, coverage 0.9-2 MHz, 1.7-4.0 MHz, 7.0-14 MHz, all excellent condition, £4 each plus postage. WANTED: AR-8516L or 51-J4 receiver, must be in first class condition throughout. Details and price please. (Lancs.)—Box No. 5382, Short Wave Magazine l.td., 55 Victoria Street, l.ondon SW1H-0HF.

FOR SALE: FR-400SDX receiver, coverage 2-160m., with SP-400 speaker, excellent condition, £160. Will deliver up to 50 miles from London.—Cross, G4DFI, 2 Chapel Road, Bexleyheath, Kent. (Tel: 01-304 3991, after 5 p.m.).

SELLING: Trio 9R-59DS receiver, coverage 550 kHz to 30 MHz, SSB, bandspread, new condition, £35.—Ring Cole, Bournemouth (0202) 20027.

FOR SALE: Eddystone 940 receiver with plinth speaker, in mint condition, £100.—Sparks, "Horse and Groom", Singleton, Chichester, Sussex (Tel: Singleton 282).

SALE: Two-metre solid-state AM Tx, with IC VFO and "DJ4BG" speech processor, 12v. operation, 5 watt output, £18. Also 2m./70cm. Rx for FM and AM, £12.—Roberts, G8FDJ, 18 Buckley Street West, Wigan, Lancs.

SALE: HW-30 2m. transceiver, £16. SCR-522 twometre Tx, £8. Two-metre converter, IF 28-30 MHz, £8. Sentinel 4m. converter, IF 28-28.7 MHz, little used, £10.—Miles, GW4CAQ, 12 Fairhill Drive, Port Talbot, Glam., SA12 8EE.

WANTED: Junker Morse key, Vibroplex bug key, or similar. Details and price please.—Brown G3NQX, 3 Honister Drive, Kendal, Cumbria.

FOR SALE: AR88D with S-meter, handbook, etc., immaculate, £40. Europa 2m. transverter, excellent performance, £60. Two-metre Tx, QQVO3/20A, 12v. input, p-t-t mic., 3 xtals, VXO, smart case, £14. All carriage extra.—Neville, G8ENI, QTHR (Tel: Cheslyn Hay, Staffs. 415374).

SALE: FL-2100 with one spare 572B, £150. EA-12 Rx, £130. IC-20, nine channels, \{\frac{1}{2}\)-wave G-whip, £95. 12v. DC PSU's s.a.e. for details.—Wake, G5RP, College Farmhouse, West Hendred, Wantage, Oxon. (Tel: East Hendred 384).

WANTED: Racal RA-137 LF adaptor. Telegraph test sets Type TDMS-70 and TGS-20. Direction-finding loop aerial. Type AN/URR45 receiver. Collins R. 389.—Passfield, 30 Greenleaf Close, Tulse Hill, London S.W.2. (Tel: 01-674 5825).

FOR SALE: TS-700 transceiver, few months old, £295. Genuine reason for selling.—Ring Gregory, G3LCV, Derby 701516.

SELLING: Telefunken Magnetophon 85 KL twintrack tape recorder, very good condition, £25.—Powell, G4ADX, QTHR. (Tel: 021-373 1841).

WANTED: SSB rig, FT-101 or FT-200. Similar considered. (Oxon).—Box No. 5384, Short Wave Magazine Ltd., 55 Victoria Street, London SW1H-0HF.

SALE: Anglian 1000 SSB Tx/Rx, coverage 160-10m., 1.2 kW p.e.p. input, dual VFO's built-in, CW filter, and other extras, £200.-Worvill, G4CRH, QTHR. (Tel: Chipping Norton 2724).

EXCHANGE OR SELL: Trio JR-599 Custom Special, unused, in mint condition, boxed as delivered, £130. Or exchange for digital frequency meter, and monitor 'scope.—Ring G4DRH, St. Annes 722081.

SELLING: Collins S-Line Tx/Rx plus linear, £250. Hallicrafters keyer, £30. Vibro keyer paddle, £5.—de la Bertauche, G3RCO, QTHR. (Tel: Seaton

SELLING: Four-metre FM base station working on 70.26 MHz, £16. Copal 222 clock, £2. Telford Bandsearcher for TC-7, £1.50. All carriage paid.—Denman, G3MEW, 24 Ascot Road, Copnor, Portsmouth (20315), Hants.

FOR SALE: K. W. E-Zee Match antenna tuning unit, mint condition, £12.—Ring Leighton, Guildford 66543, evenings.

WANTED: RA-1 Rx with calibrator; will offer £18. Varactor.—Robinson, BAY-96 Also 3 Springfield Road, Nuneaton, Warks., CV11 4PY.

WANTED: HRO Senior Rx. Two-metre portable gear. Amateur band CW Rx, valves or transistors.-Hely, G2CYN, QTHR. (Tel: 01-935 7119, daytime).

WANTED: Circuit diagram for Class-D wavemeter. FOR SALE: CT-373 distortion test meter; also No. 16 signal generator.—Piper, 20 Kilwinning Road, Irvine, Ayrshire.

WANTED: Eddystone EA-12 amateur band receiver in excellent condition. Details and price please. (London).—Box No. 5385, Short Wave Magazine Ltd., 55 Victoria Street, London SW1H-0HF.

FOR SALE: Liner-2 with matching AC/PSU, less than 5 hours' use, £150. FT-2FB with matching AC/PSU and 24 crystals, £125. Pye F. 27 AM/FM base station, with solid-state Rx and crystals for 145 MHz, £40. Pye Cambridge, boot-mounting, AM/FM, 6channel, with crystals for 145 MHz and control box, £25. Heathkit HA-202 FM amplifier, £30. All items carriage extra.—Williams, GW3TMH, 38 Llugwy Road, Kinmel Bay, Rhyl, Clwyd. (Tel: 0745-2859).

SELLING: National NCX-5 transceiver, coverage 80-10m., £145. Heathkit SWR bridge, £3.—Abel, G3ZHI, 9 Grove Terrace, Maltby, Rotherham, Yorks.

OFFERING: Marconi CR-100 all-band receiver, mint condition, with manual, £24 or near offer.— Ring Powrie, Romford 45733.

WANTED: Collins Type 490-T antenna tuning unit (also known as CU1658).—Ring Foulkes, Bishops Stortford 723088.

SELLING: Europa two-metre transverter, £60. Yaesu Sigmasizer, excellent condition, £100. Trio 2m. walkietalkie with extra channel, £65; free chargeable batteries. K.W. SWR bridge, unused, £5.—Goodbody, G3YQE, QTHR. (Tel: 01-592 7800, 9 a.m. to

WANTED: Trio 9R-59 DE/DS receiver, preferably with voltage stabiliser and crystal calibrator. Also 10-80AA aerial, trap vertical, or similar. Details and price please.—Ring Powrie, Romford 45733.

WALKIE-TALKIE 14 valve 4 channel No. 88 ex-WD transmitter/receiver unit, £6.50, p/p 75p. No. 19 ex-WD used transmitter/receiver, £6.50, p/p £1.50. SALVAGE TELEMETERS multi-valve receiver, £6.50, p/p £1.50. SALVAGE TELEMETERS multi-valve receiver, speaker, amplifier and tape unit, vast value, scaled cartons, new, £6.50, p/p 50p. PADDED moving collex-WD earphone, £1.25, p/p 25p. STEEL BOXES, hinged, clasped, ex-WD. 31" x 13" x 23" x 24" elsecurity, £2, p/p 75p. A bargain. A.C. 110v. SMALL geared and segared motors, £1.25, p/p 37p. MOBILE 12 vok ex-WD transmitter/receiver type 88 AFV set, £13.00, carriage £1.40. EYES-HELDS antigas google, £1.25, p/p 37p. MOBILE 12 vok ex-WD transmitter/receiver type 88 AFV set, £13.00, carriage £1.40. EYES-HELDS antigas google, £1.60. Office, tape, speech recorders. REMINGTON volved office speech recorders. Vast value, £4.00, p/p £1.00. SPEAKERS, 8" x 5", 30, 2 for £2.50, p/p 50p. CARSEAT Britax 2 point safety belts, new. 2 for £5, p/p 50p. A bargain, 16 kV. New ex-WD meters 3\frac{1}{2}", £4.50, p/p 25p. CARBON power microphone unit, £3p. p/p 15.5. AUTO TRANSFORMERS, 118·. 75w., £1.00, p/p 25p. COUNTERS one ex-WD 4 figure 2300 (2, 2 for £1.00, p/p 25p. COUNTERS one ex-WD 4 figure 2300 (2, 2 for £1.00, p/p 25p. COUNTERS one ex-WD 4 figure 2300 (2, 2 for £1.00, p/p 25p. COUNTERS SOUTHERN SURPLUS MERCHANNE LARGE BARGAINS. FORCED LIQUIDATION. STOCK CLEARANCE SOUTHERN SURPLUS MERCHANTS LTD

SOUTHERN SURPLUS MERCHANTS LTD. 66/68 London Road, Kingston-upon-Thames, Surrey Callers welcome 9 - 6 Monday to Saturday

# HONDA GENERATOR

AT COMPETITIVE PRICES

Models 300-4000 watts A.C. and 6, 12 and 24 volts D.C. IMMEDIATE AVAILABILITY OF MOST MODELS.

For full details and COMPETITIVE PRICES WHICH INCLUDE FREE DELIVERY IN THE UNITED KINGDOM, Call, Write or Phone GODALMING 23279. (24 hr. Answering Service). Open Tues. - Sat. 10.30 - 12.30, 2.30 - 6.30.

Ashley Dukes GODALI

FARNCOMBE STREET. FARNCOMBE, GODALMING.

### HAM RADIO

A BEGINNER'S GUIDE

by R. H. Warring

Written by a well-known author, this book deals with transmitting and receiving equipment; its installation and maintenance; the operation of amateur stations; call signs; amateur transmitting licences; Morse Code transmission described in detail.

Excellent reading for those wishing to gain a sound knowledge of amateur radio without the need to become too technically expert.

152 pages

£1.75 inc. post

Publications Dept.

Short Wave Magazine Ltd., 55 Victoria Street, London, SWIH 0HF (01-222 5341/2.)

### BEGINNER'S GUIDE TO RADIO

(7th Edition)

For many years "Beginner's Guide to Radio" has been extremely popular as an introduction to the subject of radio-and-how-it-works. The many advances made in recent times have rendered a new

The many advances made in recent simes have rendered a new edition necessary.

This seventh edition has been completely rewritten and brought up-to-date to take account of the latest techniques and methods, and covers every aspect of the modern radio scene, while including the important basic information necessary for the newcomer to the withings.

important basic information necessary for the newcomer to the subject.

The reader is guided from the first principles of electricity and magnetism, through radio waves, modulation and radio components, including valves and transitors, taking in radio transmitters and stereo broadcasting, and ending with hi-fi reproduction.

The book will be of interest to all who wish to understand the how-and-why of radio, whether it be for a hobby or a profession. 194 pages

£1.20 Inc. Dost

£1.20 inc. post

Publications Dept.

Short Wave Magazine Ltd., 55 Victoria Street, London, SWIH OHF (01-222 5341/2.)

### REG. WARD & CO. LTD. (G2BSW) WE ARE OFFICIALLY APPOINTED K.W. AGENTS FOR THE SOUTH WEST (Somerset, Dorset, Devon, Cornwall)

€210-00 £275.00 £212.00 £253.50 £22 · 60 £68-80 £26.78 £29.78 £6-20 VAFSII AESU
Yaesu FT 101B Tcvr. .... ....
Yaesu FR400DX .... .... ....
FR50—Cal. WWV
FT200 Transceiver and FP200 A/C PSU
FR400SDX Rx. (with 160 and 2m.) ... £330-00 £155-00 £67.00 £215.00 £210.00 

USED EQUIPMENT: USED EQUIPMENT:

VALVES for YAESU, etc. GBM8, 6BZ6, GU8, CEJ7, 6AV6, 6KD6,

12AX7A, 12BY7A, 12AU7. R.C.A. VALVES for KW and Heathkit
equipment, 6146, 61468, 6HF5, 6LQ6, 6GE5, 6EA8, G6W8, G6K6

6CM6, 6CL6, 6CB6, 6BN8, 6HS6, 6EW6, 12BA6, 12BE6, 12B26, 6JS6C, etc., and many other types.

J Beams and Stolle Rotators: 140ft, 14g, enam cooper ant, wire; Ribbed and T-Insulators; 52 and 75  $\Omega$  co-ax, and U.H.F. plugs and sockets. Mast Couplers for 2in, Masts.

TRADE INS WITH PLEASURE. OUR STOCK OF GOOD SECOND HAND EQUIPMENT CHANGES DAILY—LET US KNOW YOUR REQUIREMENTS.

Due to currency fluctuations prices of imported equipment are liable to alteration. Add 8% VAT to all prices except used equipment. HP TERMS AVAILABLE CARRIAGE EXTRA ON ALL ITEMS

**AXMINSTER - DEVON** 

Telephone: 33163

# G. W. M. RADIO LTD.

All prices include VAT and post/carriage

RADIO TELEPHONES. Storno Viscount CQM.39.25 L/B FM with cable, box and mike, £15. Storno 10 watt 230v. AC with desk controller and cable, L/B GM, £20. For callers only. Murphy base stations AM L/B, £10. All less channel crystals. BC221 complete charts, no psu, £18.

PSV, E18. Marconi HR55N 70—100 Mc/s, AM, clean, complete but untested, £7. Matching transmitters HT 55N, QQVO6-40 PA 2 × 58254M Mod., £10. Both are 19" rack chassis in good quality table top case. Built-in power units for 100-250v. AC. Carriage is costly—much cheaper for callers.

mucn cheaper for callers.

RECEIVER. Ex-Army No. AS10 covers 2 to 10 megs. Sensitive 5 valve superhet—receives single sideband—output for low impedance headphones. Well built, small and versatile piece of equipment. Overall case measurements approx. 6 % Dy 34 % by 6 %, chassis size 5 % by 34 % by 6 %. Power required: 1'S volts L.T. and 90 volts H.T. Excellent clean condition, complete but un-tested, with details of connections. Only £6.00 post paid.

OSCILLOSCOPES. Solatron CDI014 (CT436). Double beam, DC DECILLOSCOPES. Solatron CDIUI4 (CT436). Double beam, DC to 6 Mc/s. 10 My per Cm. sensitivity. Clean and good order, £55 by Securicor. Solatron CDI212 5" tube, TB 100 nanosecs, to 5 secs. input 200 mic/volts. to 100 volts. Clean and working, with 24 Mc/s. dual trace plug in unit, £80. Wide band 40 Mc/s. unit, £20 (only sold with 'scope). CT52 small mains scope simple, but very useful, £25.

DIODE RECTIFIERS. 41 HF40, 400v. at 40a, 60p or 4 for £2-10. BYZ13, 800v. 20a, 70p or 4 for £2-50.

REED RELAYS. 4-pole normally open, 5v. DC coil as used in recent Electronic Keyer design, 16p each (plus 10p post for any number). Also reed inserts 1-85" overall (body length 1-1-). Diameter 14", Max, ratings 250v. DC and 500 mA. Gold clad normally open contacts, 69p per dozen, £4-12 per 100, £30-25 per thousand.

wap per uuzen, amita per 100, aauta per thousand.

RACAL. Frequency standard and power unit for Channelizer MAISO.

Comprises mains power unit giving outputs of 6:5v. 11:5a, negative 78v, and 250v, stabilised (transformer rating is 450 ma). Also contains 12v, crystal oven for 100 kc/s crystal. Clean, untested, £8. RACAL SSB adaptors RA218 for RA17 and RA117 Receivers, clean, untested, £30.

AERIAL INSULATORS, EGG type. White china 1½", 6 for 55p. Pyrex 2½", 55p each.

All Receivers and Test Equipment are in working order at time of dispatch Carriage charges included are for England and Wales only

Telephone 34897

Early closing Wednesday.

Terms: Cosh with order. 40-42 PORTLAND ROAD, WORTHING, SUSSEX

SALE: Europa for two metres, complete and as new, £65. Two-metre AM/CW Tx, 3-10 watts output, two 6BW6's modulator, small and compact, £13. Withers 2m. converters, 1F 28-30 MHz, £7; 70cm. converter, 14-16 MHz 1F, £8. Green and Davies 2m. CW Tx, with QQVO-310, xtal, unused, very small, £9. Eddystone 680X Rx, coverage 0.5-30 MHz, offers invited.—Roberts, G3AQX, Cottage Farm, Wessington, Derbys. (Tel: Alfreton 2943, or Ripley 3189 office hours).

**EXCEPTIONAL OPPORTUNITY: Eddystone 940** receiver; K.W. E-Zee Match and KW-160 antenna matching units; loud speaker; complete set of spare valves; heavy copper aerial wire (unused); set of Pyrex glass insulators, All in mint showroom condition. Any test. The lot, £175.—Ring Leighton, Guild-

FOR SALE: Asahi Echo 8G vertical trap antenna. 10-40m., £10. Buyer collects. WANTED: Joystick VFA and Joymatch Mk. III ATU.—Ring Geoffrey, 01-556 4236 after 6 p.m.

FOR SALE: Trio 9R-59DE Rx with phones, speaker and Joystick antenna, all in good order, £33 complete. (Staffs).-Box No. 5386, Short Wave Magazine Ltd., 55 Victoria Street, London SW1H-0HF.

FOR SALE: Telford Communications "G8AEV" Mk.II two-metre converter, IF 4-6 MHz, hardly used. £9 including postage.—Barnes, Butcombe, Morchard Bishop, Exeter.

SALE: Eddystone 680X, £60. Eddystone 888A, £65. Trio JR-310, £55. Teleton TF-182B 8-band, £30. Sanyo Super 7-band, export model, £35. All in excellent condition. WANTED: Sony CRF-5090, SX-122, HQ-180A, or similar. Details and price please.—Andrews, 12 Malton Way, Shipton Road, York, YO3 6SG. (Tel: York 59035).

WANTED: Pye Bantam, AM. SALE: Two-metre converter, DL6SW kit, with crystal, £3.—Ring Dent, Cheltenham (0242) 27246, evenings.

SELLING: Codar AT-5 Tx with AC/PSU, DC/PSU, T.28 Rx, control unit, supply leads, manual, first class condition, £38. Also Class-D wavemeter, £6 .--Moon, G3YAX, QTHR. (Tel: Warrington 37138).

WANTED: Circuit diagram for Sony CRF-150 13band receiver.-Ingham, 24 Richmond Caravan Park. Reeth Road, Richmond, Yorks.

WANTED: Leak Point One Plus "N" Series preamp., or Varislope Mono "N" Series, Details and price please.-Williams, The Farmhouse. Bledington. Kingham, Oxford.

WANTED: Valve Type YL-1240 or 8458 for Pye Cambridge. Also circuit for Europa transverter and Collins 75S-3B.—Wilson, GM4BIT. QTHR. (Tel: Prestwick 79491).

EXCHANGE: Televet 877, comprising oscilloscope. crystal signal generator, wobbulator, EHT voltmeter, etc., FOR AR88D, or offers?-Ring McKae, Midsomer Norton 412551. (Avon).

MARCH Issue: To appear February 28, single copies at 36p post free will be despatched firstclass mail on receipt from printers. Orders by February 26, with remittance to: Circulation Dept., Short Wave Magazine Ltd., 55 Victoria Street, London. SW1H-0HF.

### GJEKX S.S.B. PRODUCTS GJEKX

### **★ SPEEDY CRYSTALS ★**

Large stock available by return post. Send a list of your needs and alternatives. We will reply by return if you enclose a S.A.E. All metal and glass types up to 111 MHz.

B41 RX54 to 30 MHz, 240v. AC		111	£72-00
B40 RX. 15 kHz to 700 kHz, 240v. AC	200		£22.00
CLASS "D" WAVEMETER. 240v. AC I/P			£11.00
G2DAF RX, with AC pack. Very good	CONT		£78.00
EK 9X KEYER, As New, Automatic		400	£7.00
ASAHI ME IIB S.W.R./Power Bridge (2 N	1ETER	(5)	£7.50
TE149 R.C.A. W/M. 2.5 to 5.0 fund. + 1	MHZ	XTA	L. £8-50

### CARRIAGE AND SAFE PACKING EXTRA

G2DAF TX. matches RX. but has a very large external power unit. Special bargain if bought with RX. (optional). PAIR MATCHED 6HF5, £6; 6146, £6-20; 616B, £7-20. Add 40p P. & P.

I FRANCES STREET, TRURO, CORNWALL Telephone: 0872-862575

### DIGITAL CLOCK SALE

For digital clocks at the lowest prices ever send s.a.e. for our sale offers. Don't delay, these bargains will go very quickly.

AERO & GENERAL SUPPLIES Nanaimo Hse., 2 Ringwood Ave., Leeds LSI4 IAJ. Tel. 658568

# **ADVANCED** COMMUNICATION SYSTEMS

Edited by B. J. Halliwell

The world-wide telecommunication network as we know it today is one of the most complex manmade systems in existence. The primary objective is to facilitate communication between any two points on earth, wherever they may be. This Is achieved by a hierarchy of national, international and intercontinental transmission, switching and signalling systems.

The six chapters are each written by an expert in his own field, and cover history and growth of the network as a whole, F.D.M. systems, P.C.M. and digital networks, microwave radio systems, communication satellite systems, and optical (laser) communication.

Definitely not a book for the beginner, but essential reading for those, amateur or professional, who wish to considerably extend an already sound technical knowledge of the subject of radio communications.

276 pages

**£8.50** inc. post

Order from:

Publications Dept.

### SHORT WAVE MAGAZINE LTD.

55 Victoria Street, London, SWIH 0HF

### FT.101 Mark I-Mark 2 and "B" OWNERS-WHY RE CLIPPING?

Normal mic lead type clippers generate harmonics. (Clip S00 Hzs and you get 1 kHzs, 1.5 kHzs, 2 kHzs, 2.5 kHzs, etc.) These distortion products waste TX power, clutter up the audio channel, and reduce clarity of speech.

G3LLL's RF Clipper clips the FT. 101's SSB signal at the I.F. frequency of 3-180 MHzs. All harmonics, being radio frequency, are removed and no audio harmonic distortion is produced. Processed signals is passed through second SSB filter to remove any out of channel intermodulation products.

RF Clipping has been "plugged" by the A.R.R.L. Handbook for years—we've just made it easy for FT.101 owners. Run the equivalent of a kilowatt mobile, or at home without a linear

Improved RX performance is achieved by wiring Clipper SSB filter and extra gain into circuit on receive.

G3LLL, HOLDINGS LTD.,

39/41 Mincing Lane, BLACKBURN, BB2 2AF. Tel.: 59595/6

# MORSE MADE BY THE RHYTHM METHOD

FACT NOT FICTION. If you start RIGHT you will be reading amateur and commercial Morse within a month. (Normal progress amateur and commercial Morse within a munsu. Available to be expected.)
Using scientifically prepared 3-speed records you automatically learn to recognise the code RHYTHM without translating. You can't help it. It's as easy as learning a tune. I8-W.P.M. in 4 weeks guaranteed. For Complete Course 3 Records & Books send £4-95 including P.P.I. etc. (overseas £1 extra.)
For further details of course R1 extra. O1-660 2896 or send 4p stamp for explanatory bookiet to:— S. BENNETT, G3HSC
(Box 14) 45 GREEN LANE, PURLEY, SURREY

### WANTED

### PYE RADIOTELEPHONE EQUIPMENT

Also Manuals and Instruction Books for Test Gear and Radiotelephone equipment. Top Prices Paid

B. BAMBER ELECTRONICS

20 Wellington Street, Littleport, Cambs. Tel. ELY (0353) 860185

# PRACTICAL WIRELESS CIRCUITS

This book contains more than 50 different circuits, and makes a valuable addition to the bookshelves of anyone interested in building radio sets or equipment. Translstor receivers, 22 in all, range from an ultra-simple crystal diode circuit to sophisticated 10-transistor communications receiver. Valve receivers cover MW, SW and FM.

There is a chapter on transmitters and transceivers, and another on transmitter and receiver circuits for model control equipment.

Transistor and valve amplifiers include preamplifier, PA and stereo.

Circuits for an extensive range of test gear cover everything from a simple transistor tester to a comprehensive multimeter.

The step-by-step instructions which accompany the first few simpler circuits enable the absolute beginner to gain enough experience with circuitry building to tackle the more complicated work.

192 pages

£1.41 inc. post

Order from:

Publications Dept.

### SHORT WAVE MAGAZINE LTD.

55 Victoria Street, London, SWIH 0HF

### CALL BOOKS INTERNATIONAL: **RADIO AMATEUR CALL BOOKS (1975)** "DX Listings" £5.50 "U.S. Listings" £5.95 "G's" only 1975 Edn. . £1.20 MAPS DX ZONE MAP (GREAT CIRCLE) In colour with Country/Prefix Supplement Revised to September £1 · 20 **AMATEUR RADIO MAP OF WORLD** Mercator Projection - Much DX Information — in colour. Second Edition 66 p RADIO AMATEUR MAP OF THE U.S.A. AND NORTH AMERICA State boundaries and prefixes, size 24" by 30", paper . . . . . . 62p RADIO AMATEUR'S WORLD **ATLAS** In booklet form, Mercator projection, for desk use. Gives Zones and Prefixes (New Edition). . . £1.11 LOG BOOKS Standard Log (New Glossy Cover) . 65p Receiving Station Log 49p Minilog 28p (The above prices include postage and packing). MORSE COURSES G3HSC Rhythm Method of Morse Tuition \*Complete Course with three 3 speed L.P. records with books £4.95 including U.K. P.P.I. etc. \*Beginner's Course with two 3 speed L.P. records with books including U.K. P.P.I. etc. £3.65

\*Single 12" L.P. Beginner's with book . including U.K. P.P.I. etc. £3.00 \*Single 12" L.P. Advanced with book . including U.K. P.P.I. etc. £3.02 Three speed simulated GPO test. d.s. E.P. record.

including U.K. P.P.I. etc. Prices include postage, packing and insurance in U.K. only \*Overseas orders + £1.00.

### Available from

### SHORT WAVE MAGAZINE Publications Dept., 55 Victoria Street.

London, SW1H 0HF 01-222 5341 (Counter Service, 9.30-5.15, Mon. to Fri.)

(Nearest Station: St. James's Park)

(GIRO A/C No. 547 6151)

### NFW!!

# RADIO AMATEUR HANDBOOK (ARRL 1975)

This HANDBOOK, the most widely used manual of communications theory, design, and construction, contains descriptions of the latest solid-state devices and their application. The construction projects included cover the entire field of Amateur Radio interest. Written in a no-nonsense style, the HANDBOOK appeals beginners and advanced amateurs alike. This edition contains 700 pages, including index, and nearly 100 new illustrations and drawings. The price remains at £3.13, also available in a hard-covered clothbound edition at £4.02 (both post free).

Order from

Publications Dept.

SHORT WAVE MAGAZINE LTD. 55 VICTORIA STREET, LONDON, SW1H 0HF

# CALL BOOK 1975

# **NOW AVAILABLE** FROM STOCK

DX LISTINGS £5.50

U.S. (Only) ,, £5.95

The above prices include postage and packing.

(1974 Editions no longer available)

Please order your copy early from:

Publications Dept.,

### SHORT WAVE MAGAZINE

55 Victoria Street, London, SW1H 0HF 01-222 5341

# **Technical Books and Manuals**

(ENGLISH AND AMERICAN)

AERIAL INFORMATION	HANDBOOKS AND MANUALS
Aerial Handbook (Briggs)	Amateur Radio DX Handbook £2-25
Antenna Round Un Volume 1	Electronic Circuit Handbook, Vol. 1 £1-50
Antenna Round-Un Volume 2	Electronic Circuit Handbook, Vol. 2 £1-50
Ream Antenna Handbook 4th Edition 62.45	New RTTY Handbook £1-90
Antenna Round-Up, Volume 1 £1-55 Antenna Round-Up, Volume 2 £1-85 Beam Antenna Handbook, 4th Edition £2-15 Quad Antennae, 2nd Edition £1-87 Simple Low Cost Wire Antennas 0/S Vertical, Beam and Triangle Antennas	RTTY Handbook (Tab) £2-68 Radio Amateur Handbook 1974 (ARRL) O/P
Simple Low Cost Wire Antennas 0/5	Radio Amateur Handbook 1974 (ARRL) (Hard
Vertical, Beam and Triangle Antennas	Cover) O/P
(E. M. NOII. "73")	Radio Amateur Operators Handbook 82p
Dipole and Long-Wire Antennas (E. M. Noll,"73") 0/S	Radio & Electronic Handbook £1-30
Antenna Handbook (ARRL), 13th Edition . £1-45	RTTY Handbook
	RTTY A-Z (CQ Tech. Series) £2-35
	Surplus Conversion Handbook £1-45
BOOKS FOR THE BEGINNER	Slow Scan Television Handbook O/S
Amateur Radio (Rayer) 54.59	RTTY A-Z (CQ Tech. Series) £2-35 Surplus Conversion Handbook £1-45 Slow Scan Television Handbook O/S Television Interference Marual (G3JGO) 92p
Beginners Guide to Radio (7th Edition) £1.20	Advanced Communication Systems £8-50
Amateur Radio (Rayer) £1.68 Beginners Guide to Radio (7th Edition) . £1.20 Beginners Guide to Electronics £2.08	
Better Short Wave Reception, 3rd Edition £1-88	USEFUL REFERENCE BCOKS
Course in Radio Fundamentals £1-21	
Fascinating World of Radio Communications £1.83	Amateur Radio Techniques, 5th Edition . £2-25
Foundations of Wireless and Electronics £3-30	Care and Feeding of Power Grid Tubes
Guide to Amateur Radio 95p	(EIMAC) £1-69 Engineers Pocket Book, 6th Edition £1-55
Ham Radio (A Beginners Guide) by R. H. Waring £1-75	UK Call Book 1975, New Edition £1-20
How to Become a Radio Amateur O/S	Hams' Interpreter 85n
Learning the RT Code	Hams' Interpreter
Padio Ametour Eventination Manual RE-	Radio Amateur Examination Manual (N.E.)
Simple Short Wave Receivers (Data) 950	Radio Data Reference Book (3rd Edition) £1.10
Simple Short Wave Receivers (Data)	Radio, Valve and Transistor Data (Iliffe) 9th Edition £1.00
	Service Valve and Semiconductor Equivalents . 40p
	Single Sideband for the Radio Amateur (ARRL)
	5th Edition £1.75 Sun, Earth and Radio, by J. A. Ratcliffe 98p
GENERAL	Sun, Earth and Radio, by J. A. Ratcliffe
ABC of Electronics (by Farl J. Waters) . £1-68	NBFM Manual £1-05
FM & Repeaters for the Radio Amateur £1-70	
ABC of FFT's £1.40	
Easibinder (to hold 12 copies of "Short Wave Magazine" (together) £1-25	TRANSISTOR MANUALS
Magazine" (together) £1-25	ABC of Transistors
FET Principles, Experiments and Projects £2-25	Field Effect Transistors (Mullard) £2.05
Guide to Broadcasting Stations (7th Edition) . 88p Ham (Radio) Notebook	ABC of Transistors
110 Semi-Conductor Projects for the Home	Transistor Audio & Radio Circuits (Mullard) . £2-05
Constructor (Iliffe) £1-30	I ransistor Fundamentals: Basic Semi-Conductor,
How to Listen to the World (8th Edition) O/P	Vol. III, and Circuit Principle, Vol. 1 each £2-02
110 Integrated Circuit Projects for the Home	VHF PUBLICATIONS
Constructor (Hard Back) £1-98	
Practical Transistor Theory £1.60	VHF Handbook, Wm. I. Orr £2.90
Practical Wireless Circuits £1-41 Preflx List of Countries 25p	VHF Manual (ARRL) £1-45 VHF/UHF Manual (RSGB) · O/P
Prefix List of Countries	VHF/UHF Manual (RSGB) · O/P
Radio Engineers Pocket Book (Newnes) (N.E.) . £1-31 The Fascinating World of Radio Communications £1-83	<del></del>
Test Equipment for the Radio Amateur £2-10	Ametous Bodio Awarda (BCCD)
Telecommunications Pocket Book (T. L. Squires) £1-38	Amateur Radio Awards (PSGB) £1-45 Questions and Answers on Radio and TV 90p
World Radio and TV Handbook, 1974 Edition . O/P	Integrated Circuit Pocket Book £2-72
Dictionary of Telecommunications £2-45	Teleprinter Handbook (RSGB) £5-40

O/P (Out of print)

THE ABOVE PRICES INCLUDE POSTAGE AND PACKING

T. O/S (Temp. out of stock)

Many of these titles are American in origin

Available from SHORT WAVE MAGAZINE
Publication Dept., 55 Victoria St., London SW1H 0HF - 01-222 5341

(Counter Service. 9.30-5.15. Mon. to Fri.)

(Nearest Station: St. James's Park)

# **B. BAMBER ELECTRONICS**

20 WELLINGTON ST., LITTLEPORT, CAMBS.

Tel.: Ely (0353) 860185 (Tuesday - Saturday)

CALLERS WELCOME BY APPOINTMENT

TERMS OF BUSINESS: CASH WITH ORDER, MINIMUM ORDER OF £1.00. ALL PRICES NOW INCLUDE POST & PACKING (UK ONLY) EXPORT ENQUIRIES WELCOME

PLEASE ENCLOSE STAMPED ADDRESSED ENVELOPE WITH ALL ENQUIRIES

PLEASE 8 % ADD VAT

### ELECTROLYTIC CAPACITOR PACKS

4-7mfd at 6-3v., 5 for 25p; 22mfd at 6-3v., 5 for 30p; 100mfd at 6-3v., 5 for 35p; 220mfd at 6-3v., 5 for 40p; 330mfd at 6-3v., 5 for 40p; 470mfd at 6-3v., 5 for 45p;

6:3v., 5 for 40p; 4 running at easy, 10 rapp, 3300 mfd at 6:3v., 5 for 95p.

Imfd at 10v., 10 for 25p; 33mfd at 10v., 5 for 30p; 100 mfd at 10v., 5 for 40p; 230 mfd at 10v., 5 for 40p; 330 mfd at 10v., 5 for 45p; 470 mfd at 10v., 5 for 60p;

5 for 4\$p; 470mfd at 10v., 5 for 60p; 3300mfd at 10v., 5 for 9\$p. 3300mfd at 16v., 5 for 9\$p. 33mfd at 16v., 5 for 35p; 330mfd at 16v., 5 for 60p; 1000mfd at 16v., 5 for 9\$p. 33mfd at 25v., 5 for 40p; 47mfd at 25v., 5 for 40p; 100mfd at 25v., 5 for 45p; 220mfd at 2v., 5 for 50p; 330mfd at 25v., 5 for 75p; 470mfd at 25v., 5 for 9\$p; 1000mfd at 25v., 5 for 9\$p. 1000mfd at 35v., 5 for 9\$p. 33mfd at 35v., 5 for 40p; 33mfd at 35v., 5 for 40p; 33mfd at 35v., 5 for 40p; 33mfd at 35v., 5 for 50p; 100mfd at 35v., 5 for 50p; 220mfd at 35v., 5 for 75p; 330mfd at 35v., 5 for 95p. 22mfd at 50v., 10 for 40p; 22mfd at 50v.

330mid at 35v., 10 for 40p; 22mfd at 50v., 5 for 40p; 33mfd at 50v., 5 for 45p; 330mfd at 50v., 5 for 45p; 330mfd at 50v., 5 for 55p. 64mfd at 64v., 5 for 65p; 1 mfd at 100v., 10 for 25p; 0015mfd min dlsc ceramics, 20 for 30v., 30v., 50v., 20 for 20 10 for 30p. 20p; 390pf tantalum at 500v.

### HANDI-PACKS

TV PLUGS ( a etal type), 6 for 50p. TV SOCKETS (metal type), 5 for 50p. TV LINE CONNECTORS (back-to-back skt), 5 for 50p.
03 TRANSISTOR INSULATOR SETS.

10 sets for 50p.

MIXED ELECTROLYTICS, large bag, £1.00.

PC BOARD WITHDRAWAL HANDLES,

mixed cols., 8 for 50p.

SOLDER, 205WG, 60/40 alloy, approx., 9 yds. 25p.
OCABI DIODES, 15 for 25p.
OC200 TRANSISTORS, 6 for 50p. PERSPEX COIL FORMERS, Ilin. x lin. dia.,

5 for 25p.
TURRET TAGS, 1s in. dia., 25p pack.
ROTARY SWITCHES, min. 4 pole 2 way, 2 for 50p.

ANTI-PARASITIC BEADS, 15p pack.

### BARGAIN BOXES

EDGEWISE METERS. microamp FSD, centre zero, but can be left hand zero'd, display area 17 in. x 1 in., smart modern appearance, £1.50 each.

LARGE FERRITE RODS. gin. diameter, 8in. long (with coils), grommets each end for fixing, 30p each.

GRADE ELECTRO-LYTICS, 6800 mfd at 25v., with screw terminals, complete with capacitor clip for vertical mounting, 50p each, discount on quantity.

PL259 PLUGS (PTFE). new, 50p each, or 5 for 62.25. SO239 SOCKETS (PTFE). Brand new (4 hole fixing type), 50p each or 5 for £2.25.

MODERN TELEPHONES, with dial, standard type, fawn and grey, £2.75 each.

INTEGRATED . CIRCUIT TEST CLIPS, by AP Inc., gold plated clip on type, brand new, individually boxed, £1.50 each.

PYE ACIO POWER SUPPLY, 240v. Input, 12v. (nominal) AT 10AMP output, stabilised, fully enclosed, fused, used but tested. £30.00.

TELEPHONE TYPE EARPIECE INSERT, 50p. REEDS (for reed relays). Single-pole make,

MULLARD TUBULAR CERAMIC TRIMMERS, 1-18pf, 6 for 50p (as featured in Rad. Comm. Jan. page 25).

ICs, some coded, 14DIL type mixed, untested, 20 for 25p. CANS, in. square, suitable for rewind,

6 for 30p. IF CANS, in. x in. x lin., suitable for rewind, 10 for 30p.

SMALL NEONS, 6 for 25p.
24v. MIN. REED RELAYS, encapsulated single-pole make, 2 for 50p.

single-pole make, 2 for 20p.
24v. 2-8 LAMPS, MES type, 6 for 20p.
CHASSIS TAGS, 25p pack.
CABLE CLIPS, for nailing cable, 15p pack.
MINIATURE SLIDER SWITCHES, 2 pole,

2 way, 5 for 50p.
BSY95A TRANSISTORS, 6 for 50p.
6-3v. 0-3A CAPLESS LAMPS, 10 for 25p.
PNP AUDIO TYPE TOS TRANSISTORS,

12 for 25p.
BLACK PLASTIC KNOBS, Zin. dia., Jin. spindle, 4 for 50p.
RING MAGNETS, 7mm. outside dia., 20 for

25-WAY ISEP PLUGS and SOCKETS, 40p set

(I plug + I skt.). Plugs and sockets sold separately at 25p each. separately at 25p each.
CANNON right-angled plugs XLR LNR15, 75p
DIN SKTS 5 pin, 270 deg., 4 for 50p.
DIN SPEAKER SKTS, 2-pin, 4 for 30p.
STANDARD JACK PLUGS, 4in., 4 for 50p.
ANDREW 44AN FREE SKTS. (N-TYPE) for
FH4/50B or FHJ4/50B cable, 41-00 each.
BULGIN ROUND FREE SKTS, 3-pin, for
mains input on test equipment, etc., 25p
each.

SO239 BACK TO BACK SOCKETS, £1-25 each.
BNC INSULATED SOCKETS (single hole

type), 65p each.

QQV03/20A (ex equipment), £2·10 each.
QQV03/10 (ex equipment), 75p each.
2C39A (ex equipment), £1·00 each.
QQV02/6 (ex equipment), £1·00 each.
4CX250B (ex equipment), £2·10 each.
4CX250B (ex equipment), £1·50 each.
DET-22 (ex equipment), £1·50 each.
DET-22 (ex equipment), 2 for £1·00.
EF80 (new), £25p EZ81 (new), 25p.
ECC81 (new), 30p. ECC83 (new), 30p.

SPERRY 7-SEGMENT L.E.D. DISPLAYS, digit height 0-3in. PERRY 7-SEGMENT L.E.D. DISPLATS, digit neight woin, red, with decimal points, 150v. to 200v. (nominal 180v.) operation. These are the high-volt industrial type, and therefore brighter than normal displays. All brand new. AT THE BARGAIN PRICE OF 50p PER DIGIT. TYPE 332 (two digits in one mount) £1.00 each. TYPE 333 (three digits in one mount) £1.50. (Sorry, no single digit available). Note, these are less than a quarter of manufacturers recommended price).

DRIVER ICs for above displays, SPERRY DD700, (16-dil) 50p each (only sold with orders for displays)

DATA covering L.E.D. displays and DD700 driver I.C. 30p. INTEGRATED CIRCUIT AUDIO AMPLIFIERS, TBA800, rated 5w (sorry, no data) £1.00 each.

HIGH QUALITY SPEAKERS. 8 in. x 6in. eliptical, 2in. deep, 4 ohms, inverse magnet, rated up to 10 Watts, £1-50 each, or 2 for £2-75. (Quantity discount available.)

MAGNETIC DEVICES PROGRAMMERS, contain 9 microswitches with 9 adjustable drums for period switching (needs slow motion motor to drive drum) many switching applications, £1.00 each.

DIECAST BOXES (approx. sizes)
4½" x 2½" x 1½", 75p 4 41" x 21" x 11", 75; 41" x 31" x 3", £1.15 81" x 51" x 2", £1.85 41" x 31" x 2", 85<sub>1</sub>
61" x 41" x 2", £1·35
81" x 51" x 4", £2·25

TWIN HEAVY DUTY CABLE, PVC covered, 50/0.25mm., 15p per metre, or £10.20 per 100 metre reel.

CURLY LEADS, 4-core telephone-type, 18in. closed, approx. 5ft. extended, 2 for 20p.

### MAINS TRANSFORMERS

All 240v. input, voltages quoted approx. RMS (Please quote Type No. only when ordering)

TYPE 18/8. 18v. at 8A, £4.50 each.

TYPE 16/6. 16v. at 6A, 45v. at 100mA, £4.00. TYPE 28/4. 28v. at 4A, 125v. at 500mA, £4.00.

TYPE 63 /1. 6-3v. at IA, 85p each, 2 for £1-50.

TYPE 129. 400v. at 20mA, 200v. at 10mA, 6.3v. at 500mA, £1.25. TYPE 72703. 400v. at 10mA, 200v. at 5mA, 6.3v. at 400mA, £1.25. TYPE 70462. 250-0-250v., 50-0-50v., 6-3v., £1-75.

MAINS ISOLATING TRANSFORMER, 375VA, tapped primary, 240v. output, new, £6.00.

MAINS ISOLATING TRANSFORMER (ex equip.), in metal cases, totally enclosed, tapped mains input, 110-240v. etc., output 240v. at 3A + 12v. at 0.5A, £11-00.

AS ABOVE, output 240v. at 12A + 12v. at 3A + 22v. at 2·5A, £27·50. RADIOSPARES 500-WATT AUTO TRANSFORMER, 100/ 110/130/200/220/240/250v. tapped input and output, step up or step down facility, ex new equip., £6.00.

Printed by The Courier Printing Co. Ltd., Tunbridge Wells for the Proprietors and Publishers, The Short Wave Magazine Ltd., 55 Victoria Street, London, S.W.I. The Short Wave Magazine is obtainable abroad through the following: Continental Publishers & Distributors, Ltd., William Dawson & Son Ltd.; AUSTRALIA AND NEW ZEALAND — Gordon & Gotch, Ltd.; AMERICA—International News Company, 131 Varick Street, New YORK. Registered for transmission to Canada by Magazine Post. February, 1975.