The SHORT WAVE Magazine

VOL. XXXI

FEBRUARY, 1974

NUMBER 12

25p

Have you done your sums?

TRIO + PARTRIDGE PARTRIDGE PACKAGE A COMPLETE RADIO STATION

FOR ANY LOCATION AT A PRICE LITTLE, IF ANY MORE THAN THE COST OF THE TRIO ALONE !!!

 \mathbf{H}_{i}

Headphones or Speakers; Suitably Terminated Connectors; Handbook; Carriage; Insurance. In addition a JOYSTICK V.F.A.; JOYMATCH A.T.U.; feeder external mounting insulators are supplied FREE or greatly reduced when you buy a PARTRIDGE PACKAGE.

A PARTRIDGE PACKAGE constitutes a COMPLETE RADIO STATION—ready to use however confined your domestic space. The World renowned TRIO range of Communications Receivers and Transceivers, the WORLD RECORD, internationally patented JOYSTICK V.F.A. (all band aerial) only 7' 6" long (assembled) and a JOYMATCH aerial tuning unit, a pair of matching headphones or internal speaker, plus accessories, go to complete your READY TO USE RADIO STATION at a price that truly represents VALUE FOR MONEY! H.P. FACILITIES WHERE POSSIBLE—24 HOUR DELIVERY (MON.-FRI.) ADD £4.00—OUR RISK!

PARTRIDGE PACKAGE (Write for details of more Partridge Packages)				PACKAGE PRICE
No. 1 with Gen. Coverage AM /CW /SSB (MW /SW) 9R59DS Receiver (£46-75)	~	 	 	£64.52 (Save £14.28)
No. 2 with Amateur Bands 80 thru 10m. AM/CW/SSB JR310 Receiver (£82.50)		 100	 	£90.97 (Save £24.77)
No. 3 with Amateur Bands 160 thru 10m. plus 2m. AM /CW /SSB JR599 (£145-75)		 	 	£159.07 (Save £19.86)
No. 4 with Amateur Bands 80 thru 10m. TS /PS 515 Transceiver, 180w. (£231 00) .		 	 	£231.00 (Save £39.50)
No. 5 TX599 160w. 80 thru 10m. Transmitter SSB/CW/AM (£176 00)		 		£176.00 (Save £35.09)

NOTHING TO PAY! OUR RISK Access/Barclaycard orders accepted by 'phone JOYSTICK V.F.A. £13-75; JOYMATCH TX/RX A.T.U. 111A 16-32 MHz £13-75; JOYMATCH A.T.U. 111 RX only 500 kHz-32 MHz £13-75; JOYMATCH A.T.U. LO-Z500 TX/RX 500w SSB (PA input), Built-in RF meter £19-91; Communications 8:0 headphones (suitable TRIO, EC10 etc.) £3-14; Matching Speaker (with instructions for internal fitting in 9R59DS and JR310) £2-00; TRIO: Linear Amplifier TL911 £172-15 PLUS £32-50 worth of Partridge equipment FREE; TRIO TR2200 2m personal transceiver £87-45 PLUS £17-50 worth of Partridge equipment FREE; TRIO TR2200 2m car transceiver £26-50 worth of Partridge equipment FREE; Spare set valves for 9R59DS £2-35; OA2 Mains Stabiliser 74p; 9R59DS £46-75 (VAT incl.) plus FREE Speaker del. OUR RISK.

Amazing "DX-CRYSTAL SET" £2-42 incl. unique aerial. Free with your Partridge package. NEW : AMTRON QUALITY KITS—send for brochure and prices.

PARTRIDGE BUDGET LINE

Artificial Earth—solves receive and transmit earth problems (as used on North Sea Oil Rigs!) £5-80; Aerial Bandswitch —tuned aerial for domestic receivers £5-80; A.T.U. KIT—for use with transmitters and Communications Receivers £5-80; (assembled £7-01); Mini SWR Bridge—1-8 to 180 MHz, 2 kw P.E.P., 75 or 50 Ω SO239 sockets; 1:1 to 1:3 ratio, 80 x 30 x 30 mm £5-60. (All prices quoted INCLUDE V.A.T., CARRIAGE, PACKING, INSURANCE.) Send 31p stamp for full illustrated details. Special TRIO brochures (state which) 31p stamp extra.

Carriage and insurance extra overseas orders



G3CED — G3VFA

FOR EXPERT ADVICE AND INFORMATION Telephone: 0843 62535 or 62839 evenings and weekends

February, 1974

TOTTON Western Electronics (UK) Ltd SOUTHAMPTON

CO. LANDS END TO JOHN O'GROATS

No matter where you live you may like to consider the following facts about our service . . .

If you are buying all you have to do is drop us a line or telephone and quote your Access or CONVENIENCE. Barclaycard number : we'll do the rest promptly.

No need to go even 10 miles to your nearest dealer : we will collect your equipment by AFTER SALES SERVICE. Securicor from your own doorstep and save your petrol, precious time and money. This is done FREE OF CHARGE on all warranty work. So whether you're in "bonny Scotland" or the "Welsh Hills" or "down the road" you won't find a better service than that from WESTERN ELECTRONICS.

It's a "pretty tatty" room from which they operate, there's no denying that but the situation is forced upon us by our local planners! However, for TEST EQUIPMENT we have the best SERVICE DEPT. Such as the latest Hewlett Packard 8554B DC to 1.2 GHz spectrum analyser, Racal and Yaesu frequency counters, Dymar calibrated signal generator, Telonic sweep generator and many other items. What you also should know when your equipment is serviced it is done by the finest STAFF ; all are qualified personnel with a B.Sc. or HNC.

DELIVERY.

All orders are normally dealt with the same day as received and Communication equipment too heavy for post is despatched by Securicor with whom we have a contract for daily collections and delivery on the next working day. This is the quality of service which we initiated and of which we are still the leaders.

OUR AIM IS YOUR PLEASURE



YAESU MUSEN (UK) MAIN DISTRIBUTOR

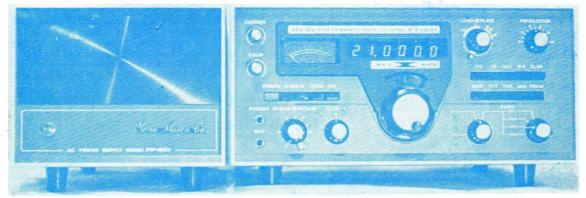
YAESU's 200 Channel 2m. FM

SIGMASIZER 200

Ex-Stock at £198 (inc. VAT/Carr.)

Beat the band-plan planner and invest in this 200 Channel synthesised transceiver then you cover the whole of 2m, in 10 kHz steps. Operates on 12v, DC or AC with FP2.

YAESU's NEW WINNER! FT-501 (Ex-stock)



YAESU PRICES (Carriage free by Securicor) including VAT. (All Ex-Stock)

HF TRANSCEIVERS	FT-2FB £107+80	FVS0 (or FT75/FL50 £30+80	
FT-75 £126•50 FP-75 £27•50	FP-2AC PSU £29.70	FV-101 £46-20	ACCESSORIES
DC-75	FP-ACB + Batts £42.90 FT2 AUTO £172.70	FV401 £46·20	YD846 Hand Mic £5.00 YD844 Table Mic £14.30
FT101 £297.00 FT-101B £328.90	HE RECEIVERS		YD844 Table Mic £14-30 FAN, FT-101 £9-90
FT-FP200 £209.00 FT-401 £291.50	FR50 + CAL £73.70	SPEAKERS SP101, 400, 401 £12.10	CVV Filter, FT-101 £17.60 Mobile Mounts £6.60
FT-401 £291.50 FT-501 £368.50	FR400DX £148-50 FR4005DX £192-50	SPIOIP Phone Patch £28.60	FF50DX L.P. Filter £9-80
	FREQUENCY COUNTERS		Yaesu Log Book 55p Crystals, FT-2F/B per pair £3-96
	YC-355 30 MHz AC	LINEAR AMPLIFIERS	Catalogue 20p
HF TRANSMITTERS	PSU £106-70	FL2000B 1200w £181-50	
FL50 + VOX £86.90 FL400 £181.50	YC-355D 220 MHz AC/ DC PSU £132-00	FL2100 1200w £181-50 FL2500 2kW £143-00	

TOTTON Western Electronics (UK) Ltd SOUTHAMPTON

introduce . . .

the most comprehensive range of FM equipment by a specialist VHF/UHF manufacturer STANDARD RADIO CORPORATION

Now look at this terrific range !

144 MHz



The CVII0 is a remote VFO for the CI40 Transceiver and has a centre tuning meter plus RIT $(\pm 5 \text{ kHz})$ and CAL position to accurately calibrate the VFO.

The C140 is a 10w. 12 Channel transceiver + 1 Memory Channel and measures only 3≹[™] wide x C626MB TRANSCEIVER



CI40 TRANSCEIVER



24" high 1 The microphone has two switches, the normal PTT switch plus the MEMO switch. A flick of the switch and the transceiver overrides the Channel selector and you can transmit or receive on another frequency. The C140 takes the CVI10 Remote VFO or SY-200 Synthesizer and comes complete with microphone, line filter and mounting hardware.

CV100 DUAL VFO



SY-203 SYNTHESIZER



The SY-200 is a 200 Channel synthesizer unit plus I priority channel and 3 Memo channels. The size priority channel and 3 Memo channels. of this is the same as that of the C140.

The C826MB is a 12 Channel 10w o/p. unit. Tone burst and separate transmit and receive crystals permit repeater operation and are readily access-ible via a hinged lid underneath. Receiver sensitivity is excellent being 0.4 uV or less (20-dB quieting). Transmitter and receiver test sockets are fitted at the rear for servicing. The C826MB has provision for the CV100 dual VFO giving separate VFO's for transmitter and receiver operation. Each 826MB carries its own test certificate so you get guaranteed performance. Line filter and microphone are included. The CV100 has a centre signal meter and calibrate (CAL) position to zero the transmitter onto the receiver's frequency.

C146A is a 2W 5Ch. Hand transceiver with tone burst and the capability of repeater operation. Ni-cad batteries and many accessories are available (but not fitted) making this superbly built unit is the finest available. Complete with leather case and fitted crystals on 145-00 and 145-15.

432 MHz

The C432 is a UHF 2 Watt 5 Channel Hand transceiver with a full range of accessories as the C146A. The C430 is a 10 Watt 12 Channel highly compact and efficient unit of the same size as the C140. This is the first professional 70 cm. transceiver available and will enable you to get going on 70 cm. with the advantage of smaller antennas and greater band space. ACCESSORIES

PRICES (Carriage/VAT Paid)	
CV100, VFO for C826MB	£33-50
CVI10. VFO for C140	£45-50
C140. 2m. Transceiver	£119+90
C146A. 2m. Hand Transceiver 5 channel	£89-90
C 826MB 2m. Transceiver	£135-00
SY-200 Synthesizer	£96+00
C 430. ÚHF Transceiver	£159.00
C432. UHF Hand Transceiver 5 channel	£114-00

rriage/VAL	raio													
for C826MB		,		£33-50	C-12/230-5AE AC PSU/SPKR. for all									£23 - 50
for C140				£45-50	C-12/230-6E AC CHARGER for C146	iA and		•••		•••	•••	•••	•••	£3.00
ansceiver				£119+90	Ni-cad Batteries, set to 10		•••	•••	•••	•••	•••	•••	•••	£12-00
Hand Transce	iver 5	channel		£89-90	2-205K remote speaker for all model			•••	•••	•••	•••		•••	£9-00 £1-95
Transceiver				£135-00	CAD external antenna coupler			•••	•••	•••	•••		•••	£2.75
esizer			•••	£96+00	CAT08E. Rubber flexible antenna CMP08 External microphone for C14		C433	•••	•••	• • •	•••			29.00
Transceiver	· · · <u>·</u>			£159-00	CMPO2 Telephone handset for all mo				••••	•••	•••		•••	£25.25
land Transcei	ver 5	channel	•••	£114-00	CHEOX relephone handset for all inc	Jueis		•••		•••	•••	•••	•••	

The Standard Radio Corporation produce only VHF/UHF Communications equipment and in this field they excel. All transceivers have automatic final protection circuits and are very well engineered. Because of the quality, the units are not cheap but nevertheless you will find their prices highly competitive and you have many advanced design features not found elsewhere. Delivery is exstenced at the time of going to press but some callers at Totton have already "snapped-up" some of our initial stock ! We regret the Standard accessories are only available to purchasers of Standard Transceivers.

VHF EQU	JIPMENT (Prices Carriage/VAT Paid)													
BELCOM.	Liner 2 145-25-48 or 144-1 0-34 Ex-St	ock	 	•••	 					 	•••			£132.00
BRAUN	SE600 Digital 2M AM/FM/SSB Transceiver	•	 	•••	 •••					 •••	•••	•••		£780-00
FDK	Multi 2000		 		 ÷• •			•••		 	•••	•••		€264-00
TEMPO	6N2WE 2KW 144 MHz SSB/FM amplifier		 		 					 	•••	•••	•••	£438-90
	12v. DC Amplifiers 502 (50w o/p)		 		 •••	•••	•••	•••		 	•••	•-•		£62-70
	802 (80w o/p)		 		 					 				£107-80
	1002–3 (100w o/p)		 		 	•••	•••		•••	 •••	•••		•••	£130+90

CDE ROTATORS. By bulk buying a full container load of rotators we have been able to keep prices of the new AR30 and AR40 to a minimum and these should arrive by February. Help us to help you by buying direct from us and keep prices down.

CATALOGUE (20p.) OF TOWERS, ANTENNAS, ROTATORS AND COMMUNICATIONS EQUIPMENT

Western Electronics (UK) Ltd

Agents: G3ZUL Droitwich (090 57) 4510 G3PRR Chesham (02405) 4143

OSBORNE ROAD TOTTON SOUTHAMPTON SO44DN TELEPHONE: TOTTON (04216) 4930 or 2785 CABLES: 'AERIAL, SOUTHAMPTON'



Hours of business: 9-5:30; 9-12:30 (Saturdays)

MICROWAVE MODULES LIMITED

11 CRANMORE AVENUE, CROSBY, LIVERPOOL L23 0QD Tel: 051-928 1610 9 a.m.-8 p.m.

UNITS FOR 144MHz . . .

144 MHZ MOSFET CONVERTER

band.

I.F.s available ex-stock : 14-16, 18-20, 24-26, 27.7-29.7, 28-30 MHz. Price inc. VAT £16.72 This design has been optimised to obtain the best sensitivity possible with the latest diode protected dual gate mosfets. Both RF stage coupling and oscillator injection circuits use band pass transformers to maximize performance across the

144 MHz DOUBLE CONVERSION MOSFET CON-VERTER

I.F.s available ex stock : 2-4, 4-6 MHz. Price inc. VAT £16-72 This unit was developed to meet the heavy demand for a converter suitable for use with receivers having better performance at lower frequencies. It uses two dual-gate mosfet mixers, both fed from the output of a 70 or 71 MHz crystal oscillator. Selectivity is obtained at the first IF in the 74 MHz range, thereby overcoming the usual problems associated with low-I.F. single conversion converters.

144 MHz DUAL OUTPUT PREAMPLIFIER

This two-stage mosfet preamplifier has two separate isolated outputs, for feeding two receivers, for example. The gain is 18 dB, and the noise figure is 2.8dB. The noise figure is individually optimised on each unit using our new automatic noise measuring equipment. Price inc. VAT £9.90

144 MHz AM TRANSMITTER (as reviewed in May edition of Rad Com).

5 watt six channel crystal controlled. Supplied with crystal for 145 MHz. Price inc. VAT £35.75

CRYSTALS

We now stock crystals (72 MHz range) for our 5 watt Transmitter on the following frequencies : 144-3, 144-7, 145-0, 145-5, and 145-7 MHz. Price inc. VAT £2-75

UNITS FOR 432MHz . .

432 MHz MOSFET CONVERTER

I.F.s available ex-stock : 14–16, 18–20, 24–26. 28–30, 144–146 MHz. Price inc. VAT £19-91

This unit uses a dual-gate mosfet mixer for excellent strong signal performance preceded by two BFY90 transistor RF stages for high sensitivity. All UHF tuned circuits are printed using Microstrip technology, and a crystal in the 100 MHz region is used in the oscillator chain to overcome unwanted beats in the tuning range.

432 MHz VARACTOR TRIPLER

Maximum input power at 144 MHz : 20 watts. Typical output power (at maximum input) : 14 watts. Price inc, VAT £19.25

This unit has very low level harmonic output, and capable of AM operation at the 50% power level. Each unit is aligned using swept-frequency and swept-power drive sources, the output of each unit being monitored on one of our spectrum analysers. Great attention is paid to harmonic suppression and linearity. All harmonics are greater than 40 dB down on the wanted output.

ALL WITH UNCONDITIONAL 12-MONTH GUARANTEE AND FREE SERVICE

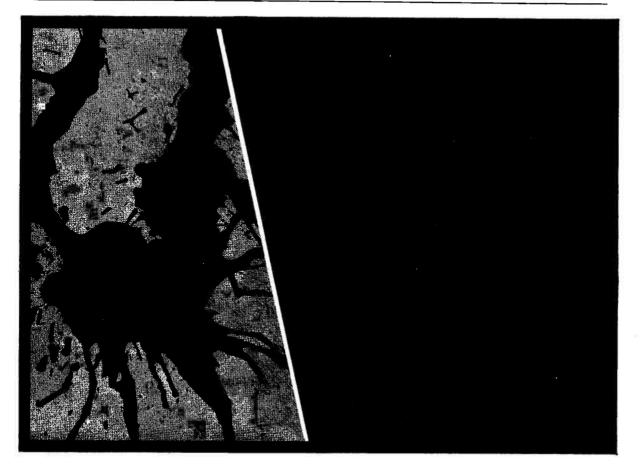
The above modules, and all our other products, are available ex stock direct from us, and from our many retail outlets. Our equipment is widely used by University Research Departments, MPT Departments, and in industry, and has even been selected by the Ministry of Overseas Development for inclusion in aid programmes to underdeveloped countries.

For The Benefit Of Overseas Readers, We List Our Agents In The Following Countries:

Denmark : Sono Akustik, Store Kongensgade 46, 1264 Copenhagen, Denmark. France : Vareduc-Comimex, 2 Rue Joseph-Riviere, 92400 Courbevoie, Paris, France. Germany : UKW-Berichte, D-8520 Erlangen, Gleiwitzer Strasse 45, West Germany. Holland: S. Hoogstraal Elektronika, Almelo, Oranjestraat 40, Holland. Italy : STE, Milano, Via Maniago, 15, Italy

U.S.A.: Spectrum International, P.O. Box 0184, Concord, Mass. 01742, U.S.A.

ALL EQUIPMENT EX-STOCK-ALL PRICES INCLUDE POSTAGE



SSB-er:

increase talk power. cut "splatter"



Our 444 base station microphone not only gives you increased talk power, but cuts "splatter" (and QRM complaints) to an absolute minimum! It has superbly tailored response, with sharp cutoffs below 300 and above 3,000 Hz and a rising response characteristic for maximum intelligibility. The 444's rugged, reliable Controlled Magnetic element has been proved in safety communications, and other tough professional communications applications. It delivers a clean signal to the transmitter at levels as high as crystal units! (And, unlike crystal and ceramic units, the element is totally immune to the effects of temperature and humidity.) The 444 also features an adjustable height stand that makes for comfortable "ragchewing" sessions, an optional-locking bar for push-to-talk or VOX operation, and a practically indestructible Armo-Dur® case. Write:

Shure Electronics Limited Eccleston Road, Maidstone ME15 6AU



FDK MULTI-2000



F.M. S.S.B. C.W. £230 + VAT.

Full coverage of 2m. CW, FM and SSB. 200 channel phase locked oscillator (10 kHz steps) with VXO gives full coverage both Rx and Tx. 5 crystal channels for repeaters, local nets, etc.

Digital readout, effective noise blanker, both AC and DC operation, centre reading discriminator meter 10W output.

U.K. AGENTS LOWE ELECTRONICS

119 Cavendish Road, Matlock, Derbyshire, DE4 3HE

Waters & Stanton Electronics MINIBEAMS "MAGNUM SIX" "best seller." No QTH is too small : 20-15-10 metres 6ft. turning radius Wide bandwidth The only R.F. Speech Processor available in the U.K. Up to 400% effective power increase—Send S.A.E. now. A "best seller." No QTH is too small : 20-15-10 metres I-S kW rating 6ft. turning radius No traps Wide bandwidth Within the next few weeks all models should be available at the follow-Models to suit Collins, Heath, Yaesu, Trio and Drake. $\star\star$ Less than half the price of a linear and just as effective ! ing stockists :-GOTHAM QUADS. 20-15-20 metres. All metal (£1.50) £27.50 Mini-Beam Stockists Amateur Radio Shop, 13 Chapel Hill, Huddersfield. Holdings, 39/41 Mincing Lane, Blackburn, Lancs, J. & A. Tweedy Ltd., 79 Chatsworth Road, Chesterfield, Derbyshire. S. May Ltd., 12/14 Churchgate, City Centre, Leicester, Amateur Radio Bulk Buying Group, 20 Thornton Crescent, Old NEW NEW COMPACK 80 /40 DIPOLE S.A.E. for details 49.90 NEW NEW Coulsdon, Surrey. TRIO HE EQUIPMENT NEW NEW New Low Prices ... £231.00 ... £176.00 ... £165.00 ... £51.75 ... £172.00 TS515 Transceiver plus p.s.u. ... TXS99 Transmitter ... IKS99 160-2 metre receiver ... 9R5905 All band receiver ... TLS11 Zkw Linear ... THE SUPERB CWE-28X AUDIO EUTER UNIT FROM U.S.A. ···· ··· SWITCHED SELECTIVITY DOWN TO 80Hz BANDWIDTH. CONVERTS SSB TRANSCEIVERS FOR CW USE AND ENHANCES SSB IN WIDEST FOSITION. COMPLETELY ENCASED SMART UNIT, SIMPLY PLUG IN PHONE SOCKET. WIDELY ACCLAIMED IN THE STATES AS THE BEST AVAILABLE. VHE NEW S.A.F. for details NEW J-BEAMS. Most models ex-stock. STOLLE ROTATORS plus cable. SUNDRIES £3.68 £1.60 23p £1.43 15p 7p 35p 10p (p.p. 20p) MICROWAVE MODULES 2 metre converters. 4-6 IF and 28-30 IF ... 70 cm. converters. 28-30 IF £16-72 ... £19-91 ·... yd. yd. 300 ohm feeder PL259 plugs (genuine amphenol) SOLID STATE MODULES 2 and 4 metre converters. 4-6 IF and 28-30 IF £15-12 70 cm. converters. 144 MHz IF £15-12 ···· ··· ea. DON'T FORGET Barclaycard welcome—simply quote your number. Full H.P. Facilities—20% deposit—up to 3 years to pay. All our Prices include VAT. Securicor 24 hour delivery available. HOCKLEY AUDIO CENTRE . 22 SPA ROAD . HOCKLEY . ESSEX Tel. 03704 6835

LOWE ELECTRONICS

MAIN DISTRIBUTOR FOR YAESU MUSEN EQUIPMENT

Head Office and Service Department (Bill G3UBO, Alan G3MME and John G3PCY)

119 Cavendish Road, Matlock, Derbyshire, DE4 3HE

Telephone : 9 a.m. - 9 p.m. Matlock 2817 or 2430

Southern Sales (Dave G8FAY) Goring Road, Steyning, Sussex. Telephone : Steyning 814466. Just off the A283 on the Shoreham side of the village. Midland Sales (Peter (G3XWX) Soho House, 362-364 Soho Road, Handsworth, Birmingham. Telephone : 021-554 0708

Just off Exit I, M5—follow the A41 into town for $1\frac{1}{2}$ miles to the Regal (Bingo Hall) Cinema. We are directly opposite, on the first floor. Within easy reach of the South-West or North-East by Motorway.

NO PROBLEM PARKING AT ANY BRANCH

In addition to the above shops, which are open 9 to 5.30 Tuesday to Saturday, we have part-time Agents who are available evenings and weekends :---

John G3JYG

16 Harvard Road, Ringmer, Lewes, Sussex.

Telephone Ringmer 812071

Sim GM3SAN 19 Ellismuir Road, Baillieston, Nr. Glasgow. Telephone 041-771 0364 Alan GW3YSA 35 Pen Y Waun, Efail Isaf, Nr. Pontypridd, Glam. Telephone Newton Llantwit 3809

So, wherever you are, we have a branch or a part-time Agent not too far away. At Matlock, the Branches, or our Agents you will see and can try out the best in both new and second hand, H.F. or V.H.F. along with every conceivable accessory for the complete station.



SIGMASIZER

In addition to holding all Yaesu H.F. equipment in stock, along with an unbeatable selection of second hand gear, we have the finest range of modern 2m. equipment in the country. As well as the Inoue, FDK, and Liner 2 advertised elsewhere in this issue we stock the Yaesu FT-2FB, FT-2 Auto, Sigmasizer, FDK Multi 7, Multi 8 and Multi VFO. The Sigmasizer is of particular interest to the F.M. enthusiast and we can supply this with either 200 channels 10 kHz apart, or, to conform with European standards, 80 channels 25 kHz apart. It is fitted with a tone burst and has two additional push button channels which may be programmed for any frequency (simplex or duplex) within the sigmasizer range. As standard they are programmed for the Repeater (145-15 Tx/145 75 Rx) and reverse repeater (145.75 Tx/145.15 Rx) but any channels may be incorporated to order. All this is in addition to the normal 80 or 200 channels. With the Sigmasizer you need never buy another 2m. crystal and this fact alone is worth the price of **£198** to include V.A.T. and Securicor delivery.

Further details may be obtained from Matlock. Our catalogues are free but we would appreciate postage, etc., so please send 8p in stamps for our V.H.F. catalogue, 8p for our H.F. catalogue, $3\frac{1}{2}p$ for second-hand list, or send us 15p in stamps and we will send the lot. STOP PRESS : VENUS SSTV IN STOCK

TELECOMMUNICATION INTERNATIONAL AGENCY

MURPHY FM 40 TR. 12 channel FM transceiver for the 2MTR enthusiast. Double conversion RX 0.5uV input for 20 dB. sig./noise. Less than 1 dB. increase in AF output for 100 dB. change > 0.5uV. Tx output into 50 ohms > 35 watts. Deviation adjustable 0-15 kHz pre-emphasis characteristic from 300HX to kHz relative to 1 kHz. Supplied complete with microphone, holder, etc. For further details send S.A.E. Price £127.00 £1.50 carriage.

MURPHY FM40 PA. Add on RF amplifier. 10 watts input >35 watts into 50 ohms output. Aerial changeover carried out by RF sensing amplifier, will operate with as little as $\frac{1}{2}$ watt input. Operated on 12:5v. DC. For further details send S.A.E. £1.00 carriage. Price £35-00

LINER 2 Add on amplifier module comprising of 40 watt PEP amplifier and mosfet preamp for the RX extremely simple to use with any liner 2, but could be easily adapted for use with any TX/RX requiring more power and better sensitivity. Spec. Spec.:—RX preamp gain 20 dB NF <2.5 dB.

Power Amplifier. 10 watts PEP input for 40 watts PEP output. Power requirements 12:5v. DC. Price **£62-50** £1:00 carriage.

For further details send SAE.

TWO TONE GENERATOR Latest IC techniques used. An essential piece of equipment for achieving the maximum from your SSB equipment whether home made or manulactured. For further details send S.A.E. Price £18-50 50p carriage.

2MTR MOSFET CONVERTERS Overall gain of 30 dB. NF. <2.5 dB unit requires 12v. 20-30 MHz if output (others can be supplied on request).

Kit and instructions £8.00. Built and tested £12.50 50p carriage.

MURPHY ROYERS High and low band HYBRID TX/RX. AM. QQV03-10 PA. Transistor. IF, invertor, audio, PSU, etc. Ideal mobile for 2 MTRS, Supplied with all accessories, in good condition. Boot Mount Price £11-50 £1-25 carriage. Dash Mount Price £15-00 £1-25 carriage.

BASE STATIONS QQVO3-20A in final, mid band ideal for converting to amateur use, Good condition. Price £20.00 £2.00 carriage.

ULTRA Solidstate VHF TX/RX. Lowband dash or boot mounter 12½ kHz. As new. Price £40.00 £1.50 carriage.

GEC COURIERS AM high band 12½ kHz in leather cases, complete with batteries and charger. 2 only at :--- £80.00 £1.50 carriage.

DC STAB. SUPPLY Small compact mains operated stabilised DC supply. Giving 12-5v. at 5 amps. Ideal for running mobile equipment as a base station. Price £12-50 75p carriage.

NEW SLEEVED DIPOLES Superb construction fit into 2" mast^{*} Ideal for base station aerial. Price £13-50 £1.00 carriage

VHFWHIPAERIALS Fibre glass aerials. Ideal for $\frac{1}{3}$ wave on 2MTRS. Please state band to be used when ordering. Price **£2-50** 50p carriage.

MICROPHONES New SG brown. Dynamic microphones PTT operation, robust construction with curly flex. Price £2-50 35p carriage.

HAND SETS New SG brown handsets. Price £5.00 65D carriage.

TRANSISTORS Etc.	£3+00	PL 259 Sockets	21p
PT 4176D 44 watts		BNL Free Sockets	15p
2N 5589 3 watts	75p	QQV03-10A	£1.50
2N 5590 10 watts	£2.10	5 pin type B. Din Plugs	8p
AF 239	20p	5 pin type B. Din Sockets	80
ME1001	18p	3P 4w. Waffer Switch	150
2N 5180 (low noise RF)	48p	OA10	15p
BF 15	15p	AS221	25p
2N 3819	25p	OAZ207	30p
BSX 26	100	OAZ200	30p
BC108	100	IN91	i2p
2N3866	48p	CA3011	92p
PL 259 Plugs	190	Carriage on transistor	

TRADE ENOURIES WELCOME

Terms CWO Add 10% V.A.T.

MAIL ORDER ONLY Telephone : Brockenhurst 2219

P.O. BOX 4. BROCKENHURST, HANTS.

B. BAMBER ELECTRONICS **20 WELLINGTON STREET, LITTLEPORT** CAMBS. Tel.: Ely 860185 or 860363

Pye Cambridge AMIOD, dash mount, good cond., 25 kHz channel spacing, High or Low band, £25.00, carriage 50p.

Cambridge AM10D. We have a few sets, complete but untested at $\pounds 20 \cdot 00 + 50p$ carriage, and a few sets incomplete at $\pounds 15 + 50p$ carriage. Circuits supplied with all sets. Cambridge AMI0D Circuits of Tx, Rx, Inverter, etc., 55p post paid.

Pye Vanguard AM25B, sets only, no control gear High or Low band, 25 kHz channel spacing, with 2nd conv. xtal and circuits, £8, carriage 75p.

Vanguard AM25B. We have a few sets, incomplete, suitable for spares or rebuild, with circuits, HIGH BAND, £4.75 + 75p carriage, LOW BAND, £3.75 + 75p carriage.

Vanguard AM25B Circuits of Tx, Rx, Inverter, Control gear, etc., 65p post paid. Pye Mike Inserts, 17" x 17", No. 4103F, 50p each.

BNC Leads, 2', with 1 right angled and 1 straight plug, 50p each.

Chrome Equipment Handles, 24" centres, new, 2 pairs for 50p.

OA81 Diodes, glass, 10 for 25p.

PC Boards (made by Solartron), containing minimum of 40 x BC107 on mounts (there-fore longer leads), plus hundreds of min. $\frac{1}{4}w$. resistors (preferred values), caps. and diodes, good quality and good breakdown value. Not to be confused with common boards containing unknown, unmarked, large components, etc. ONLY £1.00 per mack. pack.

2M Receive Xtals, HC6U, suitable for Cambridge, Vanguard, Westminster, etc. 51-7 MHz for 144-4, 51-70833 MHz for 144-425. 51-7166 MHz for 144-45, £1-00 each.

WANTED : MANUALS FOR RADIO-TELEPHONE EQUIPMENT, TEST GEAR, ETC. GOOD PRICES PAID. SEND LISTS OR PHONE (0353) 860185.

Box of PC Boards. Various types, RF, audio, prototypes, etc., good breakdown value, £2.50.

SPECIAL 50p PACKS

Order 10 packs and we will include one extra free.

extra free. Belling Lee TV Plugs, 6 for 50p. Belling Lee TV Sockets, 12 for 50p. BNC Plugs, 4 for 50p. BNC Sockets, round, 5 for 50p. Jack Plugs, standard, 4 for 50p. Rubber Grommets, assorted bag, 50p. Tubular Trimmers 1-18pf, 6 for 50p. 4-5 MHz Xtals HCGU, 10 for 50p. 9-10 MHz Xtals HCGU, 10 for 50p. (Note: all xtals our selection). Silver plated PA coils, mixed bag, 50p. Hellerman sleeves, mixed bag, 50p. BYX25-600, 600v. at 2A, on heat sink stud type, 3 for 50p. 12v. 10w Zenners, stud type, 3 for 50p.

Heat Sinks

Heat Sinks No. 1: $2\frac{3}{4}^{"} \times 8\frac{1}{2}^{"} \times \frac{3}{2}^{"}$, drilled for 2 x TO3 + 1 x TO66, 4 fins, **35p**. No. 2: $4\frac{1}{4}^{"} \times 5^{"} \times \frac{1}{2}^{"}$, drilled for 2 x TO66 + 1 x TO3, 8 fins, **35p**. No. 3: $7\frac{1}{2}^{"} \times 6\frac{1}{2}^{"} \times 1\frac{3}{4}^{"}$, heavy duty, drilled for 2 x TO3, 11 fins each side, **45p**.

Battery Chargers for PFI, Tx and Rx,

mains, few only, £5.50 each.

Ferrite Rods, $5\frac{1}{2}$ " x $\frac{2}{3}$ " dia., with Med. and Long Wave coils, **15p** each.

 $\begin{array}{c} \text{Diecast Boxes (New, ITT)} \\ 3\frac{3}{4} \times 4\frac{3}{4} \times 1\frac{1}{4} & 65p & 3\frac{3}{4} \times 4\frac{3}{4} \times 2\frac{1}{4} & 80p \\ 3\frac{3}{4} \times 4\frac{3}{4} \times 3\frac{1}{4} & 61-10 & 6\frac{3}{4} \times 4\frac{3}{4} \times 2\frac{1}{4} & 61-20 \\ 10\frac{3}{4} \times 6\frac{3}{4} \times 2\frac{1}{4} & 61-85 & 8\frac{3}{4} \times 5\frac{3}{4} \times 4\frac{1}{4} & 62-25 \end{array}$

Large Electrolytics, 5000mfd at 75v. or 42000mfd at 40v. (ex equipment), 55p each. Multicore Solder. 1 lb. reel, 60/40 alloy, 20SWG, £1-25.

UHF-SHF Valves

UHF-SHF valves QQV03/20 (ex equipment), £2-20. QQV02/6 (Mullard, new, boxed), £2-00. 4CX250B (ex equipment), £1-10. DET22 (ex equipment), £1-10.

Please enclose SAE for all enquiries

TERMS OF BUSINESS : cash with order. Callers welcome by appointment.

Please note that all prices include VAT.

POSTAGE AND PACKING CHARGE. 20p ON ALL ORDERS, except where stated.

SOLID STATE MODULES 63 WOODHEAD ROAD, SOLID, LOCKWOOD

HUDDERSFIELD, HD4 6ER

Telephone: 0484-23991

Before you buy equipment you consider some or all of the following :---PRICE, SERVICE, OUALITY, PERFORMANCE

Different people give these considerations different priority. WE treat them all equally.

When you select our products you get the best of all the above factors.

DUAL GATE MOSFET CONVERTERS FOR 2 METRE OR 4 METRES-SENTINEL-SENTINEL X AND SENTINEL M.F.

Look at these features :---

- Protection against reserve supply connection and excess voltage.
- * Protection against MOSFET failure.
- * High performance-low 2 dB Noise Figure. 30 dB gain.
- * High overtone crystals with no frequency multiplication on all the common I.F.
- 2 and 4 metre converters.
- * By far the most popular converters around.
- * Excellent after sales service and 12 month guarantee.

SENTINE

2 METRE 1.F.s AVAILABLE FOR USE WITH MOST GENERAL COVERAGE RECEIVERS—Ex-Stock 2-4 MHz and 4-6 MHz

Double conversion design using 2 mixers and no crystal oscillator multiplication. These techniques minimise breakthrough from out of band signals. Size: $2\frac{1}{2}$ " x 4" x $1\frac{1}{2}$ ".

2 METRE I.F.S AVAILABLE FOR USE WITH AMATEUR BAND RECEIVERS OR TRANSCEIVERS—Ex-Stock 28-30 MHz and 27-7-29-7 MHz abd KW2000 type These converters use 116 MHz range crystals with no frequency multiplication. This overcomes the problem of unwanted signals form other fundamental and the problem of the 20 MHz and signals

from the fundamental and harmonics of the 38 MHz crystals generally used in other converters. Other I.F.s in stock 9–11 MHz, 14–16 MHz, 18–20 MHz and 24–26

MHz.

4 METRE I.F. 28-28-7 MHz All these converters are £15.12.

SENTINEL X DUAL GATE MOSFET 2 METRE CONVERTER-Ex-Stock

CONVERTER-EX-Stock This is a de luxe version containing an internal mains power supplier or battery operation. It has a front panel RF gain control. Size : $5^{"} \times 1\frac{3}{2}^{"}$ front panel, $4^{"}$ deep. Stock 1.F.s: 2-4 MHz, 4-6 MHz, $277-29^{-7}$ MHz, 28-30 MHz. Price : £21-45.

THE SENTINEL M.F. DUAL GATE MOSFET 2 METRE TO MEDIUM WAVE CONVERTER—Ex-Stock Receives 2 metres on a conventional M.W.B.C. receiver, very good used with a car radio. 1.F. output 0.5 to 1.5 MHz for 144-5 and 144-5 and 145-6 MHz in two switched bands. Double conversion design with two switched crystal oscillators. Isolated supply lines. Size : $5^{\prime\prime} \ge 1\frac{2}{3}^{\prime\prime}$ front panel, 4^{\prime\prime} deep. Price : £20-62.

SM70 70CM CONVERTER-Ex-Stock


This one uses an I.F. output of 144–146 MHz. This has enabled us to produce a very high performance converter with a noise figure of 3.5 dB for only £15.12 (Use it with the Europa).

METRE PRE-AMPLIFIERS (2 MODELS TO CHOOSE FROM)—Ex-Stock The Sentinal low noise FET pre amplifier. * Built in a box which matches our converters.

- * Isolated supply lines make it compatible with any existing supply
- polarity.
- * Low noise figure I dB. Gain 18 dB. * High selectivity tuned circuits. Price : £7.15.
- THE PA3 DUAL GATE MOSFET PRE-AMPLIFIER
- Small (about 1 cubic inch) printed circuit pre amplifier developed to fit inside transceivers where it can be wired into the receiver aerial lead after the c/o relay. * Low noise figure 2 dB. Gain 18 dB. Price : **£5-50.**

SSM EUROPA 10 TO 2 METRE TRANSCEIVER As you will have seen from the new 2 metre band plan the SSB section is shown from 144-15 to 144-5 (385 kHz) with a footnote to the effect that the upper limit is flexible—extending up to 145 MHz. This, of course, recognises the fact that the use of SSB as a dx communication mode is growing as quickly on 2 metres as it did on the H.F. bands several years since. It is, therefore, important that wour only among the course the whole band. your equipment can cover the whole band. The Europa will give you complete 2 metre coverage with 28–30

MHz H.F. equipment.



The Europa gives you :-

- * Well established design with hundreds already in use around the world
- worid. Direct plug into accessory socket in Yaesu Sommerkamp equip-ment (plugs and multicore lead supplied). High transmit power—up to 200W input—50% efficiency. Excellent receive converter performance. 2 dB noise figure.

- Extremely stable operation.
- Clean output.
- Low notiful. Attractive appearance—size $9^{"} \times 4\frac{3}{4}^{"}$ front panel, $4\frac{1}{4}^{"}$ deep. Low price : **£78.09** complete. **£64-35** less valves—valves required are 2 off QQVO3/10–1 off QQVO6/40A. Additional 12-6v. 2 amps transformer for use with 6-3v. A.C. heater Yaesu equip-(FT401, etc.), £2.20 or in a case to match the Europa, ment (

Guaranteed (3 months) second hand equipment in stock at the moment. K.W. Viceroy Mk IV in very good condition, **£75**. Trio TS500 + p.s.u., **£112**; Heathkit GR 78, **£55**; Labgear LG50, £14.

To obtain any of our products. We can dispatch by return of post. (The postal service appears to have returned to normal). We give same day C.O.D. service. You can call in here any time to look at the gear. Or visit any of our retail distributors. Queries? Write or ring if you have any questions. Normal H.P. terms available. Paul G3MXG.

AMATEUR ELECTRONICS G3FIK

Despite the new credit restrictions we are still able to offer on-the-spot hire purchase facilities at excellent interest rates and whilst the deposit has now risen to one third of the total purchase price please remember that your existing equipment taken in part exchange may well more than cover this.

This month we have a new selection of used equipment and have been successful in purchasing a complete batch of RACAL RAI7 RECEIVERS and, as far as we know, are currently the only source in the country for these famous sets. To the RACAL enthusiast it would be unnecessary to extol the virtues of this incomparable receiver but for the uninitiated suffice to say that the RAI7 is a professional general coverage communications receiver WITHOUT EQUAL regardless of price. This receiver has a superb specification as far as stability, selectivity, sensitivity, etc. etc. etc. but its one outstanding feature is a 1 kHz read-out from 500 kHz to 30 MHz which coupled with its fantastic band spread gives the wonderful advantage of handling and performance on the amateur bands far superior to that found in many so-called amateur band sets—and all this in a general coverage receiver? For what it is worth, an RA17 has been the only RX in the shack of '3FIK for the last three years and it is as delightful to use now as the first day it was installed, which is an exceptional situation in our somewhat fickle hobby.

NEW EQUIPMENT

We would remind you that we have excellent stocks of the following manufacturers' lines :

SOMMERKAMP YAESU MUSEN TRIO KW COMMUNICATIONS SOLID STATE MODULES SPACEMARK.

JUST ARRIVED ! NEW STOCKS OF BELCOM LINER 2's (£120 + VAT).

FULL PRODUCT INFORMATION ON ALL OF THE ABOVE MAIN EQUIPMENTS BY RETURN UPON RECEIPT OF YOUR STAMPED ADDRESSED ENVELOPE.

NEW NEW! NEW! A COMPLETE AND COMPREHENSIVE RANGE OF MARINE EQUIPMENT FROM RADAR TO ECHO SOUNDERS. By the time this appears in print we shall have full stocks of the above for the boating enthusiast. Full details on receipt of your s.a.e.

USED EQUIPMENT

Please note all prices include carriage but do NOT include VAT.

Proto and proto and hage but to reor include TAT.	
Racal RAI7 Receivers. Fully serviced where necessary	CDE AR22
Grade C £250-00	
Racal RA17 Receivers. Excellent condition Grade B £265.00	
Racal RAI7 Receivers. Exceptionally good Grade A £275.00 Racal RAI7 Receivers. Excellent condition £320.00	CDE HAM-M £70-85
Bacal Ball Receivers. Exceptionary good Grade A £275.00	
Pacal A sellent condition £320.00	SOLID STATE MODULES. VAT included.
Racal Ancillary Equipment. A good selection in stock, an	Sentinel Dual Gate Mosfet Converters 2m., 4m. and 70cm £15-12
s.a.e. will bring you full details.	
Eddystone EA12 Receiver. Brilliant condition £150.00	
Eddystone EA12 Receiver. Very good condition £142.00	with valves £78.09
Eddystone 940 Receiver. First-class condition throughout £110.00	
Eddystone 730/4 Receivers. Stocks are now running low of	MOSLEY_ANTENNAS
this excellent model. Exceptional physical condition, fully	TA33 Jnr. E £35•50
bench checked and aligned etc £92.00	
bench checked and aligned etc £92.00	
Hammarlund SP600JX Receiver. Used condition with case £90.00	HY-GAIN ANTENNAS
Hammarlund SP600JX Receiver. Excellent condition, with	12AVQ Verticals £16.50
case £97.50	14AVQ Vertical £24.50
RCA 8516L Receiver. Very good condition indeed £177.50	I8AVT/WB
Eddystone 888A Receiver. Very good unmarked \$75.00	LC80Q Loading Coil
Eddystone 840C Receiver. Excellent condition £52.00	
KW201 Receiver. Very good condition indeed £83.00	
Eddystone ECI0 Mark I Receiver. Excellent performance,	
Eugracia Evin Mark i Receiver. Excellent performance,	TH6 DXX 6 ele. beam £97.00
soiled case <u>£36-50</u> Eddystone ECI0 Mark I Receiver. Excellent throughout <u>£41-50</u>	BN-86 Balun £8.00
Eddystone EC10 Mark Receiver. Excellent throughout £41.50	(Carriage extra on Hy-Gain/Mosley)
Trio TS510/PS510 Transceiver and complete with separate	I I C C3042 SWR Bridge. Single meter model 45.50
VFO-5D, excellent	TTC C3005 SWR Bridge. Twin meter model £9.60
Trio JR310 Receiver. Absolutely as new £66-50	
Trio 9R59DS Receivers. A good selection	Modes Elbower Bridge fl2.55
Trio 9R59DS Receivers. A good selection £41.50	Medco Filters. The best on the market.
Heath HW32 Transmitter. Excellent, less PSU £40.00	FL50A 50 ohm Belling £6.00
CSE 2AR 160m Receiver. Unmarked	FL50B 50 ohm Amphenol £6.50
INOUE IC-700R Receiver. Beautiful condition £60.00	FL75A 75 ohm Belling
Heath SW717 Receiver. Completely as new £30.00	FL75B 75 ohm Amphenol £6.50
,	
Copal Clocks. VAT included and post paid.	
Model 222 £5.85	Belling coax plugs ea. 10p 50 ohm heavy duty coax vd. 22p
Model 227 £7.10	50 ohm heavy duty coax yd. 22p
Model 401 £8.85	75 ohm UHF (TV) coax yd. 16p
Model 601 £12.35	12 core rotator cable yd. 30p
	Wightraps Standard pairs £2.90
Model /02 £9.35	High power £3.90
Sommerkamp, 2 Metre Gear, Post paid.	J Beam Antennas.
	beam Antennas.
	Latest illustrated catalogue on receipt of your S.A.E.
IC 20 XT £104-00	G-Whip Antennas
IC 20 £90.00	Catalogue by return against your S.A.E.
	Starogae by retain against your S.A.E.
BOTATORS AN INTERNET	· · ·
ROTATORS. All post paid.	Microphones :
Stolle Memomatic 3001 £23.70	Shure 201 Hand £5.75
Stolle Automatic 2010 £29.50	Shure 444 Desk
CDE AR20 £20.45	TTC DUDALCH
	TTC BHIUI6 Hand £3.60
NERE NOTE ADD 1004 VAT TO THE	
PLEASE NUIE-ADD 10% VAT TO PRICE	S SHOWN UNLESS OTHERWISE STATED
AN ADECHATE STAMPED ADDRESSED	ENVELOPE WITH ALL ENQUIRIES PLEASE
AN ADEQUATE STAFFED ADDRESSED	ENVELOPE WITH ALL ENQUIKIES PLEASE
	-
Regional representatives : Northern — John	Rowley G3KAE Tel.: West Ayton 3039

statives : Northern — John Rowley G3KAE Scottish — Ron Turner GM8HXQ

Tel.: West Ayton 3039 Tel.: Wishaw 72172

ELECTRON HOUSE, 508-514 ALUM ROCK ROAD, BIRMINGHAM 8



SW-717

Big performers for the SWL from Heathkit




TRANSISTOR GENERAL COVERAGE RECEIVER, SW-717 SW-717 SPECIFICATIONS: Frequency Coverage Band A. 557 SW-717 SPECIFICATIONS: Frequency Coverage Band A. 550 KHz to 1500 kHz. Band B. 15 MHz to 4 MHz. Band C. 4 MHz to 10 MHz. Band D. 10 MHz to 30 MHz. Meter indicates relative signal strength. Headphone jack. Headphones or an external speaker. Loud-speaker built-in. Controls: VOLUME with on-off switch. MODE (AM, standby and CW) BFO, MAIN TUNING. BANDSPREAD TUNING. ANL (on-off). Power Supply: Transformer operated. Full wave bridge rectifier. Power Requirements: 120v. A.C. or 240v. A.C. 50/60 Hz 6 watts.

Kit K/SW-717 £31.90 Carr. 77p (VAT £2.97 incl.)

HEATHKIT PROFESSIONAL SOLID-STATE SWL RECEIVER SB-313

HEATHKIT PROPESSIONAL SOLID-STATE SWE RECEIVER SB-313
SB-313 specification: Frequency range (MHz) 3:5 to 4.0, 5:7 to 6:2, 7:0 to 7:5, 9:5 to 10:0, 11:5 to 12:0, 14:0 to 14:5, 15:0 to 15:5, 17:5 to 18:0, 21:3 to 21:8. Intermediate frequency (IF) 3:395 MHz. Frequency stability less than 100 Hz per hour after 10 minutes warm-up under normal ambient conditions. Less than 0.5 microvoit for 10 dB signal-plus-noise ratio for SSB operation. Selectivity AM 5:0 kHz at 6 dB down. 15 kHz maximum at 60 dB down (crystal filter supplied). SSB 2:1 kHz 6 dB down, 5:0 kHz maximum at 60 dB down (crystal filter available as an accessory). CW 400 Hz at 6 dB down, 2:0 kHz maximum at 60 dB down (crystal filter available as an accessory). Image rejection: 60 dB orb better. IF rejection 3:395—greater than 55 dB & 8:595—greater than 40 dB. Spurious response: all below 1 microvolt equivalent signal input except at 10:0 MHz and 15:375 MHz. Dial accuracy: electrical—within 400 Hz after calibration at nearest 100 kHz or 25 kHz point. Visual—within 200 Hz. Calibration every 100 kHz or 25 kHz. Dial backlash: no more than 50 Hz. Antenna input impedance: 50.0 mominal unbalanced. Audio output impedance: matching speaker 8 Ω. Matching headphones low impedance. Audio output ower: 4 watts at less than 10% distortion. Muting: open external ground at Mute socket. Power requirements: 105 to 130 or 201 to 260 volts A.C., 40 watts max. Overall dimensions: 7 15/16" H x 12⁴ W x 14" D.
Kit K/SB-313 £209·00 Carr. 99p (VAT £19:09 incl.) less speaker

Kit K/SB-313 £209.00 Carr. 99p (VAT £19.09 incl.) less speaker



Monthly **Budget Plans** available-Send for details

GR-78

SOLID-STATE GENERAL COVERAGE RECEIVER, GR-78

· 190 kHz to 30 MHz in 6 bands · 11 transistors, 5 FET's and 7 diodes · Four ceramic IF filters · Double conversion superhet circuit above 18 MHz for excellent image rejection . Built-in 500 kHz crystal calibrator · Relative signal strength meter · Switchable Automatic Noise Limiter . Switchable Automatic Volume Control . Switch-selected AM, CW or SSB tuning · Receive/Standby switch and receiver muting connection for amateur operation . Operates from built-in rechargeable nickel-cadmium battery . Charges from 120v. A.C. or 12 to 15v. D.C. with internal charging circuit • 240v. AC wiring option · Size: 61" H x 111" W x 9" D.

Kit K/GR-78 £84.70 Carr. 55p (VAT £7.75 incl.)

L.	REE Catalogue
SEE HEATHKIT EQUIPMENT IN OUR LONDON SHOWROOM 233 Tottenham Court Road Tel: 01-636 7349	Please send me free the Heathkit Catalogue and details of your Monthly Budget Plan. NAME
GLOUCESTER FACTORY AND SHOWROOM Bristol Road Tel: (0452) 29451	HEATH (GLOUCESTER) LTD., Dept. SW/2/74 Bristol Road, Gloucester GL2 6EE Schlumberger

EDEE Catalana

NIHON DENGYO CO. LTD.

SSB 144MHz MOBILE TRANSCEIVER

Liner 2



The brilliantly conceived and designed Liner 2 has revolutionised 2m. sideband and is responsible for the enormous increase in activity. It combines the advantages of switched channels with direct frequency readout (e.g. Channel 41 is 145-41 MH2) with the ability to tune between channels with the VXO. In addition the provision of R.I.T. which enables the Rx to be tuned to a kHz or two either side of the Tx frequency is a useful feature. The VXO gives, as one would expect, crystal stability which, coupled with an extremely effective noise blanker makes mobile operation a delight without detracting from its use (with an A.C. p.s.u) as a base station. Most important is the surprisingly low level of spurious emissions which sets a new standard. This low level is achieved by very careful design and align-ment and owners are most strongly urged not to attempt alignment without a laboratory spectrum analyser. For the first time, here is accompletely solid state, fully tunable 2m. SSB rig with an electronically protected PA at a reasonable price which truly performs

with the utmost reliability.

Price : Including microphone and bracket, spare d.c. power lead, mobile amount, spare dial lamp and fuse. £132. Matching Mains Power Supply giving 13:8v. DC £15. Optional crystal and dial for 144:10 to 144:34 MHz £4:40.

U.K. Agents: LOWE ELECTRONICS 119 Cavendish Road, Matlock, Derbyshire, DE4 3HE

+

*

request

At R.T. & J.

* We have full H.P. facilities.

* Part exchanges are a pleasure. ★ We purchase for cash.

* We have EASY Packing facilities.

R. T. & I. ELECTRONICS LTD.

-			
where	equipment	ie fully	overhauled

	r					
EDDYSTONE EAI2						£160.00 (£3.00)
TRIQ 9R 59DS						£42.00 (£2.00)
SWAN 500C plus A.C. p.s	i.u.					£240.00 (£3.00)
KW VICEROY						£80.00 (£2.00)
EDDYSTONE 680X						£85.00 (£3.00)
HEATHKIT DX40 plus V	FO					£40.00 (£2.00)
KW VESPA 2 and p.s.u.						£105.00 (£3.00)
HEATHKIT GR 64			•••	•••	••••	£25.00 (£1.00)
	•••		•••	•••	•••	
LAFAYETTE HA350	•••			•••	•••	£60+00 (£1+50)
LAFAYETTE HA800						£48.00 (£1.00)
LAFAYETTE HE 80			• • • •			£50.00 (£1.50)
HAMMARLUND SP-600	-JX6					£135-00 (£2-00)
EDDYSTONE 770U						£160.00 (£2.00)
HEATHKIT DX 100 Tran	smitt	êr				£45.00 (£3.00)
KW 2000A with A.C. p.s.u						£180.00 (£3.00)
TRIO JR-500-SE Receiver					••••	£58.00 (£1.50)
RCA AR88D Receiver		•••	•••	•••	•••	
KCA AROOD Receiver	•••	•••			•••	£75.00 (£2.00)

WE CAN ALSO SUPPLY ANY MAKE OF NEW EQUIPMENT ---- and have pleasure in giving a few examples which are normally in stock :---

- giving a few examples which are normally in stock:— **AVOMETERS.** Model 77, Mk. 2, **643-25**; Model 8, Mk. 5, **646-35**; Model 40, Mk. 2, **£43-25**; Model 72, **£17-85**; Multiminor Mk. 4, **£15-40**; Standard Leather Carrying Case (Models 7, 8, 40), **£8-30**; Ever Ready dicto, **£9-60**; Multiminor Leather Case, **£4-30**; IOKV Dc. Multiplier for model 8 or 9, **£6-50**; 30KY D.C. dicto, **£11-60**; Pair of Long Reach Safety Clips, **£1**:75; Model EA113 Electronic Avo, **£85-60**; Model 272 Electronic Avo, **£30-60**; Model TT169 Transistor Tester, **£18-40**. All Above post free in U.K. Trade and Educational enquiries invited. All other AVO and TAYLOR products available, ask for quote.
- products available, ask tor quotes. S.G. BROWN'S HEADPHONES. Type "F" |20 ohm, 2000 ohm, 4000 ohm, 47-00 (30p); Rubber Earpads for same, 50p per pr. (5p); Type 3C/1100 Noise Excluding (with superb fitting) high quality, electro-dynamic, 47-55 (30p); Standard tack plugs, 24p (4p).
- BDYSTONE EQUIPMENT. Receivers EC10/2, £88.00; EB37, £99.00; 1000, £220.00; 1001, £230.00; 1002, £245.00; 1004, £280.00; 924.A.C. mains p.s.u., £89.44 (50p); Doublet Aerial 731/1, £80.00 (50p); Plinth Speaker 906, £7.80 (50p); General Purpose Speaker 935, £6.90 (40p), Edometer 902 Mk., £29.50 (50p); Telescopic Aerial Type 991, £2.80 (25p); Diecast Boxes from 51p (10p). Brochure on request.

CODAR EQUIPMENT, PR40, £8-90 (30p) ; Leaflets on request. LAFAYETTE HA600 Receiver £50.00 (50p). LAFAYETTE HA800, £57.50 (50p).

NOTE : 10% VAT must be added to all prices, new and secondhand, inc. carr. and packing.

PARTRIDGE "JOYSTICKS," "New Lightweight VFA" £12-10 (40p); "JOYMATCH" III. Aerial Unit, £12-10 (40p); LO-Z500, £17-60 (40p); ATU kit, £4-50 (30p); ATU assembled, £5-50 (30p); Artificial earth, £4-50 (30p); Aerial Bandswitch, £4-50 (30p). Literature on request. TRIO E GUIPMENT. Receivers : TR7200, £129-50 (£1-00); TR2200, £79-50 (£1-00); 5R59DS. £49-50 (£1-00); JR 310, £75-00 (£1-00); JR 599, £160-00 (£1-50); Transmitter TX-599, £160-00 (3-00); Trans-ceiver TS 515 and PS 515, £210-00 (£3-00); Loudspeaker SP5D, £4-50 (50p); Headphones GS4 (equivalent), £6-00 (20p); Stabiliser, 60p (5p). Leaflets available. SHURE MICROPHONES, 444T, £15-00 (40p); 444, £13-00 (40p); 401A, £6-50 (30p); 201, £5-40 (30p); 202, £6-00 (30p). Full details on

We offer a first-class overhaul service for your electronic equip-ment, whether you are an amateur or professional user.

We welcome your enquiries for specific items which although not advertised, may very well be in stock.

PARTRIDGE "JOYSTICKS," "New Lightweight VFA" £12.10 (40p).

FREE SHURE MIC. WITH EVERY KW TRANSMITTER or TRANSCEIVER purchased

KEYNECTORS, piano key mains connector units, £2.95 (30p).

VALVES. Please state your requirements.

ADVANCE DMM2 DIGITAL MULTIMETER, £99-00 (50p), etc., etc. TMK METERS : TMK500, £10-25 (30p); TW20CB, £13-00 (30p); TCS, £7-25 (30p); 700, £21-50 (30p); also leather case. PHILIPS PM2403 ELECTRONIC MULTIMETER, £44-00 (30p), etc., etc.

PHILIPS PM2403 ELECTRONIC MULTIMETER, £44-00 (30p), etc., etc.
 We also supply PHILIPS and KORTING COLOUR TV TEST EQUIPMENT; including Colour Bar Generators, Convergators, etc.
 KW EQUIPMENT (Don't forget your FREE mic. with every Tx. and Txcr.], KW2000B + A.C. p.s.u., £240-00 (£2-00); D.C. p.s.u. for KV2000B, £44-00 (50p); KW 2000B only, £200-00 (£1-50); KW2000E plus A.C. p.s.u., £255-00 (£3-00); KW 4100 (50p); VCX unit for Atlanta, £34-00 (50p); KW2000 Linear amplifier, £135-00 (£1-50); KW2002 Receiver with calibrator, £140-00 (£1-50); KW204 Transmitter, £160-00 (£2-00); KW107 combined E-Z Match; YSVR indicator, dummy load, and ant. switch (4 outles) 52 or 75 ohms, £44-00 (50p); KW103, VSWR meter, 52 and 75 ohms, £425 (30p); also E-Z match, dummy load, trap dipoles etc., etc. Details on request.

R. T. & I. ELECTRONICS LTD.

Ashville Old Hall, Ashville Road, London, E11 4DX Tel: 01-539 4986 NEAREST STATION : LEYTONSTONE (Central Line)

Carriage for England, Scotland and Wales shown in brackets. Terms: C.W.O., Approved Monthly Accounts, Hire Purchose and Part Exchange. Special facilities for export.

Radio Shack Ltd * London's Amateur Radio Stockists

Just around the corner from West Hampstead Underground Station

	•		
Drake Receivers and Accessories	203BA 3 element 20m. beam	£79-20	Low Pass Filter 52 or 75 ohms £10.45
2-C Receiver-SSB, AM, CW, RTTY £158-40 2-AC Crystal Calibrator for 2-C £10-00	153BA 3 element 15m, beam	£40.15	Balun I : I dual impedance 52/75 ohms £10-45
2-AC Crystal Calibrator for 2-C £10.00	103BA 3 element 10m. beam	£31+35	Antenna Switch (3-way)
7-CO O-Multiplier/Speaker for 7. C 437.50		£9.35	Antenna Switch (3-way) £4.95
2-NB Noise Blanker for 2-C £14-30 R-4C Receiver—SSB, AM, SW, RTTY £262-90 El 250 Eltrar for R-4C (250 kHz)		£10.72	10-80m. Trap Dipole with 70ft. twin feeder 75 ohms fields 50
R-4C Receiver-SSR AM SW RTTY (767.00	252 80m. Coll and Tip Kod	£9.62	feeder 75 ohms £16.50
FL230 Filter for R-4C (350 kHz) 224.95 FL500 Filter for R-4C (350 kHz) 224.95 FL500 Filter for R-4C (15 kHz) 224.95 FL500 Filter for R-4C (14 kHz) 224.95 FL6000 Filter for R-4C (64 kHz) 224.95 FL6000 Filter for R-4C (64 kHz) 224.95	256 40m. Coil and Tip Rod 255 20m. Coil and Tip Rod		10-80m. Trip Dipole with 97ft. coaxial
FL500 Filter for R-4C (500 kHz) £26.95	255 20m. Coil and Tip Rod	£8 · 80	feeder £22.00 10-80m. Trap Dipole with 97ft. coax feeder
FLISOU Filter for R-4C (1500 kHz) £26.95	254 15m. Coil and Tip Rod 253 10m. Coil and Tip Rod	£7 · 15	10-80m. Trap Dipole with 97ft. coax feeder
FL1500 Filter for R-4C (1.5 kHz) £26.95	253 IUm. Coll and Tip Rod	£6.05	
FL4000 Filter for R-4C (4.0 kHz) £26.95	492 Coil and Tip Rod Spring	£1.65	10–80m, Trap Dipole with 97ft, coax feed
FL6000 Filter for R-4C (6.0 kHz) £26.95	499 Flush Body Mount	£5.22	
- IND INDISE DIAMER for K-+C L34.10	41/ De Luxe Spring	£4•67	Pair of Traps and Tupiece 46.60
MS-4 Matching Speaker for R-4C £12.00	492 Miniature Spring	£1+92	110 Q-Multiplier
SW-4A Receiver-AM, International SW £178-20	531 Ouick Disconnect Unit	£1.92	110 Q-Multiplier + Mod. kit for 2000A/B £16-50
AL-4 Loop Antenna for SW-4A, SPR-4 £15-95 SPR-4 Receiver-General Purpose £308-00	415 Heavy Duty Bumper Mount	£5•22	KW 160 Top Band A.T.U £16-50
SPR-4 Receiver-General Purpose £308+00		£8•80	
Amateur Bands Crystal Kit for SPR-4 £14-30	LA-I Lightning Arrestor LA-2 In-line Lightning Arrestor TE 7-01 Antenna Noise Bridge	£15.95	Copal Digital Clocks
5-NB Noise Blanker for SPR-4 £34.10	LA-2 In-line Lightning Arrestor	£2.75	Model 601 24 hr. with day and date £11.50
SCC-4 100 kHz Calibrator for SPR-4 £10.00	TE 7-01 Antenna Noise Bridge	£14.85	Model 601 24 hr. with day and date £11.50 Model 222 24 hr £5.50
TA-4 Transceive Adaptor for SPR-4	TE 7-02 Antenna Noise Bridge	£21+45	1. 1. 1. 1. L.
T-4XC	PL259 Connectors	40p	Shure Microphones
DC Power Cord for SPR-4 £2.60		£1.10	
DSR-1 Digital Receiver £1225-00	Reducers	210-	201 Ceramic £5.50
	Keducers	i0p	401A Controlled magnetic £6.60 444 Controlled magnetic £13.20
Drake Transceivers and Accessories TR-4C SSB Transceiver	Hy-Gain prices include carriage.		444 Controlled magnetic £13.20 440SL Controlled magnetic £18.00 275SK Ceramic £4.95 510B Controlled magnetic low impadance £1.25
TR-4C SSB Transceiver £320-00	J-Beam Antennas		440SL Controlled magnetic £18.00
34–PNB Plug-in Noise Blanker for TR-4C £34·10 AC-4 115/240v. Power Supply for TR-4C, T-4XC	4/2X 2 slowest Am Disale Ver'	** **	2/55K Ceramic £4.95
AC-4115/240v. Power Supply for TR-4C	4/3Y 3 element 4m. Dipole Yagi	£4+68	
T-4XC £54.00	2/4Y 4 element 2m. Dipole Yagi	£3-19	stosb controlled magnetic low imped-
DC-4 12v. Power Supply for TR-4C	8Y/2M 8 element 2m. Dipole Yagi	£5.61	ance £1.50
AC-4 115/240v. Power Supply for TR-4C, T-4XC	101/2M 10 element 2m. Dipole Yagi	£11.00	C
MMK-3 Mobile Mounting Kit for TR-4C £3.60	Z/IZ DOUDIE six slot-ted Yagi	£7.42	Superex
BV AC Remete VEO for TD AC	HM/2M 2m. Halo	£2.20	CQ Communications headset 16 ohms £9.90
RV-4C Remote VFO for TR-4C £57.00	XD/2M Crossed Pair Dipoles	£5.72	CQH Communications headset 600 ohms £11.00
FF-1 Crystal Control for TR-4C £26.40	UGP/2M 2m. Unipole and Ground Plane	£4.12	APS-II Comms, headset 16/600 ohms £13.30
MC4 Mobile Console £36-00	UGP/2M 2m. Unipole and Ground Plane SPM Portable Mast	£5+17	MBH-3 High impedance boom mic. for
Drake Transmitters and Accessories	MBM46/70 46 element Multibeam for		above £6.60
T-4XC SSB Transmitter (see AC-4 above) £277.00	70 cms	£12.10	
L-4B Linear Amplifier (includes Power		212.10	Caringella
	Polyguad		
Supply) £425.00	2 element poly tri-quad	£37.50	ACA-I Audio compressor £39-93 ACA-I Audio compressor kit £28-05
The Antenna Platen Network for		£56-50	STR-1 Standard time Receiver 5/10/15
TR-4C, T-4XC £54.00	a element poly tri-quad		MHz £52.50
MN-4 Antenna Match Network for TR-4C, T-4XC	4 element poly tri-quad	£75-00	
2000 Walls £101.50	Spare Instruction Manual	£1.00	SIR-I Standard time Receiver kit £38-95
W-4 RF Wattmeter, 2-30 MHz £31.90	Maalaa		Det Line Mahile Ellern
WV-4 RF Wattmeter, 20-200 MHz £34.50	Mosley		Dot Line Mobile Filters
WV-4 RF Wattmeter, 20-200 MHz £34-50 C-4 Station Control Console £211-75	TA-33JR E 3 element triband beam	£42.90	CB-330 Tuneable generator filter £2-36 VF-225 Voltage regulator filter £2-36
	TA-31JR Triband dipole	£18•70	VF-225 Voltage regulator filter £2.36
Additional Accessories			
TV1000LP Low Pass Filter £10.00 Crystal for 2-C, R-4C, SW-4A, T-4XC	Hustler Mobile Antennas		C-40 Bulkhead feedthru coax filter £1.98
Crystal for 2–C, R–4C, SW–4A, T–4XC	MO-I Fold-over mast deck/fender		C-70 Bulkhead feedthru coay filter (3.3)
	mounting	£8·25	C-20A Bulkhead feedthru coax filter £1.32 C-20 Feedthru coax filter £1.32
Fixed Fraguency Crystals 44.35	MO-2 Fold-over mast bumber mounting	£8.25	C-20 Feedthru coax filter £1.32
Spare Operating Manuals £2.40 Spare DSR-I Operating Manuals £10.75	BM-I Pumper mount-staipless steel	£5-35	C-10 Bypass capacitor filter 77p
Spare DSR-1 Operating Manuals £10.75	C-32 Ball mount complete with hardware	£2.50	
	C-32 Ball mount complete with hardware C-29 Spring-stainless steel	£3.30	Waters
Ten-Tec	RM-10 10m Beconstor	£4.95	Model 372 Clipponen seensh services (10 FO
Argonaut 5 Bands 5 watts Transceiver £185.00	RM-10 10m, Resonator		Model 359 Compreamp speech processor £15.75
Argonaut 5 Bands 5 watts Transceiver £185.00 405 Linear Amplifier for Argonaut £96.00 250 Power Supply for above Linear £31.50	RM 20 20m Resonator	£5.90 £5.99	Model 590G 5-way Antenna switch £8-25
250 Power Supply for above Linear £31.50	RM-20 20m. Resonator	52.33	Model 550A 5-way Antenna switch £5-75
PM-2B Lower-power Transceiver, 20m.	RM 75 00 D	£7 · 70 £7 · 99	Model 375 6-way Antenna switch £9-50
40m., 80m £37-50	C-27 springstainless steel	17.99	Model 372 Compreamp speech processor £15.75 Model 590G 5-way Antenna switch £8-25 Model 550A 5-way Antenna switch £9-50
PM-3A Low-power Transceiver, 20m.,	UHT-1 2m. Whip antenna (140-500 MHz)	£5+15	Kokusai Mechanical Filtecs
	G-Whip Products		
RX-10 Receiver s/state, 15m., 20m.,	Tribander Helical 10/15/20m	()) ET	
	Additional apile 40/00/160	£11+55	MF 455-15CK £13-80
	Additional coils 40/80/160m Multimobile 71 10/15/20m	£4.40 £13.75	Solid State Medules
KR-40 Electronic Squeeze Keyer £45-15 KR-5 Single Paddle Keyer £21-00	Additional asile 40/90/160	113.15	Solid State Modules
KR-5 Single Paddle Keyer £21.00	Additional coils 40/80/160m	£4.40	Europa 10-2m. SSB Transverter £78-09
KR-I Paddle Assembly £12-25	Flexiwhip basic 10m, model	£9.46	Sentinel 2m. converter IF's 2-4; 4-6;
Trio	Additional coils 15/20/40/80/160m	£4.67	28-30 £15-12
9R59DS General Coverage Receiver £54-45	Base mounts	£1+59	Sentinel MF 2m. med. wave converter £20.62
JR-310 Amateur Bands Receiver, 10-	Telescopic whip	£1+10	Sentinel MF 2m. med. wave converter £20.62 Sentinel Iow-noise FET 2m. pre-amplifier £7-15
			PA-3 dual gate Mosfet pre-amplifier £5.50
	CDR Rotators		
Hy-Gain Antennas		£22.00	A New 2m. Mobile Antenna
IGHT 6 90m Vantial Taura (131 as	AR20 suitable for 2 and 4 metre beams		
	AR22R suitable for 3-band beams	£27 · 50	IA-S 2m. 5/8 fibreglass Whip £6.60
18HT 6-80m. Vertical Tower £121.00 12AVO 10-20m. trapped vertical £18.15	AR22R suitable for 3-band beams TR44	£49•50	
12AVQ 10-20m, trapped vertical £18.15	AR22R suitable for 3-band beams TR44 HAM-M	£49.50 £77.00	Slow Scan TV
IAVQ/WB 10-40m, trapped vertical £26.95	AR22R suitable for 3-band beams TR44 HAM-M 8-core control cable per yd.	£49.50 £77.00	Slow Scan TV Robot Model 80A Camera
I4AVQ/WB I0-40m. trapped vertical £26.95 I8AVT/WB I0-80m. trapped vertical £39.05 I8V I0-80m vertical	AR22R suitable for 3-band beams TR44 HAM-M	£49.50 £77.00	Slow Scan TV Robot Model 80A Camera
I4AVQ/WB I0-40m. trapped vertical £26.95 I8AVT/WB I0-80m. trapped vertical £39.05 I8V I0-80m vertical	AR22R suitable for 3-band beams TR44	£49•50	Slow Scan TV Robot Model 80A Camera £220-00 Model 70A Monitor £220-00 Fl-4 Marco Lens £39.60
IAAVQ/WB I0-40m. trapped vertical £26-95 IBAVT/WB I0-80m. trapped vertical £39-05 IBV I0-80m. vertical fil4-13 IZRMQ Roof mounting kit for I2AVQ £10-06 IARMQ Roof mounting kit for I4AVQ	AR22R suitable for 3-band beams TR44 HAM-M 8-core control cable per yd. 4-core control cable per yd. KW Electronics	£49•50 £77•00 24p 15p	Slow Scan TV Robot Model 80A Camera £220-00 Model 70A Monitor £220-00 F1-4 Marco Lens £39-60
IAAVQ/WB I0-40m. trapped vertical £26-95 IBAVT/WB I0-80m. trapped vertical £39-05 IBV I0-80m. vertical fil4-13 IZRMQ Roof mounting kit for I2AVQ £10-06 IARMQ Roof mounting kit for I4AVQ	AR22R suitable for 3-band beams	£49.50 £77.00 24p 15p £290.00	Slow Scan TV Robot Model 80A Camera £220-00 Model 70A Monitor £220-00
IAAVQ/WB I0-40m. trapped vertical £26-95 IBAVT/WB I0-80m. trapped vertical £39-05 IBV I0-80m. vertical fil4-13 IZRMQ Roof mounting kit for I2AVQ £10-06 IARMQ Roof mounting kit for I4AVQ	AR22R suitable for 3-band beams	£49.50 £77.00 24p 15p £290.00 £154.00	Slow Scan TV £220.00 Robot Model 80A Camera £220.00 Model 70A Monitor £220.00 FI.4 Macro Lens £39.60 Venus SS2 Monitor £249.50
IAAVQ/WB I0-40m. trapped vertical £26.95 IBAVT/WB I0-80m. trapped vertical £39.05 IBV I0-80m. vertical £14.13 I2RMQ Roof mounting kit for I2AVQ £10.06 I4RMQ Roof mounting kit for IAAVQ £11.66 LCB0Q 80m. Loading coil for I4AVQ £8.52 TH6DXX 6 element hearn 101/570m	AR22R suitable for 3-band beams	£49.50 £77.00 24p 15p £290.00 £154.00 £176.00	Slow Scan TV £220.00 Robot Model 80A Camera £220.00 Model 70A Monitor £220.00 FI.4 Macro Lens £39.60 Venus SS2 Monitor £249.50
IAAVQ/WB I0-40m. trapped vertical ::26:95 IBAVT/WB I0-80m. trapped vertical ::39:05 IBV I0-80m. vertical ::	AR22R suitable for 3-band beams	£49.50 £77.00 24p 15p £290.00 £154.00 £176.00	Slow Scan TV £220.00 Robot Model 80A Camera £220.00 Model 70A Monitor £220.00 Fl.4 Marro Lens £239.60 Venus SS2 Monitor £249.50 Delivery by Securicor most items £2.50. £250.
IAAVQ/WB I0-40m. trapped vertical ::26:95 IBAVT/WB I0-80m. trapped vertical ::39:05 IBV I0-80m. vertical ::	AR22R suitable for 3-band beams	£49.50 £77.00 24p 15p £290.00 £154.00 £176.00 £9.10 £14.30	Slow Scan TV £220-00 Robot Model 80A Camera
HAVQ/WB I0-40m. trapped vertical £26-95 IBAVT/WB I0-80m. trapped vertical £19-05 IBV I0-80m. vertical £14-13 IZRMQ Roof mounting kit for I2AVQ £10-06 HARMQ Roof mounting kit for I4AVQ £10-06 LC80Q 80m. Loading coil for I4AVQ £106-70 TH3MK3 s element beam 10/15/20m £106-70 TH3MK3 s element beam 10/15/20m £56-05 TH3MK3 2 element beam 10/15/20m £56-05	AR22R suitable for 3-band beams HAM-M	£49.50 £77.00 24p 15p £290.00 £154.00 £176.00 £9.10 £14.30 £61.60	Slow Scan TV £220.00 Robot Model 80A Camera £220.00 Model 70A Monitor £220.00 Fl.4 Marro Lens £239.60 Venus SS2 Monitor £249.50 Delivery by Securicor most items £2.50. £250.
IAAVQ/WB I0-40m. trapped vertical £26-95 IBAVT/WB I0-80m. trapped vertical £39-05 IBV I0-80m. vertical £14-13 IZRMQ Roof mounting kit for IZAVQ £10-06 IARMT ROOF LEBENT ROOF LEBENT ROOF LEBENT £10-06 IARMT ROOF LEBENT ROOF LEBENT £10-06 IARMT ROOF LEBENT ROOF LEBENT £10-06 IARMT ROOF LEBENT £10-06	AR22R suitable for 3-band beams	£49-50 £77-00 24p 15p £290-00 £154-00 £176-00 £9-10 £14-30 £61-60 £66-00	Slow Scan TV Robot Model 80A Camera £220.00 Model 70A Monitor £220.00 F1.4 Macro Lens £39.60 Venus S52 Monitor £249.50 Delivery by Securicor most items £2:50. Our GIRO ACCOUNT NUMBER is 588 7151 Barclaycard and Access are welcome.
IAAVQ/WB I0-40m. trapped vertical : 626-95 IBAVT/WB I0-80m. trapped vertical : 639-05 IBV I0-80m. vertical :	AR22R suitable for 3-band beams	£49-50 £77-00 24p 15p £15p £15p £15p £15p £15p £176-00 £176-00 £176-00 £176-00 £18-70	Slow Scan TV Robot Model 80A Camera £220.00 Model 70A Monitor £220.00 F1.4 Macro Lens £39.60 Venus S52 Monitor £249.50 Delivery by Securicor most items £2:50. Our GIRO ACCOUNT NUMBER is 588 7151 Barclaycard and Access are welcome.
IAAVQ/WB I0-40m. trapped vertical £26-95 IBAVT/WB I0-80m. trapped vertical £39-05 IBV I0-80m. vertical £14-13 IZRMQ Roof mounting kit for IZAVQ £10-06 IARMT ROOF LEBENT ROOF LEBENT ROOF LEBENT £10-06 IARMT ROOF LEBENT ROOF LEBENT £10-06 IARMT ROOF LEBENT ROOF LEBENT £10-06 IARMT ROOF LEBENT £10-06	AR22R suitable for 3-band beams	£49-50 £77-00 24p 15p £290-00 £154-00 £176-00 £9-10 £14-30 £61-60 £66-00	Slow Scan TV Robot Model 80A Camera
IAAVQ/WB I0-40m. trapped vertical : 626-95 IBAVT/WB I0-80m. trapped vertical : 639-05 IBV I0-80m. vertical :	AR22R suitable for 3-band beams	£49-50 £77-00 24p 15p £15p £15p £15p £15p £15p £176-00 £176-00 £176-00 £176-00 £18-70	Slow Scan TV Robot Model 80A Camera £220.00 Model 70A Monitor £220.00 F1.4 Macro Lens £39.60 Venus S52 Monitor £249.50 Delivery by Securicor most items £2:50. Our GIRO ACCOUNT NUMBER is 588 7151 Barclaycard and Access are welcome.
IAAVQ/WB I0-40m. trapped vertical £26-95 IBAVT/WB I0-80m. trapped vertical £39-05 IBV I0-80m. vertical £19-05 IZRMQ Roof mounting kit for I2AVQ £10-06 IARM Roof mounting kit for I2AVQ £10-06 IARMQ Roof mounting kit for IAAVQ £10-06 IARMQ Roof mounting kit for IAAVQ £10-06 IARMQ Roof mounting kit for IAAVQ £10-06 IARMO Roof mounting kit for IAAVQ £10-06 IARMO Roof mounting kit for IAAVQ £10-06 IARMO Roof mounting kit for IAAVQ £8-52 TH3HX3 element beam 10/15/20m. £56-65 HY-0CJ20 element beam 10/15/20m. £66-65 HY-0CJ20 element 3b and quad £81-23 204BA 4 element 20m, beam £88-00	AR22R suitable for 3-band beams TR44 HAM-M HAM-M Score control cable per yd. 4-core control cable 2000E Transceiver with P.S.U 2004 Transmitter 101 VSWR Meter 50 or 75 ohms 103 VSWR/Power Meter 50 or 75 ohms 103 SWR/Power Meter 50 or 75 ohms 104 Rominsceiver 105 Supermatch E—Z Match 10-90m, ATU Dummy Load 50 or 75 ohms	£49-50 £77-00 24p 15p £290-00 £154-00 £176-00 £9-10 £14-30 £61-60 £66-00 £18-70 £8-80	Slow Scan TV Robot Model 80A Camera
IAAVQ/WB I0-40m. trapped vertical £26-95 IBAVT/WB I0-80m. trapped vertical £39-05 IBV I0-80m. vertical £19-05 IZRMQ Roof mounting kit for I2AVQ £10-06 IARM Roof mounting kit for I2AVQ £10-06 IARMQ Roof mounting kit for IAAVQ £10-06 IARMQ Roof mounting kit for IAAVQ £10-06 IARMQ Roof mounting kit for IAAVQ £10-06 IARMO Roof mounting kit for IAAVQ £10-06 IARMO Roof mounting kit for IAAVQ £10-06 IARMO Roof mounting kit for IAAVQ £8-52 TH3HX3 element beam 10/15/20m. £56-65 HY-0CJ20 element beam 10/15/20m. £66-65 HY-0CJ20 element 3b and quad £81-23 204BA 4 element 20m, beam £88-00	AR22R suitable for 3-band beams	£49-50 £77-00 24p 15p £290-00 £154-00 £176-00 £9-10 £14-30 £61-60 £66-00 £18-70 £8-80	Slow Scan TV Robot Model 80A Camera

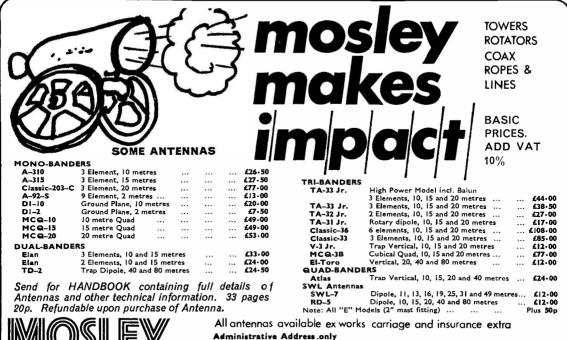
SECURICOR \star COURIER EXPRESS \star B.R.S. \star ACCESS \star BARCLAYCARD \star UDT

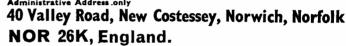
RADIO SHACK LTD.

188 BROADHURST GARDENS • LONDON, NW6 3AY

OPEN 5 DAYS 9 until 5 p.m. Sat. 9 until 1 p.m. CLOSED FOR LUNCH 1 p.m. until 2 p.m.

Just around the corner from West Hampstead Underground Station Telephone : 01-624 7174 Cables : Radio Shack, London, N.W.6.







Plug it into your receiver phones jack and watch SSTV pictures on the Monitor screen from DX stations all over the world. If desired, SSTV pictures can also be recorded on an ordinary

All solid state except 5" CR tube with 7 IC's, 17 transistors.
 All solid state except 5" CR tube with 7 IC's, 17 transistors.
 Tuning indicator.
 Conforms to international SSTV standards.
 4 switched inputs.
 Manual.
 Two tone pvc coated cabinet, 13"w, x 7"h, x 13"d. Weight 17 Ibs.

SSM-I MONITOR—£143 (includes V.A.T. and U.K. carr.) ... Why pay double for an imported Monitor ?

ALSO AVAILABLE IN KIT FORM. COMPLETE KIT SSM-IK (less case), £82. SET OF PCB's only with full data, £7-50. Special transformer and some other parts available. Kits come with instructions, circuits, layouts, parts lists. SSTV TAPES and CASSETTES with sync. pulses and patterns for setting up Monitors, £1-80. COMING : SSTV Camera and Fast Scan Sampler.

JOIN THE FAST-GROWING SSTV CROWD NOW !!

SPACEMARK LTD.

SOLID-STATE RTTY **CONVERTER-KEYER SRD-1** · COPIES 850/400/170 HZ SHIFTS

- BUILT-IN SINGLE AND DOUBLE CURRENT PSU F.S. KEYER FOR TX (AND OPTIONAL AFSK)

Complete and ready-to-go for send-receive RTTY with TX, RX and teleprinter.

and teleprinter. Advanced circuitry, 6 ICs, 25 semi-conductors. Input matches receiver outputs 3-8 or 500-600 ohms. 3-pole Butterworth input bandpass filter. Switched 850/400/170 Hz Amateur/ Commercial shifts. 2-pole low-pass filter. Uning meter. Monitor scope outputs. Mark Hold and Normal/Reverse shift switch. Built-in loop PSU—Instant switch-selection of single or double-current printers. Narrow-shift CW identifica-tion. F.S. Keyer output for TX. Socket and circuitry already fitted for optional plug-in AFSKeyer module, 850/170 Hz. Manual, Two-tone pvc-coated case, 9"w x 3% x 14"d. Weight : 7 lbs SRD-1 C54.45 SRD-1, £54-45.

(Optional plug-in AFSK module, SRD1-AK, £6-32. SRD-1 complete with SRD1-AK, £60-50).

RTTY CONVERTER-KEYER Model TTU, £132. ST-5 PCBs and datasheets, £4-56. ST-6 PCBs and datasheets, £12-92. ST-6 KIT complete less case, with datasheets, £68-75. 88 MH TOROIDS, 33p each plus 10% VAT. SAMSON ETM-2b, £34-79. ETM-3b, £38-55. JUNKER Precision hand key, £16-59. BAUER keying lever, £5-88. SSB 90- AUDIO PHASE SHIFT NETWORKS, £3-24.

ALL PRICES INCLUDE V.A.T (except Toroids - add VAT please).

All goods post-paid U.K. Send stamp for Catalogue SP5.

THORNFIELD HOUSE, DELAMER ROAD, ALTRINCHAM, CHESHIRE. (Tel. 061-928 8458)

Volume XXXI

FRIO

9R59DS RECEIVER

Four bands covering 550 kHz to 30 MHz continuous and electrical bandspread on 10, 15, 20, 40 and 80 metres. 8 valve plus 7 diode circuit. 4 to 8 ohm output and phone jack. SSB-CW, ANL, variable BFO. S Meter and separate band spread dial. IF frequency 445 kHz, audio output $I\frac{1}{2}$ watt. Variable RF and AF gain controls. 115/250v. AC.

PFCIAI



JR599 RECEIVER

Nine wave-bands covering 1-8-29-7 MHz, 144-146 MHz and 10 MHz WWV, SSB, CW, AM and FM. AF output is more than 1 watt. S Meter. Squelch control. BFO. Variable AF and RF controls. 4-16 ohm output and jack for phones. Power requirement 100/ 240v. AC, 12/14. DC. Size: 270 x 140 x 310 mm.

£132.50 Plus £13.25 VAT Carriage paid



AND G. W. SMITH & CO. (RADIO).

CALL INTO YOUR NEAREST BRANCH

CENTRAL LONDON 10 Tottenham Ct. Rd. W1 01-637 2232 27 Tottenham Ct. Rd. W1 01-636-3715 33 Tottenham Ct. Rd. W1 01-636 2605 42/45 Tottenham Ct. Rd. W1 01-636 0845 87 Tottenham Ct. Rd. W1 01-580 3739 257/8 Tottenham Ct. Rd. W1 01-580 3739 257/8 Tottenham Ct. Rd. W1 01-580 0670 21 Old Compton St. W1 01-437 8204 34 Lisle St. WC2 01-437 8204 01-723 4211 207 Edgware Rd. W2 01-723 3271 311 Edgware Rd. W2 01-723 4453 346 Edgware Rd. W2 01-723 4453

 382
 Edgware
 Rd.
 W2

 109
 Fleet St. EC4
 01-723
 4194

 109
 Fleet St. EC4
 01-333
 5812

 152/3
 Fleet St. EC4
 01-323
 2833

 378
 Harrow Rd. W9
 01-286
 5930

 ESEX

 86
 South St. Romford
 70-20218

 SURREY

 1046
 Whitgift Centre.
 Croydon

 1046
 Whitgift Centre.
 Croydon

 1046
 Whitgift Centre.
 Croydon

 1046
 Whitgift Centre.
 Croydon

 1047
 Eden St.
 Kingston
 01-548

 1048
 Whitgift Centre.
 Croydon
 141

 KENT

 53/57
 Camden Rd.
 Tunbridge Wells
 0892-23242

 LEICESTERSHIRE

 45
 Market Place, Leicester
 0333-537678

 All Branches open from

 9
 a.m. to 6 p.m.
 MONDAY TO SATURDAY


TR2200 RECEIVER


Fully transistorised portable VHF transceiver. Will transmit and receive on six channels between 144-146 MHz. I watt transmitter. 12v. DC internal or external supply. Built-in charger. Complete with microphone and 144-48, 144-72 and 145-32 crystals.



Plus £7.95 VAT. Carriage paid.

All Mail Orders and enquiries to Head Office; LASKYS, AUDIOTRONIC HOUSE, The Hyde, London, NW9 6JJ Telephone : 01-205 3735 and 5651 BARCLAYCARD AND ACCESS WELCOME Part of the Audiotronic group of companies.







K.W. Electronic Equipment now available exclusively through K.W. Communications Limited.

K.W. Communications Limited has joined the Decca Group, it is company policy to continue manufacturing the finest equipment for the Radio Amateur—British made equipment backed by a servicing facility with available spares—the best in the country.

BY BRITISH-BUY DECCA-KW

THIS COMPANY CONTINUES UNDER THE DIRECTORSHIP OF G8KW

Write or 'phone for catalogue



1 Heath Street, Dartford, Kent Tel.: Dartford 25574/21919

EASY TERMS ON EQUIPMENT AVAILABLE OVER 12, 18 OR 24 MONTHS

ADVERTISERS INDEX

Page

	Page
Aero and General Supplies	752
Amateur Electronics (G3FIK) 704
Antec bac	k cover
Ashley Dukes (Honda) bac	ck cover
B. Bamber Electronics	
B.I.E.T. inside bac	ek cover
B.I.E.T inside bad J. Birkett	750
British National Radio Schoo	ol 751
British T.V. Club	752
L N. Cline	750
Derwent Radio	730 746
	740
Electrovalue G3HSC (Rhythm Morse	/40
Courses)	752
Courses) G.W.M. Radio	752
··· .	732
Heath (Gloucester) Ltd	705
D. P. Hobbs Ltd back	
J. H. Associates	749
K.W. Communications Ltd.	710
Laskys	709
Lowe Electronics 700, 701, 7	06, 747
S. May (Leicester) Ltd. bac	k cover
Microwave Modules	698
Miniwise back Mosley Electronics	cover
Mosley Electronics	708
Gerald Myers inside back	k cover
North West Electrics	752
Partridge Electronics Ltd. from	nt cover
Radio Shack Ltd	707
R T & I Electronics I td	706
Semicon Indexes	752
Shure Electronics	
Small Advertisements	699 747-752
a 111 a	703
Solid State Modules Southern Surplus Merchants	/03
	k cover
Spacemark	708
CCD Due la st	708
Stanhama Tamaa	
a	712
Telecommunications Inter-	746
national Agency Ltd	702
Telesonic Marine Ltd	702 746
Telford Communications	
	749
T.M.P. (Electrical Supplies)	k cover
Reg Ward & Co. Ltd	
	748
Waters and Stanton Electronic	s 700
Western Electronics Ltd. inside front cove	r. 697
	cover 745
Chas. H. Young Ltd	743

SHORT WAVE MAGAZINE

(GB3SWM)

Vol. XXXI	KI FEBRUARY, 1974					o. 364
	CONTENTS	;				
Editorial—Difficult	ies		•••			<i>Page</i> 713
Communication and l	DX News, by E. P. Esse	ery, Gi	KFE			714
Two-Metre Tx with V	FO Drive, by B. Zwerv	er, PA	ØZH			719
Plug-In S-Meter, by	F. G. Rayer, G3OGR					721
Approach to The 23 Translation by A	-Centimetre Band, H. Dormer, G3DAH					723
Designing a Constant-	K Filter, by G. R. Thom	as, G4	AWJ			726
VHF Bands, by A.	H. Dormer, G3DAH		•••		•••	728
The Month with The	Clubs—From Reports					734
New QTH's	· ··· ··· <i>·</i> ··					738
R.A.E. Question and	Answer—May 1973 Ex	amin	ation			739

Managing Editor: AUSTIN FORSYTH, O.B.E. (G6FO/G3SWM)

Advertising: Maria Greenwood

Published at 55 Victoria Street, London, SW1H-0HF, on the last Friday of the month, dated the month following. Telephone: 01-222 5341 & 5342

Annual Subscription: Home: £2.75 (£3.20 first class) post paid Overseas: £2.75 (\$7.00 U.S.), post free surface mail

Editorial Address: Short Wave Magazine, BUCKINGHAM, MK18 1RQ, England

Prices shown in advertising in this issue do not necessarily constitute a contract and may be subject to change.

AUTHORS' MSS

Articles submitted for Editorial consideration must be typed double-spaced with wide margins on one side only of quarto or foolscap sheets. Photographs should be lightly identified in pencil on the back with details on a separate sheet. All drawings and diagrams should also be shown separately, and tables of values prepared in accordance with our normal setting convention—see any issue. Payment is made for all material used, and it is a condition of acceptance that full copyright passes to the Short Wave Magazine, Ltd., on publication.

C Short Wave Magazine Ltd.

E. & O. E. VAT Reg. No. 239 4864 25

711





EDITORIAL

Difficulties

Again with this issue, we have had to contend with the dislocation caused by the current industrial frustrations—the short-time working, the power restrictions and the delayed mails, directly affecting periodical production. As well as these immediate troubles, there is an impending shortage of paper, with a steep price increase forecast.

As ever, it is not made clear to the public at large that the mails are directly affected by the rail go-slow—it means, roughly, that because of the Sunday stoppage on the railways, mail posted on Friday for outside the local area may not be delivered till Tuesday, whatever class it may be stamped.

It is also not understood by people generally that while newspapers can continue publication unaffectedly, periodical production comes under the three-day work control. Since printers normally work a six-day week, there is only about half the time to get through the usual amount of work.

* * * * *

Not only is this issue late, but we have also had to curtail much advertising in order to reduce the setting and machining work involved in its production. And so it will have to continue until things return to normal.

In the circumstances now prevailing, we can give no guarantee of future publication —all we can say is that we will continue to do our utmost to maintain a monthly appearance and, in the event of an issue having to be missed (which seems quite likely on present form) all direct subscribers will, of course, have their subscriptions extended accordingly—and that alone would be a considerable office chore, to be avoided if at all possible.

Austin Forsyth G6F0

WORLD-WIDE COMMUNICATION

E. P. Esserv, G3KFE

S this comes to be written, many ADX'ers are all but shut down for fear of wrecking PA valves by underrunning heaters, or because of the reduced input attainable under lowervoltage conditions, or having to work at times normally reseaved for DX'ing because of the impact of the three-day week, or a station receiver less than usually stable under varying voltage conditions, or even TVI caused by low voltage applied to rig or TV set. It's all due to the elaborate ritual dance called politics ----but when these antics result in an inability to work DX, well now, that is quite another matter altogether. While 1 adio amateurs in this country are forced to stand idly by, wailing and gnashing their teeth, there are perfectly good DX-peditions going begging for contacts. Someone should explain about amateurs, and we could perhaps be exempt from all these rules and regulations about saving fuel. Sorry, it's just a pipedream, after looking outside, finding the gales have broken off a couple of radials, rain is pelting down and generating S7 static, and the game seems hopeless!

But all is not lost; we still have our faithful band of supporters from round the globe, some of whom at least have taken pen to paper to recount their profits and losses.

Twenty Metres

When all else fails, and hope is all but gone of working the elusive DX-pedition, this is where they lie and wait. Thus, G2BON (Aldridge) -who, incidentally, has been a reader since the very first issue of the Magazine and has therefore "seen off" a brace of previous DX correspondents(!)-found his rig to be "in need of a de-coke and a new set of plugs" and so stayed mainly on Twenty SSB where the gremlins seemed to be least active. This KP4DOK, worked he wav. SM4CGA/YV5, WB4QWM/MM1, VE3EWY, UK7GAA, VEIEL. VK3ART, VK2LW. UNICC. CI1GV, 9Y4CR, 4W1BC, A4XFD,

WB2WOZ/MM2, CE2NM, TF3OJ, VE2CSJ and UL7IAF.

GM3CFS (Eday Island, Orkney) sends in a very welcome report from his part of the world. Jim is in a caravan, exposed to the elements from all directions, and with winds which most of us would shudder even to think of! Any question of beams or Quads is out, and indeed at the time of writing there was an RV4 vertical with a permanent bend in it caused by wind-pressure. The GM3CFS solution to the aerial problem is the use as main aerial of an inverted-Vee of 416 feet at 60 feet high, fed with 600-ohm feeder. backed up by smaller 14-wavelength Vees to fill in the nulls. Such a set-up, of course, needs space, and strength-so far it has withstood three storms gusting to hurricane force but has needed the feeders repairing three times. During the CQ WW CW contest, Twenty for GM3CFS was best represented by his contacts with KH6CD, TU2EB. 9G1HE and PJ8WW.

Twenty CW is the band and mode for G3UZ (Goring-by-Sea) who has been finding the voltage drops make it difficult to work the DX. However G3UZ did connect with PJ1VD CX1EK/KP4, FM7WO, PY1NFF. PY7AHO, OD5BZ, SV1WBB. / TF. UD6DJT. WA3GHC UK6AAY, UA6ADF, UK6HAK, UK6HAR, UK6AAR, UA6BH and W6EBG, our old friend of G6OB days.

By looking at the band between the hours of 0800 and 1900z, G3RFG (Henlow) piled up quite an impressive list of DX. He worked CI1ATX, JA2FCM, K1JIV, K4SU, K6WD, K8MNH, K9OTB, TI2MV, UK9UAI, UKØLAK, VE1AQN, VE4MF, VE2UN, VE3EQF, VEXG, W2ZT, W3MIX, W5KC, W6SO, WA6EOP. W6EZM, W7BE. W8CCN. W8LZV. WØFQK and ZS1ANT of Sanae Base, Antarctica. On the gotaway side, Stan notes HP1MN, several W6/K6, VK2HK, VP9GK, ZL1BLS, ZL2AI, ZL4CP, and ZM1ADD.

G2NJ (Peterborough) continues his hunts for the /MM and the QRP stations. This time, on Twenty, Nick mentions G5WQ (Stockport) as having raised JA1LCN/MM, off Tasmania, a tuna-fishing boat; the contact would have been of extra interest to G5WQ who was himself on ships back in 1929.

Not a lot to report, says G2HKU (Sheppey), but Ted still presses on in approved fashion. This month saw the G2HKU signal on all bands down to 14 MHz, on which last he found AX3XB on the key, plus SSB with JH1SJN, ZL1VN, ZL3RS, ZL3SE and 9H1DV.

There are a couple of letters this time from GW4BLE (Newport, Mon.). Stephen only worked one on Twenty in the November period, in VK9ZC (Willis Island), who has now gone QRT. QSL cards for him go via VK3AH, quoting the QSO number; for GW4BLE a card in reply took just a week to appear.

G3YRR (Grimsby) seems to have been somewhat inactive over the last few months for one reason or another, at least in DX terms; however, Charles is not one to stay out of the scene for long, and to make his impact on the bands a little more positive he now has a Mini-Quad swinging proudly over one end of the house. This should give G3YRR the incentive to make a return to the DX trail in evaluating it.

On an entirely different line, G3FYR (Petts Wood) has been looking at his present QTH in terms of its DX possibilities as compared against his earlier ones. His FT-101 + trap dipole gave an interesting ground-wave contact when he swapped reports with G3LBQ (Brentwood) over a forty-mile path, both on CW and SSB.

Now Fifteen

GM3CFS is not the man to be kept away from a contest by the weather, as those who listen on the bands well know; he put in entries for WAE, the 7 MHz affair and of course the CQ WW Contest, both At left is young Robert Quigg who has the distinction of having passed his Morse Test when 10 years old —yes, tenl—and is probably the first ever at his age to have done so. His father (right) Kenneth Quigg is G14CRQ, of 10 Belvoir Place, Belfast. Actually, they took the Morse Test together, at the GPO Coast Station at Portpatrick. Now Robert goes for his B A.E.

at Portpatrick. Now R for his R.A.E.



on CW and Phone. The CW session seems to have become a matter for looking at all bands, with 21 MHz vielding OSO's with ZD3X, CV1B, 9Y4VU, CR6AI and 9L1JT.

Earlier, we mentioned G3YRR's new mini-Quad. It is instructive to notice that the very first contact with it was an LU worked on his favourite hand

On to G3FYR, who had contacts, within a very few days, with W4BBP. WN8LIZ, VE2AEF. WIEU. W8DAW, WN1SHR, WB8GOC. WA1LFA, W5GUD, WN4AFE, WN4EIA, K3YTW, WB8JDA (with a direct 559 signal and a 449 longdelayed echo) EA5CV, W4BBP again, WN8L1Z, VE2AEF and a crop of Europeans.

Down to Ten

Often, when one listens, all that is to be heard is the sharsh of an apparently tired band-but come a contest of worldwide proportions. such as the ARRL or CQ WW, and everyone claims that "conditions" have had a lift. Pure bunkum! If you look at propagation charts and you can be on during the earlier part of the day, then there is a chance of hooking good DX with little or no QRM. However, and here is the whole point of it, one cannot expect to listen round the band and hear DX before putting out a call-the right procedure is a CQ call, long enough for hearers to bring their beams round, and

don't disdain to work a few EU'sthe more activity is stirred up, the more people will be attracted and the more chance of some DX giving the band a whirl. (And, of course, it is an ideal frequency area for purely local working, like Club nets).

During both CW and Phone legs of the CQ WW Contest, GM3CFS spend a bit of time on Ten; the CW contacts included ZE8JN, CR6AI, ZD3X and CN8BO, while the SSB session yielded VP2MDX, VP2GBL, ZS3ZE, CR6AA, VP9AD, ZF1GW /VP7, YV6AW, VP2M, A2CCY and 4W1BC. Now who says Ten is dead?

The most recent word we have from Stan. G3RFG (Henlow) indicates that he was involved in a car accident, and both he and his wife were taken to hospital. Hard luck indeed, and our sympathies are with G3RFG. However, before his prang, G3RFG took the odd look 10und the band, and noted much ground-wave or short-skip, with many G's and Europeans, also ZE8JN (a most consistent signal on Ten with his eight-element Quad) and a weak-and-watery WB3VUP working another W.

The earlier letter from GW4BLE indicated activity on all bands, and on Ten a new country was DJ6QT /CT3, plus TR8DG in Gabon. On the theme of local nets on Ten. Stephen remarks that the Barry Radio Club now have their local net on 28550 kHz, at 1100z.

Here and There

The Mellila operation, EA9AA, scheduled for the Christmas period did not, we understand, eventuate at the time but a later report indicates. that the action did take place during January 8-11.

Those wanting Sint Maarten should keep an ear pinned back for W2JKN and G3BID—we are advised that the callsigns to be used will be PJ9HR and PØAYO/FS7. They have a FT-101 with them and there is hope that Top Band will be tried at opportune moments. Frequencies to watch are 21340 kHz, 14340 kHz. and 3800 kHz.

VR1PD was to have been active from about January 7 for a couple of months from British Pheonix Is., the operator being W6LUV. He is understood to have been making a start on Eighty from 0400z but may well be looking around at other times on the HF bands. Still, one at least has a little time to play with when trying to work this one.

If you want 9L1JT, he will be QRV from now through till some time in March; he is working 3.5 and 7.0 MHz during 2130-2330 at least three evenings a week, and especially on Mondays. Frequencies to try would seem to be 3502, 3510, 3795, and 7005 kHz, and the QSL manager is W3HNK.

Forty Metres

GM3CFS used his big Vee to good effect during the CQ WW CW contest on Forty, accounting for PJ1AA, 9Z4AA, OX3JW, UK9CCC and W5QQQ/7.

Just one 40m. contact was considered worth a mention by G2HKU this time, this SSB with YV4AGP.

From GW4BLE we note contacts on SSB with TF5TP, PY2ELZ, PY4UP, ZL1AGO, EL8G, YV4TI, TY2DO and 8R1AG, all booked in during two morning sessions with the FR-400DX into the FL-2000B For the 18AVT aerial. and immediate period. Stephen stuck entirely to Forty and found the band excellent during 0730-0830z. with JA and ZL coming in well over the long path. It all added up to CE3ED, CR4BS. CT3AB. CN8CG, CT3AR, CX3CJ, EA6CF, HC2TV, HC2VL, HV3SJ, IT9GPP, two full lines of JA's, LU4AIQ, LU5ACL, LU5EJX, OA4AHA, OA4ABZ. LU6BAB. OA4OS. PY1BA. OA4AHZ. PY2ELZ. PY4PA. PY1ZAE, UC2CS. UR2AO, TG8IA. VK2WC, VK7GK. VK2AVA, W2HCW. WB4CFM. W3JXH. WAØKKA/9, WB8FWQ, XE1LC, YV1EJ, YV4TI, YV6MS, YV7GX, ZL1BAF, ZL1BMU. ZL1AGO, ZL2BT, ZL1ZL. ZL2BCO. ZL4NH, 4Z4ME. 5U7BA. 5U7BB, and 8R1AG. (This is just to show those interested what there is about on 40 metres, and not to take up space!).

Now On Eighty

One of the odd things about amateur-band activity is that while quite a proportion of the world's licensed amateurs at some time or other make the effort to chase DXand indeed even the non-chaser will go after a rare 'un if it pops up under his nose-there is still a large proportion who do not have any idea of how to keep out of the way of such activities on Eighty, Forty, or Top Band. On Eighty, the CW DX is usually found at the LF end of the band, 3500-3510 kHz, becuase the DX types realise that 80m. is primarily devoted to nattering and they don't want unwittingly to bust up someone's local rag-chew. This being the case, with modern equipment giving readout accuracy to better than 1 kHz, why is it that a three-way ragchew should be set up on 3506-3508 kHz, other than pure innocence, or ignorance, or sheer don't-care? The three perpetrators of this enormity are all personally known to your scribe, and he is prepared to bet that they just didn't know what they did wrong, until they were told. On SSB, the DX working is around 3795 kHz, and it is to everyone's benefit for the local natterers to keep clear of that segment-after all, there is plenty of room for all the local traffic over the rest of the band. One could argue about the SSB DX working that one does not like the Net idea as a way of getting the OSO's, but when all is said and done the DX Net does at least conserve bandspace by their methods. It is not much to ask for the reverse courtesy also to apply.

On the ORP theme G2NJ continues his hunting out of lowpower operators. This time he has CW contacts to note with G3YIO/A. Castle Bromwich, using two watts from a pair of bell batteries and G4BXW in London also on two watts. Nick has made up a list of all the OT's worked in the last three months of 1973, by way of G2, G5 and G6 calls. In the period reviewed the total was about fifty, being of 16 G2's, 24 G5's and 8 G6's. Familiar calls noted among the list were G2UV and G5PP, both recently out of hospital. Best wishes to both of them.

G3RFG in his earlier letter indicated that he had spent some time on the CW end of Eighty in the mornings-his catch included FG7TG, K9UIY. VE3BBN, W3GRS, W3KQF, W2CXM. WA4DME, WA3SWF. W4BTZ. WB4UOA, WB4QNP, W5KFL, W8HRQ, W8BQV, W5MCO. W9BQM, WAØWOA and YV1AD. Nice going for Eighty!

GM3CFS tried the band during the CW leg of the CQ WW Contest, and there ran up against 4L8A (Turkoman), WA3GHC/TF and

many W1-W4.

G2HKU used SSB only to hook up with 5B4FF and 9H1BX.

The Top Band

Still using his "5RV aerial," G2HKU managed to get among the winners on this band—he made a SSB QSO with PAØPN, and keyed with DJ4KWA, HB9AOD, OH1SJ, OK1FCW, OK2SBJ, PAØRCH, GW4OH and VO1KE. Ted obviously thinks it a bit rare to get over the pond on Top Band with his sort of aerial, because he remarks that he caught VO1KE and OH1SJ when they were both calling CQ and before the rumpus got well going!

Nice to hear once again from G3SVK (London, E.17) who seems to have been making music instead of dots-and-dashes since last we heard of him. However, Fred got quite a thrill out of the summer Tests. during Trans-Equatorial which he KV4FZ, ZP9AY, LU5HFI, PY1RO and VP8HF for new ones, although the listening sked with ZS6KE on 1912 kHz failed, probably due to the Loran noise at the South African end. ZS6KR is hearing plenty on 1825 kHz, but is not getting over to the U.K.-he thinks because people do not listen at his frequency? HZ1KE, DL2GG/YV5, PY1RO, VE1CD, VE1MX, VE3EK, and W1, W2, W3, W4 call areas have been booked in more recently, also W8, W9 and in Europe OH2BM. This brings the G3SVK countries total to 22, even though Europeans such as GC's, 4U1, HBØ, OHØ, ZB2, ZC4, 9H1 and so on have yet to be worked.

That special-activity station at Cheltenham Ladies College, signing G3XYL/A, came unstuck on Parents' Day, the reason being the 'flu-type bug, which laid low most of the girls and the staff, and caused the College to be closed at the set time. G3XYL is the geography mistress at the College and wife of G2FWA, well known for his occasional contributions to the Magazine.




Activity from the home station has been much more rewarding of late, says GM3YOR (Kirkcaldy), who not only got into the DX on CW but was also pleased to hear some of it being dealt with on SSB. The tally looked something like this: EP2BQ, KV4FZ, K1CPF, W1BB/1 twice, W1HGT, W1MX, W2DEO, W2LWI, VE1AXT, VE1CUD, and V01KE twice, plus Europeans like OK/OL in quantities, DJØWJ, DLØRZ, OH2BM, PAØHIP, and PAØCC at 1400 one afternoon.

By the time we come to be read, the CQ WW 160 Contest over the weekend January 25-27 will be an event of the past, but you have until February 28 to mail your log to "CQ 160 Contest," 14 Vanderventer Avenue, Port Washington, L.I., N.Y. 11050, U.S.A.

G3ORP (Maidstone) stuck to his key, and to the intercontinental stuff, which meant he was able to raise W2UEZ, W2PV, K1NOL, K1RQE, W1TX, WA2WLN/2, K1PBW, W1PL, K2ANR, W1ZLG, W4EX, W2IU, WA4DLM, W1HGT, V01KE, VE3AZE, VE1CD, EP2BQ, WA4SG (for whom the report was but 359 thanks to QRM from other W4's!) and VE1AXT, the latter being a rather shaky 229-both-ways effort.

An interesting letter from W1BB indicates that JA1MCU and WØBFL made a contact on December 1st, the also hearing JA3NO and w JA2GOO. It appears that WØBFL used a loop aerial for reception. with his own modifications to help combat the effects of the local Loran, against which the loop gave 40 dB of discrimination-although it is also admitted that the JA was heard quite clearly on the transmitting aerial. For himself, W1BB gonged up country No. 116 on Top Band when he made it to 4X4NJ. During the ARRL 160 Tests 4X4NJ worked thirty stations in ten countries and three continents before his PSU blew up just at the sunrise peak period. One assumes that if repairs could have been effected it is likely that 4X4NJ would have been there for the CO WW 160 affair just past.

It is a long time since last we heard from GM3IAA up in Inverness; however, Jim is still pounding Top Band brass and doing things to get the signal from there to 1 adiate well to DX, and he says it has all been worth while in bringing him more DX on the tough band. We Southerners have to remember not only that 1 adiating a signal from a site up there in the north of Scotland is a bigger problem due to ground conductivity, or rather lack of it, but also, and one would think quite as important, there is the time differential which means that the sunrise peak to, say, the U.S.A., occurs at a time when, on that side, people are packing up, thinking the band now closed. It is quite a large time differential, and it would be very interesting to prove the theory by setting up skeds with stations over there and logging results and times of contact as compared with the peak time for we Southerners. GM3IAA has actually worked in the last three years 9Y4NN (1970). SVØWE (early 1971), and in January 1972 came contacts with EO2BO and K1PBW (on the same day) and then W1BB and W1PL. the latter being now booked in on all six bands. 1973 was more fruitful, K2GNC starting the ball rolling, then came WISG and VE1MX. The summer 1973 DX tests saw GM3IAA catch ZB2A as he started up, followed by contacts with 5Z4KL and PY1DVG. On to November, and OSO's with KV4FZ (after fifteen tries), W1HGT, VO1KE (as early as 1915z-very early indeed) VE1CD, another contact with EP2BO, and then a winter blizzard



Shin Masuda, JA2PH, 6330 Sakakibara, Hisai, Mie, Japan, is another of the keen JA DX-operators, running modern gear.

brought down the aerials and in the process bent a mast so that all DX activity is now stopped until Summer 1974 gives good enough weather to set about repairing the broken mast and installing the Strumech sixtyfoot tower. So now, you easy-living 14 MHz DX types, know how it is done on our "Grand-dad's Band"! —which, in fact, is one of the most difficult bands of all in the context of real DX.

Contests

Slated for February 24, 0900 to 1200z, is the Sheffield Contest, on either 3.5 or 144 MHz, with the 80m. activity confined to 3.650-3.750 MHz. The general aim is for those outside Sheffield to work those *in* Sheffield, and all the details can be obtained from G3PHO, *OTHR*.

For latest details of the GI6YM award, covering all bands, apply GI3GTR, *QTHR*.

QSL Addresses

Mainly from G2BON this time: WA3UCF/VO2 to VO2AS, Goose Bay Amateur Radio Club, P.O. Box 232, Goose Bay, Labrador; 7X2BK, to CN8CG; HR3JJR, P.O. Box 207, La Ceiba, Honduras; HR1SP, QSL via W5GTW; T12MEF, P.O. Box 754, San Juan, Costa Rica; 9X5SP, P.O. Box 420, Kigali; 4W1BC, to G3SUW; VP9HH, to W4WWG; CE2NM, P.O. Box 3016. Valparaiso, Chile; and MP4BJR to K9KXA.

* *

Changes to prefixes fall to be mentioned next. P2 comes up now to replace the old call-allocations for Papua and New Guinea. Some stations active out there include P29EM, Port Moresby, Papua; P29CK from New Guinea, P29FH and P29MC.

Another new prefix is the "special" of VX, allocated to VO stations to

commemorate 25 years in the Canadian Federation.

One wonders when we could have a Special Prefix for, say, the G6's still extant who have been licensed for more than 40 years—there are only about 200 of them—or (with respect to Her Majesty) the number of years the Queen has been on the throne, this latter to include the G8/'s. (After all, this sort of "special commemoration" nonsense is no worse than the way commemoration stamps are now being issued by the Post Office.—*Editor*.)

More Snippets

G3YRR offers some comments on the SWL's. One such lad was listening to one of Charles's Top Band OSO's, which G3YRR was having difficulty with, as one station had his aerial down and the other was plastered in ORM. Not only did SWL Brian Thompson give a good report to G3YRR, but he also came up with a tape of the whole contact just in case it were needed. Δ promising lad, who is taking R.A.E. this year. G3YRR reckons that in general the best SWL reports he gets are from the Iron Curtain countries.

* * *

Harking back to our comments in December about the number of SWL's who do not listen on the bands at all until they have got their pass slip for R.A.E., GW4BLE proposes a solution of some interest. Stephen suggests that he learnt no end during his five years as an SWL. and thinks that a novice should be allowed to operate a Club station under supervision, rather as is done in the Iron Curtain countries, before being permitted to set up his own rig. The budding amateur would be required, say, to confirm 100 countries by QSL card and to have operated satisfactorily in contests, under the supervision of a fulllicence holder, for a three-year probationary period. Perhaps too, some sort of operating-lore questions should be asked in RAE, covering such matters as prefixes, and knowledge of special frequencies not covered in the licence but which the good operator will steer clear of, such as the SS/TV and RTTY frequencies. Certainly such a test would help to remove from our ranks the inevitable "lid" types. But as much or more could be achieved simply by telling people when their operating is a bit shoddy, and by setting a good example-after all, there are very few of these "lids" who want to be so classified as such by the rest of the fraternity.

Certainly of late years there has been a very noticeable slide in operating standards on the HF bands, and it is not by any means due entirely to stations behind the Iron Curtain—some of the liddery is no doubt accidental or due to ignorance—after all, if one listened until one was *sure* a given frequency was clear before launching a CQ or other call, then no-one would ever put out a call! On the other hand there is no doubt that some of it is a combination of bloodymindedness and plain spivvery.

Sign-Off

And there it is again. Our thanks are due to all those reporters who wrote in with their news before they had received their copies of the January *Magazine*, and so helped your scribe to put something together for this month's offering. For next time, your deadline will be immediate, addressed as always to "CDXN," SHORT WAVE MAGA-ZINE, BUCKINGHAM, MK18-1RQ. See you then!

PLEASE NOTE!

We much regret that under the present difficulties of production we are unable to say when the next issue will appear. At the moment of writing, we are faced with office black-outs, short-time working at our printers and slowed-up mail deliveries. We continue to do our best to keep the wheels turning and the fire in! *Editor*.

To keep in touch with the world of Amateur Radio, read "Short Wave Magazine" regularly — Independent, Unsubsidised and now in its 31st volume.

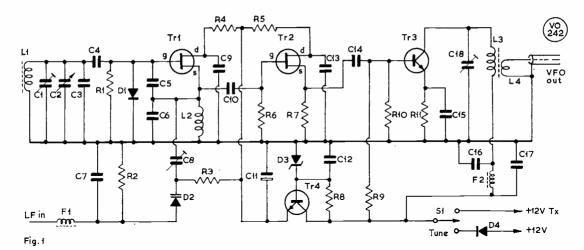
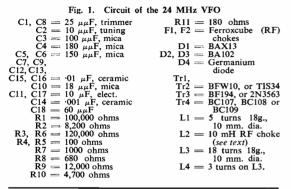


Table of Values



TWO-METRE TX WITH VFO DRIVE

GENERAL DESIGN CONSIDERATIONS

B. ZWERVER, PAØZH

(Translated by A. H. Dormer, G3DAH)

THIS article discusses a complete two-metre transmitter with BLY transistors in the final. Circuitry and all essential values are given.

Fig. 1 shows the circuit of the 24 MHz VFO. Transistor Tr1 oscillates on 24 MHz and Tr2 serves as a source follower. Tr3 is a straight amplifier on 24 MHz. Tr4 functions as a voltage stabiliser with D3 in the base circuit. Coil L1 must be varnished and L2 must not be a ferroxcube device but an HF choke of about 100 mH. (over

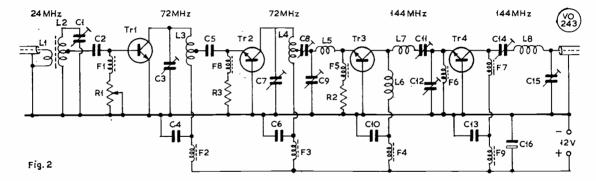
Table of Values

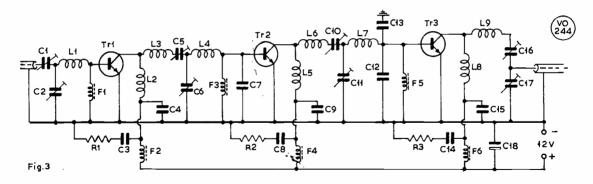
Fig. 2. The Two-Metre Transmitter

1.12. 7. 110 140.	mette mansmitter
C1 = 0-60 $\mu\mu$ F, trimmer	R1 = 1000 ohms
$C2 = 47 \ \mu\mu F$, ceramic	w/wound
C3, C7,	potentiometer
C8, C9,	R2, R3 = 27 ohms, $\frac{1}{4}$ w.
C11, C12,	F1-F9 = Ferroxcube choke
C14, C15 = 0-25 $\mu\mu$ F, trimmer	Tr1.
C4, C6,	Tr2 = 2N3563, or BF194
C10, C13 = $\cdot 01 \ \mu$ F, ceramic	Tr3 = 2N2219, or
$C5 = 680 \ \mu\mu F$, ceramic	2N4427
$C16 = 10 \ \mu F$, elect.	Tr4 = 2N4427, or
	2N3866

TABLE OF COIL DATA

- L1 L2 --- Three turns at cold end L2.
- = 18 turns 18g., 10mm. diameter, tapped 10 turns from cold end.
- L3, L4 = 5 turns 18g., 10mm. diameter, centre tapped. L5, L6 = 5 turns 18g., 5mm. diameter. L7 = Three turns, 8mm. diameter. L8 = Four turns, 8mm. diameter.



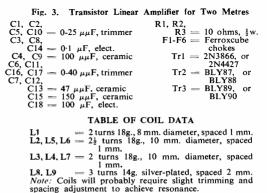


In the "tune" position, a Ge diode is placed in series with the supply. This results in the application of the same voltage as when the complete transmitter is on, so enabling the VFO to be netted exactly. Transistors Tr1 and Tr2 may be almost any FET type. The oscillator frequency is determined mainly by the value of C4. On "receive," the whole VFO is switched off, but if an external VFO is used only Tr3 need by disconnected. For this transistor (Tr3) practically any of the BF types will be suitable.

The two-metre transmitter proper is shown in Fig. 2. Tr1 triples the 24 MHz signal to 72 MHz, and this is amplified by Tr2. The resultant frequency is doubled to 144 MHz by Tr3 and then amplified in Tr4. The output amounts to between 100 and 200 mW. (Note that the linear amplifier requires an RF input of about 75 mW). Here also, any HF type transistor will serve for Tr1 and Tr2, and for Tr3 and Tr4 also, provided that the TO5 outline is used. Tr4 must be fitted with a heat sink. Coil L2 is close-wound and coils L3 and L8 are wound with 1mm. spacing between turns. The trimmers are *Philips* beehive types.

At Fig. 3 is the circuit of the linear amplifier. The 144 MHz signal of between 100 and 200 mW is raised to about 15 watts with a supply voltage of 12v. If the supply is increased to 13.5V., the output rises to about 20 watts. Tr1 must be fitted with a large heat sink and Tr2 and Tr3 bolted to a sink of at least 100 cm² of copper or luminium 2mm. thick. If possible, this sink should be secured to the chassis or case. The emitters of Tr2 and


Table of Values



Tr3 must be soldered as close to the board as possible. This board should not be too small—say, 7×14 cm. epoxy 2mm. thick. Some unmarked BLY87's will not work in this circuit. In this case L5 must be changed to 13 turns, 5mm. diameter of 0.5mm. copper wire. Here again, *Philips* beehive trimmers are used, but it is recommended that C16 and C17 should be of good quality with a better-than-usual temperature characteristic. The supply voltage does not need to be switched off during reception.

Though for this issue we have had to suspend, for space considerations, our usual Book Advertising, details and up-to-date post-free prices for all titles we handle will be found on the cover and several inside

pages of the January issue of "Short Wave Magazine"



Finished appearance of

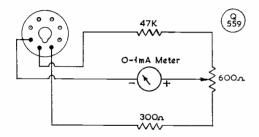
the S-Meter

PLUG-IN S-METER

SUITABLE FOR MOST EDDYSTONE RECEIVERS

F. G. RAYER, T.Eng. (CEI), A.I.E.R.E. (G3OGR)

O^F the large number of Eddystone receivers in use, most types are fitted with a rear socket for the connection of a signal strength meter. Receivers with which this accessory may be used include the 640, 740, 750 and 888A, and all employ the same connections. As the intended S-meter can be by no means easy to obtain, one may be constructed using the circuit below.



Circuit of the Plug-In S-Meter

The H. L. Smith Type "U" sloping front case, $4 \times 4 \times 4$ ins. (*see* picture) is ideal for this project. The actual size of the S-meter purchased to fit depends primarily on how much is to be spent. Also needed will be an octal plug or octal base from an old valve, a length of 3-core flexible cord, a pre-set or ordinary style potentiometer, two resistors as diagram and an 0-1 mA m/c meter.

As the resistors and potentiometer form part of a bridge circuit, some modification to their values will not affect results, provided the meter can be set to zero, as described later. So a 500-ohm potentiometer is suitable, the lower value resistor then being 330 ohms.

Wire the instrument as in the circuit herewith, making the potentiometer accessible from the back. Anchor the 3-core cord on a multi-way tag strip.

About 18in. of cord will be convenient. In the diagram, pin connections are either when looking at the *pin* end of the plug, or when looking at the underside of an octal valveholder, in the usual way. The leads pass down the pins and are soldered.

Meter Type

The instrument actually shown is the SR-38P type, which is $1\frac{11}{16}$ in. square, and has a full-scale deflection of 1 mA. This is ready scaled for use as a signal-strength meter. Instruments which are electrically the same, but of larger dimensions, are also easily obtained, and may be used in the same way.

If a 1 mA meter is to hand, it can of course be used, and can be fitted with an arbitrary scale. Instruments which require a larger current will prove rather insensitive, and should not be tried. A more sensitive meter, such as one of 500 μ A (0.5 mA) or 250 μ A (0.25 mA) deflection may be used, and will give a greater swing. This can be reduced by placing a resistor of a few hundred ohms in series with the meter itself. The actual deflection obtained depends on both the sensitivity of the meter and its DC resistance, but quite a wide range of instruments can be used successfully.

Setting Up S-Meter

The receivers mentioned have a diode in series with the meter, to prevent a reverse current, and this makes necessary a very small re-adjustment of the zero setting screw on the meter itself. This should be set so that with the equipment off, the meter pointer is very slightly below its normal zero position.


With the receiver on, and with RF and IF gains at maximum, but no aerial connected and the aerial-earth terminals shorted, the potentiometer is then adjusted so that the meter reads zero.

It will be remembered that any S-meter, as normally used by an amateur station, does not give an absolute signal strength reading, but only a *comparative* indication. Strong signals will of course result in a higher reading than weak signals. However, anything done at the receiving station which increases signal strength from the receiver will also give an increased reading. This includes improvements to the aerial or earth, or comparisons with one aerial and another; adjustments to any aerial tuner or other matching device, or any change which increases signal strength at the receiver aerial terminal. Any change within the receiver itself which improves output will also raise the meter reading, and included here are changes such as replacing aged valves, or realignment of RF or IF circuits.

In this direction, it is of course perfectly easy to try any external modification, such as the use of a tuner or different aerial, to find if this improves signal strength. But trimming or other adjustments *inside* the receiver are not recommended, unless the user has the necessary equipment and information to carry these out correctly.



"..... Could you let me have a pair of long-nosed pliers"



Layout of the double-813 Linear Amplifier described by GW4BCD in the last issue—it can run a cool 600 watts.

APPROACH TO THE 23-CENTIMETRE BAND

FIVE WATTS OUT USING 2C39 VALVES

Based on an article by H. Van Amerfoort, PAØHVA, in the Dutch "Electron," freely translated by A. H. Dormer, G3DAH

DETAILED instructions for the construction of this apparatus have not been given; the general outline only is described. It is recommended, therefore, that those unfamiliar with resonant cavities should not attempt to build this transmitter without reading up the subject in the handbooks and *very* careful study of the component parts.

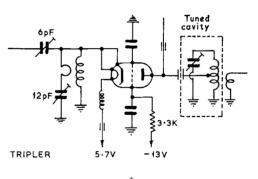
The 23cm. transmitter described here consists of a tripler and amplifier, or of a locked oscillator with amplifier, each using a 2C39 valve. Equivalents of this valve may also be used. This article deals mainly with the mechanical construction. The transmitter with oscillator and amplifier is intended for SSB and FM. The outputs of the tripler, oscillator and amplifier are entirely conventional.

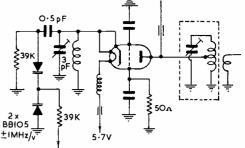
The 23 cm. band is increasing in importance, and more and more amateurs are beginning to experiment on it. To achieve satisfactory results, one needs, in addition to a good antenna, to have reasonable power available. If you already have a tripler you can, by using the amplifier described here, increase your signal strength by 10 dB (nearly two S-points).

Electrical Construction

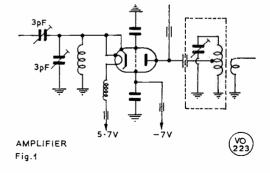
From the cathode circuits onwards the oscillator, tripler and amplifier are identical. The tripler cathode circuit is tuned to 432 MHz and that of the oscillator and amplifier to 1296 MHz. All stages are driven in grounded grid. Poor results have been obtained with strip lines on 1296 MHz, and for this reason a tuned cavity is used in the anode circuits.

In the diagrams the circuit is shown with lumped constants. All input circuits make use of the valve selfcapacity and inductance of the cathode lead supplemented by a trimmer. In this way, a shortened half-wave circuit is formed. In the case of the tripler, resonance at 432 MHz is obtained by building out the input circuit with a coil of one turn of 12g. wire having a diameter of 8 mm. (0.3 inch). In the oscillator, the input coupling capacitor is omitted. The heater circuit, which is connected to the cathode, is fed through two chokes made with 18g. enamelled wire of which 4 turns, 3mm. long, are close wound and subsequently opened out slightly. One choke is returned to earth while the other goes via a feedthrough capacitor to the 5.7 volt supply. The grids must be earthed for RF. This is achieved with a capacitor consisting of a brass plate into which the grid finger stock is soldered and insulated from earth by a small sheet of Teflon or PTFE. In this way, the grid bias voltage can be applied. The description of the anode









cavity will be brief since the drawings really speak for themselves. The high voltage for the anode is connected to the capacitor plate on the outside of the cavity, which is DC insulated from the rest. As the exterior of the cavity carries no RF, this is no problem. The cavity is tuned by means of a screw, and it is important to use the greatest care in construction here in order to keep the output high. The contact between screw and thread must be very good. An assembly from a silvered waveguide would do very well here.

Setting Up

For setting up, a good load resistor, preferably with power measurement facilities, is required, together with an SWR meter. Adjust the cathode circuit for minimum reflected and maximum forward power by means of the series and coupling capacitors. This applies to the amplifier and tripler. In the case of the oscillator, the cathode circuit must be tuned to 1296 MHz. Then adjust the anode circuit tuning and coupling capacitor for maximum output. The power may be set by varying the HT. The position of the coupling loop is determined by experiment. The loop and plug are rotatable, good contact between plug and earth being ensured by the use of a spring-loaded washer. Altering the coupling changes the tuning of the cavity. Typical operating conditions are shown in the Table.

Operating Conditions

	TRIPLER	AMPLIFIER	OSCILLATOR
Va	500	500	200 Volts
Ia	35	200	50 mA
Vg (standing)	-13	-7	Volts
Vg (driven)	-60	_7	— Volts
Win.	5	5	— Watts
W out.	5	50	5 Watts
Eff. %	28 %	50%	50%
Gain	0	10	dB

Mechanical Construction

The drawings give details of all the important units and the complete assembly. (The small metal strips on

which the trimmers are fastened to the case enclosing the anode are not shown since these are not of great importance. They are, in fact, 1mm, thick and 10mm, wide brass). The chassis is 115mm. long, 80mm. wide and 55mm. high and is provided with a wire-mesh covered opening for the airflow exit in the smaller side. The description of, and type of material used for, the various units is specified as follows:

(A) Cavity sides: Tinplate 0.5mm, thick. First drill the holes, bend along the dotted lines with the help of a square, and then solder the edges *firmly* together.

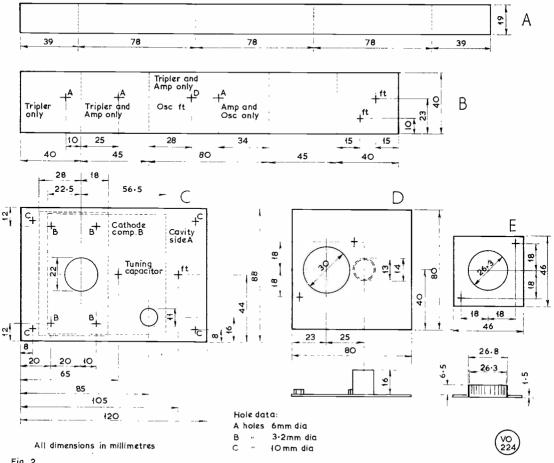
(B) Cathode compartment: Tinplate 0.5mm, thick, First drill the holes and then bend at right angles and solder firmly.

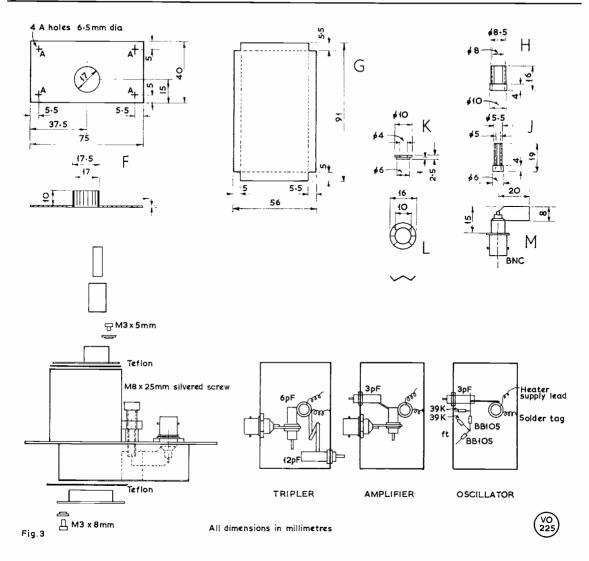
(C) Mounting plate: Brass 1.5mm. thick.

(D) Cavity top plate: Where indicated solder two 6BA nuts and the brass tube of the dimensions given.

(E) Decoupling capacitor plate: Brass 1.5mm. thick, and brass tube. With a fretsaw, cut slots in the tube as shown and bend the resulting fingers slightly inwards.

(F) Grid decoupling capacitor plate: Brass 1mm, thick,





Other details as for (E) already given.

(G) Cover of cathode compartment: Tinplate 0.5mm., bent along the dotted lines.

(H) Cathode connection: Brass tube—saw cuts as before and bend the fingers slightly inwards.

(J) Heater connection: Brass tube. Saw cuts as before and bend fingers slightly outwards.

(K) Insulated bushes. Reflon or Nylon. The small insulating washers supplied with the 2N3055 transistor will serve.

(L) Spring washer. Phosphor bronze 0.5mm. thick.

(M) Output coupling loop. Tin plate 0.5mm. thick and 6mm, wide. Solder to the BNC socket after the washer "L" and the fixing nut are in position.

To assemble, first solder "D" on to "A", followed by

"C" and then "B". In the drawings of the final assembly, a $\frac{5}{16}$ in. bolt is shown for tuning. and this should preferably be silvered as heavy RF current flows here. Take great care with the construction here.

Use a large soldering iron for the assembly in order to get good electrical joints.

Some Further Observations

From this foregoing it will be gathered that tinplate is an excellent material for RF tuned cavities. For all the parts specified (except for the flexible parts) other materials, such as copper and copper strip are also suitable. To avoid bad contacts, the tuning of the anode circuits can be accomplished also by using an insulated screw (nylon) to move a flexible strip within the cavity.

To extend the life of the 2C39, a lower current than

that specified by PAØHVA is important. A higher anode voltage (one can go to 1 200 volts) results in a somewhat higher output for the same input. It may then be necessary to slacken off the antenna coupling.

To assist in the adjustment for maximum output power, a relative power indicator can be used.

The amplifier is not set up in Class—C. The output is not much lower, but the amplification is a little higher.

Not described are the two Varicaps in the oscillator cathode circuit. These are used for the electrical tuning of the oscillator. Via the converter, the oscillator signal (or rather a small portion of it), is transverted to 28-30 MHz. The signal is then passed to a phase discriminator where it is compared with an SSB or FM signal on 28-30 MHz, and the resultant DC output used to control the oscillator frequency. The sensible thing is to begin with the tripler, and when that is working satisfactorily, to go over to the controlled oscillator. For optimum cooling, it is advisable to fit chimneys round the anodes.

The trimmers used are the professional *Philips* type with fixing nut and soldering tag at the top. Other

At the Leicester Amateur Radio Exhibition back in October, GHXN of Heath (Gloucester), Ltd., was demonstrating much of their well-known kit-built equipment, including this small TV/Rx, which can be put together in about eight hours.

types seem to give poorer results. Glass trimmers are also suitable.

This article is intended to interest experienced VHF experimenters in the construction of a practical design for one of our highest-frequency communication bands. It will be seen from the discussion that the work is mainly mechanical (or, in the vernacular, "tin bashing") and in fact success depends upon the care and accuracy with which this is done. The aid of a competent amateur model maker, with his tools and metal-working equipment, would be of great assistance in this connection.— *Editor*.

DESIGNING A CONSTANT-K FILTER

MATHEMATICS AND CIRCUITRY INVOLVED

G. R. THOMAS (G4AWJ)

A FTER construction of an audio compressor it was desired to shape the audio frequency output not to exceed 2700 Hz. Perusal of filter circuits led to the choice of a constant-k low-pass filter.

A "filter" will pass certain frequencies without loss that is, a band of frequencies in its "pass band" will get through with minimum (ideally, zero) attenuation, while above or below the "pass band" attenuation is finite.

All filters have a common characteristic: They are constructed from purely reactive components, for otherwise the attenuation could never be zero.

By definition, a T or *pi* section "constant-k" is one in which the shunt and series impedances Z1 and Z2 are connected by a relationship $Z1.Z2 = R^2$, where R is a resistance completely independent of frequency. This R is known as the design impedance of the section.

The equation
$$ZoT = \frac{1}{Zo\pi}$$
 connects the characteris-

tic impedances of the T and *pi* section composed of the same shunt and series impedances (see Fig. 1). \mathbf{P}_{2}^{2}

For a constant-k section
$$Zo \pi = \frac{1}{ZoT}$$
, the two im-

pedances $Z_{0\pi}$ and Z_{0T} will be imaginary or real at the same time, so that when Z_{0T} changes from imaginary to real so will $Z_{0\pi}$.

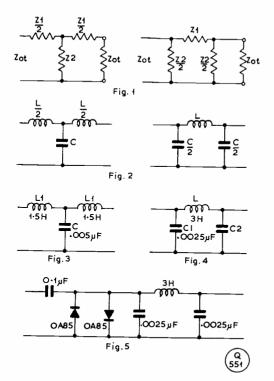
In consequence the two sections will exhibit the same cut-off and pass band frequencies. The two sections T or pi are referred to as prototypes.

The prototype T and pi low-pass filter sections are I

shown in Fig. 2, where Z1 = jwL and $Z2 = \frac{1}{jwC}$

from which $Z1.Z2 = \frac{jwL}{jwC}$ and this results in the equation Z1.Z2 = L/C, consequently the sections are





constant-k and as Z1.Z2 = R², therefore R = $\sqrt{L/C}$. And without proof the cut-off frequency *fc* is given by $fc = I/\pi\sqrt{LC}$.

Given the design impedance R and the cut off frequency fc, the two equations giving these factors in terms of L and C are: $R = \sqrt{L/C}$ and $fc = I/\pi\sqrt{LC}$ from which we derive $L = R/\pi$ fc and $C = I/\pi R$ fc.

It is these latter two equations that give us the value of the components required for the sections.

In this case, the design impedance is 25,000 ohms the cut-off frequency 2,700 Hz.

Therefore, $L = R/\pi fc = 25,000/3.14 \text{ x } 2,700 = 3$ Henry.

 $C = I/\pi Rfc = 10^6/3.14 \times 2500 \times 2700 = 0.005 \ \mu F.$ Thus, the values of the T section are given in Fig. 3 and those for the *pi* section in Fig. 4.

Each section has a cut off frequency of 2700 Hz with a design impedance of 25K, the difference between the two sections being the way the characteristic impedance varies with frequency.

The finalised circuit is shown in Fig. 5. The back-toback diodes eliminate any unwanted audio spikes from passing through to the transmitter stages.

Should greater fall-off at cut-off frequency be desired then the prototype may be followed in tandem by an M-derived filter.

CORRECTION -- CORRECTION

As pointed out by several readers (and noticed at this end when it was too late!), in the article "Linear RF Amplifier for the HF Bands" in the January issue, the reference to the meter should have been to the effect that the multiplying resistor network (p.667 and p.669) is in *series* with the instrument—as someone said of the original error "poor milliammeter."

Also, in the MCC Report in the same issue, the cooperator with G3ZSS on G3CXX, the winning Club, should have been given as G3YRU, and not as stated on p.682.

MOBILE RALLY DATES-SEASON 1974

The following fixtures are notified in reference to Mobile Rallies to be held this year:

May 5: Spalding Tulip-Time Rally, Surfleet, as in previous years. Trade stand bookings as early as possible, to R. Harrison, G3VPR, *QTHR*.

May 12: South Leicestershire Mobile Rally, Hinckley, with trade applications to M. B. Farr, G4CAJ, 23 Water-fall Way, Barwell, Leics.

May 19: Amateur Radio Mobile Society (A.R.M.S.) Rally at R.A.F. Station, Cosford, on the A.41 about eight miles from Wolverhampton. Details from Norman Fitch, G3FPK, *QTHR*.

May 19: Northern Mobile Rally, at a new venue—details later. D. G. Mott, G8BZY, *QTHR*.

May 26: Hull & District A.R.S. event at the East Riding College of Agriculture, near Beverley, Yorkshire, as in previous years. Organiser: L. D. Colley, G3AGX, *QTHR*.

June 30: Upton Mobile Rally, Worcester. Information from B. A. Jones, G8ASO, *QTHR*.

July 7: West of England Mobile Rally at Longleat, Wilts., as in previous years. Details: Brian Croker, G3ULJ, *QTHR*.

July 21: Cornish Club Rally, at venue yet to be arranged. Information from M. C. Locke, G3NKE, *QTHR*.

RTTY CONVENTION

We are asked to say that the third British Amateur Radio Teleprinter Group (BARTG) convention will take place on Saturday, May 18 at the Village Hall, Meopham, Kent, with facilities, attractions and arrangements as last year. Information from the hon. secretary, D. F. Beattie, G3OZF, Mayerin, Churchway, Stone, Aylesbury, Bucks.

SITTING THE R.A.E.?

If you propose taking the next R.A.E., in May, your application should be in *before* the end of *this* month. Your course-instructor will have details, or apply at the office of your local Education Authority, quoting "Subject No. 765, City & Guilds."

For this month's Reader Small Advertisements, see pp. 747-751



A. H. DORMER-G3DAH

Meteor Scatter

RECENT periodic meteor showers seem to have produced some very good results for the devotees of this particular activity.

G8DNK (Bradford) was rightly pleased with his contact with OH5NW in ORA NU13e via the Geminids on December 13. Maximum signal strength was S8 and average S4. There is no omission in the report as quoted-it was done on SSB! As far as is known, this is the first phone contact GW/OH using the scatter mode. Doug also had a partial contact with DC7CW in Berlin; he got RS52 from the latter but could not determine if his report to DC7CW had been received. He had another incomplete contact the following evening. Gear at the Finnish end-and if you don't recognise the callsign it belongs to the president of the Finnish Radio League (SRAL)-was a pair of 4CX250B's to 4 \times 11 elements at 75ft, and in Bradford the Tx ran similar power into a 14 ele. at 65ft. DC7CW has 4CX250B's to a 16-ele. beam.

GW3NJW in Cardiff was also active during the *Germinids* and made it successfully with SM5LE in 55 minutes. The Swede's signals were peaking in excess of 40 dB over noise in 500 Hz on 144.690 MHz. Although no burst longer than two seconds was received, the fact that there were 26 of them during the time (plus 29 "pings") solved the problem. SM5LE was receiving about the same amount of information at his end as Clive was getting in Cardiff, which was gratifying since 'NJW runs only 50 watts to a 6-ele, at 25ft. He just missed it with DL7QY as, although reports were exchanged both ways, he could not copy the essential "R". This particular sked has been going for a total of 20 hours vielding 231 "pings" and 82 bursts, and two very near misses, but, undaunted, they are pressing on until they do make it. Information was exchanged at this time with EA4AO. DM2BYE and OK1BMW, but not enough to qualify for even a near miss, despite a 25-second burst from the DM which included callsigns only. Infuriating for them both! However. '3NJW did make it with EA4AO on January 3. Six hours of test with UT5DL produced only a few 'pings.'

One thing which has come out of all this is that it is possible to get a form of M/S back-scatter and sidescatter, so if the radiant is unsuitable for the direct path, a QSO may still be possible by juggling with antenna GW3NJW was active headings. during the Ouadrantids on January 3 and here the results were spectacular in that, at long last, the contact with DL7OY was completed-and that in so short a time as 38 minutes. He also made it with EA4AO although this took rather longerthree hours and 22 minutes to be precise-but it still looks like a first GW/EA via M/S, although not, perhaps, the first GW/EA OSO by extended tropo. or Oscar VI! It appears that the Quadrantids peaked on January 3 but were dead by the 5th.

GW3ZTH (Bridgend, Glam.) has been involved in M/S working for some time now. His contact on October 21, 1973 with I4BER in Bologna must still be the first GW/I of this type, and was effected via the *Orionids*. Attempts to make it with OK3CDI during the *Leonids* in mid-November were abortive, although HG5AIR was copied at 539 while he was working Johnny Stace, G3CCH. Incidentally, this shower produced one of the longest bursts ever—three minutes! The *Geminids* in mid-December gave contacts with SM5LE and SM5AII. Joe also made good use of the *Quadrantids* on January 4 when the first GW/USSR QSO was made with UT5DL in QRA LI22f in the West Ukraine (QRB about 1,900 km) after eleven previous attempts. Signals were peaking to S7 at times and up to S9 during a QSO with DL7OY in Berlin.

In the hope that this report may have stimulated latent interest in this type of operation, the periodic showers for the next few months which should be productive of results are: April 20/22, Lyrids; May 2/6, Aquarids; and August 10/13, Perseids.

Oscar News

Oscar VI has exceeded its one year planned life, and although it is anticipated that it will continue to function for some months to come, the signals are getting steadily weaker and the restricted times of operation, spasmodic failures and not least the familiarity are making it a less attractive target. There is no doubt, though, that it has been an outstanding achievement in the field of amateur endeavour, and all concerned with its planning, design and operation are much to be congratulated.

The time has now come to make preparations for operations through *Oscar VII* and to that end the information tabulated here should help. Be it noted that there is still no firm date for launch, but it should take place early in the year.

Repeaters: Two linear repeaters are to be carried with specification as follows:—

No. 1 Input passband, 432·125–432·175 MHz Output band, 145·975–145·925 MHz Power output, 14 watts p.e.p. (or 3·75 watts) Antennae, circular polarisation Downlink passband Inverted Telemetry Beacon On 145·980 MHz—200 mW output Uplink power req'd. 300–400 watts e.r.p. No. 2 Input passband, 145·85–145·95 MHz Output passband, 29·40–29·50 MHz Power output, 2 watts p.e.p. Uplink antenna Circular polarisation Downlink passband Not inverted Telemetry beacon On 29·50 MHz Uplink power reg'd.

80-100 watts e.r.p. No repeaters will be working on the day of launch although the 70 cm. beacon will operate to carry telemetry information. Only after thermal and electrical stability have been confirmed will normal operation become possible.

Beacons:

No. 1 Thus
No. 1 Frequency,
435·1 MHz
Power output,
0.4 watts
Modulation.
FSK with 850 Hz shift
Does not operate during periods
when the 70cm/2m. repeater is in
use. Doppler shift will be of the
order of \pm 10 kHz.
No. 2 Frequency,
2,304·1 MHz
Power output,
0.1 watts
Control,
By command
Identification.
CW "HI" followed by 30
second dash

Teletype and CW encoders are carried together with "Codestore" as per Oscar VI. Doppler shift ± 55 kHz. (It should be quite an exercise tracking this beacon with a 4ft. dish having a 5° aperture!)

Power supplies: The primary power source consists of eight solar-cell arrays yielding 2.2 amps at 6.4 volts subsequently transformed into a +14 volt supply. Nickel-cadmium batteries supply back-up power when the cells are not illuminated.

Operating Modes: Four modes of operation are envisaged:—(A) 2m.-10m. repeater; (B) 70 cm.-2m. repeater, high power; (C) 70 cm.-2m. repeater, low power; (D) Recharge.

Normal operation will alternate between modes (A) and (B), an

THREE BAND ANNUAL VHF TABLE

Final Placings at December 31, 1973

	FOUR	METRES	TWO	ETDEC			
Station	Counties	Countries	Counties	1ETRES Countries	70 CENT	METRES Countries	TOTAL Points
G3NHE	46	6	76	15	45	9	107
G3ZMD	59	6	69	13	43	9 7	197 196
GD2HDZ	41	5	78	10	34	7	196
G3DAH	49	5	58	15	33	8	168
G4BMM	39	3	58	13	35	7	155
G30HH	59	6	57	10	9	2	143
G3FIJ	43	4	52	9	27	7	143
G4BEL	23	2	60	11	30	6	132
G2AXI	48	5	46	8	20	3	132
G8FUI	_		78	11	28	4	121
G8EOP	_	—	64	10	31	6	111
G8GNE		_	65	12	18	7	102
G4ASR	28	2	58	10			98
G8BXX	l —		62	12	19	2	95
GW8FOL			83	12			95
G8FMK		<u> </u>	45	9	34	5	93
GW8FKB	_		82	11			93
G8DNK		_	76	13	_		89
G8ECK		_	67	13	6	1	87
G3XJS	9	1	35	8	23	6	82
GW3ZTH		_	66	14		_	80
G3BW	_	_	71	9			80
G3XDY		—	68	11	—	_	79
G8FQE		<u> </u>	61	13			74
G8CKZ		<u> </u>	60	14			74
G8CKY			53	10	7	2	72
G8BKR	—		42	5	20	2	69
GW8DUP			59	9		_	68
G8GPR		_	60	7	—	_	67
GM3ZVB	9	1	46	8			64
G8FWB		—	53	11	_	_	64
G8HET	_	-	50	12		_	62
G4AEQ	_		36	4	17	3	60
GI8EWM	_		49	7			56
G8ATY		-	43	7	2	1	53
GW8BXQ			45	8			53
G3SMU GW8EHK	18	3	10	2	16	3	52
GW0ERK G8FPK			44	8	—		52
G4AJE		-	44	6		-	50
G4AJE G4BKG		_	38	8	1	1	48
G4BKG G8CBU			40	7			47
G&CBU GW3CBY	7	2	36	3	7	1	47
G8DGR		2	21	5 2	5	2	42
GW4BXE			32 35		6	1	41
G8COG			35 28	6 3	5		41
G8EMS			28 27	3 7	5 2	1 1	37
G8DOT			27	8	2	1	37
G8HRJ	_		32	3		_	35
G8GXE			32	5	_	_	35 35
G8GNC	_		28	2			35 30
G8GBV		_	19	3	5	1	30 28
G4AEZ	-		23	5			28 28
G4BOW			23	3			28 27
G8GJB			23	3	_		26
GD4BJL	4	3	13	5		_	25
G4CMV			19	3	2	1	23 25
G8FUL			23	2			23 25
G8ECU		_	19	2		_	23
G3EKP	8	3	4	2	2	2	21
G3WHK	_		17	3	_		20
GW8CMA			14	3		_	17
				-			

internal timer in the spacecraft generating a pulse every 24 hours which operates switching between modes so that each repeater will be operational on alternate days.

Power supplies are monitored, and if the battery charge drops below a predetermined value, the device will switch to mode (C). Any further reduction in the charging rate will initiate operation in mode (D) with both repeaters off and the beacons switchable by ground command to allow telemetry to be received. Ground control have an override on any of these operations.

Orbit and Tracking Data

The sun-synchronous orbit will be almost identical to that of Oscar VI. so the same tracking procedures will be suitable. Orbit times are being arranged so that they interpolate with those of Oscar VI, thus giving some five or six passes every two hours or so during the life of the earlier satellite.

These preliminary data will be amplified and orbital predictions published once the satellite is fully operational.

And let's hope that such an apparently complicated package is going to perform as advertisedgood luck to all who try with Oscar VII!

Reacons

Service from several of the U.K. beacons has been interrupted for various reasons recently. GB3VHF is due to move to 144.15 MHz on February 1 when the new Band Plan comes into official being and is being prepared for that event. GB3DM has been off but is now up again on 2m. but not, as far as can be learned, is it in regular operation on 70 cm. In any case, although the kever has been modified to control on both frequencies, they have to be modified for the low end of both bands.

On Four we have no beacon at present-GB3SX has been off for months and no firm date can be given for its return to regular GB3SU went off functioning. around the start of the present fuel crisis and is still silent. This must be the first time it has not been there since it was inauguarated.

Although under the new Band Plan many beacons will have to change frequency (at least the high power ones will), a list of beacons on the VHF bands is published herewith and amendments to it will be promulgated as the occasion arises. The list is correct to December 31, 1973 and is likely to remain so for some time since the changeover to new frequencies throughout Region I is likely to be a lengthy process.

VHFCC Awards

Award No. 203 goes to John Ouarmby, G3XDY of Grimsby, in respect of contacts made on 2m. from his old QTH in Cleethorpes, which he left in August last year. Judging by the strength of his signal in Herne Bay these days, the new location must be pretty good. For most of the contacts, the Tx was based on the "DJ9ZR driver board" followed by a pair of 4CX250Bs. The converter fed a home-built, solid-state, fully tunable IF strip. The antenna was a 10-ele, beam at 28ft. and the OTH at 10 (ten!) feet a.s.l. In spite of this height restriction, take-off was good in all directions except to the South West, where the Lincolnshire Wolds obstructed the view somewhat. Operating hours have been restricted during term (at Manchester University), but John has managed to get a bit of time in on 2m. and expects to have SSB on 70 cm. going shortly.

G8FVI. Chris Reeves (London) gains Award No. 204 for two metres. He was first licensed in February. 1972 and runs a Pye base station Tx with 15 watts input to an 8-ele. Yagi at 19ft. The Rx is a Mosfet converter to an HRO. The 80ft. a.s.l. site has a good take-off in all directions except to the North.

In Ludgershall, near Andover, Dennis Russell operates on 2m, and gains Award No. 205. He was first licensed as G8FKZ in October. 1971 but did not get on the air until February of the following year when he acquired a Heathkit HW-30. The original antenna was a 6-ele. Yagi which has been replaced recently by a 9-ele. job at 32ft. a.g.l. Receivers have changed a bit over the period but the present set-up is a Mosfet converter into a B.34 tuning 14-16 MHz. A new Tx is also nearly

L	ist	of	Two-	Metre	Beacons
---	-----	----	------	-------	---------

List of Two-Metre Beacons				
Callsign	MHz	QRA/Q	тн	
OE5THL	144.000	HI52	Linz	
DLØDE	144.002	GI15	Deggendorf	
F3THF	144.007	YI13d	Lannion	
SP6VHF	144.010	KK10a	Kielcke	
DLØRG	144.100	DKØ4	Niederhausen	
ZB2VHF	144.130	Gibralt	ar	
GB3CTC	144.130	XK 55	Redruth	
OE7IB/7	144.150	FH57	Innsbrück	
GB3GW	144-250	YL21	Swansea	
JX3NM	144.297	Jan Me	eyen Island	
GB3VHF	144.500	AL52	Wrotham	
OK1KCU/1	144.675	GK29j	Bournack	
OH8VHF	144.800	MZ78	Oulu	
OK3VHF	144.900	?		
OH6VHF	144.900	KW59f	•	
OH3VHF	144-929		Ylojaru	
SM4UKV	145-004	Gryhyt	tar	
DM2AKD	145-068	GM58	Königswüs-	
			terhausen	
LA1VHF	145.150	ET13c	Gaustatoppen	
LA2VHF	145.200	FX42e	Trondheim	
LA3VHF	145-250	IC48d	Harstad	
OY3VHF	145-260	WV16	Torhaven	
LA4VHF	145-300	CU47c	Bergen	
ON5JP	145.500	Dinant		
DLØSG	145.900	GI13	Straubing	
GB3ANG	145.950	YQ36	Dundee	
OE3XXA	145-950	II51	Vienna	
PAØPKN	145.950	CM63h	L	
PAØDSW	145.955	Worme	r	
SK1VHF	145.955	Gotlan	d	
OK1VR/1	145-960	Zaly		
SK4MPI	145-960	HU29	Falun	
F7THF	145-960	DH15g	Nr. Belfort	
DLØPR	145-971	EO38	Garding	
DLØSGA	145-973	GJ76b		
GB3DM	145.975	Durhar	n	
OZ7IGY	145-979	GP23e	Copenhagen	
DLØER	145-980	DL45d	Essen	
DLØIC	145.985	?		
HB9HB	145-985	DH66f	Chasseral	
YUIVHF	145-990	JD29g		
OY7VHF	145-990	Faroes		
GB3GI	145-990	WO13	Strabane	
GB3LER	145-995	ZU64	Shetlands	
GB3GM	145-995	YS33	Thurso	
SK2VHF	145-995	Umeo		
OE5ITL	145-998	HI52	Linz	
YU2VHF	146.000	HF28j		

List of 70-Centimetre Beacons

Callsign	MHz	QRA/QTH
DLØSZ	432.008	FI68 Straubing
OZ7IGY	432·018	GP23e
DJ2LF	432·020	DL35h Dortmund
SP7UHF	432.030	KK10a
OK1KCU/1	432.034	GK29j Bournack
PAØVD	432·125	? Not in operation
DL1XV	433.000	GH25 Bad
		Reichenhall
DLØNFA	433 450	FJ47a Moritzberg
GB3GEC	433-450	Not in operation
DL7HGA	433-485	GM47g Berlin
GB3SC	433.500	Sutton Coldfield
PAØDSW	433.800	Wormer

Callsign 9H1MB ZB2VHF TF3VHF GB3GM EI4RF GB3SU	70.26 70.264 70.275 70.305 70.325 70.695	Gibraltar Iceland Thurso Mullaghmore, Cork Sheffield
GB3SU GB3SX		Sheffield Crowborough, Sussex

complete and this will give about 20 watts of phase mod. out on Two and will also serve to drive a varactor tripler to 70 cm. Dennis is equipped for A/TV reception and is planning for SSB. Although the postal address of the QTH is Hants., the station is, in fact, in Wiltshire.

VHF Three-Band Annual Results

Congratulations to Martin Dann, G3NHE of Sheffield, who scored nearly a double century to lead in the Three-Band Annual Tables. His score of 197, pipping by one point only that of G3ZMD, is the best we have had in the Tables since they were re-started, and it is gratifying that the total number of entries should also be a record.

Thanks to all those who have supported this feature during the year and helped to make it a success. We hope you will continue to do so. The new Tables start immediately and run from January 1 to December 31, 1974 and will include this year a separate Table for 23 centimetres. Claims should be sent as usual each month to "VHF Bands," SHORT WAVE MAGAZINE, BUCKINGHAM, MK18 IRQ.

Contests

Results: The October UHF/SHF contest produced a goodly number of entries. Winner of both the 432 MHz and 1296 MHz (Fixed) sections was G4BEL. Then G3LTF/A carried off the 432 MHz and the 1296 MHz (Portable) events while G4ARD led the 13 cm. section and G3WDG the 3 cm. entry. It looks as if this is going to be a popular annual contest.

Reports: The Four-Metre Cumulative on January 6 was the last in the series which has suffered much from poor propagation conditions. Even though the amount of DX worked must have been miniscule, these contests do ensure some increase in activity on this very underpopulated band, and are more than welcome for that reason alone.

Forthcoming Events: February 3, 144 MHz Fixed station CW. March 2/3, 144 MHz Open and SWL; March 30/31, 432 MHz Open.

Scottish News

There appears to be a growing interest in 23 cm. operation in Scotland, perhaps surprisingly, as the terrain must be a bit difficult in many cases in view of the more basic line-of-sight requirement. However, GM3VBB (Balerno) and GM4BHA on Corstorphine Hill are in regular contact on the band.

GM8BKE of Bearsden is now up on 70 cm. with SSB and ploughing a bit of a lonely furrow, one understands. Still in the Glasgow area, one wonders what happened to the expedition organised by GM8HBU for the West of Scotland Club which should have taken place in November last. Nothing has been heard of anyone contacting them, so perhaps it never did get off the ground?

On the 2m. front, GM8IAP (Cellardyke, Fife) is radiating a fine signal and seems to have a pretty good OTH, as he is working down into England fairly regularly in spite of the poorish propagation conditions of late. GM4CLH seems to have overcome his modulation problems and is back on the air although GM8HXM of Prestonpans is, unfortunately, off it due to TVI problems of an unusual and most unwelcome kind GM8EKF of Edinburgh has completed the mods, to his Vanguard (T) which is now fully tunable and gives some 17 watts output. Several of his close neighbours are agog to hear his new FM Tx Mk. III.

Welsh News

GW8FOL (Anglesey) found conditions good for the 144 MHz fixed station contest in December and mentions particularly that GI3WTG, GI3KXV, GI8EWM and GI8HXX were all active—callsigns for some of us to note! Hc also points out that the number of stations using a /A callsign during fixed station contests is increasing. This practice is per-

VHF Century Club Members

70 Centimetres

Cer	t.	Date
No.	Station	Issued
1	G3DAH Herne Bay, Kent	15/4/68
2	G8AAZ London, S.W.19	16/8/68
3	G8AEJ London, S.E.20	8/11/68
4	G8AWO Welwyn Garden City	14/1/69
5	G8AUE Ambergate, Derby	14/1/69
6	G8ARM London, S.E.3.	13/4/69
7	G8AYN Dartford, Kent	1/10/69
8	G3MCS Aylesbury, Bucks.	13/10/69
9	G8ART Learnington Spa, Wark	s 20/3/70
10	G8BYV Dereham, Norfolk	19/10/70
11	G8APZ Hounslow, Middx.	7/7/71
12	G3UBX Wolverhampton, Staffs.	10/11/71
13	G8ABP Paignton, Devon	31/12/71
14	G8CKX Ambergate, Derby	31/12/71
15	G8CIT Hampton, Middx.	6/11/72
16	G8EOP Dewsbury, Yorks.	1/2/73

Four Metres

Cer	t.	Date
No.	Station	Issued
1	G3IMV Bletchley, Bucks.	6/11/68
2	G3EKP Blackburn, Lancs.	6 /11/68
3	G3UUT Acomb, Yorks.	7/2/69
4	G3FDW Retford, Notts.	30/12/69
5	G3VSA Manchester, Lancs.	9/11/70
6	GC3OBM Guernsey, C.I.	7/10/71
7	G3HBG Godstone, Surrey	30/10/71

NOTE: There are more than 200 VHFCC's in issue for the Two-Metre band.

mitted under the general rules for VHF Contests if the equipment is permanently installed at the /A location. Where it is moved there specifically for a contest, the correct procedure is to make an entry for the /P section of the event, where there is one. While admitting the accuracy GW8FOL's comment, one of assumes that contestants are aware of this limitation, and hope that the rule is not being "bent" to give an unfair advantage. (There are always those who will read any Contest rules to find the loopholes-we have had it for years in connection with MCC!-Editor).

GW8FKB, also in Anglesey, has had antenna trouble which has kept him off the air since September until recently, when he managed to get a 9-ele. up at 15ft. and knock off a few Oscar VI contacts.

From Pembrokeshire, GW8BXQ says there are now no fewer than eight stations equipped for 2m. SSB in that county. He runs a "Liner 2" himself, and his plans for 1974 include a 4CX250B linear to go with it and some 70 cm. SSB. He, with others, regrets that the repeaters planned for 2m. do not include any linear models. 'Tis a pity!

Down in Swansca, GW8DUP has fixed up crossed, 10-ele. Yagis and would like to hear from anyone interested in doing some circular polarisation tests. He is *QTHR*.

Special Activities

GW4BLE advises that the QSL cards for the Blackwood Society's expedition to GW in August last year(!) have now arrived from the printers and are being distributed through bureaux. If you are missing confirmation of a QSO with GW6GW, hang about a bit as it is probably on the way—they apologise for the delay. Oh, well, for some it mightn't matter. The Blackwood boys have a tape/slide lecture of the expedition which is available on loan for Club use.

Grafton Radio Society run their usual 144 MHz contest on February 16. Full details from G3ZKE, QTHR. An interesting aspect of this particular event is that a special prize is being offered for the highest score from any station first licensed within the previous six months. Certainly an idea to attract the newcomer who often hesitates to enter contests.

The next meeting of the South East UHF/VHF Group is scheduled for March 1 and will be held as usual in the Electronics Building, University of Kent.

Tom Douglas, G3BA, is trying to organise a couple of "chain gangs" on 70 cm. SSB. The first one is nearly complete and comprises G8AGU. GW3ZTH. G4BBR. G3BA, G3ZYC, G3EHM, G3KMS and G8EPG. ORG is 432.15 MHz as the working channel with 10 kHz increment/decrement as required to suit the traffic. As a quick check with a map will reveal, the chain runs from Devon to Sheffield, that is from SW to NE. It is proposed that the second chain should run from Herne Bay/ Margate up through London, the Midlands and Cumberland to finish in the Isle of Man. Activation is 2200-2300 clock each evening since most people can get on at that sort of time on some occasion during the week. The first^{*}half-hour would be devoted to contacts from SW to NE and the second from SE to NW. Listened to, a regularly active net such as this can be a useful pointer to propagation and what's on—in fact it could stimulate activity. If you are interested in joining in, get in touch with G3BA, QTHR.

And with the goggle-box shutting off at 10.30 p.m., why not put in an hour on the air before bed-time?

General News

George Sassoon, G3JZK (Warminster) is still plugging away at Oscar VI and to date has made 154 QSO's in 26 countries, but is finding things a bit more difficult now use is restricted to Southbound passes only. He managed to make it with W8DX in Detroit at 3,192 miles, resulting in the receipt of an airmail QSL card, two IRC's and a peppermint-flavoured s.a.e. to boot! He would be interested in hearing from anyone who would like to have a go at M/S work.

G3NHE is one of the many who lost their antennae during the recent gales. He is now there again on all the VHF bands but is reduced to using smaller beams at reduced heights.

Several readers have commented upon, and your scribe also logged, a high level of "white noise" over the band for much of the day during the 144 MHz contest of December 9. G3OHH (Mow Cop) found that it peaked up to the Southeast. Any clues? 'OHH also reports an encouraging increase in 4m. activity after 10.30 p.m. and the TV closedown. G4CAZ, 14 km. East of Leicester, is getting out very well on that Band with his 6 watts to a twoelement indoor beam.

G3XDY now has all his VHF antennae up at the new QTH near Grimsby and expects to be operational on 70 cm. SSB shortly. G8GXE has completed the rebuild of his "Cambridge" Rx (it is now fitted with BFY90 RF stages and 40600 mixer) and has finished the construction of a 70 cm. varactor and converter, thus stepping up the level of activity around the Stoke Poges area. G3FPK (Purley) is also back on 2m. after a protracted break which included the daunting task of decorating the shack anew. TWO-METRE ANNUAL TABLE

inal Placings at December 31, 1973

Final Placings at December 31, 1973			
Station	Counties	Countries	Total
GW8FOL	83	12	95
GW8FKB	82 76	11	93
G3NHE G8DNK	76 76	15 13	91 89
G8FUI	78	11	89
GD2HDZ	78	10	88
G3ZMD	69	13	82
G8ECK	67	13 13	80
GW3ZTH	66	14	80
G3BW G3XDY	71 68	9 11	80
G8GNE	65	12	79 77
G8EOP	64	10	74
G8BXX	62	12 13	74
G8FOE	61	13	74
G8CKZ	60	14	74
G3DAH G4BEL	58 60	15	73 71
G4BMM	58	13	71
GW8DUP	59	19	68
G4ASR	58	10	68
G3OHH	57	10	67
G8GPR	60	.7	67
G8FWB G8CKY	53 53	11 10	64 63
G8HET	50	12	62
G3FIJ	52	'5	61
GI8EWM	49	7	56
G2AXI	46	8	54
G8FMK GM3ZVB	45 46	9	54 54
GW8BXQ	46	12 9 7 8 9 8 8 8 8 7	53
GW8EHK	44	8	52
G8ATY	43	7	50
G3FPK	44	6 7 5 8 8	50
G4BKG	40	7	47
G8BKR G4AJE	42	2	47 46
G3XJS	38 35 36 36 27	8	40
GW4BXE	35	6	41
G4AEQ	36	4	40
G8CBU	36	3	39
G8DOT	32	8	35
G8HRJ G8GXE	30	5	35 35
GEDGR	30 32 27	2	34 34 31
G8EMS	27	7	34
G8COG	28	3	31
G8GNC	28	2	30
G4AEZ G4BOW	23	2	28 27
GW3CBY	24 21 23	5	26
G8GJB	23	ž	26
G8FUL	23	2	25
G8GBV	19	3	22 22
G4CMV	19	5	22
G8ECU G3WHK	19 17	2	20
GD4BJL	13	5	18
GW8CMA GW8CGH	14	3	18 17
GW8CGH	14 12 10	3	15
G3SMU	10 4	4 3 8 3 5 2 7 3 2 5 3 5 3 2 3 3 2 3 5 3 3 2 2	12 6
G3EKP	4	4	0

FOUR-METRE ANNUAL TABLE

Final placings at December 31, 1973

		•	
Station	Counties	Countries	Total
G3ZMD	59	6	65
G3OHH	59	6	65
G3DAH	49	5	54
G2AXI	48	6 5 5 6	53
G3NHE	46	6	52
G 3FIJ	43	4 5 2 2 3 3	47
GD2HDZ	41	5	46
G4BMM	39	3	42
G4ASR	28	2	30
G4BEL	23	2	25
G3SMU	18	3	21
G3EKP	8		11
GM3ZVB	9	1	10
G3XJS	9	1	10
GW3CBY	7	23	9
GD4BJL	4	3	7

70-CENTIMETRE ANNUAL TABLE

Final Placings at December 31, 1973

		,	
Station	Counties	Countries	Total
G3NHE	45	9	54
G3ZMD	42	7	49
G4BMM	35	7	42
G3DAH	33	8	41
GD2HDZ	34 34	7	41
G8FMK	34	5	39
G8EOP	31	6	37
G4BEL	30	6	36
G3FIJ	27	7	34
G8FUI	31 30 27 28 23 18	4	41 39 37 36 34 29 25 23 22 21 20
G3XJS	23	6	29
G8GNE	18	7	25
G2AXI	20 20	3	23
G8BKR	20	2	22
G8BXX	19	2	21
G4AEQ	17	3	20
G3SMŬ	16 7 7	3	19
G8CKY	7	2	9
G8CBU	7	1	8
G8ECK	6	1	7
GW3CBY	5	2	7
G8DGR	6	1	9 8 7 7 7 6
G8COG	5	1	6
G8GBV	5	1	6
G8EKP	2	2	4
G8ATY	2	1	3
G8EMS	6 5 5 2 2 2 2 2 1	9778756674673223321121 11 2111	4 3 3 2
G4CMV	2	1	3
G4AJE	1	1	2

He is contemplating 2m. SSB using the Hallicrafters HT-46 as the prime mover. (Couldn't do better—one of the nicest bits of gear of its type that there is.—*Editor*).

This is the crew, funny hats and all, said to be going to activate GB3RUT in Rutland for the couple of days at March-end before that little county becomes extinct on April 1 by absorption into the new Local Govt, area. In this picture are G4ALN, G4CAF, G8FJG, G8GGU, G8DPB and G8HGN. They plan to work all bands and all modes, details as given p.680, January "VHF Bands." Lowe Electronics: They propose to handle the realignment of "Liner 2" equipments to make them compatible with the new VHF Band Plan and an area and time basis as follows: North-West and Midlands during March or July: South Midlands and Home Counties, April or August: West Country, May or September: Rest of the Country, June or October. If these periods are inconvenient, you can bring, or send, your "Liner 2" at any time after October. notifying the firm first. There is a while-you-wait service for those with the time to spare. The charge for the modifications, which include realignment and new xtal and dial. is £4.40-and well worth it, one would have thought, to have had all the spurons reduced to minimum and the set brought up-to-date.

A number of letters have been received with comments on the new Band Plan, as published here in December-January. So far, we have heard only from anti's. If you are for it (or against) let us know what you think. Thanks for opinions already expressed. They are being held till we get many more, to permit a more accurate assessment of the situation to be made.

Finally, a slight correction: The discoverer of the *Kohoutek Comet* is in fact a Czech working at a German observatory at Hamburg—so that puts that right! But how can all those experts who predicted that this Comet would be the sight of the century have been so wrong? And how is it that they have not come forward to give us a credible explanation of the discrepancy between fact and prediction?

73 de G3DAH

PLEASE NOTE!

It is not possible to give forward deadlines for any of the regular features—except to say that they are **immediate** for whatever "next issue" we may be able to produce.

As this is being written, it is impracticable to set finite dates either for deadlines or for publication. This is because of the general disruption of work—office darkness, mail delays, short-time operation on the production side and the general business difficulties prevailing towards the end of January.— *Editor*.



THE MONTH WITH THE CLUBS

By "Club Secretary"

(Deadline for March issue: Immediate!)

Address all reports for this feature to "Club Secretary", Short Wave Magazine, Buckingham, MK18 1RQ

I seems opportune, with the first "Clubs" piece for 1974, to set out for the benefit of those interested, and particularly Club scribes, the way we go about putting the piece together.

Basically, there is far more material to embody than we have space fully to take in. Thus, a proportion of all the reports must form the basis of the "Short Notices" panel, care being taken to ensure that normally a Club has not figured in "Short Notices" during the previous three months. Thus a regularly reporting group can expect to be cut out of the narrative to appear in the Panel at intervals of not more than four months or less than four months. However, some months see a heavier clip than others, and when we get a low intake of Club reports, then fewer, or even none at all, are put into the Short Notices. In addition, where a particular Club has a change of venue, or a special item which needs stressing, then it is taken into the main body rather than relegated to a short notice which would not be enough to alert members to the special item, change of Hq. address, or whatever. In other words, we do our best to give all concerned coverage within the space limits. In addition, since we always seem to receive a few letters after the deadline, any such are added to the following month's mail clip-so if you write a letter with details of your Club, which misses the deadline and so does not appear in the piece expected, it will be certainly found in the following month's piece, or in Short Notices.

So now you know!

Westerners

Cornish come first here, and we note that they have Hq. at the SWEB Clubroom, Pool, Camborne, where they may be found on February 7; part of the entertainment for the members will be a talk by G4BHC on Speech Compression, and the second half is down to G8HTE, to talk about DX Reception.

At **Plymouth** they have a newly-decorated clubroom in which to foregather, at Virginia House, Bretonside, Plymouth. We understand the February 5 date to be a visit to the Texas Instruments factory; but anyway, we can say that they regularly get together on the first and third Tuesday of each month, starting at 7.30 p.m. Every Thursday sees the radio-minded population of the Yeovil area heading for the group Hq. at 31 The Park, Yeovil. More details can be obtained from G3NOF, as in the Panel opposite.

Blackwood have a room at the Community College, Oakdale, Mon., where they can be found on Friday evenings. This crowd are quite contest-minded, and have put in an entry for the *CO WW Contest*, among others.

At Torbay, the gang enjoyed their Christmas party, shared with Plymouth and Exeter. They are next to be found on February 23, for a lecture on Printed Circuits, at Bath Lane, rear of 94 Belgrave Road, Torquay, where they have their Ha.

Southern

There are not many groups who would think of "Members Problems" as the subject for an evening's entertainment, but this is being done—not, if memory serves, for the first time—at Acton, Brentford & Chiswick on February 19. The venue, as usual is at the Chiswick Trades and Social Club, 66 High Road.

The latest issue of the **Chiltern** club newsletter carries the dates of meetings on to January 23, which is the AGM; thus for the February dates and programme we must refer you to the secretary, G2DRT—see Panel. The Hq. is at the Ernest Turner works in Totteridge Avenue, High Wycombe, the factory car-park, entered from Gordon Road, being available for use by those attending; there is a footpath connecting to Totteridge Avenue.

Echelford meet on the second Monday and the last Thursday of each month, at St. Martins Court, Kingston Crescent, Ashford, Middx.; the February 11 date is a surplus equipment sale. This group have no less than three licensed YL members, the latest being G4CQO.

Weekly meetings are the thing at **Dunstable Downs** where Chews House, 77 High Street South, Dunstable, is the Hq. February 8 and 22 are "Between Weeks," while on 15th there is the Annual General Meeting, and on March 1 a Garex Sale.

February 19 sees a Constructional Contest at **Sutton** & **Cheam**, at the Library, Cheam—please bring along a bit of gear to enter the contest, and a bit of blanket or

similar material to ensure table tops are not scratched by your latest masterpiece.

A change of name falls to be recorded next. The group which is usually known as "North Bucks." has now decided to call itself Milton Keynes. You can meet them on February 11, at Wolverton Youth Club.

We have two month's issues of Mid-Sussex Matters to hand, but neither tells us what is happening at Mid-Sussex in February, at Marle Place, Leylands Road, Burgess Hill, the club Hq. We must, therefore, refer you to G3RXJ, as Panel below.

Now to Colchester where the lads are currently getting together each week at the Army Amenities Centre, Reed Hall Avenue, but it is understood they are actively on the lookout for a more suitable place.

There are two meetings of the Cray Valley crowd each month, the dates in question being February 7 and Thursday, February 21: at the first G3BZG will talk on

"Amateur Topics" and there is a Surplus Sale down for the latter one.

A special speaker is lined up at Mid-Herts, on February 14, in the person of G3GGK, who will be talking about "The History of VHF Mobile Radio." This should be an interesting one: go to Welwyn Civic Centre, Prospect Place, Old Welwyn, for this one-note it is Old Welwyn and not the Garden City.

Grafton next, with Hg. at Holloway Institute, Archway Annexe, Highgate Hill, on Fridays. Open nights are down for February 1 and 15, the latter also being a committee session: on February 8, T. H. Mallett will be talking about Air Traffic Control, and on 22nd G8EEI takes Industrial RF Heating as his subject.

There is an element of doubt about the dates for the meetings, at Westgate Hall, Canterbury, of the East Kent group, although we know that G3VJF will be doing his stint, talking about "FM Gimmickry." If

Names and Addresses of Club Secretaries reporting in this issue :

ACTON, BRENTFORD & CHISWICK: W. G. Dyer, G3GEH, ACTON, BRENTFORD & CHISWICK: W. G. Dyer, G3GEH, 188 Gunnersbury Avenue, Acton, London, W3-8LB.
A.R.M.S.: N. A. S. Fitch, G3FPK, 40 Eskdale Gardens, Purley, Surrey, CR2-IEZ.
BARKING: R. E. Clark, G8BXC, 62 Waltham Road, Woodford Bridge, Essex, IG8-8DN.
B.A.R.T.G.: D. Beattie, G3OZF, Mayerin, Churchway, Stone, Aylesbury, Bucks.
BEDFORD: G. E. Parker, 12 Dawlish Drive, Bedford, MK40-13BR

- 3BB
- BLJORD. O. E. Parker, T. Damisti Diric, Denord, Mitters 3BB.
 BLACK WOOD: R. B. Davies, GW3KYA, 16 Vancouver Drive, Penmain, Blackwood, Mon., NP2-0UQ.
 BRISTOL: P. Gaskell, G4BZZ, 50 Champion Road, Kingswood, Bristol, B\$15-45X.
 BRITISH RAIL: L. C. Carter, G3ILC, 35 Barnfield Road, Kingston-on-Thames, KT2-5RH.
 CARLISLE: C. A. Goddard, G8DVD, 21 Green Croft, Brampton, Cumberland, CA8-1AX.
 CHILTERN: F. S. G. Rose, G2DRT, 84 Cock Lane, High Wycombe, Bucks. (Penn 4240.)
 COLCHESTER: E. Jacobs, 26 Pondfield Road, Colchester.
 CORNISH: H. Webster, G3XTF, Crandale, Gillyfields, Redruth (6905), Cornwall.

- (6903), Cornwall. COVENTRY: G. A. Whenham, G3TFA, Lavernock, 33 Chapel Street, Bishops Itchington, Warwickshire. CRAY VALLEY: P. F. Vella, G3WVP, 78 Hurst Road, Sidcup,
- Kent

- Kent. CRYSTAL PALACE: G. M. C. Stone, G3FZL, 11 Liphook Crescent, London, SE23-3BN. (01-699 6940.) DARTFORD HEATH D/F: Mrs. M. Worbey, G3XVC, 13 Havelock Road, Dartford (22889), Kent. DERBY: F. C. Ward, G2CVV, 5 Uplands Avenue, Littleover, Derby (21931), DE3-7GE. DUNSTABLE DOWNS: C. G. Powell, G8BPK, 1 Wenwell Close, Buckland Wharf, Aston Clinton, Aylesbury (630600), Bucks.
- Bucks EAST KENT: M. Dennison, G3XDV, 36 St. Andrews Road,

- EAST KENT: M. Dennison, G3XDV, 36 St. Andrews Road, Deal, Kent, CT14-6AT.
 ECHELFORD: V. W. Higgs, G3VWJ, 205 Commercial Road, Staines (57021), Middx, TW18-2QT.
 EDGWARE: A. J. Masson, G3PSP, 62 Coldharbour Lane, Bushey, Herts., WD2-3NY. (01-950 6827.)
 GLENROTHES: A. Givens, GM3YOR, 41 Veronica Crescent, Kirkcaldy, Fife, KY1-2LH.
 GRAFTON: H. du V. Ashcroft, G8AYU, 86 Avondale Avenue, Finchley, London, N.12.
 HARROW: L. Light, G3KDL, 22 Chippenham Avenue, Wembley, Middx. (01-902 2570.)
 HERFFORD: S. Jesson, G4CNY, 181 Kings Acre Road, Hereford.
- HERFORD', S. JESSOI, O4CNY, 161 Kings Acre Road, HERFORD.
 HINCKLEY: M. Farr, G4CAJ, 23 Waterfall Way, Barwell, Leics., LE9-8EH.
 KINGSTON: R. S. Babbs, G3GVU, 28 Grove Lane, Kingston-on-Thames. (01-546 2801.)

- MAIDSTONE YMCA: C. L. Turner, G3VTT, 40 Egremont Road, Bearsted, Nr. Maidstone, Kent.
 MELTON MOWBRAY: R. Winters, G3NVK, 32 Redwood Avenue, Melton Mowbray (3369), Leics., LE13-1TZ.
 MEXBOROUGH: N. Jenkinson, G8FUV, 6 Makin Street, Mexborough, Yorks.
 MID-HERTS: A. Marshall, G8BUR, 33 Brookbridge Lane, Datchworth, Herts. (Knebworth 2229.)
 MID-LANARK: D. H. Plumridge, GM3KMG, 7 Waterside Gardens, Hamilton (28759), Lanarks., ML3-7PY.
 MID-SUSSEX: E. J. Letts, G3RXJ, 87 Meadow Lane, Burgess Hill (3552).
- MID-SUSSEX: E. J. Letts, USKAJ, of Meadow Lane, European Hill (3552), Sussex.
 MILTON KEYNES: R. S. King, G8CHK, 7 Brackley Road, Towcester, Northants.
 NORTH KENT: R. Wells, G4ARQ, 12 Bullbank Road,

- 1 owcester, Normants.
 NORTH KENT: R. Wells, G4ARQ, 12 Bullbank Road, Belvedere, Kent.
 NOTTINGHAM: S. F. Claringburn, 49 Fernleigh Avenue, Westdale Lane, Nottingham, NG3-6FN.
 PLYMOUTH: C. Mitchell, G3UVS, Kechil Rumah, Green Lane, Yelverton (2986), Devon, PL20-6BW.
 R.A.I.B.C.: Mrs. F. Woolley, G3LWY, Woodclose, Penselwood, Wincanton, Somerset, BA9-8LT.
 READING: R. Sterry, G4BLT, Watergate House, Bethesda Street, Upper Basildon, Reading, Berks., RG8-8NT.
 R.A.F.: F/Lt. V. J. Ludlow, G3JLZ, Amateur Radio Society, Hq., R.A.F. Locking, Weston-super-Mare.
 SCUNTHORPE: H. Garner, G4CFD, 4 Kealholme Road, Messingham, Scunthorpe, Lincs.
 SHEFFIELD: P. Day, G3PHO, 39 St. Albans Road, Sheffield, S10-4DN.

- SHEFFIELD: P. Day, G3PHO, 39 St. Albans Road, Sheffield, SI0-4DN.
 SOLIHULL: L. G. Boswell, G4AEJ, 170 Kestrel Avenue, Yardley, Birmingham, B25-8QX.
 SOUTH BIRMINGHAM: R. J. Thompson, G8GDZ, 23 Fox Hill, Selly Oak, Birmingham, B29-4AG. (021-472 0533.)
 SOUTHGATE: J. Batchelor, G3XMV, 22 Faversham Avenue, Bush Hill Park, Enfeld, Middx. (01-360 6537.)
 SOUTH MANCHESTER: D. Holland, G3WFT, 7 Alcester Road, Sale, Cheshire, M33-3GW.
 SPALDING: B. Harrison, GVPR: 38 Park Avenue, Spalding.

- SPALDING: R. Harrison, G3VPR, 38 Park Avenue, Spalding, Lincs., PE11-10X. SUTTON & CHEAM: A. Keech, G4BOX, 26 St. Albans Road,
- Cheam, Sutton, Surrey.
- TORBAY: M. Yates, G3UIQ, Top Flat, 23 Waverley Road, Newton Abbot (3025), Devon.
 VERULAM: H. Young, G3YHY, 93 Leaford Crescent, Watford (25633), Herts., WD2-5JQ.
 WEST KENT: S. Emlyn-Jones, G4BKG, 36A London Road,
- Southborough, Kent. WIRRAL: F. Smith, G3YGL, 72 Church Road, Bebington.
- YEOVIL: D. L. McLean, G3NOF, 9 Cedar Grove, Yeovil, Somerset.
- YORK; K. R. Cass, G3WVO, 4 Heworth Village, York.

you intend paying a visit, we suggest you get in contact with the Secretary—see Panel p.735.

The new location of the **Southgate** Hq. is off Wilson Street, Winchmore Hill, and we believe the date to be February 14; however, we have not got any up-to-date news, so try G3XMV, the secretary—see Panel.

Kingston have their place at the Berrylands Scout Hq., Stirling Walk, Raeburn Avenue, Surbiton, which is at the rear of the Surbiton Lagoon. They get together on February 13, there, to hear a talk on Switching and Steady-State Regulators in DC-DC Converters. In addition, on February 26 there is the Sausage and Mash Supper, at St. Mark's Parish Church Hall, Surbiton, for which tickets can be obtained from G3GVU.

Dartford Heath D/F Club are possibly hit more than most groups by the petrol situation which has meant they have not organised any D/F Hunts yet this season. However they still can carry on with their normal gatherings at the Scout House, Broomhill Road, Dartford, on February 1, and 15, the latter being set aside for a Film Show.

On to Verulam, who for the moment are at the Market Hall, St. Albans on February 20, when G2FKZ will be answering the question "What is Magnetism?"

Midlands

South Manchester are near our arbitrary northerly Midlands boundary. They have a place at Sale Moor Community Centre, Norris Road, and also a VHF shack at Greeba, Shady Lane, Manchester 23. To take the Community Centre gatherings first, there is February 1, when G4AUR will be doing experiments with Gunn Diodes at SHF. The G8DNF tape-and-slide lecture will be given on February 8, covering the DXpedition to Andorra, and on the 15th there are Parts 5 and 6 of their basic Radio Theory talks, for the newcomer to the radio. Finally, on February 22 comes a Surplus Equipment Sale. Morse is given for a short period at the start of each of these meetings. This leaves the VHF activities at Shady Lane, which occur every Monday evening—visitors welcome at either venue.

At **Solihull** the scribe says he has nothing laid on at the time of writing for the February 19 date, although something no doubt will be cooked up in time. The Hq. address is not stated but is understood to be the Manor House, Solihull, in the High Street.

One does not ever recall having heard from the **Hinkley** group before, but they obviously have been in thriving existence for some considerable time at the local College of Further Education, Hinkley, with a programme of talks, visits and so on. (Incidentally, we believe this group to be, in fact *Hinckley*, despite the spelling adopted by the Secretary!).

Bristol seem to have moved their Hq. since last we heard from them; they are now at 24 Bright Street, Barton Hill, where they foregather every Tuesday evening, and wish it to be known they would very much like to see potential new members, not to mention some visitors!

One of the best of the Club magazines comes from **Spalding**, who can boast of no less than 110 members on their books. They can be located on February 8 at the Teachers Centre, Knight Street, Pinchbeck, where they

will be hearing George Broughton talking and showing slides about Aircraft.

February 6 is down for a talk by G8PG, and February 20 is still to be finalised, says the *Newsletter* of the Wirral group, who meet at the Sports Centre, Grange Road West, Birkenhead on the first and third Wednesdays of every month.

At the time of writing we had no February details from **Coventry**, but we know they get together weekly, on Friday evenings, with Nights-on-the-Air alternating with more formal activities. For the details, contact G3TFA at the address in the Panel on p.735.

The same situation pertains at **Hereford** where they assemble in the County Control, Civil Defence Hq., Gaol Street, on alternate Fridays; informal activities seem to alternate with more "set-piece" lectures and film shows.

February at Melton Mowbray means February 15, at the St. John Ambulance Hall, Asfordby Hill, Melton, to watch and hear the G8DNF "DX-pedition to Andorra" tape-and-slide lecture.

Round The U.K.

It *would* be nice to have enough reports from GM once in a while to enable us to have a separate section for them. Meantime, we will compromise by dealing with the two we have so far received at the top of this clip.

Glenrothes have a clubroom in Library Buildings, Douglas Road, Leslie, Fire, open on Sunday evenings, for a programme yet to be finalised. In addition, the group meets at the same place on most Wednesday evenings, quite informally.

Notes in this column have "proved beneficial", says the Secretary up there at **Mid-Lanark**. This group get together on February 1, for an A/TV demonstration by GM6ADR/T, and for an amusement yet to be settled on February 15; both are at Wrangholm Hall Community Centre, Jerviston Road, Motherwell.

A very good newsletter comes from **Derby** at regular intervals, and it says much for their resources that this time, although the printing has had to revert to the good old-fashioned duplicator, they have managed to keep up the standard. From it, we learn that meetings are at 119 Green Lane, Derby on Wednesday evenings. February 6 is a Surplus Sale, and the 13th a "Night-onthe-Air," followed on February 16 by the annual dinner at the Derbyshire Yeoman; this one is a Saturday evening. February 20, back at the clubroom, sees G3OCA talking about and showing some of the 250 trophies he has picked up in contests, and explaining how to go about it! To round off, February 27 is a Technical Film Show. Looking forward a bit, we see March 20 as the evening for the AGM, for which all paid-up members (all 190 of them) are requested to make the effort to attend.

Every Thursday the Sherwood Community Centre, Mansfield Road, Nottingham, resounds with Amateur Radio chat and noises, from the **Nottingham** chaps. Their monthly routine is that on the first Thursday there is an Activity Night, the two middle weeks are devoted to talks of some kind, and the last one is a Forum. The club station is equipped with an FT-250, a Europa transverter for Two and a TA-33 beam—so they are well off.

SHORT CLUB NOTICES

CLUB NAME	HEADQUARTERS LOCATION	MEETING MONTHLY
Barking	Westbury Recreation Centre, Ripple Road, Barking	
Bedford	"Dolphin," The Broadway	February 7, 14, 21, 28
Crystal Palace	Emmanuel Church Hall, Barry Road, S.E.22	February 16
Edgware	Watling Community Association, Orange Hill Road	February 14, 28
Harrow	Harrow Sea Cadets, Woodlands Road	February 1, 8, 15, 22
Maidstone	Sportscentre, Melrose Close	February 1, 8, 15, 22
North Kent	Congregational Church Hall, Bexleyheath Clock Tower	February 14, 28
Reading	White Horse, Emmer Green	February 12, 26
Scunthorpe	Not given	Not given
South Birmingham	Hampstead House, Fairfax Road, West Heath	February 6
West Kent	Adult Education Centre, Monson Road, Tunbridge Wells	February 1, 15

N.B.--In each case, the Secretary's name and address appears in the Panel on p.735.

We don't often hear from **Sheffield** but when we do, they throw the book at us! They assemble on the third Monday in each month, at the Sheaf House Hotel, Bramall Lane. February 18 is down for a Quiz—not the usual stuff but a light-hearted affair with a pint at stake. To make their activities well known they have sent a programme to everyone who has ever left an address in the book, plus all the callsigns given in the *Call Book* as being within their catchment area—a good idea, this.

York are also in session every week, their favoured evening being Thursdays, at the British Legion Club, 61 Micklegate, where they will be pleased to receive visitors or prospective members.

Every Monday evening at the Community Centre, Currock House, Lediard Avenue, Curruck, Carlisle the local group gets together; they have a novel solution to the problem of the RAE candidate having to drop out of club life, in that they give him individual coaching; he is then able, they say, to turn up at all the many activities that they plan and carry out.

A change of venue is notified by **Mexborough**. They now meet at the Free Christian Church Hall, College Road, Mexborough for the activities they are at the moment planning. Details of all these may be obtained by contacting G8FUV—see Panel.

Other Groups

R.A.I.B.C. are top of this pile, catering as they do for those who are interested in Amateur Radio activity and who are in any way disabled. Also, they always need supporters for all sorts of odd tasks, like for instance reading *Radial* on to tape for blind members, or putting someone's receiver to rights, or whatever. And, of course they could always do with donations to help their objectives—many Clubs make one at their Annual General Meeting.

A.R.M.S. take care of the interests of the /M operator, whether he is on Top Band, the DX bands, or at VHF one feels a subscription would be well worth while for any mobile operator.

The name alone of **British Rail** is enough to explain who they cater for; they in their turn are part of the international FIRAC group covering railwaymen in all parts of the world, even behind the Iron Curtain.

The **Royal Air Force** also has its own Society, with a very good newsletter, and various useful services offered to the members, whatever part of the globe they may be in.

Then of course there are the clubs concerned with special operating interests, one of which is **B.A.R.T.G.** catering for all the chaps who either transmit or listen with a radio-teleprinter (**RTTY**) set-up.

Conclusion

That about brings us to the bottom of the bucket for another round. Due to the general dislocation now prevailing, the deadline must be as soon as possible after you see this, *please*, with your notices for the March goings-on, addressed as always to "Club Secretary," SHORT WAVE MAGAZINE, BUCKINGHAM, MK18-1RQ.

PLEASE NOTE!

As this is being written, it is not possible to set finite dates either for deadlines or publication. This is because of mail delays and the general disruption of work at our printers consequent upon the short-time operation imposed by the power restrictions. We can only continue doing our best, in co-operation with our printers, to keep things going! *Editor*.



"..... You'll find the feeder length can be a bit critical"

NEW QTH's

This space is available for the publication of the addresses of all holders of new U.K. callsigns, as issued or changes of address of transmitters already licensed. All addresses published here will be reprinted in the U.K. section of the "RADIO AMATEUR CALL BOOK" in preparation. QTH's are inserted as they are received, up to the limit of the space allowance each month. Please write clearly and address on a separate slin to OTH Section.

- G3AHS, D. G. Thompson, 17 Fairoak Way, Baughurst, Basingstoke, Hants., RG26 5NT (*re-issue*).
- EIØCN, B. Coughlan, 254 Glenwood Estate, Dublin Road, Dundalk. Co. Louth.
- G4CPJ, S. Seymour, Shangri-La, Besthorpe, Newark, Notts.
- G4CQD, G. Strangward (*ex-G8H1B*), Wilton House, Wilton Terrace, Hornsea, Yorkshire.
- G4CQH, J. F. Sperry, 70 Uffington Drive, Harmanswater, Bracknell, Berks. (*Tel. Bracknell 22330.*)
 G4CQK, A. Allnutt, 18 Crofton
- G4CQK, A. Allnutt, 18 Crofton Avenue, Walton-on-Thames, Surrey, KT12 3DB.
- G4CQX, L. E. Palfrey, 53 Kings Avenue, Greenford, Middlesex.
- GI4CRL, A. E. Henry, Inglewood, 15 Carolhill Park, Ballymena, Co. Antrim. (*Tel. Ballymena 41068.*)
- GI4CRQ, R. K. Quigg, 101 Belvoir Drive, Belfast, BT8 4DN.
- G4CSE, M. E. Lewis (*ex-G8GIM*), 10 Kenmore Drive, Filton Park, Bristol, BS7 OTT.
- G4CSZ, M. R. Riley, 150 Bedworth Road, Bulkington, Nuneaton, Warwickshire, CV12 9LQ. (*Tel.* 0203 314946.)
- G4CTG, R. H. J. P. Harvey, B.A., Elm Tree Cottage, Highstreet Green, Chiddingfold, Godalming, Surrey. (*Tel. Dunsfold 315.*)
 G4CTW, F. Radwell, 20 Little
- G4CTW, F. Radwell, 20 Little Holbury Park, Lime Kiln Lane, Holbury, Hants.
- G4CTZ, I. M. Cage (*ex-G8GBV*), 25 Petersham Drive, Alvaston, Derby, DE2 OJU. (*Tel. Derby* 71875.)
- **G5BFP, R.** Bo, 11 The Grove, Sunderland, Co. Durham, SR2 7HF.
- GW6AJR/T, D. A. Toombs (GW8FXM), 5 Lewis Avenue, Blackwood, Mon., NP2 1JG.
- **G8HFH**, J. H. R. Towey, Yew Tree Farm, Gospel Ash, Bobbington, Stourbridge, Worcs. (*Tel. Bobbington 271.*)
- **G8HIO, T.** P. Ellis, 13-A Lower Edgeborough Road, Guildford, Surrey, GU1 2DX.
- G8HPI, E. H. Cousins, Holmforth,

Hallfield Gate, Shirland, Derbyshire, DE5 6AG.

- G8HUX, H. Igglesden, 24 School Road, Beeding, Steyning, Sussex. (*Tel. Steyning 812598.*)
- **G8IEA**, S. C. Parham, 14 Fairview, Fawkham, Dartford, Kent, OA3 8NR. (*Tel. Ash Green 872604.*)
- G8IGP, G. Mills, 18 Delf Street, Sheffield, S2 3GX.
- **G8IHY**, R. W. Sharp, 77 Cloche Way, Upper Stratton, Swindon, Wilts., SN2 6JN. (*Tel. Stratton St. Margaret* 4367.)

CHANGE OF ADDRESS

- DA2WA, A. S. Coombes (*GI3OLV*), c/o White Horse Mess, Munster, B.F.P.O. 17.
- G3AFT, Grafton Radio Society, Holloway Institute, Archway Annexe, Highgate Hill, London, N.19.
- G3EPU, K. M. Bailey, 32 Strathearn Road, Wimbledon Park, London, SW19 7LH. (*Tel. 01-946 1390.*)
- **G3GUV**, T. Griffin, 164 Eggleston View, Branksome, Darlington, Co. Durham, DL3 9SJ.
- GI3HNM, C. E. Davies, 52 Salisbury Terrace, Portrush, Co. Antrim.
- G3HVU, J. L. Roberts, South Riding, Main Street, Ashby Parva, Lutterworth, Leics., LE17 5HS. (*Tel. Leicester 209626.*)
- G3IUZ, Rev. H. R. Davis, The Vicarage, Eaton Bray, Dunstable, Beds., LU6 2DN. (*Tel. Eaton* Bray 220261.)
- G3JYB, C. Teale, 43 Trelawney Road, Plymouth. (*Tel. Plymouth* 68106.)
- G3MQX, P. Lane (ex-GW3MQX), 3 Lakes Close, Brixham, Devon.
- **G3NQX,** W. H. Brown, 3 Honister Drive, Heron Hill, Kendal, Westmorland.
- GI3OLV, A. S. Coombes (*DA2WA*), c/o White Horse Mess, Munster, B.F.P.O. 17.
- G3OXP, M. H. M. Chamberlain, Cleve House, St. Johns Road, Mortimer, Reading, Berks., RG7 3TR. (*Tel. 0734 332174.*)
- G3PFP, S. A. Greenfield, 47 Nort Road, Brightlingsea, Essex.

- G3RYM, T. J. Money, 38 Eythrope Road, Stone, Aylesbury, Bucks.
- G3UKE, P. W. Adams, 23 Lynwood Close, South Woodford, London, E.18. (*Tel. 01-505 5434.*)
- G3XDS, P. J. Wilde, 35 Charles Street, Mansfield-Woodhouse, Mansfield, Notts.
- G3YXZ, P. J. Marcham, 39 Holwell Place, Pinner, Middlesex, HA5 1DX.
- G3ZOL, J. R. Powell, The Liberal Club, Sir Issac's Walk, Colchester, Essex.
- GI3ZSC, K. McGonigal, Tielsa, 3 Glendale Gardens, Randalstown, Antrim, BT41 3EJ. (*Tel. Randalstown 378.*)
- G4AJB, J. A. Bradley, Cleveland, 2-A Ormes Lane, Tettenhall, Wolverhampton, Staffs., WV6 8LL. (*Tel. 0902 756660.*)
- G4ASW/W2, M. Yorke, 221 Parkview Apts., 130 Jerusalem Avenue, Hempstead, Long Island, New York, 11550, U.S.A.
- G4AVB, D. G. Simmons, 17 Berry Road, Stafford, Staffs.
- G4BBH, R. C. Feiryman, Tara, 11-A Bedingfield Way, Lyminge, Folkestone, Kent, CT18 8JH. (*Tel. Lyminge* (0303) 862711.)
- G5VS, V. A. Sims, 3 Brunel Close, Maidenhead, Berks., SL6 2RW. (Tel. Maidenhead 25637.)
- G6AEK/T, M. I. Edwards (G8CPF), Tecalmic U.K., Andil House, Court Street, Trowbridge, Wilts.
- **G8BJN, S. J.** Taplin, 37 North Park, Fakenham, Norfolk.
- GW8CGH, D. C. Pickering, 107 Ystrad Fawr, Bridgend, Glam., CF31 4HW. (*Tel. Bridgend* (0656) 58474.)
- **G8CPF**, M. I. Edwards (*G6AEK/T*), Tecalmic U.K., Andil House, Court Street, Trowbridge, Wilts.
- G8GKV, E. H. Downer, 1 Twitten Way, Tarring, Worthing, Sussex. (*Tel. Worthing 35260.*)
- **G8HDR,** C. A. Lancaster, 41 Green Lane, Harrogate, Yorkshire, HG2 9LP. (*Tel. Harrogate 89091.*)
- **G8HQN, R. J.** Haysom, 19 Braydon Avenue, Little Stoke, Bristol BS12 6EH.

R.A.E. QUESTION AND ANSWER

THE MAY 1973 EXAMINATION

The next City & Guilds Examination for Radio Amateurs—now subject No. 765 in the C. & G. svllabus—comes up in May. As in previous vears, we give here a set of "model answers" to the 1973 Paper-noting that for completeness we deal with all ten questions, though in the Exam. itself only eight need be answered. the two in Part I being compulsory. What the Examiner expects is that candidates should show by their answers that they understand the questions and could expand on them in detail if necessary. In other words, long and detailed explanations are not usually required. Formulae must of course be correctly stated and worked. To pass the R.A.E. involves getting at least 50% of the marks in both Parts, and there are grades of "distinction" and "credit", though for the issue of an AT-station licence all that is needed

THESE answers to the questions posed in the May 1973 R.A.E. are in the nature of "ideal" and what a candidate may expect to be able to write down in the allowable time could be less, depending on his facility with pen and ink. However, it must be said that the writer did the first draft of these answers, to *all* the questions, in under the magic three hours—so they are not by any means impracticable.

When attending for the examination, points to be borne in mind are as follows:

(1) Arrive early—there is nothing more flustering to an examination candidate than rushing around trying to find the exam-room at the last minute—all the energy that could be used profitably in thinking how to tackle the exam. paper.

(2) Come *fully* equipped. A slide rule is permissible and logs are provided. You must bring pen—and ink, lest the fountain run dry!—pencil, ruler, drawing instruments, and a watch (or clock even) with which to time *your* progress against the *required* progress to complete the answers in the time allotted. Allow 20 minutes per question, with ten minutes at the start to read and understand the questions and ten minutes at the end to "dot the i's and cross the t's." Remember that if you answer one question perfectly and take three hours to do it, you cannot possibly gain a pass slip!

(3) Questions may be answered in any order. This being so, it is common sense to sort out, first, the question which you can most easily answer, and tackle it. Everyone who takes the exam. suffers to a greater or lesser extent from butterflies in the tummy, and if you tackle the easiest question first, it will serve to get you out of the starting-gate.

(4) Before you actually start the examination, make quite sure that the answer paper is properly completed

is a pass. A certificate is awarded to all successful candidates, showing the grade achieved. Possession of this certificate is essential for the granting of a U.K. amateur transmitting licence—it is also accepted in the same way in many other countries in which an examination pass is required for an AT-station licence. Note that applications to sit the May Exam. must be in before the end of February; your Course Instructor will have details—Editor.

with your name, address and other details as requested. This is *vital* as it is this which makes sure that when your paper has been marked the results of your efforts can be communicated to you—it's not a lot of use doing a perfect paper and then not receiving the result of your efforts because the examiners can't read your name and address!

RADIO AMATEUR'S EXAMINATION, MAY 1973

This examination is divided into two parts; failure in either part will carry failure in the examination as a whole.

The maximum mark for each question is shown. Answer *eight* of the following ten qestions as follows: *Both* questions in Part I (which are compulsory) and *six* questions in Part II.

Part I-Answer both questions in this part

Q. 1. (a) What are the restrictions on the type of book to be used as a logbook for recording the operation of an amateur radio station?

(b) (i) State the entries to be made in the log.(ii) State the method of making and timing entries

(c) Under what conditions may persons other than the licensee operate the station? (15 marks)

Answer 1.

(a) The log shall comprise of one book, and shall not be of loose-leaf format.

(b) (i) The entries in the log shall show the date, time of commencement of every call from the station (including test transmissions to determine freedom from interference), callsigns of stations to which messages are sent or from which messages are received, times of establishing and ending communication with each such station, precise frequency of frequencies used and class or classes of emission and time of closing the station down. If operation has been from temporary premises or a temporary location, or alternative premises, the address or particulars of the location shall be given. Should any other person operate the station, that person is to sign the log and show his callsign or amateur radio certificate number in the log.

(ii) All entries are to be made at the time of making the contact, in indelible writing, with no gaps between entries. All entries as to time are to be in GMT.

(c) No unauthorised person to operate the station. Anyone allowed to operate the station is to observe the licence conditions, and must hold either a GPO Amateur Radio Certificate, or an amateur radio licence, and shall sign the log as specified earlier in this answer. (*Editor's Note:* It is not clear whether the phrase "an amateur radio licence" in the last paragraph would in fact cover the case of an overseas amateur using the station other than one holding a reciprocal G license and it should be noted that the licence itself is not specific on the point. Thus the wording given in the answer, as it follows the licence, accepts the ambiguity and no marks can be lost for an improper answer.)

Q.2. (a) What factors should be taken into account in the construction of a variable frequency oscillator to ensure a satisfactory standard of frequency stability?

(b) With the aid of a circuit diagram describe a typical variable frequency oscillator and explain carefully how each of the factors mentioned in (a) has been dealt with. (15 marks)

Answer 2.

(a) Factors influencing the stability of a variable frequency oscillator (VFO) include (i) Choice of circuit, (ii) Choice of components, (iii) Heating of the VFO and its parts, from whatever cause, (iv) Mechanical stability of the VFO structure as such, (v) Mechanical stability of the components and wiring within the VFO structure, (vi) Excessive feedback within the VFO, and (vii) Any feedback whatever from other parts of the transmitter circuit, or the aerial.

(b) The chosen circuit is the Seiler type, used with an FET. Components for this circuit should be selected with great care. Resistors should be either metal-oxide or metal-film types, of more than adequate thermal rating, while the fixed capacitors in the tuned circuit should be of best quality mica, others being zero-temperature The variable capacitor should not have ceramic. aluminium vanes as these tend to show a severe temperature coefficient-brass should be chosen and the capacitor should be of such construction as to ensure that the vanes of the moving part of the capacitor cannot vibrate. The VFO should be protected from heat by either separating it from the transmitter proper or by careful design of the transmitter so that heat is carried away from the hot areas as easily as possible; some judicious lagging may help, and a little negative temperaturecoefficient capacitance in the tuned circuit. Construction of the VFO should be in a die-cast box rather than a fabrication, to avoid any mechanical stresses as the transmitter warms up. All components must be anchored at both ends, and all wiring both direct and stiff. The coil used should be well spaced from the structure of the box and from any screening material, by at least one diameter, and the wire should be wound on the (preferably ceramic) former under tension. A stability figure to aim for is to have less than 100 Hz per hour drift after a 15-minute warm-up, and for a change of mains voltage This implies stabilised power supplies, of $\pm 20\%$. including the heater line if a valve is used. Finally, the VFO should be coupled to a good dial-and-drive mecha-

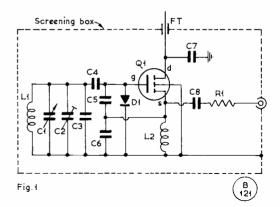


Fig. 1. To answer Q.2(B). Seiler Oscillator using 1GFET. It would be used with a buffer stage (see text) and values could be : C1, 100 pF; C2, 25 pF, trimmer; C3, 100 pF, silver mica; C4, 330 pF, silver mica; C5, C6, 630 pF, silver mica; C7, 0.1 μ F; C8, 0.022 μ F; R1, adjust for optimum with buffer stage connected; L1, 17 turns 20g., 1-in. dia. by 1-in. long; L2, 2.5 mH RF choke; D1, 1N914; Transistor, 1GFET or 3N128; FT indicates feed-through capacitors.

nism, through a coupling which relieves the VFO of stresses. (See Fig. 1.)

Part II—Answer six questions in this Part

Q.3. (a) With the aid of a sketch describe the construction of a tuning coil suitable for use in a variable-frequency oscillator operating from 1.8 MHz to 2.0 MHz.

(b) Why is a screening can normally placed around such a coil?

(c) Describe briefly how this screen performs its function. (10 marks)

Answer 3

(a) See Fig. 2. The coil is made of a single layer of wire, wound tightly on a former of lowest possible coefficient of thermal expansion and of the shape factor

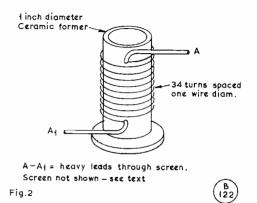


Fig. 2. To answer Q.3(A). Tuning coil for 1.8 MHz VFO.

to give highest Q. If possible the winding turns should be spaced one from another by a space equal to one wire diameter, and bare wire used. Screening material used should be at least one radius, and preferably one diameter away from the coil turns in all directions. No core of iron, dust, or ferrite is normally used.

(b) The screening can is normally placed around the coil to reduce to a minimum unwanted coupling between the coil and other parts of the VFO circuit, and to eliminate unwanted coupling between the coil and any other part of the transmitter circuit.

(c) Screening cans are of copper or aluminium material, and serve to confine most of the electromagnetic field of the coil within the screen by generating eddy-currents opposing the penetration—Terman's *Radio Engineers Handbook* has a good explanation. Such a shield will also confine electrostatic fields in a similar manner; the effects described are accompanied by a loss of inductance and a fall in Q, which loss and fall can be kept tolerable by spacing at least one radius in all directions the coil from the screen.

(*Editor's Note:* The reference to Terman's work would not be expected in an R.A.E. answer, but should be noted for a good explanation of an effect often referred to but rarely explained.)

Q. 4. (a) State what is meant by "phase difference" between voltage and current in an AC circuit.

(b) What causes phase shift?

(c) State *two* conditions of an AC circuit which result in current and voltage being in phase.

(d) What is the impedance at 50 Hz of a series AC circuit consisting of a capacitor of 1.6 μ F and an inductor of 3.2 H, having a resistance of 1000 ohms. Note: 3.2 π can be taken at 10

Answer 4

(a) Consider a signal following a law such as $y = \sin \theta$, and another following a law such as $y = \cos \theta$, plotting the values on a common graph from, say $\theta = 0^{\circ}$ right through to $\theta = 720^{\circ}$. We will now have two sine-shaped curves, but they will reach their maximum and zero points at different places on the degrees axis, They are said to be "out of phase" with each other.

(b) Phase shift arises in any circuit having either capacitive or inductive reactance at the frequency in question.

(c) A purely resistive circuit, or a reactive circuit at a frequency where $X_L = X_c$ the capacitive and inductive reactances being equal and opposite; this special condition is known as "Resonance" and can occur in either series or parallel networks.

(d) $Z = \sqrt{R^2 + (X_L - X_c)^2}$(1) where $X_L = 2\pi f L$, and $X_c = 1/2\pi f C$(2) Thus, at 50 Hz, $X_L = 2 x \pi x 50 x 3.2$. *i.e.* $X_L = 1000$ ohms.

Similarly, $X_c = 1/2 \times \pi \times 50 \times 1.6 \times 10^{-6}$ *i.e.* $X_c = 2000$ ohms.

Now we can put values into the equation for Z

$$Z = \sqrt{1000^2 + (2000 - 1000)^2}$$

$$Z = \sqrt{10^6 + 10^6}$$

i.e. $Z = \sqrt{2 \times 10^6}$
 $Z = 1.41 \times 10^3$ or 1.410 obms

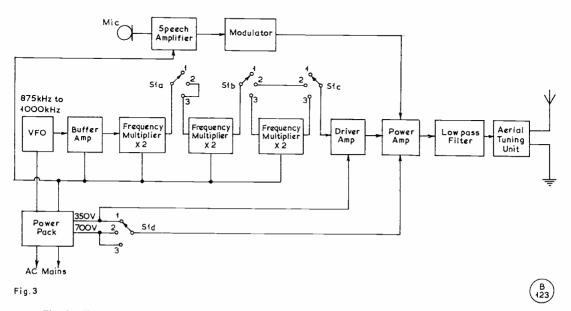


Fig. 3. To answer Q.5 overleaf. This diagram is as given in the Question Paper, and is reproduced here for convenience in dealing with the questions.

Q. 5. See Fig. 3 on p.741, showing diagram of a double-sideband telephony transmitter (which was part of the question paper).

(a) What is the function of the buffer amplifier stage?

(b) (i) What bands are covered by this transmitter?

(ii) Which position of S1 corresponds to each band?

(c) What is the function of S1D?

(*d*) What is the function of the low-pass filter, and what would be a suitable cut-off frequency?

(e) What class of operation would be suitable for the modulator?

(f) What class of operation would be most suitable for the PA?

Answer 5

(a) To isolate the Variable Frequency Oscillator from any loading changes caused by tuning up of multiplier driver, or PA stages.

(b) 1.8 MHz, 3.5 MHz, 7.0 MHz, at S 1-2-3 respectively.

(c) To enable the transmitter to be adjusted to ten watts DC input to the final stage on 1.8 MHz only.

(d) To keep transmitter harmonics from reaching the aerial and being radiated to cause interference to television. It could, in this case, be arranged to begin to cut off all frequencies above, say, 14 MHz.

(e) Class-AB₁.

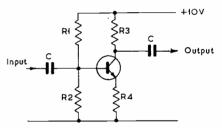
(f) Class-C.

Q.6. Describe with the aid of a diagram the action of *either* a transistor as an amplifier, *or* a thermionic valve as an amplifier.

Answer 6

Consider Fig. 4A. Resistors R1 and R2 are set to give the desired standing base current; roughly, we may say R1 is about 4R2, and R4 adjusted to drop approximately one volt at the normal standing emitter current. R3 is the load resistor across which the output signal is developed. R1, R2, and R4 serve the purpose of stabilising the working point of the transistor on its characteristic curve. Imagine at the input terminal a sine-wave signal, which at the moment under consideration is going positive. This drives the base upwards, and increases base and collector current; thus more volts are dropped across R3, and a negative-going signal appears at the output. In a similar manner, when the base goes negative, the collector current falls, the collector volts rise and a positive signal appears at the output terminal. Thus, the transistor gives at its output terminal an amplified and phase-reversed replica of the input signal.

Consider Fig. 4B. The grid is connected to ground through R1 to give a DC return to cathode for the grid. R2 in the cathode circuit drops some voltage and hence biases the grid negative with respect to cathode, for Class-A operation. R3 is the anode load across which the output signal is developed. As before, a positive-



(a) Transistor Amplifier

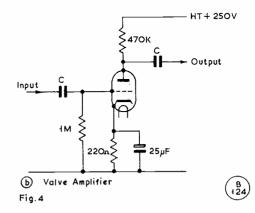


Fig. 4. To answer Q.6. At (A) is a transistor amplifier, and at (B) a valve amplifier.

going signal at the grid is negative-going at the anode, and for the same reason, increases anode current. Negative-going signals reduce anode current and so reduce the drop across the anode load resistor. Thus, the valve gives an amplified, phase-reversed replica of the input at its output terminals.

NOTE. Only the valve *or* the transistor circuit would be attempted by a candidate; both are explained here for reference only.

Q.7. (a) With the aid of a block diagram explain the principles of operation of a superheterodyne receiver.

(b) What are the advantages and disadvantages of

(i) a relatively high intermediate frequency?

(i) a relatively low intermediate frequency.

Answer 7

(a) Consider the block diagram at Fig. 5. Signals at radio frequency are selected and amplified to some extent in the RF amplifier, before being passed on to the mixer for application of the local oscillator signal; the degree of RF amplification is as low as possible consistent with overcoming the noise generated in the mixer. Depending on the tuning of mixer, local oscillator and RF stage, there will be a signal at the output of the mixer which is at the frequency of the IF amplifier,

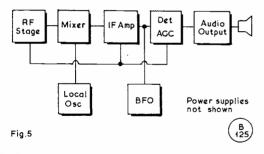


Fig. 5. To answer Q.7. Block diagram of a superhet receiver of conventional design.

often around 465 kHz. The signal at the IF is given the main amplification here, and tuned circuits in the IF amplifier are arranged to reject signals near but not on the nominal IF amplifier design frequency. The signal at the output of the IF amplifier is passed to the detector-AGC stage, where there are two diodes. One is used for signal detection, the audio content being passed on to the AF amplifier; the other is exactly the same but has a longer time constant in its output, which results in a steady negative voltage relative to the earthy rail of the receiver, the amplitude of which increases with increase of signal. This negative voltage is fed back to the RF and IF valves to give a reduction of gain on big signals: the system is known as AGC. The AF amplifier brings the signal to a level suitable for headphone or loudspeaker outputs. The block labelled "BFO" contains an oscillator of frequency adjustable to either side of the intermediate frequency (IF). By its use it is possible to heterodyne a CW signal or re-insert the carrier of an SSB transmission and so resolve them. It is normally used without AGC, which is arranged to be switched off by earthing the AGC line.

(b) (i) A relatively high IF results in an improvement in image rejection, at the expense of greater difficulty in getting RF and local-oscillator stages to "track" and of some increase in complexity of the IF stages to obtain adequate gain and selectivity.

(ii) A relatively low IF makes for easier IF amplifier design, with the gain achieved over fewer stages and selectivity with simple tuned circuits. Tracking of RF and local oscillator is easier. However, against this must be set the much lower image rejection, and probably a tendency for the local oscillator to "pull" on big signals.

Modern practice tends to favour a relatively high IF.

Q.8. (a) What is meant by fading?(b) Describe two causes of fading.

Answer 8

(a) Fading is the variation of mean signal strength

noted on a receiver located at a distant point, due to causes external to the transmitter or receiver systems.

(b) One cause of fading is the effect often seen on 1.8 MHz amateur band, where at night one receives both a ground-wave signal and a skywave refracted from the ionosphere. Because the two path lengths are different, and the sky-wave path length is constantly changing, the *phase* of the signals arriving at the receiver aerial will vary from additive to subtractive from moment.

Another cause of fading is produced by the path length of a signal from transmitter to receiver through the ionosphere continually changing, this path length being different at different frequencies. Thus, maybe the upper sideband may be at a peak at an instant when the lower sideband is at a minimum, and the carrier frequency at some other level. This effect is very noticeable on double-sideband signals, and is called "selective fading." As the signal paths of such a signal are complex and continually changing, the fading will tend to distort the recovered audio in a quite characteristic manner.

Q.9. Describe carefully the method to be followed when measuring the radiated frequency of an amateur transmission with the aid of a heterodyne wavemeter.

Answer 9

Consider the use of a BC-221 frequency wavemeter with mains supply. Switched on, set the function switch to "check" or "operate" and let the instrument warm up for at least 30 minutes.

The first step is to check that the crystal oscillator in the BC-221 is synchronised with a standard frequency transmission found in the station receiver, such as MSF or WWV. The oscillator should be adjusted to zerobeat to the standard signal heard; if not it must be removed from the case and the appropriate adjustment made. Switch to "check" and adjust the "corrector" knob to give a zero-beat in the headphones plugged into the instrument, at the nearest check point to the spot where the transmission is believed to be. Now connect a short piece of wire to the Ae. terminal of the BC-221, switch it to "operate" and set the tuning knob for zerobeat with the transmitted signal, checking that this is the right beat by switching the transmitter on and off. The minimum of coupling must be used between the two instruments to avoid spurious responses. In the example used for answering the question the transmitter was set to a point at the CW end of 1.8 MHz band, which the transmitter dial said was 1835 kHz; the BC-221 made it to be 1836 kHz after following the procedure explained. It must be stressed that with any heterodyne wavemeter all possible care and double-checking must be used to avoid spurious and incorrect results. (over

We are not able to guarantee future publication until the present industrial difficulties have been resolved.



The one-hand-operated Picard soldering/desoldering tool is an ingenious device which can be operated either to "undo" soldering (the molten fluid being removed by suction) or to make soldered joints in the usual way. Weighing only 50 grammes it is rated at 20 watts and runs off an 8-volt supply. Price is $\pounds 6.49$, with stand.

Q.10. (a) Describe the construction of a transmission line suitable for use as an aerial feeder. State whether your example is meant to be used as a balanced or unbalanced line.

(b) What is meant by the "Characteristic Impedance" of a transmission line?

Answer 10

Consider Fig. 6, which shows an open-wire feeder, comprising two wires $X - X^1$, held a given distance apart by spacers S, which are inserted at intervals of, say, a foot or eighteen inches, the whole construction rather resembling the appearance of a rope ladder, with the ropes representing the conductors and the spacers the treads. The spacing may vary, to choice, between, say two to six inches. This line is called a "balanced" line, the impedance being given by the formula

 $Z_o = 276 \log B/A$, where Z_o is the characteristic impedance, A the radius of the conductors, and B the spacing of the conductors, centre-to-centre.

As this formula makes clear, the characteristic

impedance is related to the physical parameters of the line. It may be regarded as the value of the resistance which, if placed across the end of a finite length of the line, would simulate to the RF generator the illusion of an infinite length of line connected into a pure load.

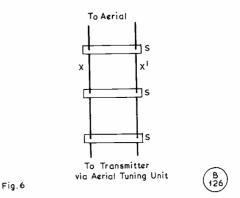


Fig. 6. To answer Q.10(A). Open-wire balanced feeder-see

Final Comments

The foregoing answers should be good enough to gain a pass. However, it must be realised that the examiners can only mark those questions, up to the total required, which you have answered. Thus a perfect answer taking three hours to one question will guarantee a failure.

It is felt that this Paper was one of the easier ones of recent years; this was doubtless reflected in slightly stiffer marking of the answers.

The writer has been asked about the question of a candidate using a pocket electronic calculator instead of a slide-rule or log tables. It is felt that this will be a matter for decision by the City & Guilds Institute in due course; till then, it is advised they not be used.

Notes for Candidates (Useful Reading List)

For those concerned, copies of the RAE Questions Papers for the years 1971-'72-'73 are available as one set, with the syllabus for Subject 765, at 25p post free, from the Sales Section, City & Guilds of London Institute, 76 Portland Place, London, W1N 4AA, quoting "Subject No. 765." Also obtainable, free of charge, is the Post Office pamphlet How to Become a Radio Amateur, covering the conditions for the issue of a U.K. amateur licence; you can get it from the Ministry of Posts & Telecommunications, Radio Regulatory Division, Amateur Licensing Dept., Waterloo Bridge House, Waterloo Road. London, SE1 8UA.

Following is a suggested list of books, obtainable from us, and suitable for RAE study and reading: Amateur Radio (\pounds 1.63); Guide to Amateur (90p); Radio Amateur Examination Manual (90p); Amateur Radio Techniques (\pounds 1.85); ARRL Antenna Handbook (\pounds 1.42) and for a standard text on the principles and practice of Amateur Radio generally, the Radio Communication Handbook (\pounds 4.13).

This list constitutes a library covering the immediate reading requirements of anyone aspiring to an amateur transmitting licence and also embraces the practical work involved in getting a modern AT-station on the air, with a lot of useful reference data to keep any licensed amateur interested and occupied for a long time to come. All titles are latest editions of books of proven worth. Prices quoted are post free, from stock for immediate delivery and orders with remittance should be sent to: Publications Dept., Short Wave Magazine, Ltd., 55 Victoria Street, London, SW1H-OHF.



".....'Ullo, 'ullo, 'ullo Eighty, i going on there?"

YOUR MIDLAN	D STOCKISTS	SENTINEL p. & p. 2M Converter 4-6 or 28-30 MHz £15-12 22p 70 Cm. Converter 144/146 MHz £15-12 22p PA3 Preamp for 2M Equipment £5-50 6p 2M Preamp in case
RECEIVERS Trio 9R59DS (<i>carr. at cost</i>) £54-45 Trio JR310 ,, ,, ,, , <i>£</i> 82-50	AGENTS FOR	TEST EQUIPMENT OSKER SWR200 SWR/Power Meter 52/75Ω £20-35 30p
Eddystone EC10 Mk. 11 ,, ,, ,, £108-90	G -MW- JOSTY KIT	KW101 SWR52 or 75 Ω £9-10 30p KW103 SWR/Power 52 or 75 Ω £13-80 45p TMK TPI0s 2k/v £8+06 30p
TRANSMITTER	• A SUPERB RANGE OF	TP5s 20k/v £10-63 30p 500 30k/v £15-04 30p 700b 50k/v £32-94 35p SANWAP28 2k/v £32-94 35p JPSD 2k/v £7-33 30p
KW 204 (carr. at cost) £176-00 TRANSCEIVERS	ELECTRONIC KITS FM and AM Tuners, Preampli- fier, Amplifiers, Quadraphonic	USDD X 2k/v £16-53 30p USDD X 2k/v £16-53 30p 38OCE 33-3k/v £24-01 30p TECH ITI-2 20k/v £26-69 30p
30TR2200 (carr. at cost) £87.45 30TR7200 ,, ,, ,, £142.45 YAESU ST101 ,, ,, ,, £308.00	Adaptors, VU and Stereo Balance Meters, Power Sup- plies, Multivibrator, Transis- tor Tester, Light Cell Units,	AERIALS and ACC Bantex Fibre Glass 2M ± wave £3·14 corr. ot Bantex Fibre Glass 2M ± wave £4·00 cost New JBearn Fibreglass ± wave £7·70 opprox. £1
A.T.U. KW E2 Match (35p carr.) £18.70	Triac Light and Power Control Units, Psychedelic Light Unit, Cabinets, etc.	Low Loss Cost 75 Ω yd. I4p 30p Low Loss Coax 52 Ω yd. 28p 30p MLI (100 yd.) 100 lb. line 69p 22p
Please note our stocks of EDOMETERS have now been exhausted.	S.A.E. FOR DETAILS OF KITS AND PRICES	ML2 (100 yd.) 200 lb. line £1-38 25p ML4 400 lb. line yd. AT Insulators (centre T) 15p 6p 3in. Ribbed 20p 6p 14 swg H/D Copper Wire 140ft. £2.04 30p
1-1	The prices shown in the advertisements do not constitute a contract and are subject to change without notice. All prices include VAT	14 swg H/D Copper Wire 1401t. £2.04 30p 14 swg H/D Copper Wire 70ft. £1.05 30p 7/.029 Soft Stranded PVC covered 140ft. £2.04 30p
A MATEUR RADIO CHAS. H. YOUNG LTD. 170-172 CORPORATION ST. BIRMINGHAM B4 6UD	NO C.O.D. PLEASE PRINT YOUR ADDRESS. YOU MAY ORDER GOODS BY PHONE AND PAY BY ACCESS OR BARCLAYCARD. SIMPLY QUOTE YOUR CARD NO. Enquiries S.A.E. please. TEL: (01-236 1035	Bay it with Access

DERWENT RADIO

5 COLUMBUS RAVINE, SCARBOROUGH. Tel. SCA 65996

Showroom open Tuesda	y/Thursday/Friday/Saturday
KW2000E and A.C. p.s.u. £291.00	Amphenol SO239 33p
KW 202 Rx and Spkr £163.00 KW 204 transmitter £176.00 KW 107 match £50.60 KW EZ match £18.70	Amphenol SO239 28n
KW 204 transmitter £176.00	SO239 single hold fixing 28p
KW 107 match 150.60	Reducer 8p Double sided copper clad 9p
KW EZ match £18-70 KW 101 swr bridge £18-70 KW 103 swr and power £13-75 KW aerial switch £4-65	Transistors 2N3819 38p
KW 103 swr and power £13-75	Transistors 2N 3819 38p 2N 3053 26p
KW 103 swr and power f13-75 KW aerial switch f4-65 KW Balun f2-53 KW Atlanta vfo f39-00 Yaesu FR50B f71-50 Vaesu FL50B f82-00 Unica URIA f27-50 Skywood CX203 f35-70 Lafayette HA800 f62-00 Trio JR310 f28-17 Trio JR39P sceciver f176-00 Trio TX599 f176-00 Codar multiband kit f12-65 Tels GDO f16-50 Type S0D test meter f16-70	2N3055 44p
KW Balun £2-53	3N140 & 141 80p
KW Atlanta vfo £39.00	RCA 40673 59p
Taesu FKSUD 1/1-50	BC 107 108 109 12p Dosemeters 12p
Unica URIA	10PF variable capacitor 17p
Skywood CX203 £35.70	25PF double bearing cap 250
Lafayette HA800 £62.00	30PF double bearing cap 25p
Trio 9859DS £51.70	50PF DIFF 19p 100PF double bearing 33p
Trio 18599 receiver	100PF double bearing 33p 500pf two gang 66p
Trio T X 599 £176.00	90 nf two gang 66 p
Codar multiband kit £12.65	Liliput lamps, 6v. or 12v. 8p
TE15 GDO £16-50 Type 500 test meter £9-75	Large Car Type crocs. 8p
Type 500 test meter £9.75	Mono (stereo headphones £2.65
Sentinel 2m. converter £15-12 Sentinel 4m. converter £15-12	Decon printed cct.pen 75p 300 ohm twin feeder yd. 8p
Sentinel 70cm. converter £15.12	300 ohm twin feeder yd. 8p Telephone pick-up coil 38p
Sentinel 2m. pre-amp £7.15	Veroboard assortment 60p
2 way intercom £2.86	Manualus 6 15
2.000 ohm headset yyp	Veropins 1 or 13 17 Egg insulators 6p Panel ''S' meter 2" 61:80 Slow motion dial 77p, 84p, 61:10 R substitution box 61:80 C Substitution box 61:65
	Panel ''S" meter 2" £1.80
2 ¹ / ₂ speaker 8 ohm 38p	Slow motion dial 77p, 84p, £1.10
4 BA belte pack	C Substitution box £1.65
6 BA nuts pack IIp	C Substitution box
20 IC's with data £1.10	10-40 10-120pf 3p
1-200, D.C. p.s.u. 1A stab. 111-80 21° speaker 8 ohm 38p 3° speaker 8 ohm 48p 6 BA bolts pack 11p 6 BA nuts pack 11p 20 1C's with data £1-10 G Whip tribander £1-16 Goils £4-40	Service head/mic. set £1.40 Panel mains neon 20p
G whip tribander £11-38 Coils £4-40 G whip 160/80m £9.90	Panel mains neon 20p
G with too loom 29.90	Meter test prods and leads 38p
G Whip flexiwhip £9:46 Coils £4:67 G Whip basemount £1:59 Wightraps standard £3:00	In line fuse holder 8p 20mm, fuse links 500ma
G Whip basemount £1.59	to 3A 2p
	36" chrome Whip aerial 44p
Wightraps high power £4.10	56" chrome Whip aerial 88p
Shure 201 £5.50 Shure 444 £13.20	Mini push switches 13p
	Ali boxes 2½" x 4" x 1" 27p 2½" x 4½" x 1" 27p
Dynamic 50K ohm P.T.T. £3-95 "J" Beam Halo £1-82 Boom mic (ceramic) £4-95 4 digit impulse counter 12p	$2\frac{2}{4}$ " $x 5\frac{2}{4}$ " $x 1\frac{1}{4}$ " $30p$
"J" Beam Halo £1.82	2 ¹ / ₂ ″x4″xl ¹ / ₂ ″ 29p
Boom mic (ceramic) £4.95	2.≩‴x3″xl≩″ 27p
4 digit impulse counter 2p	7½″×4″×1½″ 48p 3½″×4½″×2″ 40p
4 aigit impulse counter 12p 50 resistors 17p 50 distors 22p 50 capacitors 55p 50 disc ceramics 32p	3" x 5" x 1 ² 33p
50 capacitors 55p	Wander plugs black or red 4p
50 disc ceramics 33p	Banana plugs black or red 5p
20 wire wound resistors 15p	Phono plugs 7p
10 mixed potentiometers 50p	
10 mixed wafer switches 80p	Phono sockets double 12p Phone sockets four way 10p
10 croc. clips 40p	Ferric chloride lib bag 35p
Mixed sleeving pack 15p	10 · Imfd 400v. capacitors 17p
American flat 2-pin plug 10p	10 mixed electrolytics 35p
Line socket for above 10p	10 mixed silver micas 12p
14 and 16 way DIL sockets 17p	3 C60 cassettes (screw fix) £1.00
Second-hand equipment :	R.F. test oscillator £11.00
Sentinel 2m. converter £12.00	
KW Pepmeter £10.00	KW 2000A D.C. p.s.u £25.00
KW Pepmeter	Ex WD morse key 53p Swan 350 D.C. p.s.u £30.00
Pye Vanguard hiband £8.00	Swan 350 D.C. p.s.u £30.00 Ten Tec PM23 Xceiver £30.00 Heath 5" lab scope £35.00
Eddystone EC 10 £40.00	Heath 5" lab scope £35.00
Eddystone 750 £60-00	
Fye vanguard niband 16000 Eddystone EC 10 440-00 Eddystone 750 £60-00 Trio 9R59DE £68-00 KW Viceroy III £66-00 Transistor GDO and coils £11-00 £11-00	p.s.u £155-00
Kww viceroy III Loo-UU	n.s.u

QSL POCKETS for 120 cards 40p incl. VAT/Post. We are looking for good condition modern transmitters and receivers etc. and will pay cash or give good trade in prices. Please let us have details with sa.e. for offer. PLEASE ADD EXTRA FOR CARRIAGE. S.A.E. FOR LISTS MAIL ORDER TO


(Telephone 63982) 28 HILLCREST AVENUE, SCARBOROUGH, YOI2 6RQ

telesonic marine

MARINE ELECTRONICS ENGINEER

Are you experienced in installing and servicing marine electronic equipment such as Radar, Navigation Equipment, and Radio Telephones. We require such a man for a fascinating job travelling to luxury yachts, etc., all round the country. If you live near London and are able to drive, a good salary awaits you working in an idyllic friendly atmosphere.

Apply: Telesonic Marine Ltd. Tel. 01-387 7467



We have the following preselec your receiver/antenna system, all a have built-in antenna tuners as sta	are amplifiers and
P.M.IIA mains, valve, 1.8 to 32 M	Hz £9.85
P.M.IIB battery, solid state, 1-8 to	32 MHz £9-10
P.M.IIBX mains, solid state, 1.8 to	
P.M.IID battery, solid state, ex gain, listen thru, 1.5 to 34 MH	tra high z £11-50
P.M.IIE mains, valve, 1.8 to 3 listen thru. (Latest model) .	
P.M.IIA/Calib. Spec. at P.M. with I MHz marker integral .	IIA but £14-15
P.M.IIE/Calib. Spec. as P.M.IIE I I MHz marker integral	out with £15·15
We also have two nice calibrator	s :
P.M.VIII battery, I MHz, 100 kHz and I kHz modulation	., 10 kHz £12.60
P.M. IX mains, I MHz, 500 kHz, 50 kHz, 10 kHz, 1 kHz mod., gain	
These prices are complete, nothin postage 27p. Send for full details what receiver/ant you have.	ng extra for VAT, and let us know
UAMCEAD ELEC	TRUNICS

HAMGEAK ELECIKUNICS (OFFICE) 2 CROMWELL ROAD, SPROWSTON, NORWICH, NOR 65R



The very finest in FM transceivers. Fully tunable, both Rx and Tx, by a 135 MHz V.C.O. *phase locked* to an 11 MHz V.F.O. Ideal for the operator who prefers true continuous tuning rather than separate channels/VXO. Automatic Repeater Operation. With the "Tx Freq." switch at Duplex A or Duplex B, the Tx frequency is automatically shifted relative to the Rx frequency by means of a single crystal. As standard, the Duplex A shifts the Tx frequency 600 kHz lower to conform with all European and U.K. repeaters. Should another shift be required, it is achieved by simply plugging the appropriate crystal into the Duplex B facility. All solid state, AC or DC operation. 10W output (continuously variable), two optional crystal channels for local nets etc., 0.4 uV for 20 dB quieting, dual crystal calibrator (100 kHz and 50 kHz) R.I.T., centre reading discriminator meter, built-in SWR meter. Complete with microphone. U.K. AGENTS :

LOWE ELECTRONICS 119 CAVENDISH ROAD . MATLOCK . DERBYSHIRE . DE4 3HE

SMALL ADVERTISEMENTS

("SITUATIONS" AND "TRADE")

6p per word, minimum charge £1.00. No series discount. All charges payable with order. Insertions of radio interest only accepted. Add 50% for Bold Face (Heavy Type). Box Numbers 15p extra. No responsibility accepted for transcription errors. Replies to Box Numbers should be addressed to The Short Ware Magazine, 55 Victoria Street, London, SW1H 0HF.

TRADE

JR-310 super de luxe, Top Band, calibration unit, 29.5 to 30.1 MHz coverage, better on 40m., send for test report, price £93.50 including VAT. Also JR-310 accessories, VAT and post paid: 10AZ, CW or SSB filters, £16.50. Crystals, specially made wireim (sorry, no mod. details) for Top Band, £3.00, and 29.5 to 30.01 MHz, £3.30.—Leeming, G3LLL, Holdings, 39/41 Mincing Lane, Blackburn, Lancs., BB2 2AF. (Tel: 59595/6).

QSL Cards for Tx and SWL. Send s.a.e. for samples stating which type required.—Beaumont, G5YV, 8 Ashfield Avenue, Morley, Leeds, LS27-0QD.

QSL Cards: Tx, G8, SWL. One to four-colour designs. Good selection. Send s.a.e. for samples. --Printon, 105 Fleetwood Street, Preston, Lancs, PR2 2PT.

VERNITRON Ceramic Filter Resonators, 455 kHz. Special types for SSB and NBFM. Send s.a.e. for list.—Amatronix Ltd., 396 Selsdon Road, South Croydon, Surrey, CR2 0DE.

QSL CARDS and G.P.O. approved Logs (hard back), prompt delivery. Send 5p s.a.e. for samples.—Elmtree Press, Looe, Cornwall, PL13-1JT.

READERS ADVERTISEMENTS

3p per word, minimum charge 50p payable with order. Add 25% for Bold Face (Heavy Type). Please write clearly, using full punctuation and recognised abbreviations. No responsibility accepted for transcription errors. Box Numbers 15p extra. Replies to Box Numbers should be addressed to The Short Wave Magazine, 55 Victoria Street, London, SWIH 0HF.

READERS

WANTED: Modern communications receiver, transmitter or transceiver; also want AR88. Will pay cash for the right equipment, and collect.— Taylor, 5 Luther Road, Winton, Bournemouth (50400), Hants.

WANTED DESPERATELY: HRO coil packs, especially bandspread. State frequency range and price, please.—Beauchamp, Ward 8, Romsley Hill Hospital, Farley Lane, Halesowen, Worcs. B62 OLL.

SELLING: DX-100U, resprayed cabinet, solid-state HT, very good condition, £35. Buyer collects. K.W. SWR bridge, £8.—Wiseman, G3PXV, 3 Squires Close, Somersham, Huntingdon. (Tel: 0487 4489).

FOR SALE: Drake R-4B receiver, 9 months old, £185; Leak stereofetic tuner, as new, £40.—Barry, G3UFU, 15 Fairlawn Court, London, W4 5EE. (Tel: 01-994 6931).

SALE: Property of late SWL Vernon Porter: Trio JR-500S, £35 or near offer; PR-30X preselector, £3; Joystick and Joymatch, £5; Eddystone elliptical speaker, £1; Headphones, £1; The Lot, £40. Buyers to arrange carriage.—Baker, G3WTV, QTHR. (Tel: Wheathampstead 2629, Herts.).

Why go hunting for components when there's CATALOGUE 7



II2 pages

- Transistors, I.C.s, Thyristors, etc.
- Rs and Cs of all kinds
- Pots

GENUINE DISCOUNTS COMPUTERISED HIGH-SPEED SERVICE



Look it up in Catalogue 7 first. Packed with components, attractively priced, brand new and guaranteed to spec. You are more likely to get the things you want from ELECTROVALUE and there are excellent discounts too.

want from ELECIROVALUE and there are excellent discounts too. Anything over £2 (except Baxandall speaker) send carriage paid—in U.K. And with Catalogue 7 you get a 25p Refund Voucher usable on orders for £5 or more list value. Catalogue 7 also includes useful diagrams and data.

ELECTROVALUE LTD.

(Dept. SWF) 28 St. Judes Road, Englefield Green, Egham, Surrey TW20 OHB (Telephone : Egham 3603) Northern Branch, (Personal callers only) 680 Burnage Lane, Manchester (Telephone: 061-432, 4945)

REG. WARD & CO. LTD	(G2BSW)
WE ARE OFFICIALLY APPOINTED K.W	AGENTS FOR THE
SOUTH WEST (Somerset, Dorset,	Devon, Cornwall)
KW Atlanta with p.s.u	£210-00
KW 2000B with p.s.u.	
KW 2000E TCVR.; & A.C. p.s.u	£265·46
KW 202 Receiver with matching speaker	£148•18
KW 204 Transmitter	£160-00
KW 1000 Linear	£135-45
KW 101 VSWR Meter (52 or 75 ohm)	£8·26
KW 103 VSWR Meter and Combined Power	
KW E-Z Match, 10-80m, ATU	£16-55
KW 107 Combined E-Z Match, VSWR an	a K.F. Power
Indicator, Dummy Load and Antenna Switch KW Trap Dipole 70' 75 ohm Twin Feeder	for 4 Outlets £46.36
KW Trap Dipole 70' 75 ohm Twin Feeder KW Trap Dipole 97' Coaxial Feeder	
	410
KW Trap Dipole with Balun KW 3-way Antenna Switches (for coax)	
YAESU	£4+27
CDEOR American Breads Breathing	£59-00
FT101 260w. Transceiver, with mic.; spkr	
FR50 + Cal. WWV	(13 44
FT200 Transceiver and FP200 A/C PSU	(100 00
FR400SDX Rx. (with 160 and 2m.)	
SP400 Speaker	411 44
Casion 24 hour Digital Clocks	(7.4)
EDDYSTONE RECEIVERS	
EC10 Mk. II £99-00: New Model 1000, £24	6.50.
WE ARE THE DISTRIBUTORS OF	EDDYSTONE
PROFESSIONAL RECEIVERS FOR TH	
SHURE MICROPHONES	
Model 444, £13.50 ; Model 201, £5.70.	
USED EQUIPMENT	
Eddystone EC10 Mk. 2, As new. Few hours u	se only £80.00 inc. VAT
ANTENNAE J-Beam 2 metre Beams in st	
In a state of the	Alfr coile IAG Conner
Joymatch A.T.U.'s, Stolle Ant. Rotators. I Antenna Wire and Ribbed insulators, T-in	sulators. U.H.F. Co-av
Plugs and Sockets. 75 and 52 ohm Co-ax.	Cable.
R.C.A. VALVES for KW and Heathkit equipr	
I ALVES TOP NVV and HEATNKIT EQUIPT	CIA ACRA ADNO 4455
6LQ6, 6GES, 6EA8, 6GW8, 6GK6, 6CM6, 60 6EW6, 12BA6, 12BE6, 12B26, 6JS6C, etc. and	-LO, OCBO, OBNO, 6130,
TRADE INS WITH PLEASURE. OUR STOC	K OF GOOD SECOND
HAND EQUIPMENT CHANGES DAILY	LET US KNOW YOUR
REQUIREMENTS.	
Due to currency fluctuations prices of impor	ted equipment are liable
to alteration. Add 10% VAT to all prices	
WE STOCK R.S.G.B. PUBLICATIONS,	LOG BOOKS, Etc.
HP TERMS AVAILABLE CARRIAG	E EXTRA ON ALL ITEMS
AXMINSTER - DEVON	Telephone: 33163
	-

EXCHANGE OR SELL: KW-2000E, mint, 8 months old, £195 or EXCHANGE for late mint Eddystone EA-12 with cash adjustment; Eddystone 888, excellent condition, £45.—Barker, 372 Gosbrook Road, Caversham, Reading, Berks. WANTED: Stereo-Decoder 64 for Kuba Imperial radio choscie 1624 DW

WANTED: Stereo-Decoder 64 for Kuba Imperial radio chassis J-664, FM/stereo, by Telefunken, or address of known dealers.—Hinchliffe, 51 Merrions Close, Great Barr, Birmingham, B43 7AS. WANTED: Pye Model 1101 Cambridge SW mains receiver with 9 valves. Either hought or ex-

WANTED: Pye Model 1101 Cambridge SW mains receiver with 9 valves. Either bought or exchanged for Eddystone Mk. II receiver still under guarantee.—Whitely, 25 Pine Road, Todmorden, Lancs. OL14 8EE.

FOR SALE: Heath HP-13A DC/PSU, £25; 80m. G-Whip, £7; Home-built 4-H.P. rotator complete with control gear, split sprocket for 2-in. mast, should turn anything, £10; Joystick and tuner, £3; HRO Rx with 7 coils, £15; Ex-Japanese Navy meters (W.W.II), two 50 mA., one 100 mA., one 20 mA., one 600v., these meters are marked in English and Japanese and could be collector's items, £5 each, or £20 the lot. All items are in good condition. Carriage extra. (Plymouth).—Box No. 5194, Short Wave Magazine Ltd., 55 Victoria Street, London, SW1H-0HF.

SELLING: Trio 9R-59D with voltage stabiliser and built-in crystal calibrator, recently re-aligned, mint condition, £30. Offers?—Shawdon, 25 Audley Road, London W.5. (Tel: 01-998 4335).

EXCHANGE OR SELL: Decca Legato cassette tape recorder, mains/battery, auto volume control, brand new, value £25. Exchange for communications Rx. Offers please?—Ring Lindars, East Grinstead 23950.

FOR SALE: Hammarlund SP-600JX receiver, with handbook, good condition, £80 or near offer. Buyer collects.—Street, Greggs House, Collington, Bromyard (3319), Herefordshire.

SALE: Trio JR-310, full coverage, narrow filter fitted, £60. Carriage extra.—Ring Coles, Steeple Aston 609 (Oxon).

SALE: TA-33Jr. aerial system, £20; RTTY terminal unit, AP.66862, with AP.66863 power supply, £8; Creed 7B teleprinter, no cover, £10; Teletype 14 teleprinter, £5; Pye 100-watt two-metre Tx with modulator, tatty but working well, £20; "K6AXN" trough lines, silver plated, for 23cm. £6. Lots more, s.a.e. for lists.—Robertson, Toll House, Wilburton Road, Stretham, Cambs.

WANTED URGENTLY: UHF Rx, coverage 1000-2600 MHz, must be in first class working condition. Details and price please.—Barkham, 63 Stanley Road, Broadstairs, Kent. (Tel: Thanet 67339 after 6 p.m.).

FOR SALE: Complete modern RTTY set-up, consisting of Kleinschimdt teletypewriter page printer Type TT271B/FG, reperforator-transmitter tape printer Type TT272A/FG, with operating table Type TT65/FG. Both printer and reperforator are complete with change-wheels for 45 and 50 bauds. All functions are switchable from reperforator front panel making the complete equipment extremely neat and versatile. T/Distributor is built-in alongside reperforator. Complete with rolls of paper/tape and copy of the latest RSGB "RTTY Handbook." If you are an RTTY addict, this array will satisfy both you and the XYL! All unite switchable for 20 mA. or 60 mA. line current. In excellent condition and working order, £50 The Lot. Carriage probably arranged at cost. or shared. Also Eddystone 680X RX, 480 KHz to 30 MHz, with xtal filter and variable selectivity, in excellent working order, £55. Carriage at cost.—Smyth, GM3XNE, 4 Afton Place, Ardrossan, Ayrshire KA22 7JD. (Tel: 0294 67326).

SALE: Liner-2 complete with fitted "Solid-State Modules" pre-amp, new and in impeccable condition, unrepeatable bargain, £97.50.—Elvy, 21 The Paddocks, Callis Court Road, Broadstairs, Kent.

SELLING: Insulated copper aerial wire, 100 feet for 50p or 100 yards for £1; s.a.e. for sample and lists. U2-size nickel-cadmium rechargeable cells, £1·50 each or 4 for £5·50; Astrad solar radio, £23; Battery wall lamp, £1; Portable radiogram, £11; Pye car radio No. 2041 with speaker kit, £18; Twoband alarm radio, £10; Car push-button radio, £11; Four-band car/portable radio, £10; Worldmaster FM/AM/SW1/SW2 AC/DC radio, £25; all radios guaranteed. AC adaptors 6, 73, 9v., £2·50; Zenith binoculars with cases, 8 x 30, £9; ditto 10 x 50, £10·50; electric car aerial, £6; mains digital clock, £5; Battery digital clock, £7·50. (Co. Tyrone).-Box No. 5199, Short Wave Magazine Ltd., 55 Victoria Street, London, SW1H-0HF. SALE: The contest winning QTH of G3FXB at

SALE: The contest winning QTH of G3FXB at Southwick, 5 miles from Brighton. Close to sea and South Downs. Large terrace property with 3 bedroom, 3 reception, etc.; 120-ft. garden with 60-ft. BXI crank up tower and tri-band Quad, summer house, etc. Price £11,250.—Slater, G3FXB, QTHR. (Tel: Brighton 593382).

(Ie: Brighton 593382). SELLING: U.S. Air Force valve voltmeter Type TS505D, top quality instrument, with all leads. probe, manual etc., £45. Airborne model BC-221 frequency meter (Type TS164/AR), £30. Both items new and perfect, carriage extra. WANTED: Collins 51S1 or AR8516L in perfect condition. Details and price please. (Lancs.).—Box No. 5195, Short Wave Magazine Ltd., 55 Victoria Street, London, SW1H-OHF.

WANTED: R.209 circuit diagram or details; also mains and S-meter mods.—McMillan, 11 Brynland Avenue, Bristol BS7 9DR. FOR SALE: Teleprinter Type '7B with silencer

FOR SALE: Teleprinter Type '7B with silencer cover and spares, £12. 6S5 auto Tx, £6; 7TR reperforator, £6; all 24v. Motor speed stroboscopes, £1; boxes of '7B spares, 75p each. Printing reperforator No. 1, 160v., £10; 3 boxes of sprocket '7B paper, £1; Teleprinter table with 160v. and 80-plus-80v. supplies, £2; RTTY receiver adaptor, Field CFS No. 1 ZA-39384, £3; 62 Set, as new with accessories, £10. Carriage extra.—Jelly, G4BTW/G8EOO, QTHR. WANTED: Collins R.389 receiver; Terminal units CV432/UG, CV717/U and CV483/URA17; Teletype 32 page printer: Hammarlund SP-600VLF receiver:

WANTED: Comms K.359 receiver; Terminal units CV432/UG, CV717/U and CV483/URA17; Teletype 32 page printer; Hammarlund SP-600VLF receiver; Racal RA137 LF adaptor; any modern telegraph test equipment. Details and price please.—Passfield, 30 Greenleaf Close, Tulse Hill, London S.W.2. (Tel: 01-674 5825).

SALE: Codar A.T.5 Tx and AC/PSU, £25; matching T.28 Rx, £10. Heathkit RA-1, needs slight attention, £25. G.E.C. Miniscope in carrying case, £7. Eddystone broadcast Rx, coverage 550 kHz to 30 MHz, similar in appearance to Eddystone 840, £25. Buyers collect.—Wright, G3KVE, QTHR. (Tel: 051-525 3701). CEULING: Heathkit CB-78 6 hand general coverage

SELLING: Heathkit GR-78 6-band general coverage receiver, 190 kHz to 30 MHz, AM/CW/SSB, with crystal calibrator, S-meter, ANL, AVC and rechargeable battery (mains/12v. DC), tested and aligned by Heathkit, £60.—Bushby, 7 Robin Grove, Harrow, Middlesex.

FOR SALE: Trio 9R-59DS receiver, good condition. —Sharples, G3YYC, 90 Sharples Avenue, Bolton. Lancs.

FOR SALE: Solartron DS-19 double-beam storage oscilloscope, £40, or will exchange for standard double-beam 'scope. Radio controlled model boat, £10. Untested 4-channel R/C Tx/Rx, £10. Philips car cassette player, £10. Binatone car cassette player, recently overhauled by makers, £10. Will deliver short distances.—Ring Lawrence, G8IAL, Redhill 61306 after 7 p.m.

Stuck for an Aerial Change Over Relay?

We can help you out, including the 23 cm. men. We can offer solid state T/R switches, incorporating PIN diodes, in a stripline package, which are capable of handling the full legal limit on any band up to and including 23 cms. Typical performance figures at I GHz are:

Insertion loss.Not greater than 0.2 dB.Isolation.Not less than 28 dB.VSWR.1.15 ; 1

VSWR. 1-15; 1 Only one positive supply is required to switch on either port, no "holding off" bias is required on the "off" side. Maximum switching current is 100mA, and switching speed is not greater than IuS. The price, including circuit and gen, is $\pounds 2$ -75 inc. VAT. Alternatively we can offer a complete T/R relay, containing all necessary isolating and biasing components, and housed in an aluminium box, 1-7 x 1-7 x 1-0 having coaxial flying leads on the RF side, and feedthroughs on the DC side. These assemblies have been checked up to 30 watts of AM at 70 cms, and do a fine job at this level. We are currently using this assembly in our TC9 Trans mitter.

	ICER					
Complete, with circuit, and (5 mon	ths gua	arantee	. inc	luding VAT.	
Current prices of our standa	rd ran	ige of a	equipm	ent is	as follows :	
TC5 2 watt Transmitter					£38-50	
TC6 Mixer VFO					£33.00	
TC7 Tunable I.F	• • •			•••	£49·50	
TC9 10 watt Transmitter	•			•••	£93.50	
2 Metre Aerial Filter					£6.00	
TC7 Bandsearcher					£4-80	
GBAEV 2 Metre Convert	ег		••••	•••	£14-30	
All prices include VAT. Large	e SAE	for fur	ther d	etails	and delivery	
positions. See earlier Ads. for	r Pics.	Term	s : CW	O or	10% deposit	
with balance on Pro forma li						

THE FIRM TO CONTACT FOR ALL YOUR 2 METRE GEAR, BUY BRITISH AND HELP OUR BALANCE OF PAYMENTS. GIVE TED SOME QRK.

78B High Street, Bridgnorth, WV16 4DS, Salop

Tel.: 074 62 4082

SPECIALS FOR THE AMATEUR

2 Metre Transmitter Unit on heavy duty Pc B, E90 Fosc. 5854 trip, EL95 doubler QQEO 3-12 PA (10w). Pc B contains phase mod circuit—needs 8 meg crystal. Complete with circuit ... £4-50

NEW EQUIPMENT

Asa	hi MEllN.	SWR	Meter	(very	accu	rate)	
1	ndividually	calibrat	ed				£18.50
Ha	nsen SWR/I	Field St	rength	Meter	•••	•••	£4•25

Send S.A.E. for descriptive data and list of many other components and test equipment.

Prices include VAT and Postage.

JH ASSOCIATES LIMITED

Cricketfield Lane, Bishop's Stortford, Herts.

Tel.: 027-556347 Telex 81675

VHF FET's similar to 2N 3819 at 3 for 60p.

- VHF FET's similar to 2N 5245 (TIS 88), 36p ea. P CHANNEL MOS FET's 6 for 55p with data.
- SUB-MINIATURE CERAMIC TRIMMERS 4.7pf to 20pf at 3 for 10p.
- 5 GENERAL PURPOSE OP-AMPS untested 55p with data
- SPECIAL OFFER OF BRAND NEW PRINTED CIRCUIT BOARDS Type I with Two 2N 3866 with Heat Sinks, 3 Ferrite Transformers at 75 p; Type 2 P.C. Board with Three 2N 3866 and Heat Sinks, Three Ferrite Transformers, 4 R.F. Chokes at £1.10; Type 3 P.C. Board with 2 Ferrite Transformers at 12p.
- DIVIDE BY 2 300 MHz COUNTERS at 80p ea. with data
- 250mW I.C. AUDIO AMPLIFIERS with data at 35p
- 1100 PIV I AMP WIRE ENDED SILICON DIODES at 12p ea. 1100 PIC 3 AMP WIRE ENDED SILICON DIODES at 16p ea. FX III5 FERRITE BEADS at 16p doz.
- 10 SILICON BRIDGES 10 Amp. Untested Miniature at £1.25. 600 MHz TRANSISTOR ARRAY Like CA 3045 untested with data at 5 for 55p.
- 10-7 MHz CERAMIC FILTERS with modification details for 10 kHz Bandwidth at 27p.
- Bandwidth at 27p. SMALL SCREENED YHF CHASSIS with 5 AFZ12, 2 BF 160, Ferrite Transformers, Tubular Trimmers, etc. at £1-25. COMMUNICATION SERIES OF 1.C's untested consisting of IxR.F., 3xI.F., 2xVOGAD, 2xAGC, IxHeadphone Amplifier, 2xDouble Balanced Modulator, IxMixer. The 121.C.'s for £3 with data. CAMBION CERAMIC COLL FORMERS $\frac{1}{2}$ % 1^m at 3 for 10p.
- MINIATURE FERRITE TRANSFORMERS at 5p ea

MINIATURE FERRITE TRANSFORMERS at 5p ea. RTL VARIABLE COUNTER From 2 to 8 in Ten Lead TO 5 Can untested with data at 5 for 50p. TEXAS RF AMPLIFIER NPN TRANSISTOR type BF 596 400 MHz, 12p ea. 5 for 50p. RCA 2N 5838 250 Voit 100 Watt NPN POWER TRANSISTORS Ex New Equipment, 50p ea. 5 for f2. NEWMARKET NKT 214 GENERAL PURPOSE PNP TRAN-SISTORS. 20 for £1.30. X BAND GUNN DIODES at £1.65 ea.

BIRKETT J. **Radio Component Suppliers** 25 THE STRAIT, LINCOLN, LN2 1JF. Telephone: 20767

NEW FROM "EMU-UNITS"

This is the ideal way to adapt your Rx to take best advantage of the many excellent FM transmissions now to be heard on the VHF bands with the least possible work involved. Here are some details of this fine Unit.

There is only "one" connection to be made to your receiver, a small capacitor to the last IF stage via co-ax cable. A low impe-dance loudspeaker can be connected to the output sockets, there is in the region of I watt of audio, adjustable by a volume control on the case. To give you noise-free reception between stations, or while monitoring a particular channel, an excellent Squelch is fitted. This is also controllable to suit conditions of working.

Another feature is that a control voltage is available, and is brought out to a miniature lack socket. This can be used for a number of purposes, e.g. a tuning meter, applying AFC to the Rx osc. or even locking the station VFO to the muted receiver.

IFs of 450 kHz, 1.6 MHz or 10.7 MHz are available and is suitable for the majority of receivers. A well smoothed DC supply of 12 volts at 150 m/As is required to power the unit. This FM adaptor employs two Linear I/Cs and six silicon transistors.

If you are building a receiver or modifying an existing one, I can supply a P.C. Board version of this "Emu-unit," otherwise it is housed in an attractive box.

PRICE	£13-50 P	P.C. Version £11.50			
STILL AVAILABLE					
EMUMARKER	EMUPRESSO	DR EMUMARKER 25			
Crystal Calibrator	Speech Proc	essor 25 KHz Version			
£8•50	£7-80	£9.00			

All prices post paid and with full money back guarantee if not satisfied.



WANTED: BC-454 receiver covering 3-6 MHz, must be in full working order. Details, and price in-cluding carriage please.—Varey, The Cottage, Ings Lane, Molescroft, Beverley HU17 7JY, East Yorkshire

WANTED: Ex-QRT restarting from scratch, everything required-no time to build, whole station

or separate items. Must be New and in Excellent condition. Details and price please. (Sussex).-Box No. 5196, Short Wave Magazine Ltd., 55 Victoria Street, London, SW1H-0HF.

EXCHANGE OR SELL: Barlow-Wadley Mk. II in

E XCHANGE OR SELL: Barlow-wadley MR. If in ⁴ mint condition. Offers or exchanges?—Ring Sutcliffe, Bradford 676556 after 6 p.m. **F**OR SALE: K.W. Viceroy Mk. III and Trio 9R-59DE, both in excellent condition. £80. Will consider selling separately.—Leyland, 72 Cliveden Road, Chester (22441), Cheshire.

SELLING UP: Eddystone 770R, just checked and re-aligned, complete with ground plane aerial and lead-in.—Ring Dixon, Stannington 386 (Northumberland)

land), **E**XCHANGE: Yaesu FRD-SX400, mint, covering 160-2m. FOR 940, SP-600, 730/4, BRT-400E (or W-H-Y coverage-wise?), cash adjustment required. (Kent).—Box No. 5197, Short Wave Magazine Ltd.. 55 Victoria Street, London, SW1H-0HF. **S**ELLING: Trio TS-510 in mint condition, with mic.. SWR meter and Z-Match unit, £145. Carriage extra.—Elsworthy, G4AYG, 2a Steele House, Dover-court, Essex. (Tel: Harwich 6948, evenings). **CALE: Heather RAL communications receiver.**

SALE: Heathkit RA-1 communications receiver, amateur band coverage 160-10m., with built-in S-meter, noise limiter, crystal filter etc., an excellent receiver in good condition, £21.-Ring Jones. G4CMF, home 01-764 3881, office 01-920 8587.

WANTED: Receiver, preferably Eddystone type. also Transmitter, such as K.W. Electronics, both for SSB operation, or a Complete Station, For SALE: Three portable masts, two boxed.—Under-wood, G3ESO, 4 Earls Court Road, Amesbury, Wiltohire

FOR SALE: All-Band SSB Tx/Rx FT-250, runs about 240 watts, with push-to-talk microphone, very compact and in first-class condition. Changing hobby interest, so bargain for quick sale at £130. Also a CR-100 receiver at £15. Buyers to inspect and collect.—Hurst, 31 Avondale Road, Fleet (5831),

WANTED: Eddystone EC-10 receiver. Details and price please.-Ring Jones, G4CMF, home 01-764 3881, office 01-920 8587.

SELLING: Hammarlund SP-600 receiver, coverage SELLING: Hammarlund SP-600 receiver, coverage condition and in beautiful cabinet, with handbook and speaker, £85. An Eddystone 940 Rx in as-new condition, £95. Also many copies "RSGB Bulletin," "Short Wave Magazine" and such — offers? WANTED: Receivers such as Hallicrafters SX.42, SX.122, Hammarlund HQ-145, HQ-180, Sony CRF.230 and similar.—Andrews, 12 Malton Way, Clifton, York (59035), Yorkshire YO3 6SG.

SALE: Eddystone 680X receiver, in excellent condition, £75 or a reasonable offer near this figure. -Nutt, 3 Cawdon Grove, Dorridge, Solihull, Warks. (Tel: Knowle 4559).

FOR SALE: G.E.C. BRT-400E receiver, covering 150 kHz to 30 MHz in six ranges, with S-meter, BFO, etc., and K.W. speaker, price £70 complete. (Change of QTH forces sale).—Ring Stuart, Caterham (Surrey) 48342.

SELLING: Receiver R.206 Mk. II, in excellent con-D dition, with long-range Adaptor, PSU, manual and set of new valves, £25. Also boxed set of valves for G.E.C. BRT-400 receiver, £2. And a National SMeter for the HRO receiver, £1.—Ring Billington, 0.656 0822 ofter 20 pm 01-656 9882 after 8.0 p.m.

SALE: R.C.A. AR88D receiver, with manual and SALE: R.C.A. AR88D receiver, with manual and speaker, £35. Also a BC-221 frequency meter, with charts and PSU, £15.—Minett, G3WPP, 50 Timber-dine Avenue, Worcester, WR5 2BD. WANTED: Roller-coaster coil, at least 3 in. diameter by 8 in. long. Must be in good condi-tion.—Felton, G3XZF, QTHR. WANTED: A Trio 9R-59DS, must be in mint con-dition.—Ring Jenson Nutley 2955 (Hole 1)

dition.—Ring Jepson, Nutley 2855 (Uckfield, Sussex).

FOR SALE: Class-D Wavemeter No. 2, at £7 (buver to collect). WANTED: CRT Type 900E. or 1474C. -Pheasant, G4BPY, OTHR. COING TRANSCEIVE: So selling Trio JR-310 in

GOING TRANSCEIVE: So selling Trio JR-310 in immaculate condition, fitted Kokusai SSB filter, FM discriminator and calibrator, yours for £60. Also a Medco LPF, £5. — Ring Pedley, G4CKL, Manefield (Notts.) 23801, evenings. SALE: Trio 9R-59DS receiver, brand new in original packing, £35.—Ring Morgan, G3MEM, Kidmore End 073525 3701 (Reading, Berks.). FOR SALE: RC.410R synthesised receiver, fully digital readout to 100 Hz coverse 2:0 to 21

digital read-out to 100 Hz, coverage 2.0 to 31 MHz, accepting modes A1, A2, A3, A3A and A3J. Price £260.—Box No. 5200, Short Wave Magazine, Ltd., 55 Victoria Street, London, SW1H-0HF.

FOR SALE: Trio 9R-59DS receiver, fitted stabiliser. brand new condition, approx. 5 hours use only, f35.—Webb, 17 Lycetts Orchard, Mill Lane, Box, Wilts

Wand Dice Heathkit SB-101 and HP-23B. Details

Heath HM-102 wattmeter-bridge, £11; K.W. E-Zee Match, £12; J-Beam 8-ele 2m. Yagi, £3. All the above in as-new condition. AR-22R rotator, used but in good order, £17.-Shepherd, G8HAI, Tel: 01-467 2023 or 8998 (N. Kent).

SELLING: APR-4Y receiver, latest release, with miniature valves, £28; Army receiver, £7.50, s.a.e. please.—Boushear, 8 Buxton Close, Atherton, Manchester

WANTED: All types of Hallicrafters and Hammar-lund receivers. particularly Models SX-42A, SX-62A and SX-28A; old models working or in-complete considered. Also Eddystone 730/4. SELL-ING: Hallicrafters SX-100, immaculate, £80.—Wise. 55 Longacre Drive, Porthcawl (2635), Glam., S. Wale

WHY NOT rejuvenate that receiver, transmitter or piece of test equipment? Expert alignment and modifications to your requirements.-Ring Drybrough, G8HEV, Daventry (032-72) 3964.

WANTED: HRO-60 or -30 complete with necessary WANTED: HRO-60 or -30 complete with necessary coils and handbooks, must be in mint condi-tion, state history and price required; a Top Band AR38D or LF would be considered, with S. meter and speaker. Also required, a Hy-Gain 18AVT/WB (vertical) aerial. All letters answered. SELLING: Mosley A4-6 (vertical) aerial, complete, £6; Four 2-ft. copper rods for radials, £6. (Sussex).—Box No. 5198. Short Wave Magazine Ltd., 55 Victoria Street, London, SWH-0HF.

WANTED: Handbook for K.W. Viceroy Mk. III Tx. Buy or borrow for copying. State price.—Hat-tersley, Hill Top, Holymoorside, Chesterfield. (Tel: Chesterfield 6040 after 6 p.m.).

SALE: Save £20: Yaesu FR-50B Rx, six months old. with fitted Amphenol aerial socket, ext. speaker and padded phones, £55.-Stewart, 8 Somerled Avenue, Paisley PA3 4JT, Scotland. (Tel: 041-889 9010).

FOR SALE: Modified Marconi CR-100 Rx, with Smeter and handbook, f20. BC-221 type frequency meter SCR-211-AF, with calibration book and PSU, f15.—Ring Steggles, High Wycombe 24999.





751

NORTH WEST ELECTRICS

FDDYSTONE DIECAST BOXES JACKSON TRIO RECEIVERS CAPACITORS & DRIVES . DENCO COILS ... "RADIOSPARES" TRANS-FORMERS & COMPONENTS FIBRE GLASS BOXES . ALI. MINI COMPONENTS FOR BOXES FREQUENCY COUNTERS

Stamped addressed envelope for lists and quotations.

Most items as previous adverts still available.

769 STOCKPORT ROAD, LEVENSHULME MANCHESTER 19 Phone: 061-224 4911 MEMBER OF THE RADIO AMATEUR RETAILERS ASSOCIATION

G. W. M. RADIO LTD.

All prices include VAT and post/carriage.

TEST EQUIPMENT. All standard mains

NOISE GENERATORS CT82 for comparative Noise Factor measure-ments in Receivers covering 100 kc/s. to 160 mc/s. Clean condition, untested, £7:50.

IADIO TELEPHONES. All 25 kc/s. Cambridge dash mounting ingle channel, low band, £23. Also high band 6 channel, £30. Vanguard ook mounting, complete with control box, speaker and lead. AM258 igh or low band, £15. AM25T either band, £20. AM25 high band, channel, £30. All are less channel crystals and are checked for com-RADIO TELEPHONES. ple.eness.

REED RELAYS. 4 pole normally open, 5v. DC coil as used in recent Electronic Keyer design, 16p each (plus 10p post for any number). Also reed inserts 148⁻⁷ overall (body length 1-1"). Diameter -14". Max. ratings 250v. DC and 500 mA. Gold clad normally open contacts, 69p per dozen, £4-12 per 100, £30-25 per thousand.

TRANSMITTER P.A. UNITS, STC 74188. Tunes 2.8 to 18 Mc/a., manual or 28v, motor driven. 13" x 8" x 8". Pair CV518 (4x150) 28v, blower cooled, Bases are NOT U.H.F. type. Ideal basis for linear amplifier construction, 58-75.

Construction, 50:73.
RACAL Frequency Standard and Power Supply Unit for Channelizer MAISO. Comprises mains power unit giving outputs of 6:5%. II:5a, Negative 79%. and 250m.A).
Also contains 12%. crystal oven for 100 kc/s. crystal. Clean and untested, 57.
RACAL SSB Adaptors RA218 for RA17 and RA117 Receivers, clean and untested, 430.

Content and the set of the set

ECEIVERS B40a. "As new" condition, good working order. In riginal Ministry crates with all plugs, £55. RECEIVERS B40a.

All Receivers and Test Equipment are in working order at time of dispatch Carriage charges included are for England and Wales only. Telephone 34897

Terms: Cash with order. Early closing Wednesday.

40-42 PORTLAND ROAD, WORTHING, SUSSEX

SELLING: FR-400SDX receiver, in mint condition, £130 or near offer. FL-400, as new, PA valves unused, £105, or offer. HW-100 with RIT, speaker/PSU, £110. Also two-metre Transverter in matching cabinet, with integral 4CX250B and PSU, £75 or offer. Twin 4CX250B two-metre Linear in 19-in. rack mounting, offers?—Allen, G8FAP, OTHR

WANTED: Receiver Type R.209, 12-volt model, W must be in good condition and complete with power plug. Also Wanted circuit or manual for DST-100.—Cooper, 45 Nightingale Crescent, Bracknell (4168), Berks.

DON'T BUY A DIGITAL CLOCK

UNTIL YOU HAVE SEEN OUR LEAFLET AND SPECIAL DISCOUNT PRICE LIST FOR RADIO AMATEURS and S.W. LISTENERS. (s.a.e. please). WE ARE YOUR SPECIALISTS, HAVE THE MOST COMPREHENSIVE AND LARGEST STOCKS, CHECK EVERY INDIVIDUAL CLOCK, AND ALWAYS DESPATCH BY RETURN.

Aero & General Supplies

NANAIMO HOUSE.2 RINGWOOD AVENUE.

LEEDS LSI4 IAJ.

TEL. 658568

AMATEUR TELEVISION — S S T V

Interested in amateur television, fast scan or slow scan ? The British Amateur Television Club exists to inform, instruct and co-ordinate the activities of amateur television enthusiasts and publishes a quarterly journal "CQ-TV" covering reception, transmission, colour, constructional articles, SSTV news, contests, standards, etc.

Membership of B.A.T.C. costs only £1 per year, so why not send for an information leaflet today ?

Also available from B.A.T.C. : "Slow Scan Television" by G3RHI at **25p** plus 3p postage.

"SSTV Handbook" by W9NTP and WB8DQT published by 73 Maga-zine, 248 pages of SSTV information at £2 plus 20p post and packing.

THE BRITISH AMATEUR TELEVISION CLUB 64 Showell Lane, Penn, Wolverhampton, Staffs.

MADE MORSE !!! EASY

FACT NOT FICTION. If you start RIGHT you will be reading amateur and commercial Morse within a month. (Normal progress to be expected.) Using scientifically prepared 3-speed records you automatically learn to recognise the code RHYTHM without translating. You can't help it. It's as easy as learning a tune. I&W.P.M. in 4 weeks guaranteed. For Complete Course 3 Records & Books send £4-50 P.P.I. etc plus 10% (overseas £1 extra.) For further details of course Ring 01-660 2896 or send 4p stamp for explanatory booklet to:--S. BENNETT, G3HSC (Box 14) 45 GREEN LANE, PURLEY, SURREY

THE INTERNATIONAL TRANSISTOR DATA MANUAL FOR 1974

The improved and updated 1974 edition will be available in April. Basic characteristics on upwards of 20,000 transistors of inter-national origin with substitutes. Make sure of your copy. Order now direct from :

SEMICON INDEXES LTD., Free Post, Wokingham, Berks., RGII IBR

Price : £6.20 in U.K. £7.30 overseas (includes surface mailing)

ESSENTIAL BOOKS HOW TO MAKE WALKIE, TAI KIES FOR LICENSED OPERA.

TION. TION. Only 40p, p.p. 10p. MOBILE RADIOTELEPHONE EQUIPMENT HANDBOOK.
 MOBILE RADIOTELEPHONE EQUIPMENT HANDBOOK.
 Gives circuits data and illustrations plus some valuable modifications for amateur use for commercial radio telephone equipment including PYE and other popular makes. Price £4 including postage.

 HOW TO MAKE 2 AND 4 METRE CONVERTERS FOR AMATEUR USE. 60p, p.p. 15p.

 THE GOVERNMENT SURPLUS WIRELESS EQUIPMENT HANDBOOK.

 HADBOOK.
 Gives circuits, data and illustrations plus valuable information for British/U.S.A. receivers, transmitters, trans/receivers.

 With modifications to sets and test equipment.
 Latest impression, £3-25 including postage.

DIRECTORY OF GOVERNMENT SURPLUS WIRELESS EQUIPMENT DEALERS. Gives details of surplus wireless equipment stores and dealers including addresses plus equipment and spares that they are likely to have available. A valuable book, only 40p, p.p. 10p.

SECOND BOOK OF TRANSISTOR EQUIVALENTS AND SUBSTITUTES. Just published, Over 58,000 entries. Includes British, U.S.A. and Japanese transistors. Price 95p, post free.



AN ILLUSTRATED ENCYCLOPAEDIA OF BALLOON-ING. This remarkable book is the result of several years research into aeronautical literature. With nearly 200 pictures, 20 of which are in colour, 13" x 10". Published at £6-30. Knock down price £3-50, p.p. 50p.

THE FAMILY LAWYER. Provides a volume of answers to every-day problems, 750 pages fully illustrated concentrating on matters that affect the layman. Includes every conceivable aspect of the law. Published at £6-50. Knock down price £3-50, p.p. 50p.

law. Published at £6-50. Knock down price £3-50, p.p. 50p.
THE THEORY OF GUIDED ELECTROMAGNETIC
WAVES. The most comprehensive book yet written about;
waveguides, transmission lines, cavity resonators. Over 500 pages.
Ideal for anyone interested in Radar a1. UHF. Published at £11-50. Knock down price £4-50, post free.

THE SCATTERING AND DIFFRACTION OF WAVES. goldmine of information for the experimenter, amateur and scientist, Profusely illustrated, Published by Oxford University press at £1.60. Knock down price 80p, p.p. 20p.

MODERN ASTRONOMY. By a world famous astronomer, Start a new hobby. This informative book is an ideal handbook for the beginner and established enthusiast. Covers many develop-ments in astronomy. Detailed illustrations. Published at £2-60. K nock d wn price £1-25, p.p. 25p.

RINCIPLES OF FLECTRICITY AND MAGNETISM. Page & Adams. An important book for the student, electronics engineer and technician who wishes to improve his basic knowledge. 532 pages. Hardback, Fully illustrated, Published at £4-50, Knock-down price £1-50, p.p. 25p.

COMPREHENSIVE WORKING HANDBOOK OF SATEL-LITES AND SPACE VEHICLES. A handbook that provides important data both tabular and graphical enabling space scientists, technicians and telecommunication engineers to acquire a greater Important data both tabuar and graphical enabing space scientists, technicians and telecommunication engineers to acquire a greater working knowledge of satellite and space vehicle design, launching, orbiting, etc. Includes a detailed coverage of COMMUNICATIONS IN SPACE. An imposing book of 457 pages. Published at £8:20, but last dozen copies available at the trade price of £6:50, post free.

WANTED. Original handbooks, circuits and manuals for all com-mercial communications receivers, radio-telephone equipment, test equipment, etc, top prices pad.


PERSONAL CALLERS WELCOME AT OUR NEW SHOW-ROOM AND TRADE COUNTER at 138. Cardigan Road, Headingly, Leeds 6. The Norths largest selection of Radio and Electronics books plus thousands of books on ALL SUBJECTS at discount prices.

> **GERALD MYERS** (SW)

Publisher & Bookseller

All mail orders to our new address at :

138 CARDIGAN ROAD, HEADINGLY, LEEDS 6, YORKSHIRE, ENGLAND Tel. 787031



Imagine the thrill you'll feel! Imagine how impressed people will be when they're hearing a programme on a modern radio you made yourself.

Now! Learn the secrets of radio and electronics by building your own modern transistor radio!

Practical lessons teach you sooner than you would dream possible.

What a wonderful way to learn - and help qualify yourself for a new, better-paid career! No dreary ploughing through page after page of dull facts and figures. With this fascinating Technatron Course, you learn by building!

You build a modern Transistor Radio . . . a Burglar Alarm. You learn Radio and Electronics by doing actual projects you enjoy – making things with your own hands that you'll be prout to own! No wonder it's so fast and easy to learn this way. Because learning becomes a hobby! And what a profitable hobby. Because oppor-tunities in the field of Radio and Electronics are growing faster Electronics are growing faster than they can find people to fill the iobs

No mathematics, no soldering - yet you learn faster than you ever dreamed possible.

Yes! Faster than you can imagine, you pick up the technical know how you need. Specially prepared ou need. Specially prepared step-by-step lessons show you how to: read circuits – assemble components – build things – experiment. You enjoy every minute of it!

minute of it! You get everything you need. Tools. Components. Even a ver-satile Multimeter that we teach you how to use. All included in the course AT NO EXTRA CHARGE! And this is a course anyone can afford. You can even pay for it in easy payments - in fact you could make extra cash from spare-time work when you've turned yourself into a qualified man through B.I.E.T. training.

So fast, so easy, this personalised course will teach you even if you don't know a thing today!

No matter how little you know now, no matter what your back-ground or education, we'll teach you. Step by step, in simple easy-to-understand language, you pick up the secrets of radio and electronics.

You become a man who things, not just another of the millions who don't understand. And you could pave the way to a And you could pave the way to a great new career, to add to the thrill and pride you receive when you look at what you have achieved. Within weeks you could hold in your hand your own powerful radio. And after the course you can go on to acquire high-powered technical qualifications, because B.I.E.T.'s famous courses go right up to City & Guilds go ri

Send now for FREE 76 page book - see how easy it is - read what others say!

Find out more now! This is the gateway to a thrilling new career, or a wonderful hobby you'll enjoy for years. Send the coupon now. There's no obligation.



Walkie-Talkie No. 88 ex. WD 14 valve four channel transmitter/ receiver unit, 68-50, carriage 68p. Limited supply. No. 19 ex. WD used transceiver valved unit, only 66-50, carriage £1-40. Salvage speaker, tape unit multi-valve receiver telemeter, sealed cartons, £4, carriage £1. Padded moving coil ex. WD unused headphones, great at £1-50 plus 35p.p.b. 16 KV Meterse ex. WD 34", boxed, 65-50 plus 50p p.p. American ex. WD, featherweight, low resistance headphones, gatomatic telestration and the sealer search recorder valved unit, £5-50, 75p p.p. Grundig stenorette office recorder, less microphone, £63-50, carriage 75p. Loaded staff car aerials. unused ex. WD, £1-23, 25p.p.p. 625 colour and black and white 9 element, 35 box grid reflector, eavy duty aerial, £3-25, 50p. p.p. Two 4ft. tank aerial top sections, 90p. 35p. p.p. Government Leather, new meter case and shoulder strap, 5" x 44" x 1", 62;p. 20p. p. Mains Motors, unused, powerful 4" spindle, £5, 75p. p.p. Hoses, approx. 60' x 4", 50p, 20p. p.p. Large stock assorted ex. WD meters, cheap. Few (dirty cases) 38 AFV Sets, £5-50, p.p. £1.00 each. S.A.E. ALL PLUS 10% VAT.

SOUTHERN SURPLUS MERCHANTS, LTD.

66 London Road, Kingston-upon-Thames, Surrey (Tel.: 01-546 9263)



Most radio components for the amateur, including : Trio equipment, Microwave Modules converters, J-Beam aerials, Bantex whips, test meters, etc.


THIS MONTHS BARGAIN OFFER 18PF Butterfly capacitors, 30p. 24mH₂ coils in cans with core, 15p. 72mHz double-tuned coils in cans with cores, 18p. ALL NEW EX-PYE CAMBRIDGE Prices include postage, add 10% for VAT 11 KING STREET, LUTON Telephone 20907

G3ACQ offers :--

CRYSTALS as usual FT 75—FR/FL 50 combo in stock. TRIO JR599 — TRIO TS515 — 9R59DS, J BEAMS and Rotors — Mini-Beams — HY-GAIN VERTICALS — TH3 — Bantex whips — SOLID STATE MODULES, converters and transverters.

HAPPY NEW YEAR

S. MAY (Leicester) LTD. 12/14 CHURCHGATE, CITY CENTRE, LEICESTER LE1 4AJ Telephone 58662



For brochure & full details, call, write or phone GODALMING 23279

ASHLEY DUKES FARNCOMBE STREET, FARNCOMBE, GODALMING, SURREY. Use your tape recorder to widen your horizons

Our unique self-test instructional tapes will guarantee you rapid and painless mastery of morse. Send now for full details of our efficient and inexpensive programme, or begin immediately by including £1.45 (which will be instantly refunded if you are not delighted) and obtain our introductory lessons by return of post.

(State whether cassette or lp tape required.)

MINIWISE PRODUCTS

PO BOX 99, BLETCHLEY, MILTON KEYNES MK3 5BR.



BASE AND MOBILE ANTENNAS We have designed a wide range of Antennas suitable for both mobile and base applications in the 4m., 2m. and 70 cm. bands. We will also produce special types if required.

A N T E C 74 UPPER SHERBORNE ROAD BASINGSTOKE, HANTS Telephone Basingstoke 27527 or Woolhampton 2428 (evenings and weekends) S.A.E. for Cat.

DO YOU NEED TRANSISTORS, I.C'S AND OTHER AMERICAN COMPONENTS TO BUILD THAT CIRCUIT IN QST, ARRL HANDBOOK, Etc. IF SO WRITE FOR MORE DETAILS.

New data sheets now available for our Iron Powdered Toroidal Cores. We can now offer a winding service for one offs and small batches to customer requirements.

Please enclose a s.a.e. with all communications (pref. 9×4) to guarantee a reply by return post.

T.M.P. (Electronic Supplies) 3 Bryn Clyd, Leeswood, Mold, Flintshire. CH7 4RU.

Order of the series of the

Printed by The Courier Printing Co. Ltd., Tunbridge Wells for the Proprietors and Publishers, The Short Wave Magazine Ltd., 55 Victoria Street, London, S.W.I. The Short Wave Magazine is obtainable abroad through the following: Continental Publishers & Distributors, Ltd., William Dawson & Son Ltd.; AUSTRALIA AND NEW ZEALAND — Gordon & Gotch, Ltd.; AMERICA—International News Company, 131 Varick Street New YORK. Registered for transmission to Canada by Magazine Post. February, 1974.