


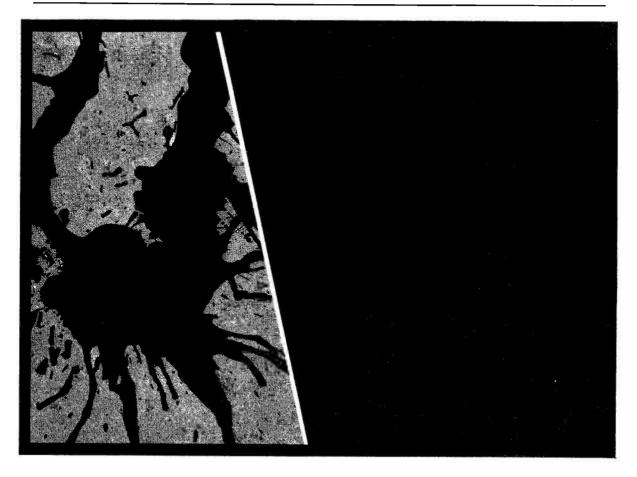
SHORIS Magazine 73

VOL. XXXI

JUNE, 1973



amateur amateur



SSB-ers:

increase talk power, cut "splatter"



Our 444 base station microphone not only gives you increased talk power, but cuts "splatter" (and QRM complaints) to an absolute minimum! It has superbly tailored response, with sharp cutoffs below 300 and above 3,000 Hz and a rising response characteristic for maximum intelligibility. The 444's rugged, reliable Controlled Magnetic element has been proved in safety communications, and other tough professional communications applications. It delivers a clean signal to the transmitter at levels as high as crystal units! (And, unlike crystal and ceramic units, the element is totally immune to the effects of temperature and humidity.) The 444 also features an adjustable height stand that makes for comfortable "ragchewing" sessions, an optional-locking bar for push-to-talk or VOX operation, and a practically indestructible Armo-Dur® case, Write:

Shure Electronics Limited Eccleston Road, Maidstone ME15 6AU



NEW — HEATHKIT 2-METRE TRANSCEIVER HW-202



Features -

All solid-state design

Can be completely aligned without instruments

Multi-channel capability independent pushbutton selection of 6 transmit and 6 receive crystals

10-Watts Minimum Output designed to operate into even an infinite VSWR without failure

Optional Tone Burst Encoder—mounts inside, gives front-panel selection of four presettable tones

Available with a full-line of accessories—for both mobile and fixed operation

Includes push-to-talk mike—ceramic tailored-response microphone provides outstanding audio transmission

We think you'll agree it's worth waiting for. The Heathkit HW-202 compares with the best wired amateur 2M/FM rigs you can buy. Plus it has multi-channel capability via independent selection of 6 transmit and 6 receive crystals. Solid-state circuitry with complete built-in alignment procedures using only the manual and the front-panel meter allow operation over a 1 MHz segment from 143-9 to 148-3 MHz. Removable front-panel bezel permits installation of the new Heathkit HWA-202-2 Tone Burst Encoder. Operational stability over a wide —30° to + 50° C range.

10-15 watts transmission into an infinite VSWR—indefinitely, with no failure! The HW-202 needs no automatic shut-down—it continues to generate a signal regardless of antenna condition

to generate a signal regardless of antenna condition.

Transmitter deviation is fully adjustable from 0 to 7.5 kHz, with instantaneous deviation limiting.. Harmonic output is greater than —45 dB from carrier.

The Heathkit HW-202 comes with two crystals that are used in initial set-up and alignment, and give you simplex operation, quick-connecting cable for 12-volt hook-up, heavy duty alligator clips for use with a temporary battery, antenna coax jack, gimbal bracket, and a unique mobile mount that lets you remove the radio from the car by simply unscrewing two thumbscrews.

The repeaters are waiting—there are probably several open repeaters in your area now. So here's an economical Heathkit rig to get you in on the activity—with all the mobile portability, fixed-station versatility and all-round high performance you want.

HW-202 SPECIFICATIONS—RECEIVER—Sensitivity: 12 d8 SINAD* (or 15 dB of quieting) at '5μν or less. Squelch threshold: 3 μν or less. Audio output: 2 W at less than 10% total harmonic distortion (THD). Operating frequency stability: Better than ±·0015%. Image rejection: Greater than 55 dB. Spurious rejection: Greater than 60 dB. IF rejection: Greater than 55 dB. Spurious rejection: Greater than 60 dB. IF rejection: Greater than 75 dB. First IF frequency: 10-7 MHz ±2 kHz. Second IF frequency: 455 kHz (adjustable). Receiver bandwidth: 22 kHz nominal. De-emphasis: —6 dB per octave from 300 to 3000 Hz nominal. Modulation acceptance: 7-5 kHz minimum. TRANSMITTER—Power output: 10 watts minimum. Spurious output: Below —45 dB from carrier. Stability: Better than ±·0015%. Oscillator frequency: 6 MHz, approximately. Multiplier factor: X 24. Modulation: Phase, adjustable 0-7-5 kHz, with instantaneous limiting. Duty cycle: 100% with © VSWR. High VSWR shutdown: None. GENERAL—Speaker impedance: 4 ohms. Operating frequency range: 143-9 to 148-3 MHz. Current consumption: Receiver (squelched): Less than 200 mA. Transmitter: Less than 2-2 amperes. Operating temperature range: —10° to 122° F (—300 to +50° C.). Operating voltage range: 12-6 to 16-0v. DC (13-8v. DC nominal). Dimensions: 2-2** x 34** w x 94** d.

*SINAD = $\frac{\text{Signal + noise + distortion}}{\text{Noise + distortion}}$

NEW! Free Catalogue



HEATH (GLOUCESTER) LTD., GLOUCESTER GL2 6EE

(Mail order prices and specifications subject to change without notice)

Please send me a	FREE Heathkit catalogue
Name	
Address	
HEATH Schlumberger	Heath (Gloucester) Limited, Dept: SW/06/73
Schlumberger	Gloucester GL2 6EE. Telephone 0452 29451

LOWE ELECTRONICS

119 Cavendish Road, Matlock, Derbyshire, DE4 3HE

Tel. Matlock 2817 or 2430 9 a.m. - 9 p.m.

John: G3PCY Alan: G3MMF

MAIN DISTRIBUTOR FOR YAESU MUSEN EQUIPMENT

Hours: Tuesday to Saturday 9-5.30 (closed 1-2 and all day Monday)

SERVICE AND SALES (evenings and weekends only); John G3JYG, 16 Harvard Road, Ringmer, Lewes, Sussex. Tel. Ringmer 812071. Sim GM3SAN, 19 Ellismuir Road, Baillieston, Nr. Glasgow. Tel. 041-771 0364. Alan GW3YSA, 35 Pen y Waun, Efail Isaf, Nr. Pontypridd, Glam. Tel. Newton Llantwit 3809. Peter Ward, G3XWX, 47 Radstock Avenue, Ward End, Birmingham B36 8HD.

Sim, John, Alan and Peter will be happy to demonstrate New Yaesu Gear by appointment. They also have a pretty good selection of second-hand trade-ins at the right price.

We now have the FT501 in stock and are in the process of evaluating it—so far we can find no faults or snags, but we do like to give a new model a thorough and searching examination before we start to rave about it. If you are interested, why not come and play with it. It would appear that Yaesu have again taken a large step forward in the design of Amateur Radio equipment.

We are delighted with the extremely good review this transceiver got in Rad. Com. but would mention that latest models are even yea are designed what would mention that latest models are even better in that they no longer unbalance the balanced modulator to insert carrier. Carrier is now inserted after the filter by a because long-term carrier supresbetter in that they no constitute in the filter by a transistor controlled gate giving better long-term carrier supression stability.

HINTS AND TIPS

Tweaking

In general terms—DON'T. The cardinal rule of tweaking is this —if you know exactly what will happen when you tweak a given adjustment, and can measure it accurately—go ahead, but if you don't, then, for Heaven's sake, leave it alone. NEVER, EVER, under ANY circumstances, tweak something to find out what happens. Having issued the Awful Warning, let's try and be helpful over some of the more common routine adjustments which an owner can do without invalidating the guarantee.

Carrier Balance

A rise in P.A. cathode current as the preselector is tuned through resonance with no carrier inserted is often an indication of carrier imbalance. Adjustment is called for and may be done by GENTLY imbalance. Adjustment is called for and may be done by GENTLY tweaking the carrier balance pot until the rise in cathode current previously mentioned is minimised. A better way (and the way we do it) is to use a VTVM with a diode probe in conjunction with a 50 ohm dummy load. Load up normally into the dummy load and switch to SSB with no carrier inserted. Using the VTVM and diode probe across the dummy load, adjust the carrier balance for minimum voltage indicated by the VTVM, increasing VTVM sensitivity as balance is reached. Note that on some rigs there is a carrier balance trimmer as well as a pot and both may need adjustment. Also switch side bands a few times to ensure balance is maintained. Another way is to listen to the carrier on a separate Rx and adjust for minimum as above.

Caution The adjustment is fairly critical and there is a danger that the ham-fisted could unbalance the carrier to the point where the PA is drawing heavy current (it won't do it for long!! Replace PA valves—reneutralise and start again!!).

The need for adjustment is indicated by improper VOX operation—either the VOX relay doesn't come on, or having come on fails to drop out. Adjustment is simple—in the VOX position, set the VOX gain to zero and advance the RELAY pot until the relay just pulls in—back off until it just drops out, and back off a fraction more. Then adjust vox gain and delay to suit.

Positioning of Carrier Crystals

Positioning of Carrier Crystals
The carrier crystals on most rigs are placed 20 dB down the skirt
of the SSB filter pass band. Occasionally it may be an advantage to
alter these slightly to suit your particular voice. Moving the crystals
away from the passband attenuates the low frequencies whist
moving the carrier crystal closer to the pass band will have the
opposite effect. Usually the appropriate trimmers are adjacent to
their respective crystals, but the FTdx401 is an exception—the
LSB trimmer is next to the LSB crystal, but the USB trimmer is

underneath the print board near the USB crystal and is NOT the one next to it on top of the print board, which controls CW shift and should be left severely alone.

and should be left severely alone. Caution These adjustments should only be done if you are sure, ABSOLUTELY sure, they need it. Don't forget that if you take a random dozen critical audio reports you are likely to get 4 saying you are OK, 4 saying you are "bassy" and 4 saying you are "toppy" depending on whether the listener is on your frequency or a shade to one side of it. So do, please, be careful.

Transceive with the FL and FRdx400

Remember that the coax link between the "VFO out" on the Rx and "VFO in" on the Tx has sufficient capacity to detune the Rx VFO output coil L116 and it is a good idea to repeak this coil (3-8 MHz, crystal calibrator on, peak for max. "S" meter reading).

Careful adjustment of the pot on top of the notch filter box will often improve the notch depth considerably after a new receiver

The above adjustments are simple enough and we encourage you of "have a go". Equally, however, there are other adjustments which, unless you have access to specialised laboratory test equipwhich, unless you have access to specialised laboratory test equipment, we must warn you not to touch—in particular I would mention band pass couplers, filters, and traps. In your own interests—if you don't KNOW, don't touch. Several times I've heard people on the air claim increased power output due to tweaking everything for maximum drive—I wouldn't mind betting the power on the wanted frequency has dropped a shade, but the spurii have all increased by 20 to 30 dB!!

PRICE LIST APRIL 1973 Price including VAT in brackets

		YAESU	MUSEN		
FR400SD	£175	(£192·50)	FV200	£42	(£46·20)
FL400	£165	£(181.50)	FL2000B	£165	(£181.50)
SP400	£II	(£12·10)	FL2100	£165	(£181.50)
FT401	£265	(£291·50)	FR50B	£65	(£71.50)
FV401	£42	`(£46·20)	FL50B	£75	(£82·50)
SP401	£II	(£12·10)	FV50B	£28	(£30·80)
FT101	£280	(£308·00)	FT501D	£290	(£319.00)
FV101	£42	(£46·20)	FP501	£45	(£49·50)
SPIOI	£H	(£12·10)	SIGMASIZER	£180	(£198-00)
FT75	£115	(£126·50)	YC355D	£120	(£132.00)
FP75	£25	(£27·50)	FT2FB	£98	(£107·80)
DC75	£25	(£27·50)	*FT2AUTO	£157	(£172·70)
VC75	£22	(£24·20)	FT101 FAN	£9	(£9.90)
FV50C	£28	(£30·80)	FT101 CW		` '
		-	FILTER	£16	(£17·60)
FT200	£145	(£159·50)	YD844	£13	(£14·30)
FP200	£45	(£49·50)	YD846	£5	(£5·50)
DC200	£54	(£59·40)			` '
* FT2AU	TO fitted	5 channels.	Extra channels	£3.20	(£3·52)
		KARL E	RAUN		
SE600 DIG	£570	(£627·00)	SE600	£495	(£544·50)
SE280	£220	(£242.00)	DGTC 22	£22	(£24.20)

SE600 DIG SE280	£220	(£627·00) (£242·00)	SE600 DGTC 22	£495 £22	(£544·50) (£24·20)
DGTC 1702	£39	(£42·90)	LVV 270	£38	(£41-80)
TTV 1270	£26.50	(£29·15)			(21. 51)
Liner 2	£138	(£151⋅80)	Weir Mosfet		

Converter £13-65 (£15-00) Prices include carriage by Securicor except speakers and microphones which are mailed.

PRICE LIST	Valves
All prices include VAT and carriage	6AH6, 6BZ6, 6CB6A, 6CL6, 6U8A, 6EW6, 6EW6, 6EH7,
An prices include VAT and carriage	6BM8, 12BY7A, each 66p
ANTENNAS	6GK6 £1·32 6JM6A £1·65
	6JS6C, 6KD6, each £2.20
2m "J" Beams 50 or 75 ohms (specify which)	6146B £3·30
2/4Y 4 element folded dipole Yagi with I" boom £3.74 2/6Y 6 element folded dipole Yazi with I" boom £4.40	FILTERS
2/8Y 8 element folded dipole Yagi with I " boom £5-17	Crystal
2/10Y 10 element folded dipole Yagi with 14" boom	S.E.I. QC1246AA 5.2 MHz SSB filter £17.82 S.E.I. QC1246AZ 9.0 MHz CW filter £15.40
2/10XY Crossed 10 element Yagi with 11" boom £13.86	S.E.I. QC1246AZ 9-0 MHz CW filter £15.40 S.E.I. QC1246AW 9-0 MHz SSB filter 2-5 kHz £11.00
2/14P 14 element Parabeam £16-28 2/12 6 over 6 with 1" booms £7-97	S.E.I. QC1246AX 9.0 MHz SSB filter 2.4 kHz £15.40
2/12 6 over 6 with 1" booms £7.97 2/16 8 over 8 with 1" booms £9.79	Yaesu FT101 CW filter £17-60 S.E.I. FT101 AM filter £19-80
	Mechanical
2m. Mobile Whips	
Diamond DP-2S gutter mounting & vertical £11.55	Kokusai MP455 10AZ SSB filter £15.00
G-Whips	Carrier crystals for the above filters, each £2.50
Tribander (20, 15 and 10m.) £12·10	Remember that all prices include V.A.T. and
Multimobile 20, 15 and 10m. £14.30	postage, so you do not have to send extra.
160, 80 or 40m. coils for above, each £4.40	
Flexiwhip 10m. with whip £9.35	SECOND-HAND EQUIPMENT
160, 80, 40, 20 or 15m. coils, each £4.67 Ranger 160m £9.35	(Carriage and V.A.T. extra)
Duobander 160/80m £10.45	Receivers
Base section for all G-Whips £1.60	National NC303. Immaculate £90.00 Eddystone 770R The only general coverage VHF Receiver £90.00
The above are normally sent British Rail—should you require 24 hour Securicor delivery, please add	Collins 5114 £180.00
an extra £1.50.	Lafayette HA600 £35.00 Trio 9R59DE £35.00
H.F. Beams	Hammarlund HQ170 £75.00
· · · · · · · · · · · · · · ·	Trio 9R59 £15.00 Hammarlund SP600 £75.00
AS-203W wide spaced 3 element 20m. beam £72.60 AS-154W wide spaced 4 element 15m. beam £48.40	EC10 £40.00
AS-153W wide spaced 3 element 15m. beam £38-50	Lafayette HA350
AS-104W wide spaced 4 element 10m. beam £40.00 AS-103W wide spaced 3 element 10m. beam £22.00	Trio 9R59DS £40.00
Polygon 2 element glass fibre kit £38-50	Trio JR500S £25.00
Verticals	AR88D £40.00
Di I DE VENEZ CO LA	Yaesu FR400 £130.00 Drake R4 £150.00
DP-KB104 20, 15 and 10m £20.90	Heath GR/8
DP-KB105 80, 40, 20, 15 and 10m £38-50	Eddystone 940 £95.00 Hallicrafters SX140 £20.00
Asahi Echo 8G 40, 20, 15 and 10m £22-00	Transmitters
Antenna Accessories	FI 200P Chains of anna
Coax UR43 50 ohm m 10p	DX40 + VFO. Choice of two
Coax UR67 50 ohm m 27p	KW Vespa £75.00
Twin feeder 75 ohm	Collins 32S1 £100.00
Kotator cable 4 core (AR22) m 18p	Labrary Tophander
Baluns HZP (1: 1 or 4: 1) £5.50	Heath SB200 685.00
Rotators AR22R £27.50 TR44 £49.50	Telford TC9 £35.00 Hallicrafters HT40 £15.00
Ham-M £77.00	KW Viceroy IV Mint £70.00
SWR Meters Hansen single meter £5.50 Asahi twin meter £8.80	KW Vanguard £20.00
Diamond SR435 (VHF/UHF) £15.40	Transceivers. All with p.s.u's unless clearly stated
Dummy load/wattmeter (VHF/UHF) £38.50 PL259 plugs 33p Reducers 10p	T.W. Topmobile fan.nn
Sockets 33p Line Connectors 80p	KW2000A + A.C. p.s.u. Choice of two £150.00 Drake TR3 + RV3. Remote VFO £165.00
	Swan 350 £120.00
Station Accessories	Swan 500 £150.00
Plain brass morse keys £1.35 Katsumi keyers EK-9X £9.90	Heath SBIOI £55.00
Katsumi keyers EK-108A (mains) £29.70	Sundries
Katsumi keyers EK-108D (battery) £26.40 C.W. practice oscillators £2.75	Eddystone EP17R Panadaptor £40.00
Headsets, low impedance, padded £3.30	Heath 10 18 U Oscilloscope
Microphones Yaesu YD844 table mike £14-30 Yaesu YD846 hand mike £5-50	Codar Q Mult. A.C. p.s.u £5-00
DM501 hand mike £3.75	CARRIAGE BY SECURICOR £2.00 EXTRA

LOWE ELECTRONICS

119 CAVENDISH ROAD, MATLOCK, DERBYSHIRE, DE4 3HE

Tei. MATLOCK 2817/2430

MEMBERS OF THE AMATEUR RADIO RETAILERS ASSOCIATION

Radio Shack Ltd

London's Amateur Radio Stockists

Just around the corner from West Hampstead Underground Station

Drake has made The Best better!



The New DRAKE R-4C Receiver £242 INCLUDING VAT

EFEATURES

- Solid State Linear permeability-tuned VFO with I kHz dial divisions. Gear driven dual circular dials. High mechanical, electrical and temperature stability.
- Covers amateur bands with crystals furnished. Covers all of 8,040, 20 and 15 metres, and 28.5-29.0 MHz of 10 metres.
- Covers 160 metres with accessory crystal. In addition to the amateur bands, tunes any fifteen 500 kHz ranges between 1.5 and 30 MHz. 5.0-6.0 MHz not recommended. Can be used for MARS, WWV, CB Marine and Shortwave Broadcasts.
- Superior selectivity: 2.4 kHz 8-pole filter provided in SSB positions. 8.0 kHz, 6-pole selectivity for AM. Optional filters of .25, .5, 1.5 and 6.0 kHz bandwidths available.
- Smooth and precise passband tuning.
- Tunable notch filter attenuates carriers within passband.
- Transceive capability. May be used to transceive with the T-4X, T-4XB or T-4XC Transmitters. Illuminated dial shows which PTO is in use.
- USB, LSB, AM and CW on all bands.
- AGC with fast attack and two release times for SSB and AM, or fast release for break-in CW. AGC also may
 be switched off.
- New high efficiency accessory noise blanker that operates in all modes.
- Crystal lattice filter in first IF prevents cross-modulation and desensitisation due to strong adjacent channel signals.
- Excellent overload and intermodulation characteristics.
- 25 kHz calibrator permits working closer to band edges and segments.
- Scratch resistant epoxy paint finish.

DRAKE - SALES - SERVICE

SECURICOR ★ COURIER EXPRESS ★ B.R.S. ★ ACCESS ★ BARCLAYCARD ★ U.D.T.

RADIO SHACK LTD.

188 BROADHURST GARDENS LONDON, NW6 3AY

OPEN 6 DAYS 9 -5 CLOSED I-2 p.m.


Just around the corner from West Hampstead Underground Station Telephone: 01-624 7174 Cables: Radio Shack, London, N.W.6. Giro Account No.: 588 7151

Radio Shack Ltd *

London's Amateur Radio Stockists

Just around the corner from West Hampstead Underground Station

Drake has made The Best better!



The New DRAKE TR-4C Transceiver £297 INCLUDING

The Drake TR-4C is a product of years of transceiver experience and design improvements. The resulting performance makes it one of the finest transceivers available. Its operating handiness is not only evident in circuit design, but also in packaging. Compact and lightweight, it is ideal for mobile use, portable excursions, and vacations. USB, LSB, CW or AM operation is at your finger tips with 300 watts P.E.P. of communications power.

INCLUDED FEATURES;

- 300 Watts PEP input on SSB, 260 watts input on
- Complete Amateur Band Coverage; 80 through 15 metre bands complete and 28.5-29.1 MHz of 10 metres. Rest of 10 metre band obtained with accessory crystals.
- Separate Sideband Filters; separate USB and LSB filters eliminate oscillator shifting and insure long term carrier vs filter alignment.
- Nominal 1.7; I Filter Shape Factor; These filters stand among the industry's finest with 6 dB bandwidth of 2.1 kHz (chosen to slice thru QRM), 60 dB bandwidth of only 3.6 kHz and 100 dB ultimate rejection.
- Provision For Highly Effective Accessory Noise Blanker.
- Heavy Irridited Cadmium Plated Chassis.

- CW Side Tone Oscillator for monitoring your CW transmission.
- Finish; scratch resistant epoxy paint.
- Crystal Calibrator built-in.
- VFO Indicator Light eliminates confusion of which main tuning knob controls the frequency when using an RV-4C remote VFO.
- Automatic CW Transmit Receive Switching sometimes called "semi" break-in.
- Full AGC with Drake dual time constant system confines a 60 dB signal change to a 3 dB audio change.
- Effective Transmitting AGC insures clean SSB output.
- Solid State Permeability Tuned VFO for low drift and accurate I kHz divisions on all bands. New easy to read dual concentric dials.
- VOX or PTT for use on AM or SSB.
- Receiver S-Meter automatically switches to indicate transmitting AGC on transit.
- Transmitter Plate Ammeter indicates Relative RF Output by depressing load control shaft.
- Adjustable Pi-Network output circuit.

SALES SERVICE DRAKE

SECURICOR 🛨 COURIER EXPRESS 🛨 B.R.S. 🛨 ACCESS 🛨 BARCLAYCARD 🛨 UDT

RADIO SHACK LTD.

188 BROADHURST GARDENS LONDON, NW6 3AY

OPEN 6 DAYS 9-5. CLOSED I-2 p.m.

Just around the corner from West Hampstead Underground Station Telephone: 01-624 7174 Cables: Radio Shack, London, N.W.6 Giro Account No.: 588 7151




FL-50B TRANSMITTER (Ex Stock)

FR-50B RECEIVER (Ex Stock)

FV-50B VFO







The FR-50B RECEIVER:—Amateur bands only, AM/CW/SSB double conversion offers first class value for money, comes complete with built-in speaker, crystal calibrator and WWV at 669 100 kHz cal cct., tunable BFO, I.F. trap in r.f. cct., S meter fitted, readout to better than 1 kH. noise limiter, built in muting and monitoring cct. for use with FL50B transmitter.

SPECIFICATION: Sensitivity: 0.5 μV. 10 dB SN ratio. Selectivity: 3-6 kHz 6 dB; 10 kHz 50 dB. Frequency coverage: 3-5-4-0, 7-7-5, 14-14-5, 21-21-5, 28-29-2 MHz. Image ratio: better than -50 dB.


The FL-50 SSB-CW TRANSMITTER operated on SSB/AM and CW Power i/p 50w, p.e.p. 80-10m. Carrier suppression. Unwanted sideband and spurious radiation are all -40 dB. The unit: VXO controlled or will transceive with FR50. With FV50 VFO control is possible.

Ex Stock




NEW: —FT2FB. Similar to FT2F but with more efficient transmitter, tone for repeater triggering and improved receiver filter. Takes less current.

The FT-2F opens the door to noise-free broad-cast quality two metre FM operation. It is a highly advanced all solid-state unit complete with an automatic toneburnt signal. Channel capability of 12 simplex or duplex frequencies. Three channel frequencies included. Advanced cct design protects automatically from damage of transistors caused by antenna trouble or reverse connection power supply. Portable or home base operation can be achieved with the addition of the optional FP-2AC/B power pack which provides regulated DC power for the transceiver and charging voltage for the leak proof re-chargeable colloidal type for the transceiver and charging voltage for the service of the service of the leak proof re-chargeable colloidal type for the transceiver and charging voltage for the leak proof re-chargeable colloidal type for the transceiver and charging voltage for the service of the se




2m. FT-2 AUTO SCANNING TRANSCEIVER

The receiver automatically scans the 8 channels and will indicate on which one there is a signal. Power output: DX, 10w. Local, Iw Frequency coverage: 144-146 MHz. Weight: 42 kg. Size: 210w. x 95h x 270d mm. Mode: F3. Power requirements: AC, 100, 110, 117 200, 220, 230v. DC, 13-5.



THE GREATEST VALUE SEPARATES ON THE MARKET fitted 4m. + 160m.-2m.



Ex Stock

Ex Stock

Ex Stock

The FR400SDX (Super de luxe) receiver is now available fitted with 4m. This model is only available from us and covers [60, 80, 40, 20, 15, 11, 10, 4 and 2m. 4 mechanical filters are fitted for SSB (2-4 kHz), AM (5 kHz), CW (0-6 kHz) and FM 24 kHz. Dial readout to I kHz from stable VFO. Rejection tuning to notch-out unwanted heterodynes. Clarifier control permits adjustment of SSB[CW received signals when working transceive. VFO select for internal VFO or 4 crystal frequencies. Monitor facility enables transmitted signal to be monitored at all times. Squelch circuitry silences receiver for noise free AM/FM reception. FM discriminator fitted to SDX model, 25/100 kHz calibrator. WWV band to check calibrated, 3 step AGC. Built-in noise limiter. Basic FR400 receiver from.

OSKER POWER METER £18.50 + VAT



Features: Switchable for 52 or 75 ohm systems. Each instrument is individually calibrated. Four ranges: 0-2, 0-20, 0-200 and 0-2kW, 3-200 MHz. Excellent styling.

SWR METERS:

ME-IIN Power Meter £13.40+VAT Asahi ME-IIB £7.20+VAT

1973 CATALOGUE-20p

48 pages Towers, Antennas, Rotor 48 pages :

Towers, Antennas, Rotors.

25 pages:

Communications Equipment.

14 pages:

Price List.

(No S.A.E. required).

ELECTRONICS (UK)

SPARES? THE MOST!




YD844

SP400 (Ex Stock)

FT 401 (Ex Stock)

FV 401 (Ex Stock)



THE FT401 offers a high power SSB/CW transceiver with many extra features at a minimum price.

SPECIFICATION: Power: 1/p 560w.p.e.p. Built-in CW filter, noiseblanker and blower cooled pa. Complete coverage 80-10m. Plus WWV (10 MHz) to SPECIFICATION: Power: 1/p 560w.p.e.p. Built-in CW distribution on a cxtra). Dial readout to 1 kHz on all bands. Sensitivity 0.5µV check the 25/100 kHz calibrator plus 3 spare band positions. YOX is built-in (not an extra). Dial readout to 1 kHz on all bands. Sensitivity 0.5µV check the 25/100 kHz calibrator plus 3 spare band positions. YOX is built-in (not an extra). Dial readout to 1 kHz on all bands. Sensitivity 0.5µV filter 600 Hz. Clarifier 5 kHz. Break-in CW with sidetone. Selectable USB/LSB. for 20 dB 5/S ± N. Selectivity 1.23 kHz (6dB), 3.77 kHz (6dB). CW filter 600 Hz. Clarifier 5 kHz. Break-in CW with sidetone. Selectable USB/LSB.



THE FT200 is without one of the "best buys" available. Compare its features with similarly priced units and kits. SPECIFICA-TION: 260w. p.e.p., i/p. SSB/CW.; 75w. AM. I kHz readout on all bands 3·5-4, 7-7·5, I4-I4·5, 2I-2I·5, 28·5-29 MHz. (3 optional crystals available for 28-28·5, 29-29·5 and 29·5-30 MHz. Stability: 100Hz 30 mins, after warm-up. Sensitivity: 0·5μV 10dB3/S + N. Selectivity: 2·3 kHz (6dB), 4 kHz (6d0B). Solid state FET VFO with excellent linearity (like all YAESU VFO's), 100 kHz Calibrator. VOX/PTT. Separate DC supply available for mobile use. Clarifier ± 5 kHz. Break-in CW keying.

THE SUPERB FT-101 (Ex Stock)




FT-101 with one year guarantee. Remaining old stock old stock
only
months old
at £229
+ VAT or
fitted 160m.
£239.00
+ VAT

NEW:- FTIOI - with 160m.

260w. p.e.p. SSB 180w. CW 80w. A.M. Improved cross modulation and noise blanker performance 160m. factory fitted and improved inverter stage. Selectivity: 2-4 kHz (6 dB down). 42 kHz (60 dB down). Sensitivity: 0·3 micro volt or 10 dB signal to noise. Full amateur band coverage plus 27-27·5 MHz. Built-in AC P.S.U. or 110-234v. AC. Consumption 3 amps. max. Built-in DC P.S.U. for 12v. DC, 0·5 Rx standby, 5 amps. Tx standby, 20 amps. modulation peaks. Weight: 30 lbs. Complete with noise blanker, 20 dB attenuator, 25 and 100 kHz calibrator, vox. ± 5 kHz clarifier, CW break in with side tone, 1 kHz readout. Compatible AM and internal speaker. Microphone supplied as standard.

YAESU PRICES + VAT CARRIAGE FREE BY SECURICOR MANUFACTURER'S LYEAR GUARANTEE


MANOPACIONE		LAN GOANAITIEE	
FR50B Receiver	£65.00	SP-101 Matching Speaker £11.00	
FR-50B + Cal + WWV	£69·00	FL-2100 1200W Linear £165.00	
FL-50 Transmitter	£79.00	FT-200 Transceiver £145.00	
FV-50 Remote VFO	£28 · 00	FP-200 AC PSU/spkr £45.00	
FT-75 Transceiver	£99.00	FV-200 Remote VFO £42.00	
FR-75 AC PSU/SPKR	€22 • 50	DC-200DC PSU £51.00	
DC-75 DC PSU/SPKR/		FR-400DX Receiver, 160-	
Mount	€22.50	10m £135.00	
FT-101 Trans, fitted 160M &	280.00	FR-400SDX Receiver, 160-	
6FV-101 Remote VFO	£42.00	10m. 4m., 2m £175.00	




The FT-75 at STILL ONLY £99.00 + VAT while present stocks last, 10-80m, transceiver with an output of 30 watts p.e.p. on any band. Equally suitable for mobile or fixed station. Operation could not be simpler! You simply select the band, press the channel button and talk! Microphone included. A VXO facility allows the Crystal frequencies to be moved slightly during crowded band conditions: FP75 for mains operation. FP75 and mobilemount for mobile. Specification: Crystals fitted 3:760, 7660, 21:350, 28550 (14:200 optional extra £2:20) others available to order. VXO swing 3:5 MHz, 3 KH; 7 MHz, 6 kHz; 14 MHz, 3 kHz; 21 MHz, 20 kHz; 28 MHz, 12 kHz, Size: 21 x 8 x 30 cm. Transmitter:—Modes SSB or CW.

FL400 Transmitter SP-400 Speaker	£11.00 £165.00 £130.00 £265.00 £42.00 £11.00	YC-355D 220 MHz Counte YD-844 Table Microphone YD-846 Hand Microphone FT-2FB 2m. transceiver FT-2AUTO Scanning FP-2AC AC PSU/speaker FP-2ACB as above fitted batts FF-50DX L.P. Filter	£13.00 £5.00 £98.00 £157.00 £27.00 £39.00

Agents: Midlands, Andy Martin, G3UDR Tel. Shipston-on-Stour 61839, Bucks., Ian Partridge, G3PRR Tel. Chesham 024-054143 TEL.: TOTTON 4930 or 2785 OSBORNE ROAD . TOTTON . SOUTHAMPTON SO4 4DN.




TELETOWERS The finest value in guyed, galvanised steel towers which telescope down to 25'. Price (carriage paid): 42' £84-70 57' £117-00 79' £145-00 101' £185-00 + VAT



HAM-TOWER


A self-supporting galvanised steel tower for HF band beams. Each 10' side weights only 22 lbs., so the tower can be erected single-handed.

Price : £55.00 carriage paid + VAT.



Prices (carriage paid):

Mast only "Mast and rigging kit
30 / £16-50 + VAT £22-30 + VAT
40 / £18-70 + VAT £29-70 + VAT
50 / £22-00 + VAT £36-86 + VAT



We stock the best range of rotators, CDE and HY-GAIN and spares. Our stocks are good so you'll get fast delivery plus the after-sales service which counts.

AR20 This model replaces the old AR10 and is ideal for VHF beams, £20 (40p) AR22R This model will turn HF antennas of TA33 Jnr. size and can be mounted on the top of masts up to 21/16" diameter or onto a flat plate. It can carry a deadweight of 150 lbs. Requires a 4-wire cable, £25 (65p). TR44 This model is also for HF beams as the AR22R but carries a 500 lbs. load and has better braking. The control unit requires a -7-wire cable, £45 (75p). HAM-M The best of the CDE range. Carries 1,000 lbs. deadweight for large HF beams and employs a solenoid operated brake. Requires an 8-way cable, £70 (80p).

HY-GAIN 400 It's a brute but takes masts up to 3" dia. and automatically rotates to the desired direction by active to the desired direction to the desired direction to the desired direction by active to the desired direction to the desired desired to the desired direction to the desired direction to the desired desired to the desired desired to the desired desired to the desired desired to the desired to the desired to the desired

TOWERS

VERSATOWERS Immediate delivery from our stock! Self-supporting tilt-over towers for 40', 60' and 85'. P40', £121-75, P60', £146-50, T85', £275-00. Self-supporting

NEW/USED EQUIPMENT + VAT

Always a large stock, pho	ne in for latest	items some examples below:-	
Collins 75S1, very good Hallicrafters HT32B		Racal MA79g Drive Unit.	
10–80m. Tx.	£80.00	Mint Sommerkamp FT-100.	£485.00
Hammarlund HX50 Tx. Heath GR78 Rx	£79.00	10–160m,	£150.00
Heath HM102	£18-00	Sommerkamp FL 200B Tx Sommerkamp FT-500 Tcvr	£160.00
Heath HW82 + HP23 KW Atlanta, Used	£59.00 £149.00	Tristao. 105ft. Telescopic	£225.00
KW 2000A + AC PSU KW 2000B + AC PSU	£149·00 £175·00	<u>Trio TS510. Mint</u>	£140.00
KW Viceroy I Tx	£45.00	Yaesu FR50B. Mint	£20.00 £55.00
Lafayette HA500 3·5-54 M National NCX5	1Hz £30⋅00 £170⋅00	Yaesu FV400S. VFO	£30.00
National NCX500	£165.00		£199.00 £40.00

HY-GAIN

(Ex Stock)

ANTENNAS

Hy-Quad, 10-20m. 2 ele. ... £74-50 BD10-15, 10-15m. 3 ele. ... £57-50

This model is also for Hr beams as the	AR22R but carries a 500 lbs load		
and has better braking. The control unit rea	quizes a - Twire coble #4E (7E-)	Hy-tower, 10-80m. (self-sup.) £110-00	11.0 1.1000 0
The Dest of the CDE range. Car	rries 1000 lbs doodwolahs to-		Hy-Quad, 10-20m. 2 ele £74-50
	rated brake. Requires an 8-way	124VO 10 20m warm	BD10-15, 10-15m. 3 ele £57.50
Cable, £70 (80p).	•	14470 10 40	204BA, 20m. 4 ele. beam £80.00
HY-GAIN 400 It's a brute but takes masts		18AVT, 10-80m. vert £35-50	203BA, 20m. 3 ele. beam £72.00
		LC8CQ, 80m. coil for 14 AVQ £7.75	153BA, 15m, 3 ele, beam £36.00
points as required. Mounts to standard to (£1).	wer plate on Versatower, £115	TH6DXX, 10-20m. 6 ele. beam £97.00	103BA, 10m. 3 ele. beam £28.50
		TH3MK3, 10-20m. 3 ele. 2 kW £75.00	18TD, Reeitape portable dipole £41.00
Note-All above rotators are ex-stock and orde	ers are despatched the same day.	TH3 Jnr., 10-20m, 3 ele. 600w, £51.00	LAI Lightning arrestor £14.50
MOSLEY (Come and) (End Charle			LA2 Lightning arrestor £2.50
MOSLEY (Carr. pd.) (Ex Stock	()irom us for fast delive	ry + VAT	
riustang, 10-20m. 3 ele. TAR	33 Jnr., 10-20m.		
	ele. 434.50	TA32 Jnr. 'E' or 2"	SWL Listeners dipole £12-50
TA33 Jnr. 'E' or 2" mast £37.00 TA3	32 Jnr. I-20m. 2 ele £36.50	mast £26.50	
BANTEY FIRECT ASS MODE	ILE ANTENNIAC (C.	TA31 Jnr. Rotary dipole £17.00	
BANTEX FIBREGLASS MOBI	ILE ANTENNAS (Carri	age 50p) including base (E	x Stock)
23.00	^ 144 1 mz. + wave £6.15	Magnetic masses	
177/4: 177 11112, # Wave £2.85 B5.	144 MHz. + wave £4.35	Magnetic mount £6.15 All aerials complete with base,	
G WHIPS (Carriage 50p coils,	200 LTHE FINEST MOR	II EC /E C	aerial if base is not required.
Tribonder 10 15 20	TOP/ATTIC FINEST MOD	DILES (EX STOCK) + AVL	
LP1	160 160m, coil £4.00	160 Ranger 47.50	80m, coil £4.00
	ip for LF coils £1.00	Multimobile '71' 10, 15, 20m. £12.50	
1 DE A A A A A STEP 1 1 1 1 1 1 1 1 1 1 1 1 1 1 1 1 1 1 1)/80m, Duobander £9.00		160m. coil £4∙00
J BEAM ANTENNAS (Carria	ge paid) (Ex Stock) $+$ V	ΔΤ	
10/4 10m. 4 element array £24-10 2/10	OX 2 - Output of the same		
4/3Y 4m, 3 ele, folded £4.25 2/12	0Y 2m. 8 element folded £9.00	2/12 2m. Double 6 slot fed £6.75	70/14Y 70cms. 14 ele.
4/4Y 4m. 4 element folded £5.60 2/10	4P 2m. 14 element £14-20 0XY. Cross polarised 10	2/16 2m. Double 8 slot fed £8.40	folded £7-10
2/4Y 2m. 4 element folded £2.90	ele £12-10	2/HO 2m. Halo mobile £1.45	70/18P 70 cms. 18 ele. #7.45
2/6Y 2m. 6 element folded £3.50 2/0\	V Omni dipoles £7.15	2/HM 2m. Halo mobile £1.75	70/MBM/46 70 cms. 46 ele. £10.50
2/8Y 2m. 8 element folded £4.20 2/8	2m. Double 4 slot fed £5.10	70/16 70 cms. Double 8 slot	
RF COAXIAL CABLE AND P	HILCO CO.	fed £5.60	
	LUGS (Carriage extra)	(Ex Stock) + VAT	
25 July 15 15 75 0	ohm UR57 4 dia. per m. 30p	FA -1 - 11074 04 11	
30 Olim Okey KG8AU ,, 30p 75 of	hm twin 5p		
	ohm twin 5p		UHF 'L' angle connectors 90s
75 ohm UR39 ·31" dia. ", 22p 300 d	ohm twin , 5p		UHF 'T' angle connectors £1.20
ACCUSE OF THE PARTY OF THE PART	., -,	OHF Plugs 259A · 2" dia 37p	UHF panel socket SO239 27p

AGENTS, G3UDR, Shipston-on-Stour 61839. G3PRR, Chesham (02405) 4143.

WESTERN ELECTRONICS (U.K.) LTD. OSBORNE RD . TOTTON . SOUTHAMPTON SO4 4DN

UHF 'L' angle connectors UHF 'T' angle connectors UHF panel socket \$0239 £1·20 27p Hours of business: Monday-Friday, 9-5.30 p.m. Saturday, 9-12.30 p.m.


TEL. TOTTON 4930 or 2785

AMATEUR ELECTRONICS G3FIK

BIRMINGHAM 021-327 1497 021-327 6313

MEMBER OF THE AMATEUR RADIO RETAILERS ASSOCIATION





SOMMERKAMP FTDX-505

PRICE £265:00

Taking into account the recent revaluation of the Yen with the consequent increase in prices, the whole again being adversely affected by the introduction of VAT, there is still some excellent value-for-money items in the YAESU/SOMMERKAMP range, typical of which is the SOMMERKAMP FTDX-505 TRANS-CEIVER. This is a fully equipped rig in all respects, its specification including fitted SSB and CW filters, improved noise blanker, 25 kHz calibrator and installed PA cooling fan. Power input is 560 watts PEP and there is even an AM facility for the hardy individualist. Coming to think of it we know of no other current rig which has this feature.

Our used equipment stocks this month are excellent with many new interesting items to hand and as we pay particular attention to the Short Wave Listener fraternity we do our best to keep stocks of all types of general coverage Receivers. If you don't see what you want, let us have an S.A.E. and we will be pleased to let you have our latest used equipment list.

PLEASE NOTE: All prices shown include carriage but not VAT

EDDYSTONE 730/4	SENER	AL CO	OVERA	GER	ECEIV	/ERS	i .
We are pleased to say top quality sets, all in	that we	haves	ecured:	a anna a	titu af (haca	
only superficial case	e marki	ngs a	cauired	duri	a eta	rage	
Where necessary how	vever w	e are r	ofurhich	ina co		1 + h:-	
STONE receiver at a	realistic	Drice	A hria	Fenar	:c. DE (~:-	
Ar Gain, Bro, Avc.	. variabl	e selec	tivity.	xtal p	hasing,	"s"	
Meter and Logging EDDYSTONE 840A				•…		• • •	£81.5
and performance	VECE1	PER.	Good (genera	l cond	ition	£36.5
EDDYSTONE 840A	RECEI	VER.			rviced		250-5
immaculate							£39·5
EDDYSTONE 840C	RECEIV	ER.	Excepti	onal c	onditio	n in	
all respects		• • •			•••		£50 · 00
EDDYSTONE 770/R appearance	RECEIV	/ER.				and	
TRIO 9RS9DS RECE		 Mint	•••				£120.0
•				···			£41.50
TRIO 9R59DE RECEI						•••	
TRIO 9R59DE RECEI		kactly a	is the d	ay it w	as mad	e	£38.00
	IVER.		origin	al but	exce	llent	
		•••			•••	•••	£31 · 50
HAMMARLUND SPe too well-known to no	600JX F	RECEI	VER.	\ prof	essiona 		£100-00
CSE 2AR TOP BAND		•					
CSE 2A10 TOP BAN					•••		£25.50
						•••	£25·50
brew PSU	TRANS	MITT	ER wit				
KW VESPA MARK						•••	£80.00
matching PSU	1 162		11 I E K	com	plete v	with	£85.00
KW 2000 TRANSCEI	VER. V	ery go					£115.00
TRIO TS500 /PS500	TRANS	CEIV			superf		2113-00
marks, excellent perf	ormance		J		superi	iciai	£117·50
HEATH MONITORS	COPE	SB610	. Unm	arked			£47.50
KW E-Z MATCH.	As new						£12.50
KW-101 SWR/POWE							
					•••		£6·25
As our used equipment bring you the latest sto	stocks ck posit	are co ion.	ntinuall	y char	iging a	n \$.#	A.E. wil

· melade carriage but not v	Λ1
Osker Block SWR200 Power Meters. The ultimate in SWR/ Power Bridges £19-25	J. Beam Antennas. Illustrated catalogue on receipt of S.A.E, Full range in stock,
TCC SWR Bridges C3042. Single meter model £5·90	G-Whip Antennas all ex stock. Catalogue by return.
TCC SWR/Power Bridges C3005. Twin meter model £7-85	Shure Microphones Model 201 Hand £5.75 Model 444 Desk £13.25
Sansei Miniature SWR/Power Meter SE406 £3-80	Mosley Antennas TA31 Jnr £15-50 TA32 Jnr. E £25-00 TA33 Jnr. E £35-50
Medco Filters. The best on the market. FL50A and FL75A 50 ohm Belling Connectors	Hy-Gain Antennas 12-AVQ Vertical £16-50 14 AVQ Vertical £24-50 18-AVT/WB Vertical £33-50 1-80 LC-80Q Loading coil £7-50 1-80 Jnr. 3 ele. beam £75-00 1-80 JNX 6 ele. beam £75-00
Copal Clocks. Now down in price. All types ex stock. Illu-	BN-86 Balun £8.00 (Carriage extra on Mosley/Hy-Gain)
strated list by return. Amphenol PL259 Connectors ea. 30p	Rotators. All post paid. Stolle Memomatic 3001 £22.40 Stolle Automatic 2010 £28.00 CDE AR20 £20.40
Belling Coaxial Con- nectors ea. 10p	CDE AR22 £25-65 CDE TR44 £45-75 CDE Ham-M £70-80
50 ohm Heavy Duty Coax yd. 22p (Carriage extra)	Wightraps Standard pairs £2.90 High Power £3.90

An S.A.E. with all enquiries please.

Please don't forget to add 10% VAT on all prices shown. HOME DEMONSTRATION SERVICE! As previously announced this is available on all new gear through our Northern and Southern representatives:—

Northern: JOHN ROWLEY, G3KAE, Castle Rise, West Ayton, Scarborough. Tel: West Ayton 3039.

Southern: JEFF HARRIS, G3LWM, Cricketfield Lane, Bishops Stortford, Herts. Tel.: 0279-56347.

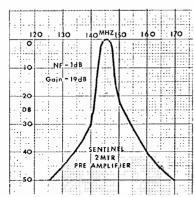
ELECTRON HOUSE, 508-514 ALUM ROCK ROAD, BIRMINGHAM, 8.

SOLID STATE MODULES

Telephone: 0484 - 23991

63 WOODHEAD ROAD. SOLID, LOCKWOOD, **HUDDERSFIELD, HD4 6ER.**

MEMBERS OF THE AMATEUR RADIO RETAILERS ASSOCIATION



The above plot shows the typical frequency/amplitude response of our Sentinel FET pre-amplifier. Most people use our pre-amplifier because of the IdB noise factor and the IdBd gain, but as you can see, you also have a very effective Id5 MHz filter. Supply required is 12v. at 5 mA with isolated supply lines so that it is compatible with either \pm ve or \pm ve earthed equipment. Size is $2 \frac{1}{2} v | 3^{2} v | \frac{1}{2}^{4}$. The transistors are selected and each unit carefully adjusted for optimum noise figure. Price: £7-15.

- SPECIFICATION COVERING ALL OUR V.H.F. CONVERTERS

 ★ Noise figure 2dB. Gain 30dB.

 ★ Protected dual gate MOSFETs in RF and mixers for excellent overload and cross modulation characteristics.

 ★ All housed in aluminium cases, stove enamelled silver hammer with black trim.

 ★ Every one carefully adjusted for bandwidth and noise figure on our
- spectrum analyser.

THE SENTINEL 2 METRE OR 4 METRE DUAL GATE MOSFET CONVERTER

CONVERTER

By far the most popular converters. Stock IFs for 2 metres: 2-4 MHz, 4-6 MHz, 9-11 MHz, 14-16 MHz, 18-20 MHz, 23-25 MHz, 24-26 MHz, 27-72-97 MHz, 28-30 MHz. 4 metre IF: 28-28-7 MHz. Size: 2½" x 3" x 1½" except the 2-4 MHz and 4-6 MHz which being double conversion are 2½" x 4" x 1½". Price: £15-12.

THE SENTINEL X DUAL GATE MOSFET 2 METRE
CONVERTER
This 2 metre converter is a de luxe version of our well established
Sentinel converter. Contains internal mains power supplier but can be
used with external batteries. It features an RF gain control to reduce
cross modulation and overload of the main receiver. Size: 5" x 12"
front penal 4" deep. It uses fundamental crystals on the required
frequency i.e. no multiplication. IFs from stock: 27:7-29:7 MHz, 28-30
MHz. Price including P.S.U. £21-45.

THE SENTINEL M.F. Becoming a very popular unit. Receives 2 metres on a conventional M.W. B.C. receiver, particularly useful for use with a car radio. IF output 0.5 to 1.5 MHz for 144-145 and 145–146 MHz in two switched bands. "OFF" position switches M.W. aerial straight through to receiver. Double conversion design with two switched crystal oscillators. No frequency multiplication. Size : $5'' \times 1\frac{3}{2}''$ front panel 4'' deep. Price : £20-62.

SM70 70 cms. CONVERTER

* Low noise figure 4-5 dB.

* IF output 144-146 MHz. By using the 70 cm. converter with a 2 metre converter, you can have a high performance 70 cm. unit at a low £15.12

NEW! SSM EUROPA 10 TO 2 METRE SSB TRANSVERTER We don't know what the delivery position will be at the moment. Price: £78-09.
T.B.C. I. Top Band to Medium Wave Converters. Price: £8-25.
3CG Grystal controlled calibration Generator. Price: £17-60.
Magnetic Devices 951, 12 volt change-over relay. Price: £4-12.

SECOND-HAND EQUIPMENT
HA350, £60-50; KW Viceroy, Mk. IV, £71-50; FR50B, £60-00.
All units advertised, except the Europa, should be ex-stock, you can always ring for confirmation. Call in any time to have a look at the stuff. G3MXG.

YOUR MIDLAND STOCKISTS

INTEGRATED CIRCUITS					
7400	I8p	7448	£1.35		
740 I	18p	7473	60p		
7402	I8p	7474	48p		
7404	I8p	7475	60p		
7413	36p	7490	80p		
7420	18 _P	7492	80p		
7430	I8p	74121	80p		
7440	18p	74141	80p		
7441	£1·27	ML709	25p		
7442	87p	710 OPA	82p		
7447	£1·29	741 OP	90p		

NUMERICAL INDICATORS

	-
Rs noum tube (Dec.)	£2·25
Minitron 3015F (7 seg.)	£2·00
Til 209	35p
50 PIV. 3A bridge rect.	40p
14 and 16 Dil Skts (LOW Profile)	15p
16 Dil Skt for 3015F	39p

P. and P. 5p on each item in this column.

YAESU MUSEN	
FTIOI transceiver 160-10M	£280 · 00
FR50B receiver, 80-10M with cal.	£69.00
FT2FB 2M transceiver with tone	
burst	£98.00
TRIO	
9R-59 DS receiver, 5-30 MHz	£49.50
JR310 receiver, 80-10M	£75 · 00
SP5D speaker	£4.50
TR72002M transceiver	£129.00
ĸw	
2000E transceiver, 160-10M	£265.00
with A.C. P.S.U.	£702.00
202 receiver, 160–10M	£140.00
Speaker for above	£8.00
204 transmitter, 60–10M	£160.00
204 transmitter, 160-1011	£100.00
EDDYSTONE	
ECIO Mk. II receiver, ·5-30 MHz	£86.00
TEST FOLUDMENT	

TEST EQUIPMENT						
sker power meter	Carr.					
SWR 200 52/75 Ω	£18.50, 25p					
ech TE-15 GDO ·44 280 MHz	£13.50, 25p					
W 107 ATU/SWR meter	£46.00, 29p					
W 101 SWR meter	£8.25, 25p					
AF IOS CIACO	CI3 FO 35-					

£6.77, 21p £8.91, 21p TPIOS TMK 2K/V 2K/V 20K/V 30K/V 50K/V 2K/V 2K/V TP5S £8.91, 2|p £13.00, 2|p £29.96, 25p £5.77, 2|p £6.93, 2|p £9.90, 2|p £13.00, 2|p £18.90, 2|p £5.25, 2|p £2.40, 16n 500 700B P2B Sanwa 1P5D U50DX A303TRD 20K/V 380CE 33·3K/V 1T1 20K/V T-IK IK/V Tech. £2.40, 16p Reace BOOKS 'Making a Radio 15p, 8p "How to make Walkie Talkies for Licensed Operation"
"Radio Teach Yourself"
"Surplus Equipment Manual"
"Surplus Equipment Manual"
"Pre Fix Maps"
"59, 8p
40p, 16p
75p, 21p
43-25, 25p
65p, 6p

Bantex fibreglass 2M ½ wave £4.35 | Carriage Bantex fibreglass 2M ½ wave £2.85 | at cost Halson 160M whip £7.40 | approx. G whip 160/80M £9.00 | £1.00 | G whip 160/80M £9.00 | Low Loss, 75 ohm, 13p yd, P. and P. 25p

WE STOCK A COMPREHENSIVE RANGE OF R.S. COMPONENTS, J-BEAM AERIALS AND FITTINGS AND AMTRON KITS.

PLEASE ADD 10% VAT TO ALL PRICES

NO C.O.D. PLEASE PRINT YOUR ADDRESS. YOU MAY ORDER GOODS BY PHONE AND PAY BY ACCESS OR BARCLAYCARD. SIMPLY QUOTE YOUR CARD NO.

TEL: 021-236-1635

Raymart Bandchecker

0



£5.25, 25p





NORTH WEST ELECTRICS, G3MAX

769, STOCKPORT ROAD,

LEVENSHULME.

MANCHESTER, 19.

Phone: 061-224 4911

EDDYSTONE RECEIVERS & DIECAST BOXES.
TRIO RECEIVERS. JACKSON CAPACITORS &
DRIVES. DENCO COILS.

PLUS 10% V.A.T.

TRANSFORMER. Specially wound for Digital instruments. 200 volt 40 mA HT. 6 volt IA. Two windings LT. Will supply 6v. 2A. or I2v. IA. CT $2\frac{\pi}{2}$ " x 2" x $2\frac{\pi}{4}$ ", £1·50, post 25p.

TRANSFORMER for clock, £1.25, post 25p

TRANSFORMER. Ex. Equip. potted. $4 \times 6.4v$. at 2A. each winding tapped at 5v. and 2.5v. size $4\frac{1}{2}$ " \times 3" \times 3", £1.75, post 50p.

INSTRUMENT CONTROL KNOBS. Black and bright Ali. centre, \$\frac{1}{2}\text{ brass insert with grub screw. } \frac{1}{2}\text{ and } \frac{1}{2}\text{ dia.,} \quad \text{15p each, post 5p each. Any excess refunded.}

DIECAST BOXES. With fitted lid. Post 10p per box.

	po.	••
Cat. No. 7969P 35" x 11 Cat. No. 7134P 41" x 21	" × 1 7/32",	39p
Cat. No. 7134P 41" x 21	"×1",	46p
Cat. No. 6908P 41 " x 3	<u>"" × 2",</u>	65p
Cat. No. 682/P /#" x 44	" x 2".	£1 · 04
Cat. No. 6357P $7\frac{1}{4}'' \times 4\frac{1}{2}$	"×3",	£1 · 13

Sizes shown are approx. internal dia.

ALI. MINI BOXES. With fitted lid. Post 5p per box.

3" × 2" × 1", 33p	5+ " x 4" x 1+ ". 43 n
4" × 2∄" × 1½", 38p	$5\frac{1}{2}'' \times 4'' \times 1\frac{1}{2}'', 43p$ $4''' \times 2\frac{1}{2}'' \times 2'', 38p$
$4'' \times 4''' \times 1\frac{1}{2}''$, 38p	5" × 2¾" × 1↓", 38p

FINNED ALUMINIUM HEAT SINKS. $5'' \times 2''$ ready drilled for TO3, 25p. $5'' \times 4''$ undrilled, 37½p. $5'' \times 8''$, undrilled, 65p, post 10p.

POLYPROPYLENE ROPE. 500 lb. Strain. 100 yd. reel, £1, post 15p. (This item is now in stock).

CONSTANT VOLTAGE TRANSFORMER. Brand new. Advance. 60 watts 230v., £7, carr. £1.

DENCO COILS. Most ranges in stock, 40 p_ea., post paid.

CONTROL UNIT, TYPE 384. This unit contains: $3\frac{1}{2}$ desyn indicator. 5 mA right hand zero meter $1\frac{1}{2}$ dia. 6 var. res, with gear drive on 2·2 DP push buttons. 2-I pole 12 way. 1-8 pole 5 way, 2 bank switches. 3-62, 2-42 ohm 5W res. Excellent value, $87\frac{1}{2}p$, post $27\frac{1}{2}p$.

IF STRIP. Ex R3673 Rx. 7·5 MHz with circuit. Less valves. 8 B7G PTFE holders. Sealed relay twin 500 ohm coil. 12 pin plug and socket, 50p, post 20p.

CONVERTER 20 to 90 MHz. 7.5 MHz IF. Ex 3673 Rx. 2/EF91's. I-6J6 Osc., £1-25, post 20p. Some less valves, 75p, post 20p. Supplied with circuit.

Business Hours: Tuesday-Friday, 9.30 a.m. to 6.00 p.m.

SATURDAY: 9 a.m.-5 p.m. OPEN ALL DAY

CLOSED ALL DAY MONDAY

COMPONENTS

FOR

FREQUENCY COUNTERS & CLOCKS

NEW BOARDS MANUFACTURED TO OUR SPECIFICATION, COMPONENTS NOT INCLUDED IN PRICE OF BOARD.

8 DIGIT READOUT BOARD ASSEMBLY, £4.50, post 10p. Printed to use ZM1020 I" dia. end readout tubes. Front board takes holders for ZM1020s and 74141N Nixie drivers. Back board takes 7490 and 7475 Quad latch. Boards mount back to back to make an ideal assembly for frequency counter, etc. Board size: 10" x 2½". Front or back board available, £2.25 ea.

READOUT BOARD. 4 Digit, uses GNP7 wire ended, side viewing tubes. 7490 dividers, 7475 latch and 74141 Nixie driver. Printed for reset Ø, can be wired to reset 9. Size: 4½" x 3". £1-50, post 5p.

GNP7. Wire ended side viewing. A7001 Wire-ended side viewing, £1.50 ea. Post Paid.

TIME BASE BOARD. Gives all pulses needed to control readout for counter. Uses 7400 Osc. I MHz. 6 off 7490 Divider chain to I cycle. 7474 clocked dual D, 7413 Schmitt trigger. 7400 pulse outputs. 2N3708 latch output. Size: 4\frac{1}{8}" \times 2\frac{1}{2}". Use BC107 to drive 8 latches, £1.50, post 5p.

PRINTED BOARD FOR 7271ON op amp. Counter front end. $2\frac{1}{2}$ " x $1\frac{1}{4}$ ", 45p, post paid.

PRINTED CIRCUIT HOLDERS FOR ZM1020, 28p each, post 5p. 8 way ribbon cable for connecting boards, 20p yd., post 5p. yd. (8 x 4" sections required for linking boards.)

READOUT TUBES. ZM1020 I" dia. end viewing, £1.50 each with holder, 4 for £5, post paid. Supplied with Chassis or printed circuit holders.

DIGITAL CLOCK BOARD. 4 digit 12 hour. Uses 7 off SN7490's. I-SN7413, 3-SN74141, I-C407. Printed to use A7001 midget side viewing tubes, £1-50, post 5p. $4\frac{1}{2}$ " square.

A7001 TUBES. Full set of parts for 12 hour clock, £20, post paid.

NEW TEXAS I.C.'s. 7400, 22½p; 7413, 40p; 7490, 86p; 7474, 45p; 74141, £1·12; 7475, 55p; 72710, 46p; 72741, 75p. Post 5p each.

ALL BOARDS ARE HIGH QUALITY PRINT ON FIBRE GLASS. HOLDERS FOR I.C's. Low profile 14 or 16 pin, 15p each, postage 5p each and including up to 5 off,

WE WELCOME ALL ENQUIRIES HOWEVER SMALL Stamped address envelope please for special offer list.

MEMBER OF THE AMATEUR RADIO RETAILERS ASSOCIATION

ECHELFORD COMMUNICATIONS LTD.

11 BROADWAY, KINGSTON ROAD, STAINES, MIDDLESEX.
TELEPHONE NOS. STAINES 54401/51176

MAURICE STANSFIELD (G8DNM), RAY BOWDEN

and the rest of the Staff here are available from 9 a.m.-6 p.m. every day except Thursday, when the hours are 9-1 p.m., and Sunday, when we are closed all day. Your queries regarding your radio and electronic requirements either by mail, telephone, or a personal visit will receive most careful attention and what we may not have actually in stock can usually easily be obtained. We are now in close contact with most suppliers of equipment and maintain constant stocks of the following:

TRIO — Receivers
Transmitters
Test Gear

J BEAM — VHF/UHF Aerials Mast clamps and accessories Stolle Rotators Sentinel Converters and Pre-Amps

K.W. ELECTRONICS
Range of equipment

MICROWAVE MODULES

2 metres, 4 metres, 70 cm. converters 2 metre AM Transmitters 2 metre AM Receivers 432 MHz Varactors


Eagle, TTC, Jacksons, Chassis, Diecast and Aluminium Boxes, PLUS large stocks of used and reconditioned Transmitters and Receivers.

EASY CREDIT TERMS AND PART EXCHANGE TRANSACTIONS ARE EASILY ARRANGED


We are attending the following rallies:

Maidstone, 27th May; Elvaston Castle, 10th June; R.A.F. Cosford, Shropshire, 17th June; Longleat, 24th June.

MEMBERS OF THE AMATEUR RADIO RETAILERS ASSOCIATION



PMIIA



PMIIB



PMIIC

PRESELECTÓRS

P.M.IIA. This is a preselector covering from 1-8 to 32 MHz in six overlapping ranges, having an antenna coupler to make the most of your aerial, followed by an EF80 to amplify the signal up to some 20/25 d8 before it reaches the receiver. Complete with silicon/transformer fused supply and indicator. £9-20 plus 299 postage. Can also be supplied with a built-in 1 MHz crystal calibrator. £13-20 plus 29p postage.

P.M.IIB. All solid state covering the same ranges as the P.M.IIA 1-8/32 MHz with an antenna tuner. Utilizing an F.E.T. with Bipolar. Having a gain of some 20/25 dbs. Controls as the P.M.IIA having "Antenna Load," Bandswitch, "Tune" and Gain control. Battery powered. £8-50 plus 25p postage.

P.M.IIBX. Specification as the P.M.IIB with the addition of an internal mains power supply with indicator and fuse. £10-80 plus 25p postage.

P.M.IIC. Our latest and lowest priced solid state unit covering 3-5 MHz to 32 MHz in five overlapping ranges with an antenna tuner. Having the same R.F. section, F.E.T. with Bipolar and gain as the P.M.IIB. This unit features a "Lister Thru" facility; when it is switched off the antenna automatically by passes the unit and goes direct to the receiver. Having three easy to use controls, Antenna Load, Tune and Bandswitch. Battery powered and priced £6-85 plus 25p postage.

CALIBRATORS

P.M.V. Extremely small unit having a 1 MHz oscillator and 100 kHz I/C divider. Modulation applied at 1 kHz. £7-75 plus 25p postage.

P.M.VIII. Battery driven with outputs at 1 MHz, 100 kHz, 10 kHz and modulation at 1 kHz. Oscillator adjustable to a frequency standard transmission, again using I/C dividers. £11-75 plus 25p postage.

P.M.IX. Mains powered de luxe version of the above, having outputs at 1 MHz, 500 kHz, 100 kHz, 500 kHz, 100 kHz

All these calibrators give harmonics up to at least 144 MHz.

Send for illustrated leaflets on this equipment. All Ex Stock.

OFFICE ONLY

HAMGEAR ELECTRONICS
2 CROMWELL ROAD, SPROWSTON,
NORWICH.

WATERS ELECTRONICS

SOLE DISTRIBUTORS FOR AN EXCITING NEW RANGE OF PRODUCTS

MINI-BEAMS



All mini-beams are made by Mini - Products U.S.A. Rated at 1.5 KW they cover 10, 15, 20 metres and have IIft. elements.

Band, 2 Element BEAM Antenna

HQ-I Array ... **£46-75** Full set of performance figures 324 Array ... **£35-75** and s.w.r. curves available. C4 Vertical ... **£20-85** Send s.a.e.

TO OUR CUSTOMERS: We are the most rapidly expanding company dealing in amateur radio products in the United Kingdom. This month sees yet more products added to our range. We will shortly be opening retail premises of which part will be devoted to our amateur radio activities. We have now sold well over 100 mini-beams and it has been suggested that we form the MINI-BEAM CLUB with a regular news letter. This seems to us to be a good idea. Let us hear from you and if you would like to help produce the letter so much the better.

Interested in QRP! We have been asked to represent the MILLI-WATT in the U.K. This U.S.A. journal is devoted entirely to the QRP operator and is a must for amateurs and listeners alike. Subscription £1-60.

Finally a NEW SERVICE FOR MOBILE OPERATORS. We now have facilities for the professional installation of mobile equipment and antennas. A drive-in workshop is available staffed by professional radio telephone engineers. We can even roof mount the antenna in less than an hour without even marking the interior of the car! Remember a neat installation makes for a happy xyl and safe driving.

TVI! The HPIA high pass filter plugs straight into the UHF TV. Filters both inner and outer conductors. A small price to pay for the privilege of a peaceful existence! £1.32 (6p)

W2AU BALUN. Combined balun, centre insulator, and lightning arrestor—2KW capacity.

8, GAY BOWERS, CALLERS BY APPOINTMENT

GOTHAM BEAMS - QUADS - VERTICALS LOW COST 10-160 METRES

GOTHAM TRIBAND QUAD—less cumbersome than most full size quads and easily erected by one man (which is more than can be said for most quads). This is an all metal array so there is no bamboo to rot.

Price around £32

20 METRE MONOBAND DX BEAM—This is the no compromise beam and employs wide spacing. Remember however well designed, the triband yagis leaves something to be desired. If you want top performance it has got to be a monobander and you won't find better value than a Gotham. Price around 430

IO-160 METRE VERTICAL—Well known in the U.S.A. for many years this antenna will be popular in those difficult QTH's where space is ilmited.

Price around £16

GOTHAM PRICES—By the time you read this we hope to have received our first delivery of these antennas and exact prices should be known.

5 BAND DIPOLE—How about making yourself a trap dipole using HIGH POWER WIGHTRAPS. Full instructions are provided with each pair. 43.68 (20p)

FERRITE RINGS—As advocated for audio breakthrough on hi fi systems in April Radio Communication. 20p post free

CQ-2 METRE MOBILES—We are stocking a range of professional whip antennas with spring bases specially adapted for the amateur. These are 5/8th length with matching coil for true 3dB gain. Before buying costly amplifiers that tax your battery give a thought to your antenna, it will save you a lot of expense.

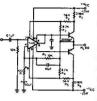
RF SPEECH PROCESSOR—Up to 400% effective power increase. We are now the U.K. agents for the Magnum speech processor from the U.S.A. However be warned, it is expensive. It also happens to be the best. See recent QST test report. Models available for Heath, Collins, Drake and Yaesu. Price on application.

HOCKLEY, ESSEX.

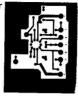
EVENINGS TEL. 03 704 4930

TERMS Retail mail order subject to £1-00 minimum order. Cash with order only. Trade and educational establishments M/AC on application (minimum £5-00). Postage 10p inland 25p. Europe. GUARANTEE. All goods carry full manufacturer's warranty. Get in touch today for a complete run-down of devices available from SCS (include SAE).

Device of the Month NE540L



35Watt Amplifier
The Signetics 540
is a monolithic,
class AB power
audio amplifier
designed
specifically to
drive a pair of
complementary
output transistors.



VAT

This device features: internal current limiting; low standby current; high output current capability; wide power bandwidth; low distortion – features which make this device ideal for use as an audio power amplifier.

Signetics power driver NE540L Yours for just

including application notes.



SCS COMPONENTS, P.O. Box 26, Wembley, Middlesex HA0 1YY The 'Professional' Amateur Supplier

Compatible device MCI339P



From Motorola, a monolithic dual stereo preamplifier for low poise

preamplification of stereo audio signals. Just look at some of these features:

- * Low audio noise
- * High channel separation
- * Single power supply
- * High input impedance
- * Built-in power supply filter
- * Emitter follower output

Motorola monolithic duel stereo preamplifier

including applications notes.



. another winner from

The KW 2000F

A KW 2000E with 500 kHz VFO COVERAGE 10 - 160 metres

Complete with AC PSU + VAT (carriage extra)

Includes the following features:

TOP BAND with switch to legal U.K.

Reliable 6146's in PA.
Built in Calibrator 100 Hz + WWV.
IRT/ITT & VOX.
"Break in" CW. All crystals supplied.
10 metres coverage 28-0-30-0 MHz. KW after sales service and spares for 5 years (possible 10 years). New R.F. Stage.

Smooth 2 speed Slow-motion drive.

K. W. ELECTRONICS LTD.

I Heath Street, Dartford, Kent. Tel. Dartford 25574/21919



ALSO—KW 202 Receiver 10-160m. KW204 SSB/CW/AM Transmitter. KW 107 SUPERMatch. KW 103 SWR/RF Power Meter. KW 101 SWR Meter (52 and 75 ohm). KW E-Z Match. Low Pass Filters.

Antennas-Beams-Dummy Load-Antenna Switch-Baluns,

NOW AVAILABLE—KW MONITORSCOPE in matching 'G' Line Cabinet—KW 2000B/202/204/107/ etc.

Write or 'phone for latest catalogue.



All Equipment Available through accredited agents

FREE SHURE MIC. WITH EVERY KW TRANSMITTER or TRANSCEIVER purchased

EASY TERMS ON EQUIPMENT AVAILABLE OVER 12, 18 OR 24 MONTHS

R. T. & I. ELECTRONICS LTD. where equipment is fully overhauled

KW VESPA 2 and p.s.u.				• • • •		£105.00 (£3.00)
HEATHKIT GR 64						£25.00 (£1.00)
KW/GELOSO CONVER	TER (into 4	·5 M F	dz)	•••	£16.00 (50p)
LAFAYETTE HA350	`			,		£60.00 (£1.50)
LAFAYETTE HA800						£48.00 (£1.00)
HEATHKIT RAI				• • •		
LAFAYETTE HE 80			•••		•••	£35.00 (£1.00)
HAMMARLUND SP-600	10.	• • • •	•••			£50.00 (£1.50)
EDDYSTONE 770U	-JX0	•••	•••			£135.00 (£2.00)
EDD 131 ONE 1/00						£160.00 (£2.00)
HEATHKIT DX 100 Tran	nsmitt	er				£45.00 (£3.00)
EDDYSTONE ECIO Mk.	2					£68.00 (£1.00)
KW 2000A with A.C. p.s.u	l					£180.00 (£3.00)
NATIONAL NCX-5 with	AC	p.s.u.				
TRIO TS 510 with A.C. p.				• • • •		£220.00 (£3.00)
EDDYSTONE 960 Receiv	s.u.	•••	•••	• • • •	• • • •	£150.00 (£3.00)
CM 301 D	er	•••				£120.00 (£2.00)
KW 201 Receiver	• • • •	•••		• • • •		£90.00 (£2.00)
HEATHKIT RGI Receive	r					£33.00 (£1.00)
TRIO JR-500-SE Receives	r					£58.00 (£1.50)
RCA AR88D Receiver						£75.00 (£2.00)
TW 160 Communicator I	2v. D.	c.				£48.00 (£1.50)
				•••	•••	E40.00 (E1.30)

WE CAN ALSO SUPPLY ANY MAKE OF NEW EQUIPMENT—and have pleasure in giving a few examples which are normally in stock:—

STOCKISTS OF YAESU MUSEN EQUIPMENT.

STOCKISTS OF YAESU MUSEN EQUIPMENT.

AVO METERS, Model 7, Mk. 2, £37.60; Model 8, Mk. 5, £40.90; Model 9, Mk. 4, £40.90; Model 40, Mk. 2, £37.60; Model 8, Mk. 5, £40.90; Model 40, Mk. 2, £37.60; Model 7, El8-20; Multiminor, Mk. 4, £13.50; Standard leather carrying case (Models 7, 8, 9, 40), £6.50; Every-Ready ditto, £7.40; Multiminor leather case, £1.30; 10KY D.C. Multiplier for Model 8 or 9, £6.10; 30KY D.C. ditto, £9.90; Pair of Long Reach Safety Clips, £1.50; Models EAI13 Electronic Avo, £82.00. All above post free in U.K. Trade and Educational enquiries invited.

S. G. BROWN'S HEADPHONES, Type "F" 120 ohms, 2,000 ohms, £5.90 (25p); Rubber earpads for same, 45p, per pair (5p). Type 3C/1109 Noise excluding (with superb fitting), high quality, electrodynamic, £7.85 (25p). Standard Jack Plugs, 24p (4p).

EDDYSTONE EQ UIPMENT, Receivers, 830/7, £389.00; EC10/2, £86.00; 1000, £210; 1001, £230; 1002, £239; 1004, £280; 924 A.C. mains p.s.u., £7.25 (50p); Doublet Aerial, 73/1/, £7.50 (50p); Plinth Speaker, 906, 620 (50p); General Purpose Speaker, 935, £5.55 (40p); Edometer, cast Ba. from 45 pt Tp). Brochure on request.

CODAR EQUIPMENT, Brochure on request.

LAFAYETTE HA600 Receiver £50-00 (5op).

LAFAYETTE HA600 Receiver £50-00 (5op).

LAFAYETTE HA600 Receiver £50-00 (5op).

NOTE: We request that from April 1st 10% VAT must be added to all prices, new & secondhand, inc.

must be added to all prices, new a secondinand, inc. carringe for England, Scotland and Wales shown in brackets. Terms: C.W.O., Approved Monthly Accounts, Hire Purchase and Part Exchange. Special facilities for export.

- We have full H.P. facilities.
- Part exchanges are a pleasure.
- We purchase for cash.
- We offer a first-class overhaul service for your electronic equipment, whether you are an amateur or professional user.
- We have EASY Packing facilities.
- We welcome your enquiries for specific items which although not advertised, may very well be in stock.

PARTRIDGE "JOYSTICKS," "New Lightweight VFA" £11.00 (40p).

"JOYMATCH" III. Aerial Unit, £11-00 (40p). LO-2500, £16-00 (40p); ATU kit, £4-50 (30p); ATU assembled, £5-50 (30p); Artificial earch £4-50 (30p); Aerial Bandswitch, £4-50 (30p). Literature on request.

TRIO EQUIPMENT. Receivers: SR59DS, 44-50 (41-00); JR 310, 475-00 (41-00); JR 599, £185-00 (£1-50); Transmitter TX-599, £185-00 (£3-00); Transceiver TS S15 and PS 515, £210-00 (£3-00); Loudspeaker SPSD, £4-50 (\$0p); Headphones HS4 (equivalent), £6-00 (20p); Stabiliser, 60p (5p). Leaflets available.

SHURE MICROPHONES, 444T. £15-00 (40p); 444, £13-00 (40p); 401A, £6-50 (30p); 201, £5-40 (30p); 202, £6-00 (30p). Full details on

KEYNECTORS, piano key mains connector units, £2.95 (25p).

VALVES. Please state your requirements.

ADVANCE DMM2 DIGITAL MULTIMETER, £99.00 (50p), etc., etc TMK METERS: TMK500, £9.00 (25p); TW20CB, £11.25 (25p); TPSSN £6.25 (25p); 700, £18.00 (25p); also leather cases.
PHILIPS PM2403 ELECTRONIC MULTIMETER, £49.00 (25p), etc., etc.

PHILIPS PM2403 ELECTRONIC MULTIMETER, £49.00 (25p), etc., etc. We also supply PHILIPS and KORTING COLOUR TY TEST EQUIPMENT, including Colour Bar Generators, Convergators, etc.

KW EQUIPMENT (Don't forget your FREE mic. with every Tx. and Txcr.1). KW20008 + A.C. p.s.u., £24.00 (£2.00); D.C. p.s.u. for KW2000B, £44.00 (50p); KW 2000B only, £200.00 (£1.50); KW2000E plus A.C. p.s.u., £25.00 (£3.00); KW 2011 ANTA+A.C. p.s.u., £190.00 (£2.00); Remote V.F.O. for Atlanta, £34.00 (50p); VOX unit for Atlanta, £7.50 (25p); Remote V.F.O. for 2000B, £36.00 (50p); KW100 Linear amplifier, £135.00 (£1.50); KW202 Receiver with calibrator, £140.00 (£1.50); KW 202 Matching speaker, £8.00 (80p); KW204 Transmitter, £160.00 (£2.00); KW107 combined E-Z Match; YSWR indicator, dummy load, and ant. switch (4 outlets) \$20 or 75 ohms, £46.00 (50p); KW103, VSWR and power meter, \$5 ohms. £12.50 (45p); KW101, VSWR meter, \$2 and 75 ohms, £42.53 (30p); also E-Z match, dummy load, trap dipoles etc., etc. Details on request.

R. T. & I. ELECTRONICS LTD.

Ashville Old Hall, Ashville Road, London, E11 4DX Tel: 01-539 4986

ADVERTISERS INDEX

			I	Page
Amateur E				201
The Amat	eur Ra		nop	249
(G4MH	•	•••	• • • •	251
Antec B.I.E.T.	•••	•••	•••	245
		•••	•••	
J. Birkett				252
British Na				247
Derwent I		• • •	•••	249
E. & E. Se			•••	253
Echelford			ons	204 252
Eddystone Ensign Ele	_		•••	252
Fox & So			•••	251
G3HSC	-	• • • •	•••	248
		•••	•••	
G.W.M. F		····	•••	250
Hamgear !			•••	204
Heath (Gl	ouceste	•		193
Imhofs	•••	• • •	•••	250
John Radi		•••	• • •	249
K.W. Elec			•••	206
K.W. Dev				245
Lowe Elec			194,	
S. May (L			•••	245
Mosley El			• • •	255
Gerald My			• • •	247
North We			• • •	203
P. & P. I				over
Partridge				208
Radio Sha				197
The Radio				253
R. T. & I.	Electro	onics L	.td.	206
SCS Comp	onents	•••		205
Richard So	ellers			253
Senator C	rystals			251
Semicon I	ndexes	•••		244
Shure Elec	ctronics	inside	front c	over
Small Adv	ertisem	ents	244	-248
Solid State	Modu	les		202
Spacemark	ζ.	•••		252
SSB Produ	icts			250
Stephen-Ja	mes			253
Strumech 2		ring		250
S.W.M. P	ublicati	ions	inside l	back
cover, b	ack cov	er, 20	8, 246, 254,	249,
T.M.P. (El	ectronic	Sunn		245
Reg Ward			1103)	245
Waters Ele			•••	205
Western 1		_	td.	2 U3
** 6216111	Liecti OI	nes L		200
Chas. H. Y	oung L		•••	202

SHORT WAVE MAGAZINE

(GB3SWM)

Vol. XXXI	JUNE, 1973				No	No. 356				
CONTENTS										
Editorial							Page 209			
Communication and DX No	ews, by E. P.	Essery	, <i>G3K1</i>	FE			210			
Some SWR Pointers							216			
Thoughts on End-Fed and	Centre-Fed A	L erials					217			
Book Review—Field Effe	ct Transis	tors					219			
Pye "Vanguard" Conversion	on for Two M	letres, <i>l</i>	by S. L.	Bleane	y, GW 3	VPL	220			
Transceiver for Eighty Met	res, by R. G	ouldsto	ne, G3	TAG			223			
General-Coverage Receiver	, by F. G.	Rayer,	A.I.E.	R.E., C	30GR		227			
The Mobile Scene							231			
Specially on the Air							232			
VHF Bands, by A. H. Dor	rmer, G3DA	H					233			
The Month with The Clu	bs—From R	eports					238			
Masts and Towers-And t	the Planning	Autho	ority				242			
New QTH's			• • • •	•…			243			

Managing Editor: AUSTIN FORSYTH, O.B.E. (G6FO/G3SWM)

Advertising: Maria Greenwood

Published at 55 Victoria Street, London, SW1H-0HF, on the last Friday of the month, dated the month following. Telephone: 01-222 5341 & 5342

Annual Subscription: Home: £2.75 (£3.00 first class) post paid Overseas: £2.75 (\$7.00 U.S.), post free surface mail

Editorial Address: Short Wave Magazine, BUCKINGHAM, MK18 1RQ, England

AUTHORS' MSS

Articles submitted for Editorial consideration must be typed double-spaced with wide margins on one side only of quarto or foolscap sheets. Photographs should be lightly identified in pencil on the back with details on a separate sheet. All drawings and diagrams should also be shown separately, and tables of values prepared in accordance with our normal setting convention—see any issue. Payment is made for all material used, and it is a condition of acceptance that full copyright passes to the Short Wave Magazine, Ltd., on publication.

🔘 Short Wave Magazine Ltd.

 * * * * * * * * * *	CALL BOOKS
★ NEVER AGAIN ★ ★ after Mr. Rising Price emerges from the ★ 'fridge, will an opportunity like this recur!!!	INTERNATIONAL: RADIO AMATEUR CALL BOOKS (1973) "DX Listings" £2.95 "U.S. Listings" £3.75 "G's" only 1973 70p
★ Partridge Package prices are actually LOWER than the Pre-VAT prices of the ★ items purchased separately.	MAPS
Phone your order—we send the goods— * just give Name, Address, Access or * Barclaycard No.—that is all	AMATEUR RADIO MAP OF WORLD Mercator Projection — Much DX Information — in colour, Second Edition 65p
The Space Age WORLD RECORD award winning 7'6" long All Band JOYSTICK VFA Antenna—JOYMATCH A.T.U.—TRIO RECEIVER or TRANSCEIVER—Matching HEADPHONES—A COMPLETE STATION IN ONE COMPACT PACKAGE—THE FLAT DWELLER'S DREAM! *JOYSTICK VFA £12.54 (A); JOYMATCH ATU III or IIIA £12.54 (B); JOYMATCH ATU LO-Z500 £18.10 (C). **COMMUNICATIONS HEADPHONES £2.86 (D) (All including carriage, packing, accessories and insurance) **PARTRIDGE PACKAGE No. 1 **JRSPSDS receiver	In colour with Country/Prefix Supplement Revised to January 1972
PARTRIDGE PACKAGE No. 3 JR599 receiver 2203-50 *Items (A) ; (B) ; (D) above FREE Complete Amateur RX Station 2203-50 BARCLAYCARD — ACCESS — PERSONAL LOANS!!	Standard Log (New Glossy Cover) . 55p Receiving Station Log 45p Minilog
ALSO: SP5D SPKR. £4.95; OA2 MAINS STABILISER 74p.	MORSE COURSES
NEW TO U.K.— TR7200 superb 2m car transceiver £142.45 also TR2200 £87.45. NEW: World-wide reception on the amazing "DX—CRYSTAL SET" £2.20 including unique aerial.	*Complete Course with three 3 speed L.P. records with books £4.50 *Beginner's Course with two 3
PARTRIDGE BUDGET LINE— ARTIFICIAL EARTH—SOLVES YOUR EARTH PROBLEMS £5.28; AERIAL BANDSWITCH— TUNED AERIAL £5.28; A.T.U. KIT—FULL COVER- AGE TX/RECEIVER £5.28; ASSEMBLED £6.38. (All including carriage, packing, accessories and insurance) Send 3p stamp for full illustrated details of Partridge Products. TRIO brochures (state which) 3p stamp extra. ALL PRICES INCLUDE VAT AT 100/	speed L.P. records with book . £3.30 Single 12" L.P. Beginner's with book £2.75 Single, 12" L.P. Advanced with book £2.75 Three speed simulated GPO test. 7" d.s. E.P. record 85p Prices include postage, packing and insurance in U.K. only *Overseas orders + £1.00.
NO V.A.T. ON OVERSEAS ORDERS CARRIAGE AND INSURANCE EXTRA OVERSEAS	Available from

Phone: 0843 62535 or 62839 cheap periods

SHORT WAVE MAGAZINE

Publications Dept., 55 Victoria Street, London, SW1H OHF . 01-222 5341

(Counter Service, 9.30-5.15, Mon. to Fri.) (Nearest Station: St. James's Park) (GIRO A/C No. 547 6151)



EDITORIAL

Sharing

Proceeding from the basic assumption that the ether is free for all to use subject to reasonable safeguards reached by mutual agreement—a principle which needs constantly re-emphasising—we should look at the conditions under which amateurs are at present operating. Briefly, on virtually all HF bands except perhaps ten metres, they are "working in the cracks." That is to say, our rightful allocations are being trespassed upon by illegal commercial stations, to say nothing of noises emanating apparently from idling jammer transmitters. Though these encroachments have been increasing steadily and the whole situation gets progressively worse, the challenge is nevertheless being met in the sense that more and more amateurs are coming on the air and a great deal of DX is being worked, world-wide, on both CW and Phone.

What this means is that amateurs are quite capable of operating under shared-band conditions, if they must. But it also implies that a shared band means sharing—in other words, commercials have no ground for complaint if they are being interfered with by amateurs. Nor does it necessarily follow, if a complaint is made, that in all circumstances a commercial station's operations are more important than the amateurs'. It could be shown that a great many commercials waste ether space and spend many hours transmitting merely to "hold the channel." In any case, the apparent threat of amateur interference on a shared band is more imaginary than real; the commercials competing with us (on our bands) are always much higher-powered and practically never use their own frequencies for reception.

In the same way that amateurs—as a body, the most experienced, capable and progressive communicators in the world—have long since ceased to expect their own frequencies to be clear of interference by other amateur stations, so the commercial users of the spectrum must accept the same limitations.

The present level of amateur activity, with the high state of development of the art of Amateur Radio, has become its own justification for a proper share of the ether. This is not a matter of "privilege," or even a "right" (in the moral sense), but simply a requirement by virtue of sheer weight of numbers! Moreover, since radio amateurs are primarily concerned with and interested in Communication, they must have frequency areas available which are capable of carrying their DX traffic—that is to say, any suggestion that amateurs can be compensated for HF bands lost by making fuller use of the UHF or SHF areas is completely unacceptable.

Much of the foregoing has been said before in this space. We hear quite a lot about the meritorious work being done—in Europe and the U.S.—in the Intruder Watch context, by which invaders on the amateur bands are identified. But the gross infringement of our bands continues, apparently beyond the administrations concerned with Amateur Licensing either to control or restrain. Russia and China are the prime offenders, though it can be shown that some Western signatories to the I.T.U. Agreement are equally culpable.

Auslin Forsyll

COMMUNICATION and DX NEWS

E. P. Essery, G3KFE

UITE definitely an up-and-down month, this last—it would have been interesting to have spent a little time when conditions were peaked and at their troughs, to take a look at the state of the sun, and to correlate the events there with the goings-on on the bands-that's the snag about this Amateur Radio, there are so many interesting things that one just doesn't get time to look into them all!

As may have been gathered from the tailpiece last time, the writer had to complete his story early; and, naturally enough, Murphy's Law made quite sure that many interesting notes and comments which would have rounded out the piece landed on the mat a few minutes too late! However, it also means we have a bumper crop for this time, even as we begin this offering. This being so, let's get on with it!

Ten Metres

There were few excitements, but few days when it was not open to somewhere or other, says G3USF (Keele) who noted that at this stage of the sunspot cycle the openings tended to be rather local, as for instance to the Eastern Mediterranean, then one day to 4X, on another to ZC4, or on a third to Turkey, but rarely to all three. By the time this piece comes to be read. of course, there will be the normal level of short-skip European activity that abounds at this time of year. G3USF worked SSB to A4XFE, A6XF, A6XP, CP1JV, CT3BD, CX6AM, CX9AAK/4X, EA8FF EL2DG, EL8I, EP2WB, OA6BJ, RD6DIF, ST2SA, VP8KF, ZD9BM, 5U7BA, 5U7AZ, 5X5NK. 5Y4XLW, 9G1AR and 9H1C.

The band has even on occasions been open to America, says G3NOF (Yeovil) although Don did not work one; he settled for CR6JT, ET3DS, LU8AJG, ZS1FH, ZS6BLK. 9G1DY, 9J2AY, and 5B4AO, 9J2DT, with 5X5NK, 9G1AR and 9G1DY as gotaways. However. Don comments that there were

often periods of complete deadness. G3VLX (Chislehurst) seems to have been quite active this time.

spread across most bands, and on Ten he found PY5AOM, CX4BT, LU2HCO and CR6PR.

Although he reckons it is his favourite band, GW4BLE (Newport, Mon.) neglected it this time, and can therefore only report working 5B4ES and 9G1HO both on SSB. and with 240 watts and a groundplane.

OSL Matters

Here, as usual, G3NOF has a string to offer. 7Q7AE cards go to P.O. Box 24. Blantvre, which is also the 707 OSL Bureau address: ET3DS to VE2DCY: 5X5NK to DJ3JV: HS4A1A to VE6AKV: M1D to I4FTU: ZD7SD and ZD7SS to P.O. Box 16, Jamestown: HS4AGZ to the Bureau; ZD7BB to P.O. Box 17, Jamestown: 9G1AR and 9G1HO to P.O. Box 194, Accra: EL2DI to the American Embassy, APO 09155, N.Y.; VP2KF to VE2DCY; EP2GW to W2REB; EP2SP to the EP Bureau or via ISWL: SVIDB/A to SV1DB; W9JFE/VO9 to his home QTH, or through the W9 bureau; 7P7AZ to VE2JH; 9X5JC to P.O. Box 198, Kigali; JY9VO to W7JHO: VK9XW to VK6RU: YA1GJM and YAILM to P.O. Box 279. Kabul: 3B6CF JAØCUV: to EA3URE to P.O. Box 188, Badalona; and CN8MC to P.O. Box 5210, Casablanca G3UOL mentions that TE2CF cards should go through TI2CF.

Fifteen

It was perhaps on this band that the oddity of the conditions during the month was most marked, as our various correspondents make clear.

G3YRR (Grimsby) latched on to a couple of interesting ones, in W4CYZ /MM2 on a weather ship off Newfoundland, standing by the tanker Rio Calas which had been stranded with engine trouble for eight days and was therefore running short of basic supplies; the other was

WA2OUF/AM at 27,000 feet above the Humber and heading North.

G3DCS (Ipswich) is still actively pursuing RTTY and getting a lot of fun out of it, although on Fifteen his only offering was the hearing of XW8BP on CW, which one suspects is still Enver's favourite mode.

Another one with time spent on the band but not much to show for it was G3ZDD whose best DX was ELØS/MM, in the Caribbean, and asking for his cards to be sent to However, Derek was YU2RCZ. just unlucky in picking the wrong times to come on the band.

Deep in the lair of the dreaded G3ZPF (Dudley) we are assured, a fiendish device is being brewed up which will result in instant response from all DX signals; it should be in use by the time this is to be readalways assuming it works, of course! On a more serious note David found his CW to yield only Europeans and 4X4CO, but SSB did rather better to raise PY2AQG, PY6BM, PY8RW, A6XF, CR6SM, 5Z4NH, PH1AS, 9J2DT and EA6BG.

He is far too busy these days to come on the air regularly, says G3UOL (Coventry) who has a K.W. Viceroy 111A into a K.W. trap dipole. Nonetheless, the rig was dusted off now and again, and on MHz SSB worked EL9C, VP2MYA, XX7IK, ZS's, 9G1HE and 9Y4EH.

Quite a long list of stations fell to the RF out from G3RFG (Henlow), including CX5CB, JAIRKW. JA6WGE. JA3ADN. JA4AVO, JA7DUI, JA8EYJ, JR1FVW. K1SWK, K8EEM, K6TE/MM/KZ5, UW9TK. LU3DSI, UAØFAM, VE1AUE, VE3ALL, VE3BV, W1IXI, VE3BHZ. VE3FVV, W2PSY. W4ZMR. W5WPB. W8JKM, W9WGE and WAØVKF.

G4BKI (St. Ives) celebrated reaching the ripe old age of 15 by getting the aerial up from 35 feet to sixty, which improved his results on 21 MHz somewhat, so that now he has a countries-worked score of 166. The SSB side yielded YB1CR,

Does anyone seeing this remember working George Fisk, AC2FF, Tientsin, China, about 1927-'28? If so, here is his station as it was then. He was a very keen radio amateur, building all his own gear, and could be worked on the 45-metre band. The Tx was xtal-controlled, using home-ground crystals, and the Tx tank coils were made of silver-plated copper petrol pipe, as was the fashion in those days. During the famous Byrd Expedition to the Antarctic (when radio was used seriously for communication for about the first time) he was able to relay traffic between Byrd's advance camp on the South Polar ice and the U.S. All this was, of course, years before China went Maoist and erected the bamboo curtain. According to our 1927 "Call Book" there were no less than six European-owned AC2 amateur stations in Tientsin alone during the late 1920's.



TU2DF, JY6VMM, VP1BH, ZVØWH and ZS3AV, while CW accounted for FL8HM, JY9FOC, KH6ERN, XW8BP, UH8CW, UK8MAA, SU1MI, MP4BHM, 5X5NK and lots of W, PY and JA's.

Because of the mail difficulty last time, we have two letters from G3DNF (Leeds) to deal with; his first, for the previous period, commented on the three-week attack of the sulks which 21 MHz displayed after the ARRL CW contest was over. Having "tasted blood" on the band with his QRP, Gordon was anxiously awaiting the right conditions, which returned on April 4. after which, up to the time of his letter, the 1½ watts and collinear aerial had collected WN2KMM, WIJNV, WN1RCE. WN4ASO, K1CSB. 9H1DP, UB5FAM, YU5DN. WA1KVM, SV1AA, WA8EIV. WN4AJM, WN4ZXJ. WA1QQQ and WA3SYO. technique seems to be to watch the Novice band; if the WN's are coming in well, it is worth trying for them. Try for a signal head and shoulders above the rest, indicating the path is open and the chap has, if not QRO, at least a gainy aerial. A good time is, as so often happens even with high power, the period

when the band, to the States, is just going out. In the subsequent letter, the story continues, with WA2MOG, W3GTL, and W9CTT worked on the evening on which he wrote (using the 1½ watts QRP, of course) while 90 watts to the "big rig" managed SQ5Z, 5B4AM, WP4DQL and ET3USC.

Likewise two letters from GW4BLE (Newport, Mon.). In the first he notes SSB contacts with CN8BO, 9L1MF, 9G1HO and some 4X4's, while the second mentions TU2DF, 3B6CF and 4X25IX.

For G3VLX things seem to have gone quite well; we see he used SSB to work HI8LC, ZP9BL, HK4BVV, JH6DQJ, JF1IUA, JA2KWL, JE1XHN, JE1HQM, JH1XYG, JA5LDD, CR7CH, EA8IS, ZS3GH, LU1DLM and 6W8AL.

Although he has a TVI problem on 15m., G3NOF listens, and his summing-up shows little from JA during the period, no VK/ZL signals heard, and a poor path to North America, but as some sort of compensation, the early-evening conditions to Africa have been quite bonny. The few contacts Don had were with JA3NTE, ZS1JJ and 7P7AZ.

Another user of the Heath HW-7 for QRP is G3VWF, who told

G2NJ that he had mastered the technique enough to record his first Trans-Atlantic contact with it, to W1TF.

Twenty Metres

G3UZ (Goring-by-Sea) comments on our SWL friend, E. Parker of Hove, whose wife calls the shack Ernie's "playroom" and says that his, G3UZ's wife, calls his shack "The Hovel!" Hovel or not, it has provided G3UZ with entertainment on Twenty CW all right, by way of lots of UF6's, UL7's, UI's, UJ8, UK9, UA9, UV9's, VE1's, VE2's, VE3's, ZP3CA, ZP9BG, FP8FU. PY1MCC. PY5LS. PY7VLS, VU2IN VU2UR VO1HP, OX3JW, JH1CQX, 9H1BD, 9H1DP, UZ3RV and TA1MB and 4X4LC. The UZ station, when asked if his was a new series of calls, did not seem to understand; but the TA chap gave his name as Kadri, QTH Istanbul, and G3UZ reckons a lot of people will be a bit downcast if he turns out to be a pirate.

G2HKU (Sheppey) reckons it is a good thing the island is well anchored, else he would be adrift, or sunk, with the wind and rain they have had of late! However, without /MM facilities(!) Ted worked UF6CX on CW and a couple of new

ones on SSB in XT2AA and SV1DB/A, not to mention EA9EJ, ZL1VN and ZL3SE.

G3WW and G3DOX are both on SS/TV, and apart from working Twenty would like to set up slow-scan TV skeds on Forty, where QSO's are a bit harder to come by in this mode. G3WW says his "real DX" score is now 301, counting Mount Athos.

Twenty for G3DCS was a mixture

BRIEF DX DATA

A2CCY Reported on 21296, 21317 kHz, also around 14193 kHz, 1700 GMT. Says QSL's only via P.O. Box 298, Francistown.

FYØAV reported on 14147 kHz, SSB around 2100z. QSL via Box 508, Cayenne.

3B6CF Agalega—counts as St. Brandon for DXCC purposes. Look around 14225, 21220 kHz, 1600-1700z, or in SEA Net, 14320 kHz, 1200z.

HW3UIT World Telecomms Day commemorative station, was F9OE, to whom QSL's should be addressed.

A4X.. As A4F is used for aircraft, stations are now being given A4X prefixes, e.g. A4XFE, to be found daily on 21316 kHz at 1000z. QSL to Steve Christmas, Box 981, Muscat, Sultanate of Oman, Arabia.

A51PN Usually operates SSB weekdays, CW weekends. Try 14205 kHz 1130z for SSB, or 14070 for CW.

DT New Prefix. Commemorates 25 years of East Germany; certain stations will use this prefix till the end of the year.

YKIAA Rasheed, 14004 kHz CW, 14225 SSB, around 1500-1600z, now asks for QSL's to his call-book address.

ZK1 Manihiki. Now scheduled to start June 30 from Tongareva; may later go to VR3 and KP6.

VR6TC Tom is QRV 21350 kHz from 2100 on Tuesdays. Skeds may be arranged via W5RG, Tom Christian, Box 1, Adamsville.

Reporting the HF Bands

of modes with RTTY contacts to WAØYDJ/4, UW3HQ, W2LFL, W4COL SM2BYC. UK3DAA. K5ARH. IT9ZWS. ISMEK UK4FAD, SMØASW, SM2EKM, OK2MP, I1BAY and PY6FI. CW was also used, for working UAØCBR. HK7UL and WIDB. with JT1AO heard on CW right through the middle of an RTTY contact.

Twenty for G3ZDD meant CW, of course, and contacts with JH3NMU, KL7CZ, UA9CBH, TG4SR, ZM2AFZ, KV4FC, W6DJW, W6SO, VK5NO and PY71E.

On the other hand SSB was the mode for G3ZPF, who accounted for VE8RCS, VP2MYA, VP2MQB, EA6BN, 9Y4EH, VP9GE, 9V1RN, VO1CU, CR7LE, EA6BP, YV4AOF, VP2KH, VE8ML, C11ADV, WA1NGK/TF, UO5BZ, 5Z4NT. VQ9HCS (back on Mahé), OHØAB, SV1DB/A, 5B4KP, WB4ZQX/VO1, EU's, W's and ORM.

G3UOL took the odd look in the pot to see what was going on under the seething, and withdrew with his fingers sticky after catching CQ6LF, FL8BH, MP4TEE, PJ9BN, PY's, TE2CF, VE8CK, VP2MYA, VP9's, VQ9R, YV's, ZP5EH, ZX7AAD, and 4W1AD all SSB.

G3RFG has changed his homebuild all-band vertical for a commercial job—as he says, now he is retired he doesn't much fancy going outside to change bands and so the home-constructed one, though more efficient, just had to go. However, one way or the other Stan's CW connected with JA4HM/5, JA8FDA, JE1LPZ, JH8NMU. JT1AO, K1EJO. K4CBB. K7NHG. LU1HDC, PY2CZX, PY7BOW. UV9DX, PY8ABC, VE2LI, VE3BKA, VE6AVO, VK2EO, VK6ZE, VP7BA, W1PL, W2HXI, W3FVB, WB5CLE, WA6HWR, W9WR, YB3CW, ZL2UV, ZL4IE, ZM4NH and ZS2AG.

Both modes were in use at G4BKI; CW was enough for LU2EN, KP4DLC, HI8LPN,

CO2DC and ZP3CA, but he had to take SSB to make it with FM7AP. 8P6AY. DL2GG/YV5. FY7AF. FY7AG. TI2FCD. VP2LGH. VP2MKE. VP2AZA. FG7XC. PJ2MI, VP7BA, VP2KH, VP2SU, 8Q6AC, ZD7FŤ. VP2VAM. 4S7AB and OA4AKL. XE1YS. VP8KF-all new countries for him.

Although in the previous month the decorating season was upon him, G3DNF did find time for a spot of on-the-air activity; elated with his success on 21 MHz with fleapower, Gordon now intends to tackle 14 MHz and at the time of his letter was building a $1\frac{1}{2}$ watt transmitter for and band.

The earlier letter from GW4BLE mentions contacts from the home station with CN8BO, ET3DS. VP2MYA, EP2DO. TE2CF. ZX7AAD, 4M5BPG, VQ9R, 4L3Z, ZD7FT, VE8ML, CIIADV and MP4TEE (under the latter's new call of A6XF). The latter letter indicated a certain lack of interest in Twenty, but did mention working A6XF, CN8BO, A2CCY, Cl1ADV, VE5IT, VE8ML, 9G1HE, 6W8DY, 3B6CF, VK's, an "IT57ZGY" and HA100KDW, all of the contacts being SSB.

For G3VLX, the increased activity seems to have been well spread over his aerial farm. Twenty saw SSB used to work to 4KØBKX (San Andres), PA6GRL/A (an exhibition station at Leeuwarden), VK2OQ, 6Y5ED, HC2HM, EA8IS, SP5ATV/MM, G3ZEL/MM, 9G1AR, HR3AC, CN8MC, 5T5BY, HI8XFC (in schoolboy French) and PZ1AW. Incidentally, SP5ATV/MM was near the equator and due to arrive in Plymouth about the time of writing, in the course of a single-handed sail round the world in his yacht Polonez—Chris left Poland on May 1, 1972.

By far the best this month, was Twenty, in the view of G3NOF. Don found it on occasions affected by solar activity and all but dead, while at other times it was full of short skip G's. North America has not been too good during the day. but often picked up well later on, to midnight or beyond. It added up to A6XF, CN8MC, EL2DI, EP2GW, EP2SP, ET3DS, G3ZEL/MM (100 miles off Lisbon), HK3TS, HV3SJ. JA6YG, JY9VO, K4PWC/AM (at Orlando, Florida), M1C, M1D, MP4BJS, SV1DB/A (Mt. Athos), VE8ML, VK's, VK9XW (Christmas Is.), VP2KF, VP9BY, VP9HH, VO9D, VO9HCS, VO9M, VS6GA, YAIGJM, WIFXD/MM, W7RS, WB5GQB/MM (in the Bay of Bengal), ZC4EJ, ZD7SD, ZD7SS, ZEIDP, ZE6JP, ZF1JA, 3B6CF (Agalega Is.). 9G1AR. 9K2AM. 9M2CW and 9Y4VT.

Sninnets

Interference from television seems to be a growing problem on the bands of late years, particularly the UHF-only and colour sets. G3YYD (St. Albans) suffered from one such nuisance, a colour set by Telefunken. The mains was suppressed on the TV set by fitting a fin. ferrite road, *ex*-MW transistor portable, 6in. long, with a bifilar winding of 22 or 20 gauge wire wound

along its length to act as a choke in each leg. Then the aerial had to be tackled, and this was done by cutting the coax feeder to the TV aerial terminals and putting in each leg a capacitor made of 14 inches of twisted 32g, wire: the whole was then wrapped in a sleeve of plastic and bound tight with wire. This has no observable effect on the TV picture, but acts as a high-pass filter and braid-breaker in one. As for results, the timebase ORM on 3.5 MHz dropped from S9 in the KW-2000B to half an S-point above band noise on a quiet day-an effective improvement of about five S-points, making the difference between being able to operate or QRT from TV set interference.

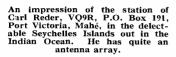
G3ZXH/MM and G3TZL/MM are now separated one from the other; G3ZXH is now serving aboard s.s. Darina (GRYF) and only awaits permission from Shell to be back on the air, with an FT-101 plus VHF gear. As a matter of interest, Les will be operational as GM3ZXH/MM and reckons to be the first GM maritime mobile station on the air.

G3UOF, in his other hat as ELØN/MM, will be aboard t.s.s.

Fairstar (5MXH) and on his present trip will be using an FT-101, Osker Block Power/SWR bridge and Joystick aerial system. His first report on this round-the-world trip gives details of contacts with E19J and GW3UCB when ELØN/MM was near Tenerife, 1803 kHz and S6 reports. The Joystick Ae, is mounted on the monkey-island, vertically, and some trouble is mentioned from the fluorescent lighting generating local ORM picked up by the feeder.

G4AXQ writes in to say that he is being pirated—it seems the real G4AXQ only operates 21 MHz at present, on CW, but the phoney uses Top Band AM, with a rubbishy, poorly - modulated signal. Our G4AXQ, be it noted, does not even own a mike, so you can safely brand a phone G4AXQ on any band as being dud—indeed G4AHT is understood to have already told him just that.

Talking of AM, but this time in the eighty-metre context G8RY comes up with a plea for the AM chaps to stay where they belong, HF of 3-6 MHz. Frank is keen on RTTY, and justifiably feels a bit niggled when his RTTY OSO is





wiped up by AM—after all 3.6-3.8 MHz is for phone, whether AM or SSB, and 3.5-3.6 for CW and RTTY. Play fair, you AM wallahs!

Followers of G3WUW (Cambridge) will be interested to know he made around 5000 contacts during his trip to 9M6, 9M8 and VS5. He says there is little operation from those parts now, with the residents mostly inactive; but it is easy enough from there to work into U.K., provided one could beat one's way through the local JA QRM. On the QSL front, matters were handled by JA2KLT, but if anyone wants one direct, Allan is QTHR as G3WUW.

A tale of woe comes from G3YJS (Maidstone) who seems to be getting a taste of what it might be like among the California Kilowatts, as far as local QRM goes. He moved into his present OTH in 1965, nice and clear, and no problems. Two years later G3ZHZ moved in next door. They manage, by hanging a card on the shack door to say which band they are on, to keep tolerably out of each others' way. Then 18 months ago, G3ORH came in about three doors along in the next road. Now, G3ZSU has appeared a couple of doors from G3ORH, putting four stations within 75 vards radius-plus, of course G3TRF and G4BNI a quarter-mile away, all using the same bands! What does one do in such a situation? But at least you have an "out" if you get accused of TVI! It can always be one of the other five

fellows! (Six active operators within a \(\frac{1}{4}\)-mile radius is about the highest density of which we've ever heard! \(-Editor\).

Talking of TVI, G2HKU has been on a "course" recently, and has some details of the new TV sets coming in from Germany. It seems that over there, new TV receivers are required by the law to be screened-but, for instance the Korting has the fittings for the foil screens but not the foil on the ones imported into the U.K., the importers feeling the screen is extra cost and unnecessary! Τt really is getting to the time when an active pressure-group should take up the case of pollution of the ether.

Vale

Readers will be saddened to hear that G3NMR, well-known on the DX bands, and active in the A.R.M.S. group, died on April 9, after a long illness, at the early age of 50. Maurice was in the top flight as a DX operator, and in his earlier years formed and all but ran A.R.M.S. through the stage of being a little, almost a local group to the international entity it now is. G3NMR will be missed in many spheres.

On May 7, died Frank Robb, GI6TK, of Holywood, Co. Down, who was first licensed as a 'teen-ager and was 53 at the time of his death. Frank was active to the last, and was a cheerful soul, despite the handicap of blindness. One of the writer's happiest memories is of a good old natter at the Club with Frank, which


ended with GI6TK pulling out QSL cards from his pocket, borrowing a pen, and signing one for all those who were round the table. A sorrowful farewell to a personality who will be much missed in Northern Ireland.

From June 30 to July 7, the City of Belfast YMCA Club will be running a special-activity station at Ballycastle, where the Marconi-Kemp Memorial is to be opened, as part of the GI6YM Golden Jubilee celebrations. They will be operating GB3MKB on CW on 3520, 7010. 14050, 21020, and 28050 MHz and using SSB on 3775, 7070, 14150. 14190, 14300, 21250 and 28600 MHz. In addition, GI6YM will be active over the same period, on all VHF/ UHF bands from Rathlin Island, off the N. Antrim coast. Special postmarks, bearing the call-sign of the stations at Ballycastle and Rathlin will be used, detail on the obtaining of which can be had from "Marconi-Kemp Commemoration." Urban District Council Office, 61 Castle Street, Ballycastle, Co. Antrim. For one postmarked "special cover" the fee is 3 or 4 IRC's, 15 or 20p depending on which stamp is used; for both postmarks on separate covers, 25p, 35p, 5 or 7 IRC's, depending on which stamp is chosen, and all receipts will go to the Corrymeela Project, an inter-

denominational organisation to give

holidays to children deprived and

Keith Orchard, G3TTC, is also ZD8KO, c/o The BBC, Ascension Island, in the South Atlantic. The rig is a KW-2000B into a Mosley V-3Jr. vertical for 10-15-20m., with a "5RV" sort of aerial for 40m. He works SSB only and, like the several ZD8's on Ascension, is always glad to QSO the U.K. His tour of duty out there ends in September, when Keith will be getting back home to the U.K.



This is the station of Isaji Shima, JA3AA, 7-4-8 Furuichi, Habikino, Osaka. He has an outstanding DX record on Top Band (freq. 1910 kHz) for which he is able to run just the kilowatt. The gear is "Japanese various" with a hefty linear using a 450TH, one of the biggest bottles available for amateur operation.



tions should be in by June 16 from overseas, or the 23rd from the U.K., address as already given.

A DX-pedition to Andorra is in the pipe-line, from June 29 to July 14-15, covering all bands from 3.5 MHz upwards. Further info. and skeds, contact G8DNF/A, Christopher Eley, 101 St. Mary Abbots Court, Warwick Gardens, London W14-8RD. In case of problems arising, G3XFA will be the link-man who will obtain daily reports from the base camp and relay these to enquirers either on Eighty or Two on request, from his new QTH in Heathfield, Sussex.

Low power enthusiasts may be interested in taking part in the July QRP-contest, sponsored by DL-AGCW. The last one showed G3TZQ, G3JKY, G3VDW and G8PG listed. The July one will be from 1800 GMT on July 7 to 1500 on July 8, with a six-hour break which must be split into two parts Single-operator CW on at most. 80-40-20 metres, input below 10 watts to the PA. Exchange RST. three-figure serial number, and a number indicating power in watts, 1 to 9, plus an X if crystal or VXO-Score 1pt. for own controlled. country; 2pts. another country in one's own Continent: 3pts. per DX country. Multiplier, for each country in one's own Continent one, for each DX country two. Three extra points for working another QRP station; and double your points score if the QRP station was crystalcontrolled or below 3 watts input. Send log, summary sheets with total score, times of the pause in operation and some data on the station, to Hartmut Weber, DJ7ST, D-3201 Derneburg, Am Walde 83, Germany. Countries all-same DXCC list but counting DM as a separate country.

Eighty

Alas, space begins to press upon us. G2HKU clicked with 9H1BX on SSB, as a small part of his delight at being home again after his training course.

G3YYD prefers to use the earlymorning hours, during which time he found, during a period of two weeks, the following SSB callsigns being entered in the log: CI1ADV. CI1ADI, CN8BO, CN8BF, CT2AK, DL3ZM/YV5, EA8ET, EP2WB. EP2BQ, FP8DH, HR3AC, KG4CB, KP4AN, KP4AN, KZ5CL, OD5GC, PJ2CW, PY2ANC, TI2GI, VE's, VO's, VO2AW, VP2LI, VP2SAF, VP2VAM, VP5RF, VP7NO, W1-5, W8, YA1OS, 3A2EE, 4J9B 4M5BPG. 4X25IH. 5X5NA 5X5NK, 5Y4XKL, 5Z4LW. 8P6CX, 8R1UGF. 9Y4VU, 9Y4EH and 9Y4MH.

In his weekend lair at Ipswich, G3CDS played his RTTY machine on Eighty, and swapped copy with G2PB, G3YKB, G3RDG, PAØCJS, F5XM, DK2XV, PAØSCH.

The key at G3RFG came into play on all the bands where contacts were obtainable; on Eighty, Stan made his number with K3NPV,

KZ5BH, SMØPM, VE1AWN WB4PNY, W4ZMQ, WA8TBQ and YV5CKB.

G4BKI as has already been recounted, spent most of his time on Twenty, but he did look at Eighty, and managed SSB contacts with OD5BA, GC5BCM and OHØMA.

In his earlier letter, GW4BLE mentions that during the contest operation from GW6GW they managed among others, CN8BO, IT9JT, 4M5BPG and 9H5D. In the later letter, nothing was mentioned about the band, but one gathers that the whole question of aerials for Eighty and a tower for a beam is under active consideration, rather than mere operation.

Top Band and Forty

Strange bedfellows indeed, but lumped together because of a dearth of reports on either of them!

WiBB reminds us of the Trans-Equatorial Tests on Top Band, of which full details were set out in last month's piece. It will be interesting to see what the participants report, next time, when the deadline will at least be late enough to give them a chance to indicate how the show started.

Looking at Forty, G2NJ remarks now nice it was in these troubled times to hear no less than three GI stations on one Sunday afternoon, namely GI4ALM, GI3OLJ and GI3ZAD, all with good signals.

A letter from G3WKM (Colchester) indicates that he has been posted to Benbecula in the Outer Hebrides, for a couple of years, and will therefore be operational from the rare NF-72 WAB area. While he does not intend to "do a G3SVK" while he is there, GM3WKM is quite definitely going to make Benbecula heard on the HF bands, with his Anglian transceiver and linear amplifier.

Hardly DX, but maybe some sort of a record: G3ZPS and G3ZYY have managed a non-stop 24-hour QSO! They intended to use mainly Top Band, but in the event nearly twelve hours were spent on Eighty—the next thought is a sponsored QSO, like the sponsored walks organised for fund raising, with the proceeds to go to RAIBC. We will be interested to see how their first try at a sponsored OSO comes along.

G3ZDD says he is a 100% CW operator—and then gives the lie to it by admitting that the QRM on Forty broke his spirit, so that he had to take to SSB mode to obtain his contact with CR4BS on the band!

G3VLX and G3XMD plan to operate as GW3VLX/P from the Welsh counties of Merioneth, Montgomery and Cardigan on June 15, 16, and 17. Frequency 1862 kHz SSB in the evenings, and in the daytime 80 and 40 will be used from rare WAB areas. G3VLX also reports the odd SSB contacts on Forty, like CT3AR, CR4BS, CN8HD and UV3GW.

G2HKU stuck to CW on Top Band, and was rewarded by working DK4KK/P, OK1IBF and OK5BHT. On Forty his key worked further afield, to LU3EX, PZ1AV and UL7HD.

Forty for G3RFG meant QSO's with K4VE, PY1DTV, PY2FRW, PY2FQP, VE3BVD, VK2EO, VK2QL, VK3MR, W3DQZ, W2JIT/4, W7YTN, W8KYA, WA9TZD, ZL1SV, ZL4IE, ZL4NH and 5B4PW.

Winding-Up

That about covers the mail for this time, and we hope no-one has been left out. Your deadline for the next time will be to arrive first post June 12, addressed to "CDXN," SHORT WAVE MAGAZINE, BUCKINGHAM, MK18 1RQ. For those further afield, the forward deadlines are July 10, August 14 and September 11. Meanwhile, good DX'ing, whatever your mode. 73.

APPEAL FOR THE GEAR

A Westland Lysander aircraft at the R.A.F. Museum at Hendon is in process of being restored to full flying condition. These aircraft were used for a variety of what might be called "fringe duties" during Hitler's War, including air-sea rescue and the landing and collection of agents behind the enemy lines. On the radio side, the need is for specimens of the following equipments: TR.1091, R.1082, T.1083, R.3060, R.3002, TR9D (of blessed memory!) and TR.1133. Condition is immaterial as u/s items can always be cannibalised for spares. Payment will be made for anything usable offered. In the first instance, write R. J. Wilson, G3TBS, 52 Westmead, Windsor, Berks.

SOME SWR POINTERS

—It is questionable whether some of the fancy multiband aerials can ever work "as advertised". The test is the SWR, band-to-band. Anything worse than 2:1 should be rejected (or suspected). If you are getting 3:1, it means that 25% of the power is being reflected backand-forth between load (aerial) and source (PA), doing nothing but warming up the feeder and the PA...—When using high power, 400w. p.e.p. or so, a bad

SWR can burn up your PA. Most tank circuits in amateur QRO transmitters will not tolerate an SWR approaching 3:1. In commercial transmitting stations, running kilowatts into aerials connected as balanced resonant loads, there is an automatic Tx shut-down facility if the SWR (due to some antenna failure or disconnection) goes worse than 2:1...

—You should never succeed in getting 1:1 on your SWR indicator. If you do, there is something wrong somewhere because there is always a degree of feeder loss or slight Ae. mismatch at the actual radiating frequency, to make the SWR just less than perfect...

—If you can get 1:1·2 you are doing well and about

as near in practice as it is possible to get. There will in any case be, or there should be, a variation in SWR across a band, from, say, 1:1.2 to 1:1.6, representing a power loss of about 5%, which is quite tolerable and can be ignored.

—What it is essential to avoid is a large standing SWR of 3:1 or worse under normal operating conditions. While in QRO rigs it can do actual electrical damage in the PA section, when using moderate inputs it means that, even if you can work W6's on 21 MHz, a large proportion of your RF power is being lost though you are not actually burning up your PA.

B.A.R.T.G. CONVENTION

Inspired by the success of last year's event the British Amateur Radio Teleprinter Group will be holding their next convention at Meopham Village Hall, near Gravesend, Kent (as last year), on Saturday, June 30, 11.0 a.m. to 6.0 p.m. There will be lectures on RTTY topics, demonstrations of teleprinter equipment suitable for use on the amateur bands, with G4ATG, on 14090 kHz, conducting live RTTY contacts. There will also be a trade exhibition and a bring-and-buy stall. Full details, with maps and other transport information, from G. Shirville, G3VZV, 2 Orchard Close, Toddington (2470), Dunstable, Beds.

ACF/CCF ACTIVITY

We are informed by G4BTW (Chester) that it is hoped soon to have G4CCF on the air for the purpose of working operators who have been at any time connected with ACF/CCF activities on the special frequencies reserved for these stations. He has a list of about 150 G's known to be, or who have been, in this category and hopes that they will get in touch with him—Ian Jolly, G4BTW, 68 Liverpool Road, Chester.

THOUGHTS ON END-FED AND CENTRE-FED AERIALS

AND SOME PRACTICAL CONSIDERATIONS

As a good area is available at the writer's QTH, with trees, poles and other possible supports, together with an interest in trying to evaluate the performance of various aerials, very many different antennae have been used over the years. These notes are an attempt to compare some of the good and bad points of end-fed and centre-fed aerials, both for transmitting and receiving purposes, and as likely to be used on the LF bands 80 and 160m.

End-Fed Wire

This is ideally like Fig. 1, with the horizontal top as high and clear of earthed objects as possible, the downlead also being well away from walls. The aerial length is the whole way from the transmitter, receiver or tuner, to the far insulator. Suitable materials are 14g. enamelled hard-drawn copper wire, a pair of insulators, and a reel of polypropylene cord.

Erection: This is probably the simplest extended-wire aerial to put up. Cord A can probably go to a high point on the house. The anchor point might be a strong staple or eye at the eaves or on a chimney, or at the top of a light, relatively short post or mast fixed to house or chimney. Failing this, a post or mast is needed this end. If the anchor point for cord A is difficult to reach, as is probable, it is useful to let cord A run through an eye-bolt or staple to a fixing point within reach of the ground or an upstairs window.

A second support is needed for cord B, such as a tree, pole, mast or post fixed to another building. Bring the cord down into reach, as for A. With care and possibly the aid of a long, light pole or stick, the wire can usually be manoeuvred above the tops of small trees or other obstacles. It can then be tightened and positioned by pulling cords A and B.

Length: An enormous advantage is that any length will work on any band! For 80m. and other bands it would be usual to try to get up about 136ft. but provided a suitable tuner is used the exact length is unimportant. Typically, the 136ft. would be parallel tuned for 80m. and series tuned for 160m. There would never be any point in taking down one end of the aerial to change its length by a few feet.

Coupling: Where an end-fed wire is involved, a tuner or coupler ought to be considered as part of the system, to be built at the same time.

The coupler is between the aerial and Tx and presents a suitable load to the PA so that the latter can be correctly adjusted. It will also help reduce possible harmonics, which the system would otherwise radiate with (unnecessarily high) efficiency!

Despite this, with some equipment, such as a low-power Tx for 80m. and 160m., the aerial could load the

PA properly without a tuner. If so, the radiated signal will be as good as with the tuner (though the possible advantage of harmonic rejection by the tuner would, of course be lost).

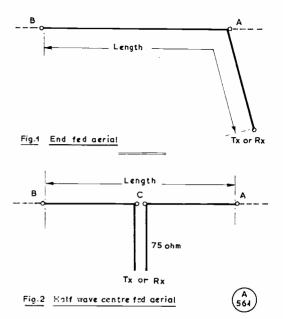
Reception: Where the aerial is used for receiving, and its end impedance is reasonably near that of the receiver aerial terminal, a tuner or coupler is not necessary. Where aerial impedance and receiver are very dissimilar, a tuner or coupler could give a maximum improvement in signal strength of about 2 or 3 S-points. The receiver coupler can be as used for transmission) or one of the pi-matching circuits with an inductor and two variable capacitors.

A high end-connected wire will pick up most signals likely to be heard but also considerable noise. In fact in reception tests on 80m. and 160m. it was found that in bad conditions some signals could be comfortably copied with a balanced or centre-fed type of aerial while most were being severely broken up by interference when using an end-fed type of aerial.

Earth: An end-fed aerial is incomplete in itself, the earth system being part of the whole. A good earth is thus necessary—preferably one which provides a low-resistance RF return from quite a large area or body of soil. The rule is to earth down to everything you can—pipes, wire fencing and such.

As the result of a considerable number of tests made, it has been found that an end-fed aerial without a good earth system does not give as good signal results on transmission as a centre-fed dipole erected in the same position. Variations in signal strength, with a top length A-B in Fig. 1 equalling the top length of Fig. 2, have varied from zero or barely readable to about 1½ S-points. Whether this is of much importance is problematical—if a signal is S9, does it much matter if it is S8 or a bit above or below, instead?

(over



Half-Wave Centre Fed

This is shown in Fig. 2, and is cut for one band. As 160m. and 80m. are in view, and full space for 160m. is unusual, an 80m. dipole with a top of about 126ft. (A-B, Fig. 2) is the basis for these notes.

Erection: If A and B are house and a pole, as for Fig. 1, the middle, C, may be some distance from the transmitter, making necessary a longish feeder. The weight on the centre C will make this drop several feet, unless the top is very tight. It is better if there is a high support at C. Not much is lost if the ends A and B droop a little.

Length: This can be found in feet from 468/Frequency (MHz) and is usually some 124ft. to 132ft. Typical chosen middle frequencies may be 3·55 MHz (132ft.), 3·65 MHz (128ft.) or 3·7 MHz (126½ft.) according to needs. But it may well prove necessary to lower the aerial and cut equal portions from ends A and B, or add equal portions. As example, if the SWR is satisfactory at 3·5 MHz (and the Tx is properly loaded) but the SWR is too high at 3·6 MHz and gets worse at 3·7 MHz (and fails to load the Tx properly) the top length is excessive and about 1½ft. can be cut off each end, and another test made. This depends on height and other conditions. A low SWR the whole way from 3·5-3·8 MHz is just not to be expected so the aerial is best adjusted for the wanted section of the band.

Coupling: Often the 75-ohm feeder is co-ax and is plugged directly into the Tx. This has attractive simplicity, especially as the co-axial lead can run along roofs and walls. But where the feeder is 75-ohm balanced twin, a balance-to-unbalance coupler is required for the usual Tx co-axial outlet.

The aerial itself tends to suppress 2nd and 4th harmonics. Unfortunately, it cannot be used with any reasonable degree of efficiency for transmitting on other bands (except that a 40m. aerial can be used on 15m., though these bands are not those considered here).

If of suitable length and reasonably high, the aerial is certain to give good results on the band for which it is cut.

Reception: Many communications receivers have a 75-ohm or similar co-axial or balanced input, and taking the feeder directly to these points will give excellent reception on the chosen band.

Reception on frequencies far removed from that for which the aerial is cut may well be better than might be expected, though this depends somewhat on the length and type of feeder.

Difficulties: These are mainly concerned with the supports, and a sound and weatherproof junction at C. Here, a co-axial lead must be adequately sealed against moisture, and a proper dipole centre-piece is best used.

Tuned Doublet

This is shown in Fig. 3, and the top may be as in Fig. 2, but the feeder is an open-wire line. This fact completely changes the method of using the aerial.

Erection: Supports are needed as for Fig. 2, with the possible addition of a few anchor points for the feeder. When suitable poles are available, and the feeder can descend neatly to a pair of well insulated lead-in tubes, the whole thing is fairly easy to put up. But in awkward circumstances, and with a feeder which has to go round

obstructions, yet be kept clear of them, this type of aerial can become a tiresome thing.

The open-wire line frequently has a spacing of about 4in. to 6in. between wires, and this is not important. A flexible wire, such as 7/26g., with ceramic spreaders at about 2ft. intervals, seems relatively easy to handle. A minimum of insulation is wanted, to avoid losses in wet weather. (In the old days, wooden dowelling was boiled in paraffin wax). A silicone water-repellant on the spreaders will help here. Home-made spreaders should be chosen for low RF losses under all Wx conditions.

Length: Some top lengths are handier than others, but as the whole is tuned, the exact top length does not matter much. The aerial need not be lowered to prune the top length. For 80m. (and higher frequencies) the top can be around 125ft. to 135ft. or so. The same top length can be used satisfactorily over a wide range of frequencies, and even on those where the top is shorter than a half-wave.

The feeder *length* greatly influences tuning, or coupling at the coupler end, which is found by experi-

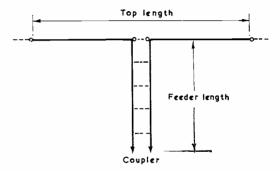
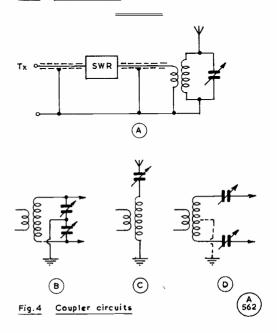


Fig.3 Tuned doublet



ment. A non-resonant length, such as about 42ft. is probably best, but this can be changed as circumstances make necessary.

Coupling: A balanced coupler is essential for proper working. This may consist of a parallel tuned circuit, with link, where the feeder plus one half the top is around a half-wave (or multiple of ½-waves when used on higher frequencies is contemplated). If the feeder length plus one half the top is a ¼-wave, or odd multiple of ½-waves (¾, etc.) series tuning is required.

Input to the coupler is usually via a length of coax lead from the Tx, and a device to show the SWR should be in this circuit.

Reception: Advantages similar to those of Fig. 2 can be expected, plus the ability to use the aerial at maximum efficiency on any frequency where the top is a half-wave or more, and with good efficiency where the top is shorter than ½-wave. General reception is good with one feeder taken directly to the aerial terminal, and the other connected to earth, or floating. But a tuner can be expected to give up to three S-points improvement, except on those frequencies where the feeder impedance chances to match the receiver. Using the aerial as a balanced system can give a noticeable increase in signal strength, and at the same time a drop in certain kinds of interference.

Summary

It would seem that the end-fed wire is easiest to put up, and can work well, while having the advantage of easy operation on any band. But it does not quite approach other aerials in some ways.

The single-band dipole with low-impedance feeder

is an excellent aerial, and works well on its optimum portion of the band. Unfortunately, it is virtually a single-band system.

The tuned doublet seems to have the advantages of the dipole and the added advantage of being operable on several bands—but its feeder and tuning system can be a bit of a nuisance.

Tuners or Couplers

These have been dealt with in detail in various past issues. In brief, a tuner for reception need only be made from components chosen with a view to their RF efficiency—air-spaced capacitors and an efficient inductor.

For transmitting, the power handling capability of the items becomes important. So wide-spaced capacitors and a coil of heavy-gauge (14g. to 16g.) wire will be necessary, except for low power. Inductors and capacitors which resemble in size and spacing those in the Tx PA will usually suffice.

Some basic coupler circuits are shown in Fig. 4. A is for feeding Fig. 1, where the total length is near a half-wave (or number of \(\frac{1}{2}\)-waves).

B is a balanced coupler, for the open-wire line in Fig. 3. Sometimes a single capacitor is used. The centre of the coil can be earthed or not, as found best

C is for series tuning an end-fed aerial, as when using a quarter-wave on 160m. (Fig. 1). D is a similar seriestuned circuit for the feeder in Fig. 3. These and other circuits can be considered to be adjusted correctly when the SWR indicator in the coax lead from the Tx to the coupler shows a low SWR—ideally better than 2:1 at the working frequency.

BOOK REVIEW —

FIELD EFFECT TRANSISTORS

IF JUGFETS, MOSFETS and IGFETS are familiar terms in your daily conversation, depletion and enchancement layers commonplace chit-chat and Y parameters for forward and reverse admittances as easy to understand as the ABC, then read no further. However, if, as many of us are, you are more familiar with devices which glow when supply voltages are applied and give some warning of impending catastrophic failure—and if you wish to get up-to-date with the functions and applications of these electronic components, which are rapidly replacing valves and bipolar transistors in many respects—then the Mullard book on Field Effect Transistors is for you.

Opening with a survey of the associated jargon and a description of the mechanical and electrical construction of the devices, the static and dynamic operation of the FET in its various forms is elaborated and typical circuitry demonstrating the superiority of the FET over other devices is developed. Examples include impedance matching networks, a DC-300 MHz amplifier, switching circuits, current sources and differential amplifiers.

Perhaps of greatest interest to the amateur are the chapters on the application of the FET to communication receivers—as RF amplifiers and as mixers—and to

transmitters in the 100-500 MHz range, several examples of their use as amplifiers, high level mixers and oscillators being given.

While the authors of this manual have obviously credited the reader with superficial knowledge of solid-state devices, the exposition is such that, even though some of the mathematics is pretty formidable, the logical application of the principles involved can be followed without undue pain and strain, and one is left with the impression that all but the most moronic will cope with the complexities of this most useful electronic tool.

This book is available from the Publications Dept., Short Wave Magazine, Ltd., 55 Victoria Street, London, SW1H-0HF. at £1.95 post free.

A.H.D.

INCIDENCE OF VAT

Because several readers have enquired, we can say that this new tax, VAT, does not affect the business of Short Wave Magazine, Ltd., in any way beyond the fact, that, being zero-rated, we can claim back VAT on the vast range of supplies that we have to buy in as publishers. It is the first time in many years that we have not been hit by some new tax or imposition. So, to coin a phrase, vat's vat.

PYE "VANGUARD" CONVERSION FOR TWO METRES

ADDITIONAL VEO TUNING UNIT

S. L. BLEANEY (GW3VPL)

THE Pye Vanguard boot-mount radiotelephone has become increasingly available on the surplus market in recent years, and although less attractive than the smaller, lower consumption, all-transistor equipment can nevertheless form the basis of an efficient mobile rig for two metres.

The modifications to be described were carried out on a six channel, high-band model, type AM25B, being the more easily obtainable version with a valve frontend to the receiver. The other main type is the AM25T which has an all-transistor receiver. Despite the obvious attraction of lower consumption, which the latter model offers, the AM25B has an extremely well designed cascode RF stage, and at the expense of a couple of amps. extra consumption on "receive," will, in the writer's opinion, show a better performance than the AM25T, particularly in terms of cross-modulationl

It is assumed that the reader is already familiar with the circuitry of the equipment so component references other than to the receiver VFO unit are hose used in the official manual, but if the circuit or manual is unobtainable the coils and transformers referred to in the text should still be identifiable by their component references which are actually marked on the equipment chassis. No extensive alterations to the original circuit are involved, and the original specification was found perfectly adquate for amateur service. Reports of around 80% modulation were consistently received with no changes whatever in the modulator.

If the equipment has been well maintained there should be no difficulty in achieving satisfactory performance after re-tuning to 145 MHz. Equipment in a poorer condition may need careful re-alignment to restore it to its original specification, and it is emphasized that this should be the first step before thoughts of any extensive modifications are considered. It would seem that a lot of ex-commercial R/T equipment is considered useless for amateur service without the necessity for extensive modification. The writer was pleasantly surprised to find this was *not* the case with the Pye Vanguard.

Transmitter

In the high-band versions the transmitter line-up for 145 MHz operation is as follows: 6BH6 Osc./Multiplier tuned to 24 MHz; 6BH6 Buffer Amp., 24 MHz; QQV03-10 Multiplier/Driver, 1st half 72 MHz, 2nd half 145 MHz; QQV03-20A PA.

Owing to the fact that the first stage is tuned at 24 MHz either 8 or 12 MHz xtals can be used, the difference in obtainable drive between either type being negligible. The degree of additional capacity needed to resonate the various stages will depend on the original working frequency, which will usually be somewhat higher than 145 MHz. The correct total parallel capacity

across each multiplier for operation on 145 MHz is as follows: *L.291*, 24 MHz, 33 pF; *L.293*, 24 MHz, 33 pF; (*T.201* (primary), 72 MHz, 6·8 pF; *T.201* (secondary), 145 MHz, 15 pF.

In the writer's case with an original Tx frequency of 165 MHz it was found that both L.291 and L.293 would resonate at 24 MHz without any additional capacity when their cores were nearly fully in; similarly T.201 primary resonated at 72 MHz without additional capacity. T.201 secondary needed an additional 5 pF parallel capacity to bring it to 145 MHz. If resonance cannot be achieved without extra capacity the maximum additional capacity to be added in each case should not exceed the following: L.291, 10 pF; L.293, 10 pF; T.201 (primary) 3·3 pF; T.201 (secondary), 6·8 pF

The foregoing values are for models originally working between 148—174 MHz.

No difficulty should be experienced in achieving resonance at the PA grid and anode circuits, and will be found with the tuning capacitors at nearly full mesh; no extra capacity was needed but a slight adjustment of the spacing of the coil windings was found to give a better match.

No modifications were necessary for the modulator, but to ensure that no limiting takes place on speech peaks the feedback line to the audio limiter can be disconnected (the connection to pin 6 on the Mic. Amp. Board, above chassis). Audio gain can be increased by shorting R253 on the Mod. Output board, and the pre-set gain control should then be adjusted for a satisfactory level of modulation.

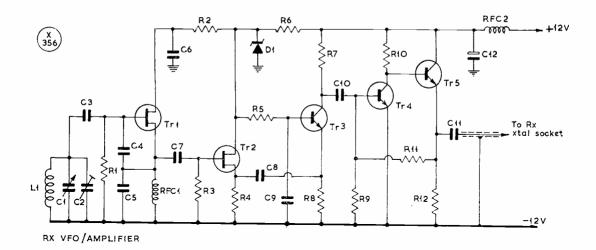
Receiver

It was considered beneficial for mobile operation to retain xtal-controlled channels on "receive" in addition to providing Rx tuning facilities. Ideas for elaborate changes to the local oscillator were thus rejected in favour of retaining the original xtal controlled oscillator and multiplier for fixed-channel reception and driving this with a suitably amplified transistor VFO when tunable reception was required. Initially, varicap tuning of the VFO was considered, using the squelch control on the control unit for tuning. This idea was abandoned partly because of inadequate bandspread, voltage stabilisation difficulties and also because it was thought worthwhile to keep the original squelch facility for use when monitoring the xtal-controlled channels.

The final arrangement decided upon was to place the original control unit in a slightly larger case with sufficient room to accommodate a small diecast box for the VFO/amplifier and a vernier dial. The VFO output is fed to the main unit via coaxial cable taped to the main control cable. This arrangement proved most satisfactory and no modifications were needed to the original oscillator. The amplifier VFO output is connected directly to one of the receiver crystal sockets, thus giving the tune facility on one of the six channel positions, leaving the others free for crystal controlled operation.

The output from the local oscillator of the Vanguard is at 10·7 MHz below the desired frequency, this being obtained by multiplying the original crystal frequency by twelve. Thus, for operation on 145 MHz (the mobile calling channel) a crystal of 11·1916 MHz is required.

The multiplication sequency of the first conversion is



as follows:—6CB6 (Oscillator), *T3*, x3, approx. 33·5 MHz; EF95 (Multiplier), *L10*, x4, approx. 134 MHz.

If the receiver has been used on frequencies above 150 MHz a small amount of capacity may be needed to achieve resonance at 33 MHz. About 5 pF across primary and secondary windings of T3 should suffice. In the writer's case, the primary tuned without additional capacity and the secondary needed on additional 4-7 pF. The multiplier coil L10 should tune to 134 MHz without any alteration, resonance being achieved by adjustment of the trimmer C29.

The RF stages should tune to 145 MHz with their trimmers at nearly maximum capacity and no further alternations were needed once alignment had been completed. Careful alignment of the RF stages should ensure an adequate performance but although giving an excellent signal-to-noise radio the RF gain may be considered a little low for weak-signal working. A conventional signal FET pre-amp. was used to remedy this and it was then found that on weak signals readability was at least equal to that achieved on the main station set-up, consisting of an AF239 converter into an AR88.

VFO

The VFO unit can conveniently be built with its amplifier in a small diecast box. The circuit is not critical and providing normal precautions are taken to achieve mechanical rigidity of the tuned circuit, stability should be quite satisfactory after initial warm-up drift. To reduce any tendency towards drift the VFO is kept running continuously, even during "transmit" periods. As any drift in the VFO itself will be multiplied in the local oscillator-multipliers, the total multiplication is reduced from x12 to x8 and the VFO is adjusted to tune 16.66-16.91 MHz. The original xtal oscillator thus acts as a buffer doubler in the tunable position, or by switching from the VFO back to the xtal it will immediately revert to its normal multiplication sequence. Once the multipliers have been set up as described on a crystal controlled channel no extra alignment should be required for use with the VFO. The drive and consequently the local oscillator injection is slightly down on that obtained with a crystal but as it was not enough to detract from the

Table of Values

Circuit of the VFO/Amplifier Unit

```
μμF, var.
5 μμF, trimmer
                                                    R4, R8
                                                                    2,200 ohms
                                                                    2,200 ohms
4,700 ohms
270 ohms
1,000 ohms
1,500 ohms
        C2
C3
                                                          R 5
                   50 μμF,
mica
                                                          R6
R7
                  50
                                                                ==
                                                                ___
 C4, C5
C6
C7
C8
                  120 μμF, s/m
                  120 μμτ.
470 μμF
18 μμF
100 μμF
                                                        R10
R12
                                                                    680 ohms
                                                     RFC1,
RFC2
C9, C10,
                                                                    Min. RF chokes
                 001 μF
2500 μ
                                                                    6.8v. zener
2N5245
                         μF, elect..
      Čiż
                                                         Tri
                                                                --
R1, R11
                  47,000 ohms
                                                         Tr3
                                                                    BC107
                  330 ohms
2·2 megohm
       R2
                                                                    BC109
```

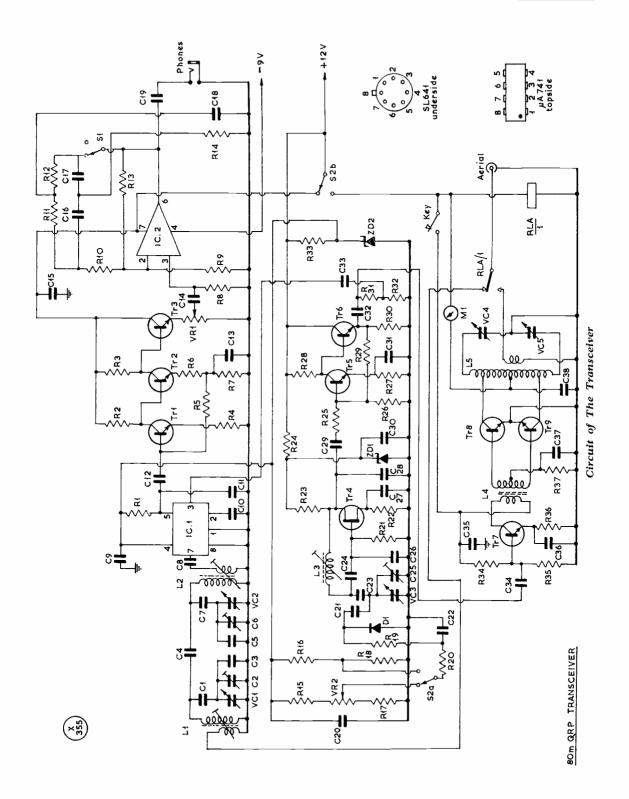
Note: Coil L1 is of about 20 turns of 24genamelled on quarter-inch former.

receiver performance extra amplification has not been considered necessary.

If the VFO is built as an addition to the original control box, power can conveniently be obtained from the function switch, but the supply must be filtered, as shown (by RFC2 and C12) to prevent the VFO being modulated by the inverter oscillations. It must also be remembered that as the VFO is built as a negative-ground circuit, the equipment which normally has a floating or isolated earth line can then only be used on a negative-earthed supply. In order to improve earthing and avoid instability by creating earth loops, the coaxial cable feeding the VFO to the main unit should be firmly tied down to the negative line and the chassis at both ends and the main negative supply lead inside the main unit should also be earthed as directly as possible to chassis.

Results

The results obtained with this VFO unit exceeded expectations and being built as part of a separate control box-tuner necessitated only minimal alterations to the original receiver circuitry. If fitted to a single-channel Vanguard a simple two-way switch would enable the receiver to be switched between crystal socket and VFO.



TRANSCEIVER FOR EIGHTY METRES

COMPACT, QRP—
DIRECT CONVERSION ON THE
RECEIVER SIDE

R. GOULDSTONE (G3TAG)

THE recent surge of interest in QRP working prompted the construction of the small transceiver described here. The operating band was chosen for two reasons: First, because an 80-metre VFO had been constructed some time ago and was available and, secondly, because most operating is done in the evenings when the HF bands tend to dry up a little.

Although it is doubtful if a direct conversion receiver can attain the same high standards as a modern conventional design, nevertheless results are pretty good. The only way an order of improvement can be obtained is to violate the basic simplicity of the system by using phasing techniques.

Results on the air were far better than had been expected. It is doubtful if, by using any other system, a transceiver giving similar results could be built for less than four times the cost

The Receiver

In the interest of simplicity a direct conversion circuit is used. There are no RF or IF amplifiers to worry about, all the amplification and selectivity being provided at *audio* frequencies. The sensitivity has not been measured but seems to be more than adequate, the gain control never being more than about "half-cock" at any time. Selectivity given by the bandpass filter is very good,

enabling signals to be singled out of the crowd quite effectively. On "receive" the IRT allows the VFO to be shifted above or below the signal frequency by about 1 kHz, enabling the side with the least QRM to be selected. With the filter switched out of circuit good SSB reception is possible despite the lack of AGC. No doubt those interested could rig up an audio-derived system round the AF amplifier to provide this facility if the need arose.

RF Stage

During experimental work an RF amplifier was tried at the front end of the receiver. It was found during tests that this was very rarely used to anywhere near full advantage, a 25 dB aerial attenuator being switched in most of the time. The amplifier was therefore scrapped. Radio frequency selectivity at RF is provided by L1 and L2 and their associated capacitors. The coils are separated by a screen and top coupled by C4, consisting of two pieces of insulated wire twisted together for an inch or so.

Mixer

Almost any kind of balanced mixer can be used in a direct-conversion receiver of this type. The conventional arrangement is a diode-ring bridge or one of its derivatives. These give first-class results but do require the winding of balanced transformers and also call for a good deal of carrier power. The mixer used here is a *Plessey* SL641 integrated circuit. This is a low-noise double balanced modulator designed to replace the diode ring. It can be employed at frequencies up to 75 MHz and its carrier and power requirements are a modest 100 mV into 1K and 6-9 volts at 10 mA respectively. The only precautions to be taken when using this unit are:

(1) The decoupling capacitors C9 and C10 should be mounted as close to the pins as possible, and (2) The power supply must not exceed +9 volts.

As L1, but with mixer input winging 8 turns at earthy end.

11 11 11

2 2 2

34g. enam. or §in. dia. former.

55 turns of

Primary, 15 turns 3 centre tap, all on ferrite ring.

dia. former, 2½ turns each s six turns of

30g. enam. on d with collector take. Output wind re over centre of I

33 turns of 30g centre-tapped wit side of centre. insulated wire ov

II

ÿ

of Values 80m. Transceiver	R5 = 300,000 obms, high-etab. R6, R36, R7, R14, R22, R23,	R28 R28 R25 R12 R13 R17	R20 = 100,000 ohms R21 = 47,000 ohms R33 = 330 ohms R26 = 15,000 ohms R27 = 270 ohms R29 = 22,000 ohms	R30 = 8.20 onms R31 = 3.600 ohms R32 = 560 ohms Tr1 = 2N3391A (BC109) Tr3. Tr3.	Tr6 = BC108 Tr4 = 2N3819 Tr7, Tr8, Tr9 = BFY50 or 2N219		ZD2 = 7.5% 400 mW zener COIL DATA	on §in. dia. former, input earthy end.
Table of Values Circuit of The 80m. Transceiver	C1, C7 = 220 $\mu\mu$ F, s/m C2, C6 = 30 $\mu\mu$ F Philips C3, C3 = 70 $\mu\mu$ F, s/m C3, C5 = 70 $\mu\mu$ F, s/m	2013 2013 2013 2013 2013 2013 2013 2013	C22, C27, C30, C32, $-0.1 \mu \text{F}$, disc C34 $-0.1 \mu \text{F}$, disc C14 $-0.2 \mu \text{F}$, disc C15, C19 $= 10 \mu \text{F}$, elect., 15v. C16, C17 $= 0.1 \mu \text{F}$, poly.	1 1 1 1 1 1 1 1 1 1 1 1 1 1 1 1 1 1 1	VC3, VC3 = $50 \mu \text{E}$; 3-gang VC4, VC5 = $500 \mu \text{E}$; 2-gang RI = 2.200 ohms, high-	: 1	R4 = 47 ohms TABLE OF CO	L1: = 50 turns 34g. enam. on §in. winding 5 turns over earthy

Pre-Amplifier

Since there is no gain in the RF or mixer stages all the amplification must be done at audio frequencies. It will be realised from this that the noise-performance of the receiver will depend mainly on the first stage of the AF amplifier. The circuit shown is about the best that can be achieved using bi-polar transistors. Some of the more recent FET's could give a slightly better noisefigure but are at present rather expensive. Transistor Tr1 is a 2N3391A low-noise type; its collector current is set to about 350 micro-amps to achieve optimum results: this transistor could be substituted by a BC109 if desired. The output of the amplifier Tr1 and Tr2 is DC-coupled to an emitter follower Tr3. Emitter resistor VR1 forms the AF gain control. It will be noticed that a moulded-track component has been specified in this position and also for the IRT control. An ordinary carbon-track potentiometer can become noisy in operation in these positions owing to the DC current flowing through it.

Filter Amplifier

The final stage of the receiver performs two functions, that of a bandpass filter and output amplifier. An integrated-circuit operational amplifier is used in this position. Bandpass characteristics are obtained by switching a bridged-T network into the feedback line


by means of \$1. With the components shown (R11, R12, R14 and C16, C17, C18) the pass-band is centred around 800 Hz. If desired R10 could be made a pre-set component of about 10K. The selectivity of the filter can then be adjusted to suit the user. Output from the 741 amplifier is sufficient to drive headphones of between 100 ohms and 1K.

The VFO

The field-effect transistor VFO is similar to the one used by the author in a 160-metre TTx (described in the April 1972 issue of Short Wave Magazine) and found to be very reliable. Apart from the frequency the only change is the inclusion of a by-passed 1K resistor in the FET source to obtain certain starting. Following the two-stage buffer amplifier is a potentiometer R31, R32 to provide approximately 100 mV r.m.s. via C33 to the receiver mixer. The output from the VFO is very clean and free from harmonics, an important factor in avoiding interference from out-of-band signals. Independent receiver tuning (IRT) is provided by VR2 and variable capacity diode D1.

With VR2 in its mid-position the oscillator is on the same frequency for "transmit" and "receive". In this position the calling station is netted zero-beat with the main tuning control. VR2 is then shifted either side of centre to achieve the required beat note. This facility

Top chassis view of the G3TAG 80-metre Transceiver





General appearance of the Transceiver

also enables a drifting signal to be tracked without shifting the transmitting frequency.

Tx Driver

This is a simple Class-A amplifier using a wideband output transformer. Almost any $\frac{1}{2}$ in, ferrite ring core will do for L4. The centre tap on the secondary of this transformer is taken to ground via R37 and C37 to give Class-C bias for the output stage. Keying is achieved by switching the +12 volt line to this stage.

RF Power Amplifier

A push-pull Class-C amplifier has been adopted for this stage. Some thought was given to using a pi tank circuit but this was rejected on the grounds of complexity and the fact that these circuits can be a little tempermental. The forfeit to be paid for simplicity is increased harmonic output but it was found that this could be overcome by using an ATU or simple low-pass filter. Power input is around 3 and 4 watts and efficiency between 55% and 65%. It must be remembered that as the transistors used are not specifically intended or selected by the manufacturers as RF amplifiers, performance will vary a little with transistors from different manufacturers or batches. The circuit seems to be free from the usual suicidal tendencies of most transistor PA's, being quite stable with or without a load. A simple change-over circuit is employed, RL1 operating when the PA supply is energised via S2B. The other


section of this switch S2A selects the appropriate bias to D1.

Construction

Layout of most of the transceiver is not very critical. In the prototype the various stages were built on both P.C. board and *Veroboard*. These modules were then connected up in a logical sequence using screened cable for all the RF and AF signal routes. One point is however very important: The PA and driver must not be able to "see" the VFO, or a nasty chirp will result. (This careful isolation is even more necessary in this sort of circuit, where the VFO runs at the radiating frequency). The PA is in a separate compartment at the rear of the chassis and power supply and keying leads are decoupled where they enter this compartment.

Alignment

After checking the wiring for obvious faults connect the output to a 75-ohm load, put S2 to Rx and connect a supply of +12 and —9 volts. (The —9 volt line only takes about 1 mA so a small battery would last almost as long as its shelf life). Next, set VR2 to its mid-position and adjust the VFO by means of C25 and L3 to give coverage of the 80-metre band using a receiver or wave-meter. Now switch S2 to Tx and check that the VFO remains within a few cycles of the Rx position. If wildly out check the voltages at the slider of VR2 and junction of R16, R18—they should be equal at about



3.7 volts. Once the VFO is satisfactory, switch to Tx and key the PA. Tune the tank for a dip in collector current; this should be between 250 and 250 mA. Measure the output power in the load and ascertain that the efficiency is reasonable. Also listen to the note on a receiver—if worse than T9 suspect instability. If chirpy, examine screening and decoupling, add more if necessary. Remove the 75-ohm load and connect an antenna through an ATU. With S2 at Rx signals should be heard in the 80-metre band. Peak up the receiver input stage, L1 and L2 at the LF end, C2 and C6 at the HF end. All being well you are now ready to join the milliwatts-per-mile Club.

Results

Using a half-wave end-fed aerial at about 15 feet some 50 stations were worked in the first few evenings of operating. Reports vary, some being rather surprising considering the distances and power involved. The most pleasing so far came from UR2JIO, 579 and UP2PBY, 569 and the most depressing from DM2DHN/A, 359. The usual rule seems to apply even at these low powers: "If you can hear them you can invariably work them".

Other prefixes worked on this 3-watt rig include SM, SP, various DM, DK, DJ, PAØ, ON and F—all at between 569 and 579. It remains only to say that the exercise has been most enjoyable and satisfying.

SOME ATTRACTIVE OUT-OF-PRODUCTION ITEMS

From many years' experience and the watching of Readers' Small Advertisements in SHORT WAVE MAGA-ZINE, it is evident that what might be called the "attractive items" in the second-hand category could be classified roughly as follows: Eddystone receivers S.640, S.750, 888A and 770R; RCA Rx types AR77 (if you can get one!), AR88, AR-8516L; also Hallicrafters receivers in their SX-range. Another good receiver in the out-of-production category is the old Radiovision Commander, which comes up occasionally in the second-hand offerings. On the VHF side almost anything under the T.W. marque could be a good buy. Of the ex-Govt. types, the R.216, also a VHF receiver, has acquired a high reputation. Any out-of-production Heathkit items (provided they come as "factory-built") are usually worth consideration.

Foregoing are only some of the possibilities in the way of obsolescent equipment generally offered as second-hand. Of course, there are others—and, naturally, the real value of any used apparatus depends largely on how it has been maintained, its general condition and on-the-air performance.



GENERAL COVERAGE RECEIVER

FOUR BANDS USING
COIL PACK UNIT
CRYSTAL FILTER CIRCUIT—
UTILITY DESIGN FOR EASY
CONSTRUCTION

F. G. RAYER, A.I.E.R.E. (G3OGR)

WHEN looking into circuit possibilities for an easily built general coverage receiver, the idea of using a home-built coil-pack for the front end soon presents itself. The receiver shown here uses this.

Fig. 1 is the coil-pack circuit. L1, L2, L3 and L4 are the aerial coils, with trimmers T1 to T4. L5, L6, L7 and L8 are the oscillator coils, with trimmers T5 to T8, and padders P1, P2 and P3. (The HF range has no padder.) The great advantage, from the viewpoint of the constructor is of course that the whole can be ready-assembled as a compact unit, requiring only a few external leads to be connected. This is an enormous simplification.

The coverage in 4 bands is given below but the third range is readily adjusted to cover from 1.8 MHz (for Top Band). This means that if there is an interest in frequencies higher than 15 MHz, other means of covering these will be required.

A possible disadvantage is, that the pack has no provision for an RF stage. Viewed in the least favourable

light, this means that the receiver will be subject to 2nd channel interference, which will become increasingly apparent as the frequency increases. On the other hand, there are in quite general use various all-wave and multiband commercial receivers which tune these and higher frequencies, and which have no RF amplifier or premixer tuned circuit to reduce 2nd channel interference, and which despite this give a useful performance. There is also the possibility of using an ATU of the type having a resonant tuned circuit, and this helps to reduce 2nd channel interference, though not so much as wished on the higher frequencies. Results can in any case be improved over those obtained just by taking a random wire directly to the aerial terminal.

So provided these points are kept in mind, a receiver using this type of circuit is practical. The pack is intended for an ECH81, so there is nothing "solid state" about this receiver. Actually, a number of receivers of different kinds have been built using this coil pack, and all have performed well at once.

Coil Pack

This uses the circuit on p.228 and has four pairs of aerial and oscillator coils, for four ranges. It would be possible to use three ranges (omitting the LW range) or to fit a pair of extra coils for five ranges. The coils are Denco miniature types, coded blue for aerial and red for oscillator positions. The listed coverage with a 39-352 $\mu\mu$ F capacitor swing is as follows:

Range 1, 150-500 kHz; Range 2, 515-154 kHz; Range 3, 1·67-5·3 MHz; Range 4, 5-15 MHz.

Actual coverage depends somewhat on the core positions, and Range 3 can be adjusted to cover about 1.8-6 MHz, thereby allowing Range 4 to tune approxi-

mately 6-18 MHz, the upper frequency limit depending on stray capacitances and setting of the parallel trimmers. (A further range is available, Range 5, covering 10.5-31.5 MHz)

Aerial Coils: Tags 1 and 9 of all the blue aerial coils are earthed to the coil-pack chassis. The first switch pole (coded black) transfers the aerial to tag 8 for each range. The second pole (green) is similarly wired to tag 6 for each range. Each coil has its own trimmer from tag 6 to chassis.

Oscillator Coils. The third section (blue) selects the tuned windings—tags 1 of Ranges 2, 3 and 4, and tag 7 for Range 1. Each oscillator coil employs a different pin and padder value, as follows: Range 1, 110 $\mu\mu$ F to pin 5; Range 2, 350 $\mu\mu$ F to pin 2; Range 3, ·0011 μ F to pin 3; Range 4, ·003 μ F to pin 4. A ·001 value is suitable for Range 3, while the Range 4 padder is not essential. The last switch section (red) is wired to tag 8 for each range, and tags 9 are all joined with a yellow lead taken to chassis. Each range has its own trimmer.

Fig. 3 shows how the switch, coils and trimmers are placed on an aluminium chassis which is later mounted by the switch bush. Switch tags, etc. are easily reached by wiring as a unit, inserted when completed. All leads can be 22g. tinned copper with sleeving. Connections to the HF ranges should be reasonably short. A trimmer bank is most easily fitted, but the small trimmers listed are easily mounted by soldering them all to a stout wire bus run between two tags. The remaining tags then go to the circuit points in Fig. 1. Identify the tags or solder on coloured leads for the circuits as shown.

The easiest way to reach the coil cores for adjustment is to cut a slot in the tag end of each core, and locate the pack so that the higher coils are reached from above. Trimmers are adjusted at the HF end of the band, and cores at the LF end, in the usual way.

The listed coverage is with a gang of about 300 $\mu\mu$ F, the extra quoted being trimmers etc. and the *Jackson* 2 x 310 $\mu\mu$ F gang is ideal, though there is nothing against

an alternative capacitor or value such as 365 $\mu\mu$ F or even 500 $\mu\mu$ F, each section.

Pack Connections

In this circuit oscillator coil feedback windings are earthed by connecting the "yellow" circuit in the pack, near L5, to an adjacent metal chassis tag. "C" is the pack chassis, and is in contact with the receiver chassis. A lead is also added from pack chassis to one of the bolts securing the tuning gang.

Other points, A, B, D and E, go to the same points in Fig. 2, leads being short and direct.

Receiver Circuit

Fig. 2 is the complete circuit, and is one easily subjected to modification. In view of its flexibility, a few notes on changes which can be made may be useful.

The 1st IFT has a centre-tapped secondary, and uses two crystals having a separation of about 1.5 kHz, in a simple band-pass arrangement. This gives adjacent-channel selectivity very much better than with many popular receivers. As a compromise for CW, AM and SSB, crystals with a separation of about 1.5 kHz to 2.5 kHz seem very successful. Any crystals of around 463 to 467 kHz or so can be tried.

If the crystal filter is not wanted, omit X1 and X2, and take 4 or 6 on IFT1 to R7, or use an ordinary IFT here. Should the aim be general usage it is practical to omit IFT1 and V2, and take V1 directly to 3 of IFT2.

VR1 is the IF gain control, necessary since SSB must be kept down in level if V5 is to provide enough carrier for the single diode of V4. Again, for general usage, V5 can be omitted, but the receiver is then for AM only.

S1/S2 switches on the BFO V5, and disables the AVC. V4 has contact potential bias—hence the large value for R15

VR3 is a top-cut "tone control" which can reduce the apparent presence of HF whistle. If it is not fitted, shunt T1 primary with a \cdot 01 μ F or \cdot 02 μ F capacitor, or

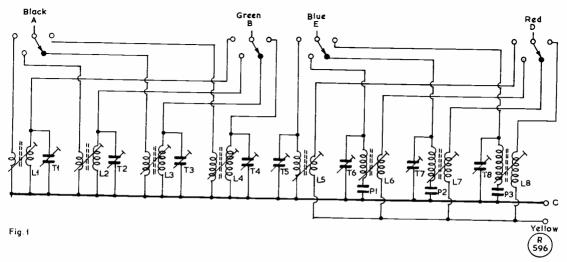
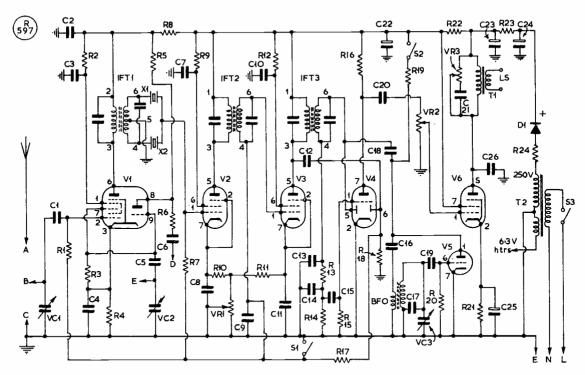


Fig. 1. Coil pack unit



Complete circuit of the Receiver

Fig. 2, Circuit of the Receiver

Table of Values

```
C10 = 0.01 \mu F
C11 = 0.01 \mu F
C12 = 20 \mu \mu F
C13 = 200 \mu \mu F
C14 = 200 \mu \mu F
C15 = 0.01 \mu F
                                                                              1 megohm ½w.
22,000 ohms 1w.
47,000 ohms ½w.
                                                                                                                                                                                                                                                                                                                                                      C11 = C12 = C13 = C15 = C16 = C17 = C19 = C20 = C21 = C22 = C23 = C24 = C25 = C26 = 
  R2
R3
R4
R5
R6
R7
R8
R10
R11
R12
R13
R14
                                                                                   220 ohms \(\frac{1}{2}\)w
                                                                                   33,000 ohms 1w.
                                                                                120 ohms ‡w.
100,000 ohms ‡w.
                                                                                                                                                                                                                                                                                                                                                                                                                                100 μF
100 μF
100 μF
150 μμF
150 μμF
2.5 μμF
100 μF
0-01 μF
0-05 μF
16 μF elect.
16 μF elect.
16 μF elect.
100 μF elect.
2/500 μμ
15 μμF
1268200 C804,
15 μμF
15 μμF
15 μμF
16 μF elect.
100 μF elect.
100 μF elect.
100 μF elect.
100 μF
100 μ
                                                                                                                                                                                                                                                                                                                                                                                                                                       0·01 μF
                                                                                   1,200 ohms 1w
                                                                                     33,000 ohms 1w.
                                                                                   68 ohms ½w.
68 ohms ½w.
                                                                                   33,000 ohms 1w.
47,000 ohms ½w.
                                                                                   470,000 ohms ‡w
                                                                                   8.2 megohms ½w.
    R16
R17
R18
R19
                                                                                     270,000 ohms 1w
                                                                                     1 megohm ½w.
1 megohm ½w.
68,000 ohms 1w.
                                                                                                                                                                                                                                                                                                         VC1/VC2
    R20
R21
R22
R23
                                                                                     47,000 ohms ½w.
                                                                                                                                                                                                                                                                                                                                                      VC3
                                                                                     680 ohms 1w.
2,700 ohms 2w.
                                                                                                                                                                                                                                                                                                                                             Drive
                                                                                                                                                                                                                                                                                                                                                                                                                                            to choice
Denco IFT11/
                                                                                     1.000 ohms 2w.
                                                                                     1,000 onns 1w.
                                                                                                                                                                                                                                                                                                                                                 IFT1
VR I
                                                                                                                                                                                                                                                                                                                                                                                                                                                        465CT
                                                                                                                                                                                                                                                                                                                                                                                                                                            Denco IFT11/465
Denco IFT11/465
Crystal about
464.5 kHz
                                                                                                                                                                                                                                                                                                                                               IFT2
IFT3
X1
                                                                                                 wire-wound
                                                                                470,000 ohm or 0.5 megohm log. pot with switch 25,000 ohm pot.
VR2
                                                                                                                                                                                                                                                                                                                                                                                                             -
                                                                                                                                                                                                                                                                                                                                                                                                                                         Crystal about
466 kHz. Ty
holders
Denco BFO/465
                                                                                                                                                                                                                                                                                                                                                                    X2
VR3
                                                                              100 μμF

0·1 μF

0·01 μF

0·01 μF
              C1
C2
C3
C4
C5
C6
C7
C8
C9
                                                                                                                                                                                                                                                                                                                                                           coil
V1
V2
V3
V4
V5
                                                    11 11 11 11 11
                                                                                                                                                                                                                                                                                                                                                                                                          =
                                                                                                                                                                                                                                                                                                                                                                                                                                     ECH81
6BA6
                                                                                                                                                                                                                                                                                                                                                                                                                                     6BA6
6AT6
6C4
6AM5
                                                                                100 μμF
100 μμF
100 μμF
0·1 μF
0·01 μF
                                                                                                                                                                                                                                                                                                                                                                                                          =
```

υ·01 μF 0·1 μF

Components for Coil Pack Denco miniature valve coils: BLUE, Ranges 1, 2, 3 and 4; RED, Ranges 1, 2, 3 and 4; 8 off 60 pF trimmers, Home Radio Cat. No. VC29LC; 4-pole 4-way rotary switch; Shaft coupling and ½in. rod; capacitors, silver mica, 110 pF, 350 pF, 1100 pF and 3000 pF.

Notes: Also required are T1 Output transformer ratio approx 60: 1 to 70: 1 (for 3 ohm spkr.). T2 Mains transformer, 250v. 45mA, 6·3v. 1·5A. Rectifier: 250v. 50mA contact cooled or 800 pi.v. silicon, etc. S1/S2 2-pole "on" or 2-pole 2-way. H. L. Smith 12 x 7 x 7in. Type W case and 10½ x 6½ x 2in., Type 1 chassis. Knobs, coupling, tag-strips, etc. B9A skirted holder. Five of B7G skirted holders.

change C26 to this value. For broadcast reception, the tone control circuit does allow a little compensation for top audio frequencies lost in the crystal filter.

V6 is an economical valve type, but others would do as well, if current is available. The power section uses readily available items. Actually, any well smoothed supply of about 200-230v, or so at 45mA or more will do equally well.

Lavout

This is not too important, provided leads to VC1/2, V1 and the coil-pack are short, and that layout or screening prevents stray coupling round the crystal filter.

Due to the shape of the coil-pack, it is necessary to mount it above the chassis, use a deep chassis, or place it in an opening cut in the chassis. The latter method is preferred, with the eight trimmers on top. It is mounted

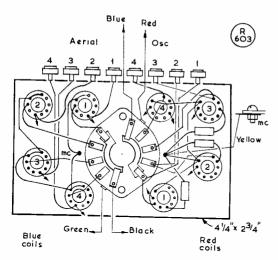


Fig. 3. Wiring of the Coil pack

on a bracket, to clear the drive, and this brings the switch spindle level with the other controls.

The mixer V1 and IFT1 are behind the coil-pack, followed by the crystals and V2 in the corner. IFT2, V3,

IFT3 and V4 then run along the rear of the chassis. The BFO coil is near the panel at the left, with V5 and V6 a little behind.

Looking at the receiver from the front, controls are, left to right: VR2 with S3, VC3, VR3; main tuning; VR1 gain control; bandswitch; switches S1/S2.


The receiver could be constructed in cabinets other than listed, but this does give a compact piece of equipment, without crowding components. If wished, building cost can be reduced by using one of the ball-drive or other types of tuning mechanism.

Some ventilation is necessary for the cabinet. It can be raised on rubber feet, and have a number of $\frac{1}{2}$ in. holes in the bottom, and back, in addition to slots, cut-outs or openings for the mains lead, aerial, earth and speaker connections.

IF Alignment

If no crystals are used, peak the cores of the IFT's for best results. A meter can be temporarily clipped from chassis to the junction of R10 with R11, with VR1 turned back somewhat. Adjustments can then be with any stable signal, and are directed towards securing the lowest current reading, S1/S2 being open. The second core of IFT3 is peaked for maximum volume.

(To be concluded)



Interior view of the Receiver

* * * THE MOBILE SCENE * * *

The fact that there are now about 3,800 U.K. amateurs licensed for mobile is only one of the reasons why—given reasonable weather—mobile rallies these days attract large attendances. For one thing, the trade stands are a great attraction; secondly, a Rally makes a good focal point for a social gathering and, thirdly, many people just like to make it a reason for a day out with the family.

It is probably fair to say that the measure of the real mobile interest is the number of /M stations worked on the talk-in channels. A walk round the car parks will also soon indicate the proportion of vehicles actually fitted mobile, and their antennae usually make it obvious which bands they work.

Where organisers' reports on Rallies are received, we shall be glad to cover them in this feature—and, course, we also like to see good Rally pictures for possible reproduction here.

THE RALLY CALENDAR

May 27: Maidstone Mobile Rally at YMCA Sports Centre, Melrose Close, opening at 11.0 a.m. All main events under cover, talk-in by GB3YSC on 2-4-80-160m. Contact A. S. Walter, G3WXL, 4 Oak Farm Gardens, Headcorn, Kent.

May 27: Hull & District Mobile Rally at Bishop Burton, East Riding College of Agriculture, on the A.1079, York-Beverley, with entertainment and attractions for the whole family, trade stands and a raffle. College grounds will be open from 12 noon, and the talk-in stations, G3AMW/A on 1981 kHz and G8GBY/A on 145·5 MHz come on the air at 11.0 a.m. Rally organiser is L. D. Colley, G3AGX, 13 Ferry Road, Wawme, near Hull, East Yorks., HU7 5XU.

May 30-June 2: Rally to be held in conjunction with the Bath & West and Southern Counties Show at Shepton Mallet, a well known and very popular event in the West Country. GB2BWS will be on 3710 kHz or near, depending on QRM, and it is hoped to have talk-in on two metres as well for the period of the Show. Operator assistance is invited, with free car/caravan entrance and parking for helpers. It is proposed to have a dinner for radio amateur visitors on Friday, June 1. Contact: R. B. Holman, G2DYM, The Old Saw Mills, White Ball, Wellington, Somerset.

June 10: The fourth Elvaston Castle Mobile Rally in the grounds of the Castle Country Park, off the B.5010 south-east of Derby. Talk-in on 2-4-160m. by G3EEO and G3ZBI. A bring-and-buy sale and various other attractions.—I. Cage, G8GBV, 25 Petersham Drive, Alvaston, Derby, DE2 0JU.

June 17: The Amateur Radio Mobile Society's Rally will be held at R.A.F. Station, Cosford, on the A.41 about eight miles north-west of Wolverhampton, with talk-in on Top Band (G4AMS/A, 1925 kHz) and two metres (G3BXI/A, 145.00 AM/FM and G3BHT /A. 145.41 MHz SSB). Of particular interest is that the R.A.F's own Historic Aircraft Museum is at Cosford, and will be open to Rally visitors. The Wrekin Gliding Club also operates from Cosford. A large trade show is being organised and will be accommodated in a big hangar-business men interest in the Amateur Radio trade are invited to get in touch immediately with the A.R.M.S. exhibition manager, S. Barwick, 34 Malvern Road, London, N8 OLA. For further details: N. A. S. Fitch, G3FPK, 40 Eskdale Gardens, Purley, Surrey, CR2 1EZ.

June 24: West of England Mobile Rally at Longleat House, near Warminster, Wilts. This will be the usual good show, put on for many years now in a particularly attractive setting—the house and park alone are well worth a visit.—Rally details from A. H. Williams, G8CKJ, 58 Britannia Road, Kingswood, Bristol.

July 8: Upton-on-Severn Mobile Rally, organised by the Worcester & District Amateur Radio Club.



Mexborough A.R.S. coach party for the White Rose Rally.

- Details: B. A. Jones, G8ASO, 12 Woodside Road, Larkhill, Worcester, WR5 2EG.
- July 15: Annual Mobile Rally organised by the Scarbotough Amateur Radio Society at Burniston Road Barracks, Scarboro', as in previous years. Details: P. B. Briscombe, G8KU, Roseacre, Irton, Scarborough, Yorkshire, YO12 4RL.
- July 29: To be put on by the Wessex Amateur Radio Group at Breamore House, near Fordingbridge, Hants., with talk-in on 160/80/4/2 metres. Trade stands and refreshments.—A. G. Emery, G3YWG, 7 Brunel Drive, Preston (3177), Weymouth, Dorset.
- August 12: Torbay annual Mobile Rally at Newton Abbot Rugby Club ground, with talk-in, the usual stands and competitions.—L. H. Webber, G3GDW, 43 Lime Tree Walk, Newton Abbot, Devon.
- August 12: The 1973 Mobile Rally at Derby, organised by the Derby & District Amateur Radio Society, to be held at the Rykneld School in Bedford Street,

- as in previous years. Ample accommodation if wet, free entrance and plenty of parking space, many attractions for all comers. This is a well-established annual event, which regularly attracts a large attendance.—F. C. Ward, G2CVV, 5 Uplands Avenue, Littleover, Derby, DE3 7GE.
- August 19: Preston (North Lancs.) Annual Mobile Rally at Kimberley Barracks, Deepdale Road, Preston, Lancs., with free car park, trade stalls, refreshments and a bring-and-buy offering. Talk-in will be given on Top Band and two metres.—Contact man G. W. Earnshaw, G3ZXC, 12 Withy Parade, Fulwood, Preston, Lancs, PR2 4JN.
- August 26: Town & Country Festival Rally, National Agricultural Centre, Kenilworth, Warwickshire
- September 23: Harlow & District Mobile Rally, this year at Netteswell School, Harrow, to give more space and scope for their activities.—V. Heard, 106 Vicarage Road, Harlow, Essex.

SPECIALLY ON THE AIR

Following is the latest listing for special-event stations, rules and conditions for which were outlined under this heading on p.172 of the May issue of SHORT WAVE MAGAZINE.

- GB2OCC, Till June 15: To be operated by Keele University Amateur Radio Society, in co-operation with other North Staffs. groups, for the Newcastle-Under-Lyme Octocentenary Charter Celebrations. Operator and SWL assistance is requested for station manning. Contact G3COY or G3UOK, QTHR, telephone Stoke-on-Trent 44875 or Keele Part 371, exten. 128.
- GB3HCF, May 25-June 3: For the Hereford Cider Festival, mounted by the Hereford Amateur Radio Society, running all HF bands (but mainly 20m. and 80m.) also RTTY. Enquiries: S. Jesson, 181 Kings Acre, Hereford, HR4 OSP.
- GB2FJE, June 13-14: From the Shefford Community Centre, put on by the Shefford & District Amateur Radio Society, operating 2m. and 160m. AM, 10-15-20m. SSB. Contacts to be QSL's by special card.—D. Pike, G3VMI, 11 Hazel Grove, Stotfold. Hitchin, Herts.
- GB3PRC, June 16: From Patshull Hall, near Wolverhampton, Staffs., for the local fête.—J. Pearson, G3SNY, 79 Belle Vue, Wordsley, near Stourbridge, Worcs., FY8 5DB.
- GB3JLS, June 16: For the Lucas Sports Day, with activity on 80, 20 and two metres, also 70 cm. They will have a loaned Versatower and also J-Beam antennae.—J. H. Butt, G3GVN, 90 Mereside Way North, Olton, Solihull, Warks., B92 7AZ.
- GB3HCW, June 30-July 7: Operating all bands Top to two metres, with three stations on the air. This event is in conjunction with the Hanworth Carnival

- Week.—V. W. Higgs, G3VWJ, 205 Commercial Road, Staines, Middlesex, TW18 2QT.
- GB3MKB, June 30-July 7: At Ballycastle, Co. Antrim, to commemorate the 75th anniversary of the Marconi link to Rathlin Is. operating all bands 10-80m., with a special QSL card. (This station should be worked for the "GI6YM Golden Jubilee Award").

 —J. Beattie, G13NQH, 170 Lower Braniel Road, Belfast Northern Ireland.
- GB3SFG, July 12-14: Finchley Carnival at Victoria Park, Ballards Lane, London, N.3, operated by the Southgate Radio Club, all bands 2-160m.—A. C. Edwards, G3MBL, 244 Ballards Lane, London, N12 OEP.
- GB2SCW, July 19/21: Put on by the Stowmarket District Amateur Radio Society for the local carnival week, running 20-160m. and 2m./70cm., CW and phone, from the Recreation Ground, Stowmarket.

 —K. J. Bertrand, 35 Cuewen Road, Stowmarket, Suffolk, IP14 1JX.
- GB2GB, August: Station to be operated from Brunel's famous old steamship *Great Britain*, now dry-docked, at Bristol, for the City's charter anniversary celebrations. GB2GB will be available for operation by visiting licensed amateurs during the entire month. Contacts will be QSL'd by special card. Information from G. Mather, G3GKA, 8 Hills Close, Keynsham, Bristol.
- GB3RAF, August 10-27: In conjunction with the R.A.F. Exhibition, Billesley Common, Birmingham, operating on HF and VHF from the exhibition site, 10 a.m. till 8.0 p.m. daily. Operators will be R.A.F. personnel.—Hon. Secretary, R.A.F. Amateur Radio Society, R.A.F. Station Locking, Weston-super-Mare, Somerset. (Call GB4CES may also be used).

WHH BANDS

A. H. DORMER — G3DAH

Auroral Reflections

MOST of the comments on the April 1 aurora were included in the synopsis of last month but here are a few which arrived too late for inclusion in the May issue.

Perhaps of greatest interest is the report from G3LTF that he worked DK1KO on 70 cm. at 1615 BST on April 1. Reports were 55A both ways on CW and Peter also exchanged SSB signals with him. As mentioned last month there are very few authenticated reports of auroral contacts above 144 MHz, and these have come only from America, so this is probably the first Ar EU/QSO on 432 MHz, and is also an indication of the high intensity of upper atmospheric ionisation on that day. On 2m., Peter had Ar contacts with SK6AB, SM7CHX, SM7FJE, SM7DRK, SM6PU, SM6ESG, SM6EVP, SMØDRV. SM6CTP. DK1KO, DK2OY, DL7FQ, DL7AL, DL7QY (the DL all in Berlin), DJ2XW, GB3ZBE, GM3ZVB, GM3OXX, GM2DRD, GW3WRE, GW2HIY, G4BCL, G3BJD, G3JYP, G3NHE, OZ1OF, OZ4EM, OZ7LX/A and LA5UG. As if that weren't an impressive enough list, he also worked UR2CO, UR2CO, UR2HD and recorded UR2BU as a "got-away"! But we have come to expect nothing less from G3LTF!

Also on April 1, GM3WOJ in Glenluce had nine CW contacts on four metres via the aurora and just failed to make it with G3RKL in Sheffield on SSB. GI8EWM in Co. Antrim worked three G and one GM station on SSB on the same day. As he was running only a 3-10 linear and a Skybeam at the time, this is further evidence that high powers are not always required for this type of propagation.

Oscar VI

Waning interest is the factor on the Oscar theme. The on/off switching fault persists, the solar panel and associated cell are continuing to give trouble and lead to many silent orbits, and now it appears that the internal temperature is showng a steady rise and it seems likely that this will be a determining, indeed limiting, factor in the life of the device, which may well be shortened significantly from the planned one year

GW3FSP seems to have taken over from F9FT the title of "callsign most often heard". There are very few orbits when Dewi is not to be logged with that swinging CW fist of his. He has added SV1 and OF6 to his list of prefixes worked and has heard FC6ABP, although he seems to be doubtful if the FC6 really was in Corsica. (Don't see why nothe has been reported there by others.) His contact with WBØCOJ in Colorado must be very close to the limiting distance. He complains about the number of operators who call him, and other U.K. stations, when the W's are coming through, and the number of SSB types who come up right on top of the W's and call "CQ" for minutes on end. some of them with over-driven linears which cause the Oscar signals to vary up and down in sympathy with their speech modulation! Nevertheless, 'FSP has managed 964 contacts via Oscar, of which 344 are trans-atlantic. See the Oscar Table for the breakdown of his prefixes worked.

Tony Bailey G3WPO (Burgess Hill, Sussex) adds DC, DJ, K, SK, UB and UY to his total and raises a point about the American prefixes and call areas. Since these are on a geographical basis, and in view of the distances involved—there is a vast difference between working a W2 and a W6—it would probably be a better indication of performance if American and Canadian contacts only were reported by districts

rather than by alphabetical and numerical prefixes for the same areas. A report could read, therefore, K1, W2, WA3, WB4 and so on, noting that K and W count as one prefix only. Where possible, reports have been amended accordingly, but

OSCAR VI TABLE

Operating Results

Station Total Prefixes

GW3FSP 51 DJ, DK, DL, DM, EA, EI, F, G, GI, GM, GW, HB, HG, I, LA, KL7, LZ, OE, OH, OHØ OK ON, OX, OZ, PA, SM, SP, SV, TF, UA, UAØ, UB, UG, UK, UR, UT, UY, UW, VEI, VE2, VE3, VE6, WA1, WA2, W3, W4, W5, W8, W9, WØ, YU (964)

G3BHW 43 DC, DJ, DK, DL, DM, EA, EI, F, G, GI, GW, HB, HG, I, LA, LZ, OE, OH, OK, ON, OX, OZ, PA, SM, SP, SV, TF, UA, UB, UG, UK, UR, UT, UY, VE2, VE3, WI, W2, W3, W4, W9, YU, 4X4. (498)

G3WPO 38 DC, DJ, DL, DM, EA, EI, F, G, GI, GM, GW, HB, HG, I, K, LA, LZ, OE, OH, OK, ON, OZ, PA, SM, SK, SP, SV, UA, UB, UF, UG, UK, UR, UT, UY, YO, YU, VE. (431)

G6RH 35 DL, DM, EA, EI, F, G, GI, GM, GW, HB, HG, I, LA, LZ, OE, OH, OHØ, OK, ON, OX, OZ, PA, SM, SP, SV, TF, UA, UG, UK, UQ, UT, VE, W, YU, 4X4.

EI6AS 32 DL, DM, EA, F, G, GI, GW, HB, HG, I, LA, LX, LZ, OE, OH, OHØ, OK, ON, OZ, PA, SM, SP, UA1, UA9, UG, UK, UR, UY, VE, W, YO, YU. (329)

G3NHE 32 DL, DM, EA, EI, F, FC, G, GI, GM, GW, HB, HG, I, LA, LZ, OH, OHØ, OK, ON, ÖZ, PA, SM, SP, SV, TF, TF, UA, UG, UK, UR, VE, W, YU. (400+)

G3JVL 28 DL, DM, EA, EI, F, G, GI, GW, HB, HG, I, LA, LZ, OE, OH, OK, ON, PA, SM, SP, SV, TF, UA, UG, UR, UT, VE, W. (300).

G3IOR 26 DL, DM, EA, EI F, G, GI, GW, HB, HG, I, LA, LZ, OH, OHØ, OK, ON, OZ, SM, SP, UG, UK, UR, VE, W, YU. (198)

This Table has been compiled from the information available. It is appreciated that with the inclusion of VE and W call areas, the totals increase and it would be appreciated if your next submission could include the relevant details. Total of OSO's made in brackets. Starting score has been set at 26 and all claims should be sent to "VHF Bands," SHORT WAVE MAGAZINE, BUCKINGHAM, MK18 IRQ each month.

as full details are not available in all cases, it is requested that detailed claims, taking the foregoing amendment into account, be submitted for the July issue.

Contests

Reports: Conditions for the 144/432 MHz contest during the weekend of May 5/6 were patchy. appalling weather over much of the country not only affected propagation, but also must have deterred many groups who had been planning portable forays, and a combination of the two factors brought about a noticeable reduction in DX potential. However, Saturday night saw a bit of an opening into France—the South Coast stations were making good contacts well beyond Pariswith a smattering of PAØ for good measure. CW contacts were made with DL on Sunday morning, albeit with difficulty. Conditions on 70 cm. were poor and activity low. Despite these handicaps, two stations at least made more than 200 contacts on two metres. The improvement in operating procedures and techniques noted earlier was maintained with but few of the bad HF bands practices being carried over on to VHF.

General opinion has it that activity was low for the 70 MHz

About The VHF Spectra

portable event on April 15. Unusually, there appeared to be rather more groups out in the South than in the North. It seems likely that the bad weather had much to do with GM4BYF/P operating from Broadlaw in Peebleshire (2,700ft. a.s.l.!) was a consistently good signal in the Midlands, as was GD2HDZ, although the latter has been suffering from a bad attack of the "dreaded Indians," which has cramped his style more than somewhat. G3JEQ/P with 65 QSO's near the end of the contest seemed to be doing well from his Hindhead site and GW3WAS/P in Pontypool. running a nine-ele. beam, provided some welcome DX. For the county chasers G3PLL/P was offering Rutland although he was difficult copy in the South.

Results: Congratulations go to the Golden Valley VHF Contest Group, operating in Montgomery as GW4ABR/P, who carried off the February 70 MHz Open with a lead of 63 points over GW4BUC/P, in spite of the fact that they made ten

fewer contacts.

The lead in the 432 MHz Cumulatives, bedevilled though many of the sessions were by poor propagation, brought victory to G8EOP in Dewsbury, Yorks, who led G3KMS, the runner-up, by the staggering margin of 215 points. Worthy of special mention also, is the achievement of G8APZ/P in reaching third place in spite of his comparatively low power (25 watts) and simple antenna (18-ele. beam).

Forthcoming Events: 144 MHz Portable on May 27, 70 MHz Open on June 9/10 Microwave Field Day on June 16/17 and the WAB VHF Phone contest on June 17.

VHFCC Awards

Certificate No. 186 for two metres goes to Ron Harris GW3DUP of Swansea. Most of his contacts were made with a Pye Ranger running at 25 watts DC input, but since January this year he has been using a G2DAF Mk. II Tx as a driver on 21 MHz for the 4CS250B SSB linear, with a modified GW3ZTH transverter. The antenna is a 6/6 slot at 33ft, at the 200ft. a.s.l. QTH. He receives on a home-built dual-gate Mosfet converter with an AR88 as the IF/AF His experience with OSL cards has been pretty unhappy as he reports several instances in which 2-3 applications, with s.a.e., have been made without result. He finds Club stations to be particularly negligent in this respect, and indeed one has heard the same story from other correspondents. Many Clubs find it an advantage to appoint a QSL manager to avoid this sort of criticism.

Arthur Williams, GW8FKB of Anglesey, is the recipient of Certificate No. 187, again for Two. He runs an FT-200 into a valved transverter finishing up with a '6-40A but hopes to follow this with a pair of 4X150's in the near future. The beam is a 10-ele, at 46ft.

Beacons

GB3VHF seems to have lost its ripple which has plagued it for so

	OSCAR V	I — Pred	liction Date	a
Orbit	Date	Time	Position	Direction
2875 2876 2877 2881 2882 2883	June 2	0719 0914 1109 1825 2020 2215	38°E 09°E 20°W 21°E 07°W 36°W	N/S N/S N/S S/N S/N
2888 2889 2890 2893 2894 2895	June 3	0814 1009 1204 1725 1920 2115	24°E 05°W 33°W 36°E 08°E 21°W	7,5 7,5 7,5 7,7 8,7 8,7
3051 3052 3053 3056 3057 3058	June 16	0838 1033 1228 1749 1944 2139	18°E 11°W 39°W 30°W 02°E 27°W	57/5 77/5 77/5 8/7 8/7
3063 3064 3065 3068 3069 3070 3071	June 17	0738 0933 1128 1649 1844 2039 2234	33°E 04°E 24°W 45°E 17°E 12°W 41°W	7/5 7/5 7/5 7/7 8/7 8/7 8/7

Times shown are for crossings at 52°N. Orbits beyond 45°E or W are not included
To calculate later orbits, deduct 5·15 minutes and add 1·29°E each 25 orbits. Orbits shown are for weekend operations only in view of the revised AMSAT procedure. Time in GMT. East-West positions in degrees relative to Greenwich, 0°.

long. The long dash is a bit of a short dash if one wants to use it for lining up converters, but the more rapid keying is an advantage when using the signal for checking pronagation

ZB2VHF on 70 MHz is off the air at present. It is apparently being moved from the Club premises into a private shack, although just whose no one seems to know at the moment. TE3VHF is also ORT

Events

The BARTG Convention will be held this year, as last, at the Meopham (Kent) Village Hall. Date is June 30 and show opens at 11 a.m.

The Maidstone Mobile Rally takes place at the YMCA Sports Centre, Melrose Close, Loose, Maidstone, Kent on Sunday, May 27. Talk-in stations (GB3YSC) on 70·26 MHz and 145·0 MHz. Further information from the organiser, G3WXL, QTHR.

The next meeting of the South East UHF/VHF Group is in the Electronics Building, University of Kent, Canterbury, on June 15, when Tom Douglas, G3BA, will be talking about expedition equipment.

Remote Operations

G4BIA, G8DNF and G8FFG are planning a trip to Andorra between July 1—13. They will have gear for 2m. (CW/SSB) and 70 cm. (CW) and are aiming to set up the station at 8,700ft. a.s.l. on the Pic de la Serrera. Callsigns and frequencies not yet received, but full information from C. M. Eley, G8DNF/A, 101, St. Mary Abbot's Court, Warwick Gardens, London, W14 8RD. The anchor man on 80m. and 2m. will be G3XFA.

A "VHF White Horse Net" has been started up by G3TYJ, G8EEN and G8GBV. They operate each Monday evening from the famous White Horse landmark on Westbury Downs, Wiltshire. Net frequency is 144.41 MHz (for AM, FM and SSB) but they will tune Zone A at regular intervals for those who cannot net in but who would like a contact. To carry the idea a little further, they have arranged that on the first Tuesday of every month, the net members will foregather for a jug at "The Angel", Upton Scuddamore, near Westbury, and will welcome vsiitors. Over

THREE BAND ANNUAL VHF TABLE January to December, 1973

		METRES		METRES	1	IMETRES	TOTAL
Station	Counties	Countries	Counties	Countries	Counties	Countries	Points
GD2HDZ	19	3	55	8	16	4	105
G3NHE	11	2	50	11	25	3	102
G4BEL	8	2	47	11	29	4	101
G8FUI			57	9	16	2	84
G8EOP	_		49	6	27	2	84
G3OHH	32	4	31	5	8	2	82
G3FIJ	20	3	28	5	14	1	71
G3DAH	14	2	40	8	5	1	70
G2AXI	20	2	33	3	6	1	65
G8DNK	_	_	53	10		_	63
GSFMK	_	_	36	2	22	1	61
GW8FOL	_		50	8	-	_	58
GW3ZTH	_	_	48	9	_	_	57
G8CKZ	_	_	45	9		_	54
G8FQE	_	_	45	7	_	******	52
G8GNE	Vaccount		35	4	12	1	52
G3BW	_	_	43	8	_	_	51
GM3ZVB	_	_	40	8	_		48
G8BXX	_		28	2	15	1	46
GM3ZVL	_	_	34	7	4	1	46
G4AEQ	_		25	2	13	3	43
G3XDY			35	8		_	43
G4AJE		_	32	6	2	1	41
G4BKG	_		34	6	_		40
G3SMU	10	3	5	2	16	3	39
GW8DUP	_	_	31	7		-	38
G8DGR		_	28	2	6	1	37
G8BKR		_	25	3	6	2	36
GW8FKB		_	27	7	_		34
G8GPR	_		28	4		_	32
G8CBU		_	23	2	5	1	31
G8GNC	_	_	28	2		_	30
G8DOT	_		25	5			30
GI8EWM	_		25	5		_	30
GW8EHK			20	7	_	_	27
G8COG			23	3	_		26
G8EMS	_		20	2		1	25
G4AEZ			22	1			23
G3VWI			19	2			21
G8GBV			14	2	3	1	20
G3WHK			17	3	,	1	20
G8GJB			17	3		_	20
GW8CMA			17	3	_		17
GW3CBY			11	5	_		1
G8FUL			13	2	_		16
G8GXE	_	_	13	1	_		15 14
G3EKP	4		2	1			
GW8CGH			7	2		2	13
SCOM		_	,	4			9
					<u> </u>		

The Table shows claims to date from January 1, 1973 and runs through to December 31, 1973. Your claims should be sent to:— "VHF Bands," SHORT WAVE MAGAZINE, BUCKINGHAM, MK18 1RQ each month.

THREE BAND ANNUAL VHF TABLES

TWO METRES

Station	Counties	<i>c</i>	
Station	Counties	Countries	Total
G8FUI	57	9 8	66
GD2HDZ	55	8	63
G8DNK	53	10	63
G3NHE	50	11	61
G4BEL	47	11	58
GW8FOL	50	8	58
GW3ZTH	48	9	57
G8EOP	49	6	55
G8CKZ	45	9	54
G8FQE	45	7	52
G3BW G3DAH	43 40	8	51
GM3ZVB	40 40	8	48
G3XDY	35	ð	48
GM3ZVL	33	8	43 41
G4BKG	34	<u>'</u>	40
G8GNE	35	4	40 20
G8FMK	36	7	39 38
G4AJE	32	5	38
GW8DUP	31	7	38
G3OHH	31	Ś	36
G2AXI	33	3	36
GW8FKB	32 31 33 27 28 28 28 28 25 25 25 25 25 22 23 23 22 20	ž	34
G3FIJ	28	5	33
G8GPR	28	4	32 30 30
G8BXX	28	2	30
G8DGR	28	$\bar{2}$	30
G8GNC	28	2	30
G8DOT	25	5	30
GI8EWM	25	5	30
G8BKR	25	3	30 28 27 27 26 25 23 22 21 20 20
G4AEQ	25	2	27
GW8EHK	20	7	27
G8COG	23	3	26
G8CBU G4AEZ	23	2	25
G8EMS	20	1	23
G3VWI	10	ź	22
G3WHK	17	2	20
G8GJB	19 17 17	3	20
GW8CMA	14	3	17
G8GBV	14	2	16
GW3CBY	iĩ	8969788887642675375422255327321223332521221	16
G8FUO	13	ž	15
G8GXE	13	ĩ	14
GW8CGH	7	$\dot{\hat{\mathbf{z}}}$	
G3SMU	11 13 13 7 5	2	9 7 3
G3EKP	2	ĩ	3
		-	

THREE BAND ANNUAL VHF TABLES

70 CENTIMETRES

Station	Counties	Countries	Total
G4BEL	29	4	33
G8EOP	27	2	29
G3NHE	25	3	28
G8FMK	22	1	23
GD2HDZ	16	4	20
G3SMU	16	3	19
G8FUI	16	2	18
G8BXX	15	1	16
G4AEQ	13	4 3 1 4 3 2 1 3	16
G3FIJ	14		15
G8GNE	12	! 1	13
G3OHH	12 8 6 6	2 2	10
G8BKR	6	2	8
G8DGR	6	1	8 7
G2AXI	6	1	7
G8CBU	5	1	6
G3DAH	5	1	6
GM3ZVL	4	Ī	5
G8GBV	3	Ī	4
G3EKP	2	2	4
G4AJE	6 5 5 4 3 2 2 2	$\overline{1}$	3
G8EMS	2	ī	6 5 4 4 3 3

THREE BAND ANNUAL VHF TABLES FOUR METRES

Station	Counties	Countries	Total
G3OHH	32	4	36
G3FIJ	20	3	23
GD2HDZ	19	3	22
G2AXI	20	2	22
G3DAH	14	2	16
G3NHE	11	2	13
G3SMU	10	3	13
G4BEL	8	2	10
G3EKP	4	2	6

The Scottish Scene

GM3ZVB and GM3ZVL continue to monitor the CW end of the 2m. band at 10.30 p.m. each evening, beaming South. Although conditions have been no better than average, they have heard G3XWZ in Nottinghamshire and he has heard them at S5, although deep QSB has prevented a complete QSO. G3MOT and G3CCH have also been heard. Incidentally, GM3ZVB is now equipped for Four.

GM3OXX, as promised, spent Easter on the mountain tops of Arran, and although conditions were not too good, he returned with spirits undampened, even if the same could not be said of his exterior!

Back on the 2m. air, after convalescing from a nasty car accident. is GM8DOX. He has moved QTH to Bridge of Alan, and is putting an S9 signal into the Lothians. Also back is GM6SR who, after a spot of trouble with the 2m. Tx found the beam rotator had gone u/s, but all is well once more, and Sid is looking for the daytime contacts on this band and on 4m. GM8GXY is a welcome newcomer to 2m. He runs a home-built Tx with a 6/6 and FR-DX400 Rx. The OTH is at the Lake of Monteith which, as his QSL reminds one, is the only lake in Scotland.

GM3ESJ is moving QTH to Thornton in the Kingdom of Fife. He found VHF operation from Glenrothes pretty hairy in view of the terrain. He runs a "Cambridge" and, with the co-operation of GM3OLK, has developed an autoscan unit which seems to be working out very well. Also mobileering is GM8GEC who now has a Liner-2 in the cal. As a professional radio the cal. As a professional radio the change of mode

must give him much to think about. GM3BQO has also acquired a Cambridge, and is savouring for the first time the pleasure of mobile operation. GM6XI has now been mobile with a Cambridge for some time and will be operating /P from the Kintyre peninsula for three weeks from June 14. (Congratulations to Jack on reaching the good old age of three score years and ten!)

No piece about Scotland would be complete without a mention of the activities of GM3BOA. He has a new toy in the shape of a trailer complete with telescopic antenna operated by a compressor. This replaces the fire escape which used to support his famous HF Quad Triband aerial. One frequently hears about Jimmy going higher and higher with his antennae but he also goes lower and lower at times. He is a proficient aqualung diver, and was recently appointed as one of the official divers at the North Berwick swimming pool on the occasion of the BBC "It's a Knockout" contest between the locals and Peebles.

GM3WOJ brings news from the South-west of Scotland. He operates from Glenluce in Wigtownshire with 200 watts of SSB and 50 watts of CW, both necessary in view of the local terrain if he is to make other than local contacts. He and G3FDW have revived the idea of a longdistance net on 4m, and hope to have it established by the summer. Any South Coast operator interested in joining them should contact him. OTHR. He has recently been having a go at M/S with G3ZRH and G4BEG. To date, they have only managed to exchange callsigns. although 'ZRH has raised GM3UAG. They estimate the daily "ping rate" at around 80/90 per hour, which should be enough for a QSO on 70·1 MHz. Chris also raises the question of a calling channel for SSB on Four, and suggests that 70.41 MHz seems a natural in view of 145.41 MHz for This ORG is far enough removed from the mobile calling channel to avoid mutual QRM, and is also inside the EI frequency allocation. Comments would be welcome. Incidentally, he says that G4BEG now has a 13-element beam for 4m. That must take a bit of supporting!

Finally, the Scottish VHF Con-

David Nicholson, G8GKX, 4 Woodlands Road, Halton, Leeds 15, has been licensed since May '72. He now runs a Pye "Cambridge" as Tx, the receiving side consisting of a Solid State Modules converter with pre-amp., tuning 4-6 MHz on a BC-348 as IF/AF amplifier. His beam is an 8-ele Yagi, 40ft. up, at a QTH 320ft. as.l. He is well known on two metres in the Yorkshire area.



vention in Edinburgh on September 29: Vic Stewart, GM3OWU, has done much of the spadework, and a committee has now been appointed to take it from there. More details nearer the time.

News Items

G18EWM, Co. Antrim, is now QRV on 2m. SSB. He runs 40 watts input to a Skybeam at 50ft. and the Rx is a DL6SW converter into father's (G13ZJR) Swan 350. He should have a pair of 4CX250B's going soon and would welcome skeds, QTHR.

G8GMR (Luton) seems to be making a bit of a name for himself in the Midlands with the big signal he puts in there. He is 530ft. a.s.l. with a 14/14 at 30ft. Tx runs 20 watts output only from a '3-20A and the Rx is a dual gate Mosfet into It's that height a.s.l. an RA-1. as does it! More active of late is G3OSS (North London) who has 80 watts p.e.p. on SSB with a ten-ele. at 65ft., and who was heard working into Stockport and surrounding area on April 13 with great effect. Another successfully getting out is G3RIK (Rochdale) who currently runs a mere 300 milliwatts from a 2N3866, but who has made it with 21 counties and three countries. He even worked two GM during the April aurora! A welcome return to 2m. also by G3MED (Banstead, Surrey) who was heard working the DX on April 27, and also in contact with old chums G3LBA and G3SHK.

An indication of the potency of the "Liner-2" when operated mobile was given when G3NEO (Sheffield) and G3ZYC (Derby) worked G8EYO/M all the way down the M1 to Harrow, some 200 kms. or so. Signals ranged from nil to S4 with bursts to S5. That wouldn't be on with push-button NBFM!

During official E-M-E listening tests on March 31/April 1, the following stations were logged as active: On 1296 MHz—OZ3FYN, PAØSSB, PAØMB, W2NFA, G3LTF, PAØKT, VK3AKC and W9WCD. On 432 MHz—G3LTF.

WA6EXV, W4NUS, K2VYH, W9WCD VE7BBG, VK2AMW and W6FZJ. On 144 MHz—PAØMV, DK2LR, W6PO and WA2WOM. Of interest also is the observation that, at the end of the session on Two numerous 144 MHz auroral signals were copied.

Deadline

Deadline for next issue is **June 8**. The address for news, views and comment is:—"VHF Bands," SHORT WAVE MAGAZINE, BUCKINGHAM, MK18 IRQ. Cheers for now and 73 de G3DAH.

SUN ECLIPSE EXPERIMENT

On June 30, a total eclipse of the Sun will be observable as a narrow strip rushing across Africa from Mauretania (N.W. Africa) in a general southeasterly direction. (This will be much to the alarm of the natives, who will be doing *poojah* wherever the darkness strikes!) During the period of the eclipse, it is proposed to operate, as a beacon station, 5T5SOL from Akjoujt (19° 44′ N., 14° 25′ W.) on 14050 kHz and 21050 kHz, for two hours from 0930 till 1130z, covering the time of the eclipse in Mauretania, totality being around 1030z. The form of the transmission will be c/s 5T5SOL every 20 seconds, followed by a dash.

The purpose of the experiment is to observe propagation effects—hence, it will be a *listening* test and therefore it is asked that these two frequencies be kept clear. Reports, immediately after the event, should be sent to us for forwarding to F8SH, who is acting as co-ordinator. World-wide publicity is being given to the tests and it is hoped that something significant as regards propagation at these frequencies may emerge.

THE MONTH WITH THE CLUBS

By "Club Secretary"

(Deadline for July issue: June 7)

(Please address all reports for this feature to "Club Secretary", SHORT WAVE MAGAZINE, Buckingham.)

EACH month, for years past, your conductor has sat this machine and wondered what phase of the Club Scene he should comment upon; this time he is triggered off by noting the different attitudes taken by Hon. Treasurers to their duties. Some groups seem to run with a total credit balance of as low as a tenner, using any sums over and above this to finance—partly or wholly, as the case may be—some service to the members, such as a coach to a Rally. Others seem to believe in building up the maximum possible reserve and insist that each year the balance must rise; and yet again there are Clubs where the accumulation of a large balance is done with a definite end in view, such as the purchase of equipment for a Club station, or the provision of a new Hq.

But in all the years he has been "Club Secretary" your scribe has never, heard of a Club "going bust." That seems to argue that Hon. Treasurers are a pretty canny lot—for which the Clubs concerned should be thankful!

The South

For Verulam the date each month is the third Wednesday; there is always something in the nature of a lecture laid on and on June 20 it is a discussion on Three Centimetres. led by G8AZU. The venue is the Market Hall, St. Albans.

Dunstable Downs have their Hq. at Chews House, 77 High Street South, Dunstable. They have "between weeks" down for June 1, 15 and 29; on June 8 G3HAL talks about "The Non-Professional Approach" and on June 22 comes G3WBC's Annual Fun Night when anything can happen, and most probably will! The only other date we notice is June 24, for a 144 MHz D/F Hunt.

Now to Cray Valley where they get together in the United Reformed Church Hall, Court Road, Eltham, London S.E.9. Western Electronics visit them on June 7, no doubt to demonstrate some of their range of gear. Then, with unconscious irony, they have, on June 21, a Surplus Sale.

At Echelford they meet at St. Martin's Court, Kingston Crescent, Ashford, Middlesex, on the second Monday and last Thursday of each month. This gives us June 11, for a Surplus Equipment Sale, and June 28, for G3DAC to lecture on Air Traffic Control.

June 14 is the date when G3IAV will talk to Mid-Sussex on "Modulation", and on June 28 there is the Windmills Social Evening, when we understand it is intended to present the prizes for the constructional contest. Hq. is at Marle Place, Leylands Road, Burgess Hill.

A membership around the 100 mark, with new enrolments coming in at a steady rate bespeaks a thriving Surrey club organisation, based on the Swan and Sugarloaf, South Croydon. June 19 is given over to G3OJV, of Waters Electronics, who is coming along to talk about interference to both TV and the new curse, audio equipment, and how to set about curing it.

It looks like June 14 for the Southgate lads, at their usual place in the Civil Defence Hut opposite Arnos Grove Piccadilly Line station, and it is understood that this event is to be a Junk Sale.

66 High Road Chiswick is the home of the Acton, Brentford and Chiswick group, who on June 19 will be hearing Mr. R. Dickins talking about the latest variety of testmeter to come from the famous AVO stable.

Brighton Tech. College is of course closed during the summer; but the lads are keeping in touch and on June 4 have a trip to Falmer Waterworks to see the Pumping Station and Control Room. On June 18, the Club room, Room B.7, will be opened up, from 7.30 p.m. and G3TCB will be activated.

Not many groups are as lucky as Chiltern, who have their Hq. at the canteen behind the Ernest Turner works in Totteridge Avenue, High Wycombe—cars may be parked in the Works park, the entrance to which is in Gordon Road. June 12 is an Informal, when the Club stations will be activated, and on June 27, a well-known manufacturer will be sending a representative to discuss the Application of FETs.

A right rarity is on the bill at Crystal Palace on June 16—no less than G6CJ, Dud Charman, on HF Aerials. This should be enough to ensure that Emmanuel Church Hall, Barry Road, S.E.22 will be well and truly filled with members and visitors.

Another "special" will be on June 4, at the Adult Centre, Orchard Road, Stowmarket. The fare for the evening is a couple of NASA films, showing for the first time in England; and there are hopes of having some of the Apollo and Skylab recovery teams based on Bentwaters U.S.A.F. station also at the meeting. Members of other Clubs are invited to this meeting, or to a public showing which will be on June 18 at the same venue.

Quite a long time since we heard from Wessex. All is well though, with the regular assemblies taking place on the first Friday in every month, then the Monday 17 days later, at the Cricketers Arms Hotel, Windham

Chairman of Mexborough & District Amateur Radio Society is G3MWN. His wife is G8FQU and the two junior ops., Carol and David, are keen SWL's—so they are a real Amateur Radio family. As a party, they were at the White Rose rally in April



Road, Bournemouth, near the Railway Station.

June for the lads at Edgware means June 14 and June 28, the first one formal, with programme yet to be settled, and the second, as usual, informal; both are at the Watling Community Centre, 145 Orange Hill Road, Edgware.

The Bishops Stortford meeting for June will be, as usual, on the third Monday in the month June 18, at the British Legion Hq. in Windhill, Bishops Stortford. Visitors welcomed.

Nationals

Our first call under this head is to A.R.M.S. who, as most readers will know, cater for the interests of those amateurs and SWL's who are interested in Mobile operation. The current copy of *Mobile News* contains an obituary for Maurice Margolis, G3NMR, who did so much for the society in the early, formative years. There is an interesting piece by G3BID on the use of an RF "sniffer" and a length of copper braid as aids to the detection and then suppression of interference paths in the car.

Then there is **R.A.I.B.C.**, active in the interests of blind or invalid amateurs and SWL's, both by way of the newsletter *Radial* and the more practical help given by the supporters, of who more are always needed. If you know of any invalid or blind amateur in your district, it would be a very good idea to make sure he is a member of this group.

Westerlies

Yeovil are top of the pile, and advise that they assemble every Thursday evening at the Youth Centre, 31 The Park, Yeovil, where visitors are always welcomed.

Pembroke write to mention their Bucket-and-Spade Party, at Regency Hall, Saundersfoot, on June 10. There will be talk-in, on 28-55 MHz, 144-35 MHz, and, for the SSB merchants, on 145·41 MHz. If you want to go to this "do" drop a line to the Secretary, GW4AKO, see Panel, so that they can get an idea of the catering arrangements to be made; and if you are going to arrive early, it is possible to book lunch with GW3TUD, Coles Cafe, Saundersfoot. Let us hope that the weather will be right to bring out lots of visitors to this annual event—which will make the members all feel their work has been worth while.

The Cornish crowd seem to be surviving quite happly after some ups and downs; they have their "main" meeting at the SWEB Clubroom, Pool, Camborne, on June 7, when the talk will be by John Guite on the Training of Guide Dogs for the Blind. There is also a Newquay group, meeting at Treviglas School there, and other activities. Full details can be obtained by reference to G3XTF as shown in the Panel, p.240.

Find the Fernhill Hotel at Charmouth, on the first Friday of any month and you have found the Axe Vale gang's hideaway. They say they have a nice warm place to meet, and all they now need are some more members to fill the room up—why not go and join them?

Hereford will be at the Hereford Cider Festival at the start of the month—the Festival runs May 25 to June 3, and they plan to have GB3HCF operational during that period. The meeting proper follows on June 15, with a nice restful Hi-Fi demonstration. June 22 is down for a Skittles Match with the Worcester Club, and on June 26 they have a trip organised to the Nuclear Power Station at Oldbury-on-Severn.

At Torbay they have just run off the Annual General Meeting with a few resulting changes, one of which is the Hon. Secretary, reflected in the Address Panel. For the session on June 30, G3NBR will be talking about Solid State Transmitters, at the club Hq. in Bath Lane, rear of 94 Belgrave Road, Torquay.

The Midlands

First we have to notice the activities of the Amateur Radio club associated with the Joseph Lucas companies: we understand they are putting on a show for the Lucas Sports Day, with GB3JLS active on 432 MHz, 144 MHz, 3.5 MHz and 14 MHz, which should give visitors a good insight into most aspects of our hobby. The next meeting to look forward to after the Sports Day on June 16, is that on July 3, the details of which are not yet settled, albeit G3GVN says it will be a good 'un.

The Nottingham publicity wallah was in a bit of a dither when he wrote, to meet the deadline, insofar as the Club committee meeting to work out the details was not until the following night. Never mind, you can always get the latest details from the Secretary (see Panel) but it is still possible to say that meetings are on Thursday evenings, at Sherwood Community Centre. Mansfield Road, Nottingham, starting at 7.30 p.m. A regular item each week is Morse practice later in the evening-a good idea indeed.

Midland and the Midland Institute are inseparables, from the days when the Institute was in Digbeth, long before the move to the present building in Margaret Street. This month's date is June 19, when G6KQJ/T takes the stand to talk about Digital Integrated Circuit Techniques

Now to Cheltenham (RSGB) from whose newsletter we gather that vet another group is in process of formation in the area, this one being for schools. As far as the regular group is concerned, the Hq. is at the Royal Crescent Hotel, Clarence Street, Meeting on the first Thursday in the month—details of the talk are not at the time of writing to hand.

Up North

South Manchester have two venues. The main one is at Sale Moor Community Centre, Norris Road, used on Friday evenings, and the other is the club shack, at "Greeba" Shady Lane, Manchester 23, where the VHF/UHF element foregather on Monday evenings. The formal programme, based on the Community Centre, shows June 1 for the second part of a talk on Batteries, and June 8 for a review of progress on the Club Project, a QRP transmitter. June 15 is merely specified as "Something Completely Different," and June 22 sees G3WFT talking about Regulated Power Supplies using Transistors. Finally, June 29 is down for a Mini D/F Contest.

Names and Addresses of Club Secretaries reporting in this issue:

ACTON, BRENTFORD & CHISWICK: W. G. Dyer, G3GEH, 188 Gunnersbury Avenue, London, W3-8LB.

A.R.M.S.: N. A. S. Fitch, G3FPK, 40 Eskdale Gardens, Purley, Surrey, CR2-1EZ.

AXE VALE: J. W. Cross, Coverdale, Woodmead Road, Lyme Regis (282), Dorset.

BARKING: H. G. Davidson, G3FZP, 223 Salisbury Avenue, Barking, Essex.

BISHOPS STORTFORD: E. P. Essery, G3KFE, 17 Ascot Close, Parsonage Lane, Bishops Stortford (52501), CM23-5BP.

BRIGHTON (Technical College): R. J. Henley, G2CMH, 35 Wilmington Way, Brighton, BNI-3H.

CHELTENHAM (RSGB): E. Janes, G2FWA, Hillside, Bushcombe Lane, Woodmancote, Cheltenham, Glos. (Bishops Cleeve 2229.)

CHILTERN: F. S. G. Rose, G2DRT, 84 Cock Lane, High CHILTERN: F. S. G. Rose, G2DRT, 84 Cock Lane, High Wycombe, Bucks. (*Pen 4240.*)
CORNISH: H. Webster, G3XTF, Crandale, Gillyfields, Redruth (6905), Cornwall.

(6905), Cornwall.

COVENTRY: G. A. Whenham, G3TFA, 33 Chapel Street, Bishops Itchington, Warwickshire.

CRAY VALLEY: P. F. Vella, G3WVP, 78 Hurst Road, Sidcup.

CRYSTAL PALACE: G. M. C. Stone, G3FZL, 11 Liphook Crescent, London, SE23-3BN. (01-699 6940.)

DARTFORD HEATH: Mrs. M. Worbey, G3XVC, 13 Havelock Road, Dartford (22889), Kent.

DUNSTABLE DOWNS: C. G. Powell, G8BPK, 1 Wenwell Close, Buckland Wharf, Aston Clinton, Aylesbury (630600), Bucks.

Bucks,
ECHELFORD: V. Higgs, G3VWJ, 205 Commercial Road,
Staines (57021), TW18-2QT.
EDGWARE: A. J. Masson, G3PSP, 62 Coldharbour Lane,
Bushey, Herts., WD2-3NY. (01-950 6827.)
HARROGATE & KNARESBOROUGH: R. Troughton,
G4AZI, 2 King James Road, Knaresborough (3494),
HG5-8EB, Yorkshire.
HEREFORD: S. Jesson, 181 Kings Acre Road, Hereford (3237).

HULL: F. Moss, G8GDD, 334 Ings Road, Kingston-upon-Hull, HU8-ONA, East Yorkshire. KINGSTON: R. S. Babbs, G3GVU, 28 Grove Lane, Kingston-on-Thames, Surrey. (01-546 2801.) LICHFIELD: H. Wilson, G3ZIF, 20 Brownfield Road, Lichfield.

LINCOLN: F. Day, G4BXL, 5 St. Marks Avenue, Cherry Willingham, Lincoln (51058), LN3-4LX.

J. LUCAS: J. H. Butt, G3GVN, 90 Mereside Way North, Olton, Solihull, Warwickshire, B92-7AZ. (021-706 7992.)

MAIDENHEAD: H. A. Willis, G3ZPK, 207 The Parkway, Iver Heath, Bucks., SLO-ORQ, MEXBOROUGH: J. Rolley, G4MBJ, 143 Sheffield Road, Warmsworth, Doncaster, Yorkshire. MIDLAND: N. Gutteridge, G8BHE, 68 Max Road, Quinton, Birmingham 32. (021-422 9787.)

MID-SUSSEX: E. J. Letts, G3RXJ, 87 Meadow Lane, Burgess Hill (355). Surgery

MID-SUSSEX: E. J. Letts, G3RXJ, 87 Meadow Lane, Burgess Hill (3552), Sussex.
NORTH BUCKS: R. J. Pye, G8AAT, 7 Meadow View, Potterspury, Towcester, Northants. (Yardley Gobion 640.)
NORTHERN HEIGHTS: A. Robinson, G3MDW, Candy Cabin, Ogden, Halifax (44329), Yorkshire.
NOTTINGHAM: S. F. Claringburn, 49 Fernleigh Avenue, Westdale Lane, Nottingham, NG3-6FN.
PEMBROKE: J. Hogg, GW4AKO, Pembroke Road, Pembroke Dock, Pembs.

Westdale Lane, Nottingham, NG3-6FN.
PEMBROKE: J. Hogg, GW4AKO, Pembroke Road, Pembroke Dock, Pembs.
R.A.I.B.C.: Mrs. F. Woolley, G3LWY, Woodclose, Pensell wood, Wincanton, Somerset.
REIGATE: F. H. Mundy, G3XSZ, 2 Conifer Close, Reigate (43130), Surrey.
SHEFFIELD: S. Illman, G6VF, 134 Baslow Road, Totley, Sheffield, S17 4DR, Yorkshire.
SLADE: J. Drakeley, G8GRC, 186 Conway Road, Chelmsley Wood, Birmingham 37.
SOUTHGATE: J. Batchelor, G3XMV, 22 Faversham Avenue, Bush Hill Park, Enfield, Middx. (01-360 6537.)
SOUTH MANCHESTER: D. Holland, G3WFT, 7 Alcester Road, Sale, M33-3GW.
STOWMARKET: A. P. Ashton, G3XAP, 30 Ford View Road, Stowmarket, 1P14-2BL.
SURREY: S. A. Morley, G3FWR, 22 Old Farleigh Road, Selsdon, South Croydon, CR2-8PP. (01-657 3258.)
TORBAY: M. Yates, G3UIQ, Top Flat, 23 Waverley Road, Newton Abbot, Devon.
VERULAM: H. Young, G3YHY, 93 Leaford Crescent, Watford, WD2-51Q, Herts.
WESSEX: A. G. Emmery, G3YWG, 7 Brunel Drive, Preston, Weymouth, Dorset.
WEST KENT: H. Richards, 17 Reynolds Lane, Tunbridge Wells, Kent.
WIRRAL: A. Fisher, G3WSD, 34 Glenmore Road, Oxton, Birkenhead, Cheshire.
WORCESTER: B. A. Jones, G8ASO, 12 Woodside Road, Larkfill, Worcester (29208), WR5 2EG.
YEOVIL: D. L. McLean, G3NOF, 9 Cedar Grove, Yeovil, Somerset.

YORK: K. R. Cass, G3WVO, 4 Heworth Village, York.



Thames Valley Amateur Transmitters Society is one of the oldest Clubs in the country, now celebrating 50 years of continuous existence. They meet each first Wednesday in the month at St. George's Hall, Esher, Surrey. The hon. secretary (at left in this picture) is G3AFT, QTHR, and with him are G3TDR and G8SM, their chairman (right).

A good idea appears in the Hull information this time. They had a poster printed, red lettering on a yellow ground, giving details of the Club and its meeting-place, and space provided for the current programme to be typed in, so that the posters can be put on show in suitable places. From that sent to us, we get it that on June 1 the preparations for Field Day will be dealt with, and on June 8 there will be a talk on Aerials and Aerial Circuits. G3AGX takes the stand on June 15, to discuss Getting on 144 MHz with Transistors. A general Natter Night is down for June 22, and on the 29th G3WWD will give an Introduction to 432 MHz.

Another good point comes up from Lincoln. It will be recalled that they are still looking round for a different place to meet; they have, to this end, been in touch with the County Education authority, who are actively assisting them in the search. Perhaps other Clubs who are in need of a QTH could try a similar ploy with hopes of success. For the moment, the Lincoln get-togethers are in the Lecture Room of the Lincoln Astronomical Society, in Westcliffe Street, off Burton Road, every Wednesday, visitors being welcome, of course.

The Club call of the York lads will be heard more often than before, since they have just acquired a KW-2000A transceiver. Their R.A.E. class has now finished, and at the time of writing it looked as though there would be at least a couple of candidates. From what we can glean it looks as though their get-togethers are at the British Legion Club, 61 Micklegate, York, on Friday evenings'

Now to **Mexborough** who have lashed out, in their case for a Swan 500C transceiver, to be used during the Friday evening sessions. Also, there is a regular news-

SHORT CLUB NOTICES

CLUB NAME	HEADQUARTERS LOCATION	MEETING MONTHLY
Barking	Westbury Recreation Centre, Ripple Road	June 7, 14, 21,
Coventry	Baden-Powell House, St. Nicholas' Street, Radford Road	June 1, 8, 15, 22, 29
Dartford Heath	Scout House, Broomhill Road, Dartford	June 1
Kingston	Scout Hq., Stirling Walk, Raeburn Avenue, Surbiton	June 13
Lichfield	Swan Hotel, Bird Street	June 4, 19
Maidenhead	Victory Hall, Cox Green	June 4, 19
North Bucks	Wolverton Youth Club	June 11
Reigate	St. Marks Hall, Alma Road	June 19
Sheffield	Sheaf House Hotel, Bramwell Lane	June 18
Slade	Church House, High Street, Erdington, Birmingham	June 1, 15
West Kent	Adult Education Centre, Monson Road, Tunbridge Wells	June 1, 15, 29
Wirral	Community Centre, Carr Bridge Road, Woodchurch	June 7, 21
Worcester	Old Pheasant, New Street	

N.B.—In each case, the Secretary's name and address appears in the Panel, opposite.

letter, which they are prepared to exchange with any other groups who might be interested. Club projects have been in the D/F field, and at the time of writing there were thoughts about a two-metre transceiver project. For all the details, venue, and so on, we must refer you to G4BMJ—see Panel p.240.

Harrogate and Knaresborough seem to have had a successful year, by and large, if the report of their recent AGM is anything to go by. They have their sessions to an unusual routine, namely the second and third Mondays of each month, at the Women's Institute, Scriven, Knaresborough, where they are regaled with lectures, film shows, junk sales and whatever, as arranged by the committee.

Another recent AGM was that for Northern Heights, where G3MDW found himself, for yet another year, doing the secretary chore. He tells us that on June 6, G8CHN and G3TQA will combine forces to expound on Digital Techniques, followed on June 20 by a talk by G3BLL on Amateur Television, both at the Peat Pitts Inn., Ogden, Halifax.

Conclusion

We have reached the end of yet another pile of reports. The next batch with your news and views for July club meetings should be posted to reach here by first post on June 7, the following deadlines, for the record being July 5 and August 9. The address is, of course, "Club Secretary," SHORT WAVE MAGAZINE, BUCKINGHAM, MK18 IRQ.

MASTS AND TOWERS

AND THE PLANNING AUTHORITY

FROM time to time, we hear of readers who find themselves in difficulty with their local planning authority about the erection of a lattice tower or a beam array. Refusal to grant permission, or an order to remove an existing assembly for which planning permission has not been obtained, is almost always on the grounds of "amenities" or "complaints from neighbours"—with a complete disregard for the unsightly mass of TV aerials which nowadays disfigure built-up areas, and the lines of pylons which can be seen in country districts.

On these grounds alone, any refusal to give permission should be vigorously contested, if necessary to the extent of an appeal to the Dept. of The Environment. This will involve an Inquiry, conducted by the representative of the Minister, who will be neutral; if the case is a reasonable one, he will more often than not allow the appeal and reverse the decision of the local authority.

It is impossible here to cover all contingencies that may arise, as no two cases are the same, but the following are the main points to be borne in mind where conflict with the local authority does arise: They are entitled to demand that the proposed structure should be a sound engineering job, and safe; you should have a properly drawn plan of the site, showing shape and full dimensions of the assembly, and materials used; give its height in relation to neighbouring structures and a few photographs

with its position marked in to scale; make sure that nobody locally is complaining about TVI (it is advisable to ask the MPT to give the transmitter a TVI check); obtain the agreement in writing of a few well-disposed neighbours; support the application with a statement that you are a licensed radio operator doing, as a hobby, technical work which is recognised as being of value and importance to the nation.

If the local authority refuses the application, give notice of appeal and consult a solicitor. There is little use in your conducting your own case at the Inquiry unless you are well acquainted with the relevant Acts and are accustomed to giving evidence and cross-examining hostile witnesses. Your solicitor will represent you at the Inquiry, and it will help him to have the support of willing neighbours with, if possible, one or two local amateurs of standing who can give technical evidence. It is wise to be able to make some concession at the Inquiry—such as agreeing to reduce the height of the tower or beam by 10 feet, or undertaking to fit suppressors in neighbouring receivers if TVI is caused.

After hearing both sides, the Ministry's inspector will probably want to visit the site and see for himself exactly what is involved. His decision and recommendations will be made to the Minister, and the findings will be communicated to your solicitor.

The whole process may take anything from six to nine months. And if you already have your beam up before the local authority says it must be removed because planning permission has not been obtained, you can make formal application for permission; if this is refused, and you give notice of appeal, it can stay up until the Inquiry is held and the Minister's decision is made known.

Generally speaking, under present-day conditions there is hardly any reason why a local authority, urban or rural, should refuse to allow the erection of a reasonable beam structure, or radio masts of moderate height—in any event, they are usually a good deal more elegant and sightly than the TV erections to be seen in residential areas, and much less obvious than the lines of pylons disfiguring the countryside.



"... believe in keeping things compact, OM..."

NEW OTH'S

This space is available for the publication of the addresses of all holders of new U.K. callsigns, as issued or changes of address of transmitters already licensed. All addresses published here will be reprinted in the U.K. section of the "RADIO AMATEUR CALL BOOK" in preparation. QTH's are inserted as they are received, up to the limit of the space allowance each month. Please write clearly and address on a separate slip to QTH Section.

- G3BMM, J. W. Lymer, 9 Mapledene Crescent, Wollaton, Nottingham. (Tel. Nottingham 283693.) (re-issue).
- G4BMY, B. Mundy (ex-G8DJX), 12 Grasmere Avenue, Ramsgate, Kent.
- GW4BTM, J. Jackson, 25 Old Pant Road, Newbridge, Mon., NP1 5BZ.
- G4BUV, P. J. Dyer, 2 Camden Road, Ellacombe, Torquay, Devon, TQ1 1NZ. (*Tel. Torquay* 25652.)
- G4BUW, K. G. Lamb, 62 Celia Crescent, Ashford, Staines, Middlesex, TW15 3NP. (Tel. Ashford 59853.)
- G4BVI, G. A. Chenery, 44 Belstead Road, Ipswich, Suffolk, IP2 8AZ.
- G4BWF, R. D. Johnson, 8 Southdown Road, Loughborough, Leics. (Tel. Loughborough 68877.)
- G4BXV, S. P. A. Smith (ex-G8GXL), 38 Ramsden Street, Barrow-in-Furness, Lancs., LA14 2HH.
- G4BYA, P. A. Braham, 5 Larkdown, Wantage, Berks., OX12 8HE.
- G4BZQ, J. F. Richardson, 19 Colman Avenue, Wednesfield, Wolverhampton, Staffs.
- G4CAG, T. C. Hicks (DJØBU, ex-ZC4TH | VS9ATH | MP4BFW), 125 Leas Road, Clacton-on-Sea, Essex. (Tel. Clacton 27690.)
- G4CAJ, M. B. Farr, 23 Waterfall Way, Barwell, Leics., LE9 8EH. (Tel. 0455-42823.)
- GI4CBG, R. A. Smyth, 122 North Road, Belfast, BT4 3DJ.
- G4CBH, J. Roberts, 156 Sneinton Boulevard, Nottingham, NG2 4FY.
- G4CBP, A. Brignull, 67 Middleton Gardens, Gants Hill, Ilford, Essex, 1G2 6DX.
- G8HCF, J. A. Frost, 36 York Gardens, Braintree, Essex, CM7 6NF.
- GW8HCZ, P. J. Ireland, Drummond Lodge, Conway Road, Llandudno, Caerns.
- G8HFV, J. W. Brockett, 2 Thistlecroft, Boxmoor, Hemel Hempstead, Herts., HPI 1PB.
- G8HGB, A. Mercer, 42 Malvern Crescent, Springview, Wigan, Lancs., WN3 4QA.

- G8HGO, B. H. Naylor, 10 Yonge Close, Radcliffe - on - Trent, Nottingham, NG12 2EE.
- GI8HHB, W. Adamson, 12 Greenland Walk, Larne, Co. Antrim.
- G8HHK, P. J. Cadman, 21 Scotts Green Close, Scotts Green, Dudley, Worcs., DY1 2DX.
- G8HHX, J. H. Richardson, 18 Kingswood Road, Copthorne, Shrewsbury, Salop., SY3 8UX.
- G8HIA, A. M. Love, 3 Gay Street, Bath, Somerset, BA1 2PH.
- GI8HIE, D. J. Lee, 33 Melrose Street, Lisburn Road, Belfast, BT9 7DL.
- G8HIW, B. L. Scott, 16 Tanyard Drive, Hale Barns, Altrincham. Cheshire WA15 OBS.
- G8HJT, D. J. Husband, 27 Granville Road Pokesdown, Bournemouth, Hants., BH5 2AH. (*Tel. Bournemouth 45260.*)

CHANGE OF ADDRESS

- G2DYY, W. C. Longman, 85 Whitechapel Road, Cleckheaton, Yorkshire, BD19 6HV.
- G3BDT, A. L. Searle, 164 Kirkham Road, Freckleton, Lancs. (Tel. Freckleton 632855.)
- G3DRN, E. G. Allen, 30 Bodnant Gardens, London, SW20 OUD. (Tel. 01-947 3914.)
- G3HHT, J. A. Bassford, 24 Vertican Road, Innsworth, Gloucester, GL3 1BX.
- G3IAD, N. Jackson, 11 Winster Avenue, Ravenshead, Nottingham.
- GW3IGG, J. P. G. Jones (ex-G3IGG), Heywood, 40 Lower Quay Road, Hook, Haverfordwest, Pembs.
- G3KII, G. D. Lively, 131 Mandarin Way, Wymans Brook, Cheltenham, Glos.
- G3KRR, C. M. Freer, 105 Greensward Lane, Hockley, Essex. (Tel. Hockley 3771.)
- G3LK, P. Williams (ex-EP3H /VS1JU), 13 Brookfield Road, Haversham, Wolverton, Bucks.
- GI3MMF, B. W. McAleer, 90 Gortin Park, Belfast 5.
- G3NAI, R. Norman, 50 Bloxcidge Street, Oldbury, Warley, Worcs.

- G3RYP, D. R. Craggs (ex-GW3RYP), The Lodge Follifoot Ridge, Follifoot Road, Harrogate, Yorkshire.
- G3UNR, R. A. Calder, 20 Brackenborough Road, Louth, Lines., LN11 OAE.
- G3UOF, M. R. Wadsworth, 85 Canterbury Road, Newton Hall, Durham, DH1 5PY. (*Tel. Durham* 5684.)
- G3URA, R. G. Whittering, Arnocks, High Street, Herstmonceux, Hailsham, Sussex.
- G3VJF, P. S. Nicholson, 34 Cliff Avenue, Herne Bay, Kent, CT6 6LZ. (Tel. 02273 63846.)
- G3VPC, G. C. Wood, 11 Woodside Road, Southbourne, Bournemouth, Hants., BH5 2AZ.
- G3VZV, G. Shirville, 2 Orchard Close, Toddington, Dunstable, Beds. (Tel. Toddington 2470.)
- G3VZY, F. Norman, 194 Watling Street, Stone, Dartford, Kent.
- G3WTN, R. W. Limehouse, 13 Aldeburgh Close, Aldringham, Saxmundham, Suffolk.
- G3ZBW, J. M. Ruscoe, Sandon, Stourbridge Road, Wombourne, Wolverhampton, Staffs., WV5 9BN.
- G3ZJZ, J. P. Mason, 35 Broadway, Hockley, Essex, SS5 5EL.
- G5UK, M. B. Buckwell, 31 The Ridgeway, Westcliff-on-Sea, Essex, SSO 8NS.
- G6AEV/T, G. Shirville, 2 Orchard Close, Toddington, Dunstable, Beds. (Tel. Toddington 2470.)
- G8ANU, C. P. Howard 52 Fairview Way Stafford, ST17 OAX.
- G8ATA, J. P. Chettle, Chippings, Underbarrow, Kendal, Westmorland, LA8 8HH.
- G8ATB, S. A. Chettle, 87 Bollington Road, Bollington, Macclesfield, Cheshire.
- G8GIA, D. J. Surey. 12-A Barton Place, London Road, Guildford, Surrey, GU4 7JT.
- G8GJP, G. J. Pankhurst, 38 Station Road, Whitstable, Kent, CT5 1LG.

AMENDMENT

G4AAB, London DX Club, c/o 95 Collinwood Gardens, Ilford, Essex, IG5 OAN (postal code only).

TRANSISTOR DATA

The INTERNATIONAL TRANSISTOR
DATA MANUAL

1973 Edition is now ready. Data on upwards of 18,000 transistors of International origin and other valuable information. £5.25 + 35p post and packing in U.K. £6.10 + 95p overseas. Brochure available. Order direct from

SEMICON INDEXES LTD. Freepost, Wokingham, Berks., RG11 1BR

SMALL ADVERTISEMENTS

("SITUATIONS" AND "TRADE")

6p per word, minimum charge £1.00. No series discount. All charges payable with order. Insertions of radio interest only accepted. Add 50% for Bold Face (Heavy Type). Box Numbers 15p extra. No responsibility accepted for transcription errors. Replies to Box Numbers should be addressed to The Short Wave Magazine, 55 Victoria Street, London, SW1H OHF.

SITUATION

A SENIOR Development Engineer who has know-ledge of HF/SSB radio receivers and transmitters up to 10 kW rating is required to lead a small team engaged in new designs. Minimum qualification is HNC. Salary negotiable up to £3,500 per annum. Assistance can be given with re-location expenses. Apply in writing.—M. G. Flynn, Granger Associates, Ltd., Granger Corner, 1 Brooklands Road, Weybridge, Surrey.

SERVICE and Test Engineers to work on Burglar. Fire and Gas Alarm equipment. Initiative, keenness, the ability to work on one's own and an interest in electronics are the only qualifications needed. We will train school leavers.—Box No. 5148, Short Wave Magazine, Ltd., 55 Victoria Street, London, SW1H-0HF.

TRADE

YAESU/TRIO FT-101, FT-75, FR/FL-50. To special YAESU/TRIO FT-101, FT-75, FK/FL-50. To special order FT-401 plus Top Band modification, £299-99. CW filter for Trio JR-310, £16-50 post paid. JR-310 super de-luxe, £93-50; JR-599, £176-00. Details and information free.—Holdings Photo-Audio Centre, 39-41 Mineing Lane, Blackburn, Lanes., BB2 2AF. Tel: 59595/6. (Closed Thursdays).

VERNITRON Ceramic Filter Resonators, 455 kHz. V Special types for SSB and NBFM. Send s.a.e. for list.—Amatronix, Ltd., 396 Selsdon Road, South Croydon, Surrey. CR2 ODE.

RECEIVER Module RM-A: Small circuit board. Carrying 45 components, including R.C.A. IC, IFT's, FET osc. and BFO. For 9-volt operation, with IFT's, FET osc. and BFO. For 9-volt operation, with headphone output. Requires only tuned circuits and controls (not included) to make up a AM/CW/SSB superhet Rx tuning to 30 MHz. Prototype has logged WIBB on Top Band, ZL4BO on Eighty and SSB/DX down to 10 metres. Good converter IF. Price £7-85. Send s.a.e. for details.—Golledge, Cappus Clorent Torrington North Dayon. G3EDW, Glentor, Torrington, North Devon.

JULY Issue: Due out June 29. Single-copy orders 30p, post free, to reach us by Wednesday, June 27, for posting on June 28.—Circulation Dept., Short Wave Magazine Ltd., 55 Victoria Street, London, SW1H-0HF.

RISH Readers! Join the Amateur Radio Society of Ireland. Magazine and QSL Bureau free to members. Details from A.R.S.I., P.O. Box 73, Athlone, Co. Westmeath, Eire.

QSL Cards: For Tx, G8/3 and SWL, one to 4-colour designs; good selection; large s.a.e. for samples.—Printon Printers (R/Rose), 105 Fleetwood Street, Preston, Lancs.

QSL Cards for Tx and SWL. Send s.a.e. for samples stating which type required.—Beaumont, G5YV, 8 Ashfield Avenue, Morley, Leeds, LS27-0QD.

QSL CARDS and G.P.O. approved Logs (hard back), prompt delivery. Send 4p stamp for samples.—Atkinson Bros., Printers, Locse, Cornwall, PL13-1JT.

ARGE Quantity Test Equipment, receivers, transceivers, meters, Variacs, and PSU's. Over 1,000 items of this sort for immediate disposal. Send s.a.e. for list; 25p refunded on purchases over £2.00.

—F.J.C., Colne Mill, Alvington, Lydney, Glos., GL15

WALKIE-TALKIE: No. 88 ex-W.D. 14-valve four WALKIE-TALKIE: No. 88 ex-W.D. 14-valve four channel transmitter/receiver unit, £5.50 plus post/packing 68p. No. 19 ex-W.D. used transceiver, valved unit only, £5.50, carriage £1.10. No. 17 Sets, used valved transceiver, 2v./120v., £3.10, post 60p. No. 38 Sets, 12v., dirty cases but new inside, ex-W.D., £5.50, post/packing 75p. Salvage telemeter unit, multi-valve receiver, speaker and tape unit, in sealed cartons, cost vast amount, £4.15, carriage 88p. Speech recorders, salvage Remington AC mains valved unit, cost vast money. £4·15, carriage 88p. Speech recorders, salvage Remington AC mains valved unit, cost vast money, £5·50, carriage 88p. Chart Boards, ex-W.D. A.M. type, for air speed, wind speed, distance, vernier calibrations, cost vast amount, £5·50, post/packing 68p. Ex-W.D. tank aerials, three 4-ft. top sections, 85p, post 28p. American ex-W.D. feather-weight low-resistance headphones, new, £1·65, post 15p. New No. 19 microphone and headphone sets, boxed, £2·75, postage 25p. Callers welcome.—Southern Surplus Merchants, Ltd., 66 London Road, Kingston-upon-Thames. Surrey. (Tel: 01-546-9263). Kingston-upon-Thames, Surrey. (Tel: 01-546 9263).

READERS ADVERTISEMENTS

3p per word, minimum charge 50p payable with order. Add 25 % for Bold Face (Heavy Type). Please write clearly, using full punctuation and recognised abbreviations. No responsibility accepted for transcription errors. Box Numbers 15p extra. Replies to Box Numbers should be addressed to The Short Wave Magazine, 55 Victoria Street, London, SWIH OHF.

READERS

OFFERING: CR-100 and Codar 66, both in good Offers?-Smith, condition. Cumberland 33 Avenue, Chandler's Ford, Eastleigh, Hants.

OFFERING: Equipment of the late G6HV: Collins 75-S1 Rx; Collins 32-S1 Tx; RTTY: Creed 7A and 7B printer; Teletype 14 TD; Creed auto transmitter; Creed 7-TR reperforator, new; R.C.A. keyer units FS, No. 61; Oscillator PX No. C1; VFO. Reasonable offers invited. Buyers collect.—Bradley, Thelbridge Hall, Tiverton, Devon. (Tel: Witheridge 226).

OR SALE: Eddystone 940 communications ceiver, AM/SSB, coverage 480 kHz to 30 MHz, crystal phasing, excellent condition, only £90.—Hall. 118 Westgate, Southwell, Notts. (Tel: Southwell 3782, after 5 p.m.).

FOR DISPOSAL: Racal RA-17 receiver; MA-197 preselector; RA-137 LF converter; RA-98 SSB/ISB adaptor; Collins R-389/URR, 15 to 1500 kHz; Hammarlund SP-600VLF and SP-600JX26. All with manuals and in excellent condition. Serious offers invited. Delivery arranged anywhere in Europe. Will consider PART EXCHANGE of any of the above for Collins 51-J or 518-1 receivers.—Box No. 5142, Short Wave Magazine Ltd., 55 Victoria Street. London, SW1H-0HF.

FOR SALE: Yaesu FT-2 auto 2m. transceiver. 4 months old, perfect condition all round, £120.— Humphreys, 24 Van Dyck Road, New Malden, Surrey (Tel: 01-337 1662). SELLING: Collins 51J-3 general coverage receiver. revalved and realigned, comprehensive manual, spare set of valves, excellent condition throughout, £175. (North Cheshire).—Box No. 5143, Short Wave Magazine Ltd., 55 Victoria Street. London SW1H-

FOR SALE: RSGB "Bulletin" 1947/48 to 1968, 22 volumes; "Short Wave Magazine" 1948/49 to 1968/69, 21 volumes. Both magazines professionally hard bound and in immaculate condition. Offers?—Slaughter, 6 Leggatts Wood Avenue, Watter ford (25526), Herts. (Letters preferred).

SALE: Codar AT-5 with PSU, £15. WANTED: DX-100 or similar 150-watt all-band CW Tx.—Ring Thomas, G4AXR, 01-452 3376 extn. 6054 daytime, or Farnborough 56122 (Kent) evenings.

SELLING: National NC-190 Rx, with 115v. transformer, 100 kHz calibrator, coverage 550 kHz to 30 MHz, manual, £42. Two-speed battery recorder, 5-in. spools, service manual, £18.—Turner, Ninfield Rectory, Battle, Sussex.

SALE: Eddystone 840C receiver, with manual and 3 132-ft. dipole, excellent condition, £40.—Webb, 34 Solent Road, Hillhead, Fareham, Hants, PO14 3LD. (Tel: Stubbington 2266).

SELLING: Codar 70A Rx, PR-30X preselector, phones, excellent working order, £18. Buyer collects.—Pallatt, 28 Deaconsfield Road, Hemel Hempstead, Herts. HP3 9HY.

SALE: Heathkit RA-1 amateur bands receiver, with manual, £27 or near offer; Hallicrafters SX-24 Rx, working but needs alignment, with manual, £5; No. 19 Set, Rx only, with built-in PSU and speaker, £3.—Kemp, 43 Sackville Close, Cambridge CB4 2ST.

FOR SALE: Excellent VHF QTH on high ground, good take-off to the continent; complete with modern 2-bedroom bungalow, garage, good garden and shack, with view across Sussex village and sea, price £15,500. Less 2½% for quick sale.—Ring Baird, Lancing 2637.

SELLING: FT-401 with FV-401, as new, only receiver used, £265; KW-2000B complete, good indition, £180; Trio 9R-59DS with matched £180; condition, speaker, good condition, £45.—Montgomery, 23 Larkham Lane, Plympton, Plymouth. (Tel: 0752-37003).

FOR SALE: KW-202 receiver, as new, little used, with Trio headphones, £90; Joymatch Mk. III ATU, as new, £6.—Wilkinson, 104 Falkland Road, Greatfield Estate, Hull, Yorks. (Tel: 0482-791168).

SALE: Eddystone EC-10 Mk. II, 6 months old. mains unit, Joystick with tuner, offers over £55.

Ring Arends, 061-223 5359 (Manchester).

FOR SALE: Mosley Tri-Band aerial, 3-element Mustang, 10-15-20m., new in unopened box. Offers? Murphy R/T 821, 25 kHz channel spacing, 12v., Low Band, £8; TR-2002 Tx unit, no mods., £3-50; TR-2002, complete, no mods., Tx/Rx, £8; Dawe Sona portable 'scope, battery powered (U2's), £11; Taylor 45C valve tester with TV tube adaptor, not ex-WD, £15; Murphy R/T 821 High Band, 12v., 25 kHz spacing, six channels, £8-50; Plessey Type 10193 QDA Tx/Rx, High Band, £8; Storno Marine R/T Type CQM, VHF, 12v., 2-channel, £38; Storno Marine R/T Type CQM, VHF, 240v., 4-channel, £38; Marchal Blocking Diode, neg. earth, unused, £7-50; Philips de-soldering tool and pump, £4-50; Universal counter, including batch count, GS 10C/3 indicators, £5; Two Grampian horn speakers, cone type, 15-watt, counter, including batch count, GS 10C/3 indicators, £5; Two Grampian horn speakers, cone type, 15-watt, £8; RD 3-way speaker unit, 15-ohm, approx. 10 watts, £4; Jason wobbulator, mains. £11; Ham Tower, 30-ft. in three sections, £30; Solartron 'scope Type 711S2-DB, £35; Steel equipment cabinet. 23-in. by 36-in. by 25-in., 19-in. mountings, with door, £2-50; 10-lb. Propane gas bottle, £2-50.—Kemp, G8EYI, QTHR. (Tel: 07-917 3448, Sussex).

G3ACQ OFFERS : FOR THE V.H.F. MEN. CRYSTALS : 6-9-16-35-36-70-80 MHz. 75p each, post paid. Bantex-J. Beam -Rotors-S.W. Bridges-SOLID STATE MODULES 2-4-70 cm, converters. These are very highly recommended and we can say without doubt there is none better at any price. We also keep D.C. band equipment such as : TRIO-YAESU MUSEN-HY-GAIN AERIALS, etc.

S. MAY (Leicester) LTD. 12/14 CHURCHGATE, CITY CENTRE, LEICESTER LEI 4AJ

Telephone 58662

Latest FT-101 Transceivers, and full range of equipment from Stock. Checked (and adjusted where necessary) by experienced KW Engineers, before despatch. Your purchase of imported equipment is given professional care and attention. The most modern (and expensive) Test equipment in the Amateur Radio Trade, in this country, is available to our Engineers.

Usual KW courtesy and service. Easy terms available.

K.W. Developments Ltd. I HEATH STREET, DARTFORD, KENT Telephone: Dartford 25574

TO ENGINEERS



Whatever your age or experience you must read New Opportunities. It describes the easiest way to pass A.M.S.E., A.M.I.M.I., City & Guilds (all branches), Gen. Cert., etc., and gives details of courses in all branches of engineering Mechanics, Electrical, Civil, Auto. Aero, Radio, TV, Building, etc. You must read this book. Send for your copy today—FREE!

B.I.E.T., BSWO6 (CX), Aldermaston Court, Reading, RG7 4PF Accredited by the Council for the Accreditation of Correspondence Colleges

BRITISH INSTITUTE OF ENGINEERING TECHNOLOGY

T.M.P. (Electronic Supplies)

Exclusive agent in U.K. for Unadilla Radiation Products manufacturers of W2AU baluns and Quad hardware.

Excelsior Springs Electronic Laboratories suppliers of toroid cores and kits,

Also

Electro-Voice communications range of microphones.

For further details write for illustrated leaflets and lists on other items, enclosing s.a.e. to admin address:

3 Bryn Clyd, Leeswood, Mold. Flintshire. CH7 4RU.

I REG. WARD	1 & 1	CO. I.	TN.		(G	BSW)
WE ARE OFFICIAL	V A DD	CINTED	F W .			
I SOUTH WEST	(Some	set. Dore	set. De	VOD (Ornw	all) VV I ME
KW Atlanta with p.s KW 2000B with p.s.u KW 2000E TCVR; 8	.u.	Jee, 201.		····		£231-00
KW 2000B with p.s.u	i					€264.00
KW 2000E TCVR; 8	k А.С. р.	s.u				£291.50
KW 202 Receiver Matching Speaker						£154-00
Matching Speaker	• • • •					£8-80
KW 204 Transmitter KW 1000 Linear					•••	£176.00
KW 1000 Linear KW 101 VSWR Mete KW 103 VSWR Mete	- (52 am	7E -h-1	•••	•••	•••	£148.50
KW 103 VSWR Mete	r and Co	nobined P	M.		• • • •	£9.07 £13.75
						£18-15
KW 107 Combined	E-Z Mai	tch. VSWI	R and F	R.F. Po	wer	210-13
indicator, Dummy	Load and	Antenna	switch f	or 4 O	utlets	£50-60
KW Trap Dipole 70'	75 ohm	Twin Feed	er			£16.50
KW Trap Dipole 97'	Coaxial	Feeder				€18-15
KW Trap Dipole wit KW 3 way Antenna S	n Balun .					£20.35
YAESU Way Antenna S	witches	(for coax)	•••	• • • •	•••	£4-67
FR50B Amateur Band	s Receiv	er				£71-50
FT101 260w. Transc			sokr a	nd bui	lt-in	27:-30
A.C./D.C. p.s.u.'s.			a			£273.90
FR50 + Cal. WWV						£75.90
FT200 Transceiver						£159.50
FP200 A.C. p.s.u.		· . · · ·				£49·50
FR400SDX Rx. (with SP400 Speaker	160 and				•••	£192.50
Casion 24 hour Digit	i Člock					£12·10 £8·25
EDDYSTONE RECE		• •••			•••	£8 · 23
EC10 Mk. II £94-60 ;	New M	odel 1000.	€231.0	٥.		
I WE ARE TH	IE DISTE	RIBUTORS	OF FD	DYSTO	ONE	
PROFESSIONAL	RECEIV	ERS_FOR	THE S	OUTH	WEST	Г.
SECOND HAND E Atlanta Toyr, and A.	QUIPM	ENT in :	stock:	Trio J	R500,	£60·00 ;
Atlanta Icvr. and A.	C. p.s.u.	, £192.00	; KW20	DOOA T	cvr., £	143.00 ;
Eddystone 888, £65. £44.00 ; Trio 9R59D	S& colu	ystone of	U, £10.	50 ; E	ddysto	ne 840C
I SHURE MICROPHO	ONES					
Model 444, £15.40 ANTENNAE J-Beam	Model	201, £6.	32 : Ma	del 2	02. £7	· 26.
ANTENNAE J-Beam	2 metr	e Beams i	n stock	. Als	o Joysi	tick and
Joymatch A.I.U.'s, 5	tolle An	t. Kotators	s. 140ft	coils	14G.	Copper
Antenna Wire & Rib	bed insu	lators.				
R.C.A. VALVES for KV	v and H	eathkit eq	uipment	:, 6146	, 61461	3, 6HF5,
6LQ6, 6GE5, 6EA8, 6G 6EW6, 12BA6, 12BE6,	17876 a	to and mo	o, octo	OCBO	, OBN	, oH56.
I IKADE INS WITH PE	EASURE.	OUR S	TOCK (ገፑ ርሶ	וא חטי	ECOND
HAND EQUIPMENT	CHANG	S DAILY	- LET	US K	NOW	YOUR
1	REOL	JIREMENT	ΓS.			
Due to currency fluctu	ations p	rices of im	ported	equipr	nent a	re liable
to alteration.		Α	bove n	rices	include	VAT
WE STOCK R.S.G.E HP TERMS AVAILABLE	s. PUBL	ICATIONS	. LOG	BOOI	KS. Et	c.
AXMINSTER -	DE	CARR				. ITEMS.
AVMINDIEK -	- DE	NON		Telep	hone	: 3163

JUST ARRIVED:

"RADIO HANDBOOK"

19th Edition, by Wm. Orr, W6SAI (974 pages). Price £7.50 at counter or £7.75 by post.

"ARRL HANDBOOK"

1973 Edition (50th) of this indispensable Radio Amateur manual, for so many years recognised as the "bible" in the Amateur Radio field. Price £2.85 (Limp Edition) or £3.65 (Buckram Edition).

Available from:

PUBLICATIONS DEPT.

SHORT WAVE MAGAZINE

55, VICTORIA STREET, LONDON, SW1H 0HF SELLING: KW-202 with speaker, £110; KW-204, £120. Hardly used.—Richardson, 25 Constance Crescent, Bromley, Kent, BR2 7QH.

FOR SALE: Trio JR-310, purchased Sept. 1972, hardly used, now surplus to requirements, perfect, £55. Can deliver up to 40 miles radius.—Ring Monson, 051-427 7592, evenings. (Liverpool).

SALE: Trio TS-500 and power supply, with speaker, excellent condition, £120.—Butt, GC2FZC, QTHR.

WANTED: Marconi TE-137 Ganging Tool.—Jones, Brook House, Amerton, Stowe-by-Chartley, Stafford

FOR SALE: K.W. Atlanta with PSU, immaculate condition, £160 or near offer. (Kent).—Box No. 5145, Short Wave Magazine Ltd., 55 Victoria Street, London, SW1H-0HF.

 $\pmb{W}^{\rm ANTED:}$ Electroniques amateur bands converter, $1\cdot 62$ MHz IF, £5/£6 offered.—Carter, The Coppins, Totnes Road, Paignton (56243), Devon TQ4 7PW.

SELLING: KW-2000B and PSU, £165; Heathkit OS-2 oscilloscope, £15. Both mint condition, could deliver up to 40 miles from Huntingdon.—Wiseman, 3 Squires Close, Somersham, Huntingdon, (Tel: 04874-489).

FOR SALE: Icom IC-21 2m. FM transceiver, with VFO and crystals, £140. WANTED: Inoue IC-2F 2m. FM transceiver.—Kemp, G8EYI, QTHR. (Tel: 07-917 3448. Sussex).

SELLING: 50 audio NPN transistors, unmarked, tested, similar to BC107/8/9, 50p; fifty PNP, similar to 2N3702/3, BC770, 50p; Hundred BZ988 type diodes, 50p; IN4007 rectifiers, 12p or 5 for 50p; 0.5mm. unsheathed light guide, 10p per metre. Postage 5p.—Fulton, Derrynaseer, Dromore, Co. Tyrone, N. Ireland.

WANTED: By Air Cadet Squadron: Manual or circuit diagram for No. 52 Set Rx and T.1131 Tx, to buy or borrow against deposit. Also Tx to cover 45 MHz. Anything considered.—Peckham, 3 Roundmead Close, Loughton, Essex.

SALE: Trio 9R-59 receiver, coverage 0.5-30 MHz, in original packing, £25. Demonstrate/deliver within reasonable distance.—Hammersley, 91 Moss Bank, Crumpsall, Manchester 8. (Tel: 061-740 3978).

SELLING: FT-101, latest model, 160m. etc., 12v. DC or 240v. AC, complete with mic. and fan, 2 months old, £260. Delivered reasonable distance.—Hayes, G3JBU, QTHR. (Tel: 0604-43020).

SELLING: Heathkit GR-78 receiver, mint condition, checked and aligned at factory, £40.—Cameron, Coombe Cottage, Pitchcombe, Glos., GL6 6LL.

FOR SALE: Telescopic alloy mast, with 4-in., 3-in. and 2-in. dia. tubing, raised by cable winch and rotated by hand or motor (not included), rises to 35-ft. seen working, £30. Also one 3-in. dia. and one 4-in. dia. alloy tube, with 3mm. thick walls, each 20-ft. long, unused, £7 and £8 respectively.—Longmire, G3TKL, QTHR. (Tel: Cleveleys 74363).

SALE: "G2DAF"-type 160-10m. SSB Tx, needs attention, £10 or near offer. Buyer collects.—Ring Cleeton, Wythall (0564) 826072. (Birmingham).

SALE: National NCX-5 Mk. II transceiver with NCX/A PSU, coverage 80-10m., as new, original cartons, £165; B.44 transceiver in Philpotts case, separate PSU, 3-channel Tx, Rx tunes 70-0 to 71-0 MHz, £12-50. Both "or near offer".—Moxey, G3MOE, 11 Westbury Road, Cheltenham (0242-24217), Glos.

ELLING: Two-metre transmitter, 144 MHz, £15 SELLING: Two-metre transmitter, 13. Separation, Four-metre transmitter, £8.—Seymour, 6 Chiches ter Buildings, Swan Mead, London SE1 4RY.

WANTED: FT-DX150 or FT-101 transceiver for fixed/mobile use. State condition and price, please.—Linney, G3VQL, QTHR. (Tel: Shrewsbury

WANTED: Early Morse keys, to purchase for ex-Whibition station at the Northern Horse Show. Details please, call or write. Club meetings every Wednesday at 8 p.m.-Star Radio Club, New Inn Hotel, Bramley Town Street, Bramley, Leeds 13.

SELLING: RECEIVERS: Collins 51-J, coverage 0.5-Selling: Receivers: comins 51-3, coverage 0.5-30-5 MHz; Eddystone 770R, coverage 19-165 MHz; Converter, 36-1000 MHz. Silicon rectifiers, 1250v./1½ amp., 10p. each; s.a.e. please.—Wright, 249 Sandy Lane, Hindley, Wigan (55948), Lancs.

FOR SALE: Heathkit IO-12 oscilloscope, profession-FOR SALE: Heather 10-12 oscilloscope, profession-ally built, £35 or near offer; 405/625-line colour television cross-hatch generator, £20 or near offer. Both in perfect order.—Edgecock, G4AZD, 1 High Street North, West Mersea, Essex. (Tel: West Mersea 2184, after 6 p.m.).

SELLING: Yaesu FR-400SDX, coverage 160-2m., with speaker, beautiful condition, £150. Buyer collects.—Ring Worrall, Penkridge 3099 (Staffs.), after 6 p.m.

SALE: Eddystone 680X, £60; Eddystone EC-10 with mains PSU, £40; Trio JR-500SE and speaker, £42. All in as-new condition.—Ring Knox, Bradford (0274) 630266.

SALE: Two Redifon GR-286's, VHF/FM, Tx's immobilised but excellent monitor receivers, fully serviced, fitted for Ch. 6, 8, 10, 12, 16 and 26, £25 plus carriage. Assistance with delivery could be arranged. (Lincs).—Box No. 5146, Short Wave Magazine Ltd., 55 Victoria Street, London, SW1H-

SELLING: Hy-Gain Quad., 10-15-20m., two-element, unused and in original packing, £50.—Allaway, G3FKM, 10 Knightlow Road, Birmingham, B17 8QB. FOR SALE: Inoue transceiver, 120 watts, with LP filter, SWR meter, Katsumi keyer monitor, easy tune-up with 6146B's, excellent performance and condition, £105.—Duncan, GM2HFV, QTHR. (Tel: 0382-25839, Dundee).

SALE: Eddystone 680X, good order, £65.—Moser, G3HMR, The Glen, Oxenholme, Kendal, Westmorland. (Tel: Kendal 22421).

SELLING: FT-200 with AC/PSU, bought Feb. '73, £150. (Buyer collect only). Also KW-107 tuning unit, £35; Shure 401A mic., £4; Heath V7-AU valve voltmeter, £14; Heath GD-1U GDO, £12; Avo signal generator, 50 kHz-80 MHz, £12; Medco LPF, £4. Buyers collect or carriage extra. Illness causes sale. -Culling, 11 Fen View, Toftwood, Dereham (2790), Norfolk.

FOR SALE: HW-32A less PSU, in mint condition, only a few hours use, £42. I prefer CW.— Farleigh, G4RJ, 22 Hillhead Park, Brixham (51696). Devon.

STILL REQUIRED: Hallicrafters Sky Buddy or Sky Champion receiver.—Litherland, G8CFB, 11 Birch Grove, Chippenham (50707), Wilts.

OFFERING: HRO receiver with power supply and V all coil packs. Offers?—Cooper, 20 Bull Lane, Rayleigh (3023), Essex.

RGENTLY WANTED: German ex-Services valves: two RV2 (4-P700) and one SD-1A.-Ring Murrell, G8CXG, (Haslemere 51394).



learn how to become a radio-amateur in contact with the whole world. We give skilled preparation for the G.P.O. licence

Free Brochure, without obligation to: **BRITISH NATIONAL RADIO & ELECTRONICS** SCHOOL P.O.BOX 156, JERSEY, CHANNEL ISLANDS NAME :_ ADDRESS : _ BLOCK CAPS please

ESSENTIAL BOOKS

ESSENTIAL BOOKS

HOW TO MAKE WALKIE-TALKIES FOR LICENSED OPERATION. Only 40p, p.p. 10p.

THE GOVERNMENT SURPLUS WIRELESS EQUIPMENT HANDBOOK. Gives circuits, data and illustrations, plus valuable information for British/U.S.A. receivers, transmitters, trans/receivers. With modifications to sets and test equipment. Latest impression £3-25 including postage.

DIRECTORY OF GOVERNMENT SURPLUS WIRELESS EQUIPMENT DEALERS. Gives details of surplus wireless equipment stores and dealers including addresses, plus equipment and spares that they are likely to have available. A valuable book only 40p, p.p. 10p. Allow 28 days for delivery as directory is being brought up to date.

COSMIC RADIO WAVES. Scart a new hobby—RADIO ASTRONOMY. This big book of 444 pages is an ideal handbook for the beginner and established enthusiast. Numerous photographs and illustrations. Published by Oxford University Press. Price £2-50, p.p. 25p.

PROBLEMS IN ELECTRONICS WITH SOLUTIONS. A must for the student, technician and electronics engineer. Contains 349 problems, answers and how they were arrived at. Includes all aspects of aerials, filters, transmission lines, waveguides, electronics, amplifiers, power supplies, computers, cs. 277 garge. Leal for anyone studying for R A F exams etc.

at. Includes all aspects of aerians, niters, transmission lines, waveguides, electronics, amplifiers, power supplies, computers, etc. 307 pages. Ideal for anyone studying for R.A.E. exams, etc. Only 90p, p.p. 10p.
THE SCATTERING AND DIFFRACTION OF WAVES.

THE SCATTERING AND DIFFRACTION OF WAVES. A goldmine of information for the experimenter, amateur and scientist. Profusely illustrated. Published by Oxford University Press. Price £1.60 post free.

HANDBOOK OF SATELLITES AND SPACE VEHICLES. A comprehensive working handbook that provides important data both tabular and graphical enabling space scientists, technicians and engineers to acquire a greater working knowledge of satellite and space vehicle design, launching, orbiting, etc. Includes a detailed coverage of COMMUNICA TIONS IN SPACE. An imposing book of 457 pages. Published at £8.20 but available at the trade price of £6.50, post free.

DEPT S.W GERALD MYERS 18 SHAFTESBURY STREET, LEEDS LS12 3BT, YORKS.

Personal callers welcome.

OFFERING: FT-101 and FT-2F with xtals for 7 channels, both units in original packing and in excellent condition. Will sell for first reasonable offers?—Ayres, G3UNP, 76 Derby Road, Watford,

WANTED: CV-253/ALR convertor. Please state price and condition.-Laverty, 231 Connaught Road, Luton, Beds, LU4 8ET.

WANTED: Codar A.T.5 transmitter and PSU.— Hocking, 2 Boxgrove Road, Guildford, Surrey. (Tel: 01-589 5111, extn. 1777, office hours).

WANTED: Spares for R.390A/URR and R.217/TRC receivers, sub units, etc., in any condition.— Laskaris, 4 Alpine Copse, Woodlands Road, Bromley, Kent. (Tel: 01-467 0162, after 7.0 p.m.).

WANTED: Prop pitch motor. Top price paid for unmodified machine. (Ireland).—Box No. 5147, Short Wave Magazine Ltd., 55 Victoria Street, London SW1H-0HF.

FOR SALE: GR-289 Mk. II, 12-volt operation, fair condition, £20. Also GR-289 Mk. III, 24-volt, excellent condition, £40 or near offer.—Elsworthy, G4AYG, QTHR.

WANTED: Creed Type 7E teleprinter with PSU's w and preferably including tools and manual. Must be in good working order.—Shewan, G3UZB, 30 Greenlands Road, Redcar, Tees-side, TS10 2DG.

SALE: Eddystone EC-10 Mk. II receiver with aerial, new condition and only used once, price £70.—Mountford, Low Habberley, Kidderminster (4484), Worcs.

WANTED: BC-454, for 3.0 to 6.0 MHz. Also a Muirhead dial.—Williams, G3RSJ, QTHR, or ring Pakenham (Suffolk) 30675.

OFFERING: ICOM IC-21 two-metre Transceiver, including VFO and four extra crystals, in as-new condition, listed approx. £190, offers around £130 with guarantee.—Ring Nigel, Stratford-on-Avon 4418, day time.

SALE: Eddystone EA-12 receiver, with matching speaker and the handbook, £140.—Sharman, G8DYF, 39 Kechill Gardens, Hayes, Bromley, Kent.

COR SALE: Trio receiver 9R-59DS with VR tube. operating and servicing manuals, 50 hours' use only, as new in original packing, £39-50. New Valves: In B9G, B9A, B8B, B7G and 10 fittings, also meters, s.a.e. for lists. BPL signal generator, 100 kHz to 30 MHz in six bands, £5. Following for Callers Only: Two-metre 6-element Yagi complete with rotator and remote control unit, £5. PSU giving 350v. 200 mA, and 4/5/6·3/12·6 volts, £5. Unstabilised PSU, £5. Printed circuit stab. PSU, £50-350v. 100 mA, £5. Also capacitors, transformers, chokes, speakers and lots of other items going cheap.—Mealor, 8 Fir Grove, off Melling Road, Liverpool, L9 OLJ. (Tel: 051-525 9103). operating and servicing manuals, 50 hours' use

WANTED: Compact single-band low powered CW transceiver for 10 or 15 metres. (London area).

—Box No. 5150, Short Wave Magazine, Ltd., 55
Victoria Street, London, SW1H-0HF.

JULY Issue Short Wave Magazine due out on Friday, June 29. Single copies at 30p post free can be supplied to orders reaching us by Wednesday 27th, for despatch on Thursday 28th, the day before publication. These copies go out flat in an envelope, first-class posting. Limited supply only. Orders with remittance to:— Circulation Dept., Short Wave Magazine, Ltd., 55 Victoria Street, London, SW1H-0HF.

SALE: Eddystone 770R receiver, £60. Pye Vanguard SALE: Eddystone 770R receiver, £60. Pye Vanguard AM25B in good condition, working on 145 MHz, £25. T.W. Twomobile, tunable IF 4-6 MHz, £16. Sentinel two-metre converter, IF 4-6 MHz, £10. G8AEV two-metre converter, £6. JXK 2m. converter, not working, £3. Crystals two-metre: 8013, 8025, 8027, 8030, 8073 (FT-243), £1 each; HC/6U 48.120 MHz, £1.50. WANTED: FT-2F, Liner-2.—Perrin, G4AFY, QTHR, Tel: Kidderminster 61752.

EXCHANGE: Codar CR-70A receiver together with Codar PR-30 preselector FOR FR-50B receiver, with cash adjustment. (Essex).—Box No. 5149, Short Wave Magazine, Ltd., 55 Victoria Street, London, SW1H-0HF.

SELLING: CC/TV monitor, 21-in. 625-line, £10. Pye SELLING: CC/TV monitor, 21-in. 625-line, £10. Pye valve SPG, £8. Waveform monitor, £3. Test signal generator, £3. Pye VDA, £3. Window generator, £3. Vidicon yoke, £1·50. B.47 Tx/Rx, £9. Three-phase inverter, 115v. 400 Hz, 600 VA, £15. Exponential horn speaker, £9. WANTED: CCU for E.M.I. Type 207 camera.—Ring Summers, G8GQS, Caincharaugh 2040 (Linea) Gainsborough 3940 (Lines.).

FOR SALE: Eddystone EC-10 Mk. II receiver. mint condition, £50.—Ring Crayden, West Drayton 44759 (Middlesex).

SELLING: Eddystone 888A receiver with Eddystone S-meter, £45. Also Heathkit 10-18U oscilloscope, as new, £30. Buyers collect.—Grigg, G3PRX, 72 Elmstone Road, Rainham, Kent.

WANTED: Oscilloscope Type TS-34/AP, with handbook. SELLING: Home-built PCR.3 type Rx with RF gain, noise limiter and S-meter, £13.—Walker, 63 Harbridge Avenue, Roehampton, London, SW15

SELLING: R.C.A. AR88D receiver, in very good condition, with S-meter, £45. Pye Ranger Tx, transistor modulator and PSU, working on two metres, £8.—Bleaney, GW3VPL, 102 Commercial Road, Taibach, Port Talbot (5459), Glam., South Wales.

EXCHANGE or SALE: Trio JR-500SE at £45, or would exchange for Eddystone EC-10 Mk. II or Trio JR-310, with cash adjustment.—Holland, 4 Gilbert Road, Malvern, Worcs.

FOR SALE: K.W. Atlanta Transceiver, with matching VFO and PSU, in mint condition and less than a month old. Would prefer buyer to examine and test. Present retail price (including VAT) £230 but would sell for around £175. Genuine reason for sale.—Ring Best, G3HGD, Queensbury 88 2542 (office hours) or High Flatts 502 evenings, weekends. (Yorkshire) ends. (Yorkshire).

MORSE MADE EASY

FACT NOT FICTION. If you start RIGHT you will be reading amateur and commercial Morse within a month. (Normal progress to be expected.)

Using scientifically prepared 3-speed records you automatically learn to recognise the code RHYTHM without translating. You can't help it, it's as easy as learning a tune. 18-W.P.M. in 4 weeks guaranteed. For Complete Course 3 Records & Books send £4.50 (programmer) (pro

DERWENT RADIO

5 COLUMBUS RAVINE, Showroom open T MEMBER OF THE AMATE PLEASE ADD VAT TO A	SCARB	OROUGH.	Tel.	SÇA	65996
Showroom open I	UESDAY/	O RETAILERS	ASSOCI	ATIC	N
PLEASE ADD VAT TO	LL PRI	CES EXCEPT	PUBLI	CAT	IONS
KW103 swr/power £	12-50	G Whin 160 R	ngar		£7.50
KW 103 swr/power £2 KW 2000E and A.C. p.s.u. £2	65-00	G Whip base r	nount		£1 · 45
KW Atlanta and p.s.u £2	40.00	G Whip LF coil Lafayette HA Lafayette HA	600	• • • •	€50.00
KW 202 receiver £1 KW 204 transmitter £1	60.00	Lafayette HA	800		£57.00
		Codar I2/RC c	ti. unit		£2.50
KW 107 AE match unit & KW EZ match	16·50	Codar Multiba	and 6	•••	£11.50
KW AE switch	£4.25	Wight traps st Wight traps hi	DOWER		£3.75
KW Balun	£1.95				
KW Atlanta VFO	37.00	Shure 444 Acos Mic 45 "J" Beam Hal Boom mic cry Boom mic cer 4 digit impuls	•••	• • •	£13.25
Yasu FR400Dy	75.00	"I" Ream Hal	···	•••	£1.00
Yaesu FL50B	75.00	Boom mic cry	stal		£4.60
Yaesu FL400 £	65-00	Boom mic cer	amic		£4.95
Yaesu FT 200 and p.s.u. £ Yaesu FT 101 £ Yaesu FT401 £ Unica URIA Rx Transisor Rx. with 2M TEI5 GDO	90.00	4 digit impuls	e cour	iter	10p
Yaesu FT401 £	65-00	50 resistors			16p
Unica URIA Rx	25.00	14/16 DIL sock	tets		15p
Unica UNR30 Rx I	14.75	20 disc ceramic	cs		15p
TEIS GDO	12.50	10 ceramic car	acitor	c	100
TEIS GDO	£4-20	10 Crystais our 50 resistors 14/16 DIL sock 20 disc ceramic Eagle remote 10 ceramic cap 10 silver mica Amphenol PL:	caps		iöp
Double meter swr	£7.75	Amphenol PL	259 PT	FE	30p
Type 500 test meter	£4.00	Amphenol SO	239 PT	FE	30p
Mini test meter	£2.20	Amphenol red	ucer		8p
Sentinel 2m. converter	13.75	10 0 · I Mfd cap	s 400 v.	···.	15p
Mini test meter Sentinel 2m. converter & Sentinel 4m. converter & Sentinel 70cm. converter &	13.75	Double sided o	opper	clad	,7p
Sentinel 2m. pre-amp	£6.50	BC107, 108, 109			100
		250 ohm carbo	n pots		25p
2 way intercom	£1-45 £2-10 £1-00	10 ceramic cap 10 silver mica Amphenol PC Amphenol SO Amphenol so Amphenol red 10 0-1 Mfd cap Double sided c 2 N 3819, BC 107, 108, 105 250 ohm carbo 10 QSL strips (RCA 3N 141 6146 1TT All RSGB put RSGB Callbool	120 car	ds)	25p
AR22R 4	25.00	RCA 3N 140 M	osiet	•••	85p
3/6/7·5/9v. D.C. p.s.u	£4.00	6146 ITT			£1.80
2,000 ohm headset C60 cassettes 0–20v. D.C. p.s.u. I A stab. £	90p 30p 10·75	All RSGB pub	licatio	ns st	ocked.
0-20v D C p su lA stab &	30p	All RSGB pub RSGB Callbool Dosemeter 10pfd variable 20pfd 65pfd 100pfd 25pfd double b 30pfd double b 50pfd split stat	k, post	free	65p
3" speaker 8 ohm mixed relays 6 BA bolts pack 8 BA nuts 9 BC 2010 August 1	350	10pfd variable			15p
3" speaker 8 ohm	40p	20pfd			15p
5 mixed relays	50p	65pfd	• • •	• • •	15p
6 BA nuts	10p	25pfd double b	earing	• • • •	20p
Pack 20 ICs with data	£1.00	30pfd double b	earing		20p
Trio JR310 Rx £	75-00	50pfd split stat	or		17p
Trio 9R59DE	49.00	Anfd 2 gang	• • • •	• • • •	30p 30p
Trio SP 5D speaker	£4.50	125pfd 2 gang l	arge		60p
o mixed relays 6 BA botts pack 6 BA nuts 6 Trio JR310 Rx £ Trio SPS99 £ Trio SPS9DE £ Trio SP 5D speaker Trio TX 599 transmitter £1 RCA IC manual RCA Hobbies manual RCA Valve manual RCA Valve manual RCA COS/MOS	60.00	50pfd split stat 25pfd 2 gang 60pfd 2 gang 125pfd 2 gang 1 500pfd 2 gang 1 4.5pfd present	arge		60p
RCA Hobbies manual	76p 76p	4-5pfd pre-set 10pfd pre-set 3-20pfd pre-set 10-40pfd pre-se 10-120pfd pre-se	•••	•••	4p 5p
RCA Valve manual	98p	3-20pfd pre-set	• • • •		4p
RCA Valve manual RCA COS/MOS G Whip tribander £ G Whip 160/80m	98p	10-40pfd pre-se	t		2р
G Whip tribander £	10·50 £9·00	10-120pfd pre-s	et		2p
Second-hand equipment:	40.00	Trio TS150 and	i p.s.u.	£	155.00
KW Vicerov IV £	75-00	Trio JR500SE	•••		£44.00
KW2000A and p.s.u. £1 KW Viceroy IV £ KW 2000A /B D.C. p.s.u. £ Sommerkamp FL200B £	30.00	Trio JR310			£60-00
Sommerkamp FL200B £	85-00	Codar CR70A			£22.00
BC221	18-00	Viceroy III	• • •	•••	£2.00
DF receiver 61044 £ BC221 £ Heath 5" scope £	40.00	Unica URIA	•••		£20.00
Storno hi band tx/rx	£8·00	Pye hiband ra	nger		£8.00
Storno hi band tx/rx RCA AR88D £ KW Pepmeter £	50 · 30	Trio TS!50 and Trio 9R59DS Trio JR500SE Trio JR310 Codar CR70A Codar 12/RC Viceroy III Unica URIA Pye hiband ra Pye lowband F	М гал	ger	£8.00
A E					

A good chance to stock up with top grade disc ceramic capacitors.

Most values 2-2 pfd to -1 mfd, send 10p stamp for full lists and samples.

50p for stock parcel (post 6p).

We are looking for good condition modern transmitters and receivers etc. and will pay cash or give good trade in prices. Please let us have details with sa.e. for offer.

PLEASE ADD EXTRA FOR CARRIAGE. S.A.E. FOR LISTS

MAIL ORDER TO

28 HILLCREST AVENUE, SCARBOROUGH, YO12 6RQ

(Telephone 63982)

RADIO COMMUNICATION HANDBOOK

Fourth Edition of the Original RSGB "Amateur Radio Handbook"

Price £4.10

(inclusive of post and packing) Available from stock

Order from

PUBLICATIONS DEPT. SHORT WAVE MAGAZINE LTD. 55 VICTORIA STREET, LONDON, SWIH OHF TRANSCEIVERS. Due to warehouse clearance we have for disposal, few only Transceivers No. 62 Mk. 2, made by Pye for the Navy and Army. Using a total of II valves, I RF and 2 I.F. stages, A.V.C., BFO, covering 1.5 Mc/s. to 10 Mc/s.



(approx. 200 to 30 metres) in two switched bands. Can be used on RT or CW M.O. or Crystal. A very good internal ATU made of a rotating silver wire coil, tunable over the complete range, suitable for aerials 4ft. to 100ft., internal P.U. for 12 volt D.C. A meter is fitted for checking voltages A.V.C., etc. Housed in a metal waterproof case, approx. size 18" x 10½" x 12½". Supplied in as new condition, being either re-built by Army Signals or store-soiled new set. In cartons two spare valves, circuit, price £17.50, carriage £2. Suitable hand telephone with spring coil plus transmitter switch in handle. Modern, £1.50.

EDDYSTONE COMMUNICATIONS RECEIVER 730/4, just

released, BFO, AF Filter, Crystal Phasing, Variable switched Selectivity, Crystal Calibrator etc, 15 valves, A.C. Mains operated, Range 30 mc/s to 480 kc/s over 5 Bands. Price as received from Ministry, complete in good condition £47.50, or checked and tested £55 carr £2.50.

10% VAT. S.A.E. all enquiries. Terms, Cash or Uncrossed P.O. as same will be returned if out of stock.

424 BRADFORD ROAD. BATLEY, YORKS. Phone: BATLEY 7732

THE AMATEUR RADIO SHOP G4MH

13 CHAPEL HILL, HUDDERSFIELD,

Telephone: 20774

(MEMBER OF THE AMATEUR RADIO RETAILERS ASSOCIATION)

Agents for Eddystone, Yaesu, KW, Trio, J Beam, Shure, Tavasu Mobile, S.S.M. Converters Barclay Card, Access, etc.

Please ring for information on all new equipment, we have quite a lot on stock and demonstration facilities are available.

Second-hand: Due to Rallys (see you at Elvasten Castle, and A.R.M.S.) stocks of gear are changing fast, we have usually a good selection and offer money back guarantees.


2 Metres: Our 4MH 2 metre Tx and Modulator is now available again after hold up's due to shortage of components. S.a.e. for details. 2 metre 8 MHz xtals in stock at 90p inc. VAT and post are as follows: -800!, 8002, 8006, 8008, 8013, 8021, 8029, 8036, 8041, 8046, 8047, 8058, 8064, 8071, 8078, 8080, 8090, 9092, 8106, 8108. All are New 10XJ (will fit into wander sockets.)

Morse Practice Oscillator with L/S and battery. Fully wired, £1 inc. VAT. Morse Key, 75p inc. VAT. Both post paid.

Odds and Ends: SWR Ind TTC, £8.50; Shure Mics.: 444T, £17.50; 444, £15; 201, £6; 401, £7; TTC Hand Mic., £3.90.

Components: 5-pin din plugs, 8p each, 80p doz., £6 100; 3-pin din plugs, 7p each, 70p doz., £5 100; 500mA 750 piv recs. 5p each, 50p doz. UHF plugs PL259, 30p each. 2 pin din L/S plugs 5p each, 50p doz., £4 100. All post paid.

WANTED ALL TYPES OF GEAR S.A.E. for any gen. CLOSED TUESDAYS, LATE NIGHT THURSDAYS 73 G4MH, G3NEW



VISIT LONDON'S LIGHTHOUSE

our lighthouse keeper wants to meet vou!

Jim Roche has been Imhofs Eddystone lighthouse keeper for a good few years now - so who better than he to quide you into the right channel. for an Eddystone communications receiver:



Model 1001 - generalpurpose receiver with reception facilities for CW, MCW, AM and SSB Provision for crystal control on 10 channels.

EC10 Mk II still 'Top of the Pops' in the modest price range of communication receivers. Embodies features usually only found in the more expensive designs.

IMHOFS



112-116 New Oxford Street London WC1A 1HJ telephone 01-636 7878

G. W. M. RADIO LTD.

All prices include V.A.T. and post/carriage. TEST EQUIPMENT. All standard mains

TEST EQUIPMENT. All standard mains
OSCILLOSCOPES. CT436 (Military version of Solatron CD1014)
D.C. to 6 mc/s., 10mV per cm. sensitivity. Double beam, £55. Solatron
5235 /2 (CT386A) D.C. to 10 mc/s, sensitivity 1mV per cm., £44. Miniature CT52. D.C. to 1 mc/s. restricted time base, 10 c/s. to 40 kc/s, very useful, £22. Hartley 13A double beam, D.C. to 5·5 mc/s. with very useful, £22. Hartley 13A double beam, D.C. to 5·5 mc/s. with very useful, £22. Hartley 13A double beam, D.C. to 5·5 mc/s. with very useful, £22. Hartley 13A double beam, D.C. to 5·5 mc/s. with very large 15 beam of 100 v. D.C. 100 mV to 150 v. A.C. £22.
Wattmeter absorption AF No. 1. 200 Micro-watts to 6 watts at impedances of 2·5 ohms to 20K, £11. Voltmeter valve No. 3 (TF958) 50 mV to 100 v. D.C. 100 mV to 150 v. A.C. £22.
BC221 Frequency Meters, complete charts and A.C. supply, £18·60 or less pack, £16·40. H.C.D. Research 5 mc/s. crystal standard. Complete unit for 24v. D.C. supply, temperature controlled and very accurate, £11. Crystal calibrators No. 10 made for Army 62 set, £2-70. Calibrators Frequency CT432, 12° x 6° x 7° 1. 100 kc/s., i mc/s. and 10 mc/s. outputs from integral crystals. Provision for external crystals in the range 100 kc/s., to 10 mc/s. 4 front panel bases suit most types. RF sources may be fed in and calibrated by beating against desired crystal. Audio output to headphone socket. In Ministry packing and as new, £14, a few used but good, £10. Two Burndept co-ax plugs on lead to fit, 65p.

POCKET DOSIMETERS. 12 Dosimeters and one hand operated charger, £3.

RECEIVERS TCS. 1.5 to 12 mc/s. Power needed 12v. A.C. or D.C. and 220v. D.C., clean untested condition, £10-35.

TRANSMITTER P.A. UNITS, STC T4188. Tunes 2-8 to 18 mc/s., manual or 28v, motor driven. 13" x 8" x 8". Pair CV518 (4x150) 28v. blower cooled. Bases are NOT U.H.F. type. Ideal basis for linear amplifier construction, £8-75.

construction, £8-75. PLESSEY PTR[6]. 24v. 6 channel remote Transmitter/Receiver 116–132 mc/s. QV04–7 output, $6'' \times 8'' \times 11''$ weight 16 lbs. Good clean condition and complete with circuit and details of suggested 2 metre conversion and heater modification on 12v., £8-75. Retrieved to the conversion of the conver

14". No details, £1-10.

REED RELAYS for G3FCW keyer and many other applications where a 5v. operated 4 normally off reed relay is required. 200 ohm coil, 16p each (plus 10p post for any number). Reed inserts 1-88" long (body 1-1") dia. 0-14". Gold clad contacts switch up to 500 ma at up to 250v. D.C. Normally open, 69p per dozen, £4-12 per 100, £30-25 per 1000, £275 per 10,000.

All Receivers and Test Equipment are in working order at time of dispatch. Carriage charges included are far England and Wales only. Telephone 34897

Terms: Cash with order Early closing Wednesday

40-42 PORTLAND ROAD, WORTHING, SUSSEX

G3EKX S.S.B. PRODUCTS G3EKX

EDDYSTONE ECI0. Mk. II £86-00 EDDYSTONE 924. Power packs £7-75 TRIO TRANSCEIVER. TS510 /PS510. New £180-00
TRIO VFO 5 (TS500) £21.00
PILOT (Blue Peter) Trawlerband B.C. set £12-50
FURZEHILL V.T.V.M. RF Probe. Mains I/P £8-50
COLLINS TX. TCS12. Less P.S £8.00
VICEROY MK 3A. TX + Power Unit £55.00
PYE FTC 145 Rx. 4.Ch. 156-174 MHz. As New £32-00
Carriage extra please
- SPECIALLY MATCHED VALVES - FOR LONGER LIFE
PAIR MATCHED 6HF5's R.C.A (20p) £5.50
PAIR MATCHED 6146 R.C.A (20p) £5.00
PAIR MATCHED 6146B R.C.A (20p) £6.20
CRYSTALS. New metal cased types. Mixed freq's from 201 kHz to 110 MHz. Please clearly state requirements and alternatives. Essential at s.a.e. is enclosed for reply. From (5p) ea. 60p
10·230, 11·155, 1·450, 2·5, 10·245, 24 MHz. Spon On (5p) ea. 75p
SCARAB. S.S.B. $T_{x \frac{1}{2}}$ lattice Filters. Plus matching carrier xtal. (HC6/U xtal) all parts, instructions $+$ 3 band Tx-Circuit Hundreds in use ea £8-99
MORSE KEYS. Heavy brass. On wood base Type C/1056A, back contacts. Large terminals. Unused, boxed (30p) ea. £1-20
SUPERB R.C.A. ROTARY RELAYS. 12v. D.C. input (hold in coil). Ideal for aerial switching 160m. to 2m. Changeover contacts. (3 sets). Only (24p) ea. 60p
1 FRANCES STREET, TRURO

CORNWALL Tel. DEVORAN 862575

THE SENATOR CRYSTAL BANK

G3UGY

Phone 01-769 1639

CRYSTALS FROM STOCK AT KEEN PRICES

SENATOR CRYSTALS: the first place to contact when you need good crystals guickly.

Here are just a few of the popular frequencies actually in STOCK now:

MHz

MHz

AND TO SERVE ADDRESS HOUSE AND ADDRESS

100 in HC13/U £2-50 28-045 in HC25/U £1-6 454 in HC6/U £1-75 28-500 in HC25/U £1-6 455 in HC6/U £1-75 30-000 in HC6/U £1-6 456 in HC6/U £1-75 32-500 in HC18/U £1-6
455 in HC6/U £1.75 30:000 in HC6/U £1.6
500 in HC6/U £1.75 34.000 in HC18/U £1.6
34·500 in HC18/U £1•6
MHz 35:000 in HC18/U £1.7
1.000 in HC6/U £1.75 35.500 in HC18/U £1.7.
2:000 in HC6/U £1:60 38:666 in HC18/U* £1:3
3.500 in HC6/U £1.75 40.000 in HC18/U £1.6
5-000 in HC25/U* £1-60 42-000 in HC18/U £1-6
7.000 in HC6/U £1.50 70.000 in HC18/U* £2.0
9-000 in HC6/U £1-50 71 000 in HC18/U £2-0
10-000 in HC6/U £1-50 72-425 in HC 8/U £1-7
10-245 in HC25/U £1-60 72-500 in HC25/U £1-7
11:000 in HC6/U £1-50 72:525 in HC18/U £1-7
24-500 in HCI8/U £1-60 96-000 in HCI8/U £2-0
26-500 in HC18/U* £1-60 116-000 in HC18/U £2-8

* = Also in HC6/U

And here's our STOCK range of BRAND NEW HC6/U 8 MHz for 2M: 8:002 8:007 8:012 8:018 8:021 8:026 8:021 8:041 8:043 8:047 8:048 8:0555 8:058 8:061 8:070 8:081 8:092 8:100 8:104 8:107

All at £1-25 each, post free,

8.0555 MHz in HC6/U for TX × 18 = 145.000 MHz 2M Mobile £1.25
44.7666 MHz in HC6/U for RX × 3 + 10.7 MHz
= 145.000 MHz 2M Mobile £1.80
8.100 MHz in HC6/U for TX × 18 = 145.800 MHz for RAEN £1.25
45.0333 MHz in HC6/U for RX × 3 + 10.7 MHz
= 145.800 MHz for RAEN £1.80
12.975 MHz in HC6/U for RX × 12 — 10.7 MHz
= 145.000 MHz 2M Mobile £1.60
11.1916 MHz in HC6/U for RX × 12 + 10.7 MHz
= 145.000 MHz 2M Mobile £1.60
12.0833 MHz in HC6/U for TX × 12 = 145.000 MHz 2M Mobile £1.60

8-7825 MHz in HC6/U for TX x 8 = 70-260 MHz 4M Mobile £1-60

29:780 MHz in HC6/U for RX × 2 + 10.7 MHz
6:74666 MHz in HC6/U for RX × 12 - 10.7 MHz
= 70:260 MHz 4M Mobile £1-65
11:710 MHz in HC6/U for TX × 6 = 70:260 MHz 4M Mobile £1-60

NEW FREQUENCIES FOR POPULAR CHANNELS:

44-593333 MHz in HC6/U for RX × 3 + 10-7 MHz 45-016667 MHz in HC6/U for RX × 3 + 10-7 MHz 45-016667 MHz in HC6/U for RX × 3 + 10-7 MHz 145-750 MHzRepeater Out£1-80 8-063888 MHz in HC6/U for TX × 36 = 145-150 MHzRepeater In £1-65 4-031944 MHz in HC6/U for TX × 36 = 145-1600 Mbobile £1-65 4-013333 MHz in HC6/U for TX × 36 = 144-480 MHzF.M.Channel £1-65

NEW FREQUENCIES now available : 1.6202 MHz and 1.6184 MHz in HC6/U (spacing 1.8 kHz) at £1.80 each 33 6666 MHz in HC6/U £1-60 ... 43-333 MHz in HC18/U £1.70 43:333 MHz in HC18/U ... 46:666 MHz in HC18/U ... 47:3333 MHz in HC18/U ... 48:3333 MHz in HC18/U ... 58:000 MHz in HC18/U ... €1.70 £1.70 £1.70 £1.70 10.866667 MHz in HC6/U £1.70 9-975 MHz in HC6/U £1.70

Prices for specially manufactured SENATOR Crystals are as follows (made to Ministry of Defence Standards):

50149-9	kHz in HCI3/U			•			£4-60
150-499	kHz in HC6/U						£3-85
450500	kHz in HC6/U						£3 · 50
501-999	kHz in HC1/U						€4.50
	MHz in HC6/U						£3·20
	MHz in HC6/U					•••	
1 70 20 00	MULE IN HC6/U	10/0 6	25/0	over 5	MHZ)	•••	£2.00
	MHz in HC6/U ;				• • • •	• • • •	£2·25
	MHz in HC6/U;					•••	£2·50
0·00 —II4·00	MHz in HC6/U;	HC18	/U ; H	C25/U	• • •		£3.00
	MHz in HC6/U;				• • • •		£7.00
	MHz in HC6/U;						£8·75
6·00 —200·00	MHz in HC6/U	HCIR	/II • HC	~25/11			412.00

ANNUAL VACATION CLOSURE: JUNE 30 THRU JULY 30. NO DESPATCHES.

11

V.A.T. ADD 10% TO ALL PRICES.

Mail Order SENATOR CRYSTALS Dept. S.W., 36 Valleyfield Road, SW16 2HR

ANTEC

MOBILE ANTENNAS

S.A.E. for catalogue

ANTEC

74 Upper Sherbourne Road, Basingstoke Tel. Basingstoke 27527 HOLT FARM, BISHOPSTOKE, HAMPSHIRE

FOX & SONS are instructed to sell by AUCTION ON WEDNESDAY 13th JUNE, 1973 at 10.30 a.m.

The Excellent Rodio Equipment, including—Heathkit SB400 Transmitter, SB 300 Receivers, SB 200 Linear Amplifier, SB 301 Receiver, SB 600 Speaker, SB 610 Analyser, 0-12v. Laboratory Oscilloscope, A KW-2000A Transceiver. Calrad DM 21 Microphone, Mobile Headphones and Microphone Set, A Cor Rotor, JB 33 Juniors Triband Beam Aerial, A Frequency Meter, Triplet Model 1632 Signal Generator, High and Low Pass Filters, Loudspeakers, Dummy Load, No. 8 Avometer, AN/UPM2 Cavity Frequency Meter, Universal Wavemeter RSO2, etc.

ON VIEW—Monday and Tuesday 11th and 12th June. 10,00 — 4.00

Catalogues 13p from the Auctioneers :--

FOX & SONS
30/34 LONDON ROAD, SOUTHAMPTON. Tel: 25155



"LISTEN TO THE WORLD WITH EDDYSTONE"

Your local Eddystone dealer

IS:
CHESHIRE
The Transistor Centre
(Wimslow) Ltd
Green Lane
Wimslow 24766
CORNWALL
R. V. Heming Ltd
(Peter Heming G3WBW)
Cliff Road, Newquay
Newquay 2191
S.S. B. Products
(Norman Birkett G3EKX)
I Frances Street
Truro
Devoran 862575

IRELAND John F. MacMahon 10, Church Street, Enniskillen Co. Fermanagh, N. Ireland Enniskillen 2955

LANCASHIRE
Holdings Photo Audio Centre
Mincing Lane - Darwen Street,
Blackburn BB2 2AF
Tel. 59595

Stephen-James Ltd
70 Priory Road, Anfield
Liverpool L4 2RZ
051-263 7829
North West Electrics
769 Stockport Road
Levenshulme, Manchester 19
061-224 4911
Croftfilm Ltd
46 Friargate Preston PRI-2AT
Preston 55244
LEICESTERSHIRE
A. K. Davey Ltd
New Street, Hinckley
Hinckley 2173 and 4288
LONDON
imhols (Retail) Ltd
112-116 New Oxford Street
W.C.1
01-636 7878
R. T. & I. Electronics Ltd
Ashville Old Hall
Ashville Road Leytonstone, E.11
01-539 4986
Radio Shack Ltd
188 Broadhurst Gardens
London, N.W.6
01-624 7174
NORTHUMBERLAND
Aitken Bros. & Company
35 High Bridge
Newcastle upon Tyne NEI 1EW
Newcastle upon Tyne NEI 1EW
Newcastle upon Tyne 26729

WALES
Holt High Fidelity
Picton Arcade, Swansea
Swansea 53254
Holt High Fidelity
8 Portland Street, Swansea
Swansea 41032

WARWICKS HIRE Chas. H. Young Ltd 170/172 Corporation Street Birmingham 4 021-236 1635

ENSIGN ELECTRONICS

Speakers: $8\Omega 2\frac{1}{2}$ " 35p, $40\Omega 2$ " 35p, 759	2 2	″35p
Headphones with Mic. New and boxed		£I.00
Set of spare valves for 62 Set New	1	£1 · 35
New Eagle 0-300 volt D.C. Meters, 3" square		£I·ÌO
AR88 SPARES: Crystal Load Coils, 25p; Wavetraps		40p
Mew Marked 2N3055 Transistors		35p
100 Missad Little Contilling Projector		35p
	• • • •	
4" 8 Section Telescopic aerials	• • •	35p
67' wire aerials. Marked every foot	• • •	60p
Aircraft Match Meters	• • •	70p
Slide Switches 4 for	• • •	30p
10\frac{1}{a}" Revox Tape Spools		40p
Min. Silicon Bridge Rectifiers. 50 volt 1 amp		25 p
IN4005's 600 volt P.I.V. amp 12p each, 12 f	or	£1 · 30
Valves: E180CC 20p, Ruggedised E.F.91's		20p
CAPACITOR OFFER: 100 mfd 12 volt, 5p; 33 mfd 16 v	olt	-
5p; 0.05 mfd, 0.02 mfd, 0.002 mfd, 50 volts discs, 12 for 15		
50 for 50p .	Ε,	
'Min' 'Battery Level' Meters. 0-600 M.A.F.S.D		50p
25 Mixed Capacitors		30p
A 12		50p
6 ' 4 - 11 6 4 - 44 - 71 - 11 11 11 11 11 11 11 11 11 11 11 11	• • •	
	•••	_55p
Lightweight Headphones—New and Boxed		£1.00
Trimmers: Air Spaced 0-25 pf, 12p 0 0-5-5 pf screwdrive	31S	
type, 8p.		
Valve Bases, B7G, B9A, Octal		each
All Prices include Postage and Packing, Minimum C	rde	•r 30n

SPECIAL OFFER. Ferric Chloride Powder for printed circuit etching. Full instructions. I lb. bag, 40p; 3 bags, £1

Our shop at the address below is now open on Saturdays from 10.00 a.m. to 5.00 p.m. We have in stock a couple of good as new 7B teleprinters for callers + our usual range. Good used communications equipment required for cash. We shall be attending most mobile rallies this year.

Manufacturers surplus equipment and components required for cash.

30 HIGH STREET, QUORN, NR. LOUGHBOROUGH, LEICS.

TVH-LUHF TUNING VARACTORS untested, 6 for 25p.
LIMITING I.F. AMPLIFIER—F.M. DETECTOR PLUS
AUDIO DRIVER untested similar to TBA750 with data. 4 for
60p.
PL504 CERAMIC VALVE BASES at 5p ea.
-05 uf 500v. w. DISC CERAMICS at 15p doz.
PRINTED CIRCUIT ·1 uf 100v.w. MINIATURE CONDENSERS, 15p doz.
1000 PIV I amp SILICON DIODES at 10p each.
COMMUNICATION SERIES OF I.C's untested consisting of
1 x R.F., 3 x I.F., 2 x VOGAD, 2 x AGC, 1 x Mike Amp, 2 x Double
Balanced Modulators, 1 x Mixer. The 12 I.C's for £2·75. Separate
I.C's, 25p each.
50 PIV I amp SILICON BRIDGES at 25p ea.
SPECIAL EX-EQUIPMENT S.C.R's 400 PIV 5 amp. 3 for
50p, 7 for £1.
GENERAL PURPOSE SILICON ALLOY PNP TRANSISTORS. 100 for 50p.
FET's, 2N 3819 at 30p each, 4 for £1, 2N 3824 at 20p ea., BFW,
10 at 25p ea., 5 for £1, BFW II at 25p ea., 2N 5245 (TIS 88) at
40p ea.
F.M. I.C. Similar to TAA 570 untested with data, 5 for 50p.
600 MHz MADT PNP TRANSISTORS type MSD39 unmarked,
5p ea., 40p doz.
100 unmarked GOOD SILICON ALLOY PNP TRANSISTORS at 50p.
100 PIV 10 amp SILICON BRIDGES at 75p ea.
400 PIV 1 amp S.C.R's at 30p ea., 4 for £1.
2N 3055 TRANSISTORS SIMILAR TO BEY 51 at 10p ea., 3 for 25p
TRANSISTORS SIMILAR TO BEY 51 at 10p ea., 3 for 25p
TRANSISTORS SIMILAR TO BEY 88 at 10p ea., 40p doz.
TRANSISTORS SIMILAR TO BEY 88 at 10p ea., 3 for 25p
TRANSISTORS SIMILAR TO BEY 88 at 10p ea., 3 for 25p
TRANSISTORS SIMILAR TO BEY 88 at 10p ea., 3 for 25p
TRANSISTORS SIMILAR TO BEY 88 at 10p ea., 3 for 25p
TRANSISTORS SIMILAR TO BEY 89 at 10p ea., 3 for 25p
TRANSISTORS SIMILAR TO BEY 89 at 10p ea., 3 for 25p
TRANSISTORS SIMILAR TO BEY 89 at 10p ea., 3 for 25p
TRANSISTORS SIMILAR TO BEY 89 at 10p ea., 3 for 25p
TRANSISTORS SIMILAR TO BEY 89 at 10p ea., 3 for 25p
TRANSISTORS SIMILAR TO BEY 89 at 10p ea., 3 for 25p
TRANSISTORS SIMILAR TO BEY 89 at 10p ea., 3 for 25p
TRANSISTORS SIMILAR TO BEY 89 at 10p ea., 3 for 25p
TRANSISTORS SIMILAR TO BEY 89 at 10p ea., 3 for 25p
TRANSISTORS SIMILAR TO BEY 89 at 10p ea., 3 for 25p
TRANSISTORS SIMILAR TO BEY 89 at 10p ea., 3 fo

10.7 MHz CERAMIC FILTERS. 25p each with data.

J. BIRKETT 25 THE STRAIT, LINCOLN, LN2 1JF. Telephone: 20767

SOLID-STATE RTTY CONVERTER-KEYER SRD-1

● COPIES 850/400/170 HZ SHIFTS

● BUILT-IN SINGLE AND DOUBLE CURRENT PSU

F.S. KEYER FOR TX (AND OPTIONAL AFSK)

Complete and ready-to-go for send-receive RTTY with TX, RX and teleprinter.

and teleprinter.

Advanced circuitry, 6 ICs, 25 semi-conductors. ● Input matches receiver outputs 3–8 or 500–600 ohms. ● 3-pole Butterworth input bandpass filter. ● Switched 850/400/170 Hz Amateur/Commercial shifts. ● 2-pole low-pass filter. ● Tuning meter. ● Monitor scope outputs. ● Mark Hold and Normal/Reverse shift switch. ● Built-in loop PSU—Instant switch-selection of single- or double-current printers. ● Narrow-shift CW identification. ● F.S. Keyer output for TX. ● Socket and circuitry already fitted for optional plug-in AFSKeyer module, 850/170 Hz. ● Manual. ● Two-tone pvc-coated case, 9 "w x 3¾" x 14"d. Weight: 7 lbs SRD—I. £54.45.

(Optional plug-in AFSK module, SRD1-AK, £6·32. SRD-1 complete with SRD1-AK, £60·50).

RTTY CONVERTER-KEYER Model TTU, £132. ST-5 PCBs and datasheets, £4-56. TOROIDS 88 mH, 82p per pair. ST-6 PCBs and datasheets, £12-92. ST-6 KIT complete less case, with datasheets, £68-75. SAMSON ETM-2b, £26-18. ETM-3b, £28-54. JUNKER Precision hand key, £10-72. BAUER keying lever, £4-18. SSB 90° AUDIO PHASE SHIFT NETWORKS, £3-24. PRINTSET Basi-kits.

ALL PRICES INCLUDE V.A.T

All goods post-paid U.K. Send stamp for Catalogue SP5.

SPACEMARK LTD.

THORNFIELD HOUSE, DELAMER ROAD, ALTRINCHAM, CHESHIRE.

(Tel. 061-928 8458)

G3LRB

G3MCN

STEPHENS - JAMES

70 PRIORY ROAD · LIVERPOOL · L4 2RZ

Telephone 051-263 7829

We can offer the most comprehensive range of amateur equipment in the country. Full guarantee on new equipment. Three months guarantee on our secondhand range, with money back guarantee. We purchase equipment for cash. Please state full details of the equipment and the price you require. Our secondhand range changes rapidly, but if you require any specific items let us know and we will inform you as soon as we have the item available. HP can be arranged on all orders over £35, this is subject to acceptance by the Finance Company. With a minimum of 10% deposit balance can be payable from 6 to 36 months. After sales service on all equipment. Equipment serviced and re-aligned whether you purchased it from us or not. A large S.A.E. will bring you full information on any equipment we stock.

· ·			
Yaesu/Sommerkamp Range	Sentinal	Test Equipment	Secondhand Equipment
FT101/FT277. New model £308-00	2 Metre Converters £15-12	Kuranishi Wattmeter £35-20	Yaesu FT200 Transceiver £170.00
FT200/250 Transceiver £209.00	4 Metre Converters £15.12	Hansen SWR Bridge £4-95	National NCX5 Transceiver £180.00
FT401 Transceiver £291-50	2 Metre Pre-Amps £7-15	Tech 15 G.D.O £13.75	Yaesu FT101 Transceiver £235.00
TS145 2m Transceiver £100-00	Z rietie rre-Amps E7-13		VAC Variable II To
IC20XT 2m Transceiver £110.00			KW Vespa Mk. II Trans-
	Copal		mitter £88.00
IC21XT 2m Transceiver £159.00	Model 222 £6.00	TMP436 Multimeters £7-64	Trio 9R59DE Receiver £40.00
FR400/FR500 Receiver £192.50	Model 227 £8-25	STI00 TR Multimeter £14-85	Trio 9R59DS Receiver £44.00
FL400/FL500 Transmitter £181-50	Model 601 Post 25p £14-00	TMK TW50 Multimeter £9-35	Trio TS500 VFO £16-00
Remote VFO's £46.20	110001 001 III 1031 25p 214 00	Sansei SWR Bridge £4-23	KW Atlanta VFO £25.00
Matching Speakers £12-10	Skywood CX30	Omega Noise Bridge TE701 £14.85	Codar CR70A Receiver £22.00
FL21000 Linear Amp £181-50		Omega Noise Bridge TE207 £21-45	KW Vanguard Transmitter £22-00
FR50B Receiver £71-50	Solid state Rx £28-50	Medco High Pass Filters £2.64	KW Viceroy Mk, 2 Trans-
FL50 Transmitter £82.50		Semi Auto. Bug Keys £4-95	mitter £50.00
FV50 VFO £30-80	Eddystone	Morse Oscillators £2.42	Eddystone 840C Receiver £55.00
FT75 Transceiver £126.50	ECIOMk2 Receiver £94-60	HZP Baluns £5.28	Eddystone 750 Receiver £45.00
FT75 A.C. and D.C. P.s.u's £27.50	1000 Series Receiver £231-00	Wight traps standard £3.02	Codar PR40 Preselector £8.00
FT2B 2M Transceiver £107.80	EB37 Receiver £88.00	Wight traps high power £4-12	KW Viceroy MK3A Trans-
11125 211 112115001101 111 2101 50		Dipole "T" Pieces 15p	mitter £80.00
		Egg Insulators 5p	K)A/ 77 B
KW Electronics	A.C. Power Units £8-52		KW 77 Receiver £70.00
KW2000E Transceiver £291-52	Telescopic Antenna £3-13	PL259 Plugs 33p	KW 500 Linear Amplifier £50.00
"Q" Multiplier £15.95		SO259 5ockets 33p	Publications
KW2000B Transceiver £264-00	Lafayette	SO259 Sockets with nut	RSGB 1973 Call Book 70p
KW202 Receiver £154-00	Lafayette HA600A Receiver £55.00	fixing instead of 4 screws 33p	RSGB Standard Log Book 55p
KW204 Transmitter £176-00	,	Amphenol Line Connectors 90p	RSGB De Luxe Log Book £1.30
KW107 Matching Unit £50-60		Cable reducers IIp	Mahila Mini I Bank 21-30
KW E-Z Match £18-15	Codar	300 ohm twin feeder yd. 6p	Mobile Mini Log Book 25p
KW Balun £2-43	PR40 Pre-selector £10-34	75 ohm twin feeder yd. 6p	Examination manual 90p RSGB Communications
KW Antenna Switch £4-67	CR70A General coverage	50 ohm coax yd. 13p	
KW103 SWR Power £13-75	Receiver £32-25	50 ohm coax UR67 yd. 24p	Handbook £4-10
KW Trapped Dipoles from £17-60		•	VHF/UHF Manual £1-80
	G-Whip Mobile Antenna Range		ARRL Antenna Handbook £1.40
KW Dummy Load £8-80	160-1 Barrer	1.0	ARRL Single Sideband Book £1.50
KW Monitorscope £64-90	160m' Ranger £8-22	J Beam	Book prices include postage.
	160/80m. Duobander £9.90	2 Metre 4 Element £3-19	B1 W11 366B 26
Trio	10-15-20m, Tribander £11-16	2 Metre 6 Element £3.85	Barlow Wadley XCR-30
9R59DS Receiver £54-45	Coils for 80-40-160m. each £4-40	2 Metre 8 Element £4-62	Receiver. Introducing
JR310 Receiver £82-50	Basemounts £1-59	2 Metre 10 Element £9.90	the newest solid state
SP5D Speaker £4-95	Multi Mobile £13-75	2 Metre 14 Element £13-20	portable receiver 0.5 to
TS515 Transceiver £231.00	Coils for LF Bands £4.40	2 Metre 14 Element Para-	30 MHz, continuous
JR599 Receiver £176.00	G-Whip booster, 40" fibre	beam £16-28	coverage, direct readout.
TX599 Transmitter £176-00	glass rods for fixed/port-	2 Metre 8 over 8 £9•79	AM, ČW. Selectable
1 1 2 2 2 1 ransmitter £176.00	able £5.25	2 Metre 6 over 6 £7.97	Upper or lower \$ Band £98•45
i	New FLEXI-whip range.	2 Metre 4 over 4 £5.61	Microwave Modules
Hy-Gain Antenna Range	Basic IO metre model £8.80	2 Metre Halo £1-81	2 Metre Converters £17.05
12AVQ 10-15-20m. Vertical £18-15	Coils for all other bands £4.67	2 Metre Crossed Dipoles £5.06	4 Matria Converters £17-05
I4AVQ/WB 10 to 40m,		2 Metre Omnidirectional £7-86	4 Metre Converters £17.05
Vertical £26.95	19872	70 Cms. 8 over 8 £6.71	432 MHz Converters £20-35
18AVQ/WB 10 to 80m.	Antenna Rotators	70 Cms. 14 Element £8-22	2 Metre Transmitter £35.75
Vertical £39.00	AR22 Carr. 85p £27.50	70 Cms. 18 El. Parabeam £8.74	2 Metre Receivers £38-50
TH6DX Tribander Beam £106.00	TR44 £49.50	70 Cms. 46 Element Multi-	
TH3MK3 Tribander Beam £83.05	HAM-M £77.00	beam £12.10	S.A.E. with all enquiries please.
TH3 Junior Tribander Beam £56-10		E12-10	Carriage/postage extra all items
TH2MK3 two element	Microphones		at cost.
Tribander £56-10		C	
1 COOC Loading Cail £30.10		Carriage on J Beams 85p. Full	Shop hours 9.30 a.m. to 1 p.m.
LC80Q Loading Coil £8-52	Yaesu YD846 £5.50	range of J Beam stocked including	2.15 p.m. to 6 p.m.
BN86 Balun £8-80	Shure 444 £14-40	masts, lashing kits, etc. Send	
203BA 20 metre 3 element £82.50	Shure 201 £6-32	S.A.E. for leaflets.	Half day is Wednesday
			•
	MEMBERS OF THE AMATEUR R	ADIO RETAILERS ASSOCIATION	

RICHARD SELLERS MILL ROAD, EASTRINGTON, GOOLE, YORKSHIRE.

Telephone: 04305-254

PYE VANGUARDS. 20 watt R/T, units only. Complete in good condition. All carr. £1.

AM25B. Valve Tx., Hybrid Rx., Hi Band, £10.50; Low Band, £10. AM25T. Valve Tx., all transistor Rx. Hi Band, £17. Few only with accessories, £25. Low Band, units only, £14-50.

PYE CAMBRIDGE. AMIODV, Dash mount Hi Band, £20-50, p. and p. 50p.

BOOT MOUNT CAMBRIDGE. AM10B Hi Band Units only. Good condition, £12-75, p. and p. 75p. Complete with accessories. Hi Band or Low Band, £22-50, carr. £1.

PYE Remote Control Units, RTC/SX/I, £17, carr. £1.

12½ kHz EQUIPMENT. Some Hi Band and Low Band available. Please write your requirements.

THE RADIO SHOP 16 CHERRY LANE, BRISTOL, BSI 3NG
Telaphone: Bristol 421196. STD Code 0272
Your West Country shop for electronic components and solid
2 METRE CONVERTER \$1.20
Consisting of: RF BFI 80, Fet, mixer, crystal osc., BFI 80 and multiplier
BFI 80. Complete with all components, instruction and aluminimate box. Not for beginners.

2 METRE PRE-AMPLIFIER. Single F.E.T. Pre-amp. neg. earth,
Gain app. 12 dB. Circuit, instructions and components. All you need is a tobacco tin.
Prices include VAT. (TRIO STOCKISTS) Catalogue 6p, post paid

2 METRE CONVERTERS

LOW NOISE R.F. STAGE F.E.T. MIXER. Xtal controlled multiplier chain. Aluminium case. Size: 4" x 3" x 14". I.F.'s 4-6, 18-20, chain. Aluminium case. Size: 4 24–26, 28–30 MHz, £11.55 each.

2 METRE LOW NOISE CASCODED F.E.T. PRE-AMPS. Aluminium case. Size: $2\frac{1}{2}$ " x $1\frac{1}{8}$ " x $1\frac{1}{4}$ ", £5·50 each.

E & E SERVICES 72 ELMSTONE ROAD, RAINHAM, KENT.

Technical Books and Manuals (ENGLISH AND AMERICAN)

AERIAL INFORMATION	World Radio and TV Handbook 1973 Edition . £3.00
ABC of Antennas	110 Integrated Circuit Projects for the Home
Aerials (By D. Siobhema) 88n	Constructor £1 · 30
Aerial Handbook (Briggs) . 87n	49 Easy Transistor Projects £1.01
Amateur Radio Antennas (Hooton) £1.97	Constructor £1 · 30 49 Easy Transistor Projects £1 · 01 110 Semi-Conductors Projects for the Home
Antenna Handbook Volume 1 £1.77	Constructor (Iliffe) £1.30
Antenna Pound II volume 1	•
Antenna Round Un Volume 0	HANDBOOKS AND MANUALS Amateur Radio DX Handbook . £2-17 Electronic Circuit Handbook, Vol. 1 . £1-42 Electronic Circuit Handbook, Vol. 2 . £1-42 Mobile Handbook, CQ O/P Mobile Manual, ARRL O/P New RTTY Handbook . £1-80 Radio Amateur Handbook 1973 (ARRL) . £2-85
Antenna Handhack 10th Edition (ABBI)	Amateur Radio DX Handbook £2-17
Poem Antonno Hondhook 4th Edition 59.40	Electronic Circuit Handbook, Vol. 1 £1-42
Oued Antonnes and Edition C4 90	Electronic Circuit Handbook, Vol. 2 , £1.42
Simple Law Cost Wire Antonnes C4.79	Mobile Handbook, CQ O/P
30 Vertical Brand Antennas £1-72	Mobile Manual, ARRL
73 Vertical, Deam and Triangle Antennas	New RTTY Handbook £1.80
(Dy E. M. NOII)	Radio Amateur Handbook 1973 (ARRL) . £2.85
73 Dipole and Long-Wire Antennas (by E. M. Noll) £2-20	Radio Amateur Handbook 1973 (ARRL) (Hard
	Cover) #3.65
BOOKS FOR THE BEGINNER	Cover)
BOOKS FOR THE BEGINNER Amateur Radio (Rayer)	Radio Amateur Operators Handbook, 12th Edition 53p
Beginners Guide to Radio (7th Edition), . £1-12	Radio Communication Handbook (RSGB) £4-10
Beginners Guide to Electronics (N.E.) £1-10	Ptty A.7 (CO Toch Series) 49.95
Beginners Guide to Transistors £1-12	Padio Handhook (M. I. Orr) 10th Edit C7.78
Beginners Guide to Colour TV O/P	Rtty A-Z (CQ Tech. Series)
Better Short Wave Reception, 2nd Edition £1-80	Tologician Interference Manual (C2 ICO)
Course in Radio Fundamentals (N.E.). £1-15	Transistar Substitution Handback No. 40 C4.49
Foundations of Wireless and Electronics £2.02	Transistor Substitution Handbook No. 10 £1.12
Guide to Amateur Radio (N.F.) 89n	USEFUL REFERENCE BOOKS
Ham Radio (A haginner's Guide) by P. H. Warring £1.72	Amateur Radio SSB Guide £1-59
How to Become a Radio Amateur 59p	Amateur Radio Techniques—4th Edition £1-39
Learning the PT Code 97n	Care & Fooding of Power Grid Tubes
Learning the RT Code	Care & Feeding of Power Grid Tubes
Podie by D. Ciberra	(Elmac Division of Varian) £1-60 Engineers' Pocket Book—6th Edition £1-48
Radio, by D. Gibson	Engineers Pocket Book—6th Edition £1.48
Radio Amateur Examination Manual (N.E.) 89p	Guide to Amateur Radio 50p
Simple Short Wave Receivers (Data)	'G' Call Book 1973
Understanding Amateur Radio £1-37	Hams' Interpreter 63p
	Hints and Kinks, Vol. 8 (ARRL) 62p
GENERAL	Engineers' Pocket Book—6th Edition . £1-48 Guide to Amateur Radio
ABC of Electronics (by Farl J. Waters) . £1-20	Radio Amateur Examination Manual (N.E.) . 89p
ADC of EET's	Radio Data Reference Book (3rd Edition) . £1.00
ABC of FET's	Radio, Valve and Transistor Data (Iliffe),
Easibinder (to hold 12 copies of Short Wave	9th Edition
Managing 45 mold 12 copies of Short wave	Service Valve and Semiconductors Equivalents . 35p
Magazine together)	Single Sideband for the Radio Amateur (ARRL),
FET Principles, Experiments and Projects £2-15	5th Edition £1.67
	Single Sidehand (Theory & Practice)
Having Fun with Transistors . £1-59 How to Listen to the World—7th Edition . £1-80 Microphones	5th Edition £1-67 Single Sideband (Theory & Practice) by H. D. Hooton £3-47
How to Listen to the World—7th Edition £1-90	by H. D. Hooton
Know Your Oscilloscope (by Paul C. Smith) . £1-80	Surplus Sehametics (CO)
Microphones £1-65	Surplus Schematics (CQ) £1.22
Practical Integrated Circuits	Transistor Pocket Book
(Newnes-Butterworth) £1.01	TRANSISTOR MANUALS ABC of Transistors
Practical Transistor Theory £1-10	APC of Translature
Practical Wireless Circuits £1-34	ADC OF Translation (Marilland)
Prefix List of Countries 23n	Fleid Effect Transistors (Mullard)
Radio Engineers Pocket Book (Newnes) (N.E.) . £1-26	maving Fun with Transistors £1.59
RCA Designer's Handbook (Solid State Power	Handbook of Transistor Circuits £2.35
Circuits) £3.50	Transistor Audio & Radio Circuits (Mullard) . £1.96
Circuits)	riansistor i undamentais. Dasic Seini-Conguctor
BCA Translates Thursday and Disability and Disabili	and Circuit Principles, Vol. 1 £1.92
RCA Transistor Thyristor and Diode Manual . £1.75	Transistor Fundamentals:
RCA Transmitting Tubes £1-35	Basic Transistor Circuits, Vol. 2 £1-92
Shop and Shack Shortcuts £1-75	Basic Transistor Circuits, Vol. 2 £1-92 Transistor Substitution Handbook, No. 12 . £1-50
Single Sideband: Theory & Practice	
(by H. D. Hooton) £3⋅47	VHF PUBLICATIONS
99 Ways to IMPROVE YOUR SHORT WAVE	VHF Handbook, Wm. I. Orr £1.79
RCA Transmitting Tubes	VHF Manual (ARRL) £1.37
Telecommunications Pocket Book (T. L. Squires) £1-32	VHF/UHF Manual (RSGB) (N.E.) £1-80
	ude postage and packing. s are American in origin.
Available from	SHORT WAVE MACATINE
Available from	SHORT WAVE MAGAZINE
Available from Publication Dept., 55 Victoria St., I	
Publication Dept., 55 Victoria St., I	London SW1H 0HF . 01-222 5341
Publication Dept., 55 Victoria St., I (Counter Service. 9.30-5.15. Mon. to Fri.)	

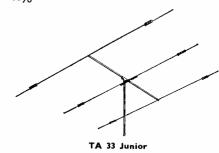
WE ARE THE ANTENNA PEOPLE

SOME ANTENNAS

	_				
MONO-BANDERS					
A-315 A-315	3 Element. 10 metres	£24.00			
	3 Element. 15 metres	£25.00			
Classic-203-C A-12-S	3 Element. 20 metres	£70.00			
A-12-3 DI-10	9 Element. 2 metres	£11.50			
DI-10 DI-2	Ground Plane. 10 metres	£18.00			
MCQ-10	Ground Plane. 2 metres	£6·50			
	10 metre Quad	£45•00			
MCQ-15	15 metre Quad	£45•00			
MCQ-20	20 metre Quad	£48•00			
DUAL-BANDERS					
Elan	3 Elements. 10 and 15 metres	£30-00			
Elan	2 Elements. 10 and 15 metres	£22.00			
TD-2	Trap Dipole. 40 and 80 metres	£22.50			
		122.30			
TRI-BANDERS					
Mustang	3 Elements. 10, 15 and 20 metres	£44•00			
Mustang	2 Elements. 10, 15 and 20 metres	£33•00			
TA-33 Jr.	3 Elements. 10, 15 and 20 metres	£35∙00			
TA-32 Jr.	2 Elements. 10, 15 and 20 metres	£24·50			
TA-3! Jr.	Rotary Dipole. 10, 15 and 20 metres	£15·50			
Classic-36	6 Elements. 10, 15 and 20 metres	£98•00			
Classic-33	3 Elements. 10, 15 and 20 metres	£77.00			
V-3 Jr.	Trap Vertical. 10, 15 and 20 metres	£11∙00			
MC@-3B	Cubical Quad. 10, 15 and 20 metres	£70∙00			
EI-Tore	Vertical. 20, 40 and 80 metres	£11∙00			
QUAD-BANDERS					
Atlas	Trap Vertical. 10, 15, 20 and 40 metres	£22.00			
	map vertical. To, 15, 20 and 40 metres	£22.00			
SWL Antennas					
SWL/7	Dipole. 11, 13, 16, 19, 25, 31 and 49 metres	£11•00			
RD-5	Dipole. 10, 15, 20, 40 and 80 metres	£11.00			
Note : All "E" Models (2" mast fitting) Plus 50p					
Note : All "E" Mod	Plus 50 p				



ALL PRICES PLUS IV.A.T. 10%



Note: All prices ex works carriage and insurance extra.


Send for HANDBOOK containing full details of Antennas and other technical information. 25 pages 15p.

Refundable upon purchase of Antenna.

MOSLEY Electronics Ltd

40 Valley Road, New Costessey, Norwich, -ADMINISTRATIVE ADDRESS - NOR 26K, England.

Subscription rate to Short Wave Magazine is £3.00 (First Class) £2.75 (Second Class) for twelve issues.



CREATE YOUR OWN REFERENCE LIBRARY

The "EASIBINDER" is designed to bind 12 copies of the Magazine as you receive them month by month, eventually providing a handsomely bound volume for the bookshelf.

No need to wait until twelve copies are assembled. As each copy is received, it is quickly and simply inserted into the binder. Whether partially or completely filled, the binder is equally effective, giving the appearance of a book, with each page opening flat.

Strongly made with stiff covers and attractively bound in maroon Leathercloth and Milskin, the binders have only the title gold blocked on the spine.

Price 90p post free.

PUBLICATIONS DEPARTMENT SHORT WAVE MAGAZINE 55 VICTORIA STREET LONDON, SWIH OHF

SOME TITLES FROM FOULSHAM-SAMS

ABC's of ANTENNAS

The introductory chapters cover the fundamentals of radio-wave propagation and basic antenna characteristics. The remainder of the book is then devoted to a discussion of the various types of antennas and their uses. Antennas for radio, television and two-way communications are included. Business radio, amateur, both mobile and fixed-station operation, are covered. The final chapter should be particularly appealing to those interested in microwave uses and radio-navigational systems. A perusal of this book will provide any student with an excellent foundation for more advanced study in antenna design.

89n

AMATEUR RADIO SSB GUIDE

AMATEUR RADIO SSB GUIDE Single-sideband receivers, transmitters, and transceivers are now available which have higher frequency stability and are much easier to tune than the early models. In this book, the author presents a guide to single-sideband and single-sideband equipment, which will be useful to any amateur considering or already operating SSB By W6TYH

£1.59

BEGINNER'S GUIDE TO RADIO

For many years "Beginner's Guide to Radio" has been extremely popular as an introduction to the subject of radio-and-how-it-works. The many advances made in recent times have rendered a new edition

popular as an introduction to the subject of radio-and-how-it-works. The many advances made in recent times have rendered a new edition necessary.

This seventh edition has been completely rewritten and brought up-to-date to take account of the latest techniques and methods, and covers every aspect of the modern radio scene, while including the important basic information necessary for the newcomer to the subject. The reader is guided from the first principles of electricity and magnetism, through radio waves, modulation and radio components, including valves and transistors, taking in radio transmitters and stereo broadcasting, and ending with hi-fi reproduction.

The book will be of interest to all who wish to understand the howand-why of radio, whether it be for a hobby or a profession.

Seventh Edition

£1.12 post free

RADIO AMATEUR OPERATOR'S HANDBOOK
The opportunity has been taken of bringing this edition—the twelfth—right up-to-date and of incorporating extensive revisions. The book covers in detail the Post Office regulations governing the issue of

right up-to-date and of incorporating extensive revisions. The book covers in detail the Post Office regulations governing the issue of transmitting licences.

The purpose of this Handbook is to provide all the information which the operator of a radio station may need about such matters as Country Prefixes, Call Sign Areas, Frequency Allocations, Standard Frequency Transmissions, Time Factors, Distance Tables, and so on. For the newcomer, this manual enables him to find the basic answers and to obtain the maximum pleasure from his hobby.

53p post free

TRANSISTOR FUNDAMENTALS Vol. I
This book is a carefully planned programmed introduction to semiconductors and the basic electrical circuits. It begins with a brief
description of transistors and later devotes an entire chapter to an
explanation of transistor principles. Sandwiched between these chapters
are explanations of voltage, current, and resistance: and the all-important
Ohm's Law and Kirchhoff's laws. The book also looks at the more
complicated nature of inductance, capacitance, and resistance in AC

£1.92

TRANSISTOR FUNDAMENTALS Vol. 2

This volume describes transistors and how they are used in semiconductor circuits. Simple circuits illustrate the basic principles
involved, and the more complicated circuits found in amplifiers and
oscillators help to show how the basic operations are applied
some recent semi-conductor developments are discussed. Detailed
descriptions of four new transistor devices are given and how they are
being used.

£1.92

KNOW YOUR OSCILLOSCOPE
By Paul C. Smith
The oscilloscope provides you with a "third eye" which lets you see
what is actually happening in electronic circuits. But you must know
something of the nature of this valuable instrument, and how to use it,
before it will serve you. This book presents complete information
on the circuitry, functions, and applications of the oscilloscope in easyto-understand language. Worthwhile reading for anyone who use an
oscilloscope...a "must" for service technicians and students.

Most Books described here are American in origin.

The above prices include postage & packing.

PRACTICAL INTEGRATED CIRCUITS

This is the first British book to be published on micro-electronics for the amateur experimenter. With circuit diagrams, layouts and easy instructions, it shows how to construct ten practical radio and electronic devices using integrated circuits (IC's) which are now available at low cost from many component stores. Micro-electronics—the big development in electronics since the transistor—involve complex circuits in the form of tiny "chips", incorporating several circuit elements, to which it is only necessary to make connections. Various kinds of microcircuits are already available to amateurs, with new ones regularly coming on to the market. In this book the authors provide, in addition to practical projects, an introduction which shows clearly the present state of the art and a summary of the items available commercially. The advent of the integrated circuit (IC) opens up a fascinating new field for the electronics student, constructor and experimenter. This book shows how to get started and produce some really interesting and worthwhile equipment.

£1.01 post free

£1.01 post free

HANDBOOK OF TRANSISTOR CIRCUITS By Allan Lytel Here is a collection of more than 200 practical transistorised circuits for use in counters, power controls, timers, indicators, photoelectric devices, power regulators, amplifiers, power supplies, oscillators, power converters, and other applications. Schematic diagrams, parts itsts and descriptions of operation are included for each circuit.

lists and descriptions of operation are included for each circuit.

Planned as a supplement and companion volume to author Lytel's previous book. Transistor Circuit Manual, many of the circuits employ such specialised semi-conductor devices as silicon-controlled rectifiers, photocells, zener diodes, and tunnel diodes, in addition to standard diodes and transistors.

This book is a handy source of information on the design, operation, and application of a wide variety of transistorised circuits, Engineers, technicains, students, and hobbyists will all find the circuits of interest and the material of value in research, development, experiment, and general studies of circuitry.

£2.35 post free

PRACTICAL WIRELESS CIRCUITS

There are more than 50 different circuits detailed in this book, Transistor receivers, 22 in all, range from an ultra-simple crystal diode circuit to a very sophisticated 10-transistor communications Rx. Valve receivers cover MW, SW and FM. Transistor and valve amplifiers include preamplifier, PA and Stereo.

There is a chapter on transmitters and transceivers, and another on transmitter and receiver circuits for Model Control. Circuits for an extensive range of Test Gear cover everything from a simple Transistor Tester to a Comprehensive Multimeter, including a Pocket Signal Tracer (RF, AF and IF), also FM, Square-Wave and Noise Generators.

Signal Tracer (RF, AF and IF), also FM, Square-Wave and Noise Generators,
Among the special circuits are a recording level meter for tape recorders, an electronic photographic timer and a solar cell receiver.
The first few simple circuits are accompanied by step-by-step instructions to enable the absolute beginner to gain enough experience with circuitry building to tackle the more complicated work.

£1.34 post free

49 EASY TRANSISTOR PROJECTS

This book is for the electronic hobbvist who is interested in developing projects that can be fun as well as useful. Most projects can be constructed in one evening using only a few inexpensive parts. Many of the parts can be salvaged from old radio and television chassis. Each project is presented in an easy-to-understand way, with a parts list and a schematic diagram. Many value substitutions can be made in resistors and capacitors without affecting the end result, providing that the proper transistors, coils, and transformers are used. Projects in this book, which include an AM radio, an FM receiver, light relay controls, audio amplifiers, code practice oscillators and test equipment—each designed with only two transistor types.

£1.01 post free

Illo SEMICONDUCTOR PROJECTS

Due to the rapid advances in semiconductor technology, many engineers and certainly most amateurs have found it impossible to keep track of the new devices that become available because of lack for readable information. This book introduces the reader to such outstandingly useful new devices as the field-effect transistor, uniquention transistors, silicon controlled-rectifiers, silicon planar transistors and integrated circuits; giving their properties and methods of operation, with full constructional details of many exceptionally useful circuits.

Of particular interest to the amateur are simple amplifiers, lamp and relay driving circuits, electronic switches—operated by light, sound or contact with water—and delay circuits ranging from a fraction of a second to 35 minutes. Among the many circuits which will be of interest to the practising engineer are amplifiers with input impedance as high as 500 megohms, voltage and current regulators, waveform generators, analogue-to-digital converters and logic circuits. All circuits are designed around internationally available semiconductors.

124 pages, including 110 illustrations

£1.37 post free

£1.37 post free

Delivery is from stock.

SHORT WAVE MAGAZINE Available from Publications Dept., 55 Victoria St., London S.W.1. 01-222 5341

(Counter Service, 9.30-5.15, Mon. to Fri.)

(Nearest Station: St. James's Park)

(GIRO A/C. No. 547 6151)

MORE BOOKS DESCRIBED

RADIO AND ELECTRONIC HANDBOOK by G. R. Wilding Technicians and service engineers in the Radio and Electronics industry require a considerable amount of data which is spread over many books. It is often difficult and time consuming to locate over many books. It is often difficult and time consuming to locate in a hurry. Students, however, who may have to study a whole series of course-books will find a condensation of such information, which gets down to the essentials, extremely useful. Radio & Electronic Handbook has been designed to provide, on the one The intention has been to summarise basic electronics into four

separate, easily assimilated sections, which will provide rapid reference to important principles, formulae and applications. These four main sections are: Direct current theory; Alternating current theory; Valve theory and applications; and Transistor theory and applications. Practical worked examples and circuits

theory and applications. Fractical worked examples and circuits diagrams have also been utilised whenever necessary.

The concise presentation, which covers all the relevant ground, makes for easy learning and the book should prove invaluable for both practical and examination requirements.

149 pages including 84 diagrams.

QUESTIONS AND ANSWERS ON RADIO AND TV 3rd Edition

PREFACE

Curiosity is the keystone of learning. The man who "wants to than he who ploughs through a set subject simply because it has been put before him.

Hence the "Question and Answer" form of this little book. Wherever possible, the questions have been arranged to follow the growth pattern of information. Questions arise from the previous answers. This means that the book differs from a standard textanswers. This means that the book differs from a standard text-book in that subjects are not cajoled neatly into place; except that main chapter headings give a guide to the line of questioning, the reader can treat these pages as bedside or benchside reading. Mathematics and unwieldly formulae have been avoided. Circuits and other diagrams give the basic information and confusing frills

There are many textbooks to which the reader who wishes to augment the information given here can resort. These chapters will whet his curiosity 83p

PRINCIPLES OF AERIAL DESIGN

by H. Page
The principles involved in the design of aerials are by no means
easy for the student to assimilate because they require a knowledge
of field theory, which involves more difficult concepts than the on neighbor theory. Which involves more difficult concepts than the more familiar circuit theory. In an endeavour to be precise and exhaustive it is all too easy to complicate the treatment, and so become involved in a welter of abstruse mathematics. On the other hand, if the subject is over-simplified the creatment can easily become purely descriptive, at the expense of an understanding of the principles involved.

In this book—which is not exclusively of amateur-band interest but more on Aerial Theory for the general reader—the author attempts to steer a middle course between these two extremes. attempts to steer a middle course between these two extremes. The theory of aerials is developed from first principles, but where approximations are necessary in order to avoid mathematical complication the reasons are given and the significance of the approximations indicated. By this means the reader is given a succinct introduction to the more important aspects of the theory of the course of the programment of the programment of the programment and the programment of the programme of aerials while the practical forms used in the frequency bands up to

succinct introduction to the more important aspects of the theory of aerials while the practical forms used in the frequency bands up to 30 MHz are also briefly described.

It opens with a exposition of the laws governing electric and magnetic phenomena upon the basis of field theory, and the fundamental concepts and quantities are introduced and defined. The theory and practical applications of Maxwell's electro-magnetic wave equations are next dealt with (and there is an appendix which gives the derivation of the vector formulae employed). The next chapter is concerned mainly with the two important characteristics of an aerial for transmission or reception—the radiation pattern and the impedance—while the final chapter describes the practical forms which aerials take for particular uses and the various techniques employed to obtain the best effect.

The author has been employed for many years in the Research Department of the British Broadcasting Corporation; he also gives a post-graduate course of lectures on Aerials and Propagation in the Electrical Engineering Department of Imperial College, London. His book is as much for the seriously interested amateur as for the professional. 172 pages, including 96 text diagrams, plus 6 pages of art plates.

III INTEGRATED CIRCUITS PROJECTS FOR THE HOME CONSTRUCTOR

Integrated circuits are the most important new semiconductor devices to have been developed within the past decade. They are compact, easy to use and less expensive than their discreet transistor-resistor equivalents. This volume gives an entirely practical introduction to these devices by describing one hundred and ten

constructional projects in which they can be used.

The projects range from simple low-level amplifiers to complex test equipment and include a number of hi-fi circuits and logic test equipment and include a number of man circuits and logic circuits. The integrated circuits used are internationally available types and all the projects have been designed, built and fully evaluated. The book should prove to be of practical interest to the professional engineer, the student and the amateur.

£1.30 bost free

INTEGRATED CIRCUIT POCKET BOOK
by R. G. Hibberd
This book is a logical companion to the Authors' previous book— The Transistor Pocket Book, and is intended primarily for technicians and students whose courses include semi-conductors devices, but it will also be of interest to all those who are concerned with integrated circuits and their applications.

£2.60 (post free)

DICTIONARY OF TELECOMMUNICATIONS
R. A. Bones, B.Sc., Ph.D., ACIS, CEng., MIEE, AlnstP.
Economic growth throughout the world is closely linked with the
development and growth of telecommunication systems. Modern
industry demands ever-improving facilities for its executives to be
able to speak to each other from opposite sides of the globe; to
be able to transmit drawings, documents and pictures rapidly over
large distances; and now to be able to send data accurately and
suicible from computer to computer.

quickly from computer to computer.

Telecommunications is an industry with a high growth rate and, like all technologically based industries, a new language has developed: a language which grows daily as new materials, techniques and systems are developing. This dictionary is an attempt to docu-

ment that language.

The wide range of definitions, including many reproduced from, or based on, British Standards recommendations, is supplemented by appendices including units and abbreviations, wavelengths and

frequency bands, and signal reporting codes.

The concise explanations of the terms in use should prove valuable to engineers, students, technicians, and to all whose work or interest requires them to understand modern telecommunica-£2.35 tions terminology.

MICROPHONES by A. E. Robertson

A general treatment, in twelve chapters with appendices.

£1.40

£1.72 (temp. out)

WIRE ANTENNAS FOR RADIO AMATEURS

WIRE ANTENNAS FOR RABIO AMATEORS by W. I. Orr
What this Handbook contains:—How to build tested wire antennae (for two metres to 160m.—Top Band) that really get out—horizontals, verticals, beams, trap antennae, ground planes, etc. "Invisible" aerials for amateurs in flats and other locations where radio and TV antennae are "prohibited."

radio and TV antennae are "prohibited."

Exact dimensions in feet and inches—also in metres and centimetres—for every antenna described—no guesswork!

How to build two "all-purpose" aerial tuners with 100 uses!

The truth about baluns. How to build an efficient, inexpensive balun for optimum antenna performance and accurate SWR readings. The construction of 2, 3, 4 and 5-band trap dipoles. How to make your own efficient traps and save real money.

Three-band dipole for 80, 40 and 15 metres—only one feedline! Ground plane aerials for VHF and 10, 15, 20 and 40 metres. High-gain beam antennae especially suited for VHF FM.

The efficient "folded Marconi" antenna for 40, 80 or 160 metres. Clear explanations of resonance, radiation resistance, impedance, standing wave ratio (SWR), balanced and unbalance aerials.

Plus—radial wire ground systems; lightning protection; wood masts; counterweights; the easy way to use coax connectors—and much more!

This book is an American publication by a well-known author in the field of Amateur Radio.

SHORT WAVE MAGAZINE Available from Publication Dept., 55 Victoria St., London SW1H 0HF 01-222 5341

(Counter Service. 9.30-5.15. Mon. to Fri.) (GIRO A/C. No. 547 6151)

(Nearest Station: St. James's Park)

P. & P. DEVELOPMENTS

Havant 72657

WE SPECIALISE IN VHF EQUIPMENT FOR THE PROFESSIONAL AND AMATEUR!

Cosham 74695 Evenings, Weekends

MURPHY 821.	High band AM T	X/RX QQVO3-10	final and driver
stages, easily co	nverted to 2m,		. £9 , carr. 75p

MURPHY 820. Mid-band dash version of the 821, good condition will convert to 2 or 4 with circuit £6, carr. 75p

MURPHY 807. High power AM mobiles for 2 or 4 less QQVO3-20A but otherwise complete £6, carr. £1

MURPHY HIGH BAND RX. Ideal for converting to 2 metre Base Receiver. Good condition p.s.u. included ... £8-50, carr. £1-50

COSSOR CC15. Lowband AM Mobiles QQVO3-20A final, complete with all leads, speaker, mic., etc. ... £14-50, carr. £1

PYE. Highband AM monitor receiver, 4 channels, ideal for converting to a 2m. base Rx., very clean condition 435, carr. 75p

B44 Mk. III. Ideal for 4m, £8.50, carr. 75p

PLESSEY PB215. High quality SSB/DSB/AM/ISB driver units, output frequency 100 kHz. Can be operated independently on USB and LSB at same time. Output level via 0-6 dB atten. LC type filters, superb xtal ovens. The units are completely transistorised and in mint condition.

£20, carr. £1

PLESSEY PVT223A. This unit will accept the 100 kHz above and mix giving output on 3·1 MHz £10, carr. 50p

HF VFO/PA. Contains 2 × 4X150A's chimney and blower, good condition £12, carr. 75p

MULLARD. Tubular ceramic trimmers 0-6pf 14p. 0-12pf. 19p ea.

INVERTER P.S.U. Ideal for making your equipment mobile. 24v. D.C. input, 425v. D.C. at 125 watts output. New £4·25, carr. 50p

LOW VOLTAGE RELAYS. G.P.O. type 3000. 12 and 24v. 2 x C/O. 50p each, carr, 10p

MIC INSERTS. Dynamic and carbon 50p each, carr. 10p Lustraphone dynamic £1 ea., carr. 15p

STC 633. High band AM 12½ kHz mobiles, good condition 450, carr. £1

PLEASE ADD 10% FOR V.A.T. TO ALL PRICES
TRADE ENOUIRIES WELCOME

G8DBX

19 LONE VALLEY, WIDLEY, COSHAM, PORTSMOUTH. HANTS.

WORLD RADIO/TV HANDBOOK 1973

The World's only complete reference guide to International Radio & Television Broadcasting Stations. It includes: Frequencies, time schedules, announcements, personnel, slogans, interval signals and much more besides of value to the listener.

Lists all International short-wave stations, including frequencies, for each country; foreign broadcasts, long and medium wave stations (AM broadcast Band), TV stations and domestic programmes. Long recognised as the established authority by broadcasters and listeners. It is the only publication that enables you to identify BC stations quickly and easily. Enables you to fill more pages in your log book on the SW BC bands and helps you add more BC-station QSL cards to your collection.

£3.00

(The above price includes postage and packing).

from:

SHORT WAVE MAGAZINE

55 Victoria Street, London, SWIH OHF

CALLBOOK

(1973)

The "Call Book" proper is now published only once a year, in December, in two parts, "U.S." and "DX Listings."

Supplements to both editions appear at quarterly intervals, obtainable by prior order direct from the publishers.

We supply the "Call Book" as an annual publication, as required at any time during the year. We shall not be handling the quarterly supplements. These will be available only direct from the publishers.

This comprehensive reference lists about 300,000 licensed radio amateurs in the United States Directory and 160,000 or more in the rest of the world (contained in the "DX Section"). In the U.S. Section, licence classifications are shown with revised listings of new licences, names and addresses. The CALLBOOK also includes much incidental DX information. Every amateur operator and SWL needs the CALLBOOK to get the most out of Amateur Radio.

DX Listings £2.95

U.S. Listings £3.75

The above prices include postage and packing.

Your order to:
Publications Dept..

SHORT WAVE MAGAZINE

55 Victoria Street, London, SW1H OHF 01-222 5341

Printed by The Courier Printing Co. Ltd., Tunbridge Wells for the Proprietors and Publishers, The Short Wave Magazine Ltd., 55 Victoria Street, London, S.W.I. The Short Wave Magazine is obtainable abroad through the following: Continental Publishers & Distributors Ltd., William Dawson & Son Ltd.; AUSTRALIA AND NEW ZEALAND — Gordon & Gotch, Ltd.; AMERICA—International News Company, 131 Varick Street, New York. Registered for transmission to Canada by Magazine Post. June, 1973.