
SHORIS Magazine NIIMBER 12

VOL. XXX

1973 FEBRUARY,



LOWE ELECTRONICS

119 Cavendish Road, Matlock, Derbyshire, DE4 3HE

Tel: Matlock 2817 or 2430 9 a.m. - 9 p.m.

John: G3PCY Bill: G3URO Alan: G3MME

Hours: Tuesday to Saturday 9-5.30 (closed for lunch 1-2 and all day Monday).

Service and Sales: A good range of our equipment is available (evenings and weekends only) at the following: John G3JYG, 16 Harvard Road, Ringmer, Lewes, Sussex. Tel: Ringmer 812071. Sim GM3SAN, 19 Ellismuir Road, Baillieston, Nr. Glasgow. Tel: 041-771 0364. Alan GW3YSA, 35 Pen y Waun, Efail Isaf, Nr. Pontypridd, Glam. Tel: Newton Llantwit 3809. Peter Ward G3XWX, 47 Radstock Avenue, Ward End, Birmingham, B36 8HD.

Service only (evenings and weekends): Dave Dryden G3BKQ, 205 Main Street, Thornton, Leics.

MAIN DISTRIBUTOR FOR YAESU MUSEN EQUIPMENT

Yaesu Equipme	nt		
FT101 60-10m VF101 VFO SP101 Speaker FL2100 Linear FT200 80-10m.	£255 £38 £10 £148 £134	FRdx400 SDL 160-10m, fit factory extras including 4m SP400 Speaker Fldx400 80-10 FL2000B Linear	
FP200 AC psu/speaker DC200 DC psu FV200 VFO	£38 £46·50 £38	YC355D 220 MHz Counter FT2FB 2m FM FT2AUTO	£111 £89 £143
FT401 80-10m SP401 Speaker FV401 VFO	£230 £10	FR50B 80-10 FL50B	£59 £68
FT75 80-10 FP75 AC psu	£38 £99 £22.50	FV50B VFO SP50B speaker DC75 DC psu	£27·50 £5 £22·50

Yaesu Accessories

FTI01 modification kit to improve I.M. performance. If any of our customers are interested, we will give details on request. FRxd400 2m. or 4m. converters, £12.50.

FT101 fans, £8. FT101 CW filters, £15.

FT101 AM filters see filter list.

FT401 CW filters, £15. 100 kHz crystals, £2.50.

II pin accessory plugs, 45p

Manuals: FT200, FT101, FT2F, FT401, FT560, FT75, YC305, 65p each.

Log Books : Nice glossy jobs produced by Yaesu, 45p each.

2m. crystals: The FT2AUTO and FT2FB supplied by us are fitted 144-48, 144-60 and 145-00 MHz as standard. Extra channels available at £3:20 per channel are 144-30, 40; 80: 145-20: 40 60; 80 and of course the repeater channel (145-15/75)

NEW ITEMS

Yaesu SIGMASIZER 200 channel 2m FM transceiver. Complete coverage of 2m. in 10 kHz steps by frequency synthesis.

Yaesu FT501:

80-80m, digital readout, 560W p.e.p., mostly transistor, but a 6826 r.f. amplifier is used and a 6U8A first mixer to insure the best 5/N ratio without degrading I.M. and cross mod, performance.

VHF Equipment

In addition to the popular Yaesu 2m, FM equipment we also stock the

Linear 2

2m. SSB transceiver fully tunable, both Rx and Tx (which in addition has RIT) over 145-25 to 145-49 MHz. 20W p.e.p., input. All transistor. Crystal synthesis ensures unconditional stability. Requires 16-16v. DC and so is ideal for mobile £138

Inque IC21 Base station or mobile Matching VFO Braun SE600 DIG The complete 2m. station. AM/FM/SSB with digital readout 4535

Braun SE600 As above but without digital readout 80 channel 2m FM. Ideal for all European repeaters. Braun SE280

Braun DGTC22 2m. converter 28-30 MHz IF.

Braun DGTC 1702 70 cm. converter (2m. IF) £36 Braun LVV270 Varactor tripler 2m/70cms. £35 Braun TTV 1270 2m. 70 cms. transverter £24 Braun CWF 02 Active CW filter £15 Weir 2m, Mosfet converter. Extremely good value for money 28-30 MHz I.F. £13-65

The Dycomm Range of FM Amplifiers

Type E ES I-10-0 C D 10-0 35-0 Input W 1-2 I-2 I-2 4-12 9-12 7-15 25-40 Output W 20-25 35-45 100+ 15-30 45-55 80-125 80-110

These amplifiers have RF VOX and can be remotely switched. Ideal for mobile or fixed station—choose from the wide range the model which

Station Accessories

SWR Meters: Hansen single meter, £4.70; Asahi twin meter, £7.20. PL259 plugs to suit, 30p. Reducers, 10p.

Kuranishi Wattmeters. Dummylload wattmeter 5"x 5" x 10", switched 20 or 120 W f.s.d. flat 50 ohms to 500 MHz. Not to be confused with frequency conscious so called power meters. This is an accurate, direct reading instrument.

Headphones, low impedance padded, £2.75

Microphones. The handsome Yaesu YD844 desk mike at £12 or the very popular YD846 at £5.

Katsumi EK9X electronic keyers CW practice oscillators £2 · 20

Anextra solder dispenser—fastens on to the soldering iron and dispenses solder automatically. By combining the solder and iron in one hand, you have a hand free.

Digital Clocks: Copal 222, £7.50; Copal 227 (alarm) £8.50; Copal 601

PL259 plugs, 30p; reducers, 10p; sockets, 30p; connectors, 75p. Special: 4CX250 bases complete with chimneys

Books: Wold's Short Wave and Medium and Long Wave Radio Stations and FM and TV listing Comprehensive Radio Valve Guide Books, I, 2 and 3 30 each Transistor Equivalents and Substitutes 400 Handbook of Radio, TV and Industrial Tube and Valve Fauivalents Equivalents 40p

Mechanical

900Hz, CW, £12.50; 2.4 kHz SSB, £10.50; 5.3 kHz AM, £7.50; 20 kHz FM, £7.50.

Carrier crystals: 453.5 and 456.5 kHz, £2 each,

Crystal 9 MHz

Crystal 9 MHz

2.4 kHz SSB, £14 and £18 complete with carrier crystals.

3.75 or 5.0 kHz AM. £16.

0.5 kHz CW complete with carrier crystal, £16.00.

Other Frequencies :

SEI QC 1246AA 5-2 MHz.

SSB filter, £16.20 carrier crystals, £2 each.

SEI 3-2 MHz AM (5kHz) specially made for us for the FT101, £18.

Coaxial Cable

UR43 52 ohms 5·1mm, dia. 4·33dB/100ft, attenuation at 100 MHz, 8p yard. UR70 72 ohms 5-8mm. dia. 4-65dB/100ft. attenuation at 100 MHz, 10p yard. UR67 (RG8/U) 52 ohms 10.2mm. dia. 2.2dB/100ft. attenuation at 100 MHz, 22p yard.

Balanced Twin Feeder

Type 302.75 ohm 2-9dB/100ft. attenuation at 50 MHz, **5p** yard. Type 306/B 300 ohms 1-0dB/100ft. attenuation at 50 MHz, **5p** yard.

Rotator Cable

4 core for AR22, etc., 15p yard, 12 core for TR44 and Ham-M, 30p yard.

This is heavy duty cable, well above minimum requirements for trouble

PLEASE NOTE THAT POSTAGE IS EXTRA ON ALL CABLE.

Baluns

Either I: I or I: 4 in stock. Improve your antenna system. HZP 2H I: I for dipoles, £4.80. HZP IBI: I for beams or quads, £4.80. HZP IC 1:4 for folded dipoles, £4.80. Kirk 5075B 1 : I for beams rated 2KW, £7-50. Kirk 5075D LF 1: specially for 160, 80 and 40 rated 2KW, £7-50.

Antennas

Echo 8G-40-10 trap vertical, £18-50. Diamond KB103 80 and 40 trap vertical, £26. Diamond KB104 20, 15 and 10m, trap vertical, £17-50. Diamond KB105 80, 40, 20, 15 and 10m. trap vertical, £34-50.

Multi-Element Beams

Asahi full size 3 element 20m, beam, £60. Asahi full size 3 element 15m. beam, £32. Asahi full size 4 element 15m. beam, £40. Asahi full size 4 element 10m. beam, £33. Asahi full size 3 element 10m. beam, £18. Carriage paid on fixed antennas.

New from the States—the Polygon fibreglass quad 2 element 3 band. Write for details.

Mobile Antennas

Tavasu base loaded 160 to 10m. complete set £14, post paid.

G-Whips

Tribander (20, 15 and 10m.), £10-50. Ranger 160m., £8. Duobander (160 and 80m.), £9.

Multimobile 71 (20, 15 and 10m.), £12.50.

160, 80 and 40m. loading coils for Tribander and Multimobile, £4 each. Top whip section for loading coils, £1.

Base section for all G-Whips, £1-45.

Carriage. The whips are too long to go by mail, so we send them British Rail costing 50p. We can, if you wish, send them Securicor for £1.85.

"J" Beams

2 Metre Aerials

2/4Y	4 element folded dipole Yagi with I" boom	£2.90
2/6Y	6 element folded dipole Yagi with I" boom	£3.50
2/8Y	8 element folded dipole Yagi with I" boom	£4·20
2/10Y	10 element "Long Yagi" with 11 boom and 45 braces	£9.00
2/14Y	14 element Yagi with 11" boom and 45 braces	£12.00
2/10XY	Crossed 10 element Yagi with 11 boom	£12-10
2/14P	14 element "Parabeam" with 11" boom and 45 braces	£14-30
2/8	Double 4 slot-fed Yagis with 1" booms	£5-10
2/12	Double 6 slot-fed Yagis with 1" booms	£6·75
2/16	Double 8 slot-fed Yagis with 1" booms	£8-40
2/HO	"Halo" mobile aerial, head only	£1.35
2/HM	"Halo" mobile aerial, with ½" mast	£1.65
2/XD	Crossed pair of centre fed dipoles c/w harness	£4-60

2/OV	Omnidirectional or Bidirectional Dipoles	£7·15
PM2/2	Coaxial harness to match and phase two 2m aerials	£2.90
PM2/4	Coaxial harness to match and phase four 2m aerials	£6·10
Plus 2 unit	2 metre add on 2 unit	£0-85
Plus 4 unit	2 metre add on 4 unit	£1-65
NOTE	: Please state nominal impedance required 50 or 75 ohn	ns.

Antenna Rotators

AR-22R for 2m beams or similar £25.

TR44 for bigger arrays £45 and the Ham-M for full size heavy beams £70 All items carriage paid unless stated otherwise.

Valves

6AH6, 80p	6BZ6, 40p	6CB6A, 42p	6U8A, 80p
6CL6, 50p	6AN8, 74p	6EW6, 75 p	6EH7, 45 p
6BM8, 50p	6AW8A, £1+15	7360, £3-10	12BY7A, 70p
EF183, 45p	6GK6, 92p	6146B, £3	6JM6A, £1.25
6JS6C, £1.75	6KD6, £1.75	61B6A £2	572B €8

Second-Hand Equipment

We have the best selection in the country of immaculate, fully tested and reconditioned second-hand gear. We give a 3 month or more guarantee with all second-hand stuff and in addition you have our normal money back guarantee if you're not happy. All you have to do is tell us you're not happy and we collect the gear by Securicor. You get your money back, less carriage, without question. Buying from us takes all the risk out of buying second-hand. A sace, will get you our last second-hand list and a large envelope with a 6p stamp on will get you our complete catalogue which runs to over 50 pages, and includes circuit diagrams of all gear.

Trade-Ins

We are always happy to trade in used equipment if it is something we can recommend to another customer. We don't mind if it's faulty because we service all the second-hand gear before resale anyway.

Equipment for Disposal

If you have gear for disposal—give us a yell, we are always interested in good quality equipment. Alternatively we can often sell it for you on commission.

Hire Purchase

We can arrange Hire Purchase terms on both new and second-hand gear. The deposit is a mere 10% and repayment may be spread over 12, 18, 24 or 36 months. Your trade in gear is perfectly acceptable as a deposit.

Yaesu News

- * The YC355D counter which we have been selling for some weeks at fill supersedes all previous Yaesu models and is a marked improvement over the obsolete YC305D at no increase in price.
- * The latest FRdx400 super de luxe has been fitted with the latest Murata FM and AM filters for several months now.
- * The latest FT-2FB and FT-2AUTO have modified front ends.
- The latest FRd×400 has much increased audio gain,

* The latest FRdx400 has much increased audio gain.

Our turnover is such that you are always assured of getting the latest in fresh factory stock. We don't make a big song and dance about it—just another of our fringe benefits. If you have any doubts when considering gear and want to avoid buying old stock—check with us. If you have already bought gear from us and want to know about latest modifications—check with us.

If you want an English handbook for the FT75—check with us. If you want an English handbook for the FT75—check with us. If you want a rengilsh handbook for the with us. If you want a tune-up device which will allow you to run an FTdx401 or FTdx500 (or any SSB rig for that matter) at FULL INPUT for hours on end—check with us.

In fact, whatever you want' wherever you are, you would be well advised to check with us, because above all else, our customers come first, and we look after them.

Service

You may be lucky—your rig may never go wrong. You may never ever require a hard-to-get spare in a hurry. But should anything ever at any time go wrong, you'll be glad you got your gear from us, because all you have to do is pick up the phone and tell us. We arrange collection repair your rig and return it to you within a very short space of time—average total elapsed time less than four days (excluding weekends of course), although on many, many occasions, we have repaired the rig and returned it the same day as received, making the total elapsed time 48 hours. This service is a result of years of experience of Yaesu, years of experience of communications equipment generally, top quality test equipment and an extensive stock of spare parts. This service is, we are convinced, the best in the country, and it is for OUR customers. If you bought gear elsewhere, we will do our best to fit you in but quite clearly OUR customers MUST come first.


LOWE ELECTRONICS

119 CAVENDISH ROAD, MATLOCK, DERBYSHIRE, DE4 3HE

Tel. MATLOCK 2817/2430

MEMBERS OF THE AMATEUR RADIO RETAILERS ASSOCIATION

Look what HEATH can supply . . .



80-10m. Economy SSB Transceiver kit, HW-101 £129.50 carr. 80p



Single Band SSB Transceiver Kits HW-12A £67.00 carr. 70p HW-32A £69.00 carr. 70p



SSB Receiver kit, SB-303

£175.00 Carr. 90p



80-10m. Amateur Band Transmitter kit, SB-401 £190.00 carr. £1.00



I KW Linear Amplifier kit, SB-200 £127.50 carr. £1.00



2 KW Linear Amplifier kit, SB-220 £178.00 carr. £1.50



80-10m. De Luxe Transceiver kit, SB-102 £199.00 carr. 90p



40, 20, 15m. CW QRP Transceiver kit, HW-7 £35.00 carr. 40p



80-10m. Five-band Receiver kit, HR-10B £44.00 carr. 60p



80-10m. Phone & CW Transmitter kit, DX-60B £55.00 carr. 80p

SEND FOR DETAILS OF OUR 'NO DEPOSIT' & EXTENDED CREDIT TERMS

They're all in the Latest catalogue




Signal Monitor kit, SB-610E £47.50 carr. 50p



Spectrum Analyser kit, SB-620 £73.00 carr. 70p



Solid State SWL Receiver kit, SB-313 £185.00 carr. 90p




Solid State General Coverage Receiver, GR-78 £69.00 carr. 50p



Fransistor Gen. Cov. Receiver kit, SW-717 £31.50 carr. 70p




Digital Frequency Counter kit, SB-650 £79.00 carr. 60p



AC Power Supply kit



Mobile Power Supply kit HP-23B £24-80 carr. 50p HP-13B £37-50 carr. 50p



Wattmeter/SWR Bridge kit, HM-I02 £15.50 carr. 40p



FREE HEATHKIT CATALOGUE

Covers full range-Stereo, Hi-Fi, Testers and Instruments. Metal Detectors, Intercoms. Portable Radios . . . even a battery charger. Send for your personal copy . . . today.

ı	Piease send	me	tne	TKEE	HEATHKII	CATAL	OGUE
ļ	NAME						

ADDRESS

Dept. SW /2 /73 HEATH (GLOUCESTER) LTD. Gloucester, GL2-6EE

HEATH Schlumberger

Mail Order prices and specifications subject to change without notice

DONT FORGET OUR ANCILLARY AND AUXILIARY EQUIPMENT.










NEW:—FT2FB. Similar to FT2F but with more efficient transmitter, tone for repeater triggering and improved receiver filter. Takes less current! The FT-2FB opens the door to noise—free broadcast quality two metre FM operation. It is a highly advanced all solid-state unit complete with an automatic toneburnt signal. Channel capability of 12 simplex or duplex frequencies. Three channel frequencies included. Advanced cct design protects automatically from damage of transistors caused by antenna trouble or reverse connection power supply. Portable or home base operation can be achieved with the addition of the optional PF-2AC/B power pack which provides regulated DC power for the transceiver and charging voltage for the leak proof re-chargeable colloidal type batteries. Spec. frequency 144–148 MHz., 12 channels. Frequency modulated, power drain, Rx 0:5A Tx2A. Dimensions 6½" x 2½" x 10". Weight 4 lb. Standard accessories, Dynamic mic., and mobile mount. Transmitter RF power 10 or 1w. o/p Stability. + 0:001 per cent.



NFW 2m. FT-2 AUTO SCANNING TRANSCEIVER

The receiver automatically scans the 8 channels and will indicate on which one there is a signal. Power output: DX, 10w. Local, 1w. Frequency coverage: 144-146 MHz. Weight: 4-2 kg Size: 210w. x 95h. x 270d. mm. Mode: F3. Power requirements: AC, 100, 110, 117, 200, 220, 230v. DC, 13-5.

TEMPO TCP 12A

TEMPO 2 METER FM AMPLIFIERS

Model 1002-3 802 502	Drive Power 5-25 watts 5-12 watts 5-15 watts Control Head	Output Power 100-135 watts 70-90 watts 35-55 watts	Current 17 amps 12 amps 5 amps	Price £119·97 £98·90 £57·95 £17·85
TCF 12F	Control Head			£17.85

All the amplifiers operate on 13.8v. D.C.

YC305 FREQ. COUNTER (Ex Stock) £85

all Tempo TPL VHF power amplifiers.

This unit offers the user continuous monitoring of the

power output of his amplifier. Power is read directly in watts on the meter. This head is plugged into the control jack of any Tempo amplifier. It can be mounted

in any convenient location, away from, or next to the amplifier. It then offers the user not only power output monitoring but also the ability to turn the amplifier off and on. The control head can also monitor the battery voltage. Power is detected in the amplifier by a printed circuit directional coupler which is built into



YC-305D, 220 MHz COUNTER, £111

The compact digital frequency Counter which is equally suitable for laboratory, industrial or amateur applications has the following specifications: Compact design by advanced IC technique to count side frequency range 5Hz-30 MHz. Dual range system provides 8 digit measurement with MHz and kHz indicators. 240v, ACJ 12 DC dual power pack built-in; accuracy—time base stability + i count, gate time I ms. or I second; input Z IMQ, low 550; input capacity = less 20pF, max, i/p 60 vp-p less than 10 sec. 20V. p-p continuous; time base frequency 1000 kHz crystal controlled; stability 0-0005 per cent at 25°C, 0-0025 at 40°C. Dimensions 8½" x 3½" x 10½". Weight 8 lbs.

NEW CATALOGUE (10p)

"COMMUNICATIONS EQUIPMENT"

YAESU, OMEGA, AMECO, ROBOT, TEMPO OSKER, ASAHI, KATSUMI, CASLON, HONDA are all represented plus a price list of all our equipment including antennas, masts, etc.



FT75 10-80m. SSB TRANSCEIVER (Ex Stock)

The great new FT75 with an output power in excess of 30W p.e.p. on any band. Equally suitable for mobile or fixed station. Operation could not be easier! You simply select the band, press the channel button and talk! Microphone included.

The FT75 requires the FP75 for mains operation or the DC75 and mobile mount for mobile operation. A VXO facility allows the crystal frequencies to be moved slightly during crowded band conditions.

Specification:

Crystals fitted: 3.760, 7060, 21.350, 28.550 (14.200 optional extra £2.20) others available to order. VXO swing: 3.5 MHz, 3 kHz; 7 MHz, 6 kHz; 14 MHz, 3 kHz; 21 MHz, 20 kHz; 28 MHz, 12 kHz. Size: 210 x 80 x 300 mm. Weight: 3.8 kg.

RECEIVER :--Sensitivity 0.5 µV for 10 dB S : S + N. Selectivity : 2.3 kHz (-6 dB) 4.5 kHz (-60 dB). Audio o/p I-8W.

TRANSMITTER: -- Modes SSB or CW, Carrier suppression better than 40 dB at 1 kHz. Current drain DC Standby 1.4A, heaters of 3.5A, transmit 5.5A.


ELECTRONICS (UK) LTD \



The FL2000B operates at a maximum i/p or 1200w, p.e.p. on SSB and covers 80-10m. All grid i/p circuitry is screened. Two cooling fans fitted, one for each rugged 572B carbon anode tube. Built-in SWR bridge functions when linear is "off" or "on"! Safety interlock on lid switches AC supply off. Safety interlock on PA compartment lid bleeds residual, ATT to earth thus preventing shock from the storage capacitors. All in all the FL2000B is quite a linear!

NEW/USED EQUIPMENT

Collins 75S1. Excellent	£175	KW Viceroy 3	£65
Codar AT5 +AC+DC PSU's	£25	KW PEP Meter	
Codar Preselector	£5	KW2000 + AC + DC PSU	£150
Drake R4B. 3 weeks old	£210	Lafayette HA350. Excellent	£55
Hallicrafters HT32B	£80	National NCX-5. Mint	£175
Hammarlund HQ170A/VHF	£80	National NCX-500. Mint	£175
Heath SB303 + CW. New.		Racal MA79G	£485
Assembled	£238	Sommerkamp FT500. Excellent	£149
Heath GR78. Mint	£55	Sommerkamp FT250. Superb	£135
Heath HP23E	£16	Sommerkamp FT-100 + 160m.	£150
Heath Mohawk	£59	Telford TC7 + TC9. Mint	£35
Inoue IC700R. Mint		Tristao Tower, 105ft., teles	€225
Inoue IC700R and T. Mint			£30
KW 77. Very good		Trio 9R59D	£49
KW 202. Few months old	£119	Trio JR5005G. Mint	
KW204, Few months old	£119	Trio JR310. Superb	£60
KW Atlanta, New	£199	Trio TS510. Mint	£140
KW Atlanta. Excellent	£150		£19
	£90	Labgear LG50	£2:



Mustang, 10-20m. 3 ele. ZkW £45-50 TA33 Jnr. 'E' for 2" mast ... £37-00


70/\(\frac{1}{4}\). 70 MHz, \(\frac{1}{4}\) wave ... £3.00 144/\(\frac{1}{4}\). 144 MHz, \(\frac{1}{4}\) wave ... £2.85

Tribander 10, 15, 20m. ... £9-45 LF40 40m. coil £4-00 LF80 80m. coil £4-00





Rotators Ex Stock 24/48 hour Securicor Shown far left AR20, left AR22R, right Hy-Gain 400.





We stock the best range of rotators, CDE and HY-GAIN and spares. Our stocks are good so you'll get fast delivery plus the after-sales service which

stocks are good so you^{*}II get fast delivery plus the after-sales service which AR20. This model replaces the old AR10 and is ideal for VHF beams, £20 (40p) AR22R. This model will turn HF antennas of TA33 Jnr. size and can be mounted on the top of masts up to 21/16" diameter or onto a flat plate. It can carry a deadweight of 150 lbs. Requires a 4-wire cable, £25 (55p). TR44. This model is also for HF beams as the AR22R but carries a 500 lbs. loa and has better braking. The control unit requires a 7-wire cable, £45 (75p). HAM-M The best of the CDE range. Carries 1,000 lbs. deadweight for large HF beams and employs a solenoid operated brake. Requires an 8-way cable, £70 (80p). HY-GAIM 400 it's a brute but takes masts up to 3" dia. and automatically rotates to the desired direction by setting the compass control knob points as required. Mounts to standard tower plate on Versatower, £115 (£1). Note—All above rotators are ex-stock and orders are despatched the same day.

. -All above rotators are ex-stock and orders are despatched the same day.

J BEAM ANTENNAS (Carriage paid) (Ex Stock)

HY-GAIN

Hy-tower, 10-80m. (self-sup.)	£110.00
18V., 10-80m, vertical ,,	£12-85
12AVQ, 10-20m. vert. ,,	£16.50
14AVQ, 10-40m. vert. ,,	£24·50
18AVT, 10-80m, vert. ,,	£35.50
LC8CO, 80m, coil for 14 AVQ	£7·75
TH6DXX, 10-20m, 6 ele. beam	£97.00
TH3MK3, 10-20m, 3 ele, 2 kW	£75.00
TH3 Jnr., 10-20m, 3 ele, 600w.	£51.00

Hy-Quad, 10-20m. 2 ele. ... £74-50 BD10-15, 10-15m. 3 ele. ... £57-50 204BA, 20m. 4 ele. beam ... £80-00 153BA, 20m. 3 ele. beam ... £72-00 153BA, 15m. 3 ele. beam ... £36-00 103BA, 10m. 3 ele. beam ... £28-50 18TD, Reeitape portable dipole £41-00 LA1 Lightning arrestor ... £14-50 LA2 Lightning arrestor ... £2-50

ANTENNAS

MOSLEY (Carr. pd.) (Ex Stock) from us for fast delivery SWL Listeners dipole ... £12.50 TA33 Jnr., 10–20m. 3 ele. ... £36-50 TA32 Jnr. 1–20m. 2 ele. ... £26-00 TA32 Jnr. 'E' for 2" mast £26.50 TA31 Jnr. Rotary dipole ... £17.00 BANTEX FIBREGLASS MOBILE ANTENNAS (Carr. 50p) including base (Ex Stock) Note. Deduct 50p from price of aerial if base is not required. BGA, 144 MHz, ½ wave ... £6·15 B5, 144 MHz, ½ wave ... £4·35 Magnetic mount ... £ G WHIPS (Carriage 50p coils, 20p) THE FINEST MOBILES (Ex Stock) LF160 160m. coil ... £4.00 Whip for LF coils ... £1.00 160/80m. Duobander ... £9.00 160 Ranger ... £7.50 Multimobile '71' 10, 15, 20m. £12.50 40m. coil £4.00 70/14Y 70cms. 14 ele. folded £7·10 70/18P 70 cms. 18 ele. £7·45 70/MBM/46 70 cms. 46 ele. £10·50 2/12 2m. Double 6 slot fed 2/16 2m. Double 8 slot fed 2/HO 2m. Halo mobile ... 2/HM 2m. Halo mobile ... 70/16 70 cms. Double 8 slot ele. £12·10 2/0V Omni dipoles ... £7·15 2/8 2m. Double 4 slot fed ... £5·10

£5 · 60

10/4 10m. 4 element array 4/3Y 4m. 3 ele. folded ... 4/4Y 4m. 4 element folded 2/4Y 2m. 4 element folded 2/6Y 2m. 6 element folded 2/8Y 2m. 8 element folded RF COAXIAL CABLE AND PLUGS (Carriage extra) (Ex Stock) 75 ohm UR57 ·4 dia. per m. 75 ohm twin 50 ohm UR43·2" dia. per m. 50 ohm UR67 RG8AU ,,

50 ohm UR76·2" dia. per m. UHF Plugs 259A ·4" dia. ... UHF Plugs 259A ·3" dia. ... UHF Plugs 259A ·2" dia. ... 30p 5p 5p 5p 75 ohm ·22 dia. UR70 ,, 75 ohm UR39 ·31" dia, ,, 300 ohm twin

AGENTS, G3UDR, Shipston-on-Stour 61839. G3PRR, Chesham (02405) 4143.

WESTERN ELECTRONICS (U.K.) LTD. OSBORNE RD . TOTTON . SOUTHAMPTON SO4 4DN Hours of business: Monday-Friday, 9-5.30 p.m. Saturday, 9-12.30 p.m.

UHF in line coupling connectors 60p UHF 'L' angle connectors 90p UHF 'T' angle connectors £1-20 UHF panel socket SO239 27p

TEL. TOTTON 4930 or 2785



IMPORTANT ANNOUNCEMENT

Since all amateur equipment is exempt from purchase tax, when VAT commences 1st April, all prices go up by probably 10% (the exact figure is yet to be announced). We have increased our large stocks, spares and service department and staff to assist the discerning customer to take advantage of the following scheme. By taking advantage of our H.P. facilities supplied by the Lloyds and Scottish banking group, which is even more competitive with the present bank rate, then providing you send a 10% deposit and we invoice before 1st of April, the rest of the payment may be made after without the VAT tax up to 3 years. Please don't forget we supply a 5 star service:

★ GUARANTEE—we maintain the Yaesu 12 month guarantee backed up ★ SPARES—We carry a full range of factory recommended spares and more besides. ★SERVICE—We do all labour free on warranty claims. ★ DELIVERY

—We deliver within 24 hours of receipt of order all items in stock providing they are less than 5ft. in length (boxed). This is the fastest delivery service in the country and costs £1 per parcel only! 48 hour service to Scotland and remote parts. *COLLECTION—In the unlikely event of you having faulty equipment under warranty, all you have to do is phone/write and we will collect by Securicor at our expense and return the unit to you at our expense.

NEW! YAESU FT-501

This is a 500w, p.e.p. 10-80m, transceiver modelled along the lines of the FT-401; i.e. mainly valved and using 2/6KD6 for o/p. It has digital readout and comes (that's why we haven't mentioned the unit earlier!)

Price Circa £300 (+10% VAT on orders placed after 1.4.73). Delivery: Not before late March

NEW YAESU SIGMASIZER --- 200

A 200 Channel Frequency Synthesised FM Transceiver. Price Circa £150 (+10% VAT on orders after 1.4.73).


FL-50B TRANSMITTER (Ex Stock) FR-50B RECEIVER (Ex Stock) FV-50B VFO £59 - £63 £27.50

The FR-50B RECEIVER:—Amateur bands only, AM/CW/SSB double conversion offers first class value for money, comes complete with built-in speaker, crystal calibrator and WWV at £63 (less cal/WWV, £59) 100 kHz cal cct., tunable BFO, I.F. trap in r.f. cct., S meter fitted, readout to better than 1 kH. noise limiter, built SPECIFICATION: Sensitivity: 0.5 μ V. 10 dB SN ratio. Selectivity: 3.6 kHz 6 dB; 10 kHz 50 dB. Frequency coverage: 3.5–4.0, 7–7.5, 14–14.5, 21–21.5, 28–29.2 MHz.


The FL-50 SSB-CW TRANSMITTER operated on SSB/AM and CW Power i/p 50w. p.e.p. 80-10m. Carrier suppression. Unwanted sideband and spurious radiation are all -40 dB. The unit is VXO controlled or will transceive with FR50. With FV50 VFO control is possible.

THE GREATEST VALUE SEPARATES ON THE MARKET

The FV50B REMOTE VFO for both FT75 or FT-50.



The FLDX400 Transmitrer runs 240w, p.e.p. and is designed to transceive with FR100B or FR400. AM and "break-in" CW keying are fitted. SPECI-ICATION: Frequency coverage 3:5-4-1, 6-9-7-5, 13-9-14-5, 20-9-21-5, 27-9-28-5, 28-5-29-1, 28-9-29-5 MHz, Selectable USB or LSB. Stability: less than 100142/hr. after warm-up. Sideband suppression 50dB. Carrier suppression better than 50dB. Netting facilities for zero-beating will receive if not switched to "transceive". Provision for listening on transmit frequency as well as the frequency to which the receiver is tuned. ALC fitted to secure effective performance and a "clean" signal. VOX/PIT operation. Relays operate linear amplifier and receiver. Dial read-out to 1 kHz.



The FR400SDX (Super de luxe) receiver is now available fitted with 4m. This model is only available from us and covers 160, 80, 40, 20, 15, 11, 10, 4 and 2m. 4 mechanical filters are fitted for SSB (2-4 kHz), AM (5 kHz), CW (0-6 kHz) and FM 24 kHz. Dial readout to 1 kHz from stable VFO. Rejection tuning to notch-out unwanted heterodynes. Clarifier control permits adjustment of SSB/CW received signals when working transceive. VFO select for internal VFO or 4 crystal frequencies. Monitor facility enables transmitted signal to be monitored at all times. Squelch circuitry silences receiver for noise free AM/FM reception. FM discriminator fitted to SDX model, 25/100 kHz calibrator. WWV band to check calibrated. 3 step AGC. Built-in noise limiter. Basic FR400 receiver from £120.

ELECTRONICS (UK)


SPARES? THE MOST!

YD844

SP400 (Ex Stock)

FT 401 (Ex Stock)

FV 40i (Ex Stock)



THE FT401 offers a high power SSB/CW transceiver with many extra features at a minimum price.

SPECIFICATION: Power i/p 560w, p.e.p. Built-in CW filter, noiseblanker and blower cooled pa. Complete coverage 80-10m. Plus WWV (10 MHz) to speck the 25/100 kHz calibrator plus 3 spare band positions. VOX is built-in (not an extra). Dial readout to 1 kHz on all bands. Sensitivity 0-5µV (10 check the 25/100 kHz calibrator plus 3 spare band positions. VOX is built-in (not an extra). Dial readout to 1 kHz on all bands. Sensitivity 0-5µV (10 check the 25/100 kHz calibrator plus 3 spare band positions. VOX is built-in (not a check the 25/100 kHz calibrator plus 3 spare band positions. VOX is built-in (not a check the 25/100 kHz calibrator plus 3 spare band positions).



THE SUPERB FT-IOI (Ex-Stock)

THE STATE OF THE S

FT 101 £229
with one year
guarantee,
Remaining old
stock only months
old or fitted
160m.
£239.

MATCHING FL-2100 LINEAR (Ex Stock)



The FL-2100 is designed to match the FT-101 and runs 1200w, p.e.p. If it's as linear you require for some other exciter, compare the FL-2100 with 2 fans, AC and HV safety interlock and fully screened input circuitry. You'll not find better value!

1973 CATALOGUE

48 pages Towers, Antennas, Rotors. 25 pages Communications Equipment. 14 page Price List. (No S.A.E. required).

TREAT YOURSELF TO THE BEST AT 20p!

NEW:- FTIOI - £249 or £255 with 160m.

260w. p.e.p. SSB 180w. CW 80w. A.M. Improved cross modulation and noise blanker performance 160m. factory fitted, and improved inverter stage. Selectivity: 2-4 kHz (6 dB down) 4-2 kHz (60 dB down). Sensitivity: 0-3 micro volt or 10 dB signal to noise. Full amateur band coverage plus 27-27-5 MHz. Built-in AC P.S.U. or 110-234w. AC. Consumption 3 amps. max. Built-in DC P.S.U. for 12v. DC, 0-5 Rx standby, 5 amps. Tx standby, 20 amps. modulation peaks. Weight: 30 bs. Complete with noise blanker, 20 dB attenuator, 25 and 100 kHz calibrator, Vox. ± 5 kHz clarifler, CW break in with side tone, 1 kHz readout, Compatible AM and internal speaker. Microphone supplied as standard.

YAESU PRICES CARRIAGE FREE BY SECURICOR

| FL-2100 1200W Linear | £148-00 | £148-00 | £148-00 | £148-00 | £148-00 | £148-00 | £148-00 | £148-00 | £148-00 | £148-00 | £148-00 | £148-00 | £148-00 | £148-00 | £148-00 | £148-00 | £148-00 | £148-00 | £148-00 | £148-00 | £148-00 | £148-00 | £148-00 | £148-00 | £148-00 | £148-00 | £148-00 | £148-00 | £148-00 | £148-00 | £148-00 | £148-00 | £148-00 | £148-00 | £148-00 | £148-00 | £148-00 | £148-00 | £148-00 | £148-00 | £148-00 | £148-00 | £148-00 | £148-00 | £148-00 | £148-00 | £148-00 | £148-00 | £148-00 | £148-00 | £148-00 | £148-00 | £148-00 | £148-00 | £148-00 | £148-00 | £148-00 | £148-00 | £148-00 | £148-00 | £148-00 | £148-00 | £148-00 | £148-00 | £148-00 | £148-00 | £148-00 | £148-00 | £148-00 | £148-00 | £148-00 | £148-00 | £148-00 | £148-00 | £148-00 | £148-00 | £148-00 | £148-00 | £148-00 | £148-00 | £148-00 | £148-00 | £148-00 | £148-00 | £148-00 | £148-00 | £148-00 | £148-00 | £148-00 | £148-00 | £148-00 | £148-00 | £148-00 | £148-00 | £148-00 | £148-00 | £148-00 | £148-00 | £148-00 | £148-00 | £148-00 | £148-00 | £148-00 | £148-00 | £148-00 | £148-00 | £148-00 | £148-00 | £148-00 | £148-00 | £148-00 | £148-00 | £148-00 | £148-00 | £148-00 | £148-00 | £148-00 | £148-00 | £148-00 | £148-00 | £148-00 | £148-00 | £148-00 | £148-00 | £148-00 | £148-00 | £148-00 | £148-00 | £148-00 | £148-00 | £148-00 | £148-00 | £148-00 | £148-00 | £148-00 | £148-00 | £148-00 | £148-00 | £148-00 | £148-00 | £148-00 | £148-00 | £148-00 | £148-00 | £148-00 | £148-00 | £148-00 | £148-00 | £148-00 | £148-00 | £148-00 | £148-00 | £148-00 | £148-00 | £148-00 | £148-00 | £148-00 | £148-00 | £148-00 | £148-00 | £148-00 | £148-00 | £148-00 | £148-00 | £148-00 | £148-00 | £148-00 | £148-00 | £148-00 | £148-00 | £148-00 | £148-00 | £148-00 | £148-00 | £148-00 | £148-00 | £148-00 | £148-00 | £148-00 | £148-00 | £148-00 | £148-00 | £148-00 | £148-00 | £148-00 | £148-00 | £148-00 | £148-00 | £148-00 | £148-00 | £148-00 | £148-00 | £148-00 | £148-00 | £148-00 | £148-00 | £148-00 | £148-00 | £148-00 | £148-00 | £148-00 | £148-00 | £

MANUFACTURER'S I YEAR GUARANTEE

SP-400 Speaker ... £10.00
FL-2000B Linear, 120W £146.00
FL-2500 Linear, 2kW p.e.p.
160-10m ... £122.00
FT-401 Transceiver, S60W £230.00
FV-401 Speaker ... £10.00
FT-506 Transceiver, 560W £195.00
FT-508 Transceiver, 560W £195.00
FT-580 MHz Counter ... £85.00

YC-305D 220 MHz Counter £111.00 YD-944 Table Microphone VD-946 Hand Microphone FT-2FB 2m 12Ch. FM Transceiver £5.00 FT-2 Auto Scanning £146.00 FP-2AC AC FSU/Speaker FP-2ACB as above fitted Batts. £36.00 £35.00 £36.00 £36.00

RASSO FAILES

FR-508 Receiver ... (55.00 FL-2100 120 FR-508 Receiver ... (58.00 FR-508 FR-200 AC FR-508 FR-508 FR-200 FR-508 FR-

AGENTS: MIDLANDS—Andy Martin, G3UDR BUCKS.—lan Partridge, G3PRR

Tel.: Shipston-on-Stour 61839 Tel.: Chesham 024-054143

OSBORNE ROAD .

TOTTON. SOUTHAMPTON SO4 4DN.

TEL.: TOTTON 4930 or 2785

G3LRR

G3MCN

STEPHENS-JAMES LTD.

70 PRIORY ROAD · LIVERPOOL · L4 2RZ

Telephone 051-263 7829

We can offer the most comprehensive range of amateur equipment in the country. Full guarantee on new equipment. Three months guarantee on our secondhand range, with money back guarantee. We purchase equipment for cash. Please state full details of the equipment and the price you require. Our secondhand range changes rapidly, but if you require any specific item let us know and we will inform you as soon as we have the item available. HP can be arranged on all orders over £35, this is subject to acceptance by the Finance Company. With a minimum of 10% deposit balance can be payable from 6 to 36 months. After sales service on all equipment. Equipment serviced and re-aligned whether you purchased it from us or not. A large S.A.E. will bring you full information on any equipment we stock.

	10-15-20m. Tribander Coils for 80-40-160m. each Basemounts 2m 5/8th vertical	£4-00 £1-45	3" ceramic Insulators PL259 Flugs SO259 Sockets SO259 Sockets SO259 Sockets with nut fixing instead of 4 screws Amphenol Line Connectors Cable reducers	15p 30p 30p 30p 90p 10p	VHF/UHF Manual £1-80 ARRL Antenna Handbook £1-35 ARRL Single Sideband Book £1-35 Send S.A.E. for full list of American and British publications available, Book prices include postage.
JR599 Receiver £	75 Coils for LF bands G-Whip booster, 40" fibre glass rods for fixed/portable New FLEXI-whip range. Basic 10 metre model	£4-00 £4-75 £8-00	300 ohm twin feeder yd. 75 ohm twin feeder yd. 50 ohm coax UR67 yd. J Beam 2 Metre 4 Element	5p 5p 12p 22p 22p	Barlow Wadley XCR-30 Receiver. Introducing the newest solid state portable receiver 0.5 to 30 MHz, continuous coverage, direct readout. AM, CW. Selectable Upper or lower S Band £89-50
Sentinal 2 Metre Converters £13. 4 Metre Converters £13. 2 Metre Pre-Amps £6.	75 TR44	£25.00 £45.00 £70.00	KW Atlanta VFO AT5 Transmitter KW2000A Transceiver and	£15-00 £22-00 £18-00	S.A.E. with all enquiries please. Carriage/postage extra all items at cost.
Copal Model 222 £7. Model 227 £8. Model 601 Post 25p £13. Skywood CX30	25 Eddystone EB35		A.C. P.s.u	£170 £40.00	Shop hours 9.30 a.m. to 1 p.m. 2.15 p.m. to 6 p.m. Half day is Wednesday Full range of diecast boxes, cabinets, panel meters, etc. Large S.A.E.

RADIO COMMUNICATION HANDBOOK

Fourth Edition of the Original RSGB "Amateur Radio Handbook"

Price £4.10

(inclusive of post and packing) Available from stock

Order from

PUBLICATIONS DEPT. SHORT WAVE MAGAZINE LTD., 55 VICTORIA STREET, LONDON, SW1H OHF



TO ENGINEERS



Whatever your age or experience you must read New Opportunities. It describes the easiest way to pass A.M.S.E., A.M.I.M.I., City & Guilds (all branches), Gen. Cert., etc., and gives details of courses in all branches of engineering Mechanics, Electrical, Civil, Auto. Aero, Radio, TV, Building, etc. You must read this book. Send for your copy today—FREE!

B.I.E.T., BSW 2 (CX), Aldermaston Court, Reading, RG7 4PF

Accredited by the Council for the Accreditation of Correspondence Colleges

BRITISH INSTITUTE OF ENGINEERING TECHNOLOGY

Radio Shack Ltd

*

London's Amateur Radio Stockists

Just around the corner from West H	lampstead Underground station
Drake	204BA 4 element 20m.
2-C Receiver. SSB, AM, CW, RTTY £122-00	beam £80.00 203BA 3 element 20m.
2-AC Yeal Calibrator	153BA 3 element 15m.
for 2-C £9.75 2-CS Matching Speaker for 2-C £10.80	beam £36-50 103BA 3 element 10m.
2-CQ Q-Mult./Spkr. for	beam £28∙50
2-CQ Q-Mult./Spkr, for 2-C £19-50 2-NB Noise Blanker for £12.95	252 80m, coil and tip rod £9.75 256 40m, coil and tip rod £8.75
2-C £12.95 R-4B Receiver. SSB, AM,	255 20m coil and tip rod 48.00
SW, RTTY £230.00 MS-4 Matching Speaker	
2-0	492 coil and tip rod 492 coil and tip rod spring 499 flush body mount 44.75 417 de luxe spring 44.25 44.25 531 guirk disconnect unit 41.75
International, SW £157-00 AL-4 Loop Antenna for	492 miniature spring £1.75 531 quick disconnect unit £1.75
AL-4 Loop Antenna for SPR-4, SW-4A £10-30 SPR-4 Receiver. General	415 heavy duty bumper
5NB Noise Blanker for	TE 7 01 A-4 NI-1
SPR-4 £31.50 SCC-4 Calibrator. 100	
	DN106 E-miles D-1 £19-50
DC Power Cord for SPR-4 62-75	PL259 Connectors 35p PL258 Adaptors 90p LA-I Lightning Arrestor £14-50
DC Power Cord for SPR-4 £2-75 DSR-4 Digital Receiver £1,060-00 TR-4 SSB Transceiver £287-00	LA-2 In-line Lightning
	Arrestor £2.50
Blanker 448-25 AC-4 P.S.U. for TR-4, T-4XB 551-00 DC-4 12v. P.S.U. for	4/3Y 3 element 4m, dipole
DC-4 12v. P.S.U. for TR-4, T-4XB £60.00 MMk-3 Mobile Mounting	yagi £4•25 2/4Y 4 element 2m, dipole
MMk-3 Mobile Mounting Kit £3-80	1/0V 0 £2.90
RV-4 Remote VFO for TR-4 £54.00	Yagi £4-20 2/10Y 10 element 2m. long Yagi £9-00 2/12 Double 6 slot-fed Yagi £6-75
FF-1 Crystal Control for	Yagi £9.00 2/12 Double 6 slot-fed
TR-4 £12.95 MC-4 Mobile Console £34.25 T-4XB SSB Transmitter £238.00	2/12 Double 6 slot-fed Yagi £6-75 2/HM 2m. Halo £1-65 70/MBM46 46 ele. 70 cms.
L-4B Linear (inc. Power	70/MBM46 46 ele. 70 cms. Multibeam £ 0.50
Supply) £406-25 MN-4 Antenna Match	KW Electronics
MN-2000 Antenna Match	
Network £93-50 W-4 RF Wattmeter. 2-30 MHz £29-80	2000E Transceiver with AC P.S.U £265-00 202 Receiver £140-00 204 Transmitter £160-00 106 Antenna Tuning
2–30 MHz £29-80 WV–4 RF Wattmeter.	204 Transmitter £160-00 106 Antenna Tuning
20–200 MHz £35,20	3ystem £46•00
C-4 Station Control Console £146-25 729SRD Cardioid Mic £8-75 TV-1000LP L.P.F. £9-75 Spare Operating Manuals £1-50 Spare SPR-4 operating	Meter £12-50
TV-1000LP L.P.F £9.75 Spare Operating Manuals £1.50	E-Z Match. 10-80m. A.T.U £16-50
	ohm #8.00
Crystals £2.70 Fixed Frequency Crystals £3.80	Low Pass Filter, 52 or
	75 ohm #7.50
Hy-Gain	
Hy-Gain 18HT 6-80m. Vertical	Balun-I: I £2-30 Antenna Switch. 3 position £4-25
IOUT 4 OO MAN A	Balun-I: I £2-30 Antenna Switch. 3 position £4-25
18HT 6-80m. Vertical Hy-Tower 12AVQ 10-20m. Trapped Vertical £16-50 14AVQ/WB £16-50	Balun-1: 1 £2-30 Antenna Switch. 3 position £4-25 2000B Tevr. with AC P.S.U £240-00 Atlanta Tevr. with AC P.S.U £210-00 Atlanta Bernote V.F.O. £27.00
18HT 6-80m. Vertical Hy-Tower £110.00 12AVQ 10-20m. Trapped Vertical £16.50 14AVQ/WB 10-40m. Trapped Vertical £24.50	Balun-1: 1 £2-30 Antenna Switch. 3 position £4-25 2000B Tevr. with AC P.S.U £240-00 Atlanta Tevr. with AC P.S.U £210-00 Atlanta Bernote V.F.O. £27.00
18HT 6-80m. Vertical Hy-Tower £110.00 12AVQ 10-20m. Trapped Vertical £16.50 14AVQ/WB 10-40m. Trapped Vertical £24.50	Balun-I: 1 £2-30 Antenna Switch. 3 position £4-3 2000B Tovr. with AC P.S.U £240-00 Atlanta Tovr. with AC P.S.U £210-00 Atlanta Remote V.F.O. £37-00 Atlanta Voc Unit £7-50 Trap Dipole 70ft. 75 ohm twin feeder £15-00
18HT 6-80m. Vertical Hy-Tower £110.00 12AVQ 10-20m. Trapped Vertical £16.50 14AVQ/WB 10-40m. Trapped Vertical £24.50	Balun-!: £2-30 Antenna Switch. 3 position £4-25 2000B Tcvr. with AC P.S.U £240-00 Atlanta Tcvr. with AC P.S.U £210-00 Atlanta Remote V.F.O. £37-00 Atlanta Voc Unit £7-50 Trap Dipole 70ft. 75 ohm twin feeder £15-00 Trap Dipole 97ft. coax
18HT 6-80m. Vertical Hy-Tower £110.00 12AVQ 10-20m. Trapped Vertical £16.50 14AVQ/WB 10-40m. Trapped Vertical £24.50	Balun-I: 1 £2-30 Antenna Switch. 3 position £4-3 2000B Tovr. with AC P.S.U £240-00 Atlanta Tovr. with AC P.S.U £210-00 Atlanta Remote V.F.O. £37-00 Atlanta Voc Unit £7-50 Trap Dipole 70ft. 75 ohm twin feeder £15-00
18HT 6-80m. Vertical Hy-Tower £110.00 12AVQ 10-20m. Trapped Vertical £16.50 14AVQ/WB 10-40m. Trapped Vertical £24.50	Balun-I: 1 £2-30 Antenna Switch. 3 position £4-25 2000B Tcvr. with AC P.S.U £240-00 Atlanta Tcvr. with AC P.S.U £210-00 Atlanta Voc Unit £7-50 Trap Dipole 70ft. 75 ohm twin feeder £15-00 Trap Dipole 97ft. coax feeder with balun £18-50 Special Trap Dipole £22-00 CDR Rotators
18HT 6-80m. Vertical Hy-Tower £110.00 12AVQ 10-20m. Trapped Vertical £16.50 14AVQ/WB 10-40m. Trapped Vertical £24.50	Balum-I: 1 £2:30 Antenna Switch. 3 position £4:25 2000B Tcvr. with AC P.S.U £240:00 Atlanta Tcvr. with AC P.S.U £210:00 Atlanta Voc Unit £7:50 Trap Dipole 70ft. 75 ohm twin feeder £15:00 Trap Dipole 97ft. coax feeder with balun £18:50 Special Trap Dipole £22:00 CDR Rotators AR20 suitable for 2 and den beams
18HT 6-80m. Vertical Hy-Tower £110.00 12AVQ 10-20m. Trapped Vertical £16.50 14AVQ/WB 10-40m. Trapped Vertical £24.50	Balum-I: 1 £2:30 Antenna Switch. 3 position £4:25 2000B Tcvr. with AC P.S.U. £240:00 Atlanta Tcvr. with AC P.S.U. £210:00 Atlanta Remote V.F.O. £37:00 Atlanta Voc Unit £7:50 Trap Dipole 70ft. 75 ohm twin feeder £15:00 Trap Dipole 97ft. coax feeder with balun £18:50 Special Trap Dipole £22:00 CDR Rotators AR20 suitable for 2 and AR22R suitable for 3 band basms £25:00
10 10 10 10 10 10 10 10	Balum-I: 1 £2:30 Antenna Switch. 3 position £4:25 2000B Tcvr. with AC P.S.U £240:00 Atlanta Tcvr. with AC P.S.U £210:00 Atlanta Voc Unit £7:50 Trap Dipole 70ft. 75 ohm twin feeder £15:00 Trap Dipole 97ft. coax feeder with balun £18:50 Special Trap Dipole £22:00 CDR Rotators AR20 suitable for 2 and den beams
10 10 10 10 10 10 10 10	Balum-1: 1 £2-30 Antenna Switch. 3 position £4-25 2000B Tcvr. with AC P.S.U. £240-00 Atlanta Tcvr. with AC P.S.U. £210-00 Atlanta Remote V.F.O. £37-00 Atlanta Voc Unit £7-50 Trap Dipole 70ft. 75 ohm twin feeder £15-00 Trap Dipole 97ft. coax feeder with balun £18-50 Special Trap Dipole £22-00 CDR Rotators AR20 suitable for 2 and 4m. beams £20-00 AR22R suitable for 2 and AR20 suitable for 2 and
18HT 6-80m. Vertical Hy-Tower 110.00 19W 19W 10-40m. 116.50 14AVQ VB 10-40m. 124.50 18AVT WB 10-80m. 124.50 18V 10-80m. Vertical 128.50 18V 10-80m. Vertical 128.50 12RMQ Roof Mounting Kit for 12AVQ 128.50 12RMQ Roof Mounting Kit for 14AVQ WB 10-80 12RMQ Roof Mounting Kit for 14AVQ WB 10-60 13RMQ Roof Mounting Kit for 14AVQ WB 10-60 13MX 3 element beam 10/15/20m. 13MX 3 element beam 13MX 3 element be	Balum-1: 1 £2-30 Antenna Switch. 3 position £4-25 2000B Tcvr. with AC P.S.U. £240-00 Atlanta Tcvr. with AC P.S.U. £210-00 Atlanta Remote V.F.O. £37-00 Atlanta Voc Unit £7-50 Trap Dipole 70ft. 75 ohm twin feeder £15-00 Trap Dipole 97ft. coax feeder with balun £18-50 Special Trap Dipole £22-00 CDR Rotators AR20 suitable for 2 and 4m. beams £20-00 AR22R suitable for 2 and AR20 suitable for 2 and
18HT 6-80m. Vertical Hy-Tower	Balum-1:

Ten-Tec	FRI FLI YC
PM-2 low-power 40 and 80m. Tovr £29-50 PM-2B low-power 20	YČ
80m. Tcvr	
and 40m. Tevr £39.75	Pol 100 100
Receiver £32.50	Su:
KR_I Paddle Assembly £10.00	wi
KR-5 Single Paddle Keyer £18.00 AC-3 15m, converter for	Т-р
PM-2 £5.00 AC-5 Antenna Tuner £5.00	Inst Hig Du
Copal Digital Clocks Model 601 25 hr. with day	Dui Osl
and date £12.00 Model 101 24 hr £7.50 Model 222 24 hr £6.00	Osl Tin 5
Model 222 24 hr £6.00	Apo
Shure Microphones Model 201 ceramic £5-65 Model 202 noise-cancelling	Du:
	Lov h B
magnetic £13·75	_ ~
Robot SSTV Model 80. Camera and	
Lens £260-00 Model 70. Monitor £255-00	HÝ V Ust
Trio 98–59DS Receiver £49-50	Swa
9R-59DS Receiver £49-50 JR-310 Receiver £75-00 JR-599 Receiver £185-00 10AZ filter for JR-310 £14-67 25 kHz marker for	Swa
	P
JR-310 £7•34 100 kHz calibration crystal £3•18	ΚW
Superex CO Communications	T P.
CQ Communications Headset, 16 ohm £9.50 CQH Communications Headset, 600 ohm £10.50	Swa P KW KW HAI T P HE/
	KW KW
MBH-3 High Z boom mic	KW.
Caringella	TRI APF
ACA-I Audio Compressor Kir Compresso	HR
ACA-I Audio Com- pressor Kit £25-50	κŵ
STR-I Standard Time Rx. 5/10/15 MHz £52-50	NO
230.93	co
Dot Line Mobile Filters CB-330 Tuneable generator	RE#
VF-225 Voltage regulator	EDI KW
filter £2-15	EDI
C-40 Bulkhead feedthru coax filter £1-80	
coax filter £2.10	HÃ
C-20A Bulkhead feedthru coax filter £1-20 C-20 Feedthru coax filter C-10 Bypass capacitor	DR/ HAI TO GEC R COI
C-10 Bypass capacitor filter 70p	CÓ
Valves /up	CO
3-500Z £22.50 3-400Z £22.50	CCCC CCC CCC CCC CCC CCC CCC CCC CCC C
811A £5.70 572B £8.00 6146 £1.75	
other types available	STO Bar M
Yaesu Musen	P
FT-101 Transceiver with 160m £255-00 FT-410 Transceiver £200-00 FT-200 Transceiver (with P.S.U.) £148-00 FT-2FB 2m. Transceiver £89-00	re co A C so h
FT-200 Transceiver (with	A
P.S.U.) £172-00 FL2100 Linear £148-00 FT-2FB 2m. Transceiver £89-00	SC h.
200/	n

FRDX-400 Receiver FLDX400 Transmitter YC-305 Frequency	£160.00 £146.00
	€85.00
Polythene Rope 100 metres 110 lbs. strain 100 metres 240 lbs. strain 100 metres 500 lbs. strain	65p £1·25 £2·00
Sundaine	£2.00
Wightraps. 10-80m.	£2·50
500 watts Wightraps. 10–80m. 1,000 watts T-pieces	£3.50 25p
High Pass Filters type 35/	100
Dummy Load Resistors Osker Power Meter Tinsley Tx capacitors. 500v. 30-1,500pf Apollo I kW Dummy load/Wattmeter	£1.95 £3.50 £18.50
500v. 30-1,500pf Apollo I kW Dummy	€2.50
Dual impedance mono	£52.75 £7.50
Low impedance mono headphones. 16 ohm	£5·50
B & W coax switch. Model 590G 5-way B & W coax switch	£9.00
Model 375. 6-way HW-100 Dial Drive.	£9-50
Model Kits Used Equipment	£3·50
Swan 350 Tcvr. with	£130.00
Swan 500 Tcvr. with	£125.00
KW Atlanta with P.S.U. KW2000B with P.S.U.	£130.00 £165.00
Swan 500 Tcvr. with P.S.U KW Atlanta with P.S.U. KW2000B with P.S.U. HALLICRAFTERS SR 2000 Tcvr. 2 kilowatts, with P.S.U. HEATHKIT HW-100	£325·00
HEATHKIT HW-100 Tcvr. KW77 Receiver. 10-	£100.00
KW VICEROX T	£70.00
TRIO TS-510 with P.S.U. APR-4 Receiver, 38-1000	£70.00 £120.00
HRO with 9 coils Callers	£60 · 00
KW202 Receiver. As	£15.00
NORMENDE	£105.00
COLLINS 75A4 COLLINS 75S3C. HF	£65.00 £195.00
REALISTIC RX-150. Gen.	£425.00
COLLINS 75S3C, HF Receiver REALISTIC RX-150. Gen. cov. Rx. EDDYSTONE EA-12 KW 204 Transmitter. marked	£40.00 £150.00
	£105.00
UNIT for ECIO DRAKE R-4B Receiver HALLICRAFTERS SR400	£6.00 £195.00
Icvr./p.s.u	£395.00
CODAR AT-5 Trans-	£16.00
CODAR AC P.S.U	£6.00
GEC RC/410 Digital Receiver	£6.00 £8.00 £3.00 £16.00 £25.00
STOP PRESS-DON'T F Barlow-Wadley X CR-3	
STOP PRESS—DON'T F Barlow-Wadley XCR-3i Mk.2, this is a com- pletely new concept in radio design. A direct- readout, 0:5-30 MHz, continuous coverage, AM, CW, SSB receiver.	,
radio design. A direct- readout, 0.5-30 MHz,	
radio design. A direct- readout, 0-5-30 MHz, continuous coverage, AM, CW, SSB receiver. Crystal-controlled, all solid-state, multiple heterodyne, 3 IF stages	
solid-state, multiple heterodyne, 3 IF stages	£89·50
rs.	

CARRIAGE EXTRA ON ALL ITEMS. H.P. 20% deposit and balance up to 3 years. S.A.E. with all enquiries please. Open 6 days 9 till 5. Closed for lunch 1 till 2.

RADIO SHACK LTD.

Member of Amateur Radio Retailers Association.

188 BROADHURST GARDENS LONDON NW6 3AY

Just around the corner from West Hampstead Underground Station
Telephone: 01-624 7174 Cables: Radio Shack, London, N.W.6.
Giro Account No.: 588 7151

Т. **ELECTRONICS**

where equipment is fully overhauled

c cqu.pc		,,			
EDDYSTONE ECIO Mk. 2					£68-00 (£1-00)
KW 2000A with A.C. p.s.u					£180.00 (£3.00)
KW 2000B and A.C. p.s.u					£215.00 (£3.00)
NATIONAL NCX-5 with A.C.	p.s.u.				£220.00 (£3.00)
TRIO TS 510 with A.C. p.s.u.	·				£150-00 (£3-00)
EDDYSTONE 960 Receiver					£120.00 (£2.00)
KW 201 Receiver					£90.00 (£2.00)
HEATHKIT RGI Receiver					£33.00 (£1.00)
KW VANGUARD Transmitter					£45.00 (£3.00)
TRIO JR-500-SE Receiver					£58.00 (£1.50)
RCA AR88D Receiver					£75.00 (£2.00)
HEATHKIT HW 32A Transcei	va= 121	0	res)		£50.00 (£0.50)
TW 160 Communicator					£48.00 (£1.50)
HAMMARLAND HQ145X	•••	•••	•••	•••	£135.00 (£2.00)
	•••	• • • •	•••		£42.00 (£1.00)
KW VESPA Mk,2 & p.s.u	•••			•••	£105.00 (£3.00)
	• • •	• • •	•••	•••	
MEATHKII GROS		. 21.		• • • •	£25.00 (£1.00)
KW/GELOSO CONVERTER (Into 4	1.5 MI	1Z)	•••	£16.00 (50p)
LAFAYETTE HA350	•••		•••		£60.00 (£1.50)
LAFAYETTE HA800					£48.00 (£1.00)

WE CAN ALSO SUPPLY ANY MAKE OF NEW EQUIPMENT—and have pleasure in giving a few examples which are narmally in stock:— STOCKISTS OF YAESU MUSEN EQUIPMENT.

SYONE OF THE STATE OF THE STATE

Carriage for England, Scotland and Wales shown in brackets. Terms: C.W.O., Approved Manthly Accounts, Hire Purchase and Part Exchange. Special facilities far expart. Enquiries

- We have full H.P. facilities.
- Part exchanges are a pleasure.

We purchase for cash.

FREE SHURE MIC. WITH EVERY KW TRANSMITTER or TRANSCEIVER purchased

We offer a first-class overhaul service for your electronic equipment, whether you are an amateur or professional user.

We have EASY Parking facilities. We welcome your enquiries for specific items which although not advertised, may very well be in stock.

PARTRIDGE "JOYSTICKS," "New Lightweight VFA" £11-00 (40p). "JOYMATCH" III. Aerial Unit, £11-00 (40p), LO-2,500, £16-00 (40p); ATU kit, £4-50 (30p); ATU assembled, £5-50 (30p); Artificial earth, £4-50 (30p); Aerial Bandswitch, £4-50 (30p). Literature on request.

TRIO EQUIPMENT. Receivers: 9R59DS, £49-50 (£1-00); JR 310, £75-00 (£1-00); JR 599, £185-00 (£1-50); Transmitter TX-599, £185-00 (£3-00); Transceiver TR 515 and p.s. 515, £240-00 (£3-00); Loudspeaker SPSD, £4-50 (\$0p); Headphones HS4 (equivalent), £6-00 (20p); Stabiliser, 60p (5p). Leaflets available.

SHURE MICROPHONES, 444T, £15-00 (40p); 444, £13-00 (40p); 401A, £6-50 (30p); 201, £5-40 (30p); 202, £6-00 (30p). Full details on

KEYNECTORS, piano key mains connector units, £2-95 (25p).

VALVES. Please state your requirements.

ADVANCE DMM2 Digital Multimeter £99,00 (50p), etc, etc.

TMK METERS: TMK500, £9.00 (25p); TW20CB, £11-25 (25p); TP5SN £6-25 (25p); 700, £18-00 (25p); also leather cases.

PHILIPS PM2403 ELECTRONIC MULTIMETER, £49-00 (25p). etc., etc. We also supply PHILIPS and KORTING COLOUR TY TEST EQUIP-MENT, including Colour Bar Generators, Convergators, etc.

MENT, including Colour Bar Generators, Convergators, etc.

KW EQUIPMENT (Don't forget your FREE mic. with every Tx. and Txcr.). KW2000B + A.C. p.s.u., £240-00 (£2-00); D.C. p.s.u. for KW2000B, £44-00 (50p); KW 2000B only, £200-00 (£1-50); KW2000E plus A.C. p.s.u., £265-00 (£3-00); KW ATLANTA + A.C. p.s.u., £210-00 (£2-00); remote V.F.O. for Atlanta, £34-00 (50p); VOX unit for Atlanta, £7-50 (25p); Remote V.F.O for 2000B, £36-00 (50p); KW1000 Linear amplifier, £135-00 (£1-50); KW202 Receiver with calibrator, £140-00 (£1-50); KW 202 Matching speaker, £8-00 (80p); KW204 Transmitter, £160-00 (£2-00); KW107 combined E-Z Match; VSWR indicator, dummy load, and ant. switch (4 outlets) £52 or 75 ohms, £45-00 (50p); KW103, VSWR and power meter, \$50 ohms, £12-50 (45p); KW101, VSWR meter, 52 and 75 ohms, £42-53 (30p); KW 105, £46-00 (50p); also E-Z match, dummy load, trap dipoles, etc., etc. Details on request.

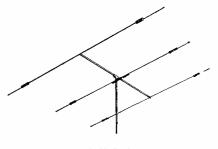
R. T. & I. ELECTRONICS LTD.

Ashville Old Hall, Ashville Road, London, E11 4DX Tel: 01-539 4986

SOME ANTENNAS MONO-BANDERS A-310 3 A-315 3 Classic-203-C 3 A-92-S 9 DI-10 G DI-2 G MCQ-10 10 MCQ-15 15 MCQ-20 20 RS 3 Element. 10 metres 3 Element. 15 metres 3 Element. 20 metres 9 Element. 2 metres Ground Plane. 10 metres Ground Plane. 2 metres 10 metre Quad 15 metre Quad 20 metre Quad £24.00 £25.00 £70.00 £11.50 ... **DUAL-BANDERS** 3 Elements. 10 and 15 metres 2 Elements. 10 and 15 metres Trap Dipole. 40 and 80 metres Elan TD-2 TRI-BANDERS RI-BANDE Mustang Mustang TA-33 Jr. TA-31 Jr. Classic-36 Classic-33 V-3 Jr. MCQ-3B El-Toro 3 Elements. 10, 15 and 20 metres 2 Elements. 10, 15 and 20 metres... 3 Elements. 10, 15 and 20 metres... 2 Elements. 10, 15 and 20 metres... Rotary Dipole. 10, 15 and 20 metres... 5 Elements. 10, 15 and 20 metres... 7 Elements. 10, 15 and 20 metres... Trap Vertical. 10, 15 and 20 metres... Cubical Quad. 10, 15 and 20 metres... £44.00 £33.00 £35.00 £24.50 £15.50 £98.00 ••• QUAD-BANDERS Atlas Trap Vertical, 10, 15, 20 and 40 metres £22.00

Dipole. 11, 13, 16, 19, 25, 31 and 49 metres Dipole. 10, 15, 20, 40 and 80 metres ...

WE ARE THE ANTENNA PEOPLE



TA 33 Junior

Note: All prices ex works carriage and Insurance extra.

Note: All "E" Models (2" mast fitting) ...

SWL Antennas SWL/7 RD-5

Send for HANDBOOK/CATALOGUE containing full details of Antennas and other technical information. 25 pages 15p. Refundable upon purchase of Antenna.

... Plus

... ... £11.00


50p

Vasley Electronics, Ltd. 40, Valley Road, New Costessey, Norwich, Norfolk Nor. 26K



SSB-ers:

increase talk power, cut "splatter"



Our 444 base station microphone not only gives you increased talk power, but cuts "splatter" (and QRM complaints) to an absolute minimum! It has superbly tailored response, with sharp cutoffs below 300 and above 3,000 Hz and a rising response characteristic for maximum intelligibility. The 444's rugged, reliable Controlled Magnetic element has been proved in safety communications, and other tough professional communications applications. It delivers a clean signal to the transmitter at levels as high as crystal units! (And, unlike crystal and ceramic units, the element is totally immune to the effects of temperature and humidity.) The 444 also features an adjustable height stand that makes for comfortable "ragchewing" sessions, an optional-locking bar for push-to-talk or VOX operation, and a practically indestructible Armo-Dur® case. Write:

Shure Electronics Limited 84 Blackfriars Road London SE1 8HA, England





SKYWOOD CX203 COMMUNICATION RECEIVER

RECEIVER
Solid state. 5 bands 200–420 kHz
and -55 to 30 MHz. Illuminated
slide rule dial. Bandspread. Aerial
tuning. BFO. AVC. ANL. 5'
meter. AM/CW/SSB. Integrated
speaker and phone socket. 220/240v.
A.C. or 12v. D.C. Size: 325 x 266 x
150 mm. Complete with instructions
and circuit, £28-50. Carr. 50p.



UNR-30. 4 BAND COMMUNICATION RECEIVER


550 Kc/s.-30 Mc/s. Incorporates variable BFO for CW/SSB reception. Built-in speaker and phone jack. Metal cabinet. 220/240v. A.C. brand new, with instructions, £15-75. Carr. 37½p.

TRIO 9R59DS

4 band covering 550 Kc/s. to 30 Mc/s. continuous and electrical bandspread on 10, 15, 20, 40 and 80 metres. 8 valve plus 7 diode circuit. 4/8 ohm output and phone jack. SSB-CW-ANL · Variable BFO · S meter · Sep. bandspread dia! · IF frequency 455 Kc/s. · audio output I·5w. · Variable RF and AF gair controls I15/250v. A.C. Size · 7" × 13" × 10" with instruction manual, £49-50 Carr. Paid.

FULL RANGE OF OTHER TRIO IN STOCK.

JR310, £75-00; JR599, £185-00.



LAFAYETTE SOLID STATE HA600 RECEIVER

HA600 RECEIVER
5 Band AM/CW/SSB amateur and short wave 50 Kc/s.-400 Kc/s. and 550 Kc/s.-100 Mc/s. F.E.T. front end. 2 Mechanical filters. Huge Dial. Product detector. Variable BFO. Noise limiter. S Meter. 24* Bandspread. 230v. A.C./12v. D.C. Neg. earth operation. RF gain control. Size: 15" × 9\frac{3}{2}" × 8\frac{1}{2}". £50. Carr. 50p.

TRIO 2 METRE FM TRANSCEIVERS 144-146 Mc/s.

TR7100 Car Transceiver 10 watt output £99-75 each.

TR2200 Hand Transceiver I watt output £62-50 each.

Full details on request.

TEIS TRANSISTORISED GRID DIP METERS

Six ranges. 440 Kc/s.-280 Mc/s. Operates on 9v. battery. Full instructions, £12-50. P.P. 20p.



URJA SOLID STATE COMMUNICATION RECEIVER

4 bands covering 550 Kc/s.-30 Mc/s. continuous. Special features are use of FET transistors, 8 Meter, built-in speaker, variable BFO for SSB reception, noise limiter, bandspread control, sensitivity control. Output for low impedance headphones. Operation 220-240v. A.C. or 12v. D.C. Size: 12½" ×4½ ×7. Excellent value. Conly £25.00. Carr. 374 value. Excellent Carr. 37½p.



HAND HELD TWO-WAY WALKIE

Industrial quality in robust metal cases. Battery operation. Volume and squelch controls. Call button and press to talk button. Telescopic aerial. Complete with carrying cases.

2 channel 300 mW £52.50 pair. Post 50p.

3 channel 2 watt £79-50 pair. Post 50p.

(Note: Licence required for operation).

01-636 3715


CALLERS WELCOME MONDAY TO 9AM-6PM

All Mail Orders to – 11-12, Paddington Green, London, W.2 Tel: 01-262 6562





PMIX



PMIII

PRESELECTORS

P.M.IIA. This is a preselector covering from 1.8 to 32 MHz in six overlapping ranges, having an antenna coupler to make the most of your aerial, followed by an EF80 to amplify the signal up to some 20/25 db before it reaches the receiver. Complete with silicon/transformer fused supply and indicator. £9.20. Can also be supplied with a built-in | MHz crystal calibrator. £13.20.

P.M.IIB. A presclector covering from 1-8 to 32 MHz with antenna coupler utilizing an FET and Bipolar, battery powered. £8-25.

P.M.IIBX. The mains powered version of the P.M.IIB. Having a transformer/silicon fused power supply with indicator. A gain control is included. Case size as P.M.IIB. £10.85.

CALIBRATORS

P.M.V. Extremely small unit having a 1 MHz oscillator and 100 kHz I/C divider. Modulation applied at 1 kHz. £7.75.

P.M.VIII. Battery driven with outputs at 1 MHz, 100 kHz, 10 kHz and modulation at 1 kHz. Oscillator adjustable to a frequency standard transmission, again using 1/C dividers. £11.75.

P.M.IX. Mains powered de luxe version of the above, having outputs at I MHz, 500 kHz, 100 kHz, 500 kHz, 10 kHz and again modulation at I kHz when required. It has a silicon/transformer fused supply, with indicator and gain control. £19-50. All these calibrators give harmonics up to at least 144 MHz.

CONVERTERS

P.M.III. This is a 1-8 MHz converter, using FET's in R.F. and Mixer plus a Bipolar crystal controlled oscillator. I.F. at 7 to 7-2 MHz. Having an antenna coupler. Battery powered. £10-50.

P.M.VI. A preselector with same specification as the P.M.IIA with the addition of an FET I-8 MHz converter again crystal controlled, with antenna coupler. £18-50. This can also be supplied with a built-in 1 MHz calibrator. £22-50.

Send for illustrated leaflets

HAMGEAR ELECTRONICS 29 CARLYLE ROAD, NORWICH, NOR 66C

NORTH WEST ELECTRICS, G3MAX

769, STOCKPORT ROAD, MANCHE

LEVENSHULME,

MANCHESTER, 19.
Phone: 061-224 4911

INTEGRATED CIRCUITS AND COMPONENTS FOR FREQUENCY COUNTERS AND CLOCKS.

NEW TEXAS I.C.'s. 7400, 22½p; 7413, 40p; 7490, 86p; 7474, 45p; 74141, £1·12; 7475, 55p; 72710, 46p; 72741, 75p. Post 5p each.

Holders for IC's low profile 14 or 16-pin, 15p each, postage 5p each and including 5 off.

READOUT TUBES. ZM1020 1" dia. end viewing, £1-50 each with holder, 4 for £5, post paid. GNP7 or A7001 wire-ended tubes, £1-50, post 5p.

DIGITAL CLOCK BOARD. 4 digit 12 hour. Uses 7 off SN7490's. I-SN7413, 3-SN74141, I-C407. Printed to use A7001 midget side viewing tubes. £1-50p. Post 5p.

ALL BOARDS ARE HIGH QUALITY PRINT ON FIBRE GLASS, HOLDERS FOR I.C's. Low profile 14 or 16 pin, 15p each, postage 5p each and including up to 5 off.

MODULATOR, TYPE 105. Ex-TR 1986 series. 2-6C4 in push pull. EF92 Mic. amp. EL91 driver, with circuit, 75p, post 25p.

CONTROL UNIT, TYPE 384. This unit contains: $3\frac{1}{2}$ " desyn indicator. 5 mA right hand zero meter $1\frac{1}{2}$ " dia. 6-var. res. with gear drive on 2·2 DP push buttons. 2-1-pole 12-way, 1-8-pole 5 way, 2 bank switches. 3-62, 2-42 ohm 5W res. Excellent value, $87\frac{1}{2}$ p, post $27\frac{1}{2}$ p.

IF STRIP. Ex R3673 Rx, 7-5 MHz with circuit. Less valves. 8 B7G PTFE holders. Sealed relay twin 500 ohm coil. 12-pin plug and socket, 50p, post 20p.

CONVERTER 20 to 90 MHz. 7.5 MHz IF. Ex 3673 Rx. 2/EF91's. 1-616 Osc., £1.25, post 20p. Some less valves, 75p, post 20p.

TRANSFORMER. Specially wound for Digital instruments. 200 volt 40 mA HT. 6 volt IA. Two windings LT. Will supply 6v. 2A. or 12v. IA. CT $2\frac{\pi}{2}$ " x 2^{π} x 2^{π} x 2^{π} x 2^{π} so, post 25p.

8 DIGIT READOUT BOARD ASSEMBLY, £4-50, post 10p. Printed to use ZM1020 I" dia end readout tubes. Front board takes holders for ZM1020 and 74141N Nixie drivers. Back board takes 7490 and 7475 Quad latch. Boards mount back to back to make an ideal assembly for frequency counter, etc. Board size 10° x 2\frac{1}{2}".

PRINTED CIRCUIT HOLDERS FOR ZM1020, 28p each, post 5p. 8-way ribbon cable for connecting boards, 20p yd., post 5p. yd. (8 for 4" sections required for linking boards.)

PRINTED BOARD FOR 7271ON op amp. Counter front end. $2\frac{1}{2}$ " x $1\frac{1}{4}$ ", 45p, post paid.

PRINTED CIRCUIT BOARDS, £1.50 each, post 5p. READOUT BOARD. 4 Digit, uses GNP7 wire-ended, side viewing tubes. 7490 dividers, 7475 latch and 74141 Nixie driver. Printed for reset θ, can be wired to reset 9. Size: 4½" × 3".

TIME BASE BOARD. Gives all pulses needed to control readout for counter. Uses 7400 Osc. I MHz. 6 off 7490 Divider chain to I cycle. 7474 clocked dual D, 7413 Schmitt trigger. 7400 pulse outputs. 2N3708 latch output. Size: $4\frac{3}{8}$ " x $2\frac{1}{2}$ ".

INSTRUMENT CONTROL KNOBS. Black with bright Ali. centre, \$\frac{1}{2}"\$ brass insert with grub screw. 1", \$\frac{1}{2}"\$ and \$\frac{1}{2}"\$ dia., \$\frac{15}{2}\$ each, post 5p each. Any excess refunded.

DIECAST BOXES. With fitted lid. Post 10p per box.

Cat. No. 7969P $3\frac{8}{8}$ " x $1\frac{1}{2}$ " x 1 7/32",	39p
Cat. No. 7134P 4¼" x 2¼" x 1",	46p
Cat. No. 6908P $4\frac{1}{2}$ " x $3\frac{1}{2}$ " x 2",	65 _P
Cat. No. 6827P $7\frac{1}{4}'' \times 4\frac{1}{2}'' \times 2''$,	£1-04
Cat. No. 6357P $7\frac{1}{4}$ " x $4\frac{1}{2}$ " x 3",	£1·13

Sizes shown are approx, internal dia.

ALI. MINI BOXES. With fitted lid. Post 5p per box.

$3'' \times 2''$	х I″, 33 р	$5\frac{1}{2}'' \times 4''$	× 1½", 43p
4" × 23	″x [½″, 38p	$4'' \times 2\frac{1}{2}''$	× 2", 38p
4" x 4"	x l∜″. 38p	5″ x 2≩″	x 1±". 38p

CV416 (6F17) VALVE, 30p each, post 5p, or 4 for £1.20, post paid.

FINNED ALUMINIUM HEAT SINKS. 5" x 2" ready drilled for TO3, 25p. 5" x 4" undrilled, 37½p. 5" x 8", undrilled, 65p, post 10p.

Business Hours: Tuesday-Friday, 9.30 a.m. to 6.00 p.m.
SATURDAY: 9 a.m.-5 p.m. OPEN ALL DAY
CLOSED ALL DAY MONDAY

WE WELCOME ALL ENQUIRIES HOWEVER SMALL Stamped address envelope please for special offer list.

MEMBER OF THE AMATEUR RADIO RETAILERS ASSOCIATION

THE SENATOR CRYSTAL BANK

G3UGY

L 14-

Phone 01-769 1639

CRYSTALS FROM STOCK AT KEEN PRICES

SENATOR CRYSTALS: the first place to contact when you need good crystals quickly.

Here are just a few of the popular frequencies actually in STOCK now:

KITIZ			MHZ	
100 in HC13/U		£2.50	26-500 in HCI8/U*	 £1.60
454 in HC6/U		£1.75	28·045 in HC25/U	 £1.60
455 in HC6/U		£1.75	28·500 in HC25/U	 £1.60
456 in HC6/U		£1.75	30.000 in HC6/U	 £1-60
500 in HC6/U		£1.75	32.500 in HC18/U*	 £1-60
			34-000 in HCI8/U*	 £1-60
			34-500 in HC18/U*	 £1.60
MHz			35-000 in HC18/U*	 £1.75
I-000 in HC6/U		£1.75	35-500 in HCI8/U*	 £1-75
2.000 in HC6/U		£1-60	38-666 in HC18/U*	 £1-35
3.500 in HC6/U	•••	£1.75	40:000 in HC18/U*	 £1-60
5.000 in HC25/U*		£1.60	42-000 in HC18/U*	 £1.60
7-000 in HC6/U		£1.50	70:000 in HC18/U*	 £2.00
9-000 in HC6/U		£1-50	71.000 in HCI8/U*	 £2-00
10-000 in HC6/U		£1.50	72·425 in HC18/U*	 £1.75
10-245 in HC25/U		£1.60	72:500 in HC25/U*	 £1.75
11.000 in HC6/U		£1.50	72:525 in HC18/U*	 £1.75
24.500 in HC18/U		£1-60	96:000 in HC18/U	 £2.00
			116:000 in HC18/U	 £2.80

* = Also in HC6/U

And here's our STOCK range of BRAND NEW HC6/U 8 MHz for 2M : 8-002 8-007 8-012 8-018 8-021 8-0268 8-032 8-041 8-043 8-047 8-048 8-0555 8-0558 8-061 8-070 8-081 8-092 8-100 8-104 8-107

All at £1.25 each, post free.

The following frequencies may be suitable for your PYE Cambridge, Ranger, Vanguard, etc., etc. Check up with crystal multiplication data and crystal spec., in equipment manuals for suitability.

```
8.0555 MHz in HC6/U for TX x 18 = 145.000 MHz 2M Mobile £1.25
44.7666 MHz in HC6/U for RX x 3 + 10.7 MHz = 145.000 MHz 2M Mobile £1.80
```

8-100 MHz in HC6/U for TX × 18 = 145-800 MHz for RAEN £1-25 45-0333 MHz in HC6/U for RX × 3 + 10-7 MHz = 145-800 MHz for RAEN £1-80

12:0833 MHz in HC6/U for TX x 12 = 145:000 MHz 2M Mobile £1-60 8:7825 MHz in HC6/U for TX x 8 = 70:260 MHz 4M Mobile £1-60

29-780 MHz in HC6/U for RX x 2 + 10-7 I	МНz	
		Mobile £1.65
6·74666 MHz in HC6/U for RX x 12 — 10·7 M = 70·260		Mobile £1-60
11.710 MHz in HC6/U for TX x 6 = 70.260		

NEW FREQUENCIES FOR POPULAR CHANNELS:

44:593333 MHz in HC6/U for RX x 3 + 10.7 MHz = 144:480 MHzF.M. Channel £1-80
45:016667 MHz in HC6/U for RX x 3 + 10.7 MHz = 145:750 MHzRepeater Out£1-80
8:063888 MHz in HC6/U for TX x 18 = 145:150 MHzRepeater In £1-65
4:031944 MHz in HC6/U for TX x 36 = 145:050 MHzRepeater In £1-65
4:027777 MHz in HC6/U for TX x 36 = 145:000 Mobile £1-65
4:013333 MHz in HC6/U for TX x 36 = 144:480 MHzF.M. Channel £1-65

NEW FREQUENCIES now available :

1.6202 MHz and 1.6184 MI	Hz in	HC6/U	(spaci	ing I ⋅8 I	kHz) at	£۱۰	80 each
33-6666 MHz in HC6/U							£1-60
43-333 MHz in HC18/U							£1.70
46-666 MHz in HC18/U							£1.70
47·3333 MHz in HC18/U							£1.70
48-3333 MHz in HC18/U							£1.70
58:000 MHz in HC18/U				•••			£1.70
10-866667 MHz and 9-975						for	£1.70

Prices for specially manufactured SENATOR Crystals are as follows (made to Ministry of Defence Standards):

50-149-9	kHz in HCI3/U						£4-60
150-499	kHz in HC6/U					• • •	£3.85
450500	kHz in HC6/U						£3.50
501—999	kHz in HCI/U				•••		£4.50
I·000 I·39	MHz in HC6/U						£3.20
I·40 — 20·00	MHz in HC6/U	(18/U 8	25/U	over 5	MHz)		£2.00
20.00 - 59.99	MHz in HC6/U	; HCI8	/U ; H	C25/U			£2·25
60.00 - 79.99	MHz in HC6/U	; HC18,	U;H	C25/U			£2·50
80.00 -114.00	MHz in HC6/U	; HCI8	/U ; H	C25/U			£3-00
114.00 140.99	MHz in HC6/U	; HC18	/U ; H	C25/U	• • • •		£7.00
141.00 175.99	MHz in HC6/U	; HC18	/U ; H	C25/U			£8·75
176:00 200:00	MHz in HC6/LL	· HCI8	$\mu_1 \mapsto H_1$	C25/LL			£12.00

Mail Order SENATOR CRYSTALS Dept. S.W., 36 Valleyfield Road, SW16 2HR

GUIDE TO BROADCASTING STATIONS

16th Edition

Hiffe & Son Ltd. 160 pages 60p (inclusive of p. & p.)

CONTENTS

Long- and Medium-Wave European Stations: Some L.W. and M.W. Stations outside Europe: Short-Wave Stations of the World. Stations outside Europe: Short-Wave Stations of the World: European Standard Frequency Transmitters: Short Wave Broadcasting Bands: Wavelength and Frequency Conversion: European Television Stations: European VHF Sound Broadcasting Stations: Internationally Allocated Call Signs.

Available from stock:

PUBLICATIONS DEPT.

SHORT WAVE MAGAZINE
55 VICTORIA STREET, LONDON, SWIH OHF

"DX ZONE MAP"

In four colours, on durable paper for wall mounting, 35in. wide by 25in. deep. Giving essential DX information—bearing and distance of all parts of the world relative to the U.K., the 40 Zone areas into which the world is divided for Amateur Radio purposes, with major prefixes listed separately. Distance scale in miles and kilometres. Time scale in GMT. Marking of Lat./Long. close enough for accurate plotting. Hundreds of place names, mainly the unusual ones, and most of the rare islands.

With new Prefix List revised to January 1972.
Price 85p

including postage and special packing in postal tube to avoid damage in transit.

Publications Dept.

Short Wave Magazine Ltd., 55 Victoria Street, London, SWIH 0HF (01-222 5341/2.)

ADVERTISERS INDEX

	Page
Amateur Electronics (G3FIK)	776
B.I.E.T	720
B.I.E.T J. Birkett	769
British National Radio School	774
Canley Engineering	767
Derwent Radio	769
E. & E. Services	772
Echelford Communications	771
	772
Eddystone Agents Ensign Electronics	770
C3USC	
G3HSC G.W.M. Radio inside back	112
Hamgear Electronics	724
Heath (Clausester) I td 71	
Heath (Gloucester) Ltd 714	4, /13
Holdings Photo Audio Centre	772
(Trio) Imhofs inside back	201128
J Beam Engineering	773
Joins Radio	774
K. W. Electronics K. W. Developments, Ltd.	761
K. W. Developments, Ltd.	774
Lowe Electronics inside front	
M & B Components	713 769
	768
N. 11	770
	774
Mosley Electronics	722
Gerald Myers	774
North West Electrics	725
P. & P. Developments	775
Partridge Electronics Ltd.	765
Radio Shack Ltd 721, 770	, 775
The Radio Shop (Hudders-	
field)	771
R. T. & T. Electronics Ltd.	722
Scientific & Tech. inside back	cover
Senator Crystals	726
Shure Electronics	723
Small Advertisements 76	4-768
Smith, G. W. (Radio)	724
Solid State Modules	728
Spacemark	771
SSB Products	728
Stephens-James	720
Strumech Engineering	771
S.W.M. Publications back	
720, 726, 763, 766, 763	7, 768
Taurus Electrical Services	772
Reg Ward & Co. Ltd	769
Waters Electronics	774
Western Electronics Ltd. 716	
	719
Chas. H. Young Ltd	728

SHORT WAVE MAGAZINE

(GB3SWM)

No. 352 Vol. XXX FEBRUARY, 1973 CONTENTS Page 729 Editorial—Clubs 730 Communication and DX News, by E. P. Essery, G3KFE... Solid-State Receiver for Two Metres, 736 Concluded, by J. H. Jones, G3GBH ... 738 Top Band Converter for Car Radio Adaptable 30-Watt Transmitter, by F. G. Rayer, A.I.E.R.E., G3OGR ... 739 VHF Bands, by A. H. Dormer, G3DAH 743 The Month with The Clubs-From Reports 748 753 R.A.E. Questions Answered—May 1972 Specially on The Air 760 Mobile Rally Dates Fixed 760 Managing Editor: AUSTIN FORSYTH, O.B.E. (G6FO/G3SWM) Advertising: Maria Greenwood Published at 55 Victoria Street, London, SW1H-0HF, on the last Friday of the month, dated the month following. Telephone: 01-222 5341 & 5342 **Annual Subscription:** Home: £2.75 (£3.00 first class) post paid Overseas: £2.75 (\$7.00 U.S.), post free surface mail Editorial Address: Short Wave Magazine, BUCKINGHAM, England **AUTHORS' MSS** Articles submitted for Editorial consideration must be typed double-spaced with wide margins on one side only of quarto or foolscap sheets. Photographs should be lightly identified in pencil on the back with details on a separate sheet. All drawings and diagrams should also be shown separately, and tables of values prepared in accordance with our normal setting convention-see any

publication.

© Short Wave Magazine Ltd.

issue. Payment is made for all material used, and it is a condition of acceptance that full copyright passes to the Short Wave Magazine, Ltd., on

727

60p

MATEUR RADIC CHAS. H. YOUNG LTD.

The Widest Range of Components in the Midlands.

★ G2AK ★

"J" BEAMS 2 metres and 70 cm. FULL RANGE IN (50p) AERIAL ROTATORS: (25.00 (50p) CD AR 22 ROTATOR (25.00 (50p) CD AR 10 ROTATOR (25.00 (50p) CD TR 44 ROTATOR (25.00 (50p) STOLLE AUTOMATIC 2010 (25.00 (50p) KW TRAP DIPOLES (15.00 (27p) KW TRAPS—WITH INSULATORS (25.00 (50p) KW BALUN (25.00 (50p) KW GROWN (25.0
AERIAL ROTATORS: CD AR 22 ROTATOR CD AR 10 ROTATOR CD TR 44 ROTATOR STOLLE AUTOMATIC 2010 KW TRAP DIPOLES KW TRAPS—WITH INSULATORS KW BALUN FEEDER 75 ohm d 49 (25)
CD AR 10 ROTATOR £20-00 (50p) CD TR 44 ROTATOR £47-00 (50p) STOLLE AUTOMATIC 2010 £26-00 (50p) KW TRAP DIPOLES £15-00 (27p) KW TRAPS—WITH INSULATORS £4-50 (20p) KW BALUN £2-30 (10p) FEEDER 75 ohm yd 4p (25p)
CD AR 10 ROTATOR £20-00 (50p) CD TR 44 ROTATOR £47-00 (50p) STOLLE AUTOMATIC 2010 £26-00 (50p) KW TRAP DIPOLES £15-00 (27p) KW TRAPS—WITH INSULATORS £4-50 (20p) KW BALUN £2-30 (10p) FEEDER 75 ohm yd 4p (25p)
CD TR 44 ROTATOR
STOLLE AUTOMATIC 2010
KW TRAP DIPOLES £15-00 (27p) KW TRAPS—WITH INSULATORS £4-50 (20p) KW BALUN £2-30 (10p) FEEDER 75 ohm yd 40 (25p)
KW TRAPS—WITH INSULATORS £4.50 (20p) KW BALUN £2.30 (10p) FEEDER 75 ohm yd. 4p (25p)
KW BALUN £2.30 (10p) FEEDER 75 ohm vd. 4p (25p)
FEEDER 75 ohm vd. 4p (25p)
RIBBON FEEDER 300 ohm vd 4n (25n)
STRANDED 7/-029 and 32/0-2mm. COVERED 140ft. £1-87 (25p)
AERIAL INSULATORS RIBBED CERAMIC ed. 121p (16p)
DIPOLE CENTRE PIECE CERAMIC ea. 122p (10p)
POLYTHENE LINE ROPE 100 lb. 100 yd 63p (16p)
200 lb. 100 yd £1·25 (16p)
400 lb vd. 2+p (16p)
LOW LOSS COAXIAL CABLE 75 ohm yd. 13p (24p)
LOW LOSS COAXIAL CABLE 50 ohm vd. 25p (24p)
HI GAIN VERTICAL 14 AVQ £24-50 (50p)
TRIO RECEIVER 9R 59DS £49.50
TRIO RECEIVER JR 310 £75.00
EDDYSTONE ECI0 Mk. II £86.00
KW RECEIVER 202 £140-00
CODAR RECEIVER CR70A Mk. II £27.50
CODAR DRECELECTOR DR 40
CALSON DIGITAL CLOCKS 24 HR. FROM £7.50
HAMMERITE PAINT (All cols. S.A.E. for list) from 19p
"RAYMART" ABSORPTION BAND CHECKER
1-8 MHz-32 MHz £5-25 (25p)
(Carr, shown in brackets)

Chas. H. Young Ltd. address. Enquiries S.A.E. Fast Mail Order. 021 236 1635

No C.O.D. Please print your

170 - 172 Corporation Street, Birmingham, B4 6UD

G3EKX S.S.B. PRODUCTS G3EKX

SPECIALLY MATCHED VALVES FOR LONGER LIFE

PAIR MATCHED 6HF5's R.C.A. ... (20p) ... (20p) ... (20p) £5.50 PAIR MATCHED 6146 R.C.A. PAIR MATCHED 6146B R.C.A.

STATE REQUIREMENTS, SAE.
CRYSTALS !! Brand new metal cased. Mixed
types. From 20! K/s to 110 Mc/s. Plenty 2 to 9 Mc/s.
plus thousands HC 18/U miniature. From 60p each
+ 5p P & P. Essential a s.ae. is enclosed with each
letter/order. 2·5 Mc, 24 Mc/s. Spot On! 75p ea. + 5p P & P

SUPERB R.C.A. ROTARY RELAYS. 12v. D.C. input (with hold in coil). Ideal for aerial switching 160m. to 2m. Changeover contacts. (3-sets). Only (24p) ea.

TRIO 9R59DS. New stock ... £49.50 TRIO 783710—New Transceiver ...
EDDYSTONE ECI0. Mk. II
EDDYSTONE 924. Power packs ...
EDDYSTONE 898 S.M. Drive
EDDYSTONE 935. G.P. Speaker £180.00 £86.00 £9.50 TRIO SP5D. Speaker TRIO VFO 5 (TS500) €4.50 *** £21.00

All gear advertised is **BRAND NEW**. Boxed, ready for immediate dispatch (very safely packed). Please add carriage. (Part exchanges)

URGENTLY REQUIRED
RECEIVERS/TRANSMITTERS
etc. GOOD VALUE GIVEN.
WRITE IN CONFIDENCE

7 LITTLE CASTLE STREET. **TRURO** Tel. DEVORAN 862575 CORNWALL

SOLID STATE MODULES

Telephone: 0484 - 23991

63 WOODHEAD ROAD, SOLID, LOCKWOOD, **HUDDERSFIELD, HD4 6ER**

MEMBER OF THE AMATEUR RADIO RETAILERS ASSOCIATION

NEW! SSM EUROPA 10 METRE TO 2 METRE SSB TRANSVERTER

We have applied the same design techniques, which made our 2 metre receive converter such an outstanding success, to a transmit and receive converter. 200 watts PEP input for 100mW 10 M drive. 2 dB receive N.F. all in an 8^{+} × 4^{+}_{2} × 3^{+}_{3} cabinet. This unit plugs straight into YAESU/SOMMERKAMP gear. Initial orders so good that current delivery must depend on our suppliers' deliveries. Price: £58-50.

NEW! We have now a very comprehensive stock of J Beam aerials and

NEW! 3GC CRYSTAL CONTROLLED CALIBRATION GENERATOR

I MHz I00 kHz 10 kHz outputs, all easily received at 2 metres. No unwanted outputs. Internal stabilised mains. P.S.U. or external battery operation. Size: $4\frac{1}{4}$ " x $1\frac{3}{4}$ " front panel $3\frac{1}{4}$ " deep. Ideal for H.F. or V.H.F. use, Price: £16:00.

SPECIFICATION COVERING ALL OUR VHF CONVERTERS

- ★ Noise figure 2 dB. Gain 30 dB.
- ★ Dual gate MOSFETs in RF and mixers for excellent overload and cross modulation characteristics.
- ★ All housed in aluminium cases, stove enamelled silver hammer with black trim.

THE SENTINEL 2 METRE OR 4 METRE DUAL GATE MOSFET CONVERTER

PLEASE NOTE THAT OUR 2-4 MHz and 4-6 MHz CONVERTERS ARE NOW DOUBLE CONVERSION. By far the most popular converters. Stock IFs for 2 metres:—2-4 MHz, 4-6 MHz, 9-11 MHz, 14-16 MHz, 18-10 MHz, 14-16 MHz, 18-20 MHz, 23-25 MHz, 24-6 MHz, 28-30 MHz, 4 metre IFs: 4-47 MHz, 18-20 MHz, Size: 2½" x 3" x 1½" except the 2-4 MHz and 4-6 MHz, 2½" x 4" x 1½". Price: £13-75.

THE SENTINEL M.F.

Receives 2 metres on a conventional M.W. B.C. receiver. IF output 0.5 to 1.5 MHz for 144–145 and 145–146 MHz in two switched bands. 'OFF position switches M.W. aerial straight through to receiver. Double conversion design with two switches crystal oscillators. No frequency multiplication. Size: 5.7 x 12°, front panel 4° deep. Price: £18-73.

Now becoming very popular:

THE SENTINEL X DUAL GATE MOSFET 2 METRE CONVERTER

This 2 metre converter is a de luxe version of our well established Sentinel converter. Contains internal mains power supplier but can be used with external batteries. It features an RF gain control to reduce cross modulation and overload of the mains receiver and may be switched between mains and battery. Size: 5" x 12" front panel 4" deep. It uses fundamental crystals on the required frequency i.e. no multiplication. It's from stock: 4-6 MHz and 28-30 MHz. Price: including P.S.U. £19-50.

Want to improve your present 2 metre receive system

- THE SENTINEL LOW NOISE FET 2 METRE PRE-AMPLIFIER ★ Low noise figure I dB. Transistors selected for low noise figure.
- ★ Gain 18 dB, 12v. D.C. at 5 mA. Isolated supply lines.
- ★ Very good for bringing converted business gear up to scratch. Also helps IF breakthrough by increasing the wanted 2 metre signals and gives greater selectivity. Price: £6-50.

Want to receive 70 cms. cheaply but well?

SM70 70 cms. CONVERTER

- ★ Low noise figure 4.5 dB.
- ★ IF output 144-146 MHz. By using the 70 cm. converter with a 2 metre converter you can have a high performance 70 cm. unit at a low price: £13-75.

SPITFIRE 2 METRE AM. TRANSMITTER—5 watts input, £22-00, matching modulator, £10-00.

T.B.C.I. Top Band to Medium Wave converters, £7.50.

SOLID STATE 9 MHz GENERATOR—£11.00 less filter and crystals, £25.00 with XF-9A filter and USB and LSB crystals.

Yaesu Musen equipment from stock, KVG 9MHz filters, Plessey SL600 series ICs and other components as previously advertised, in stock.

We believe that all units and components advertised will be ex stock, but you can always ring for confirmation. Call in any time to have a look at the stuff. G3MXG.

SHORT-WAVE Magazine

EDITORIAL

Clubs

Ever since SHORT WAVE MAGAZINE saw the light of day 35 years ago we have, consistently as a matter of policy, given space to the Club interest—that is to say, the reporting of Club activities and the maintenance of records affecting the Club movement in the U.K. Amateur Radio context.

This policy has always been severely criticised, in the sense that the space we give is "wasted" or of "no interest to the reader." But the reasoning behind our policy was (and still remains) simply that it is mainly through the Clubs, nation-wide, that the practical interest in Amateur Radio is maintained locally and new adherents gained.

Over the years, we have seen—and continue to see—a great many newsletters and Club journals devoted to the activities and interests of local groups. In many instances, these compilations run to several sheets of photostat or roneo and really represent mainly the enthusiasm of the individual charged with their production—in other words, while at the early stage expressing his ego, when he wants to give up or pass the chore to somebody else, the production dies. We have noticed this too often and can now practically foretell when such-and-such Club's bulky newsletter will cease to appear. It is almost axiomatic that the more ambitious a Club newsletter is at its beginning, the shorter it has to live. The membership is either unable or unwilling to keep up the flow of material, or is really not much interested in the compiler's labours anyway.

On the other hand, we do see excellent examples of what a Club newsletter ought to be—the facts of immediate interest clearly stated on a single sheet, with no attempt to extend coverage beyond what directly concerns the local membership.

Of course, so far as we are concerned, we shall continue to support the Club interest as we always have done over the years—in fact, it could be said that the present strength of the Amateur Radio Club movement in the U.K. (with the prospect it has always held for future recruitment) is largely due to the support and influence of SHORT WAVE MAGAZINE.

Auchin Forsyll

COMMUNICATION and DX NEWS

E. P. Essery, G3KFE

WINTER has not, to the time of writing, produced the real Christmas-card weather, the only hazard to /M operating having been fog: but the winter on the bands, at least under the period we are reviewing, has been pretty poor during the average amateur's operating hours of an evening, certainly on the HF bands. Chez G3KFE the situation has not been assisted by a keen young relative who volunteered to lop a tree. The offending big branch, all of fifteen feet long came down all right, but carried away the LF aerial in the process; and to add insult to injury he discovered, the hard way, that green apple-wood is reluctant to burn! Oh, well, that long-wire was due for a spot of preventive maintenance anyway . . .

Sad Note

Observant readers will know that G2DC is one of our most regular and knowledgeable correspondents on the DX scene, and for years has lightened the load of your scribe by his efforts. Jack has been taken to hospital after a stroke, and at the time of writing it is understood he will be out of action for a whilehe has been quite seriously afflicted. No possibility arises of having the rig at the hospital, so he is no doubt feeling pretty fed up. Our best wishes for as complete and as speedy a recovery as possible.

The Bands

Your conductor has already indicated his own personal view of conditions; but it must be said that not everyone would agree with him, particularly those who can get on during the times when most of us are at work.

Let us make our start, as usual, with Ten, a band which the correspondents have, in the main, "treated with ignore."

GW4BLE (Newport, Mon.) found a short-skip opening over the Christmas holiday which filled in a few vacancies in the countriesworked list, such as France and Portugal! In addition, QSO's were had using SSB (to the 18AVT/WB aerial at fifteen feet) with CR6GO, CX6AM, KP4DJE, KG4FG, TJ1BB, YV3ZS, ZE1AA, ZE4JW, 9J2DT, 9J2XZ and 9J2LF. The latter, incidentally, would like his regards passed on to his old pals in U.K., and particularly to G3LYW with whom he lost touch many years ago. 9J2LF's call, for the record, was G3LWF.

A nice long letter from W6AM (Long Beach) this time; Don has been giving all the bands quite a going-over, as usual, but his 28 MHz entertainment has been by way of listening to the Oscar return signals, almost every W district and Canada having been logged. Each pass has produced signals, usually on a dipole, but quite often signals have been better on a rhombic, each time a different one, from his collection. On a different tack, W6AM, although he has a station to dream about by most people's standards, can always find something which can be improved around the place. The latest move is to provide timber framing on which to mount the eighty relays, which have to be used to switch the rhombics, in such a manner as to reduce to a minimum the interaction between aerials and any consequent loss of gain on a particular aerial.

During the two weeks prior to his letter, G3NOF (Yeovil) found Ten dead at times when he could monitor. Around mid-December there were a few openings to W in the mornings. SSB QSO's were knocked up with W1, W2, W3, W4, ZS1JP, ZS6AWU, ZS6U, ZS6XP and 9J2RC.

Fifteen

G4ALG (Reading) has acquired an FT-DX401 and been trying it out to dipoles. While nothing exotic has been worked yet, encouraging reports have been obtained from WA5UVS/KP4, VE3BVD, W2CRW, WA3ATX, WA4SQM, WA5PHP, W8BT, W9IRH and 9Y4EH.

G3RFG (Henlow) comes back to the scene at this point: Stan's CW seems to have forsaken Ten. and to have not ventured lower than Fifteen, where he worked K1AKV. K4GSU. K8BPL, PY1DVU, PY2BGA. PY7VHB. VE2WQ, W3ARC, F5XB/W2, WØEUX. W2CSO. WA3ONE. WB4BMR. WN3TLC. W4JBO. W4LHW. WN4ZXJ. W5BSR, W6KTB. W8DAW. W9BR and W9BLT.

A first report from G4BKY (Dursley) who has, on HF, an LG50 transmitter and AR88 or RA-1 receivers, to a choice of TA33 aerial or 180 feet end-fed strung around the garden. With six watts, and CW, WN8NSZ has been raised on Fifteen. With the big rig, all call areas other than W6 and W7 have been worked in Novices, plus WISF, WA2DLH, K2JUV, and WAØUGJ. Incidentally, the TA33 can be loaded up, without tuning units, on Forty and Eighty to get OSO's on those bands, and even takes power on 144 MHz!

Rhubarb! So says G3ZPF (Dudley) who reckons conditions have been dismal of late, although David has managed to tangle with SSB from CR7FM. PZ1DR. ZS6ATA. HK3CXW. VO9HCS (Aldabra) G4AMJ/VP9 (so that's where our wandering boy is!). 9K2BO. ZL3UY, ZD8TS, EP2SP, W1, W2, W4, W8 and WØ.

For GW4BLE there were a few pickings, notably CT2BG, KP4DJE, KP4DPN, KV4AD, KV4CI, PJ2MI, 6W8AL, ZM3JC, 9H3WPD, 5N2AAN and 9G1HE.

The only 15-metre contact W6AM reckons worth noting is one on December 10 with VR3AC (Fanning). Another who has only one contact to mention is G3JFF, via G2NJ—he has been, naturally enough for an RNARS member, interested in the /MM's and was pleased to cross swords with JA5CEQ/MM when the latter was just south of Bombay.

Comparisons between a couple of fixed beams, and the Quad, were

of considerable interest to G4AMT (Land's End), and in the process Terry found VP9GE, G4AMJ/VP9, 3V8BB, VQ9HCS, A4FA, VK5FH, VK5MF, KV4CI, 9J2DT, VK6LF, VK6HE, FR7AE, and all W call areas on sideband, but only W and VE on the kev.

G3NOF, despite changes to just about all the machinery, still has TVI on this band, which is a bit limiting. However, out of TV hours there were contacts with CR7ZZ, FL8NA, FL8OR, VK5PB, VK5SU, W1, W2, W3, W4, WA6AXE/KG6, Wb5DJA, ZD8RR, ZE1CL, ZL3PD, ZL4RB, ZS4LW, 9G1HE, G91HO, 9J2DT, 9K2BQ and 9L1JT. In addition were gotaways like FL8BC, FY7AE, and TJ1BB.

Now Twenty

GW3ZQN (Cardiff) is still using the M. & G. rig and spent his time on Twenty, in the main, conferring with SM, LA and DK stations, who seem to have better command of English than many Europeans. One amusing contact was with an SM on Christmas Eve, who was operating from a Swedish High School, with 30 or so pupils listening to the proceedings. The QSO ended up with all the youngsters simultaneously wishing GW3ZQN a Happy Christmas over the air.

One OSO of G4ALG's was with HB9XTZ for his first HB9 contact, otherwise operator being G5AXC, who did the honours running just four watts p.e.p., while Stephen had the full 400 watts output of his transmitter, which seemed faintly silly! Other contacts of note were with JR1VMC, VE2DKK, WAIKLF, VE3XQ, SV1EC, W2JIV, W3ANZ, WA9ZWL and ZR2A.

CW-only is the rule at G3RFG, who connected with KØORK, K3YVA, KV4AB, PJ2NR, PZ1AP, UWØIN, VE2DEG. VE3DMO. VE3EU, VE3RIT, VE5XC, VE6AIF, W2ZT, WA2NYR, W2WY, WB2KJO, W3HBJ/3, W3URE. W2AA/4, WB4QKG, WB6PNJ, WB6VGF, W7NW, W8GE, W9BPW. W9ELG. W8MWN, W9GDT, W9KHU and 8P6AE.

G4BKY had a pretty thin time on Twenty, with mainly EU's worked, although he had a leavening of W's sprinkled in the log.

Twenty for G3ZPF yielded some



The Barbados Amateur Radio Society now possess a KW-2000B for their DX activities. Left to right here are 8P6BN, 8P6AZ, Carlibean Airways manager John Maxwell (who shipped the rig over) and 8P6DS. They operated the gear as 8P6SJ/4 for the recent J-O-T-A Scout event.

amusement at the Europeans hollering for some W to help them get over to VR3AC, who was very weak over here. Otherwise, there were W1, W4, VE8RCS, EP2JP, VK6MK, ZC4DS, MP4TEE, A4FA, A4FD, PZ1DR, SU1MA, ZB2A, 9M2DQ, ZL1BKR, KV4AA, 4W1BC, OX3JW, 3B8CO, to fill the pages of the log.

At GW4BLE the GPO wallahs have still not turned up with their ferrite rings, so TVI remains his problem. However, SSB was used during non-TV hours to hook up with CT2AO, FP8CT, IZ9LMK, MP4TEE, 9Y4EH, PY7ZAK, 9M2DQ, ZC4DS, VE8DJ, ZB2A, 9G1HE, XT2AE, G4AMJ/VP9, 5R8BF, ZD8RR, 4S7PB, 8P6DV, PZ2AB, TU2DB, 7Q7LA, ZD8KO, 9H1BX, VE7KC and 4W1BC.

The antenna set-up at G4AMT is now a two-element beam firing E-W at 35 feet and another firing N-S at forty feet, which have given quite encouraging results, especially bearing in mind the hills in the near locality of the shack which screen in some of the desirable directions. On SSB, all W call areas were worked by the short path, plus W6, W7, and W9 the long way round, VE1-8, VP9GE, G4AMJ/VP9, OX3GT, OX5AA, OX3ZI, OX3JW, 3B8AW, FØADO/FC, VQ9DC, VO9HCS (Aldabra), VP9K, VK6EB, VK6VW, VK6JY, VK6TF, VK6HR, VK6FN, VK2TX, VK5TJ, VK7CL, and VK9XI (Christmas Is.)—all these VK's being short path around 1330z—EP2TC, UH8BX, 9M2DQ, M1D, FB8ZZ, TF5TP, 7X2HS, KL7BZO, KL7HFQ, JY6HFM, HI8XPA, ZB2BL, XE1IIJ, KH6BB, ZL1VY (with the ZL beaming West and G4AMT looking East, at 1800z), PZ1DR, VU25MX and YBØAB. On CW the pickings were CT3AS, West coast W's and smaller fry.

14 MHz has always been a favourite band with G3NOF, who has returned to the fray with a The early-morning vengeance. opening has not been starting until 0830, and the path to VK has been open till 1030 but not strongly; the short path opening has been around lunchtime, accompanied by some Asians. Africans have been good from 1700-1900 accompanied by S9 signals from W6, W7, VE7, VE8, and ZL's over the pole around 18.30. The band has stayed open on occasion to 2100, but often has been out by 1900 unless one takes into account occasional short-skip openings to GM till sometimes after midnight. Don made his number on SSB with A2CCY, FC2CG, ET3DS, G4AMJ/VP9, HR2WTA, JX3P, JY9VO, K7GGJ, K7LET, K7ZIA (Utah), KV4AB, KZ5JF, OX5AY, PZ1DR, PZ2AB, SVØWU (Rhodes),

VA6NQ/6, VE6PP, VE6SF, VE7BEN, VE7HN, VE7ATV, VE7MT, VE7TL, VE7YF, VE8MA, VE8DJ, ST2SA, TN8BK, VK's, WA7SSZ. W7GSP. WA7RDK, W7GVA (Nevada). W7HQC, W7KT, ZD8KO, ZD8RW, ZD8TS, ZE3JU, ZE6JA, ZL1ABO, ZL1AH, ZL1AVS, ZL1PZ, ZL4BC, ZL4BO, ZS's, 3B8AW, 3B8CJ/MM, 5R8AD, 5R8BF, 5Z4GK, 5Z4OB, 6W8DY, 7P8AD, 7Q7LA, 9G1HE, 9N1MM and 9Y4EH.

Next we come to the batch from W6AM, who offers 5R8AG, VU2NI, VR3AC (who gave him 59 plus ten when the rest of the W's were at RS55!) and JA1MWI/BY on CW, plus 9K2AU, VR3AC, 5X5NK, JY9VO, VK8CW, EA5AX, 9H4G, and JY9LOM on SSB.

BRIEF DX DATA

Call

Details

W2CTN John M. Cummings, *The*QSL Manager is now a
Silent Key. *Vale*.

MI M1C, Tony, is QRV all bands CW/SSB; QSL via I4FTU. M1D, try 14170 or 14220 kHz around 0700 - 0800. QSL via I4FTU, Giovanni Olivari, Via Giaime Pintor 6, I-47037, Rimini (Forii), Italy.

TY5ABK Will be there till March. Afternoons, 21300 or maybe 28542 kHz. QSL via W8CNL.

4W1.. Try British Commonwealth Net, 14170 kHz for 4W1BC; or 14248 kHz, Wed. or Fri., with 7Z3AB, 1330z.

"5X5NA" This station, reported on Twenty, is phoney. Real 5X5NA has been QRT since June last.

"JAIMWI Claiming to have been at he Chinese Trade Fair, Kwangtung. Not known by JA1ZZ, and JA's say the signals are coming from the wrong direction!

4K1C 14180 kHz, 1730, 1830, 14200 2340z, is from U.S.S.R. Antarctica base Vostok. Operator's name Rem.

ZL3KK/C Chatham Is., often 3780-3790 kHz, 0730-0830z. QSL to ZM4CR.

Reporting the HF Bands

One of the advantages of school holidays is that the younger element can get on the air after some DX—G3ZLP (Bristol) did just this, with his HW-100 and ground-plane, and contacted JA1, 2, 3, 5, 6, all W call areas, VK's, ZL's, KP4DLC, KP4DTN, UA9IS, UAØ's, OD5LX, EA8FH, KL7MF, 9L1QH, YK1OK and suspected phoney "ZF1SB"—although the latter call is in the Call Book.

For G2HKU (Sheppey) things seem to have been livelier than of late; Ted offers JH1PUR, YA1DT (a new country), ZB2A, ZL1KN, ZL1VN, ZM1BMK, ZL3PD, ZL3RS.

G4AWT (Doncaster) gives details of a /MM contact on 14026 kHz with the 37,000-ton Swedish tanker Seaswallow (SLJD), operated by SM7EVO, while off the coast of East Africa, bound for Genoa, to arrive by February 2. So SM7EVQ/MM should be workable again on Twenty.

Snippets

The BARTG Spring RTTY contest covers the period from 0200z March 24, till 0200z March 26, although not more than 36 hours of the 48 can be operated, taking rest periods of at least 2 hours. Use the ARRL countries list, but count KL7, KH6, and VO as separate countries. Exchange RST, message number and time in GMT. Score 2 points for each two-way RTTY OSO in one's own country, outside one's own country ten points, plus a bonus of 200 points for each country worked. The final score is obtained by multiplying QSO points by the number of countries worked, then adding this to a second number obtained by multiplying one's total country points at 200-acountry by the number of continents worked. Contests logs and further details from Ted Double, G8CDW, 89 Linden Gardens, Enfield EN1-4DX.

G6XJ, of Eddystone fame, writes to say that he is off to ZL again, with a visit to VK after six months in New Zealand, the calls being ZL2ACN and VK3AMM. It is also hoped to return via ZS, but the ZS authorities are not at the moment prepared to grant a call without Arthur sitting the ZS version of R.A.E.!

A merry letter comes in from G3YRR (Grimsby) who has solved the problem of the capacity hat on his vertical in a novel way—it blew off and only one of the five components was recovered, so Charles tried tuning up and raised a station in Caracas—no more panic! On a different theme, G3YRR has been practising his Swedish, and finds it useful in odd ways—he was trying on the band and got a YA back to a CQ this way, who turned out to be a Swedish engineer.

Piracy again. G3XFH (Bristol) operates only CW on 7, 14, 21, 28 MHz, but is troubled by a pirate using his call on Eighty. Anyone meeting the guy, please treat with the chop!

G5LC's settling down to radioand-caravanning in retirement didn't last long; Leslie comes out of retirement to do six months for the old firm in New Zealand and put the show on its feet as a change from the old-age pension.

From G3ABG we once again have the details of the WAB contests, dated as follows: HF Phone, March 11; HF CW, March 25; LF Phone, April 1; LF CW, April 8-in each case 0900 to 2100z. The HF contests cover 14-21-28 MHz, the LF 1.8. 3.5 and 7 MHz. Score five for each station worked (you can work him again on a different band for another five points), times a multiplier of one for each WAB area worked, plus one for each DXCC country. Note that if a WAB square lies over two counties, each county's bit scores separately. Overseas stations give RS(T) plus serial number, U.K. stations give the same plus, WAB area number and county. In either home or overseas cases, if you hold a WAB Book you add that to your contest exchange. Logs, within fifty days after contest, go to Norman Booth, G2DSF, 49 Baggrave Street, Leicester. For all other details, contact G3ABG, QTHR. And don't forget that the whole exercise is aimed at earning money for the RAIBC.

From YLRL we have the details of the results of the October-November 1972 "YL Anniversary Party", from which we notice that G8LY was operating in both the CW and the Phone legs, worthily to uphold the honour of the U.K. YL's.

Changing our theme completely, we have a welcome letter from W4WFL/1, which encloses a photostat copy of a letter regarding HV3SJ, from which it seems that the authorities are keen to have him off the air, and are withholding grants to enable the Collins-line gear to be repaired—it is almost completely u/s now for want of funds. It seems strange that the Vatican should be acting in this way, when HV3SJ is such a popular station, with amateurs all over the world, and when at the same time there is a station on the air, 9H3WPD from the Pope John Peace Laboratory, commemorating World Peace Day.

We had almost forgotten the existence of "DX-pedition of the Month" activities, due to the absence of any *Bulletins*, until one arrived a day or so ago, explaining that there had been a bit of a hiatus with the DOTM Bulletin but not, they say, the QSL-card side, saving the odd cases where a station using DOTM facilities is tardy with the sending of logs. For the record, DX-pedition of the Month address is Box 7388 Newark, New Jersey 07107.

The "International Symposium of Radio Hams in the Satellite Era" (golly!) is for June 24-29 in 4 x 4; there will be papers on subjects of amateur interest, not to mention a programme of events for the ladies. For more details, write to Mrs. Y. Bar Uryan, P.O.B. 16271, Tel-Aviv, Israel.

An interesting letter from G3WW (Wimblington) details the situation as far as the use of the Robot SS/TV camera by U.K. stations is concerned, as stated by the MPT. The allowable bands are, for a two-year period at the moment, all 40, 20, 15, 10, and 2 metres. Specification: 128



Christopher Zeal, G4BGM, 57 Wordsworth Drive, Bletchley, Bucks, runs a Codar A.T.5 for the LF bands and a Heathkit DX-40U to explore the DX possibilities. His Ae. is a G5RV-type with a Z-Match. Though working local phone on Top Band, his main interest is CW—and he can swing either a pump-handle or a semi-auto key with equal dexterity.

lines per picture, plus or minus 8; Aspect ration 1:1; Horizontal frequency (frame) 16 2/3 plus or minus 1; Vertical frequency 7.68 secs—limits 6.79 to 8.68 secs; Horizontal sync pulse 5 milliseconds, mominally; Vertical sync pulse 30 milliseconds nominally; FM subcarrier sync 1200 Hz; black 1500 Hz; white 2300 Hz. This information appeared in a letter from the Ministry to G3WW, but we would assume that in effect it makes it legal for any station to acquire Robot SS/TV gear, or any other to meet this standard, and use it on the air.

Forty

Quite a wodge of stuff comes in from G2NJ (Peterborough) on 7 MHz, QRP and /MM-collecting activities. Perhaps the most interesting is the letter from ON4TA, who figures so large in the QRP reports. André's forbears came from Birmingham 150 years ago, and he himself spent a couple of years in Frintonon-Sea during World War I. He has been fifty years on the air, and gave up use of high power back in 1969. Nowadays, his *input* is less than two watts, and often no more than 0.5 watt—with 800 milliwatts

input he has worked VE3AU on Fifteen at 549, and switched to phone for a report of RS45! About 60 W's and 15 VE's have been raised with inputs of less than two watts -mainly CW because André is not particularly a phone man. He has also worked SM6CQU with 1.8 watts input on Two, on which band he has no crystal, but a 12 MHz VFO multiplied up-for we HF types to talk of stability, André's VFO shows a drift of plus-or-minus 8 Hz on the counter at two metres! That is, he says, the result of patience; but your conductor would suggest it is darn good engineering as well.

Still with QRP, G2NJ mentions G3GQE (Brighton) using one watt, and then he goes on to the /MM stuff. Here, first he gives detail on the two-amateur ship, m.v. "Sugar Producer" (GYNL) whose picture we showed recently—G3ZXH/MM had a highly successful trip and in the first ten weeks each had worked 800 stations, while G3ZXH hoped to top the 1000 mark before he got back to England. In addition there were contacts with LA2MA/MM, off the Pembrokeshire coast, and 4Z4GG/MM who was in the Adriatic.

G8HX (Mansfield) still works

Forty in the main. However, Frank's letter is concerned more with the question of Top Band, of which more anon, and of awards to be obtained in Europe. G8HX has a system for filing QSL's towards any award he may be working for, by the use of a loose-leaf file, which means that at the flip of a page, he can see how many he has got and how many are needed for any one of a dozen awards he may be after. A system—that's what G3KFE needs!

Forty for G3RFG means CW, as with all his operation, and with this mode Stan managed to raise on 40m. JA10HV, JA5ACF, KP4DJX, PY1DPP, PY2FQP, PY7BBX, UA9MAX, VK2EO, VK3XB, W1FGT, G3SKR/W2, W3DBT, W3DQZ, W4NH and WB5AOF.

Only one contact on 40 metres is reported by GW4BLE, who worked CT2BG after they had hooked up on Eighty and the latter had asked Stephen for a QSY to Forty. Very little time also was spent by G4AMT, as the coax switch was cannibalised for another project—bad boy!

for another project—bad boy! GW4BCC (Swansea) has 150 watts and an AR88LF coupled to a full-wave rectangle fed in the middle of one of the long sides; with this he has worked ON4TA's 800 milliwatts, as well as VK3XB and a string of W's. Sad to say, Rob is fighting a bout of TVI, but is slowly making progress.

For G2HKU it was all CW, with PY6AGI, UI8OB, VE3AKG and ZC3BI.

Special Activity

A letter from G8EUS, John Douglas, notifies us that BBC staff in Glasgow are hoping to operate a special station under the call GB5SC to commemorate the 50th anniversary of the start of broadcasting in Glasgow from station 5SC in March 1923. The dates of their activity will be March 6-10, and they will be specially interested in QSO's with other BBC staff and with OT's who recall those early broadcasts.

Net

A net has been formed for holders of G3ZZ—callsigns, meeting on the first day of each month, 3725 kHz plus-or-minus the QRM at a start time of 2000z to 2030z. Details from

G3ZZY, or phone Tavistock, Devon 2827

International Contests

Last time out we mentioned the ARRL DX Contest in some detail; this time there is just space for a reminder that the dates are February 3-4 and March 3-4 for Phone, and February 17-18 and March 17-18 for the CW ends.

Eighty

GW4BLE has always, from SWL days been keen on 3.5 MHz in the DX context, and his comments are therefore of considerable interest. He feels there are not many DX types in the real sense on the band, most people favouring its use for semi-local and round-EU working, taking their bit of DX if and when it is there for the asking. Of those who complain so bitterly about the DX net and its operation—and there is not all that much U.K. support for the DX net—Stephen is prepared to lay a small stake that the complainers haven't a clue about what is involved in organising a DX group of any sort! His own 80m. bag for the month, using the 18AVT and 240 watts SSB, came to DJ7ZG/ CEØA (Easter Island) CT2BG, FP8CT, JX9TM, OHØNJ, KV4CI, XE1IIJ, ZL2BT, K3WEU/6Y5H, 6W8DY and all but the seventh W call area, plus VE1-2-3.

G4AMT is in dispute with the Clerk of the Weather, who ordered a series of gales which carried-away his 3.5 MHz aerial three times! It is now down from its usual 75 feet to 45 feet and will stay there till the weather eases a bit, but there was a noticeable difference in the DX audible. However, not to worry, the following stations were angled for successfully on SSB: XEIIIJ, OY7BD, KZ5PW, ZL4KF, G4AMJ/ VP9, WA1PND/VP9, VP9GR, and various Eastern W and VE stuff. CW was also used to work East Coast W/VE signals.

For G2HKU the current month was not heavily Eighty-orientated, but several successful S8-S9 SSB contacts were made with 9H1BX.

G3RFG next; Stan has bookings to offer from JA9BE, K1ZJA/2, K2QIL, K8MFO, VE1ABX, VE1EVL, VE2LI, VE2WA, W2AO, W2FB, W2VV, W2HXI, W2JVU, W2MUM, W5MCO and YV1AD, all of course on CW.

COUNTIES TABLE

TOP BAND

Callsign	Counties CW	Counties Phone	Total Score
GM3YOR	71	48	119
GW3ZQN	39	66	105
G3VLX	33	41	74
G4ASV	3	69	72
G4ALG	44	27	71
GW3WSU	_	57	57
G3YPT	44	8	52
G4AXP	_	43	43
G3DCS	14	_	14
This is the l	ast appeara	nce of th	is Table.

OSL Addresses

W4WFL/1 writes to let us know that he has taken on the QSL chore for WA1RDH/VQ9. U.S. amateurs send an s.a.e., others an addressed envelope and one IRC, to BM/W4WFL, London, WC1V-6XX. On a different tack, Morgan is pleased to relate he has just made DXCC from the /1 location, although it was a bit of a sweat waiting for the last few cards, and he lays a bet that now he is over the 100 the cards will positively roll in!

A list from G3NOF contains FY7AE, to WA4WTG; ST2SA, Box 253, Medani; FL8BC, to P.O. Box 4, Djibouti; FL8OR, Box 1279, Djibouti; TN8BK, to JA4BLY; 9LIJT, to WA4ZYQ; G4AMJ/VP9 to G4AMJ; ZD8TS to G3WDV; 9G1HO, U.S. Embassy, P.O. Box 194, Accra; A2CCY, to PO.. Box 298, Francistown; VA6NQ/6, P.O. Box 592, Calgary, Alta.; 7P8AD to VE2JH; JX3P, to LA6OL; JY9VO, to P.O.Box 5089, Amman; 9N1MM, to W3KVQ; 5V7YH, to VE3GHL; 6W8DY, to VE4SK.

Top Band

G2HKU feels one of the troubles with Top Band is the over-emphasis on what he calls the super-DX rather than on the counties; this in Ted's view must demoralise many others. In addition, he would like to see details of the aerials and the earths used by stations who really can raise the super DX, rather than lists of stations worked. A good point. Turning to his own list, we

see SSB exchanges with GM4BBL in Shetland and PAØPN, plus CW with GM3WDF, GW3UCB and PAØRCH.

G8HX has deserted Top Band for these many years, but Frank still has a feel for what goes on. He suggests a ladder based on the idea of working all British Isles and counties, by prefixes, as a replacement for counties alone.

One does not normally think of W6AM in terms of Top Band, but Don came on during the Dec. 9-10 tests and worked 23 stations around the States—a pity they were not 23 G's; G-W6 on Top Band would stir thing up!

G4ALG comes in with a score for the final tabulation, although this last few weeks has seen desertion to to the attractions of the HF bands with the new rig. However, in his earlier letter, he had some good points to make. He also feels there is too much stress on super-DX and he would like to see a combined score for counties, or even a separate ladder for each mode, with no countries, so as to cater particularly for the stimulation of inter-G working.

G3ORP (Maidstone) has 166 feet of Inverted-L aerial at fifty feet, with which he has had many Trans-Atlantic contacts, with such as KV4FV W1BB/1, VE3's, W2EQS,

W31N, W5SZ in Texas, and K8RRH, with signal reports varying from S4 up to S8. The ground system seems to comprise four 68-foot and four 132-foot counterpoises plus other stuff, and the indoor tackle is the Drake R4B-T4XB line.

GW3ZQN thinks it would be fun to nominate a certain prefix, for example G3G--, as the "prey" for a period, and to score points for each one you work. Quite a thought, but a bit of hard work for the few unfortunate G3G stations on the band who suddenly find themselves faced with a pile-up to get through.

For G4ASV, activity has been a little thin since mid-October, as he is at University and has to study. However, in slack times, he worked four new counties, Anglesey, Moray, Nairn, and Monmouth, plus SSB contacts with HB9AMO and DL8PC.

Now we come to G3YMH (Staines). Ron is in opposition to all the others, being the only one who reckons activity is just the same as it ever was, and tries to explain it all away in terms of the normal change of activity from summer to winter conditions, plus people's short memories. On a different tack, Ron agrees that the inter-G CW activity is lower than it used to be, but he defends this by asking, from the point of view of a regular keypuncher, why it is considered good

to work them on the key when you can have a nice solid S9 SSB contact? On the DX front, G3YMH's CW accounted for 4W1AE, K2GNC, W1BB/1. W1HGT. K1PBW. WA2SRO. VE1MX. VE1AXT. W8KWN. WISG. WASIJI. W3BUR W4BSB, W2EOS and PY1DVG, with gotaways in KV4FZ. EP2BQ, VE3EK, and many W's. However, the VK skeds have not been very good, no hearings at all this end, and G3YMH only heard once in VK. at 1912z on December 29, at 229.

Conclusion

That's it once again. Your letters and comments and whatever, should be sent in to arrive on February 6, latest—a pity it has to be so tight—addressed as ever to "CDXN," SHORT WAVE MAGAZINE, BUCKINGHAM. Till then, keep digging.

Editorial Note: After February 6, closing dates for the receipt of reader-correspondence for this feature will be: Tuesdays March 13, April 10, May 8 and June 12—allow at least one full week for airmail delivery, otherwise post over the week-end immediately preceding, first class. Always use the QTH given—simply CDXN, Short Wave Magazine, Buckingham (England).

R.A.E.—NOW SUBJECT No. 765

We are informed by the City & Guilds of London Institute, 76 Portland Place, London, W1N 4AA, that our old familiar "Subject No. 55" has been renumbered No. 765—this should be quoted in all enquiries. The R.A.E. syllabus for 1973-'75 and question papers for the years 1970-'71-'72 are now available as one package at 25p, post free, from the Sales Section, City & Guilds.

GETTING THE MAGAZINE

Though SHORT WAVE MAGAZINE should be obtainable to order through any newsagent, we receive frequent complaints that this is not so, or that it is received very late. This is in spite of the fact that our bulk orders for wholesalers and retailers are always despatched—and we do mean always—at least two days before the monthly publication date, the last Friday in the month.

The cost of a direct-subscription order placed with us is £3.00 for a year of twelve issues, first class posting

(or £2.75 second class) despatch being on the day before publication. Many 100's of readers pay by banker's order, for which we can supply a form. Orders, with remittance, to: Circulation Dept., Short Wave Magazine, Ltd., 55 Victoria Street, London, SW1H-0HF.

BIT SURPRISING

It will probably interest many people to know that Oscar VI, now being much talked of in the VHF context, is a rectangular box about 6½ x 12 x 17in., weighing 40 lbs. (at take-off level) and 50% covered with n.p.n. silicon solar-cell panels to keep up the power supply. The PSU consists of a rechargeable 6 amp/hour nickel cadmium battery with a nominal terminal voltage of 24v. The aerials are a 10-metre dipole contrived from an ordinary carpenter's rule, with quarter-wave spikes made of no more than piano wire for the other frequencies. Yet, with hardly more than one watt of RF output available, Oscar VI is giving amateur VHF communication between Continents and over thousands of miles. You might say "Well, wonders will never cease".

SOLID STATE RECEIVER FOR TWO METRES

FINAL LAYOUT AND CONSTRUCTIONAL DRAWINGS

J. H. JONES (G3GBH)

PART I of this article appeared in Short Wave MAGAZINE for January and here we take it up from p.683 of that issue.

On the subject of the possible second IF stage around 1.6 MHz, to compensate for loss of gain and to increase selectivity, this could be built as an extra unit—it is a matter of individual choice and some experiment.

At present-day prices the tuning dial and mechanism can cost almost as much as the rest of the receiver. The

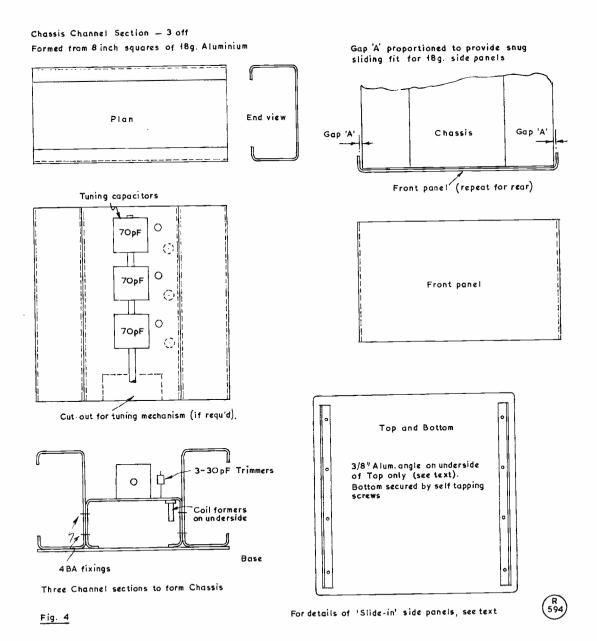


Fig. 4. Useful Constructional Drawings

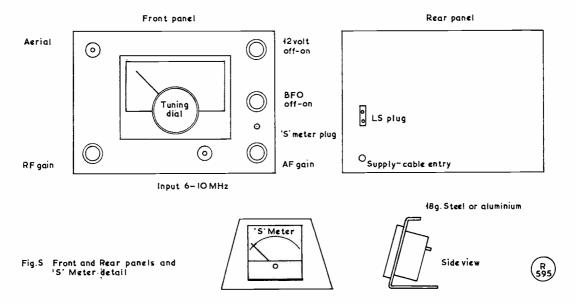


Fig. 5. More Constructional Layout Diagrams

T.U.5 slow motion drive was found to be a very adequate substitute. This type of drive normally has a 2½in. diameter dial, immediately in front of the panel, fastened to a flange by three small screws. This was discarded. A semi circular scale, as large as panel room will allow, was drawn on an oblong of stout white card and stuck direct on the panel. From thin tin-place a circle, with a thin needle extending from it, was cut and fashioned to fit in place of the original dial. The needle portion was turned through 90° to present a "knife edge" needle to the scale when fitted in position.

Again using thin tin plate, a scale cover and window

was cut and bent up and the corners soldered. The window was backed with transparent plastic and the cover bolted into place using 6 BA bolts and nuts. A 2in. diameter knob completes the tuning control. The dial needle and the dial cover were painted black, using quick drying enamel. The front panel and the S-meter panel were spray painted, light blue, using a car touch up Aerosol.

The aerial input and the tunable I.F. input on the panel are standard Belling Lee coax sockets. The Smeter has a short screened lead and connects via a phono type socket on the front panel.

ELECTROMAGNETIC COMPATIBILITY

This is another term to be added to the jargon. Shortened to EMC (or emc), it means the problem of keeping radio transmissions out of audio-frequency circuitry, e.g. as when an amateur transmission comes out on local hi-fi equipment, or on the electronic organ in the nearby church—or even on next door's electric cooker (which has happened!). The radio amateur's attitude should be that such interference is a matter between the owner of the equipment and its manufacturer—though he should be prepared to try to help by putting in RF chokes and filters here and there (in mains leads, audio input circuitry, etc.) to eliminate or minimise the interference.

The trouble is that much audio circuitry has the built-in capability to rectify RF transmissions where the field strength is high enough—as when you are on 80m. SSB with full power and your neighbour has put on his stereo hi-fi to listen to a few records.

Years ago, we wrote an Editorial on this very subject,

pointing out the pitfalls that could face the amateur identifying himself on AM (as it then would have been). The theme of that comment was the "mutual antagonism" (as we called it) between various modes of transmission and methods of reception. It is now dignified by the term Electromagnetic Compatibility—but the problem remains the same. (Surely it should be Incompatibility.)

SIDEBAND AT SEA

All deep-sea vessels operating telephony services for long-distance communication are now changing over to SSB and Coast stations are to be similarly equipped over the next two years. This I.T.U. ruling applies at present only to the maritime wavebands but it is considered desirable (according to a note in G2BVN's Region I News) that the Amateur Service—sharing the 1.8 and 3.5 MHz bands with the maritime services—should show willing by likewise declaring Sideband telephony as the only acceptable mode for the future. And with this we are in entire agreement.

TOP BAND CONVERTER FOR CAR RADIO

SMALL TRANSISTORISED UNIT

THIS is a simple converter to work into a car radio Rx for the reception of signals on Top Band. An incoming signal at 1·8-2·0 MHz is mixed with the output of a crystal oscillator at a nominal 2·6 MHz. The beat output at 600-800 kHz can be tuned at around 450m., MW band, on the car radio.

It is essential to connect the converter to a loaded whip Ae. sharply resonant on Top Band. This is because the RF side of the converter is relatively broadly tuned and requires the selectivity conferred by the tuned whip to avoid break-through of strong signals off-frequency. In other words, swamp effect can be minimised if the loaded whip is itself tuned for Top Band.

As regards construction, the coils may be the only items to be difficult. However, by using miniature canned coils, on standard 3/16th in. dia. slugged formers, with cans to match, L1 and L3 can be two layers of 34g enam. close-wound at about 3/8th in. in length and L2 one layer of 24g. enam. wound over L1. By soldering a 470 $\mu\mu$ F capacitor across L1 and L3, it was found that (using a GDO) their tuning range was about 1·8-2·6 MHz by adjustment of the slugs; this alters slightly when the cans are put on. The actual transistor used for Tr1 is not at all critical—any of the usual RF types should do.

For the prototype a piece of $2\frac{1}{2}$ in. by 2in. Veroboard was used. Size overall will be determined by the coil dimensions. A small dural box, such as a Verobox, with room for a PP6 cell, the switch and Ae. sockets will do admirably.

Setting Up

First check that the oscillator is working by measuring current when a 9-volt battery is connected. Current should be around 0.5 mA when Tr1 is oscillating and this can be obtained by peaking the slug of L3. RF can be detected at the collecter of Tr1 either by an RF sniffer or by monitoring on a receiver tuned to the crystal frequency.

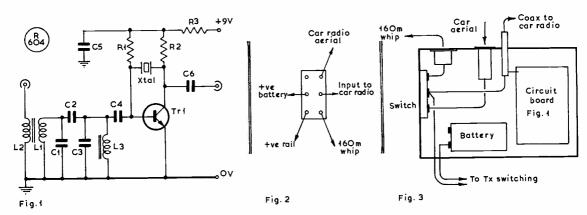
Now connect your mobile whip to L2 and take the output of the converter to the car radio, tuned to around 450m. (MW) and, with the car radio gain turned well up, tune for a signal on Top Band; then peak the slug of L1 for maximum response.

Next, try adjustment of the slug of L3 to find whether the signal can be still further improved. It should be found that the slugs can be set up for maximum signal in the area of Top Band in which you are interested. The car radio tuning dial can be "visually calibrated" to correspond to Top Band coverage.


Wire the switching as shown in Fig. 2, using a DPDT toggle. If you are operating a transmitter from the car then the lead to +ve battery should be broken and taken either to your Tx/Rx switch, or the appropriate relay contacts, so that when the Tx is on, the converter unit is off.

Values for the circuit shown herewith can be: C1, C3, 470 $\mu\mu$ F; C2, 33 $\mu\mu$ F; C4, ·002 μ F; C5, ·033 μ F; C6, ·001 μ F; R1, 820K; R2, 4·7K; R3, 10K; Tr1, BC107, BC108, BC109, or similar RF type, not critical; Xtal, 2·6 MHz.

Editorial Note: This is the sort of circuit with which one can do quite a lot of experiment. Being untuned at the front end, it can be made frequency conscious by using a fairly sharply tuned input, as explained. The circuitry and notes are due to G3UJF and G4APA, writing in Compass Points, the newsletter of the Dartford Heath D/F Club.



Details for the Top Band car radio converter



Front view of the completed transmitter, as described in the text. Controls are: Top left, grid-anode switch for meter; below, aerial loading and PA tuning; lower line of controls are send/receive switch, netting switch and drive level adjustment. Main dial is VFO tuning.

ADAPTABLE 30-WATT TRANSMITTER

BASIC DESIGN — EASILY
CONSTRUCTED
THREE-BAND OPERATION

F. G. RAYER, A.I.E.R.E (G3OGR)

THE circuit of this transmitter has been the subject of a good many changes from time to time, and is in fact one which can quite easily be altered in various ways. The maximum input is 30 watts CW, or AM with an external modulator, but it also does very well with 10 watts input, so is also suitable for Top Band (160 metres).

It was built to try interchangeable coils in the VFO, buffer and PA, and this method of band-changing is a successful one. A great advantage of using such coils is that if interest is only in one band, such as 160 or 80 metres, it is only necessary to fit coils for this, and regard the equipment as a single-band transmitter. Yet if later a change of band is wanted, all that is required is to substitute inductors for this. There is also some latitude in the way the stages are used. As example, if the VFO tunes about 1.75-2.0 MHz this will give coverage of Top Band and Eighty, the buffer being used as a

doubler for the latter band. On the other hand, with the VFO on 3·5-3·8 MHz for 80m., doubling allows working in the 7 MHz band. So though buffer and PA coils have to be changed to move from one band to another, in some cases the VFO coil may remain the same.

Tx Circuit

This is shown in Fig. 1, and brief details of each stage should prove useful: (see overleaf)

VFO: V1. This is a well known and reliable circuit, and one in which frequency and coverage are easily modified. L1 is a miniature plug-in coil, to simplify changes of band, as already mentioned. In view of the fact that plug-in coils are used, the VFO tuner VC1 has a numbered dial, and it is intended that exact operating frequencies be read off the receiver. It is, however, in order to fit a VFO scale calibrated in frequencies, or to log these, so that the frequency of operation can be taken from the VFO. If so, the adjustable core of L1 must be locked, and a check ought to be made with the aid of the receiver and a crystal marker, or similar means, after changing bands. If the Tx is used on one band only, or on two bands by doubling from the VFO, then the VFO tuner can be calibrated in the usual manner.

The actual coverage given by VC1 is not too important, provided there is reasonable bandspread and operation over the wanted band is possible. Ways of adjusting coverage here are described later.

Buffer: V2. A miniature plug-in coil L2 is fitted for this stage, which may operate straight-through when output frequency is the same as the VFO. Alternatively, by changing L2 this stage can act as a doubler. With this stage doubling, easily enough drive was obtained for the PA. VR1 adjusts SG voltage, and hence output and PA grid current.

Keying for CW is in this stage only, and the way in which this worked out was felt to be very satisfactory. Other ways of keying can easily be tried, as mentioned later.

A switch allows HT to be put on the VFO and buffer only, to adjust grid current, and spot the working frequency with the receiver.

PA: V3-V4. The PA is a pair of 5763's in parallel. These were chosen for their small size and several other reasons. The pair of valves will run up to 100 mA at 300v., or 30 watts input. Also, they are not so large that their presence on Top Band, with 10w. maximum input, is a bit pointless. Nevertheless, should 160m. only be in mind, one valve can be pulled out. In the same way, a single valve here can be used if not more than 15w. will be wanted on a higher frequency band, or if the power supply available will only do for up to that power level anyway.

It was felt necessary to be able to check grid current, so a switch and 5 mA meter allows indications of 0-5mA for grid current, or 0-100 mA for PA anode current. Grid current only needs to be checked occasionally, as when setting up the transmitter or making a wide change in frequency.

The tank coil L3 is selected for the wanted band. Though this means a complete change of coil, it does avoid the possible losses inherent in multi-band coils, or the winding and switching to provide for bands which may never be used.

Some fixed bias is applied to the PA. This can easily be obtained from two 6.3v. heater windings, but can in some cases be omitted without too much disturbance.

Clamper: V5. The presence of this stage arises from keying V2 only. When V2 is operating, PA grid current develops enough bias voltage to cut off the anode current of V5 almost completely. V3-V4 then receive their normal SG voltage, giving usual RF output. When the key is open and drive ceases, V5 conducts heavily, and as a result the PA SG voltage drops to a low level and RF output ceases. VR2 allows adjustment of the clamper operating point.

A clamp valve is most usually found in larger equipment, such as that for 100-150w. It was found to work well in this circuit. Advantages include the fact that there is no actual keying of the PA current, while the total HT drain of the Tx fluctuates considerably less with this method of keying, than with a key in the PA cathode circuit. Even so, it ought to be said that cathode keying can be practical and saves one valve. Incidentally, V5 could be a 6AQ5 or almost any pentode or tetrode of somewhat similar type.

Switching: To some extent control switching is a matter of personal choice. The switching actually included gives a change over of aerial to the receiver. At its simplest, a switch for putting HT on the Tx only would suffice. But at least one set of extra contacts

would be desirable, to energise a relay to change over the aerial circuit to the receiver, and possibly mute the latter. If wanted, with the present method the receiver speaker can be muted automatically by having an extra pole on the switch, connected to complete the speaker circuit on "receive" and wired through a 2-way socket strip on the Tx chassis.

Operating Voltage

The heaters need 2.4A at 6.3v. Removing one 5763 and V5 for low power Top Band and working reduces this to 1.2A if essential.

With the HT supply, the limiting factor is to use not over 300v. and maximum input is 50 mA at 300v. for one 5763, and twice this for the two. SG current is about 5 mA each. The other stages (not forgetting the voltage regulator) draw about 35 mA, so a 150 mA pack is suitable. Naturally the PA can be operated at lower input, but less than 250v. here is not much recommended.

Optional Modulation

Modulated HT can be taken to the PA HT circuit, and a small 15-20w. push-pull modulator will be ideal for this. For Top Band, a smaller modulator is sufficient. In fact for this band a single Class-A modulator using a 6BW6, EL84, or similar valve can be used with complete success.

Construction

Fig. 2 on p.742 shows dimensions on a chassis 5 x 10½in. There is probably no particular reason to follow this exactly, provided VFO, buffer and PA RF circuits are segregated from each other. The panel is 7 x 12in. Panel, chassis and two side brackets were provided with the case listed and are for use with it. No doubt other cases could be employed instead.

The VFO dial listed has a ball-drive in the knob, and VC1 can be fitted to the panel. Other drives could be used. L1 has a screen formed by the container in which it is supplied. Cut or punch the lid to take the coil holder. The can is screwed on after inserting a coil. Wiring should be rigid, though the large values of C2, C3 and C4 tend to swamp stray circuit capacitances.

The VFO dial listed has a ball-drive in the knob, and VC1 can be fitted to the panel. Other drives could be used. L1 has a screen formed by the container in which it is supplied. Cut or punch the lid to take the coil holder. The can is screwed on after inserting a coil. Wiring should be rigid, though the large values of C2, C3 and C4 tend to swamp stray circuit capacitances.

L2 is screened in the same way as L1. A 4 x 5in. vertical screen near L2 as in Fig. 2 helps to segregate the PA valves. For 40m. a screen $1\frac{1}{2}$ x 3in. across the PA valveholders underneath, to separate grid and anode circuits, was helpful. This is not necessary for 160m. or 80m., however.

All RF wiring should be short and direct. With V2, V3 and V4 run a lead from one soldering tag, across to the holder spigot, and on to the heater tag and chassis. This helps to reduce coupling between grid and anode circuits. For the same reason, bend tags 1 of V3 and V4 out a little, and take a lead directly through a hole adjacent to each tag. These leads join at an insulated tag supporting

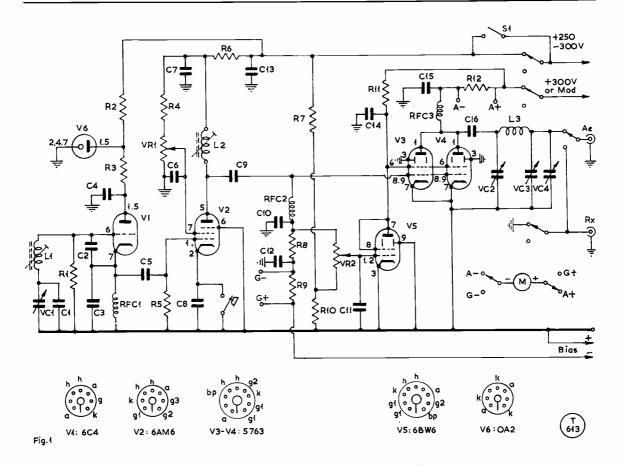


Fig. 1. Circuit of the 30-Watt Transmitter

Table of Values

Fig. 1. Circuit of the 30-Watt Tx

```
= 150 \mu\muF, s/m
                                                                                                     68,000 ohms, ½w.
                                                                                      R1 = R2 = R3 = R4 = R5 = R6 = R7 = R8 = R9 = R9
                                                                                                    5,600 ohms, 5w.
2,200 ohms, 1w.
10,000 ohms, 1w.
100,000 ohms, ½v
                            ·001 μF, silver
                             mica
·02 μF
C4, C6 = \cdot 02 \mu F

C5, C9 = 100 \mu \mu F

C7, C8,

C10, C11,

C12 = \cdot 01 \mu F

C13 = \cdot 0.1 \mu F

C14, C15 = \cdot 002 \mu F

VC1 = \cdot 75 \mu \mu F
                                                                                                    1,000 ohms, 1w.
68,000 ohms, 1w.
                                                                                                     10,000 ohms, \(\frac{1}{2}\text{w}\).
                                                                                                     1,000 ohms, ½w.
47,000 ohms, 1w
5,600 ohms, 15w.
                                                                                    RIO
                            75 μμF min.
                                                                                                     Meter shunt, as
                                                                                                       required
                               sir-spaced var.
                                                                                                     50,000 ohms, 2w. 250,000 ohms,
                            500 μμF Rx type
                                                                                                    carbon
6C4
           VC4
                            2/500 \mu \mu F Rx
       type
RFC1 = 2.5 mH RF choke,
                                                                                                    6AM6
5763
                           min. type

2.5 mH Rx type

2.5 mH, rated

100 mA
                                                                                                     6BW6
```

Notes: Coil values for three bands given in text. Metal work: Home Radio (Mitch.m) BX5 case, BX5A chassis and CU40B flanged member for screen, size overall 12½ x 7½ x 5½in. Jackson 4489/C slow-motion dial. VC2, VC3, VC4 all air-spaced Rx type.

RFC3 on top of the chassis, Fig. 2.

VR2 is fitted at the back of the chassis, as it does not require frequent adjustment.

Leads in the PA tank circuit need to be stout and direct, including direct chassis returns for the frames of VC2 and VC3/4. VC2 is a non-miniature receiver type, which has spacing suitable for 600v. For Top Band, a fairly large value (say 500 $\mu\mu$ F) is convenient, but for 80m. and 40m. this is not necessary, so a component of about 250-300 $\mu\mu$ F can then be fitted.

Meter Switch

This *must* be a break-before-make switch. Alternatively, a 3-way 2-pole switch can be used, with the middle way not connected.

When checking grid current, R9 is across the meter. This is necessary to complete this circuit when the meter is switched to anode current, and has no practical effect on readings.

R12 is the meter shunt for 100 mA. This is most easily made by clipping a test-meter, 6v. dry battery, and 2,000 ohm or similar potentiometer in series, and taking the leads to RFC3 and the 300v. HT line. (No

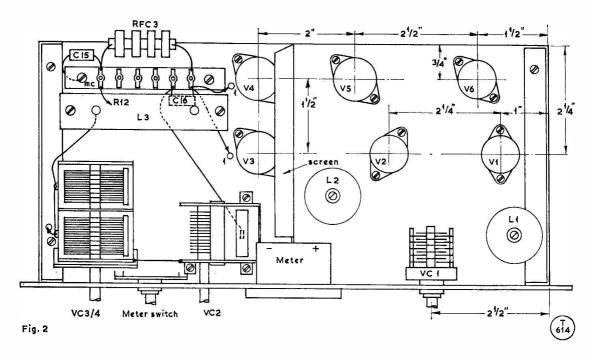


Fig. 2. Layout on upper side of chassis

heater or HT voltages are present.) A short piece of resistance wire can then be soldered across the tags A-A on the meter switch, and adjusted in length until movement of the pot. knob shows that the meter M is reading 0-100mA and agrees with the test meter. One battery lead is disconnected each time one end of R12 is unsoldered to change the length of wire. The whole procedure should take only a few minutes. An alternative would be two meters, one permanently wired in place of R9, and the second in the R12 position.

Grid Current

When the Tx is first used on a band, set the VFO to about the middle of the band, put HT on V1 and V2 only, and adjust the core of L2 for maximum grid current. This should suit the whole band, control of grid current being by VR1. A suitable grid current is about 2 mA for one 5763, and 4 mA or so for the pair. Measurements of RF output, with changes in grid current, show that the latter is not very critical.

The negative bias applied to the PA is not very important, but some 10v. to 20v. or so will be best. This fixed bias helps to reduce the PA anode current, in the absence of grid drive.

Clamp Adjustment

With the Tx loaded into an aerial or artificial load, slowly rotate VR2 from the end connected to R8, until anode current, shown by the meter M, just begins to fall. With drive removed (key open) anode current should

fall to some 10-20 mA or so. If not, adjust VR2 slightly, The actual PA anode current, in the absence of drive is not critical.

PA Modification

If the Tx is for 160m. only, there is no point in having V4. Should the equipment be for AM nattering only, the fixed bias and V5 may be omitted.

For simplification or experiment, fixed bias and V5 may be omitted and the PA keyed in the cathode circuit. Join 3 and 7 on each holder, and take a 0·01 μ F disc ceramic capacitor directly from here to chassis, so that the key jack can be put in circuit. Other filtering depends somewhat on personal notions. A 470-ohm resistor and another 0·01 μ F capacitor, in series across the jack, should suffice.

It was found that the clamp circuit could not be made to operate in the way wanted without some fixed bias for the PA. So in the absence of any fixed bias, V5 can be left out, and cathode keying of the PA can be adopted. It is in fact possible to key substantially more power than this directly.

(To be concluded)

R.A.E. CLASS—GRANTHAM

At St. Hugh's Evening Institute, Dysart Road, a class for beginners on Mondays at 6.45 p.m., from February 5, with A. Ellis, G3PJR, in charge. Enrolment at the class, or the Institute at any time.

HH'BANDS

A. H. DORMER, G3DAH

DESPITE the abnormally high pressure over the whole of the country since the start of the New Year (around 1040 mB) propagation has been little better than average on the VHF bands. Both 2m. and 70 cm. have exhibited minor lifts. but there has been no prolonged. extended tropo, condition for some time. Noteworthy, however, was the two-metre opening towards the Channel Islands on December 18. with GC8AWE on Alderney at enormous signal strength right up into the North Midlands for long periods, and the lift into N/W France reported by G8BKR (Bristol) who worked F1CFO in Caen at 5 & 9 both ways and heard both F1BHL in Calvados and F6CAF in Octeville at good strength. G8GGK also heard EA on this date.

There was a lift in the direction of OZ and DL on December 22, of which the Midlands were able to take more advantage than was the rest of the country. HB9HB was logged by many stations, including GD2HDZ, but this was probably ducting, as there appeared to be little contact with stations in the North and East of France, although G8GPR in Lancs worked F1CCP (Somme) at 5 & 7 both ways. This beacon was also good for about one hour on the afternoon of January 7, during the Two-Metre SSB contest. Two metres and 70 cm. perked up a bit around the New Year, the night of January 2 being particularly good for middle-distance contacts although, almost inevitably, activity on 70 cm. was low.

OSCAR VI

This tantalising transponder continues to transmit tiresomely or, if you prefer, it's a nuisance not knowing when the device will be functional on any particular orbit. Examination of the operational and nonoperational pass data reveals no positive pattern in time or space which would enable one to forecast productive orbits and, of course, even if such a pattern were established, it could not take account of shut-down due to supply voltage difficulties or overloading. the best that can be said is that one morning and one evening pass are likely to be good, the question being -which one? It does seem also that AMSAT are restricting weekday passes in favour of weekend ones. but again, to no positive pattern. They did us proud on Christmas and New Year's Day with the multilingual greetings from the Codestore via the 70 cm, beacon, a particularly pleasant and much appreciated gesture.

Operating techniques have become pretty well established now. QSY on to the frequency of the calling station, send his call, your call, RST and "K" once only and listen for the reply, which is likely to be your call, "R" and a report only, which you acknowledge with "R" and then press on to the next contact. If you can't hear your own signals, you can still call "CQ" and listen on the appropriate frequency with some hope of success.

The Oscar Table herewith shows that in spite of these drawbacks one can work quite a few countries given the patience, 30 certainly and 40 possibly. Several correspondents have remarked on the dearth of GM contacts, and indeed the lists show none at present. There must be some activity from North of the Border. It is unlikely that the latitude has anything to do with it as TF and the Northern VE's are heard regularly. Comment would be welcome.

Extracts From Reports

Interesting to see OT Bob Holmes, G6RH, at the top of this Table. He has been in the vanguard of VHF activity for many years.

G6RH recommends the use of a beam on 29 MHz if space and resources permit. He is convinced that lack of one (he has an inverted

dipole with apex at 30ft.) is the reason why he has not yet made it with W5 and W6 although he has evidence that his signals are getting there. He managed to get into 141 orbits of the first 980 and has made 186 OSO's of which 42 have been with W/VE. Apart from the countries shown in the Table, he has heard CM, KV4, UW6 and UO2. He has logged W and VE stations some minutes after the EU signals have disappeared and the estimated time of the radio horizon has passed, and queries whether multi-hop. reflected signals are responsible for this phenomenon and whether the North Magnetic Pole has anything to do with it. Again, comments would be welcome. COVER

OSCAR VI TABLE
Operating Results
Countries Professor

Operating Results						
Station	Countries	Prefixes				
G6RH	32	DL, DM, EA, EI, F G, GI, GW, HB, HG I, LA, LZ, OE, OH OHØ, OK, ON, OX OZ, PA, SM, SP, SV TF, UA, UT, UG VE, W, 4X4, YU. (186				
G3BHW	29	DL, DM, EA, EI, F G, GI, GW, HB, HG I, LA, LZ, OE, OH, OK, ON, PA, SM, SP SV, TF, UA, UG, UR UT, VE, W, YU. (138)				
EI6AS	28	DL, DM, F, G, GI, GW, HB, HG, I, LA, LX, LZ, OE, OH, OHØ, OK, ON, OZ, PA, SM, SP, UA, UG, UK, VE, W, YO, YU (256)				
G3NHE	28	DL, DM, EA, EI, F, FC, G, GI, GW, HB, HG, I, LA, LZ, OH, OHØ, OK, ON, OZ, PA, SM, SP, SV, TF, UA, UR, VE, W. (277)				
G3COJ	23	DL, DM, EI, F, FP8, G, GI, GW, HB, HG, I, LA, LZ, OH, OK, PA, SM, SP, SV, UA, UG, VE, W.				
G5ZT	16	DL, EI, F, G, GW, HG, I, LA, OH, OK, ON, OZ, SM, SP, UA, W.				
G3DAH	12	DL, DM, EA, EI, F, G, GI, LA, OK, SM, SP, W. (26)				

It is intended that this Table shall run for the duration of Oscar VI activity. When putting in a claim, please show Countries Worked in alphabetical order, as given here, with total contacts made via Oscar in brackets. To keep the Table up-to-date, claims should be made monthly. It is open to U.K./EI two-metre operators only and at present no award status for working through Oscar VI is contemplated. Contacts via Oscar do not count for VHFCC awards. Claims for entry in this Table should be made to "VHF Bands", SHORT WAVE MAGAZINE, BUCKINGHAM.

G3COJ has virtually abandoned terrestrial QSO's and has had the gear set up, with appropriate modifications and muting, for Oscar reception for the last two months. His 23 countries worked indicate that he has not been wasting his time!

EI6AS in Co. Dublin has now completed 21 Trans-Atlantic QSO's with W1, W2, W3, W4, W8, W9, VE2 and VE3, the latter on SSB. Heard, but not yet worked, are EA, EI, OX, TF and 4X4, but he has worked 28 different prefixes, all with 10m. indoor crossed dipoles which, in spite of some fairly severe electrical QRN, give better results than the outdoor aerial.

G3BHW, in sending in his score, mentions his contacts with DM, so just a reminder that as far as we are concerned DM now counts as a separate country for this Table. In any event, recent political moves have recognised the G.D.R. (DM) as a separate entity with country status.

G3NHE clocks up 28 countries with 277 QSO's, but emphasises that this figure repeat-contacts. When deciding what information should go into the Oscar Table, we did consider showing the total number of different stations worked, but the eventually conclusion reached was that each

contact is an achievement, and that it should be this figure for which credit is given. Martin goes on to report that the "got-away" which caused him most grief was VE6IP who, when the tape of the pass was replayed, could be heard calling "CO" for 45 seconds or so right on the edge of the Rx pass-band without registering on Martin's selective eardrums! Discussing signal strength reports 'NHE remarks that, if one is hearing one's own signal well on 10m., then one would expect the station called to receive a similar signal, but this is not always so-there are times when the report is better than expected, the inference being that the distant Rx antenna is probably better than one's own. Further, and far more frequent, is the case where the discrepancy is in the other direction, suggesting that many users of the translater have not yet realised the importance of the 10m. receiving aerial, a point also mentioned by G6RH. confirms that the difference between a long wire, a fixed dipole and a rotary dipole (which he now uses) at 35ft., is phenomental!

Good to hear from G5ZT again, and to know that he is finding Oscar interesting even if time-wasting! His 2m. antenna is an 8-ele. tilted at 4° to the horizontal, and the 10m. a vertical dipole. Tx runs 45 watts to a QQV06-40A.

OSCAR VI — Prediction Data							
Orbit	Date	Time (GMT)	Position	Direction			
1360 1361 1362 1365 1366 1367 1368 1373 1374 1375 1378 1379	Feb. 1	0742 0937 1132 1653 1848 2043 2238 0837 1032 1227 1748 1943 2138	32°E 03°E 26°W 44°E 16°E 13°W 42°W 18°E 10°W 39°W 31°E 02°E 27°W				
1523 1524 1525 1528 1529 1530	Feb. 14	0806 1001 1156 1717 1912 2107	26°E 03°W 32°W 38°E 09°E 19°W	Ň/S N/S N/S S/N S/N S/N			
1535 1536 1537 1538 1541 1542 1543	Feb. 15	0706 0901 1056 1251 1812 2007 2202	41°E 12°E 17°W 45°W 24°E 04°W 33°W	14/5 14/5 14/5 14/5 14/5 14/5 14/5 14/5			

(1) Times shown are for crossings at 52°N. (2) Orbits beyond 45° East or West are not included. (3) To calculate later orbits deduct 5 minutes from the crossing times and add 1° East for every 25 orbits.

VHF Frequency Allocations

The Ministry of Posts and Telecommunications have now formally published new VHF/UHF frequency regulations effective from January 1, 1973. They are as follows:—

430 - 440 MHz

The allocation 432—440 MHz remains as at present but the subband 430—432 MHz is subject to the following limitations:—

(a) Not available for use within the area bounded by 53°N 02°E, 55°N 02°E, 55°N 03°W, 53°N 03°W. (b) Classes of emission A1, A2, A3, F1, F2, F3. (c) Power maximum—10 watts e.r.p. (d) The segment 435—438 MHz is open for Amateur Satellite working on condition that no ORM is caused to other services.

144 - 146 MHz

This band is open for the use of the Amateur Satellite Service on condition that no interference is caused to other services.

The restriction on the use of certain spot aeronautical frequencies in this band remains.

SHF Bands

The 21,000 to 22,000 MHz band is withdrawn and replaced by 24,000—24050 MHz, which may be used by both the Amateur Service and the Amateur Satellite Service. A new band 24,050—24,250 MHz is available to the Amateur Service but not to the Amateur Satellite Service, on a secondary basis.

It has been decided that steps should be taken to regulate the health hazard which can exist due to radio frequency radiation and, as a result, no amateur will be allowed to operate on the 24,000—24,250 MHz band without prior permission from the Ministry.

Reacons

GB3SX on 4m. seems to be back again after a period on reduced power. GB3SC on 70 cm. has also had trouble, and at one time was reported to be operating on the driver only! However, it was back at normal level on January 7.

Is nothing ever going to be done about GB3VHF? The argument for operating it outside the beacon sub-band agreed at Schevingen was that it was a long-established, and by implication much used, aid to both British and Continental operators. As such, one could reasonably expect it to function continuously

and impeccably. GB3GEC remains silent.

F3THF came back into full service on November 11. Details are: *QRG*, 144·002 MHz; *QRA Locator*, Y113d, *QRK*, 30 watts, beaming East. Reception reports should go to:—F8SH, 6 Rue de Pont-Hélé, Kervoalan, 22700, Perros-Quirec, France.

The second French 2m. beacon, F7THF, came into full operation in November from a QTH at 1,150m. in QRA DH15g. *QRG*, 145.960 MHz; *QRK*, 6 watts. Antennae are omnidirectional. This is a pretty sophisticated device designed to transmit information on a number of local parameters as well as to provide a calibration service for the amateur.

Further information from, and reception reports to: F2XP, Jean-Marie Parisot, 18 Grande Rue, Offemont, 900000, Belfort, France. Reports should preferably refer to signal strengths in dB above noise.

Contests

From all reports the 1973 contest season opened with more of a whimper than a bang since conditions for the first of the 432 MHz Cumulatives on January 4 were pretty poor in most parts of the country, although in the North Midlands the propagation and the higher activity level helped the scores along a bit.

Propagation improved to better than average for the first 2m. SSB contest on Sunday, January 7. Both GD2HDZ and G3BW in Cumberland were being worked in the South: Midlands stations were working both French and Dutch and the lucky ones on the East Coast were also able to QSO the nearer Germans. The eight-hour duration of the contest was well justified as contacts were still being made at approximately the same hourly rate at the end of the event as at the startvery unlike the early, two-hour efforts when, after the first hour or so, one was obliged to sit twiddling one's thumbs having worked all the calls heard.

The startling increase in SSB operation on 2m. in the Midlands is undoubtedly due to the advent of the "Liner-2" equipment introduced by Bill Lowe at the Leicester Show in October. There are over 100 of the sets on the go now and, although the output is only 10



At the recent dinner of the Chester & District Amateur Radio Society Arthur Russell, G8AWS (Ellesmere Port, Ches.) the well-known 70 cm. man with a long record of achievement on that band (standing at right) was presented with the Club's "G3FNV trophy" for the third consecutive year—congratulations!

watts and, as supplied, they have restricted frequency coverage, they are giving a very good account of themselves as regards both range and quality.

Some measure of activity during the contest may be gained from a look at the scores. G4BEL (Cambs.) was the first operator heard exceeding the 100 mark (at 1320z) and he finished up with nearly 150 contacts. G3UBX/P (Much Wenlock, Shrops.) had 138 contacts; G8DNK (Leeds) 103 at 1740z; G3JIJ/P (Settle, Yorks.) passed 134 at 1735z and G3YSG/P finished with 156 contacts at 6:55 points per kilometre. Your scribe just managed to scrape home his 100 five minutes before the end of the contest.

Operating was generally pretty good-the absence of carrier and one sideband reduced the QRM considerably within the 100 kHz or so of spread about the calling channel and exchanges were slick and purposeful. The over - enthusiastic bawler was there, inevitably, but the resultant distortion, flat-topping (and in two cases FM'ing) seemed to be making things more difficult for the perpetrators than for the other contestants who weren't being asked for repeats on every other over! Forthcoming Events

The 432 MHz cumulatives for February fall on the 5th, 13th and

21st. February 4 sees the 144 MHz Fixed-Station CW event start at 1000z and continue till 1800z. February 18 is the date for the 70 MHz Open; March 3/4 for the 144/432 MHz Open and March 4 for the 144 MHz Fixed. Seems to be a bit of an overlap there, but it will all work out all right.

VHFCC Awards

Nigel Hydes, G8FDC (Darwen, Lancs.) gains Award No. 173 for his 2m. activities. Operation started in August, 1970 with QRP AM/NBFM, replaced in mid-1971 by a Pye Cambridge with 15 watts to a QQV03-10. The Rx is a Trio 9R-59DS with a Sentinel dual-gate mosfet converter, 28-30 MHz IF. The original antenna was a 6 ele beam inside the shack, but subsequently this was erected outdoors where it remained until the day of Nigel's application for this Award, on which date it collapsed!

Award No. 174 goes to John Field, G3XTT (Abington Vale, Northampton). He doesn't get much time for operating as he is up at Cambridge but, even so, he made over 270 contacts in six different countries since starting in January, 1970, and can show a QSL return rate of nearly 50% to prove at least half of them, thereby supporting his claim for VHFCC on 2m. Initially, the gear was a home-

THREE BAND ANNUAL VHF TABLE January to December, 1972

January to December, 1972							
	FOUR METRES		TWO METRES		70 CENTIMETRES		TOTAL
Station	Counties	Countries	Counties	Countries	Counties	Countries	points
					·	-	
GD2HDZ	34	4	75	16	34	8	171
G5DF	52	6	59	10	33	4	164
G3DAH	34	2	59	17	32	8	152
G3ZMD	37	4	61	13	29	6	150
G3OHH	51	6	57	6	24	2	146
G8CUT		_	63	16	35	7	121
G3NHE			67	17	29	6	119
G2AXI	31	3	48	9	18	3	112
G3YRH	2	1	62	11	24	7	107
G8FUI	_	_	67	11	23	4	105
G8ATS	· —	_	49	9	39	6	103
G8CIW		_	69	15	10	2	96
G8BXX		_	54	7	33	2	96
G3BW	_		79	13	33		92
G3FIJ	12		43	6	15	3	81
GW8FKB	12	2	63	14		3	77
G8BKR	_	_	49		19	2	76
G8AGL	_	_	53	6 9		1	76
G8AGL G4ALN	_	— — — —	40	6	9 23	3	72
	_	_	_				
GM8BDX	_	_	44	12	5	4	65
G8CBU	_	_	41	7	13	2	63
G8ERM	_	_	53	5	i —	_	58
G8DWT		_	48	5	4	1	58
G3PQF	5	1	42	9		_	57
G8DYK			47	9		_	56
G4AVX	-	_	48	8	_		56
G4AJE	_	_	44	11		_	55
G3EKP	23	6	16	5	2	2	54
G8EMS		-	42	4	6	1	53
G3RAF		_	46	6			52
G8COG	_		34	5	12	1	52
G3DAO			39	12	_		51
G8FIH			43	8			51
G8FKL			46	5	_	_	51
G8GJV		_	37	4			51
G8FAG	-		41	2	_		45
G4BKG	_	_	38	6	_	_	44
GM3ZVL	_	_	31	8	_	_	39
F6BQH		_	30	9	_	_	39
GW3CBY	3	1	22	5	6	2	39
G4APV			33	5	_	_	38
G3SMU	5	1	_	_	23	3	32
G8GJN	_		26	5	_	_	31
G8BBV	_		26	3	_	_	29
GM3ZVB	_	_	24	4		_	28
G8BMD	_	_	23	4	_	_	27
G3MEW	_		23	4	_	_	27
G8GBH	_		23	2	_		25
GM3IBU	_		21	3			24
G8FNH	_		20	2		_	22
GM8DRO		_	19	2		_	21
G8BBP	_	_	16	4	_	_	20
G8FVI		_	17	2	_		19
G4AZK	_	_	17	2	_ _ _		16
	_	-	14 14		_	_	16
G8GFW		-		2	_		15
GW3FTQ			13	2		_	10
G8GXE	-	-	9	1	_	t	
G8FSO	_	-	6	3	_	_	9
G8DBX			6	2	_	-	8
GW8CGH	_	<u> </u>	6	2	I —	_	8
	Table -b			for the year	anded De		

This Table shows the final placings for the year ended December 31, 1972. The new Tables started with effect from January 1, 1973, and claims should be sent in immediately to: "VHF Bands," SHORT WAVE MAGAZINE, BUCKINGHAM. The new Three-Band Annual Table for 1973 will start in the March issue if by then sufficient claims are received.

built, 15 watt, CW job with a QQV03-10 in the PA, but this was supplanted in September, 1970 by the HW-17A in use today. The converter is a JXK model and the antenna an 8/8 at 25ft. Principal interest is in contest working, largely dictated by the need to concentrate operating into the short periods which can be spent at the home QTH.

For two metres from Winchester, David Bulpett, G8FWB, gains Award No. 175. He runs 12 watts to a QQV03-10, AM or NBFM, and a 6/6 slot at 30ft. Rx is a valve cascode with BF180 pre-amp into a Trio 9R-59DS. The QTH sounds pretty grim with 200ft. hills masking the take-off from North through East to South, but even so, since February, 1972 David has managed nearly 1,000 QSO's with about 300 different stations, with GM as the best DX. He recommends fitting a TAA570 to the Trio for FM reception, and says that with it he can read NBFM down to S2.

Scottish Notes

Sending in his final claim for the Annual VHF Tables, Bill Wright, GM3IBU, reports that he is off to Kirkwall in the Orkneys early in the New Year, but will be QRV on 2m. from there when he gets fixed up in suitable accommodation. He remarks that if his brief showing in the Tables stimulates a few more GM's to enter the lists, it will have served his purpose, particularly as the appearance of some more GM's might also stimulate a little more Northing on the beams to the South of Hadrian's Wall!

Bob Cochrane, GM8DRQ (Hamilton) comes up with the news that many operators in Lanarkshire are using very low power for local contacts-GM5VG, for example, runs 60 mW with a QRO position to give him 120 mW for the DX! This is very much to be recommended for local working in any part of the country. Bob himself "runs ORO." about 800 mW of NBFM, to be boosted to 90 watts for the DX awaiting him when he gets the GM4 call through. He has gear for video reception on 70 cm. and a standard 432 MHz converter almost ready to go with the 18-ele. beam to give GM8BDX a contact! He has received pictures and sound from GM6AEG/T in Larkhall to give the

THREE BAND ANNUAL VHF TABLES January to December, 1972 TWO METRES

	TWO M	ETRES	
Station	Counties	Countries	Total
G3BW	79	13	92
	79	16	92 91
GD2HDZ	75 67	10	
G3NHE	67	17	84
G8CIW	69	15	84
G8CUT	63 67	16	79
G8FUI	67	11	78
GW8FKB	63	14	77
G3DAH	59	17	76
G3ZMD G3YRH	61	13 11 10	74
GIVRH	62 59 57	îĭ	73
GSDE	50	10	69
G5DF G3OHH	57	6	69 63 62
G8AGL	53	Ö	63
CORVY	23	7	62
G8BXX	54	/	61
G8ATS	49	9	58
G8ERM	53	٥	58
G2AXI	48	9	57
G8DYK	47	9	56
G4AVX	48	8	56
GM8BDX	44	6 9 7 9 5 9 8 12 6	56
G8BKR	49	6	55
G4AJE	44	11	55
GRDWT	48	^ \$	53
G8DWT G3RAF	46	š	52
G3PQF	46 42	ŏ	51
G3DAO	20	12	51
COETH	39 43	12	51
G8FIH	43	9	56 55 55 53 52 51 51 51
G8FKL G3FIJ	46	Š	31
G3FIJ	43	6	49
G8CBU	41	7	48
G4ALN	40	6	46
G8EMS	42	4	46
G8FAG	42 41	4	45
G4BKG	38	6	44
G8GJV	38 37 34	4	41
G8COG	34	5	39
GM3ZVL	31	8	39
F6BOH	30	ğ	39
G4APV	33	Ś	38
G8GJN	26	5	31
G8BBV	26 26	3	20
CMAZVD	24	3	20
GM3ZVB GW3CBY	24 22 23 23 23 21 20	7	27
CODMD	22	3	27
G8BMD	23	4	27
G3MEW	23	4	21
G8GBH	23	2	25
GM3IBU	21	3	24
G8FNH	20	2	22
G3EKP	16	5	21
GM8DRQ	19	2	21
G8BBP	16	4	39 38 31 29 28 27 27 27 25 24 22 21 21 20
G8FVI	17	2	19
G4AZK	14	$\bar{2}$	16
G8GFW	14	2	16
GW3FTQ	13	5	15
G8GXE	15	1	15 10
G8FSO	6	1 2	10
CODDY	19 16 17 14 14 13 9 6 6	156922856764464589553454423252422221322	9 8 8
G8DBX	ó	2	8
GW8CGH	6	2	8

SEV	ENTY CE	NTIMETRE	s
Station	Counties	Countries	Total
G8ATS	39	6	45
GD2HDZ	34	8	42
G8CUT	35	7	42
G8CUT G3DAH	32	8	40
G5DF G3ZMD	33	4	37
G3ZMD	29	6	35
G3NHE	29	6	35
G8BXX	34 35 32 33 29 29 33 24 23 24 23 23 18	2	40 37 35 35 35 31 27 26 26 21 21 18 15
G3YRH	24	7	31
G8FUI	23	4	27
G3OHH	24	2	26
G4ALN	23	3	26
G3SMU	23	3	26
G2AXI	18	3	21
G8BKR	19	2	21
G3FIJ	15	3	18
G8CBU	13	2	15
G8COG G8CIW	12	1	13
G8CIW	10	2	12
G8AGL GM8BDX	9	ļ	10
GM8BDX	Š	4	9
GW3CBY	6	2	8
G8EMS	15 13 12 10 9 5 6 4 2	6 8 7 8 4 6 6 6 2 7 4 2 3 3 3 2 3 2 1 2 1 1 2 1 2 1 2 1 2 1 2	10 9 8 7 5 4 2
G8DWT	4	1	3
G3EKP G8GBH	2	2	2
G8GBH	1	1	2

latter his one and only contact in three years!

GM3ZVB has now completed the 100 mW two-metre transceiver based on the GM3OXX design and is getting good reports with it. GM3OLK has modified a "Cambridge" for both FM and CW. GM3PQU is now on SSB and GM3BOA should be on that mode shortly. The "Liner-2" is making its mark in Scotland as well as the Midlands it seems!

Writing from the Science Department of the Peebles High School, Bruce McCartney reminds us that Edinburgh, the distinguished, scholastic establishments do not have a monopoly of radio amateur students and staff. He is GM4BDJ, and Dan O'Neill, another member of staff, is GM8FRD. Student GM8FYC is still with them. GM8FSP although both and GM8FWS have departed for Heriot-Watt. The School Club runs a two-watt AM/FM Tx and a dualgate mosfet converter into the Telford tunable IF—all quite easily portable and ready for use when the next DX-expedition goes out.

News Items

23 centimetres: With a score of 72 in the Annual Tables, G4ALN (Romford, Essex) has certainly not been wasting his substance, but what isn't apparent is that his 23 cm. activities have already brought him 7 counties and two countries since the beginning of October, 1972. His oversea QSO was with PAØHVA, who runs 100 watts out to a 5ft, dish and whose signal report was 5 & 4 (SSB) and who passed Ken 539. The 70 cm. reports at that time were 5 & 9 and 5 & 7 respectively. The Tx at the Romford end runs 4 watts output from a varactor tripler and feeds a 22-ele. Yagi at 42ft. The Rx incorporates a hybrid ring with the 2m. converter as the IF strip. Very nice going. Incidentally, G3LQR worked PAØHVA on 13cm. the same evening.

G8BYV up in Dereham, Norfolk made it on 23 cm. with ON4HN on December 12 and received a report of "15 over 9"! The same night he was taking video from G6AEQ/T and G6NOX/T. He has had his QSL card from OZ9FR to confirm the 23 cm. contact at 660 km., 5 & 7 both ways! Plans are in hand for a converter for 13 cm. to see what can be done on that band.

Four Metres: G3ZOD (Stockport) is now on this band with 20 watts input to a Pye Ranger and a G3OGR converter, which turns out to be a vast improvement over the old RF-27 job. When he gets his beam horizontal instead of vertical he should go places. Another vertical antenna devotee is G4AZS of Shrewsbury, who is further handicapped by the fact that it is in the roof space alongside the water tank.

Two Metres: GW8CGH (Bridgend, Glam.) is getting the 8-ele. Yagi up and with the 200ft. of height his 12 watts should get him some DX. After 12 years of effort, G3OSS

in Finchley, London finally made it with GD on two metres to get his 16th country on that band. Nice going, Angus.

Three-Band Annual Tables

Our Tables this month show the final placings by bands and overall for 1972 and this year it is to GD2HDZ, Arthur Breese in the Isle of Man, that our congratulations must go. He also qualifies for a year's free subscription to Short WAVE MAGAZINE. Arthur has been a most consistent, and persistent, performer throughout the year and his success is by no means diminished by his attractive callsign. It must be remembered that for every contact he makes, the chap at the other end makes two, one country and one county-two for the price of one, so to speak!

G8ATS looked a probable winner for the 70 cm. Table from quite early on, but the G5DF/G3OHH position has been a bit of a cliffhanger for some time. Our congratulations go to them also.

Finally, thanks to all those who have supported this feature throughout the year. If it weren't for you there wouldn't be a Table, so please keep it up again during the coming vear. All Tables are now open again. The address for claims is, as usual, "VHF Bands", SHORT WAVE MAGA-ZINE, BUCKINGHAM, and the 1973 Tables from January 1st will appear next month.

Deadline

Deadline for the next issue is **February 3.** The address for news, views, claims and comment is: "VHF Bands", SHORT WAVE MAGA-ZINE, BUCKINGHAM. Cheers for now and vy 73 de G3DAH. Keep the tap flowing.

THE MONTH WITH THE CLUBS

By "Club Secretary"

(Deadline for March issue: February 2)

(Please address all reports for this feature to "Club Secretary", SHORT WAVE MAGAZINE, Buckingham.)

OOKING at the files of Club Secretaries kept in Lyour old conductor's office, it occurs to him that, even for those Clubs who do not make a habit of reporting, it would be no bad thing if all Club Secretaries would take the trouble to drop us a line to give the name and address. plus telephone number, for applicants. Quite apart from the mention in these pages, SHORT WAVE MAGAZINE often receives letters from "new chums" or folk who have moved to a different district, asking us to put them in touch with the local Club; it is nice when answering to feel the address we have on file is the right one to contact, rather than someone who held the job some years ago and may not even live in the area any more. Admittedly, in most cases we can get round an out-of-date file card from other sources of information, but it often leaves the enquirer with quite a bit of chasing up to do from whatever leads we are able to supply—if he loses interest en route the club concerned has lost a, maybe valuable, new member.

Westerly Parts

Looking at this file, it is a pleasure to observe on the top a letter from a GI club, the Queen's University of Belfast group, who are back in circulation after some years "in the wilderness." During their move of Hq., all the gear was stolen, and over the past year there have been strenuous efforts to get back on the air, all bands 160 to two metres, saving the 70 MHz segment, plus an AR88 for the SWL element. They foregather on Tuesdays at 2000 and Wednesdays at 1330, at 37 Fitz-william Street, Belfast BT9-6AW. What a pity their photographs of the club set-up were not quite suitable for publishing!

On February 13 and 27, the **Reading** group will be in session, in the clubroom of the White Horse, Kidmorend Road, Emmer Green, Reading (says the new Secretary), and visitors will be very welcome, from 7.30, the starting time.

Every Thursday is the arrangement at **Yeovil**, where the venue is at the Youth Centre, 31 The Park; once each month there is usually a formal lecture, a film show or whatever.

A new secretary also takes over for Bristol's Shire-hampton group, namely G5AQZ—see Panel p.751 for his address—and we are told that the gang can be found at Twyford House every Friday evening; R.A.E. classes are under way, and they hope to be able to run an exam. ecntre at Hq.

On to Cornish where the main meetings are at the SWEB Clubroom, Pool, Camborne, the next one being due on February 1. In addition, there is a Newquay section of the club, who get together on alternate Wednesdays at Treviglas School.

Chippenham have Hq. at the High School for Boys, Hardenhuish Lane, Chippenham, where they can be found on Tuesdays in each week.

The gang at Torbay has a bumper Christmas session with guests from the Plymouth and Exeter Clubs for a Quiz, which the home team won; sixty members and friends were present. On February 24, they will be turning their attention to Radio Aids to Navigation, at the Hq., Bath Lane, rear of 94 Belgrave Road, Torquay.

The North

First, to introduce a new club; this is at **Denby Dale**, where the venue is the delightfully named Denby Dale Pie Hall. Look for them here on the last Wednesday in every month, says the Hon. Secretary, who warrants the programme through the year will have something of interest for everybody. We wish them every success.

Nottingham, marked by the unmistakeable handwriting of the secretary who has been a correspondent for years. Geoff reports a Forum for February 1, followed by a lecture, the title of which will be announced over Radio Nottingham, on the 8th. Then there is an Activity Night on the 15th, and another talk on the 22nd, again to be announced on Radio Nottingham. Hq. is Woodthorpe House (Sherwood Community Centre), Mansfield Road, where they already have a fine rig for the HF bands and a VHF one "in stew."

The lads at **Bury and Rossendale** don't mean to be overlooked, with two successive newsletters and a letter! They congregate at the George Hotel, Market Street, Bury, on the second Tuesday in each month, which gives February 13, this time.

Looking through the programme forecast in the **Derby** Newsletter, one notices the weekly meetings plus extra activities of one sort and another, and in addition it seems to be the case that once a month the Ladies are invited to a programme designed to interest both OM and YL. This must be a good idea, and we would be interested to know how much support it gets from the women. For more details, contact G2CVV—see Panel, p.751.

At Hull there is a programme of weekly meetings, with the AGM coming on January 29. Then there is

For many years identified with the Silverthorn Radio Club (Chingford, London) and now its president, naturally G2HR (standing) was called upon to address the gathering of 60 members and friends on the occasion of their 21st annual dinner dance.



February 2, when G8EAH talks about a Hair Raising Experience; February 9, when the president of Hull Photographic Society will be showing some of his films; and the 16th, when there is a Quiz. That leaves February 23, for Mr. P. Brumpton of the Yorkshire Electricity Board to come along and talk about Power, Distribution and Protection, to round off the month.

There are two sessions in February at Northern Heights; on the first of these, the 14th, there will be either a Ragchew, or, if all goes well with development plans, they may be making a start on Their Project. On the 28th, everyone is invited to bring along their favourite gadget and demonstrate it to the multitude—it doesn't necessarily have to be radio, so long as everyone brings something!

A couple of meetings are down for Glasgow University, on February 1 and 15. The first one is a visit to the Police communications centre, and for the second they have organised a talk on the vital business of chassis work.

On the second and fourth Wednesdays of each month the Blossoms Hotel, Buxton Road, is the venue for the Stockport get-togethers. In addition, February 17 is set aside for the annual dinner-dance at the Ravenoak Hotel.

Middle England

The Newsletter sent in by the Spalding crowd shows a steady improvement in the style and presentation—somebody is taking a lot of time and trouble over it. The Club will be at home to visitors at the monthly meeting on February 16, at Holland Teachers Centre, Knight Street, Pinchbeck—the evening will be divided between film and slide shows covering various past activities, and a rather important discussion on the Ways and Means involved for their Tulip-Time Rally on May 6. On the 23rd, we gather, a party will be going to the Peterborough Club Junk Sale.

Sad to say, the reason for the Lincoln change of

Hq. was the attention of vandals; but, worse, since they have been sharing Hq. with Lincoln Astronomical Society in Westcliffe Street, the attendances seem to have dropped a bit. However, they are not downhearted, and have a full itinerary organised; for example, February 7 features a talk on D/F, followed on the 14th with a project night on building D/F tackle. Then, on the 21st, there is an Open Night, to which, as indeed to all meetings, the lads welcome visitors and ex-members.

The Church House, Erdington, Birmingham is the home of the Slade chaps. On February 9 they are going out, to visit the Motorway Control Centre, and on the 16th there is an Informal Supper. Then on the 23rd comes the talk by Mr. L. Evans, which he has entitled "With a Camera in the Alps."

It is nice to see that Wirral are still going strong, and that the Merseyside societies are working to common ends. They have arranged for G3OKA to come and talk about Sheepskins—awards, to the uninitiated!—on February 7, while on the 21st, Contests and DX-peditionary matters will be the topic.

Now to **Hereford**, and here, despite dismal editorials, we guess that things are not too bad—the members keep on turning up! Look for them on the first and third Fridays in the month, at the County Control, Civil Defence Hq. in Gaol Street.

For the latest information on the Solihull goings-on you will have to contact G4ABV—see Panel, p.751. We can tell you however, that the Hq. is at the Manor

CLUB SECRETARIES PLEASE NOTE

Closing dates for this feature for next few issues are, after February 2, Fridays March 9, April 6, May 4 and June 8. Reports received late cannot be written in. Address: "Club Secretary," Short Wave Magazine, Buckingham.

House, High Street, Solihull.

According to the latest information we have, it looks like February 20, if you want to look in at the **Midland** group, who can be found on that evening at the Birmingham and Midland Institute in Margaret Street.

Twice weekly meetings can be enjoyed if you join the South Manchester lot, Mondays for the VHF chaps at the Club shack, Greeba, Shady Lane, Manchester 23, or the main meetings on Fridays, 2000 at Sale Moor Community Centre, Norris Road. For the latter, February 2 is a Surplus Equipment Sale—visitors are welcome!—And the 9th the second part of a talk with slides by P. Stewart on Radio Astronomy. Then there is February 16, with a VHF Transverter to be discussed, G3GMT leading, and the 23rd for a talk on Batteries by G3VIW. A good idea, this last, for the battery-makers complain that *everyone* maltreats their products, and their complaint has some truth in it.

Wolverhampton's Newsletter gets better each month, and the current issue includes a full list of calls in the Club's "catchment area." Monday evenings are the main ones, each week, but for the beginners a separate Friday date is being run to cover the basics and also to give Morse tuition—we were amused to see that OT's who have lost the knack are also invited! Hq. is at Neachells Cottage, Stockwell End, Tettenhall.

Nationals

Our first in this pile is British Rail, whose News Letter, as usual, contains a long screed from WA5VFW, who really should take up writing seriously—he is hilarious at times.

Still no sign of new officers for the Nigerian group, whose present officials are making all preparations to put the Club "on ice," as it were, in the hands of the president, until the required effort can be found. It is sad that such a live-wire society should find itself in the position of having lots of members but on-one ready to take on the chores—let us hope somebody turns up soon.

The BARTG Newsletter carries more than usual information on RTTY contests and such activities, by way of reports on past ones and details of forthcoming efforts; however, as always, it has its fair share of technical articles pitched just at the right level. Anyone who gets ideas about putting a teleprinter on the air must think seriously about a subscription.

R.A.I.B.C. must not be forgotten in this section; they can always do with supporters on the one hand, meaning people like you and your scribe, and of course anyone blind or invalid and who is interested as SWL or licensed amateur should be put in touch with G3LWY—at the address in the Panel, opposite.

We have a couple of copies of the A.R.M.S. *Mobile News* to hand, covering all sorts of items of interest to the chap who goes in for mobile operating.

The Wireless Preservation Society has sent in a reminder of their existence; viewing is entirely free of charge, and at any mutually convenient time. For details contact G3KPO, address as Panel.

The R.N.A.R.S. Newsletter is one your conductor looks forward to seeing. The latest one has a delightful bit of circuitry on the front cover, warranted to puzzle

any engineer! Once inside, there is news of members, of course, not to mention an admirable collection of funny stories, and some technical articles. Membership now extends to no less than 27 countries.

For Southrons

Those of us in the rest of the country!

A recent AGM saw a reshuffle of officers at Horsham, as is reflected in our Panel. It should be an interesting evening on February 6, at the Guide Hall, Denne Road, Horsham, when G3NPF takes for his subject "Building for 23 cms." In addition we notice an informal session, down for February 20, in the Popular Bar of the Star at Roffey.

Bishops Stortford's Secretary got a rocket from the members for not getting them a mention in this piece—the next date they have is on February 19, details still to be finalised, at the British Legion, Windhill, Bishop Stortford.

For West Kent there are a couple of dates to recall; February 2, when K. Sheldon covers Aerials and Propagation, and February 16, when there will be a special Sale of Equipment. Both these are at the Arts Centre, Monson Road, Tunbridge Wells.

The most important date of the year for **Dunstable Downs** members comes on February 16, at Chews House, 77 High Street South, Dunstable. And what is so important? The AGM, of course.

If you are interested in Transverters for 144 MHz, make the effort to attend the February 20 get-together of the Acton, Brentford and Chiswick chaps, when G3CCD will describe and demonstrate his own solution to the design problems involved.

At Basingstoke the booking is for the first and third Saturday in each month, at Chineham House, Popley. The former, for February, is a Beginners and Natter night, while the latter is set aside for a showing of the W1BB tape-and-slide lecture.

February 1 sees a visit by K.W. Electronics to Cray Valley to demonstrate the range of equipment they make. The Natter session follows on February 15. Looking on a little, the impact of the proposed VAT on Amateur Radio has not been much considered in the Clubs, saving at Cray Valley, where on March 1, G3WVP looks into this question. All meetings unless otherwise notified are at the United Reformed Church Hall, Court Road, Eltham, London, S.E.9.

A Special General Meeting on February 12 is considered to be necessary by the Echelford group committee, to ask the members to ratify a change in annual subscription. It is hoped to get the business over fairly quickly and follow with a Natter Nite.

For **Southdown** on February 5, the subject will be "Frequency Division Multiplex" with G8CVV doing the explaining at the Victoria Hotel, Latimer Road, Eastbourne.

The Mid-Sussex newsletter currently to hand is not very recent, but from it we can deduce that the group can be found at Marle Place, Leylands Road, Burgess Hill, and that they have meetings on alternate Thursdays at the Hq. However, details on the activities are lacking, possibly due to an AGM towards the end of January.

Looking at the **Bedford** menu for February we see a

quick starter on February 1, when G3XKB talks about Receiver Comparisons, followed up by Alan Hawkins on Audio and Quadraphonic Sound. G8BCX picks up Amateur Television Techniques on the 15th, and on the 22nd there is a Forum on Linear Amplifiers, with G8FMG and G3FWA doing the talking. All these dates are being taken at the Dolphin in the Broadway, Bedford.

If you know the Ernest Turner works at Totteridge Avenue, High Wycombe, you know the venue for the Chiltern Club. They will be in session on February 13 for an Informal during which their station G3CAR will be operated, and on February 28, Bob Tebutt talks about Television and Video Systems.

Our letter from Farnborough covered January, but it does give us an indication of the pattern. They now meet at Further Education Centre, St. John's Road, Cove, Farnborough, where visitors are welcome.

There are a couple of sessions of the Edgware group to go on the record. One is on February 8, details of which were still to be finalised at the time of writing, and the other, February 22, informal. Both are at the Watling Community Centre, 145 Orange Hill Road,

Names and Addresses of Club Secretaries reporting in this Issue:

ACTON, BRENTFORD & CHISWICK: W. G. Dyer, G3GEH

188 Gunnersbury Avenue, Acton, London, W.3.
A.R. M.S.: N. A. S. Fitch, G3FPK, 40 Eskdale Gardens, Purley, Surrey, CR2-1EZ.
BASINGSTOKE: R. H. Oakley, G8FKT, 81 Camrose Way,

Basingstoke.
BEDFORD: J. Bennett, G3FWA, 47 Ibbett Close, Kempston (2427), Bedford.
BISHOPS STORTFORD: E. P. Essery, G3KFE, 17 Ascot Close, Parsonage Lane, Bishops Stortford (52501).
BORDER: C. Crook, G3YOG, 19 Hatters Lane, Berwick-on-Thead

Tweed.
BRIGHTON (Technical College): R. J. Henley, G2CMH, 35

BRIGHTON (Technical College): R. J. Henley, G2CMH, 35 Wilmington Way, Brighton, BN1-8JH.
BRISTOL SHIREHAMPTON: J. D. Lutterot, G5AQZ, 63 Kennington Avenue, Bishopston, Bristol, 7.
BA.A.T.G.: G. Shirville, G3VZV, 2 Bradford Way, Toddington, Dunstable, Beds.
BRITISH RAIL: L. C. Carter, G3ILC, 35 Barnfield Gardens, Kingston-upon-Thames, KT2-5RH.
BURY & ROSSENDALE: J. D. Clifford, G8DHT, 10 Arley Avenue, Bury, BL9-5HD, Lancs.
CHILTERN: M. I. Connell, 38 White Close, High Wycombe, (31314), Bucks.

(31314), Bucks

CHIPPENHAM: B. Gibbs, G3MBN, 15 Moor Barton, Neston, Hawthorn, Wilts.
CORNISH: P. King, G3WKP, Nirvana, Comprigney Hill, Truro. (Newquay Group) A. Johnson, 41 Crantock Street,

Truro. (Newquay Group) A. Johnson, 41 Crantock Street, Newquay (4512).
COVENTRY: G. Whenham, G3TFA, 33 Chapel Street, Bishops Itchington, Warwickshire.
CRAWLEY: A. Davis, G3MGL, 41 Gainsborough Road, Tilgate, Crawley, Sussex, RH10-5LD.
CRAY VALLEY: P. F. Vella, G3WVP, 78 Hurst Road, Sidcup.
CRYSTAL PALACE: G. M. C. Stone, 11 Liphook Crescent, London, S.E.23, (01-699 6940.)
DARTFORD HEATH D/F: Mrs. M. Worbey, G3XVC, 13 Havelock Road, Dartford (22889), Kent.
DENBY DALE: J. Clegg, G3FQH, 8 Hillside, Leak Hall Lane, Denby Dale, Huddersfield, HD8-8QZ, Yorkshire.
DERBY: F. C. Ward, G2CVV, 5 Uplands Avenue, Littleover, Derby (21931), DE3-7GE.
DUNSTABLE DOWNS: C. G. Powell, G8BPK, 1 Wenwell Close, Buckland Wharf, Aston Clinton (600), Aylesbury, Bucks.

Close, Buckland Wharf, Aston Clinton (600), Aylesbury, Bucks.

ECHELFORD: V. Higgs, G3VWJ, 205 Commercial Road, Staines (57021), TW18-2QT.

EDGWARE: A. J. Masson, G3PSP, 62 Coldharbour Lane, Bushey, Herts., WD2-3NY. (01-950 6827.)

FARNBOROUGH: J. F. Akam, G8BIH, 9 Yellowhammers, Wooteys, Alton (82739), Hants.

GLASGOW (University): W. Porter, Kelvin Lodge, 8 Park Circus, Glasgow, G3-6AY.

GLENROTHES: A. Givens, GM3YOR, 41 Veronica Crescent, Kirkcaldy, Fife KY1-2LH.

GRAFTON: H. du, V. Asheroft, G8AYU, 86 Avondale Avenue, Finchley, London, N.12.

HARROGATE & KNARESBOROUGH: R. Troughton, G4AZJ, 2 King James Road, Knaresborough (3494), HG5-8EB, Yorkshire.

HARROW: L. Light, G3KDL, 22 Chippenham Avenue, Wembley, Middx.

HEREFORD: S. Jesson, 181 Kings Acre Road, Hereford.

HORSHAM: T. Wadsworth, G3NPF, 39 Church Road, Broadbridge Heath, Horsham, Sussex.

HULL: Mrs. M. E. Longson, 4 Chester Road, Wold Road, Hull, HUS-5QE, East Yorkshire.

KINGSTON: R. S. Babbs, G3GVU, 28 Grove Lane, Kingston-

KINGSTON: R. S. Babbs, G3GVU, 28 Grove Lane, Kingston-upon-Thames (2801), Surrey.
LINCOLN: F. Day, 5 St. Marks Avenue, Cherry Willingham, Lincoln (51058).
MAIDSTONE YMCA: P. J. Pickering, G3ORP, 101 Chatham Road, Maidstone, Kent.
MEDWAY: H. E. Willis, 111 Laburnum Road, Strood, Kent.
MIDLAND: N. Gutteridge, G8BHE, 68 Max Road, Quinton, Birmingham 32. (021-422 9787.)
MID-SUSSEX: E. J. Letts, G3RXJ, 87 Meadow Lane, Burgess Hill (3552), Sussex.
NIGERIAN: E. A. Lomax, 5N2ABG, P.O. Box 68, Kaduna, Nigeria.

Nigeria.

NORTHERN HEIGHTS: A. Robinson, G3MDW, Candy Cabin, Ogden, Halifax (44329), Yorkshire.

NOTTINGHAM: S. Claringburn, 49 Fernleigh Avenue, Westdale Lane, Nottingham. NG3-6FN.

QUEENS UNIVERSITY, BELFAST: Ruth McCullagh, Ogilvie Hall, Queens Elms, 78 Malone Road, Belfast, BT9-5BW.

R.A.I.B.C.: Mrs. F. Woolley, G3LWY, Woodclose, Penselwood, Wincanton Somerset.

Wincanton, Somerset.
READING: D. King, 34 Crawshay Drive, Emmer Green, Reading, RG4-8SY, Berkshire.
REIGATE: F. H. Mundy, G3XSZ, 2 Conifer Close, Reigate,

Surrey.
ROYAL NAVY: CRS A. G. Walker, H.M.S. Mercury, Leydene,

Hants.
RUGBY: J. L. Wood, G3YQC, 54 Elkington Road, Yelvertoft, Rugby, Warks.
SALTASH: J. A. Ennis, G3XWA, 14 Station Road, Saltash, PL12-4DY, Cornwall.
SLADE: J. E. Drakeley, G8GRC, 186 Conway Road, Chelmsley Wood, Rirmingham, 37.

SLADE: J. E. Drakeley, G8GRC, 186 Conway Road, Chelmsley Wood, Birmingham, 37.
SOLIHULL: K. Frettsome, G4ABV, 116 Rowood Drive, Damsonwood, Solihull, Warks.
SOUTHDOWN: A. Seabrook, G37QB, 6 Harebeating Gardens, Hailsham, Sussex, BN27-IJT.
SOUTHGATE: J. Batchelor, G3XMV, 22 Faversham Avenue, Bush Hill Park, Enfield, Middx.
SOUTH MANCHESTER: D. Holland, G3WFT, 7 Alcester Road, Sale, Cheshire, M33-3GW.
SPALDING: R. Hatrison, G3VPR, 38 Park Avenue, Spalding, Lincs., PEII-IQX.
STEVENAGE: F. Collett, G3OVT, 8 Silam Road, Stevenage.
STOCKPORT: G. R. Phillips, G3FYE, 6 Ross Avenue, Davenport, Stockport.

SUTTON & CHEAM: J. Korndorffer, G2DMR, 19 Park Road, Banstead

TORBAY: Mrs. G. Western, G3NQD, 10 Truro Avenue, Hele,

Torquay.

VERULAM: H. Young, G3YHY, 93 Leaford Crescent, Watford, Herts, WD2-5JQ.

WEST KENT: H. Richards, 17 Reynolds Lane, Tunbridge

WEST RENT: H. Richards, 17 Reynolds Laine, Turbridge Wells, Kent.
WEST OF SCOTLAND: M. Parks, 6 Stamperland Hill,
Clarkston, Glasgow, G76-8AE. (041-644 1783.)
WIRELESS PRESERVATION: D. Bryne, G3KPO, Homa
House, Quadring Watergate, Spalding, Lincs. (Gosberton

WAS...
 WIRRAL: A. Fisher, G3WSD, 34 Glenmore Road, Oxton, Birkenhead, Cheshire.
 WOLVERHAMPTON: J. P. H. Burden, G3UBX, 28 Coalway Road, Wolverhampton, WV3-7LX, Staffs.
 WORTHING: G. Hooper, 12 Bramble Crescent, Durrington, Worthing

Worthing. YEOVIL: D. L. McLean, G3NOF, 9 Cedar Grove, Yeovil.

Worthing

SHORT CLUB NOTICES CLUB HEADQUARTERS LOCATION **MEETING** NAME MONTHLY Border Tweed View Hotel. February 25 Berwick-on-Tweed Coventry Scout Hq., St. Nicholas Street, Radford Road February 2, 9, 16, 23 Crawley Not given Not given Glenrothes Not given February 4 Grafton Whittington School, February 9, 23 Highgate Hill, London, N.19 Harrogate February 19 Harrow Harrow Sea Cadets Hq., February 2, 9, Woodlands Road 16, 23 Kingston 37 Brighton Road, February 14 Surbiton "Y" Sportcentre, Melrose Close Maidstone February 2,9, 16, 23 YMCA Nutley Hall, Nutley Lane, Reigate (7th) or Marquis of Granby, Hooley Lane, Redhill (21st) Reigate February 7, 21 Rugby Lawrence Sherriff Arms, February 27 Town Centre Saltash Burraton Toc H February 2, 16 Solihull Manor House, High Street February 20 Stevenage Hawker Siddeley Dynamics, February 1, 15 Gunnels Wood Road February 2, 7, 9, 14, 16, 21, 23, 28 Virginia Street, West of Scotland Glasgow, G.2

N.B.—In each case the Secretary's name and address appears in the Panel on p.751.

February 6, 13, 20, 27

Rose Wilmott Centre.

Littlehampton Road

Now to Medway, who advise us that they get together every Friday at the Aurora Hotel, Gillingham, from 1930 to 2200 clock. All interested are welcome, and indeed invited to come along.

A single sheet of *Newsletter*, without aspirations to be what it is not, with all the essential details on the top of the page, signalises the monthly piece from Sutton and Cheam—we wish more newsletters could be so informative! They have their Hq. at "The Harrow" in Cheam, on the third Tuesday in every month; this means February 20, for a Construction Contest.

Our copy of the **Dartford Heath D/F Club** Compass Points, carries a rather difficult Christmas Quiz, and a more than usually amusing yarn, as well as the vital statistics. On February 2 there is a Club Night, detail not specified, and on the 16th comes a talk on Theatrical Production. Both, as normal are at the Scout House, Broomhill Road. Dartford.

The AGM of the Brighton Technical College gang is on February 5, at Richmond Terrace, Brighton BN1-2SZ; it is followed on February 19, by a session of "Ask the Experts" in which the junior members will have an

opportunity to have answers to their questions from a panel of technically-able types.

Another Annual General Meeting comes up for mention at Crystal Palace, on Saturday February 17 in fact, at Emmanuel Church Hall, Barry Road, London, S.E.22. It hardly needs us to rub in the fact that this is the most important session of the year for any club.

Having so often in these pages griped about Club Secretaries and Newsletters failing to give us the information on the correct month to be of use, your scribe was rather pleased to have a member of the Southgate group in the office when he came to their offering, as it covers November and December's meetings! However, we happen to know that the date is always the second Thursday in the month, and the Hq. at the Civil Defence Hut opposite Arnos Grove station on the Piccadilly Line.

It is unusual for the Verulam Newsletters to get out of phase with us in the information they give, but it happened this time, mainly due to the full coverage of the AGM. However we know it is the third Wednesday in each month, and we have it that the venue is changed; from now until May 1973 meetings will be held in the Market Hall, St. Albans. This is on the west side of the Market Place, about 100 yards north of the usual Town Hall place. All members and intending members or visitors to please make a note accordingly.

Sign-Off

That's it again, including all the copy sent in during December by mistake(!) as well as the January offerings. For the February mail, covering the *March* doings, the deadline is very tight at **February 2**, latest, addressed as always to "Club Secretary," SHORT WAVE MAGAZINE, BUCKINGHAM. Till then, cheerio.

Editorial Note: Closing dates for this feature for the next few months are: March 9, April 6 and May 4.

ANOTHER BLOW FOR FREEDOM AND PROGRESS

It is reported that all amateur licences have been cancelled (not just suspended) in the Black African republic of Zaire, 9Q—formerly the Republic of the Congo and before that the Belgian Congo. According to the latest *Call Book* there are (or were) more than 160 9Q5's licensed in Zaire—needless to say, nearly all with European names, and generally pretty active.

Thus is another blow struck for "freedom in Africa", which will find wide support at the United Nations (by the representatives of Black Africa). Of course, in contrast to this, there are no prohibitions at all on ATstations in what are categorised by the Screaming Left as the "backward countries" of South Africa, Rhodesia and Angola. Even Fidel Castro allows nearly 500 radio amateurs to operate without let or hindrance from his tightly-controlled Island of Cuba. Probably he has grasped that Amateur Radio encourages knowledge and experience of electronics and radio communication, urgently needed by all such emergent countries—a point that has evidently eluded Gen. Mobotu Soko, President of Zaire, and his Minister of Communications, M. Busu Nyoka.

R. A. E. QUESTIONS ANSWERED

THE MAY 1972 EXAMINATION

The next City & Guilds Examination for Radio Amateurs—now subject No. 765 in the C. & G. syllabus-comes up in May. As in previous years, we give here a set of "model answers" to the 1972 Paper-noting that for completeness we deal with all ten questions, though in the Exam. itself only eight need be answered, the two in Part I being compulsory. What the Examiner expects is that candidates should show by their answers that they understand the questions and could expand on them in detail if necessary. In other words, long and detailed explanations are not usually required. Formulae must of course be correctly stated and worked. To pass the R.A.E. involves getting at least 50% of the marks in both Parts, and there are grades of "distinction" and "credit", though for the issue of an AT-station licence all that is needed is a pass. A certificate is awarded to all successful candidates, showing the grade achieved. Possession of this certificate is essential for the

THE duration of the examination is 3 hours. It is divided into two parts, and failure in either part results in failure of the examination as a whole. The maximum mark for each question is shown.

Both questions in Part I *must* be answered. Only six of the eight questions in Part II are to be answered.

The answers given here are not exhaustive of the subjects raised by the questions, but are typical of the kind of answer which can be expected from a candidate who has made reasonable preparation for the examination.

PART I

- Q.1. (a) State the three purposes for which an amateur sound station may be used.
- (b) What types of (i) messages, and (ii) signals may be sent and received?
- (c) What precautions concerning aerials should be observed when operating a station from a public electricity supply?
- (d) What precautions must be observed when siting transmitting aerials in the vicinity of airfields, power lines and television receiving aerials? (15 marks)

Answer (1)

- (a) 1. For sending to and receiving from other licensed amateur stations messages and signals for self-training in communication by wireless.
- 2. As part of self-training in communication by wireless during disaster relief conducted by the British Red Cross Society, St. John Ambulance Brigade, or any Police force in the U.K., or in exercises relating to such operations. For sending to other licensed amateurs

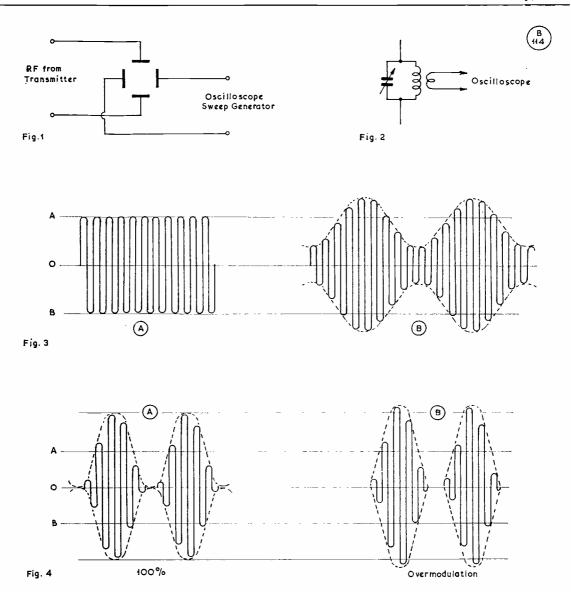
granting of a U.K. amateur transmitting licence—it is also accepted in the same way in many other countries in which an examination pass is required for an AT-station licence. The pass-rate on the Paper discussed here was 61%, an improvement on recent years. The next Examination in Subject No. 765 is on May 10—but note that applications to sit must be in before the end of February; your Course Instructor will have details—Editor.

messages requested by the society, brigade or Police force mentioned, and receiving from other licensed amateurs messages which the society, brigade or Police force have requested shall be sent.

- 3. To receive transmissions in the Standard Frequency Service.
- (b) (i) Those in plain language about matters of a personal nature in which the licensee or person with whom he is in contact has been directly concerned (but not business affairs).
- (ii) Those which are part of or relate to such messages, and are not in secret code or cypher.
- (c) No direct connection must be made between the public electricity supply and the aerial.
- (d) If the station is within half a mile of the airfield boundary a mast or aerial must not be over 50 feet high above ground. An aerial crossing above or liable to fall or be blown on to any overhead power line, electric lighting or tramway wires, or power apparatus, must be guarded to the reasonable satisfaction of the owner of the line or apparatus concerned. The aerial should be as far as possible from any TV aerial. It may not be practicable to use an indoor aerial for transmitting, in view of possible close coupling to electricity supply wiring, or existing aerials.
 - Q.2 (a) (i) What is meant by overmodulation of the output from an amplitude modulated transmitter?
 - (ii) What are the undesirable effects arising from over-modulation?
 - (d) Describe, with the aid of diagrams, a method of monitoring an amplitude modulated transmitter so as to ensure that over-modulation does not occur and explain how the monitoring system functions. (15 marks)

Answer (2)

- (a) (i) Overmodulation of an AM transmitter is modulation exceeding that which should correctly be used. Downward modulation cannot go beyond 100%. Attempting to go beyond this is overmodulation and the carrier is interrupted, or broken.
- (ii) With overmodulation, the radiated signal no longer reproduces the original modulation, or AF signal, accurately, so that distortion is caused. Cut-off or distortion of the carrier produces new frequencies or harmonics of the modulating frequency, termed splatter. These new frequencies widen the channel required for the transmission, thereby causing interference to other transmissions.
 - (b) An oscilloscope provides an excellent means of



TO ANSWER Q2

monitoring the amplitude modulated transmitter. One way of using it is shown in Fig. 1. The horizontal plates are operated from the 'scope sweep circuit, sweep frequency being adjusted to secure a satisfactory display when modulation is present. The vertical plates receive RF from the transmitter output circuit. One way of arranging this is shown in Fig. 2. The loop can be near the transmitter PA tank coil, or near the aerial tuner coil. Coupling to the loop, or the vertical sensitivity of the 'scope, is adjusted so that the unmodulated signal

occupies a suitable height on the 'scope, such as A-B, Fig. 3A. This is the carrier amplitude with no modulation.

With correct modulation by a sine wave identical increases and dips are present, as in Fig. 3B. When the increases are twice the original carrier height, and the dips reach the zero line, modulation is 100%, Fig. 4A. With voice modulation, a rapidly changing pattern arises, but breaks in the carrier due to overmodulation can be seen, Fig. 4B.

The 'scope is displaying the instantaneous envelope

of the modulated carrier, and allowing it to be compared with the unmodulated carrier.

Breaks in the carrier at the zero line shown could be present, due to overmodulation, while the upward peaks are not reaching twice the unmodulated carrier height, and this effect is due to wrong adjustment or design of the transmitter.

PART II

Q.3 (a) Describe the principle of operation of a semi-conductor device suitable for use as an amplifier at audio or high frequencies.

(b) Sketch typical characteristic curves for a transistor operating in the common emitter mode and describe, with the aid of a circuit diagram, how these curves can be plotted.

(10 marks)

Answer (3)

(a) Fig. 5 represents a p.n.p. germanium junction transistor. In the p.n.p. transistor the emitter is P type, the base N type, and the collector P type material. The P type material has a predominance of positive "holes" or positive carriers. The N type material has a majority of negative electrons as carriers.

These negative electrons and positive holes can move and are the current carriers of the device. Should a negative electron fill a positive hole the charges neutralise each other as they are equal.

With the p.n.p. transistor, the collector is connected to a negative voltage. The base normally receives a small negative bias with respect to the emitter.

When the base is quite negative relative to the emitter, there are numerous free positive holes at the emitter to move across to the base, as with a junction diode receiving forward bias. The positive hole charges go to the negatively charged collector, and a large current passes through the transistor.

When the base has little negative charge, only a few hole charges go to the base and collector. So collector current is small. In this way base bias controls collector current.

The emitter current is the base and collector currents added together, but most of the emitter current is to the collector.

(b) The graph in Fig. 6 shows the relationship between base and collector currents. Base current is in microamperes and collector current in milliamperes. In the circuit, M1 shows base current and M2 shows collector current. VR allows base bias and thus base current to be adjusted (taking care to keep within the ratings of the device). The graph shows how collector current rises with base current, e.g. collector current is $7\frac{1}{2}$ mA with $50~\mu$ A base current, but has risen to over 15~mA with $100~\mu$ A base current. In these tests the collector voltage will remain substantially unchanged.

The graph in Fig. 7 shows the relationship between collector current and collector voltage, with the base current being held at 100 μ A. M1 allows reading of base current, adjusted by VR1. M2 shows the collector current. M3 shows collector voltage, adjusted by VR2.

Except for very low voltages, the collector current

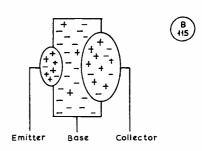
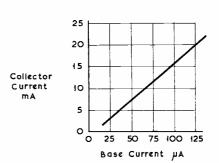


Fig. 5



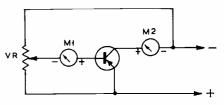
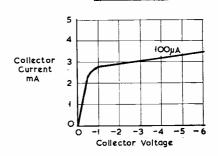
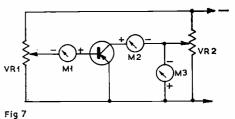


Fig. 6





TO ANSWER Q3

does not change much for substantial changes in collector voltage. So the transistor has a high output resistance. If graphs are drawn for other values of base current, these resemble the shape of Fig. 7.

Q.4. (a) Describe the charge and discharge of the capacitor in the circuit (Fig. 8) when the switch is first moved to contact A for long enough for the capacitor to become charged and is then moved to contact B.

- (b) What factors determine
- (i) the capacitance of a capacitor,
- (ii) the maximum voltage to which it can be charged? (10 marks)

Answer (4)

(a) When the switch is moved to A current flows to the capacitor through resistor R and the meter. The flow of current is limited by the value of R. Initially, the flow of current would be large, and the current flow falls as the voltage across the capacitor rises more nearly to that of the battery. The way in which the capacitor charges is shown in Fig. 9. Eventually the flow of current to the capacitor becomes negligible, and the voltage across its terminals is effectively that of the battery.

When the switch is moved to B the capacitor is discharged through R and the meter. At the moment contact is made, the discharge is rapid, but current grows less as the capacitor charge falls. Current is limited by the value of R in a similar manner to when charging. Eventually, current falls to a very low level and the capacitor is discharged. Fig. 9 shows the way in which the capacitor discharges.

(b) (i) The capacitance of a capacitor is determined by the area of overlap of the plates, by the number of plates or overlaps, by the distance between the plates, and by the dielectric constant of the material between the plates. The dielectric constant of air, which is the insulator or dielectric in an air-spaced capacitor, is 1. Other insulators, such as paper, mica, and ceramic materials which are commonly used as dielectric have much larger values than 1, so a larger capacitance is obtained than if air were the dielectric.

The capacitance of a capacitor can be calculated from the following, where K is the dielectric constant of the air or material between the plates, A is the area of one plate (or the area of the part of the plate which overlaps the other plate) in square centimetres, and D is the distance between the plates in centimetres. The value is in pF.

(ii) In the circuit, the maximum voltage to which the capacitor can be charged is that of the battery.

When capacitors, the maximum voltage to which they can be charged is the voltage at which they will break down or flash over. This depends on the distance between the plates, and the kind of dielectric between the plates. With a given dielectric (as example, air) increasing the insulator thickness or distance between the plates increases the maximum voltage to which the capacitor could be charged before breaking down.

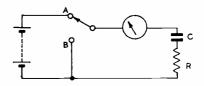


Fig.8 (As given in Question Paper)

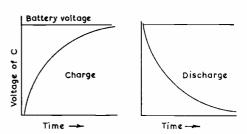


Fig. 9

B TO ANSWER Q4

Q.5 The tuned anode circuit or tank circuit of a transmitter power amplifier consists of a capacitor of 100 pF connected in parallel with an inductor of 100 μ H. The RF resistance of the circuit is 20 ohms.

(a) To what frequency is the circuit tuned and what is the dynamic resistance of the circuit?

(b) What causes the "dip" in anode current as the circuit is tuned to resonance? (10 marks)

Answer (5)

(a) Resonant frequency =
$$\frac{1}{2\pi\sqrt{LC}}$$
 for values in Hertz, Henrys and Farads.

Or——— for values in kHz, μ H and pF.

$$\frac{10^{6}}{2 \times 3.14\sqrt{100 \times 100}} = \frac{1,000,000}{6.28\sqrt{100 \times 100}} = \frac{1,000,000}{6.28 \times 100}$$
$$= \frac{1,000,000}{628} =$$

Ans. 1592 kHz

Dynamic resistance at resonance can be expected to be very high.

Dynamic resistance = $\frac{L}{CR}$ for values in Henrys,

Farads and Ohms.

$$100\mu H = 100 \times 10^{-6} H.$$

 $100pF = 100 \times 10^{-12} F.$

$$\frac{100 \times 10^{-6}}{100 \times 10^{-12} \times 20} = \frac{100}{100 \times 10^{-6} \times 20} = \frac{1}{10^{-5} \times 2}$$
$$= \frac{10^{5}}{2}$$
Ans. 50,000 ohms

Alternatively:

(Note: Only one method of working is of course required.)

 $100\mu H = 0.0001 H.$

100pF = 0.000,000,000,1 F.

$$\frac{0.0001}{0.000,000,000,1 \times 20} = \frac{1}{0.000,001 \times 20} = \frac{1}{0.0000}$$

$$= \frac{100,000}{2} =$$
Ans. 50,000 ohms.

Alternatively:

$$100\mu H = \frac{1}{10,000} H.$$

$$100pF = \frac{1}{10,000,000,000} F.$$

$$\frac{1}{10,000,000,000} \times 20 = \frac{20}{10,000,000,000}$$

$$\frac{1}{10,000} \div \frac{20}{10,000,000,000} = \frac{10,000,000,000}{10,000} \times 20$$

$$= \frac{100,000}{100,000} = \frac{100,000}{100,000} \times \frac{100,000}{100,000} = \frac{100,000}{100,$$

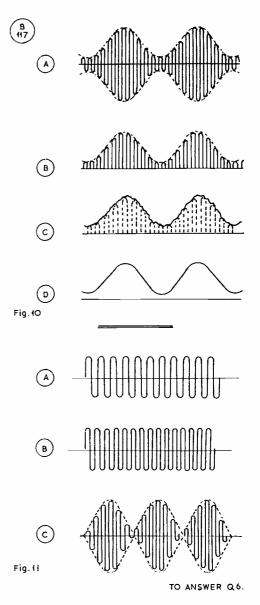
Ans. 50,000 ohms.

(b) At resonance, the dynamic resistance of the parallel tuned tank is at maximum, and current drawn from the circuit supplying it is a minimum. RF supplied to the tank is derived from the amplifier anode circuit, and thus from the anode HT supply. So HT current dips on the tank being tuned to resonance.

- Q.6. (a) What is the function of the detector state in a radio receiver?
- (b) Describe, with the aid of waveform diagrams, the operation of a detector when receiving
 (i) amplitude modulated telephone (AM)
- (ii) continuous wave telegraphy (CW) Why is a heterodyne oscillation necessary in the latter case? (10 marks)

Answer (6)

- (a) The detector stage is used to recover the modulation which was given by the transmitter. It is also called a demodulator for this reason.
- (b) (i) Fig. 10 shows the operation of a diode detector when receiving AM. A is the modulated carrier. Rectification by the diode leaves here only the positive part of the modulated carrier, B. A reservoir capacitance



smooths out the waveform to resemble C. Further smoothing results in the original AF modulating waveform, D.

(ii) In Fig. 11, A is the received CW signal, in itself inaudible. B is the output of the heterodyne oscillator, of different frequency. The combination of these two waves of slightly different frequency results in a wave envelope like that at C. The pulsation in amplitude of this is at a frequency corresponding to the difference in the frequencies at A and B. The shape of C depends on the relative amplitudes of carrier and heterodyne.

Assuming A is 470 kHz from the intermediate frequency amplifier of the receiver, and B is 471 kHz from the heterodyne oscillator, these produce a difference

tone of 1 kHz, or 1000 cycles (Hz). The heterodyne could equally well be at 469 kHz to produce a tone of 1 kHz, or at some other frequency to generate a heterodyne of a different frequency. An envelope or other detector follows to provide an audio frequency signal to pass to an AF amplifier.

Q.7. (a) Explain what is meant by "Class-C" operation of an amplifier valve.

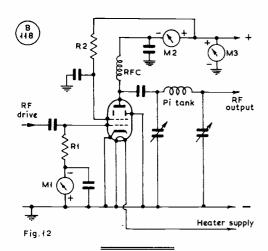
(b) Draw the circuit diagram of a valve amplifier, operating at radio frequencies in the Class-C condition, including

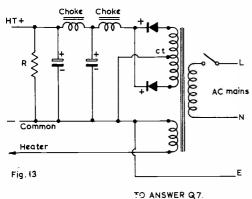
(i) meters to check the RF drive to the stage, the anode current and the HT voltage, and

(ii) details of the various power supplies.
(10 marks)

Answer (7)

(a) Class-C operation means that the operating angle is less than 180 degrees. If it were 180°, the amplifier would be operating for one half of the wave, being cut off by the high bias present for the other half of the wave. A Class-C amplifier often has an operating angle of 120-160°. This may typically require high anode voltage, high bias (beyond cut-off, as mentioned) and





appreciable grid driving power.

(b) (i) In Fig. 12, meter M1 shows RF drive because grid rectification produced DC grid current through the grid resistor R1. Here, the voltage developed across this resistor is the grid bias of the amplifier. Drive is adjusted to obtain the correct grid current, which with a suitably designed amplifier corresponds to correct bias and RF drive conditions. M2 shows anode current. M3 across the supply shows the HF voltage for the amplifier.

(ii) Heater Current: This would generally be from the low-voltage secondary of a mains transformer. This component would probably have additional windings for other supplies. (The heater may receive AC or DC. The later would be so if circumstances require a battery supply here)

supply here).

Grid Bias: In the circuit, the required negative bias is obtained by grid rectification, as already mentioned. The actual bias voltage will depend on the value of the grid resistor R1 and the current flowing through it: $V = I \times R$.

Screen Grid Voltage: This is derived from the HT through the series resistor R2, which is of such a value as to give a suitable SG voltage at normal screen-grid current

HT Supply: This must be smooth DC and can be derived from a mains transformer with HT winding. Fig. 13 shows a typical supply having choke input, full-wave rectification, and adequate smoothing. The bleeder resistor R helps stabilise the voltage if there are changes in the current drawn.

Q.8. (a) Draw polar diagrams of the following aerials in the horizontal plane:

(i) a horizontal half wave dipole.

(ii) a vertical half wave dipole,

(iii) a dipole, reflector and director array of the type commonly used on high or very high frequencies.

(b) Briefly describe how the directional effects are achieved on one of the above aerials.

(10 marks)

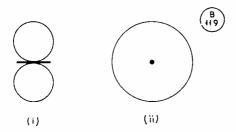
Answer (8)

- (a) Fig. 14 shows polar diagrams in the horizontal plane.
- (i) The horizontal dipole has some directivity with best radiation at right angles to its length,
- (ii) The vertical dipole gives similar results to all points of the compass so can be called non-directional,
- (iii) The array gives best results in the forward direction. An actual aerial of this type would be expected to be less perfect than shown, having small backward and side lobes.
- (b) The horizontal half-wave dipole. At the distance, and at right angles to the aerial, radiation from all parts of the aerial intensify each other, because their phase on arrival at the far point tends to be the same. As the angle is changed, this becomes less and less so, until in line with the aerial signal strength at a distance is minimum. On this bearing, the phase of radiation from the various portions of the aerial, as received at the far point, is such as to cause cancelling out and loss of signal strength.

(Note: The question calls for one brief explanation of directivity, but (ii) and (iii) are included here for completeness)

The vertical half-wave dipole: Since this is vertical it presents the same aspect when seen from any point of the compass, and so its radiation, or reception, characteristics are the same at all bearings. It gives no gain in any direction.

The beam array. With the array, radiation from the parasitic elements (the reflector and director) are in such a phase that they add to the radiation in the forward, or wanted, direction. This effect depends on the director and reflector having suitable lengths, and on their spacing from the driven or dipole element. The parasitic elements are excited by the power of the driven dipole. With the usual closely-spaced elements, the parasitic elements tuned to a lower frequency (e.g., that is longer) acts as reflector by reducing field strength this way and intensifying it the other way. The parasitic element tuned to a higher frequency (shorter) helps concentrate the field its way, or direct it that way, so is called a director.



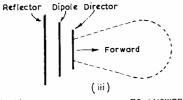


Fig. 14 TO ANSWER Q.8

Q.9. The HF propagation predictions for September 1971 forecast that for communication between the United Kingdom and South Africa the 14 MHz band would prove most usable by night and the 21 MHz band by day. Explain why this is so. (10 marks)

Answer (9)

High frequency waves can be reflected and refracted by ionospheric conditions. If this were not so sky waves would pass out into space. Waves are also reflected by the earth's surface. The signal may be received after being reflected from an ionised layer, or after being reflected more than once by such a layer and the earth. Long distance HF communication is by such means.

The ionisation of these layers depends on sunlight and other factors and varies with the time of day, season and sunspot cycle.

The D-layer at about 30-50 miles is ionised by sunlight and ionisation disappears at darkness. This layer has no great effect on waves of 14 MHz and higher frequency.

The E-layer is at about 65-75 miles. Ionisation of it is high at noon, falling as sunlight is reduced, and is minimum at around midnight.

The F-layer is at about 150-250 miles up and can divide into F1 and F2 layers. Ionisation is maximum when the sun is high in the sky, falls slowly but remains to a substantial extent through the night, being lowest before sunrise, and increasing quite rapidly thereafter.

Waves are bent or reflected most when ionisation is greatest. Bending will be decreased as frequency is increased, until the maximum usable frequency is reached. Higher-frequency waves will not be reflected. Best long-distance signals will be those which leave the transmitting aerial at a low angle to earth and are just sufficiently bent or reflected to return to earth at a considerable distance.

Absorption or loss of signal is less as frequency is raised. There will thus be a band of best usable frequencies for given conditions. Frequencies higher than this will be insufficiently bent and will pass into space; lower frequencies will suffer too much absorption.

In the forecast, 14 MHz signals will be favourably reflected by the high layer described by night. During daylight, the changed conditions described will favour 21 MHz signals.

Q.10. (a) (i) Explain why ammeters and voltmeters designed for use on direct current cannot be used for measuring alternating current,

(ii) Explain why meters for use on AC power supplies at 50 Hz cannot be used with any accuracy at audio and radio frequencies.

(b) With a circuit diagram show how a DC meter can be adapted for AC measurements, (c) State one type of meter than can be used at

Answer (10)

radio frequencies.

(10 marks)

- (a) (i) DC ammeters and voltmeters often use a moving coil which is situated in the field of a permanent magnet. Current reaches the coil through hairsprings and its partial rotation moves an attached pointer over a scale. Movement is caused by interaction between the permanent magnet field of steady polarity and that produced by current in the coil, therefore a flow of current in one direction is required in the coil and it cannot work from AC.
- (ii) Where the meter is a moving-coil type with a rectifier, the rectifier is generally quite unsuitable for high frequencies, and particularly radio frequencies, though adequate for 50 Hz. Where an AC meter is of other type, such as moving-iron, the character of the coil and magnetic parts make these increasingly unsuitable as the frequency is raised.
- (b) A moving coil meter is commonly used for AC measurements by adding a rectifier. Fig. 15 is one circuit. A resistor R would give a wanted AC voltage range.
 - (c) A thermocouple or thermo-ammeter can be used

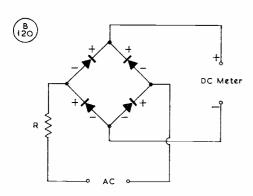


Fig. 15

TO ANSWER Q10

at RF. The thermocouple has a small element which is heated by the RF current passing through it. Heat is transferred to a junction of dissimilar metals, or thermocouple. This heating causes a small direct current to be produced in the thermocouple, which is connected to a moving coil instrument. The latter can thus be calibrated in terms of RF current.

Notes for Candidates (Useful Reading List)

For those concerned, copies of the R.A.E. Questions Papers for the years 1970-'71-'72 are available as one set, with the syllabus for Subject 765, at 25p post free, from the Sales Section, City & Guilds of London Institute, 76 Portland Place, London, W1N 4AA, quoting "Subject No. 765." Also obtainable, free of charge, is the Post Office pamphlet How to Become a Radio Amateur, covering the conditions for the issue of a U.K. amateur licence; you can get it from the Ministry of & Telecommunications. Regulatory Division, Amateur Licensing Dept., Waterloo Bridge House, Waterloo Road, London, SE1 8UA.

Following is a suggested list of books, obtainable from us, and suitable for R.A.E. study and reading: Amateur Radio (£1·60); Guide to Amateur Radio (50p); Radio Amateur Examination Manual (89p); Amateur Radio Techniques (£1·80); ARRL Antenna Handbook (£1·40) and for a standard text on the principles and practice of Amateur Radio generally, the Radio Communication Handbook (£4·10).

This list constitutes a library covering the immediate reading requirements of anyone aspiring to an amateur transmitting licence and also embraces the practical work involved in getting a modern AT-station on the air, with a lot of useful reference data to keep any licensed amateur interested and occupied for a long time to come. All titles are latest editions of books of proven worth. Prices quoted

are post free, from stock for immediate delivery (normally by return) and orders with remittance should be sent to: Publications Dept., Short Wave Magazine, Ltd., 55 Victoria Street, London, SW1H-OHF.

SPECIALLY ON THE AIR

This heading covers those amateur-station activities involving a public appearance or demonstration of Amateur Radio, for which the Ministry will issue a special "for duration only" callsign, with a named licensed amateur as being responsible for the operation of the station. Such special-activity stations as are notified to us will be publicised in this space.

GB3STF, May 12-13: From the Grammar School, Priory Road, Spalding, Lincs., by the Spalding & District Amateur Radio Society, running CW/SSB on all bands 10-160m. (and AM on two metres), all contacts to be confirmed by special QSL card—Details from R. Harrison, G3VPR, 38 Park Avenue, Spalding, Lincs.

GB2BWS, May 30-June 2: For the Bath & West Show, from the Shepton Mallet, Somerset, showground. Loan of equipment and operating assistance are solicited, conferring free admission for car and/or caravan. Anyone who can help is asked to get in touch with R. B. Holman, G2DYM, The Old Saw Mills, White Ball, Wellington, Somerset.

GB2GB, August: Station to be operated from Brunel's old steamship *Great Britain*, now dry-docked at Bristol, for the City's charter anniversary celebrations. GB2GB will be available for operation by visiting licensed amateurs during the entire month. Contacts will be QSL'd by special card. Information from G. Mather, G3GKA, 8 Hills Close, Keynsham, Bristol.

MOBILE RALLY DATES FIXED

We have been given dates in respect of the following fixtures:

April 1st: White Rose Rally, Leeds.


May 6: Tulip-Time Rally, Spalding, Lincs.

May 13: South Leicestershire Mobile Rally, Hinckley, Leics,

August 26: Town & Country Festival Rally, National Agricultural Centre, Kenilworth, Warwickshire.

Further details will be published as received and we shall be starting the regular "Mobile Scene" feature with the April issue of Short Wave Magazine. Rally organisers are asked to let us have what they want published as soon as practicable, with the name, callsign and QTH of the responsible contact-man for the event. Address to "Mobile Scene", Short Wave Magazine, Buckingham, closing dates for the next few months being February 6, March 13, April 10, May 8 and June 12, for "Mobile Scene" material.





CREATE YOUR OWN REFERENCE LIBRARY

The "EASIBINDER" is designed to bind 12 copies of the Magazine as you receive them month by month, eventually providing a handsomely bound volume for the bookshelf.

No need to wait until twelve copies are assembled. As each copy is received, it is quickly and simply inserted into the binder. Whether partially or completely filled, the binder is equally effective, giving the appearance of a book, with each page opening flat.

Strongly made with stiff covers and attractively bound in maroon Leathercloth and Milskin, the binders have only the title gold blocked on the spine.

Price 90p post free.

PUBLICATIONS DEPARTMENT SHORT WAVE MAGAZINE 55 VICTORIA STREET LONDON, SWIH OHF

Subscription rate to Short Wave Magazine is £3.00 (First Class) £2.75 (Second Class) for twelve issues.

RADIO AMATEUR'S HANDBOOK

49th Edition — 1972

The only technical publication to appear in the American all-time non-fiction best-seller list—the ARRL Handbook has sold over four million copies since the first edition in 1926. Presents Amateur Radio theory and practice in terms of application—is constantly revised and brought up-to-date, with proven, practical designs covering the whole field of Amateur Radio activity.

New edition in 25 chapters, fully indexed, 700 pages, illustrated with diagrams and photographs on nearly every page.

Is a constant and reliable source of reference for all technical problems, ideas and constructional projects associated with Amateur Radio. Has been recognised as the standard text for radio amateurs for more than 40 years. Of interest both as a technical manual and recommended for easy bedside reading for anyone interested in Amateur Radio.

Available from stock at £2.85 (limp cover) or £3.65 in hard-back. Post free, immediate delivery, securely packed.

PUBLICATIONS DEPT.

SHORT WAVE MAGAZINE

55 VICTORIA STREET, LONDON, SWIH-OHF

(01-222 5341/2)

CALLBOOK

The "Call Book" proper is now published only once a year, in December, in two parts, "U.S." and "DX Listings."

Supplements to both editions appear at quarterly intervals, obtainable by prior order direct from the publishers.

We supply the "Call Book" as an annual publication, as required at any time during the year. We shall not be handling the quarterly supplements. These will be available only direct from the publishers.

This comprehensive reference lists about 300,000 licensed radio amateurs in the United States Directory and 160,000 or more in the rest of the world (contained in the "DX Section"). In the U.S. Section, licence classifications are shown with revised listings of new licences, names and addresses. The CALLBOOK also includes much incidental DX information. Every amateur operator and SWL needs the CALLBOOK to get the most out of Amateur Radio.

DX Listings £2.95

U.S. Listings £3.75

The above prices include postage and packing.

Your order to:

Publications Dept.,

SHORT WAVE MAGAZINE

55 Victoria Street, London, SW1H OHF 01-222 5341

SOME AMERICAN TITLES FROM FOULSHAM-SAMS

ABC's of ANTENNAS
The introductory chapters cover the fundamentals of radio-wave propagation and basic antenna characteristics. The remainder of the book is then devoted to a discussion of the various types of antennas and their uses. Antennas for radio, television and two-way communications are included. Business radio, amateur, both mobile and fixed-station operation, are covered. The final chapter should be particularly appealing to those interested in microwave uses and radio-navigational systems. A perusal of this book will provide any student with an excellent foundation for more advanced study in antenna design.

AMATEUR RADIO SSB GUIDE
Single-sideband receivers, transmitters, and transceivers are now available which have higher frequency stability and are much easier to tune than the early models. In this book, the author presents a guide to single-sideband and single-sideband equipment, which will be useful to any amateur considering or already operating SSB.

By W6TYH

£1.59

BEGINNER'S GUIDE TO RADIO
For many years "Beginner's Guide to Radio" has been extremely popular as an introduction to the subject of radio-and-how-it-works. The many advances made in recent times have rendered a new edition

many advances made in recent times have rendered a new edition necessary.

This seventh edition has been completely rewritten and brought up-to-date to take account of the latest techniques and methods, and covers every aspect of the modern radio scene, while including the important basic information necessary for the newcomer to the subject. The reader is guided from the first principles of electricity and magnetism, through radio waves, modulation and radio components, including valves and transistors, taking in radio transmitters and stereo broadcasting, and ending with hi-fi reproduction.

The book will be of interest to all who wish to understand the howard-why of radio, whether it be for a hobby or a profession.

Seventh Edition

£1.12 post free

RADIO AMATEUR OPERATOR'S HANDBOOK
The opportunity has been taken of bringing this edition—the twelfth
right up-to-date and of incorporating extensive revisions. The bo
covers in detail the Post Office regulations governing the issue the twelfth—s. The book

covers in detail the Post Office regulations government transmitting licences.

The purpose of this Handbook is to provide all the information which the operator of a radio station may need about such matters as Country Prefixes, Call Sign Areas, Frequency Allocations, Standard Frequency Transmissions, Time Factors, Distance Tables, and so onfor the newcomer, this manual enables him to find the basic answers and to obtain the maximum pleasure from his hobby.

53p post free

TRANSISTOR FUNDAMENTALS Vol. I

This book is a carefully planned programmed introduction to semi-conductors and the basic electrical circuits. It begins with a brief description of transistors and later devotes an entire chapter to an explanation of transistor principles. Sandwiched between these chapters are explanations of voltage, current, and resistance: and the all-important Ohm's Law and Kirchhoff's laws. The book also looks at the more complicated nature of inductance, capacitance, and resistance in AC circuits.

£1.92

TRANSISTOR FUNDAMENTALS Vol. 2

This volume describes transistors and how they are used in semiconductor circuits. Simple circuits illustrate the basic principles
involved, and the more complicated circuits found in amplifiers and
oscillators help to show how the basic operations are applied. Later,
some recent semi-conductor developments are discussed. Detailed
descriptions of four new transistor devices are given and how they are
being used.

£1.92

KNOW YOUR OSCILLOSCOPE
By Paul C. Smith
The oscilloscope provides you with a "third eye" which lets you see
what is actually happening in electronic circuits. But you must know
something of the nature of this valuable instrument, and how to use it,
before it will serve you. This book presents complete information
on the circuitry, functions, and applications of the oscilloscope in easyto-understand language. Worthwhile reading for anyone who uses an
oscilloscope . . . a "must" for service technicians and students.

PRACTICAL INTEGRATED CIRCUITS

This is the first British book to be published on micro-electronics for the amateur experimenter. With circuit diagrams, layouts and easy instructions, it shows how to construct ten practical radio and electronic devices using integrated circuits (IC's) which are now available at low cost from many component stores. Micro-electronics—the big development in electronics since the transistor—involve complex circuits in the form of tiny "chips", incorporating several circuit elements, to which it is only necessary to make connections. Various kinds of micro-circuits are already available to amateurs, with new ones regularly coming on to the market. In this book the authors provide, in addition to practical projects, an introduction which shows clearly the present state of the art and a summary of the items available commercially. The advent of the integrated circuit (IC) opens up a fascinating new field for the electronics student, constructor and experimenter. This book shows how to get started and produce some really interesting and worthwhile equipment.

£1.01 post free

£1.01 post free

HANDBOOK OF TRANSISTOR CIRCUITS By Allan Lytel Here is a collection of more than 200 practical transistorised circuits

Here is a collection of more than 200 practical transistorised circuits for use in counters, power controls, timers, indicators, photoelectric devices, power regulators, amplifiers, power supplies, oscillators, power converters, and other applications. Schematic diagrams, parts lists and descriptions of operation are included for each circuit. Planned as a supplement and companion volume to author Lytel's previous book, Transistor Circuit Manual, many of the circuits employ such specialised semi-conductor devices as silicon-controlled rectifiers, photocolls, zener diodes, and tunnel diodes, in addition to standard diodes and transistors.

This book is a handy source of information on the design, operation, and application of a wide variety of transistorised circuits. Engineers, technicians, students, and hobbyists will all find the circuits of interest and the material of value in research, development, experiment, and general studies of circuitry. and general studies of circuitry.

£2.35 post free

PRACTICAL WIRELESS CIRCUITS

There are more than 50 different circuits detailed in this book. Transistor receivers, 22 in all, range from an ultra-simple crystal diode circuit to a very sophisticated 10-transistor communications Rx. Valve receivers cover MW, SW and FM. Transistor and valve amplifiers include preamplifier, PA and Stereo.

There is a chapter on transmitters and transceivers, and another on transmitter and receiver circuits for Model Control. Circuits for an extensive range of Test Gear cover everything from a simple Transistor Tester to a Comprehensive Multimeter, including a Pocket Signal Tracer (RF, AF and IF), also FM, Square-Wave and Noise Generators.

Generators.

Among the special circuits are a recording level meter for tape recorders, an electronic photographic timer and a solar cell receiver. The first few simple circuits are accompanied by step-by-step instructions to enable the absolute beginner to gain enough experience with circuitry building to tackle the more complicated work.

£1.34 post free

49 EASY TRANSISTOR PROJECTS

This book is for the electronic hobbyist who is interested in developing projects that can be fun as well as useful. Most projects can be constructed in one evening using only a few inexpensive parts. Many of the parts can be salvaged from old radio and television chassis.

Each project is presented in an easy-to-understand way, with a parts list and a schematic diagram. Many value substitutions can be made in resistors and capacitors without affecting the end result, providing that the proper transistors, coils, and transformers are used. Projects in this book, which include an AM radio, an FM receiver light relay controls, audio amplifiers, code practice oscillators and test equipment—each designed with only two transistor types.

\$1.01 nost free

£1.01 post free

110 SEMICONDUCTOR PROJECTS

Due to the rapid advances in semiconductor technology, many engineers and certainly most amateurs have found it impossible to keep track of the new devices that become available because of lack of readable information. This book introduces the reader to such outstandingly useful new devices as the field-effect transistor, uniquection transistors, silicon controlled-rectifiers, silicon planar transistors and integrated circuits, giving their properties and methods of operation, with full constructional details of many exceptionally useful circuits. Of particular interest to the amateur are simple amplifiers, lamp and relay driving circuits, electronic switches—operated by light, sound or contact with water—and delay circuits ranging from a fraction of a second to 35 minutes. Among the many circuits which will be of interest to the practising engineer are amplifiers with input impedance as high as 500 megohms, voltage and current regulators, waveform generators, analogue-to-digital converters and logic circuits. All circuits are designed around internationally available semiconductors.

£1.37 post free

Most Books described here are American in origin.

The above prices include postage & packing.

Delivery is from stock.

SHORT WAVE MAGAZINE Available from Publications Dept., 55 Victoria St., London S.W.1. 01-222 5341

(Counter Service, 9.30-5.15, Mon. to Fri.)

(Nearest Station: St. James's Park)

(GIRO A/C. No. 547 6151)

SMALL ADVERTISEMENTS

("SITUATIONS" AND "TRADE")

6p per word, minimum charge £1.00. No series discount. All charges payable with order. Insertions of radio interest only accepted. Add 50% for Bold Face (Heavy Type). Box Numbers 15p extra. No responsibility accepted for transcription errors. Replies to Box Numbers should be addressed to The Short Wave Magazine, 55 Victoria Street, London, SWIH OHF.

SITUATION

RADIO Amateur/TV Engineer seeks situation in East Anglia.—M. N. Corbett, G4BIY, Ivy Cottage, Barham Green, Ipswich, Suffolk, IP6 0QQ.

TRADE

WANTED: Early wireless transmitting and receiving equipment from years 1900-1925. Marconi tuners 103, 106, CM-294 and any others. Also magnetic detector, coherer, Marconiphone V2, and amateur and ship receivers. Early telegraph gear, and any item marked "Silvertown." Please give description and prices.—Dr. David Spence, 11 Brookfield Street, Cornholme, Todmorden, Lancs.

FOR SALE: Hi-Band Rangers, working, 6-channel dash type, with conversion instructions, price £15, carriage 50p.—Beattle-Edwards Services, 26 Dunster Gardens, Nailsea, Somerset.

UHF High-Pass Filters: Suitable for fitting in UHF/TV antenna lead. In many cases these have proved successful in eliminating TVI. Price £1.75 each. E. & E. Services, 72 Elmstone Road, Rainham, Kent.

QSL Cards: For Tx, G8/3 and SWL, one to 4-colour designs; good selection; large s.a.e. for samples.

—Printon Printers (R/Rose), 105 Fleetwood Street, Preston, Lanes.

QSL Cards for Tx and SWL. Send s.a.e. for samples stating which type required.—Beaumont, G5YV, 8 Ashfield Avenue, Morley, Leeds, LS27-0QD.

YORK Photo-Audio Centre offer the following Yaesu Equipment at reduced prices, these items having been used for showroom display only and sold as unused with guarantee: FT-101, £225; FT-560, £176; FT-75, £90; FR-400, £108, FL-2000B, £134, FL-50B, fitted Vox, £65. Credit terms arranged. Also a few second-hand receivers and transmitters available; our up-to-date list by return. Your camera equipment taken in Part Exchange—and we also accept communications equipment in exchange for Cameras and Hi-Fi gear.—51 Fossgate, York (56176), or 25798 after hours.

QSL CARDS and G.P.O. approved Logs (hard back), prompt delivery. Send 4p stamp for samples.—Atkinson Bros., Printers, Looe, Cornwall. PL13-1JT.

MARCH Issue: Due out February 23. Single-copy orders 30p, post free, to reach us by Wednesday, February 21, for posting on February 22.—Circulation Dept., Short Wave Magazine Ltd., 55 Victoria Street, London, SW1H-0HF.

WALKIE-TALKIE, No. 88 ex-W.D. 14 valve 4-channel transmitter/receiver unit, £5. carriage 62p No. 17 ex-W.D. used valve transceiver unit, vv./120v., price £2.25, carriage 50p. No. 19 Sets, used transceiver valve unit, only £5. carriage £1. Salvage telemeter unit, multi-valve receiver. speaker and tape unit, sealed cartons, cost vast amount, price £3.75, carriage 75p. Surplus telephone handset, 97½p, post and packing 17½p.—Southern Surplus Merchants, Ltd., 66 London Road, Kingston-on-Thames, Surrey. (Tel: 01-546 9263).

TELERADIO ELECTRONICS: Stockists of Trio receivers, Mobile communication and Hi-Fi equipment.—Enquirles welcomed at 325.7 Fore Street, Edmonton, London, N9. (Tel: 01-807 3719).

TWO-METRE SSB Transverter available shortly to suit Yaesu FT-series Transceivers. Send s.a.e. for details.—Dunbar, GW8EHK, 38 Sunny Road, Aberavon, Port Talbot, SA12 6JD, Glam., South Wales.

THOUSANDS of Radio Bargains: Transmitters, receivers, relays, motors, meters, components, test equipment, valves, etc., etc. Send s.a.e. with enquiries.—Auto Traction, 27A Arragon Road, Twickenham, Middlesex. (Tel: 01-892 9489).

READERS ADVERTISEMENTS

3p per word, minimum charge 50p payable with order. Add 25% for Bold Face (Heavy Type). Please write clearly, using full punctuation and recognised abbreviations. No responsibility accepted for transcription errors. Box Numbers 15p extra. Replies to Box Numbers should be addressed to The Short Wave Magazine, 55 Victoria Street, Landon SWIH OHF

READERS

SALE: National HRO-MX receiver, with 9 coils and PSU, 4 spare valves, excellent condition, £25.—Ring Mobley, G4BIE, Coventry 465441.

EXCHANGE OR SELL: Pair of Trio TR-2200 transceivers, 10-15 mile range, three months old, FOR one Trio TR-7100 or pair of transceivers with more range. Or will sell. Offers?—Giles, 12 Walpole Road. King's Lynn, Norfolk.

OFFERING: ML-14 (Navy BC-221) in good condition, with 12v. heater transformer, correct calibration book, and instruction and maintenance manual. Offers? (G3FYR now gone A3J with modern transceiver complex.—Gardner, G3FYR, 31 Priory Avenue, Petts Wood, Kent BR5 1JE.

WANTED: Marconi R.1475 receiver, must be unmodified and in good condition. Details and price, please.—Willis, 111 Laburnum Road, Rochester, Kent ME2 2LB.

SELLING: Eddystone EC-10 Mk. II receiver, with mains PSU, telescopic aerial, ATU, 9 months old and very little used, plus 150 radio magazines, £65.—Ring Cheadle, Northwich 75412 (Cheshire).

WANTED: T.C.S. series equipment: Remote control unit Type 23270. Condition and price, please.—Mallinson, 18 Henry Street, Old Trafford, Manchester 16.

SELLING: Beginner's Morse records and key, £3; Tape recorder head de-magnetiser, £2; VHF aircraft band converter, £2.50; "Radio Communication" magazines October 71-December 72. £2. WANTED: Joystick and AIU. (Staffs.)—Box No. 5122, Short Wave Magazine Ltd., 55 Victoria Street, London, SWIH-OHF.

SELL or EXCHANGE: Juliette MPR-3795 receiver. UHF/VHF/FM, list price £62. accept £52. Exchanges considered.—Ring Sutcliffe, Bradford 676556 after 6 p.m.

SELLING: Grundig Satellit 1000 portable battery/mains communications receiver, new model. VHF/LW/MW. 20 wavebands (8 bandspread), full coverage 10-588 metres. SSB unit. twin speakers. few weeks use, mint (list price £156), at £110.—Ring Tarry, Darwen (0254) 73777, Lancs.

WANTED: Single-band SSB transceiver, 80m. or 20m., in mint condition. Cash naid. Details and price, please. Club meetings every Wednesday at 8 p.m., please call or write.—Star Short Wave Club, New Inn Hotel, Bramley Town Street, Leeds 13.

SALE: Pulse equipment for 13 cm. Tx. Complete CALE: Pulse equipment for 13 cm. Tx. Complete receiver with pulse modulator, will work mobile as per "ARRL Handbook," £20; Marconi sensitive valve voltmeter, Type TF-2600, £65; 4ft. fibre-glass dish, £9; G.E.C. X-band 3-part circulator, £9; 70 cm. final and driven multiplier (QQV03/20 and '640), £7.—Sharrock, G3BNL, 7 Kayte Close, Bishops Cleeve (3976), Glos. (evenings).

FOR SALE: K.W. Atlanta with PSU, very good condition, £170.—(Kent). Box No. 5123, Short Wave Magazine Ltd., 55 Victoria Street, London, SWIH-OHF.

WANTED: Pye Cambridge/Vanguard Low-Band. W Model T or similar; even parts will do.—West-lake, West Park, Clawton, Holsworthy, Devon.

SELLING: Trio 9R-59DS receiver with matching Speaker and headphones, all as new, £35.—Cameron, 47 Moorway, Poulton-le-Fylde (6171),

WANTED: Vibroplex bug key, jewel bearings.— Lindsay-Smith, G3WNI, 12 Curtis Road, Alton (84499), Hants.

SELL OR EXCHANGE: SB-101 transceiver with AC/PSU, £160; Transverter, 14-1-8 MHz, £8. WANTED: Collins 328-4 transmitter and PSU, and SB-401.—Aird, G3MFE, 5 Whitfield Way, Kingsthorpe, Northampton.

SELLING: Anglian 1000 transceiver, a really SELLING: Anglian 1000 transceiver, a really sophisticated station: Pair new matched 4CX250R's in final, split frequency operation over 10-160m., no separate VFO required, CW break-in and sidetone, USB/LSB, separate PSU/Speaker unit; a robust heavy duty, finely engineered job, complete with manual, circuit diagrams and spare 4CX250's; first £200 secures an undoubted bargain. Carriage by Securicor extra.—Robinson, GGRJ, QTHR (Tel: Ipswich 78748, after 7.30 p.m.).

SALE: Eddystone 888A receiver with speaker and S-meter; Labgear LG-300, complete. Write for details.—10 Croft Heads, Thirsk (23009), Yorks.

WANTED: Trio JR-190, 9R-59DS, or similar. Details and price, please.—Birley, 19 Pinecroft Road, Ipswich (44149), Suffolk.

FOR SALE: Transistor transmitters, ideal for beginners: CW/AM, xtal controlled, 10 watts input on 160m. and 20 watts input on 80m., mains PSU, less xtal, £13 carriage paid; QRP TTx, xtal controlled, 1½ watts approx.. 12v. working, room for PA, £7.50 carriage paid; FET pre-amps for 4m. and 2m., 9-12v. working, £2.50 carriage paid.—Godwin, 10 Windmill Hill, Saltash, Cornwall.

Godwin, 10 Windmill Hill, Saltash, Cornwall.

QRT SALE: KW-202 with calibrator and speaker, mint, £105; K.W. Vespa Mk. II with PSU, trap dipole, K.W. balun and aerial switch, all excellent. £75.—Glenn, G3YCU, Tizard Hall, Southside, Princes Gardens, London S.W.7. (Tel: 01-584 9902).

SELLING: Trio TS-510 Tx with PS-510 PSU, CW filter, 100/25 kHz calibrator, mint, plus a few spares, £140; FL-1000 linear with spare valves, £70. Finance possible on these units. Hamgear preselector P.M.II, slight case damage, £5 plus 25p postage; Hansen 50-ohm SWR bridge, new, £3 plus 25p postage; DL6SW converter, IF 28-30 MHz, £9 plus 25p postage. Prefer buyer to collect transceiver and linear, but could despatch.—Jones, GW3TMP, QTHR.

SELLING: Telford TC-7 receiver, 28-30 MHz, Modes

SELLING: Telford TC-7 receiver, 28-30 MHz, Modes A3, A1, A3J, F3, 230v. AC/12v. DC, as-new condition, £35; AR88LF with manual, recently realigned, £45; Pye base station Tx, six-channel working on 2 metres, £15; Modified Courier working on 145 MHz, with spare xtals for 145-09 MHz, £15. Can deliver reasonable distance. Prefer buyer inspects.—Ring Parkes, G8FYH, 0621-816250 (Essex), evening. evenings.

FOR SALE: FT-101, one year old, little used, £200: Solid State Modules 2m. converter, £8.-Morris, G4HU, 34 Birch Avenue, Romiley, Cheshire.

BEAT V.A.T. **BUY NOW!**

BARCLAYCARD - ACCESS - PERSONAL LOANS or SPREAD your Package order

PARTRIDGE PACE		No. I		
9R59DS. General Coverage Receiver	٠			£49·50
Matching headphones		• • •		FREE
Joystick VFA and Joymatch III or II	IA	•••	•••	£11-00
Complete General Coverage Recei	ving Sta	tion		£60·50
,				
PARTRIDGE PACK		No. 2		
JR310. Amateur Communications Re	ceiver			£75-00
Matching headphones				FREE
Joystick VFA and Joymatch IIIA		•••		£7.00
Complete Amateur Receiving Station	20			£82.00
Tompieto / mateur Mecciving Statio	JII	•••	•••	202.00
PARTRIDGE PACK	AGE	No. 3		,
JR599. Amateur Band Receiver				£185.00
Matching headphones		•••		FREE
Joystick VFA and Joymatch 111A		• • •	•••	FREE
Complete Amateur Receiving Static				4145 44
Complete Amateur Receiving Statio	on	•••		£185-00
PARTRIDGE PACK	AGE	No. 4		
TS/PS515, 180w, SSB Transceiver				£210-00
Matching headphones		•••		FREE
Joystick VFA and Joymatch Lo-Z500	•••	•••		FREE
Complete Transferies and Description				
Complete Transmitting and Receive	ing Sta	tion	•••	£210.00
PARTRIDGE PRO		TS		
Joystick VFA Multi-Purpose 7' 6" An	tenna			£11-40
Joymatch III. M.W./S.W. Pi cct, A.T.L				£11.40
Joymatch IIIA. S.W. Tx/Rx. A.T.U.				£11.40
Joymatch LO.Z500 6 band 500W. A.T.		•••	•••	
Joymatch 6 band Tx/Rx A.T.U. Kit	.0.	• • •	• • • •	£16·45
	***	•••	•••	£4-80
Joymatch 6 band Tx/Rx. A.T.U. Asse	mbled	• • •	• • •	£5·80
Joymatch Artificial Earth	•••		• • •	£4-80
Joymatch Aerial Bandswitch (AE and A	ATU)	• • •		£4-80
NEW-Short Wave "DX"-CRYSTAL	. SET in	rci. AE		€2.00
TRIO EQUIPI				
*9R59DS. General Coverage Comm.	. Recei	ver		£49·50
*JR310. Comm. Receiver (80-10m.)				£72.00
*JR599. Comm. Receiver (160-10m.)		•••		£185.00
TX599. Comm. Transmitter (80-10				£185.00
TL911. 2kW P.E.P. Linear				£140.00
TR7100. 2m. Car Transceiver		•••		£99.50
TR2200. 2m. Personal Transceiver		•••		£62.50
OAZ Mains Stabiliser (just plug into 9	R59DS)			67p
7-2- Fied III.				ا ۳۰۰

Carriage, Packing, Insurance INCLUDED in ALL QUOTES.

*FREE matching headphones included, available separately £2.60.

Send 3p stamp for full details of Partridge Products, plus 3p for TRIO brochures—STATE WHICH.



Tel: 0843 (Thanet) 62535 — Cheap periods 62839

CALL BOOKS
ITERNATIONAL: ADIO AMATEUR CALL BOOKS (1973) "DX Listings" £2.95 "U.S. Listings" £3.75 G's" only 1973
MAPS
MATEUR RADIO MAP OF WORLD Mercator Projection — Much DX Information — in colour. Second
Edition
Supplement Revised to January 1972 85p
ADIO AMATEUR MAP OF THE U.S.A. AND NORTH AMERICA State boundaries and prefixes, size 24" by 30", paper 60p
ADIO AMATEUR'S WORLD
ATLAS In booklet form, Mercator projection, for desk use. Gives Zones and Prefixes (New Edition) £1.10
LOG BOOKS
standard Log (New Glossy Cover) . 55 Receiving Station Log 45
The above prices include postage and packing
MORSE COURSES
G3HSC Rhythm Method of Morse Tuition
*Complete Course with three 3 speed L.P. records with books £4-50
*Beginner's Course with two 3 speed L.P. records with book . £3.30
Single 12" L.P. Beginner's with book
Single, 12" L.P. Advanced with book £2.75
Three speed simulated GPO test. 7" d.s. E.P. record 85p
Prices include postage, packing and insurance in U.K. only *Overseas orders + £1.00.
Available from

Available from

SHORT WAVE MAGAZINE

Publications Dept., 55 Victoria Street, London, SW1H OHF . 01-222 5341

(Counter Service, 9.30-5.15, Mon. to Fri.) (Nearest Station: St. James's Park) (GIRO A/C No. 547 6151) SALE: Heathkit 301 Rx, factory-built and recent Heathkit overhaul costing £30, transceives with 400 and 401 series, mint condition, first class job, any test.—Lee, G5FH, QTHR. (Tel: 0425-2-5974, Hants).

SELLING: Mint FT-DX401/FV-401, 6 months old and little used, £240 carriage paid or buyer collects; also Trio 9R-59D with fitted stabiliser, mint, £35 carriage paid. Reason for selling—diversification of interests.—Maxfield, G3ZRQ, 40 Fegg Hayes Road, Stoke-On-Trent ST6 6RA, or ring 0782-35160 between 12.30 and 1.30, Mon.-Fri.

SALE: K.W. Victor Tx, 130-watt AM/CW, excellent and as new condition, £38. Buyer collects or pays carriage.—Ellis, G4ABE, 31 Ackers Lane, Stockhor-on-Heath, Warrington, Lanes.

SELLING: Murphy B.40 receiver, coverage 0.64-30.5 MHz, good condition, £20.—Court, 7 Arun Road, Bognor Regis, Sussex.

FOR SALE: K.W. short wave Geloso amateur-band converter, 10-80m., bargain at £7.—Fiddes, 42 Curtis Street, Swindon, Wilts.

SALE: FT-2F with xtals on nine channels, mint condition, only four months old, £75. Also two pairs UHF Pye Pocketphones (two transmitters and two receivers), complete with cases and two chargers, £60 or very near offer.—Ring Ferryman, Thanet 43253 evenings.

SELLING: Bargain Codar PR-40 preselector, 1.5-35 MHz, brand new, cost £9, accept £6.—Ring Bradley, Codsall (09074) 3467.

FOR SALE: Mustang, unpacked; AR-22, as new; 30ft. Hamtower in good condition. The Lot, £75. Carriage extra or W-H-Y?—Box No. 5121, Short Wave Magazine Ltd., 55 Victoria Street, London, SWIH-0HF.

WANTED: Handbook AP-2531 or circuitry for 9095 receiver, PSU 7097, or any of the associated gear forming part of this UHF rig. Also similar for Marconi AD-7092 Rx and APN9 Loran.—Wright, Forge Cottage, Ousden, Newmarket, Suffolk.

SELLING: R.220 power units chassis, universal transformer, choke, boxed, new, £1.50; Racal aerial diversity switching units, £15; Hornby power units, 240v. AC input 12v. DC output, reversing, boxed, new, £1.40; BC-221, with charts, some metal cased some wood, £15. All carriage paid. Many xtals and resistors.—Cooper, 15 Drummond Avenue, Great Sutton, Cheshire.

FOR SALE: FT-101, perfect condition, little used due aerial troubles, £190; FT-2F with xtals on seven channels, complete with cables, mobile whip, etc., £80. Both in original packing.—Ayres, G3UNP, 76 Denby Road, Watford, Herts.

WANTED: R.C.A. AR-8516L in mint condition. SELLING: AR88D, reconditioned.—Chisholm, 141 Stammore Road, Glasgow S.2.

SELLING: Tech 15 GDO, £9; Sanwa UD-50 multimeter, £5. Both little used and in original packing with instructions.—Wilkinson, 104 Falkland Road, Greatfield Estate, Hull, Yorks. (Tel: 0482

FOR SALE: Eddystone EC-10 Mk. I receiver, hardly used, £25.—Ring Fiske, Romford 62697 after 6

SHACK CLEARANCE: Pair 9 MHz xtal filters with one pair carrier xtals, £10; pair 6146B's, £2; pair new 813's with bases, £4; Japanese 3½in. by 3in. meters, each at £1: 500 mA, 2-off 100 mA, 50 mA. S-meter; 2000v./500 mA PSU components for 813 linear, silicon rectifiers, The Lot £10: 3-BPI 'scope tube with PSU and case, £1.—Hamer, 7 Arundel Road, Cheylesmore, Coventry. (Tel: Coventry 86650 office hours).

WANTED: Two-metre T.W. Communicator.— Mannion, G3XFO, 23 Marston Road, Thornhill, Southampton. (Tel: 04218 3851). WANTED: Racal RA-17 or R.C.A. AR8516, must be in mint condition; state history and price required, please. All letters answered.—115 Haynes Road, Emerson Park, Hornchurch (43676), Essex. RM11 2HX

WANTED: Radio transmitter, output approx. 75-100 watts, AM/CW, 240v. mains input, with VFO and/or xtal, coverage approx. 1.56 to 8.50 MHz, similar to Marconi "Oceanspan." For use at licensed SCC W/T station.—W/T Officer, Unit 73, SCC, 189 Moston Lane East, Manchester, M10 OQJ. (Tal. 061.881 3415) (Tel: 061-681 3415).

FOR SALE: Trio TX-599 transmitter, £150; JR-599 receiver, £150. The Pair with matching cables. £300 or near offer. Yaesu FR-DX400 super de luxe receiver, £145. All in new condition.—Montgomery, 23 Larkham Lane, Plympton, Plymouth. (Tel: 0752

SELLING: Courier Tx/Rx, FM, working on 145.8 MHz, £18; R.209 Rx with spares, £10; Compact 160m. Tx, 8 watts, £6; BRT-156 FM Tx/Rx with control box and mic., bargain £3; also 3.3 MHz xtal for 160m. convertor, 50p; 19 Set and VHF control box, with mic. etc., £7. Would exchange any of this for two-metre gear.-Ring Wearing, GM8GIQ. Tel: 041 884 4932.

SALE: Pye PTC-704 2m. base Tx, good working order, £18. Buyer collects.—Ring Graves, G4BPM. Mundford 265 (Norfolk).

WANTED: Collins 490 T/1 antenna tuning unit, or 618 series aircraft transceiver, 115v./400 Hz. All letters answered.-Reekie, G3GSN, The Skerries, Bury Ring, Stafford.

ELLING Receivers: Eddystone 770R VHF; Eddystone EA-12; Racal RA-17; R.1155; also AN/URT-33, £8-50. Converter, 36-100 MHz; TS-382 audio oscillator, £25. Silicon rectifiers 1250v./1½A, 10p each; s.a.e. please.—Wright, 249 Sandy Lane, Hindley Wiere (EE0/4V) Hindley, Wigan (55948), Lancs.

SELLING: FT-75 with DC/PSU, £100.—Elsworthy, 2A Steele House, High Street, Dovercourt, Essex.

WANTED: Hallicrafters S.36A or similar receiver, coverage 28 to 140 MHz, AM/CW/FM. Must be in good condition.—Ring Adam, 021-706 1667 (Solihull).

SALE: Lafayette HA-350 amateur band receiver, coverage 10-80 metres, with matching speaker and built in 100 kHz crystal calibrator, in excellent condition, £40.—Smith, G3ZQC, 161 Sandy Lane. Fair Oak, Eastleigh, Hants. S05 7GF, or ring Wyvern

FOR SALE: Maker's manuals for AR88, BRT-400, CR-100/8, at £1·20. BS collpack for National HRO. 7-14 MHz, £2. WANTED: Heathkit DX-100. (Bucks.)—Box No. 5125, Short Wave Magazine, Ltd., 55 Victoria Street, London, SWIH-0HF.

SELLING: GR.78 transistorised receiver, coverage SELLING: GR.78 transistorised receiver, coverage 200 kHz to 30 MHz in six bands, very good condition, £49. Trio 9r.59DS, with SP5D speaker, stabiliser, nearly new, £34. Also Telomast, extension to 40ft., with guys, etc., £15. Transmitter section AM Pye base station, high-band and unmodified, £13.50. WAINTED: R.1475 receiver, must be in good working order.—Woodhouse, 24 Hurst Park Avenue, Cambridge (64251).

WANTED: G.E.C. radio receiver Type R.C. 411/R, for Cash or Part-Exchange my R.C. 410/R.-Fletcher, 62 Moorbridge Lane, Stapleford, Nottingham, NG9 8GU.

SALE: Gonsett G.76 Transceiver, coverage 6m. to 80m amateur bands, Tx runs 100 watts, Rx has noise limiter, crystal calibrator, resettable dial. size 12 x 5 x 10in., with mobile and mains PSU's, price £35 or near offer.—Giddings, G3XLB, QTHR or ring 051-36 71968.

The Unique

MULTI-MINI VICES

UNIVERSAL-ADAPTABLE-PORTABLE



An extra "PAIR OF HANDS" for those tricky jobs **ASSEMBLY** SOLDERING -DRILLING GLUING WIRING CLAMPING ETC

- Jaws adjust 360° in all directions
- Jaws can be detached and used separately for clamping



MODEL firmly hold round parts.

DESIGNED ESPECIALLY FOR RADIO, T.V. AND ELECTRONIC ENTHUSIASTS !

TWIN VICE: £8.95 (26p p. & p.) ALSO AVAILABLE SINGLE VICE: £5.45 (22p p. & p.)

Carriage prices for delivery outside U.K. will be extra.

V.A.T.—Orders despatched before 1st April 73 free of V.A.T.

CANLEY ENGINEERING (SALES) LTD. DEPT. C/S.I. OSBORNE ROAD, TEL: (0203)-77163/4. COVENTRY CV5 6EA.

WORLD RADIO/TV **HANDBOOK 1973**

The World's only complete reference guide to International Radio & Television Broadcasting Stations. It includes: Frequencies, time schedules, announcements, personnel, slogans, interval signals and much more besides of value to the listener.

Lists all International short-wave stations, including frequencies, for each country; for ign broadcasts, long and medium wave stations (AM broadcast Band), TV stations and domestic programmes. Long recognised as the established authority by broadcasters and listeners. It is the only publication that enables you to identify BC stations quickly and easily. Enables you to fill more pages in your log book on the SW BC bands and helps you add more BC-station QSL cards to your collection.

£3.00

(The above price includes postage and packing).

from:

SHORT WAVE MAGAZINE

55 Victoria Street, London, SWIH OHF

SELLING: "G2DAF"-type linear with 2/813's and PSU, £20. Write for details.—Nash, G3BES, 60 Tisbury Road, Hove 3, Sussex.

MARCH Issue Short Wave Magazine due out on Friday, February 23. Single copies at 30p post free can be supplied to orders reaching us by Wednesday, 21st, for despatch on Thursday 22nd, the day before publication. These copies go out flat in an envelope, first-class posting. Orders with remittance to:— Circulation Dept., Short Wave Magazine, Ltd., 55 Victoria Street. London, SW1H-UH EL

SALE: Eddystone Model 680X communications re-Ceiver, in grey colour, with mounting blocks and original matching speaker and manual, £80 or near offer. King 01-590 9366 (evenings) or write.—Box No. 5124, Short Wave Magazine, Ltd., 55 Victoria Street, London, SWill-OHF.

SELLING: Unused K.W. Atlanta Transceiver with power supply unit and guarantee, £150. Low-pass filter, 50 ohms, £4. Shure 201 mic., as new, £3.50.—Ring Goodbody, 01-592 7800.

FOR SALE: Inoue IC-700 Transistor SSB Transceiver, excellent condition, 150 watts p.e.p. over 10 to 80m., with all usual facilities. Receiver can be used completely independently on mains or 12v. supply. Demonstration gladly given, genuine reason for sale at £95 or near offer. Other interesting items also for sale.—Ring Angell, G3ZTX, Slough 21086.

SELLING: Eddystone 770R receiver, at £125 or near. Also Mullard L101 double-beam oscillo-scope, £25.—Ring Scholey, 021-744 8106 (South Birmingham).

SALE: Tape recorder, little used, two-track three-speed, three motor deck, mixing facilities, £10. Would EXCHANGE for two-metre gear, or W-H-Y?—Stampton, 88 Wilberforce Way, Gravesend (63284), Kent.

FOR SALE: Heathkit Mohican receiver, GC-1U, good condition and performance, £15.—Wenman. 32 Cecil Road, Gravesend, Kent.

SELLING: Cossor CC.701 12.5 kHz spacing six-channel mobile Tx/Rx, all transistor, 5w. AM output on 172 MHz, good condition, with full ser-vice manual, £48 o.v.n.o. or possible Part-Exchange for good R.1475 Rx, AR88D, Lafayette HE-80 or Trio 9R-59DS. Selling Unica UR-1A transistor re-ceiver, coverage 550 kHz to 30 MHz, £16 or very near offer. Buyers collect.—Blackmur, G8FHN. QTHR or ring Medway 63365.

FOR SALE: Barlow-Wadley XCR-30, Mk. II, £85.—Ring Cannon, G8DIU, 01-703 9351 (London).

SELLING: Frontier Electronics FE-1200 transceiver, coverage 80-10m., 180 watts p.e.p., 2/6146B's in PA, internal PSU, very good condition, £120; KW-103 SWR and p.e.p. meter, £10; 14-AVQ vertical trap, £12.50 or The Lot for £135. Transistor 2m. Tx, with 3 xtals, mains/12v. supply, p.t. mic., aerial relay, 1 watt output, £20; 2m. FET converter, IF 16-18 MHz, £7-50. WANTED: A/TV gear, particularly Plumbicon(s) with scan coils, and monitors.—Taylor, G3YJM, QTHR. (Tel: Preston 36279, evenings).

WANTED: Receiver for LF, such as R.389, SP-600VLF, AN/WRR3, AN/URR45, R439/SRR.11 or R.408; Receiver for HF, such as Plessey PR-155, Collins R.490A, Redifon R.408 or Racal RA-1217; Teleprinter such as Teletype 28RO, Siemens T-100 or Kleinschmidt 311; Terminal Unit CV432/UG, CV483/URA17 or Fredericks Electronics Model 670A; also grams and pounds gauges for teleprinter adjustments.—Passfield, 30 Greenleaf Close, Tulse Hill, London S.W.2. (Tel: 01-674 5825)

SALE: Hamgear PMJIA preselector, as new, £5 (to caller).—Shamer, 28 Old Barrack Yard, Knightsbridge, London, SWIX 7ND.

SELLING: E.M.I. VHF unit, £6; No. 19 Set Tx/Rx, £6.—Walker, 63 Harbridge Avenue, Roehampton. London, SW15 4HA.

RTTY SALE: Creed 7E/RP teleprinter, page printing and tape punching, £25; Creed 85 printing perforator with cover and manual, £12. Both machines in good order, delivery by arrangement.—Michaelson, G3RDG, QTHR. (Tel: 01-455 8831).

SALE: American VHF/UHF Rx, coverage 75-1000 SALE: American VHF/UHF Rx, coverage 75-1000 MHz, £100; American Panoramic receiver, £25; CRT oscilloscope, £6; CRT PSU, £5; 45 MHz IF Amplifier, £5; IF Amplifier 30 MHz, £5; AC/PSU Type 234, £5; American Tx chassis, £1; Command set/VHF Rx, £20; Gyroscope motor, £2. Carriage extra, s.a.e. with enquiries please.—Hayward, Sunnyfields, Lighthouse Road, St. Margaret's Bay, Dover, Kent.

SELLING: Hammarlund HQ-170, £78; Viceroy 3A with new 6146's, £68; Eddystone 630X Rx. coverage 0.5-30 MHz, £65; KW-2000 DC/PSU, £18; Command MW Rx, 0.5-1.5 MHz, with AC/PSU and speaker, £5; BC-455B Rx, 6-9 MHz, 6v. htrs., £3; Cowlgill motor, £3; R.A.F. 5in. compass, £3. WANTED: HQ-180A, KW-107 tuner.—Knight, G2FUU, QTHR. (Tel: Nazeing 2274).

FOR SAILE: Lafayette Communications Receiver, with four ranges, built-in Q-multiplier, separate AVC, ANIL, Joystick VFA and ATU, matching speaker, recently overhauled by Pye engineer, £30.

—Ring Martin, 01-854 1557, after 7 p.m.

SELLING: KW-2000B with mains PSU, mint condition, £150. No offers places—Hunt CONTROL

dition, £150. No offers, please.—Hunt, G2FSR, 4 Warmdene Road, Brighton (503958), Sussex.

FOR SALE: Transistor teleprinter converter keyer unit, condition as new, £25.—Ring Kettle, Horndean 4438 (Hants)

SALE: National NC-190 receiver, 540 kHz to 30 MHz, calibrated amateur and SW broadcast bandspread, double conversion, S-meter, filter, etc., excellent condition, £45.—Hill G3AWQ, Ingle Royde, Halstead Drive, Menston (2382), Ilkley, Yorkshire.

MANUAL INFORMATION, spare copies, as previously advertised: Receivers, transmitters, wavemeters, etc. All enquiries answered, s.a.e. please.—Swindon, G3ANK, QTHR. (Tel: 01302 0865)

Short Wave Magazine Advertising guarantees the most Effective Coverage of the Amateur Radio Field in the U.K.

For Space Rates apply:

ADVERTISEMENT MANAGER

SHORT WAVE MAGAZINE LTD., 55 Victoria Street, London, SW1H 0HF

(Tel.: 01-222 5341)

GI. AMATEUR SUPPLIES GI3ZIA

Irish appointed dealer for KW, Yaesu, Trio, Eddystone. MIKES CDR Rotators SWR Meters and other accessories in stock. KW2000B £240, KW2000E £265, TRIO TSSIS complete £210, TRIO RSIO £75, TAESU FT401 £230, YAESU FT101 + 160m. £255, FT200

J. F. MacMAHON 10 CHURCH STREET, ENNISKILLEN. Telephone : 2955

REG. WARD & CO. LTD. WE ARE OFFICIALLY APPOINTED K.W. AGENTS FOR THE SOUTH WEST (Somerset, Dorset, Devon, Cornwall) KW Aclanta with p.s.u. 437-00 Remote VFO. 437-00 KW 2000B with p.s.u. 2440-00 Remote VFO. 439-00 KW 2000E TCVR: & A.C. p.s.u. 2655-00 KW 200 Receiver 260-00 KW 200 Receiver 26140-00 KW 200 Receiver 26140-00 KW 200 TcvR: & A.C. p.s.u. 2655-00 KW 200 Receiver 26140-00 KW 200 Transmitter 26160-00 KW 101 VSWR Meter 302 or 75 ohm) 268-25 KW 103 VSWR Meter and Combined Power Meter 2612-50 KW 101 VSWR Meter 302 or 75 ohm 302 or 75 ohm

FETS

2N 3819 at 30p each, 4 for £1. 2N 5245 (TIS 88) at 40p,
VHF FET BFW 10 at 25p, 5 for £1, BFW 11 at 25p.
1000 PIV 1 amp SILICON DIODES at 10p each.
HIGH VOLTAGE POWER TRANSISTORS 250 volt NPN TO 66
Case at 20p each.
TEXAS 16 volt 400 mW ZENERS type IS 2160 at 7p each.
VHF-UHF TUNING VARACTORS untested 50pf at 8 volt, 80pf
at 4 volt. 6 for 25p.
TH RISTORS, 800 JIV 10 amp at 60p, 400 PIV 10 amp at 50p.
100 PIV 10 amp SILICON DIODES STUD MOUNTING at 12½ p
each.
MAMPLIFIERS like TAA 570 untested with data 5 for 50p.
100 PIV 10 amp SILICON DIODES STUD MOUNTING at 12½ p
each.
MULLARD OC 81DM plus 2xOC 81M Matched Set at 20p.
X BAND GUNN DIODES at £1-50 each.
SOLDERIN FEED THRO'S 2pf. 10pf. 15pf. 18pf. 22pf. 30pf. 1000pf
15p dozen.
RADAR WIDE BAND I.C. AMPLIFIERS 10 to 100 MHz untested
with circuit 10p each. 90p per dozen.
GENERAL PURPOSE P CHANNEL F.E.T's with application data
at 10p each,
400 PIV 2 amp TRIAC with Light Dimmer circuit at 35p.
LEADLESS DISC CERAMICS 4-7pf or 200pf 15p per dozen.
SO PIV 1 amp SILICON BRIDGES 25p each.
COMMUNICATION SERIES OF 1.C's untested consisting of
IX.F., 3xI,F., 2xV.O.G.A.D., 2xAGC, ixHeadphone Amp, 2xDouble
Balanced Modulators, IxMixer. The 12 I.C's for £2-75. Separate I.C's
at 25p each.
TRANSISTOR DISC CERAMICS 1-8pf 50v.w., 33pf 50v.w., 47pf
50v.w., 68pf 50v.w., 100pf 100v.w., 1500pf 100v.w.,
1000pf 50v.w., 110f 10v.w., 150pf 50v.w., 300pf 100v.w.,
1000pf 50v.w., 110f 50 v.w., 20pf 10v.w., 047uf 12v.w., 1uf 18v.v.,
1uf 30v.w., 147uf 3v.w., 22uf 3v.w. All at 15p dozen.
SOLID TANTALUM CONDENSERS 4-7uf 35v.w., 5uf 25v.w.,
47uf 6v.w. All Sub-miniature 7p each, 3 for 15p.
ARDENIER SUB-MINIATURE 4 Pole 5 Way Rotary Switches at
22p.
22p.
22 volt 500 mA STABILISED POWER SUPPLY at £2-50.

J. BIRKETT

Radio Component Suppliers
25 THE STRAIT, LINCOLN, LN2 1JF.

Telephone: 20767

DERWENT RADIO

5 COLUMBUS RAVINE, SCARBOROUGH. Tel. SCA 65996 Showroom open Tuesday/Thursday/Friday/Saturday MEMBER OF THE AMATEUR RADIO RETAILERS ASSOCIATION

MEMBER OF THE AP	IATEUR	KADIO KETAILERS ASSOCIATION
KW103 swr/power	€12.50	10 0 · 1 Mfd caps 400v 15p
KW 103 swr/power KW 2000E and A.C. p.s.u.	4245.00	10 0 · 1 Mfd caps 400v 15
KW Atlanta and p.s.u	(210.00	Double sided copper ciad /p
KW 200	£210.00	raxonn 6" x /"
K VV 202 receiver	£140.00	2N 3819, BF180 35p
KW 202 receiver KW 204 transmitter	£100.00	BC107, 108, 109 10
		250 ohm carbon pots 25
KW EZ match	£15-00) 10 QSL strips (120 cards) 25c
KW 101 swr bridge	£8-20	Trio JR310 Ry 675.00
KW 101 swr bridge KW AE switch	£4.25	Trio 18500 \$105.00
KW Balun	£1.95	Trio 0050DE 2105.00
KW Balun KW Atlanta VFO Eddystone ECI0 Mk. II	437.00	T-:- CR ED 249.00
Eddysten - ECIA MI- II	£37.00	Trio SP SD speaker 24-00
Eddystone EC10 MK, II	- 500·UU	Trio 15 515 transceiver £210.00
Eddystone EC10 A.C. p.s.	u£/·/2	Trio TX 599 transmitter £185.00
Yaesu FT 401 Yaesu FT101 Yaesu FT200 and p.s.u	£230 · 00	RCA IC manual 98p RCA Hobbies manual 98p RCA Valve manual 98p RCA COS/MOS 98p Hi Imp. Headphones 70p G Whin tribander (10.5
Yaesu FT 101	£255.00	RCA Hobbies manual 76
Yaesu FT200 and p.s.u	£172.00	RCA Valve manual 98
Yaesu FR400S	£160.00	RCA COS/MOS 98
Yaesu FL400	£146.00	Hilmp, Headphones 70
Yaesu FR50B	€59.00	G Whip tribander £10-51 G Whip 160/80m £9-00 G Whip 160 Ranger £7-5
Yaesu FI 50	468.00	G Whin 140/90-
Unica LIRIA By	425.00	G White 140 Barrers (7 F
United UNIA RX	£23.00	y whip low kanger 17.50
Yaesu FIZOVANG P.S.U Yaesu FR4005 Yaesu FR50B Yaesu FL50 Unica URIA Rx. Unica UNR30 Rx. Transistor Rx. with 2M	£14./3	G Whip base mount £1-4
Transistor Kx. With ZM	£10.00	G Whip LF coils £4-00
TRIS GDO	£12·50	G Whip LF coils £4-00 Lafayette HA 600 £57-00 Lafayette HA 800 £57-00 Codar CR70A receiver £27-00 Codar PR40 £8-50
Hanson swr bridge	£4-20	Lafavette HA 800 £57.00
Double meter swr	£7.75	Codar CR70A receiver (27.00
5 band RF meter	£4.00	Codar PR40 £8.50
Katsumi El bug EK9X	€8.50	Codar 12/RC ctl unit £2.50
Kateumi monitor	42.20	Codar Multiband 6 £11-50
Type FOO test mater	CO OF	Codar Finitiband o Elli-50
Mini toot cest meter	F0.03	Wight traps standard £2.7 Wight traps hi power £3.7
mini test meter	£2.20	Wight traps hi power £3.75
Transistor Rx. with 2M TRI5 GDO Hanson swr bridge Double meter swr 5 band RF meter Katsumi El bug EK9X Katsumi monitor Type 500 test meter Mini test meter Sentinel 2m. converter Sentinel 4m. converter	£13.75	Stereo/Mono head- phones £1.99 Shure 201 microphones £5.55
Sentinel 70cm. converter	£13.75	Shure 201 microphones £5.50
Sentinel 2m. pre-amp Soldering irons from	£6.50	Shure 444
Soldering irons from	€1.45	Acos Mic 45
2 way intercom	62.10	Y2051 0 5 5
"S" Doc	61.00	"I" Dansa Mala CI 31
A B 20	E1.00	J Deam Halo
ABOOD	£20.00	Boom mic crystal £4.60
MR22R	£25.00	Boom mic ceramic £4.95
3/6// · 5/9v. D.C. p.s.u	£4.00	4 digit impulse counter 10p
Z,000 Onini neauset	7VP	10 Crystals our selection 65p
	30p	50 resistors 16c
Casette recorders A.C./	•	10 ceramic capacitors 10c
D.C	£15-00	10 silver mica cans 10r
A 20. B C		Amphenal PI 250 PTEE 20-
2+" speaker 8 ohm	355	Amphenol SO220 PTEE 20-
3" eparker 8 ob-	305	Amphenoi 30239 FIFE 30p
24v rolav ov omiir	70P	Ameliand action 25p
12v relay ex equipment	iñb	Amphenoi reducer 8p
144. relay ex equipment	ΙÞΡ	KCA 6L@6 £2-60
o mixed relays	50p	RCA 3N140 Mosfet 85p
2½" speaker 8 ohm 3" speaker 8 ohm 24v. relay ex equipment 12v. relay ex equipment 5 mixed relays Sample mixed bag poten	•	Shure 201 microphones £5.5% Shure 444 £14.00 Acos Mic 45 £1.40 Yaesu pt.t. £5.00 ''J" Beam Halo £1.30 ''J" Beam Halo £6.30 ''J" Be
tiometers including		6146 ITT £1-80
some long shaft	30p	All RSGB publications stocked
6 BA volts pack	ĺθp	RSGB Calibook, post free 65p
some long shaft 6 BA volts pack 6BA nuts	iop	Dosemeter 10p
Pack 20 ICs with data	£1.00	Tune 10 Vani antibunata in Co 70
ack 20 ICS With data	£1.00	Type 10 Xtal calibrator £2.75
Second-hand equipment	:	Eddystone 640 £22-00
KW2000A and n.s.u.	£140.00	Eddystone 640 £22-00 Sentinal 2m. conv £10-00 Trio TS510 and p.s.u £155-00
KW Vicercy IV	£75.00	This TCEIO and non City A
KW2000A and p.s.u KW Viceroy IV KW Vanguard KW 2000A/B D.C. p.s.u.	270.00	T.:- OPFODE £155.00
MAY TANGUARD	E30.00	Trio YK3YD5 £42.00
K ** 2000A /B D.C. p.s.u.	£30.00	Irio JK500SE £45.00
Ladgear LG300	£25·00	Trio JR310 £60.00
Sommerkamp FL200B	£85.00	Çodar CR70A £22-00
Labgear LG300 Sommerkamp FL200B TW 2m. Communicator	£50-00	Codar 12/RC £2-00
DF receiver 61044	£40.00	Codar PR30 £5.00
DF receiver 61044 Lafayette HA 63	€20.00	Trio 18310 and p.s.u. 135-00 Trio 9R59DS 42-00 Trio 9R59DS 442-00 Trio JR310 660-00 Codar CR30 22-00 Codar 12/RC 22-00 Codar 12/RC 25-00 Codar PR30 47-00 Codar P
Taranta de la		

We are looking for good condition modern transmitters and receivers etc. and will pay cash or give good trade in prices. Please let us have details with s.a.e. for offer.

DES WOOD, G3HKO

PLEASE ADD EXTRA FOR CARRIAGE. S.A.E. FOR LISTS MAIL ORDER TO

28 HILLCREST AVENUE, SCARBOROUGH, YOI2 6RQ (Telephone 63982)

M. & B. COMPONENTS (LEEDS) LTD.

Surplus Electronic Equipment—Amateur Radio Incorporating M. & B. Radio

38 BRIDGE END, LEEDS 1, Tel: 35649

COLLINS 2C39A Tuner Amplifier (Holder Assembly). Brand new boxed, £1-50 each, 10p post (limited number).

BLOWER MOTORS (ideal for P.A. Cooling), 115 volt. Brand new boxed, £1-40, 20p post/packing.

RX TYPE/CV-43A/APR-9 (Mixer Amplifier), 1,000, 2,000 meg. 19in. x 5in. x 7in. approx. USED. (Internally in nice clean condition), 215-00 each, post/packing £1.

"DON'T MISS THESE" Square Tubes (CV2488), 5in. x 3in. x 12in. (neck), Green Trace Magnetic Tube. Ideal for View Finder (approx.), Monitor or small TV. Brand new boxed. Stock clearance line. Bargain at £1-60 each, 20p post/packing.

TEN-TEC RX-10 — COMPACT, PORTABLE, 4-BAND RECEIVER

The Ten-Tec RX-10 is a rugged, solid-state receiver for 80-40-20-15 metre Amateur Bands. Dependable synchrodyne circuit converts signal directly to audio with dual gate MOSFET mixer. Assures freedom from "images and birdies". Sensitivity is high and frequency drift is negligible. The RX-10 features a built-in oscillator for code practice. Also makes a fine CW monitor when used with a suitable transmitter. Audio output drives high impedance headphones only. Rear switch for 230v. A.C. or 12v. D.C. operation.



£32.50 (postage 30p extra)

SPECIFICATIONS;

Frequency range: 80 3.5- 4.0 MHz 7.0- 7.3 MHz

20 14·0-14·6 MHz 21-0-21-9 MHz 15

Modes of operation: USB, LSB, CW, AM.

Power: 230v. A.C. 50-60 Hz $\frac{1}{8}$ A. or 12v. D.C. 35ma. Size: $10\frac{3}{8}$ w. x $4\frac{1}{2}$ "h. x $6\frac{5}{8}$ "d. Controls: Band Selector (push-button).

Audio gain, Antenna tune, Main tune.

Power ON-OFF.

Rear panel connectors: Antenna—phono socket.

Key-phono socket.

12v. D.C.-phono socket.

Shipping Weight: Approx. 21 lbs.

PERFORMANCE :

Sensitivity: Less than I uv provides readable signal. Stability: Less than 100 Hz drift. No warm up. Audio Output: 3 volts across 1000 ohm load.

Antenna impedance: 50-75 ohms—unbalanced. Circuit: Direct conversion. Synchrodyne. Selectivity: 2 kHz at 6dB down points.

RADIO SHACK LTD.

Open 6 days 9 a.m. until 5 p.m. Closed for lunch I p.m. until 2 p.m.

188 BROADHURST GARDENS LONDON, NW6 3AY

Just around the corner from West Hampstead Underground Station Telephone: 01-624 7174 Cables: Radio Shack, London, N.W.6. Giro Account No.: 588 7151 Access and Barclay cards accepted

MARKHAM ELECTRONICS

Technical Sales YAESU TRANSCEIVERS G3FPO XYL

New equipment available from stock-12 months guarantee (excluding valves and semi-conductors)-Delivery by Securicor £3-H.P. terms available

FT 101. 10 t	o 80 meti	es. (Su	upersed	ed mod	lel)	
I only				•••		£220.00
FT200 (less	PSU)					£120.00
Matching A						
FTDX560						£180.00
FTDX560.	Fitted F	T401 N	Noise Bl	anker		£195.00
Accessories-	-Free D	elivery	-FT10	I CW F	ilter	£12.00
FT101. 160	m. modi	fication	ı kit	•••		£5 · 00

In addition to the equipment imported by us as listed above, we are now able to offer the whole Yaesu range at normal retail prices with free delivery.

In stock now new: FTI01 + factory fitted 160 metres £255.00 FTDX 401 ... £230.00

MARKHAM OAK, BUCKS HORN OAK, **FARNHAM, SURREY**

Telephone: Bentley (Hants.) 3168 (Evenings)

ENSIGN ELECTRONICS

Sets of spare v New Eagle 0-3 AR88 SPARE	00 volt D.0	C. Meters	s. 3″ sc	uare F mo	dell. 3	50.	£1 - 10
Crystal Load							
Boards, 75p							
(Jap.), I6p.	•		-				
New Marked 2						• • •	35 p
100 Mixed Hig			• • • • • • • • • • • • • • • • • • • •			• • •	35 p
43 " 8 Section 7					• • •		35 p
67' wire aerial					• • • •		60 F
Aircraft Mach				• • •	•••		70¢
Slide Switches				• • • •			30¢
10‡″ Revox Ta	pe Spools						40 _E
Headphones w							£1 <u>.4</u> 5
Min Silicon Bri	idge Rectifi	ers. 50 v	olt I ar	np.	···		_25p
IN4005's 600 vo Valves : E180c	olt P.I.V. I	amp	:::.	12p e	ach, 12	lor	£1.30
Valves : E180c	c 20p , Rug	gedised E	.F.91's	•••	•••	•••	20p
Telephone Har	ndsets			•••	•••		40p
Amber Panel I	Mounting P	veon Ind	cators		:::		20 p
CAPACITOR							
5p; 0.05 mfd	, 0·02 mfd, ¹	0.002 mtd	i, 50 voi	t discs,	12 101	15P;	
50 for 50p.							F0-
'Min' 'Battery	Levels' Me	ers. U-60	U M.A.	r.s.D.	•••	•••	
BI3 valves. Ne	w and Box	ed	• • •	•••	•••		50s
Adjustable Hol							
Set of 6 ex $U.S.$	A.r. Maps	large, all	dinere	nt)	•••	•••	e ook
Lightweight H	eadphones-	-New ar	IG BOXE	30 J. Janela B			£1.00
PĽUGS. 3-pi	n Din Plug	s, 14p; 3	tandar	Jack I	riugs, I	ър;	
Phono Plugs 6	p. Std Jack	Sockets	14D.				
Trimmers : Ai	r Spaced U	-40 pt, I	zp; υ:	-> pr s	crewa	iver	
type, 8p.							

SPECIAL OFFER. Ferric Chloride Powder for printed circuit etching. Full instructions. I lb. bag, 40p; 3 bags, £1

30 HIGH STREET, QUORN, NR. LOUGHBOROUGH, LEICS.

ECHELFORD COMMUNICATIONS

II BROADWAY KINGSTON ROAD STAINES MIDDX. TELEPHONE STAINES 54401 51176

MAURICE STANSFIELD (G8DNM), RAY BOWDEN and the rest of the staff here are available from 9 a.m. to 6 p.m. every day except Thursday, when the hours are 9 a.m. to 1 p.m., and Sunday when we are closed all day. Your queries regarding your radio and electronic requirements either by mail, telephone or a personal visit will receive most careful attention and what we may not have actually in stock can usually be obtained. We are now in close contact with most suppliers of equipment and maintain constant stocks of the following:

TRIO

Receivers Transmitters Test Gear

J. BEAM

VHF/UHF Aerials
Mast clamps and accessories
Stolle Rotators

MICROWAVE MODULES SENTINEL CONVERTERS 2 meters, 4 meters, 70 cms. AND PRE-AMPS.

2 metre AM Transmitters 2 metre AM Receivers 432 MhZ Varactors

K.W. ELECTRONICS

Range of Equipment

CODAR RECEIVERS AND PRE-SELECTORS ETC.

Eagle, T.T.C., Jacksons, Chassis, Diecast and Aluminium Boxes. PLUS large stocks of used and reconditioned Transmitters and Receivers.

EASY CREDIT TERMS AND PART EXCHANGE TRANSACTIONS ARE
EASILY ARRANGED

RAY BOWDEN Electronics Engineer MAURICE STANSFIELD

THE AMATEUR RADIO SHOP G4MH 13 CHAPEL HILL, HUDDERSFIELD, Telephone: 20774

(MEMBER OF THE AMATEUR RADIO RETAILERS ASSOCIATION)
Agents or Eddystone, Yaesu, KW, Trio, J Beam

Barclay Card, H.P., etc. BEAT V.A.T. BEFORE APRIL 1st, SAVE 10%

Now in stock

Full range of KW: 2000E, 2000B, 202, 204, 1000LIN, 107, 103, Eze Match, Antenna Switch, etc.

Full range Trio: TS515, TL911, TX599, JR599, JR310(160), 9E59DS, TR2200, Filters, Mics., etc.

Yaesu: FT101(160), FT200, FT401, FR400SDX, FR400, FR50B, FL50B.

Accessories: Copal 222, 12 hr., £5; Copal 222, 24 hr., £7; Copal 601, 24 hr., £14:95; T.T.C. SWR Ind., £6:75; Shure Mics. 201, £5:75; Shure 444, £12:50; Shure 444T, £16; Shure 401, £6:75. Rotators, Beams, Cable, Valves, etc.

Crystals: HC6U 8012-5, 8018-75, 8031, 25, 8033-33, 8035-4, 8037-5, 8041-66, 8054-16 at £l each. 10XJ (CRI/AR) 8001 to 8107. S.A.E. lists, at 75p each.

Morse Practice Oscillator including Integrated Circuit, Loud Speaker fully wired, 90p incl. post.

The 4MH 2 Metre Tx now available again, 16 watts input xtal supplied, £11-50. Also matching Modulator EF86-ECC83-2XEL84, £11-50. S.A.E. details.

Second-hand :---

Trio TS510 and p.s.u. Mnet	£135	Eddystone 770R	£100
Trio 9R59DS	£36	New EP20 Pan Adapter	£60
Trio 9R59DE Heath RAI	£32 £28	2-CR100 Rx's	£16
Heath Mohican	£20	(Callers only)	
AR88D	£32	SB600 L/S	£8
AR88 LF	£30	Electronic Keyer DAI	£9
AR88 LF (PVC)	£40	AR88/L/S	£5

WANTED ALL TYPES OF GEAR FOR CASH S.A.E. for any gen. CLOSED TUESDAYS, LATE NIGHT THURSDAYS

73 G4MH, G3NEW



Samson's Latest Models!

- ETM-2b Keyer
- ETM-3b Squeeze Keyer

both with watchmaker-assembled keying movement, silent reed relay, speed control, sidetone.

ETM-2b—Successor to the well-known ETM-2, used by coast stations and big ships the world over. ■ Glass-fibre printed circuit, II transistors, 6 diodes. ■ Ratio control. ■ Mercury or penlite battery supply. £22-45 (£23-80 with mercury batteries).

ETM-3b—In its latest form it now has 4 IC's, 9 transistors, 3 diodes. Use either as foolproof iambic-mode squeeze-keyer (characters made with fewer paddle movements—cuts effort) or as a normal twin-paddle electronic keyer. Constant 3: I dash-dot ratio. AC power supply, 110/240V. £25-95.

ALSO: ETM-2bS and ETM-3bS (change-over relays) and ETM-2Z and ETM-3Z (heavy-duty relays). SAMSON STA Speaker/Amplifler for all ETM Keyers, £2-75.

JUNKER precision hand key, £9-75. RTTY CONVERTER-KEYERS, Model TTU, £120. New Model SRD-1, £49-50. 88 mH Toroids 75p./pair. PRINTSET Basi-kits. SSB 90° A UDIO Phase Shift Networks. £2-95.

All goods post-paid UK. Send stamp for Catalogue SP5.

SPACEMARK LTD.

THORNFIELD HOUSE, DELAMER ROAD, ALTRINCHAM, CHESHIRE.

(Tel.: 061-928 8458)



"LISTEN TO THE WORLD EDDYSTONE

Your local Eddystone dealer İS:

CHESHIRE

The Transistor Centre (Wilmslow) Ltd Green Lane Wilmslow 24766

CORNWALL

R. V. Heming Ltd (Peter Heming G3WBW Cliff Road, Newquay Newquay 2191

S.S.B. Products (Norman Birkett G3EKX)
7 Little Castle Street Truro Devoran 862575

DEVON

Reg. Ward & Co. Ltd: G2BSW Axminster Axminster 3163

ESSEX

F. E. Smith 184 Moulsham Street Chelmsford Chelmsford 54594

HAMPSHIRE

Southern Marine Radio (Southampton) Ltd Solent House, Town Quay Town Quay 22721

IRELAND

John F. MacMahon 10, Church Street, Enniskillen Co. Fermanagh, N. Ireland Enniskillen 2955

ISLE OF WIGHT

Sherratt & Son 81-82-83 High Street, Newport Newport 3358-9

LANCASHIRE

Holdings Photo Audio Centre Mincing Lane - Darwen Street, Blackburn BB2 2AF Tel. 59595 Stephen-James Ltd 70 Priory Road, Anfield Liverpool L4 2RZ 051-263 7829 North West Electrics 769 Stockport Road Levenshulme, Manchester 19 061-224 4911

Croftfilm Ltd 46 Friargate Preston PRI-2AT Preston 55244

LEICESTERSHIRE

A. K. Davey Ltd New Street, Hinckley Hinckley 2173 and 4288

LONDON

Imhofs (Retail) Ltd 112-116 New Oxford Street 01-636 78**7**8 R. T. & I. Electronics Ltd Ashville Old Hall Ashville Road Leytonstone, E.II 01-539 4986 Radio Shack Ltd 188 Broadhurst Gardens London, N.W.6 01-624 7174

NORTHUMBERL'D

Aitken Bros. & Company 35 High Bridge Newcastle upon Tyne NEI IEW Newcastle upon Tyne 26729

SCOTLAND

L. Hardie 542 George Street Aberdeen 20113

WALES

Holt High Fidelity Picton Arcade, Swansea Swansea 53254

Holt High Fidelity 8 Portland Street, Swansea Swansea 41032

WARWICKSHIRE

Chas. H. Young Ltd 170/172 Corporation Street Birmingham 4 021-236 1635

MADE MORSE EASY

FACT NOT FICTION.

If you start RIGHT you will be reading amateur and commercial Morse within a month. (Normal progress to be expected.)

amateur and commercial Morse within a month. (Normal progress to be expected.)
Using scientifically prepared 3-speed records you automatically learn to recognise the code RHYTHM without translating. You can't help it, it's as easy as learning a tune. I8-W.P.M. in 4 weeks guaranteed. For Complete Course 3 Records & Books send £4.50 (overseas £1 Extra).
For Further details of course Ring 01-660 2896/01-668 3255 or send 4p stamp for explanatory booklet to:—
G3HSC (Box 14) 45 GREEN LANE, PURLEY, SURREY

TAURUS ELECTRICAL SERVICES

26-28 NOTTINGHAM ROAD, LOUGHBOROUGH, LEICS.

Telephone: 05093-5131





We are at present constructing a Showroom which we hope to be ready for December, where interested customers will be able to test out gear before purchasing. We stock all TRIO communication equipment and most of the SOMMERKAMP gear. If we've not got it we do our uttermost to get it for you. Now we have ACCESS for purchasers of all Amateur Radio equipment, New and

THIS MONTHS BARGAINS
BOXED NEW 4CX250 BASES. Complete with chimneys and securing clips NEW MULLARD I" END-ON NIXIE TUBES £3·20 £1·30 Bases for same 807 BASES ... I2p each 100 £3 · 10 10p Large Knobs
NEW GORLER Dual IF Amplifiers, 10-7 Meg. and 25p £3-20 • • • 15p 35p 40p £1.75 £3.25 ACOS MIC 40
HAND MIKES
SLOW MOTION DIALS
Small 65p Medium 85p
TELEPRINTER 7B's in stock
All goods advertised last worth 80p, 90p and £1 Large £1 £15.00 to £25.00 NTER 7B's in stock £15.00
All goods advertised last month still available



All prices include carriage
All orders over £2 confirmed by return if any delay
You can order these goods by letter or telephone
SIMPLY QUOTE YOUR ACCESS NO.



2 METRE CONVERTERS

LOW NOISE R.F. STAGE F.E.T. MIXER. Xtal controlled multiplier chain. Aluminium case. Size: 4" x 3" x 1\pmu". I.F.'s 4-6, 18-20, chain. Aluminium case. Size: 4 24-26, 28-30 MHz, £10-50 each.

2 METRE LOW NOISE CASCODED F.E.T. PRE-AMPS. Aluminium case. Size: 2½ " x 1½ "x £5.00 each.


E & E SERVICES 72 ELMSTONE ROAD, RAINHAM, KENT



Antennas and accessories for the


NEW CROSSED
2 Metre Dipoles
Type 2/XD

A pair of centre-fed diploes stacked at 90° to give omni-directional coverage also suitable for satellite




Send for Catalogue showing full range of antennas and accessories available. amateur enthusiast

NEW SQUARE HALO



A broad-band halo type antenna with no capacity loading and a correct gamma match to coaxial

AERIAL ROTATORS



Semi-automatic and Automatic aerial rotators and alignment bearing.

> Member of the J. Beam Group

ENGINEERING LTD ROTHERSTHORPE TRADING ESTATE, NORTHAMPTON. Tel: 0604 63531. Telex: 311101

GEIGER COUNTERS (For mains or portable battery use). Latest Home Office release and probably the last, of this well known Contamination Meter No. I, this very useful Instrument is used for the measurement of Radio-Activity, Indicated on an Internal Meter scaled 0-1 to 10 milli Rontgens/Hour, a socket is also provided for additional sound Monitoring on Head-phones. This instrument is housed in a strong light alloy case, placed in a carrying haversack with shoulder strap. Containing cable and hand held probe, Instruction card, plus the latest plug-in Vibrator Power Unit. Which uses current small transistor radio batteries (4 Mailory long life RM12 or 4 Ever Ready H.P.7 or equivalent makes).

For Mobile use anywhere. (Cost Govt. approx. £70 each). Supplied brand new in carton only £5-50, carriage 50p. An additional plug-in Power Unit for Laboratory use, operating from 100-120 volts or 200-250 volts A.V. mains is available. Supplied brand new in carton at only £2-50, post 50p. Headphones (not necessary) if required £1-50. A few Geiger Counters as above new but not boxed in cardboard carton available at only £4-50 Carr. 50p.



Meter Dose Rate Portable Trainer No. 1. This was used to train in the use of Geiger Counters. A very compact self-contained Geiger Counter, being very sensitive, radiation indicated on Internal Meter scales 0 to 3 Rontgens/ Hour x 10-4, Unit contained in waterproof alloy case, which is handheld. Uses internal batteries (4 Ever Ready B105 and 1 U2 or equivalent makes). Not supplied. These have had little or practically no use, supplied as new in cartons. Few only, £3-50, carriage

JOHNS RADIO Dept. B, 424 BRADFORD ROAD. BATLEY, YORKS. Phone: BATLEY 7732

All goods except very small items sent via British Road Service delivery. Normally 14 to 21 days. Open Saturday marning till 1 p.m. Phone or send s.o.e. for enquiries.



learn how to become a radio-amateur in contact with the whole world. We give skilled preparation for the G.P.O. licence

free! Brochure, without obligation to:	SWB-23
BRITISH NATIONAL RADIO & ELECTRO SCHÓOL P.O.BOX 156, JERSEY, CHANNEL I	
NAME :	
ADDRESS :	
BLOCK CA	PS please

G3ACQ OFFERS: CRYSTALS 6-9-12-35-36-70-80 MHz ranges. 1.8-3.5-7.0-14.0-21-28 MHz ranges. All 65p post paid. TRIO 9R59DS-JR310-TR2200-HY GAIN verticals. YAESU MUSEN FT75-FR50-FL50-WESTERN ELECTRONICS trapped dipoles-Osker SWB and power meter-TTC S.W.B. TRIO valve voltmeter-Sig. generators. J BEAMS all the vhf range and rotators. 75-50 ohm coax, 300 ohm ribbon. 24-hour digital clocks-test meters, TRIO hi-fi.

S. MAY (Leicester) LTD.

12/14 CHURCHGATE, CITY CENTRE, **LEICESTER LE1 4AJ**

Telephone 58662

Latest FT-101 Transceivers, and full range of equipment from Stock. Checked (and adjusted where necessary) by experienced KW Engineers, before despatch. Your purchase of imported equipment is given professional care and attention. The most modern (and expensive) Test equipment in the Amateur Radio Trade, in this country, is available to our Engineers.

Usual KW courtesy and service. Easy terms available.

K.W. Developments Ltd.

I HEATH STREET, DARTFORD, KENT

Telephone: Dartford 25574

ESSENTIAL BOOKS

MOBILE RADIO TELEPHONES. Important reference book for users of commercial mobile communications equipment. Includes chapters on installation, operation and maintenance. Contains photos and diagrams, etc. Price: £2.60, incl. postoge.

GOVERNMENT SURPLUS WIRELESS EQUIPMENT HANDBOOK. Contains circuits, data, illustrations and valuable information for British/U.S.A. receivers, transmitters, transferenceivers. With modifications to sets and test equipment. Latest impression, £3-25, incl. postage.

impression, £3-25, incl. postage.

THE SURPLUS/OBSOLETE VALVE & TRANSISTOR CROSS REFERENCE MANUAL. Includes commercial equivalents for obsolete and surplus types. Price 40p, p.p. 5p.

THE SCATTERING & DIFFRACTION OF WAYES. A goldmine of information for the experimenter, amateur & scientist. Profusely illustrated. Published by Oxford University Press. Price £1.60. Post free.

HOW TO MAKE WALKIE-TALKIES FOR LICENSED OPERATION. Only 40p, incl. postage.

Available from: GERALD MYERS (SW)
18, SHAFTESBURY STREET, LEEDS LS12 3BT. Extra postage for abroad

ANTENNA PROBLEMS? **GARDEN TOO SMALL?**

No garden is too small for our superb range of mini beams and verticals. Hurry before V.A.T. S.a.e. for full details.

- ★ Make yourself a 5 band trap dipole using high power wightraps (I-5kW), £3-35 per pair (20p).
- ★ TVI or AFI? Our ferrite rings are the best and cheapest available at i6p each.

WATERS ELECTRONICS (G3OJV) 8 GAY BOWERS, HOCKLEY, ESSEX.

Collection by appointment.

Tel. (Evenings) 4930

LISTEN TO THE WORLD WITH THE XCR-30 BARLOW-WADLEY'S UNIQUE CRYSTAL-CONTROLLED RECEIVER.

A COMPLETELY NEW CONCEPT IN PORTABLE RADIO DESIGN

- 1. 0.5 to 30 MHz continuous coverage—direct readout.
- 2. Antenna tuning for maximum sensitivity.
- 3. AM, CW, SSB (selectable USB and LSB).
- 4. Self powered by six SP2 batteries.
- 5. Power jack for external 6-12v. D.C. supply.
- 6. Headphone jack
- 7. Drift free reception.

£89.50 (insured delivery 75p extra).

Sole Distributors:

RADIO SHACK LTD. 188 BROADHURST G

Open 6 days 9 a.m. until 5 p.m. Closed for lunch I p.m. until 2 p.m.

188 BROADHURST GARDENS

Just around the corner from West Hampstead Underground Station Telephone: 01-624 7174 Cables: Radio Shack, London, N.W.6. Giro Account No.: 588 7151 Access and Barclay cards accepted

Advertising in "Short Wave Magazine" guarantees the most effective coverage of the U.K. radio amateur interest

P. & P. DEVELOPMENTS

Havant 72657 Shop Hours

WE SPECIALISE IN VHF EQUIPMENT FOR THE PROFESSIONAL AND AMATEUR!

Cosham 74695 Evenings, Weekends

MURPHY 821. High band AM TX/RX QQVO3-10 final and driver stages, easily converted to 2m. £9 carr. 75p MURPHY 820. Low band and mid-band dash version of the 821, good condition with circuit £6 carr. 75p MURPHY 806. High power mobiles QQVO3-20 final... MURPHY BASE STATIONS. High power complete units inc. PSU £25 carr, £2 COSSOR CCI5. Lowband AM mobiles QQVO3-20A final, complete with all leads spk., mic. etc. £16-50 carr. £1 GEC LOW BAND FM BASE STATION can be modified to 12½ kHz £27.50 carr, £2 PYE AMIOB. High band 12½ kHz (new GPO spec.) complete with all accessories in good condition £60 carr. £1 PYE HIGH BAND AM MONITOR RX 4 channels, ideal for converting to a 2m. base receiver, very clean condition £35 carr. 75p

PYE R470. UHF RX all solid state as new condition ... £45 carr, £1

HEATHKIT \$8300 Amateur bands receiver mint condition, fitted

PLESSEY PYT223A. This unit will accept the above 100 kHz and mix giving an output at 3-1 MHz £20 carr, 50p

VHF FIBREGLASS WHIP AERIALS. Ideal for cutting to ‡ wave on £1 carr. paid

MULLARD Tubular ceramic trimmers 0-6 pf 14p, 0-12 pf 19p each

HF VFO/PA. Contains 2x 4X I50A's chimney and blower £12 carr. 75n INVERTER PSU's. 24v. input 425v. at 125w. output. New £4-25 carr. 50p

LOW VOLTAGE RELAYS. 24v. octal fitting, 50p each, 3 for £1-25

LOW VOLTAGE RELAYS. 24v. octal fitting 50p each, 3 for £1-25 carr, 10p

PYE MARINE TRANSMITTERS. Runs 2x 58254M's in final AM/CW/MCW, xtal control on 8 channels or VFO in 1-5-16 MHz continuous coverage. In good condition complete only £10 carr. £1-50

PSU's for above TX less valves but with control gear £4 buyer collects

G8DBX

19 LONE VALLEY, WIDLEY, COSHAM, PORTSMOUTH, HANTS.

AMATEUR ELECTRONICS G3FIK

BIRMINGHAM 021-327 1497 021-327 6313

MEMBER OF THE AMATEUR RADIO RETAILERS ASSOCIATION



We offer a second-to-none service for the licensed amateur and short wave listener with an excellent choice of new equipment and accessories by all the leading manufacturers, together with an ever-changing selection of quality used gear. All enquiries are dealt with whenever possible by return of post and all equipment is covered by a first-class after-sales service.

TRIO All items FROM STOCK ranging from the quality-built TS-515 TRANSCEIVER (the only medium powered rig with blower cooling as standard) to the ubiquitous 9R59DS RECEIVER with its low cost yet utmost reliability. The TRIO JR-310 AMATEUR BAND RECEIVER is without equal in its price range and, again, nothing compares for value and performance with the TL-911 LINEAR.

SOMMERKAMP/YAESU SOMMERKAMP is a name too well known to need advertising but under this famous label comes a range of quality gear from the proven YAESU stable together with many equipments including 2 metre gear exclusive to SOMMERKAMP. The new FT-501 DIGITAL READ-OUT TRANSCEIVER is certain to prove a winner and we are hoping to have quantity supplies before the dreaded 1st April (VAT DAY).

BARLOW-WADLEY Have you met an owner yet of this truly new conception general coverage receiver? If not, seek one out and we'll be pleased to give you a trade-in offer on your existing receiver.

KW ELECTRONICS Fast delivery on everything by KW including the new KW2000E TRANSCEIVER.

FULL ILLUSTRATED DETAILS ON ANYTHING BY THE ABOVE MANUFACTURERS ON RECEIPT OF A LARGE S.A.E.

YAESU FT-101 TRANSCEIVER. Fitted fan and complete
with mobile base mount. Little used £215.00
HAMMARLUND HQ-180AX GENERAL COVERAGE
RECEIVER. Excellent condition and immaculate perfor-
mance £145.00
HALLICRAFTERS SX-122 GENERAL COVERAGE
RECEIVER. First class condition in all respects £100.00
DRAKE R4B RECEIVER. Very good condition indeed £135.00
SOMMERKAMP FTDX 150 TRANSCEIVER. Exceptional
condition £145.00
KW2000A TRANSCEIVER. Very much above average £155-00
KW2000A TRANSCEIVER. Excellent condition £150.00
TRIO JR-310 RECEIVER. Indistinguishable from new £67-50
TRIO JR-310 RECEIVER. Very clean condition £61-50
EDDYSTONE 840A RECEIVER. Well above average £37.00
TRIO TS-510 TRANSCEIVER with PS510. Very good condition indeed £150-00
Content in the conten
TRIO TS-500 TRANSCEIVER with PS500 and VFO5. Excellent £135-00
HEATH HW32A 20 metre TRANSCEIVER. Less PSU £45.00
YAESU FT-101 TRANSCEIVER. Little used and excellent
EDDYSTONE ECIO MARK II RECEIVER complete with
111111111111111111111111111111111111111
RACAL RAI7 RECEIVER complete with RACAL cabinet
and manual £250.00
HEATH GR78 RECEIVER. Unmarked and as new £65-90
HEATH SB-620 SCANALISER. Mint £67-50
SOMMERKAMP FR50B RECEIVER. Absolutely as new £54-00
SOMMERKAMP FL2000B LINEAR. Has never been put
into operation. Full guarantee £130.00
· -
WE URGENTLY REQUIRE TOP CONDITION USED EQUIPMENT—
PLEASE ADVISE FULL DETAILS WITH PRICE REQUIRED

NEW! We are pleased to announce that we are now stocking the most popular items in the MOSLEY ANTENNA RANGE, details as below.

FULL RANGE OF AERIALS CABLE	AND ACCESSORIES AS SHOWN
Osker Block SWR200	J. Beam Antennas.
Power Meters. The	Illustrated catalogue
ultimate in SWR/	on receipt of S.A.E.
Power Bridges £19-25	Full range in stock.
TTC SWR/Bridges	Shure Microphones
C3042. Single meter	Model 201 Hand £5.75
model £5.00	Model 444 Desk £13.25
TTC SWR/Power	Mosley Antennas
Bridges C3005. Twin meter model £7-85	TA31 Jnr £15.50
meter model £7-85 Sansei Miniature	TA32 Jnr. E £25.00
SWR/Power Meter	TA33 Jnr. E £35-00
	Hy-Gain Antennas
	12-AVQ Vertical £16-50 14-AVQ Vertical £24-50
Medco Filters. The	14-AVQ Vertical £24-50 18-AVT/WB Vertical £35-50
best on the market.	LC-80Q Loading coil £7.75
FL50A and FL75A 50	TH3 Jnr. 3 ele, beam £51.50
ohm Belling Connec- tors £6.00	TH3 Mk. III 3 ele. beam £75.00
tors £6.00 FL50B and FL75B 75	TH6 DXX 6 ele. beam £97.00
ohm PL259 Connec-	BN-86 Balun £8.00
tors £6.50	(Carriage extra on Mosley/Hy-Gain)
FH40 High Pass £2.10	Rotators. All post paid.
Copal Clocks	Stolle Memomatic 3001 £22.40
· · · · · · · · · · · · · · · · · · ·	Stolle Automatic 2010 £28.00
All types ex stock, Illus-	CDE AR20 £20-40
trated list by return.	CDE AR22 £25.65
Amphenol PL259 Con-	CDE TR44 £45-75
nectors ea. 30p	CDE HAM/M £70-80
Belling Coaxial Con-	Wightraps
nectors ea. 10p	Standard pairs £2.90
	High Power £3.90
50 ohm Heavy Duty	G-Whip Antennas all
Coax yd. 22p	ex stock, catalogue by
(carriage extra)	return.
(S.A.E. with en	quiries please)

PLEASE NOTE: All items of equipment and accessories are priced to rickate NOTE: All items of equipment and accessories are priced to include carriage/postage unless otherwise stated.

CREDIT FACILITIES: 10% DEPOSIT ONLY WITH BALANCE UP TO 3 YEARS ON MOST ITEMS ADVERTISED Private car park facilities for the caller Southern Agents: J. H. ASSOCIATES LTD. (Jeff Harris, G3LWM), Cricketfield Lane, Bishops Stortford, Herts. Tel: 0279-56347,.

ELECTRON HOUSE, 508-514 ALUM ROCK ROAD, BIRMINGHAM. 8.

G. W. M. RADIO LTD.

DOUBLE BEAM OSCILLOSCOPES CT436 (Military version of the Solatron CD1014) D.C. to Mc/s., 10Mv per Cm. sensitivity, clean and good order, £50 carriage paid.

RECEIVERS, TCS, 1.5 to 12 Mc/s. Power needed 12v. A.C. or D.C. and 220v. D.C. Clean condition, £9.50, post paid.

PYE RANGER. High Band Radio Telephones, dash mounting PTC2002V. Clean condition, less crystals, £6, post paid. Murphy High Band TR821/25, £8 or Low Band TR801, £7, post paid.

TRANSMITTER PA UNITS, STC T4188. Tunes 2-8 to 18 Mc/s., manual or 28 volt motor driven. 13" x 8" x 8". Pair CV2518 (4X150) 28v. blower cooled. Bases are NOT UHF type. Ideal basis for Linear Amplifier construction, £8, post paid. Also available matching Receivers R4187. Complicated crystal controlled 28v. motor or manual tuned, £5:50 carriage paid.

PLESSEY PTR161. 24v. 6 Channel remote Transmitter/Receiver, 116-132 Mc/s. QVO4/7 output. Size: 6" x 8" x 11". Weight: 16 lbs. Good clean condition and complete with circuit giving details of heat connections for 12v. operation, and suggested conversion details for 2 metres, £8, post paid.

NIXIE tube bases, 13 pin, 6 for 35p, post paid. Pocket Dosimeters, 15p, post paid.

R.F. (X Band) CTI18 Test Sets. Approx. 8800 to 9600 Mc/s. For 230 volts A.C. operation, £7, carriage paid.

PARMEKO. 200–250 Mains Transformers, output 0–4–5–6·3v. 2a, **85p**, post paid. Larger potted type, 0–10–10·5–11v., 0·75a., **65p**, post paid. 89p, post paid. Larger potted type, 0-10-10-5-11v., 0.75a., 65p, post paid. METERS. 500 microamp calibrated 0-14 kilowatts, by Ernest Turner. Oblong 1½" x 1½". Also same make and specification but just over 3" square. Either type £1-25 post paid. 500 ma ½" round, 60p, post paid. Crystal calibrators No. 10 for Army 62 set, £2-50, post paid. Hygrometers, wet and dry bulb type, Centigrade, £1-25, post paid. Pre-set 7x 7 pf split stators, 3 for 25p, post paid. Moving coil microphones No. 13 with Plesses plug for 844, 60p, post paid. Low impedance headphones with lead and two way jack, Aluminium headband, as new, £1-15, post paid.

REED RELAYS for G3FCW keyer, 4 reed, normally open, 200 ohms, coil, 15p each, post for any number 10p. Reed inserts 1-85" long (body length 1-17", diameter 1-14". Gold clad contacts switch up to 500ma at up to 250v. D.C., 63p per dozen, £3-75 per 100, £27-50 per 1000, post

LEDEX 24v. D.C. motorised Yaxley switches, 21 wafers each 1 pole 6 way, £1, post paid. Attenuators, Marconi. 70 ohms 10 dB. Pye socket one end, special other, **50p**, post paid.

one end, special other, Jup, post paid.

All Receivers and Test Equipment are in working order at time of dispatch.

Carriage charges quoted are for England and Wales only.

Telephone 34897.

Terms: Cash with order.

Early closing Wednesday.

40-42 PORTLAND ROAD, WORTHING, SUSSEX



another WINNER from EDDYSTONE

Model 1000 Communication Receiver

This is the latest communication receiver from the Eddystone stable. Covering C.W., M.C.W., A.M. and S.S.B. Powered by integral power pack (rechargeable) or A.C. mains. Other features include single conversion using I.C., F.E. and bi-polar transistors, desensitizing facilities, carrier level meter and separate fine tune control. £210.00

Pop along and see them now ... whilst we still have some in stock.

The EDDYSTONE E.C.10 Mk 2 is still alive and well and thriving at Imhofs. This modest priced communication receiver embodies features usually found in more expensive designs. £86.00



mpak

pack-flat instrument cases for the home constructor

These cases will give your home constructed equipment that professional look at a modest price. Four sizes available complete with a satin finish aluminium front panel.



WRITE FOR COMPREHENSIVE LEAFLETS ON ANY OF THE AROVE



DEPT. 11/2 112-116 NEW OXFORD STREET LONDON ENGLAND WC1A 1HJ

*WAVEBANDS—The most exciting radio ever! Picks up ALL THE USUAL BBC Programmes *All the new local radio stations *Continental *World-wide transmissions *Pop Pirates *Radio Hams *Aircraft *Shipping *Pop Police *Taxis *RA.C. *AA. *Fire Brigade *T.V. Sound *Ambulances and I,000s more.

THE BEST PORTABLE RADIO EVER MADE! We think so. What radio priced at under £120 gives you such a varied choice of transthissions? As well as the standard long and medium wavebands it has three short wave bands (including the Marine and Trawler Band) AND NO LESS THAN THREE V.H.F. BANDS—truly a complete WORLD-WIDE communications Receiver. JUST THINK! one minute you can be listening to your favourite B.B.C. programme and then—at the flick of a switch—you can tune into the control tower and hear a "crippled airliner" being talked down to safety. Or listen to the trawler band can-going liners—Eavesdrop on the taxi-cabs, fire brigades, ambulances, A.A., R.A.C. and 100s of other R.T. mobiles—even your local police!! Extensive shortwave coverage can give you Australia, Pamerica, Far East, etc., etc., you name it—it gets it! Manufactured by one of the world's leading specialists in communications and TV equipment, each set carries a FULL 3-YEAR WRITTEN GUARNTEE. Beautifully finished in Teak Wood and Stainless Steel—will add stinction to any living-room. Completely portable 12" x9" x4", using standard batteries—or can be plugged directly into mains. I4 transistors, 6 diodes, 1 thermister, internal ferrite rod aerial PLUS two external telescopic antennae—with sockets for additional aerials. Complete with beat frequency oscillator for the real enthusiast, or car aerials. Automatic Drift-Free Reception. Tone control. Hi-Fidelity earphone for Private listening, local DX switch. FRE QUENCIES: Long W 150-350 kcs. Medium W 540-1605 kcs. Medium 16-6-4Mc/s. Short WI 37-79 Mc/s, Short W2 9-22 Mc/s. F.M. (VHF) 88-108 Mc/s. Aircraft (VHF) 108-136 Mc/s. Public Service (VHF) 148-174 Mc/s. THE ULTIMATE in communications receivers—used by professionals and a



SISTEM SPANILES RANGE 2 CHANNEL

JUST ARRIVED—a fabulous NEW system from Switzerland—the home of precision electronics, We've snapped up a very limited quantity of these GENUINE 2-WAY WALKIE-TAKKIE SYSTEMS. Ideal for outdoor crowd control, doctors in outlying areas, fishermen and general marine use, etc., The telescopic antenna pulls in the voice at the other end with crystal clear clarity—even at a distance of 8 miles! Frequency 29.9 Mcs. (this is interchangeable according to your licence stipulation). Battery operated—no wires. A tremendous time and money saver. 2 Units complete with FREE carriving cases.

carrying cases.

Terms: £19 deposit and 6 months at £9. (Total £73). NOTE: Licence is required to operate.

N.B.—THE MINISTRY OF POSTS & TELECOMMUNICATIONS HAS POINTED OUT THAT A LICENCE (NOT GENERALLY AVAILABLE TO THE PUBLIC) IS REQUIRED FOR RECEPTION OF TRANS-MISSIONS BY FIRE BRIGADE, AIRCRAFT, SHIPPING, etc., BUT THERE IS NO LICENCE NEEDED TO BUY.

SEND 5p STAMP FOR COMPREHENSIVE BROCHURE OF UNUSUAL FREQUENCY RADIOS

SCIENTIFIC & TECHNICAL (Dept SW/2) TOWERFIELD TRADING ESTATE, SOUTHEND, ESSEX Personal callers welcome at: 507-511 LONDON ROAD, WESTCLIFF, ESSEX.

Technical Books and Manuals

(LIIGE	"IQU WND	AMERICAN)
RERIAL INFORMATION		Television Explained Vol. II £1
BC of Antennas	. 90p	Telecommunications Pocket Book (T: L. Squires) £1
erials (By D. Sjobbema)	. 88p	World Radio and TV Handbook 1973 Edition . £3
renais (by D. Sjobbellia)		110 Integrated Circuit Projects for the Home
kerial Handbook (Briggs)	. 8/p	Constructor
mateur Radio Antennas (Hooton)	. £1·87	Constructor
ntenna Handbook, Volume 1	. £1·77	49 Easy Transistor Projects £1
ntenna Round-Up Volume 1	. £1·47	110 Semi-Conductors Projects for the Home
ntenna Round-Up, Volume 2	. £1 ·77	Constructor (Iliffe) £1
ntenna Handbook 19th Edition (ARRI)	£1.40	HANDBOOKS AND MANUALS
eam Antenna Handbook, 4th Edition.	£2·10	
ean Antenna Construction Projects	. £2·10	Amateur Radio DX Handbook £2
am Antenna Construction Projects	. 0/P	Electronic Circuit Handbook, Vol. 1 £1 Electronic Circuit Handbook, Vol. 2 £1
uad Antennae, 2nd Edition	. £1·80	Electronic Circuit Handbook, Vol. 2 £1
golyliais	. O/P	Mobile Handbook, CQ
3 Vertical, Beam and Triangle Antennas		Mobile Manual ARRI
(by E. M. Noll)	. £2·40	New PTTV Handhook £1
B Dipole and Long-Wire Antennas (by E. M. Nol	1) £2·20	Padio Amatour Handbook 1079 (APPI)
WL Antenna Construction Projects		Dadie American Handbook 1912 (ARAL)
OOKS FOR THE BEGINNER	. 0/1	Radio Amateur Handbook 1972 (ARRL) (Hard
OUNS FOR THE BEGINNER		Cover)
mateur Radio (Rayer)	. £1·60	Radio & Electronic Handbook £1
eginners Guide to Radio (7th Edition)	. £1 ·12	Radio Amateur Operators Handbook, 12th Edition
eginners Guide to Electronics (N.E.).	. £1·10	Radio Communication Handbook (RSGB) £4
eginners Guide to Transistors .	. £1 ·12	Rtty A-Z (CQ Tech. Series)
eginners Guide to Electronics (N.E.)	82n	Surplus Conversion Handhook
etter Short Ways Recention and Edition	£1.80	Surplus Conversion Handbook £1 Television Interference Manual (G3JGO)
euro in Dedia Fundamentale N./F	. &1 'UV	relevision interference Manual (G3JGU)
ourse in Radio Fundamentals N/E	. £1·15	Transistor Substitution Handbook No. 10 £1
oundations of Wireless and Electronics .	. £2·02	USEFUL REFERENCE BOOKS
	. 50 p	• • • • • • • • • • • • • • • • • • • •
am Radio (A beginner's Guide) by R. H. Warrin	ng £1⋅72	Amateur Radio SSB Guide £1
ow to Become a Radio Amateur	. 59p	Amateur Radio Techniques—4th Edition £1
orse Code for the Radio Amateur		Amateur Radio Construction Projects C
parning the BT Code	. 100	Amateur Radio Circuit Book Care & Feeding of Power Grid Tubes
alling the KT Code	210	Care & Feeding of Power Grid Tubes
adio, by D. Gibson	. 65p	(Eimac Division of Varian) £1
earning the RT Code adio, by D. Gibson adio Amateur Examination Manual (N.E.)	. 89p	Guide to Amateur Radio
ion wave Listener's Guide (N.C.)	. 0/1	
mple Short Wave Receivers (Data)	. 89p	Engineers' Pocket Book—6th Edition £1
nderstanding Amateur Radio	. £1·37	'G' Call Book 1973
ENERAL		Hams' Interpreter
BC of Electronics (by Farl J. Waters) .	£4.20	Hams' Interpreter Hints and Kinks, Vol. 8 (ARRL) Radio Amateur Examination Manual (N.E.) Operating an Amateur Radio Stat
DC of Electronics (by Fair J. Waters) .	. 21.20	Radio Amateur Examination Manual (N.E.)
BC of FET's	. £1·35	Operating an Amateur Radio Stat
BC's of Short Wave Listening	. O/P	Operating an Amateur Radio Stat
RRL Calculator, Type A	. 92p	Radio Data Reference Book (old Edition)
RRL Calculator, Type B	. O/P	Radio, Valve and Transistor Data (Iliffe),
uilding Your Amateur Radio Novice Statio	n ·	9th Edition
	. O/P	Service Valve and Semiconductors Equivalents .
asibinder (to hold 12 copies of Short Way	. 0,1	Single Sideband for the Radio Amateur (ARRL),
		5th Edition £1
Magazine together)	. 90p	Single Sideband (Theory & Practice)
ET Circuits (by Rufus P. Turner)	£1·52	by H. D. Hooton £3
ET Principles, Experiments and Projects .	. £2·15	
uide to Broadcasting Stations (16th Edition)	. 60p	Sun, Earth and Radio by J. A. Ratcliffe
aving Fun with Transistors	. £1·59	Surplus Schematics (CQ) . £1
ow to Listen to the World 1971—Edition .	. O/P	Transistor Pocket Book £1
now Your Oscilloscope (by Paul C. Smith)	. O/P	TRANSISTOR MANUALS
		TRANSISTOR MANUALS
icrophones	. £1 ·65	ABC of Transistors
	. O/P	Having Fun with Transistors £1
ractical Integrated Circuits		Handbook of Transistor Circuits £2
(Newnes-Butterworth)	. £1 · 01	Transistor Audio & Radio Circuits (Mullard)
	. £1·10	Transistor Fundamentals: Basic Semi-Conductor
actical Wireless Circuits		
	. 23p	and Circuit Principles, Vol. 1 £1
refix List of Countries	. 23P	Transistor Fundamentals:
adio Engineers Pocket Book (Newnes) N.E.	. £1·20	Basic Transistor Circuits, Vol. 2 £1
CA Designer's Handbook (Solid State Powe		Transistor Fundamentals:
Circuits)	. £3·50	Electrical Equipment. Circuits, Vol. 3 C
CA Receiving Tubes Manual	. £1 ·77	Transistor Substitution Handbook, No. 12 £1
CA Transistor, Thyristor and Diode Manual	. £1 · 75	
CA Transmitting Tubes	£1 · 35	VHF PUBLICATIONS
	£1 -75	VHF Handbook, Wm. 1. Orr £1
hop and Shack Shortcuts	. ~1.13	
ingle Sideband: Theory & Practice	00 4-	
(by H. D. Hooton)	. £3·47	VHF/UHF Manual (RSGB) N/E £1
	orices includ	e postage and packing.
The above p	here Titler and	American in origin.
	nese rities are	OPT MALANT BAAO A TIN
		ORT WAVE MAGAZIN
Available from		
Available from Publication Dept.: 55 Victoria		
Available from Publication Dept., 55 Victoria Counter Service. 9.30-5.15. Mon. to Fri.	St., Lor	