

SHORI-MANE Magazine

VOL. XIX

MAY. 1961

NUMBER 3



hallicrafters SX-110 RECEIVER



A new all-purpose receiver incorporating all the outstanding and wanted features —'S' metres, antenna trimmer, crystal filter, etc.

Visit our New London Showroom

JAMES SCOTT

(Electronic Engineering) Ltd.
20 Grosvenor Place,
London, W.I.
Tel.: Sloane 7278

- * Covers Broadcast Band 540-1680KC plus Himes short wave bands covers 1680KC-34MC.
- w Slide rule bandspread dial calibrated for 80, 40, 20, 15 and 10 caetre amateur bands. Separate bandspread fusing condenser, crystal filter, antenna trimmor, "S Matre, one red, two interesting from the condenser.
- * Attractively housed in functionally styled cabines.

James Scott (Electronic Engineering) Ltd

Main Hallicrafters Distributors 68 Brockville Street Carntyne Industrial Estate, Glasgow E2. Telephone: Shettleston 4206

H. WHITAKER G3SJ

Court Road - Newton Ferrers - SOUTH DEVON

Telephone 320 Newton Ferrers

(A.R.B. APPROVED)

Precision crystals of all types in a wide variety of bases covering the complete range 50 kc/s to 18 mc/s in fundamental frequencies. All are made to extremely fine tolerances and frequency adjustment can be given up to .005%. Plated electrodes of gold, silver, or aluminium with wired in spot welded contacts are available. Quotations can be given for any type of cut, or mode of oscillation, including a complete range for filters with zero temperature co-efficient over a sensibly wide temperature range.

Special Offer:

400 crystals in the range 7100 to 7150 kc/s inclusive. Brand new and unused post-war production. Specification: BT cuts, zero temperature co-efficient, gold plated electrodes, wired into FT 241 type holders with standard $\frac{1}{2}$ " pin spacing. Accurately calibrated. Better than average activity, EPR is better than 14 K. Ohms at 30 pf. input capacity. Price 18/- each, post free. All fully guaranteed and unrepeatable at today's prices. The offer applies only to the range mentioned above, all frequencies between 7100 and 7150 kc/s available.


VHF ENTHUSIASTS

No more change of doublers! A complete new range of crystals for DIRECT output up to 74 mc/s when using only a simple RF pentode oscillator such as Z77, EF80, etc., full details of this range on request.

FOR THE FINEST VALUE AND THE BEST RESULTS

The LG50 leads the field!

- ★ Full "netting" facilities
- **★** Built-in modulator
- **★** Stable V.F.O.
- ★ Pi-output circuit
- **★** Band Switched
- ★ 6146 P.A.



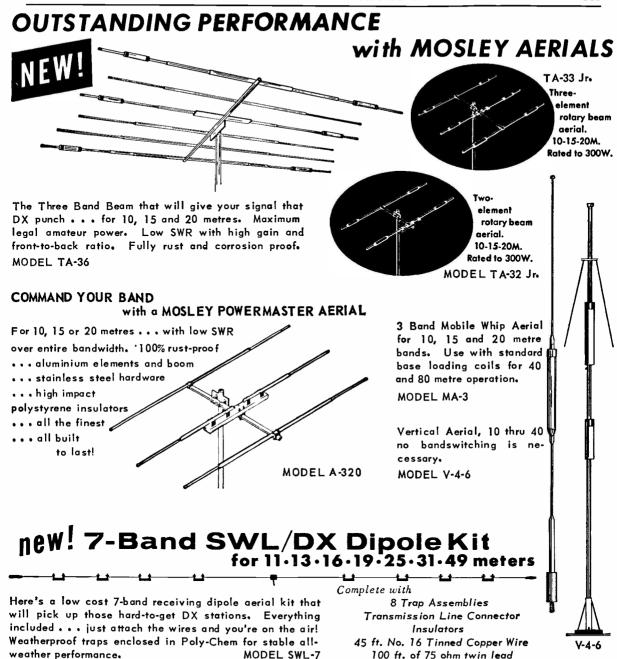
- ★ 60 watts C.W.
- ★ 40 watts 'phone
- ★ 10-15-20-40-80m.
- **★** 75-ohms co-ax output
- ★ 110-250 V.A.C. input
- ★ 16" x 12½" x 14"
- ★ 35 lbs.

A complete 50 watt Transmitter for only 39 gns. H.P. Terms: £4 2s. 0d. deposit, 24 monthly payments of £1 16s. 0d. Immediate delivery. S.A.E. for illustrated leaflet.

Labgear Limited

CROMWELL ROAD CAMBRIDGE

Telephone: 88022/3/4. One of the PYE Group of Companies.



AUSTRALIA PENMARK RHODESIA FINLAND
MAGNECORD AUSTRALASIA PTY. LTD.: HANS HÖLTMAN, OZ9DC STUDIO FOUR OSMO A. WIIO, 0H2TK
Kyle House, 31 MacQuarie Place, SØBAKKEN 21, Salisbury, Laajalahdentie 24 A1,
Sydney Charlotteniund Rhodesia Mukkinjemi

O. J. Russell, G3BHJ, Manager Clean Coad, Norwich, Norfolk, Telephone 45069

TECHNICAL PUBLICATIONS - Available from stock

(3)

ANTENNA HANDBOOK (Published by A.R.R.L.) (9th Edition)			, M
A.R.R.L.) (9th Edition)	I	Post Free	48
A COURSE IN RADIO FUNDAMEN- TALS (4th Edition)			
TALS (4th Edition)		19s, 0d,	₹ #)
AUTOMOBILE ELECTRICAL EQUIPMENT BASIC MATHEMATICS FOR RADIO AND ELECTRONICS. BEAM ANTENNA HANDBOOK. 25. 0d. 22s. 0d. 22s. 0d. 24s. 0d. 24s. 0d. 25. 0d. 26s. 0d. 26s. 0d. 27s. 0d. 27s. 0d. 28s. 0d. 28s. 0d. 29s. 0d.	A COURSE IN RADIO FUNDAMEN-		S#1
MENT AND ELECTRONICS BEAM ANTENNA HANDBOOK COMMAND SETS (Published by CQ.) Information on conversion of many Command Transmitters and Receivers CQ ANTHOLOGY DXERAMA (3rd Edition) DX GUIDE (New Edition) FOUNDATIONS OF WIRELESS GUIDE (New Edition) HAMS INTERPRETER (Published by OH2SQ) (4th Edition) HOW TO BECOME A RADIO AMATEUR★ SS. 0d. HOW TO LISTEN AMATEUR★ LEARNING MORSE LEARNING MORSE LEARNING THE RADIO TELEGRAPH CODE LOG BOOKS Spiral bound (Published by A.R.R.L.) MOBILE HANDBOOK (Published by CQ.) (2nd Edition) MOBILE MANUAL (Published by A.R.R.L.) 23s. 0d. 18s. 3d. 22s. 0d. 24s. 0d. 24s. 0d. 12s. 6d. 25s. 0d. 16s. 9d. 16s. 9d. 16s. 9d. 16s. 9d. 17s. 0d. 11s. 0d. 1	TALS (4th Edition)	10s. 6d.	W I
AND ELECTRONICS	AUTOMOBILE ELECTRICAL EQUIP-		71
AND ELECTRONICS	MENT	31s. Ud.	
BEAM ANTENNA HANDBOOK	BASIC MATHEMATICS FOR RADIO	10 21	tion of
BETTER SHORT WAVE RECEPTION COMMAND SETS (Published by CQ.) Information on conversion of many Command Transmitters and Receivers (CQ ANTHOLOGY			***
COMMAND SETS (Published by CQ.) Information on conversion of many Command Transmitters and Receivers CQ ANTHOLOGY			•
Information on conversion of many Command Transmitters and Receivers 12s. 6d. 6s. 9d. 16s. 9		24s. va.	800A
Command Transmitters and Receivers 12s. 6d. CQ ANTHOLOGY			
CQ ANTHOLOGY DXERAMA (3rd Edition) DX GUIDE (New Edition) DX GUIDE (New Edition) 16s. 9d. 1s. 0d. 1hMbladian 1s. 0d. 1s.		120 64	
DXERAMA (3rd Edition). 16s. 0d. DX GUIDE (New Edition). 16s. 9d. FOUNDATIONS OF WIRELESS. 15s. 9d. GUIDE TO BROAD CASTING STATIONS (Twelfth Edition) pp. 112. 3s. 10d. HAMS INTERPRETER (Published by OH2SQ) (4th Edition). 7s. 0d. HINTS AND KINKS, Vol. 6. 11s. 0d. HOW TO BECOME A RADIO AMATEUR★. 5s. 0d. HOW TO LISTEN 7s. 0d. LEARNING MORSE. 1s. 9d. LEARNING THE RADIO TELEGRAPH CODE 4s. 6d. LOG BOOKS Spiral bound (Published by A.R.R.L.)★ 7s. 6d. MOBILE HANDBOOK (Published by A.R.R.L.) 24s. 0d. MOBILE MANUAL (Published by A.R.R.L.) 23s. 0d.			2000
DX GUIDE (New Edition). 16s. 9d. FOUNDATIONS OF WIRELESS. 15s. 9d. GUIDE TO BROADCASTING STATIONS (Twelfit Edition) pp. 112. 3s. 10d. HAMS INTERPRETER (Published by OH2SQ) (4th Edition). 7s. 0d. HINTS AND KINKS, Vol. 6. 11s. 0d. HOW TO BECOME A RADIO AMATEUR★. 5s. 0d. HOW TO LISTEN 7s. 0d. LEARNING MORSE. 1s. 9d. LEARNING THE RADIO TELEGRAPH CODE 4s. 6d. LOG BOOKS Spiral bound (Published by A.R.R.L.)★ 7s. 6d. MOBILE HANDBOOK (Published by CQ) (2nd Edition) 24s. 0d. MOBILE MANUAL (Published by A.R.R.L.) 23s. 0d.	DXERAMA (3rd Edition)		and an
FOUNDATIONS OF WIRELESS 15s. 9d. GUIDE TO BROADCASTING 3s. 10d. STATIONS (Twelfihe Edition) pp. 112 3s. 10d. HAMS INTERPRETER (Published by OH25Q) (4th Edition) 7s. 0d. HINTS AND KINKS, Vol. 6 11s. 0d. HOW TO BECOME ARADIO 5s. 0d. MATEUR★ 5s. 0d. LEARNING MORSE 1s. 9d. LEARNING THE RADIO TELEGRAPH CODE 4s. 6d. LOG BOOKS Spiral bound (Published by A.R.R.L.) 7s. 6d. MOBILE HANDBOOK (Published by CQ) (2nd Edition) 24s. 0d. MOBILE MANUAL (Published by A.R.R.L.) 23s. 0d.			WI CSP
GUIDE TO BROADCASTING STATIONS (Twelfth Edition) pp. 112 3s. 10d. HAMS INTERPRETER (Published by OH2SQ) (4th Edition)			
HAMS INTERPRETER (Published by $OH2SQ$) (4th Edition)		100. 70.	
HAMS INTERPRETER (Published by $OH2SQ$) (4th Edition)	STATIONS (Twelfth Edition) pp. 112	3s. 10d.	
HINTS AND KINKS, Vol. 6	HAMS INTERPRETER (Published by		100
HOW TO BECOME A RADIO AMATEUR★	OH2SQ) (4th Edition)	7s. 0d.	A contract of the contract of
AMATEUR★	HINTS AND KINKS, Vol. 6	11s. Od.	
AMATEUR★	HOW TO BECOME A RADIO		
HOW TO LISTEN		5s. 0d.	
LEARNING MORSE		7s. 0d.	
LEARNING THE RADIO TELEGRAPH CODE	LEARNING MORSE	1s. 9d.	
CODE 4s. 6d. LOG BOOKS Spiral bound (<i>Published by A.R.R.L.</i>)★ 7s. 6d. MOBILE HANDBOOK (<i>Published by CQ</i>) (2nd Edition) 24s. 0d. MOBILE MANUAL (<i>Published by A.R.R.L.</i>) 23s. 0d.			
LOG BOOKS Spiral bound (<i>Published by A.R.R.L.</i>). MOBILE HANDBOOK (<i>Published by CQ</i>) (2nd Edition)		4s. 6d.	
A.R.R.L.)★			
MOBILE HANDBOOK (Published by CQ) (2nd Edition) 24s. 0d. MOBILE MANUAL (Published by A.R.R.L.) 23s. 0d.		7s. 6d.	
(2nd Edition)			
MOBILE MANUAL (Published by A.R.R.L.)		24s. 0d.	
A.R.R.L.) 23s. 0d.			
NEW SIDERAND HANDROOK	A.R.R.L.)	23s. 0d.	
	NEW SIDEBAND HANDBOOK		
(Published by CQ, latest issue) 25s. 6d.		25s. 6d.	
NOVICE HANDBOOK, Tx and Rx 23s. 6d.			
OPERATING AN AMATEUR RADIO			
STATION (Published by A.R.R.L.) 2s. 8d.		2s. 8d.	
QUAD ANTENNAS 23s. 0d.			
RADIO DATA CHARTS 11s. 3d.			

New and Greater Edition of the

RADIO HANDBOOK (15th Edition)

Published by Editors & Engineers, W6-U.S.A. 800 pages, durable binding.

Price 68s, post free, from stock

RADIO AMATEUR CALL BOOK

The CALL BOOK is published in two parts: American Section only, appearing quarterly at 41s. 6d. post free; Foreign (non-American) Section half-yearly in March and September, at 25s. post free. Includes latest callsign/address listings for all countries, with much DX data. The only complete directory to the radio amateur stations

much DX data. The only complete directory to the radio distance of the world.

American Section, Spring Edition, 41s. 6d.: Foreign (non-American) Section, Spring/Summer Edition, 25s.

The two together at 60s. post free.

AMERICAN SECTION WINTER EDITION REDUCED TO 30s.

AMATEUR RADIO MAP OF WORLD Or Projection) Much DX Information — In Colour, 8s. 6d. post free

DAGIG FIRSTDIGITY

BASIC ELECTRICITY in 5 Parts 12/6 per Part or 55/- per set

BASIC ELECTRONICS in 6 Parts 12/6 per Part or 66/- per set

SHORT WAVE MAGAZINE

Publications Department 55 VICTORIA STREET, LONDON, S.W.1 Telephone ABBEY 5341

RADIO DESIGNERS HANDROOK	
RADIO DESIGNERS HANDBOOK (4th Edition) 1,498 pp. (F. Langford Smith)	55s. 0d.
RADIO INTERFERENCE SUPPRES-	223. 00.
SION	11s. 3d.
SION	115, 50,
available 31st May)	6s. 6d.
S—9 SIGNALS	8s. 6d.
SCATTER PROPAGATION THEORY	
AND PRACTICE (H, W, Sams)	25s. 0d.
SURPLUS SCHEMATICS (Published by	
CQ) SHORT WAVE RECEIVERS For The	21s. 0d.
SHORT WAVE RECEIVERS For The	
Beginner	6s. 6d.
SHORT WAVE & THE IONOSPHERE	11s. 9d.
SINGLE SIDEBAND FOR THE RADIO	
AMATEUR $(A.R.R.L.)$	14s. 6d.
SURPLUS CONVERSION MANUAL	
Volume 1 (3rd Edition)	24s. 0d.
Volume 2	24s. 0d.
Volume 3	24s. 0d.
THE INTERNATIONAL RADIO AMATEUR YEAR BOOK	4. 01
THE OSCILLOSCOPE	4s. 0d. 18s. 6d.
THE RADIO AMATEUR OPERATOR'S	Tos. ou.
HANDBOOK (Data Publications)	3s. 10d.
THE RECORDING AND REPRODUC-	35. IVu.
TION OF SOUND (H. W. Sams)	64s. 0d.
TRANSISTORS-	0-13. Ou.
THEORY AND PRACTICE (Published	
by Gernsback)	23s. 0d
TRANSISTOR THEORY AND	200. 00
PRACTICE (Published by World Radio	
Handbook)	9s. 6d
Handbook)	
(Gernsback)	12s. 6d.
UHF ANTENNA, CONVERTERS AND	
TUNERS	12s. 6d.
VHF HANDBOOK	24s. 0d.
WORLD RADIO HANDBOOK, 1961	J
Edition, 216 pages	17s. 9d
(Not strictly applicable under U.K. con	ditions)

THE RADIO AMATEUR'S HANDBOOK

1961 EDITION—700 pages, fully indexed Published by the American Radio Relay League (See review p. 156 this issue) Price (standard binding) 34s. post free Bound in Buckram, de luxe, 44s.

DX ZONE MAP

Latest Revision
(Great Circle, centred U.K.)
Linen Backed (de luxe) 11s. 9d. post free

MAGAZINES BY SUBSCRIPTION

	One Year.
73 MAGAZINE	30s. 0d.
AUDIO	
*CQ, RADIO AMATEUR'S JOURNAL	44s. 0d.
ELECTRONICS (Trade only)	160s. 0d.
POPULAR MECHANICS	39s. 0d.
POPULAR SCIENCE	48s. 0d.
QST, ARRL	43s. 0d.
HIGH FIDELITY	56s. 0d.
ELECTRONICS WORLD	
(formerly " Radio and Television News ")	
RADIO ELECTRONICS	40s. 0d.
"ELECTRONIC TECHNICIAN!"	
TELEVISION	55s. 0d.
*Binders for CQ 30s. 0d.	

Post free, ordinary mail only
Subscription Service for all American Radio and Technical
Periodicals

TESTGEAR COMPONENTS (London) LTD

15 Arcany Road ·

South Ockendon

Phone: AMBassador 1958

T.R. 1986 TRANSCEIVERS

An ex R.A.F. T/X R/X covering 124.5 to 156 Mc/s. Conversion details for mobile 12v. or a Fixed Station Mains driven operation available. Price with valves, plugs and control box, £6/6/-. Carriage and packing, 15/-. Send for full details.

R/X UNIT TYPE R.114

An excellent basis for a 2 Metre Converter. (See February S.W. Magazine). Complete with valves and Jones plug and socket. Price 15 /- post paid. Extras if required, 7580 Crystal, 5 /-. I.F. Trans. as specified (unconverted). 2/6.

R.F. UNITS

Brand New. R.F.25B. Price 25 /- post paid. R.F.26B. Price 30 /- post paid.

COLLINS ART-13 AUTOTUNE TRANSMITTER

An excellent T/X at a give away price. Coverage 2-18 M/s. 21 and 28 Mc/s. easily added. Autotune mechanism allows selection of any one of eleven (Pre-selected) frequencies. Built in 200 K/C Crystal calibrator checks the typical Collins Super Stable V,F.O. Uses standard valves including P.P. 811's modulating the 813 final. 5ize only 23" wide, 16" deep. 12" high. Requires Power Supply of 1000 to 1250v. 250 M/A (for 100-200w. input). 400v. 225 M/A and L.T. for heaters and autotune mechanism. Supplied complete with valves, calibration charts, circuit, and full technical details including 21 and 20/s. Or in fair condition and less both meters, 88/8/-. Send for full details.

THE LARGEST RANGE OF CRYSTALS EVER OFFERED

ALL FIGURES GIVEN ARE IN KC/5. AND ARE FUNDAMENTALS. TO 5AVE SPACE WE ARE OMITTING THE FIRST TWO FIGURES OF THE FREQUENCY BUT COMMENCE EACH RANGE WITH THE COMPLETE FIGURE, THUS: 1000 61,11 66 91 98 1118 26 INDICATES 1000 1061.11 1066 1091 1098 1118 1126. All are available in 2° pin spacing. 50me are available in 2° spacing.

FREQUENCIES AVAILABLE

FREQUENCI

Under 1000 100 455 500 890 983.2 990.5 1000 61.1 166 91 98 1118 26 30 36 83 990 39 8 1205 10 15 48 1324 52 84 1405 08.5 1547.5 50 54.4 61.1 6.1.8 65.2 66.75 70 71 75 88 90 1606 12 50 68 70 74 93 1772.5 80 95 1800 52 61 75 86 1916 23 30 62 81 2000 09 12 55 56 65.75 67.5 68 77.5 81 15 62.5 66 57 50 71 75 88 90 14 95 96 2100 00 91 25 55 66 55.75 67.5 68 77.5 81 5.5 62.5 65 57.5 67.5 68 77.5 81 5.5 62.5 65 57.5 67.5 68 77.5 81 5.5 62.5 65 57.5 67.5 68 77.5 81 5.5 62.5 65 57.5 67.5 68 77.5 81 5.5 62.5 62 57.5 29.6 40 74.2 4.5 47.5 50 52.5 53.5 54.7 60 62 63.75 63.6 63 64.5 63 64.5 25 27.5 29.6 40 74.2 4.5 47.5 50 52.5 53.5 54.7 60 62 63.75 63.6 63 64.5 63

I the above are 5 /- each, post paid, with the exception of the following: Under 3 Mc/s., 7/6 each with the exception of 2182 and 2100 which are 17/6 each. 455, 500, 100 and 1000 KC., 15/- each. All above 9000 KC are 7/6 each.

B7G FITTING CRYSTALS (in glass envelopes) 28333.33. Price 10/- each. Twin ditto 28088.89/28266.67 28211.11/28344.44 28411.11/28544.44 28000.000/28155.56. Price 10/- each.

TWIN CRYSTALS. Miniature glass envelopes. Wire Leads. 5ix types each contain two crystals separated by 50 Kc/s. Each of the six crystals are also separated by 50 Kc/s. Lowest frequency is 19887.5, Highest 20437.5. Price 10/- each.

FT-17I CRYSTALS. Banana Plug Fitting. 15010 15110 16335 16435 16435 1670 16800 17675 18025 18125. Price 7/6 each.

VARIABLE CRYSTALS. Fitted with pressure adjustment screw. 163,9 202.65 207.75 209.75 215 224.8 229.8 247.5 236.09. Price 7/6 each.

CRYSTALS FOR REGRINDING. 100 Kc/s., 7/6 each. 1700 Kc/s., 7/6 each.

CRYSTALS FOR REGRINDING. 2" fitting. Frequency varies between 1685 and 1695 Kc/s. Ideal for top band. Price 5/-.

TYPE FT-243. 4" spacing. 120 types commencing with 5675 Kc/s. and going up in steps of 25 Kc/s. to 8650 Kc/s., 5/- each except 7000 to 7300 and 8000 to 8300 which are 7/6 each.

Also available in steps of 33.33 Kc/s. from 5706.66 to 8400 (80 types) at 5/- each except from 7006.66 to 727.31 and from 8006.66 to 8400 available in steps of 33.33 Kc/s. from 5706.66 to 8400 (80 types) at 5/- each except from 7006.66 to 727.31 and from 8006.66 to 8400 kg available in steps of 33.73 Kc/s. from 5706.66 to 8400 (80 types) at 5/- each except from 7006.66 to 727.31 and from 800.66

8000 to 8300 which are 7/6 each.
Also available in steps of 33.33 Kc/s. from 5706.66 to 8400 (80 types), at 5/- each except from 7006.66 to 727.33 and from 8006.66 to 8306.66
Which are 7/6 each.
LOW FREQUENCY LATTICE CRYSTALS. Type FT-241. 120 types available from 375 Kc/s. to 540.277 Kc/s. in steps of 1.852 Kc/s. Crystals are marked with fundamental frequency X72. Price 5/- each, with the exception of 452.777 454.629 456.944 463.388 465.277 466.666 and 500 Kc/s.
MINIATURE CRYSTALS. Modern ‡" spacing. Type HC-6U. From 15 to 16 Mc/s. in steps of 37.5 Kc/s. Price 7/6 each.
MATCHING AND CHECKING FACILITIES. We have available testing facilities of an accuracy of one part in ten million plus minus 1 c/s. We will be glad to quote for specially matched or checked Crystals.

ANSMITTERS

Announcing further new TIGER products :-

TWO METRE VFO — TO2M 144-146 Mc/s.

Stability better than most overtone crystals. 6AM6 oscillator. 5763 multiplier. 5763 output.

£9.12.6

Calibrated Dial and S/M Drive £1.5.0

LF VFO's - TO160, TO80, TO80/SSB

Crystal Stability — 6AM6 oscillator, 6AM6 untuned Buffer — 10v. rms. output. Frequency coverage:

TO 160 1.75-2.0 Mc/s.

TO80 3.5-3.8 Mc/s.

TO80/SSB 3-3.4 Mc/s.

Any model — £6.19.6

Available next month :-

THE TRISOX TRANSMITTER The TRI00's Big Brother in the TR200X style.

THE TIGLET

A 10-watt 160 and 80 metre Transmitter at an attractive price.

SAE for details to :-

RADIO LI

36a KIMBERLEY ROAD, SOUTHBOURNE, BOURNEMOUTH. Telephone 48792



AR88 RECEIVERS

New release of these world famous receivers. Frequency coverage 550 kc/s to 32 mc/s. Operation 110-240 volts A.C. Supplied reconditioned and in perfect order.

Carriage 30/-.

Only

BC22I FREQUENCY METERS

Frequency coverage 125 kc/s to 20 mc/s. Available complete with all valves, crystal and calibration charts. A limited number available as above less only calibration charts £9/10/0 each.

Carriage 10/-.

Only, each

NATIONAL HRO RECEIVERS

Senior model, table mounting. Supplied with complete set of 9 coils covering 50 kc/s to 30 mc/s. Each receiver is in perfect order, fully tested and aligned. Power units are available at 59/6 each extra.

Carriage 12/6.

Only, each

COLLINS TCS **RECEIVERS**

Frequency coverage 1.5 to 12 mc/s. Complete with 7 valves, 12SA7, 12SQ7, 2-12A6 and 3-12SK7. Power requirements 12v. L.T. and 225v. H.T. New condition internally but externally a little shop soiled.

Carriage 10/-. Only, each

INDEX TO ADVERTISERS

ADVERTISERS	
Anglin	PAGE 162
Avo, Ltd	167
Brookes Crystals	163
Daystrom c	over iv
Electroniques, Ltd	164
Forth Motor Co	108
G2YH Electronics	166
G3HSC (Morse Records)	168
G.W.M. Radio	165
Harris, P	166
Home Radio	162
James Scott & Co., Ltd. from	t cover
Labgear	cover ii
K.W. Electronics	118
Minimitter	165
Mosley Electronics	113
Multicore	163
National Radio	161
Norman Birkett, Ltd	164
Organs & Electronics	166
P.C. Radio, Ltd	163
Peter Seymour	167
Small Advertisements	164-168
Smith & Co. (Radio) Ltd	116
Southern Radio	162
Southern Radio & Elec	168
Southern Radiocraft (Tx) Ltd c	over iii
S.W.M. Publications	114
Testgear Components, Ltd.	. 115
Tiger Radio, Ltd	116
Whitaker	
Withers (Electronics)	162
Young	over iii

SHORT WAVE MAGAZINE

Vol. XIX	MAY	, 1961				No	. 211
_	CONT	ENTS					
W11/2 1 1							Page
Editorial	•••	•••	•••	• • •	•••	•••	119
Snappy Change-Over Sys	stem, by M.	A. San	dys (G3BGJ)	•••	120
Mobile Transmitter for S	ix Bands, by	H. Elsv	vorthy	(G3G1	MN)	•••	123
G9BF Calling!		•••	•••				126
Canadian Marconi 52 R by J. Akehurst (GW		Army T	ransco	eiver W	//S No	. 62,	127
Case of BCI, by A. W.	Sheppard (G	3JBS)					129
Band-Width Determination	n in High Sel	lectivity	Rece	ivers, b	y R. B	rown	130
Stop That Noise! by J.	H. Jones (G	3GBH)					133
DX Commentary, by L.	H. Thomas,	M.B.E	(G6	QB)			136
GD6UW, Easter Vacation	on, by C. D.	H. Le	wis (C	33NHL)	•••	144
"SWL" - Listener Fee	ature			•••	• • • •	• • • •	146
VHF Bands, by A. J. D.	Devon	•••	•			• • •	150
The Late Gerald Marcus	se, G2NM				•••		153
The Mobile Scene					•••	•••	155
New QTH's							157
The Other Man's Station	n G8CA		• • •			•••	158
The Month with The Cl	ubs — From	Reports	•	•••		•••	159

Managing Editor: AUSTIN FORSYTH, O.B.E. (G6FO)

Advertisement Manager: M. GREENWOOD

Published on the first Friday of each month at 55 Victoria Street, London, S.W.1. Telephone: Abbey 5341/2

Annual Subscription: Home and Overseas 33s. (\$5:00 U.S.) post paid

(c) Short Wave Magazine Ltd.

AUTHORS' MSS

Articles submitted for Editorial consideration must be typed doublespaced with wide margins on one side only of quarto or foolscap sheets, with diagrams shown separately. Photographs should be clearly identified on the back. Payment is made for all material used, and it is a condition of acceptance that full copyright passes to the Short Wave Magazine, Ltd., on publication.

SUPERB EQUIPMENT FOR SSB

FEATURES:

★ 180 watts P.E.P. input.

Unwanted Sideband suppression 40 db down at 2 kc or better.

★ Carrier suppression 45 db down or

* 5 Bands, 10-80 m. Pi Output.

* Full TVI precautions taken.

* All crystals included.

Automatic linearity control.

★ Full Voice Control and anti-trip.

* Rugged Construction.

★ Operates A.M. and C.W.

THE KW "VICEROY" SSB EXCITER

(awarded the R.H.E. Manufacturers Trophy 1960) Similar in appearance to the KW "Viceroy" but with Similar in appearance to the KW "Viceroy self contained power supply. 8 watts P.E.P. sufficient to drive Linear 6146's, TT21's, 4/125A, etc. Low impedance output. Full VOX control and anti-trip.

£87.10.0 plus carriage

THE KW500 LINEAR AMPLIFIER

500 watt P.E.P. input, grounded grid P.A. Suitable for being driven by the KW "Viceroy" or similar transmitter. Including 1750 volt H.T. supply.

£87.10.0 plus carriage

HY-GAIN ANTENNAS

Shortly available from K.W. The famous TH4 "Thunderbird" Beam 4 El on 10 m., 3 El on 15 and 20 m. Price £49.15.0



CDR ROTATORS (USA) & CONTROL UNIT

Rotator handles a 150 lb. load with ease. Fits tubing $\frac{7}{8}$ " to 2" dia. Weighs only 10 lbs. Weather proof. Instantaneously reversible, magnetically released mechanical

brake. Input 220v.
A.C. Price: Rotator and Table Indicator.

£19.10.0.

Make sure you buy a new Receiver that is "peaked to perfection." Our engineers take a pride in adjusting all imported Receivers to meet manufacturers specification.

KW "VICEROY" SSB TRANSMITTER & POWER SUPPLY



Transmitter only £95. Complete with Power Supply £125. Carriage extra

Talking SSB . . .

Experts generally favour the Filter system of SSB generation compared with the Phasing system. A large majority of U.S.A. manufacturers have changed to the Filter system over the past year or so. Our experience has confirmed that this is the most year or so. Our experience has confirmed that this is the most reliable and efficient system. Three years ago our SSB development started with a phasing rig and over 2 years ago we changed to a crystal filter arrangement. The KW "Viceroy" has now been in Production for more than a year. Development still continues to bring you the best equipment at the right price. When you change to SSB make sure the equipment you buy has the backing of this experience.





HQ170. Triple Conversion, selectable sidebands, full bandspread 6, 10, 15, 20, 40, 80 and 160 m. 17 tubes 100 kc crystal calibrator. Excellent performance, £184. (Other models in stock)

KW ELECTRONICS FOR HAMMARLUND AND HALLICRAFTERS EQUIPMENT. ALSO THE KW "VANGUARD," "VALIANT," "VICTOR," KW160, GELOSO EQUIPMENT, AERIALS, MOSLEY BEAMS AND VERTICALS, DOW-KEY RELAYS AND TR SWITCHES, FRONT END CONVERTERS, MICROPHONES, HIGH AND LOW PASS FILTERS, KW MATCH, Etc.

EASY TERMS AVAILABLE

TRADE IN YOUR RECEIVER FOR A NEW ONE!

K.W. ELECTRONICS LTD., VANGUARD WORKS

I HEATH STREET, DARTFORD, KENT.

Cables: KAYDUBLEW - Dartford.

Tel. Dartford 25574



EDITORIAL

PortableWith the coming of spring and the prospect of a fine summer, the thoughts of many keen radio amateurs will be turning once again to the possibility of portable, mobile or field day operation, away from the home station.

This side of Amateur Radio activity does not get quite the support or attention it deserves. To some, "going portable" means loading up a couple of large receivers, a 150-watt transmitter and a petrol-electric generating set on a lorry, together with several telescopic masts, and going forth accompanied by a band of willing helpers in a fleet of cars. To others, it suggests the business of getting specialised gear built up to take part in the various summer VHF activities.

But to a few, what portable work really means is the design and construction of miniaturised and simplified equipment, which is self-contained for power and, incorporating a universal output coupler enabling any available length of wire to be energised, can be operated on the regular communication bands with low-power CW and perhaps phone—the whole outfit being sufficiently compact (and portable!) for use from a car, in a boat or a caravan, or even in a hotel bedroom. The design of apparatus of this kind calls for much ingenuity and a fairly high degree of constructional skill. But unquestionably it will demonstrate that a watt or two of RF, when properly used, can be made to give the most surprising results. And going portable in the fullest sense will be found an undertaking of quite unusual fascination and interest.

Operation away from the home station has been given a new flavour and meaning by the great interest there is nowadays in mobile working. Some modern U.K. |M installations are sufficiently elaborate and well found to be used, as they stand, as portable stations at fixed sites, it being only necessary to run out a wire of suitable length from the vehicle to a convenient support to be on the air.

Aurtin Foth

Snappy Change Over System

VERSATILE CONTROL CIRCUIT FOR SINGLE-SWITCH OR BREAK-IN WORKING

M. A. SANDYS (G3BGJ)

T might be argued that full "break-in" is I not an essential feature of an Amateur Radio station, on the grounds that amateurs seldom use the professional procedure of interrupting the transmitting end when an error occurs in reception. This is indeed true. Apart from interrupting the initial CO a good deal of what is called "break-in" in amateur working could equally well be achieved by a single transmitreceive switch placed near the key, and in fact this facility is favoured by many amateurs in preference to full "break-in."

There are occasions, however, when full " break-in" does make for more efficient operation, not so much by the ability to interrupt as by keeping the transmitting operator in constant awareness of the state of his frequency. For instance, the sudden appearance of interference becomes at once obvious. Needless calling is eliminated when a CQ'er promptly returns to another station.

A system which permits either single switch operation or full "break-in" to be employed at will should therefore have double appeal to the AT station operator keen on CW working.

General Requirements

No detailed instructions will be given as the system may be embodied in a variety of equipment. There are, however, certain features which the transmitter should possess if the modifications are to be performed with the minimum of trouble. Before outlining these, it is as well to point out that the receiver must employ a muting device of the type found in the CR-100. It is not difficult to incorporate this method of muting in most receivers; the modifications to the writer's R.1155 are shown in Fig. 2, of which more later.

The main requirement is that the transmitter should have at least one buffer or multiplier (with a standing current of not less than 9 mA) preceding the PA, and the latter should utilise a clamp tube or other means of limiting the PA current in the absence of drive; a pi-

section output is desirable though not essential; HT should be applied to both the PA and preceding stages by one switch, this becoming the transmit-receive switch. If these conditions—typified by the transmitter layout at a great many amateur stations—are fulfilled the modifications are easy to carry out: the original wiring needs to be broken into at only three points, to insert the "break-in" switch and the relay—see Fig. 1 opposite.

The relay is the only component to which the amateur may not have ready access. It is a G.P.O. Type 600 of 2800 ohms DC resistance and operating current of 9 mA, having one change-over, one make and one break contact. It keys extremely well at hand speed. The writer's specimen was obtained brand new and very cheaply from Abel Radio Ltd., 283 Edgware Road, W.2. Any other relay which can be arranged to perform the required switching functions with the control current available could equally well be used.

Other points of interest are that neither a separate receiving aerial nor separate relay supply are required.

Single Switch Operation

The essential features of the system as applied to the writer's transmitter are shown in Fig. 1. The relay, with by-pass capacitor C1 and potentiometer VR1, is inserted in the anode of V3, with the cathodes of V1 and V3 taken to the "break-in"/" normal" switch SW1 (shown at "normal"). In this position the key is placed in the VFO cathode and V3 cathode returned to earth.

In the absence of HT the relay A/3 is deenergised. Contact A2 connects the transmitter aerial via a coaxial link to the receiver aerial socket. Contact A1 is taken to the receiver by a screened lead, terminated at each end by a Bulgin screened jack, and shorts the muting resistance (VR1, Fig. 2), thereby allowing reception to take place. Contact A3 is out of circuit.

When HT is applied to the transmitter by the single HT switch, relay A/3 is energised. If not, VR1 in Fig. 1 should be adjusted, commencing with minimum resistance and increasing until the relay "pulls in." Contact A1 then opens, muting the receiver. Contact A2 disconnects the aerial from the receiver and earths the receiver input. The key may now be pressed and VR1, Fig. 2, adjusted for a pleasant note. V3 current, of course, should not drop appreciably when the key is down. (Before inserting the relay it should be ascertained that this is indeed so on all bands. If the relay should

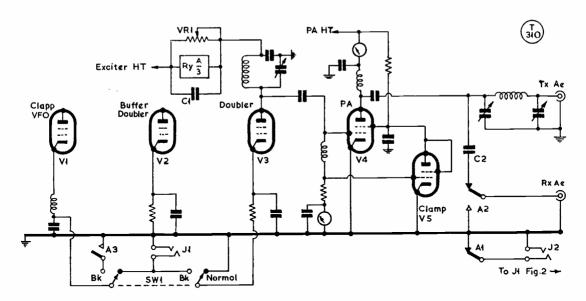


Fig. 1. Transmitter layout to which the BK system described by G3BGJ can be applied. The stage in which the relay Ry-A/3 is included should run a standing current of not less than 9 mA, with the PA clamp controlled. Switch Swl selects for BK operation, and is shown at "normal"; keying is at jack J1. Values are: C1, 01 μF mica; C2, 100 μμF mica; VR1, 2500-ohm wirewound potentiometer, rated one watt at least; J1, J2 are open circuit jacks; Swl is 2-pole, 2-way.

"drop out" when the key is down, contact A2 may be damaged by excessive RF current.) Removing the transmitter HT restores reception immediately. (Not shown in Fig. 1 is the HT switch, as this is a matter of individual design, as is the netting switch for applying HT to the VFO alone.)

Break-In

Placing SW1 in the "break-in" position inserts the key in V3 cathode and transfers the VFO cathode to the contact A3. Switching on the transmitter HT does not now shut down reception as V3 cathode is open and the relay remains de-energised, but on pressing the key (at J1, V2) the relay functions described in the previous paragraph take place, with the addition that the VFO is now keyed by contact A3. Immediately the key is lifted reception is restored.

It should be noted that with HT on and the key up the PA is drawing current and any noise developed in this stage will appear at the receiver input, hence the double need for a limiting device. It is in the interests of noise reduction, too, that V3 is the keyed stage and not V2. It was found in the writer's transmitter that with V2 cathode open and V3 cathode earthed, noise generated in the latter would appear at the receiver, even with the PA screen voltage completely removed. As it is, there is no noticeable increase in receiver

noise when the HT is applied to the PA.

The Receiver

Fig. 2 shows how a receiver like the R.1155 can be modified to incorporate muting. The earth connections to the cathodes of the RF amplifier and two IF amplifiers are broken and the cathodes taken to the tap on VR1. C1, C2 and C3 are de-coupling condensers located at the valve pins. When contact A1 is open (the key-down condition) the voltage between the tap on VR1 and earth appears as additional bias to the three valves. The closing of A1, it will be noticed, does not completely short the muting resistance; the resistance R2 is still in circuit; this gives a small standing bias in addition to that provided by the receiver biasing system, and is included to prevent C4 discharging instantaneously through A1 contact, this producing a loud click at "break." The value of C4 should be varied to reduce key clicks to a minimum. Too small a value will produce a click at "break" but none at "make"; too large a value will reverse this condition. When properly adjusted key clicks are slight, certainly not enough to cause discomfort—but it does call for a little fiddling with capacities to get it like this.

Operation

It is advisable to keep switch SW1 at "normal" when first switching on the trans-

mitter or when changing bands. If necessary, then VR1 in Fig. 1 can be adjusted, before the key is pressed, until the relay "pulls in." If this precaution is not taken the relay contact A2 could be damaged by excessive RF current due to its still being connected to the PA tank when the key is down.

At G3BGJ, results so far have been very gratifying. Stations asked to comment on the system have been unable to detect any difference, either in frequency or keying characteristic, when changing from one mode to the other. No doubt, however, there is scope for variation of the basic idea. One improvement that suggests itself is the replacement of the A2 contact by an electronic TR switch of the type described in the October, 1958, Short Wave Magazine (unless the receiver is very effectively screened some muting is still required when employing an electronic TR switch if one is to enjoy a comfortable level of sidetone). Again, better keying might result on "breakif contact A3 was switched into V2 cathode and both the VFO and V3 keved. thereby ensuring that the oscillator transient has disappeared when A3 contact closes.

However, the above suggestions must remain subjects for future experimentation, the writer's

RF Amp 1st IF 2nd IF HT+ C1 C2 C3 VRI C4 C4 To grids of controlled stages HT-

Fig. 2. Receiver muting modification as applied to an R.1155 for the G3BGJ method of control. The same principle is applicable to almost any receiver and allows full BK working. In this circuit C4 should be varied for minimum key clicking, 0.5 μF giving best results in the writer's case. C1, C2, C3 are .01 μF by-pass condensers right across the valve socket. Other values are: R1, 100,000 ohms; R2, 100 ohms; VRI, 10,000 ohm w/wound 1-w. potentiometer. J1 is a single closecircuit jack. The R.1155 RF gain control circuitry is included.

intention being to enjoy for some time the benefits conferred by the system as here described. Those who follow suit should agree that the small effort involved in carrying out the modifications has been amply repaid by the increased versatility of their operating.

WELL, PERHAPS . . .

The Russian cosmonaut Yuri Gagarin, who was space-borne for one circuit on the morning of April 12, may have been using the favourite Russian space frequency of 20.005 mc as his talking channel, if a report from New Zealand can be accepted as reliable. In fact, the Russians appear not to have disclosed the frequencies they were using for this experiment—like much else in the way of technical detail they have so far avoided divulging—so it is not possible to check whether "the slow but steady voice heard speaking in Russian by a radio amateur in Dunedin at 7.45 a.m. GMT on the 20 mc band" was, in fact, the gallant Yuri.

USE OF THE QSL BUREAU

In response to many enquiries, the use of the QSL Bureau we operate is, of course, open to SWL's under the same conditions as apply to holders of call-signs—these were explained on p.45 of the March issue of SHORT WAVE MAGAZINE, "Use of BCM/QSL."

"RADIO AMATEUR CALL BOOK"

The latest (Spring-Summer) edition of the Foreign Section—which means the world outside the United States—of the Radio Amateur Call Book is now available from us at 25s, post free. It gives the call-sign/addresses of more than 100,000 radio amateurs of the world, exclusive of the U.S.A., and since the

last (Autumn-Winter) edition appeared, there have been some 5,600 new licences issued, while the present edition also records nearly 4,000 changes of address. The U.K. section goes well down into the G3O's, and the 50 or so columns devoted to British licensed amateurs make quite an impressive spread.

When ordering the Call Book, remember that the American section is a separate quarterly issue, costing 41s. 6d. post free, and that we can supply them both, if ordered together, at 60s., which represents a useful saving on the one-off price.

COVENTRY CIVIL DEFENCE EXERCISE

In connection with one of the biggest Civil Defence exercises in recent years-more than 1,000 C.D. workers were involved, with an additional 600 playing the part of "injured" and 70 ambulances were used-G3APA/P was set up in the local Coventry and Warwickshire Hospital; the station was staffed entirely by AT operators licensed in the Coventry district. The area of the exercise covered a large part of Warwickshire, and a number of AT stations were involved. In his report, G3APA says that "none of the Coventry operators had been inoculated with a dose of membership of somethingor-other," yet the exercise requirements were met, apparently, to the satisfaction of the organisers. This proves, says G3APA, that radio amateurs can be relied upon to cope if called upon, without the aforesaid "membership inoculation."

Mobile Transmitter for Six Bands

RUNNING UP TO 50 WATTS

H. ELSWORTHY (G3GMN)

Here we have a sound practical design, of proven efficiency, for a mobile transmitter running reasonable input with ample modulating power. The prototype as described and illustrated here has been on the air |M for some 18 months, and will have been heard by many who may read this article. And, of course, basically the design would make a very nice six-band talking box for ordinary fixed station phone working.—Editor.


URING the summer of 1959 the writer decided that it was time that something was done about the Mobile Rig. While the existing arrangements had proved very satisfactory from the efficiency point of view, a more streamlined approach with some reduction in size of the various units was needed. After considerable cogitation with pencil and drawing board, the transmitter as illustrated here was evolved.

The Circuit

It will be seen from the photographs that a Geloso 4/104 VFO unit has been used as the RF generator. Little need be said about this—it was described in the August 1958 issue of Short Wave Magazine—except with regard to certain modifications which were considered



General appearance of the G3GMN/M six-band mobile transmitter, seen fitted in his car on p. 78 of the April issue. It is VFO controlled and the bands are switch selected, the driver side being the Geloso 4/104. The dimensions and general construction are dealt with in the text.



Plan view of the chassis layout of the G3GMN/M transmitter, with the PA section in the lower compartment and the modulation transformer at lower right. The speech-amplifier/modulator side is at upper right.

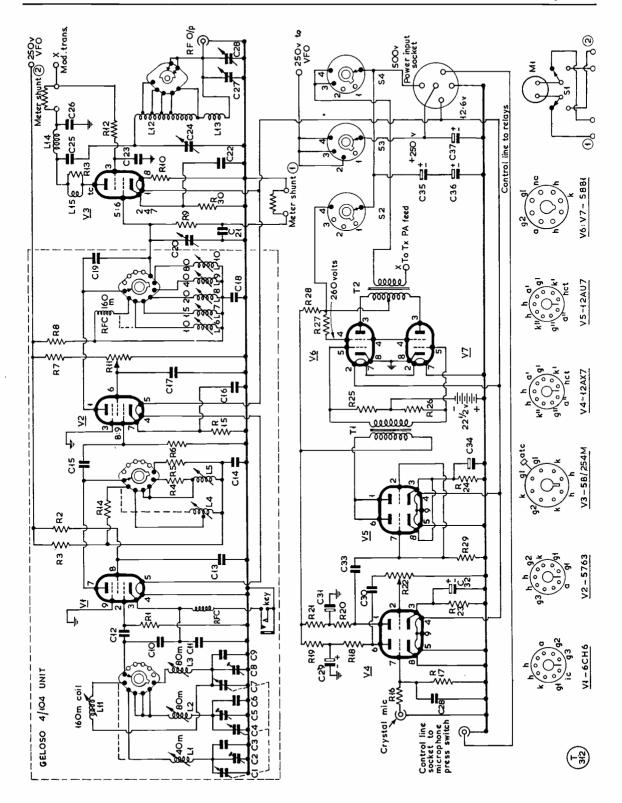
necessary to obtain operation on the 160-metre band, and also some compressing of the unit to enable building within the smallest possible case dimensions. For use as the PA, a 50-watt miniature tetrode was chosen, the 5B/254M, for its high power to small size ratio; this feeds into a conventional pi-tank tuning circuit (Geloso) with modification for Top Band.

Modulation of the high-level type was considered a "must" for mobile working. After the crystal microphone there are two preamplifier stages, followed by the driver which feeds the modulators. These operate in Class-AB2. There is about 40 watts of audio available with a supply voltage of 450-500v.

Modifying the VFO

Upon receipt of the new Geloso unit (type 4/104) it was immediately apparent that something would have to be done about its height if the depth overall of the transmitter cabinet was not to exceed 6 inches. A start was made by removing the tuning condenser, and cutting and re-drilling the mounting brackets to reposition the frame of the condenser about \(\frac{1}{4}\)-in. above the chassis.

Next, it was found that the slow-motion drive pulley was much too large and would not fit into the scheme; its outer rim would no longer clear the wave-change switch on the underside of the chassis; the only solution was to make a new one. From a scrap piece of dural bar this was machined on the workshop lathe to have an outer diameter of $2\frac{1}{4}$ inches. The work was rewarded by now having a much more compact unit.




and a miniature 807 as PA. The modulator gives and a miniature 807 as PA. The modulator gives watts of audio in the circuit and with the power supply shown. 60 metres, the screen reduced by switching. Circuit complete of the G3GMN six-band This ensures a well-modulated carrier for power reduction on 160 metres, the super PA can be reduced by swith

COIL DATA

in. dia. Alladin enam. close-wound on .406 Geloso 4/104 VFO coil pack, as supplied. 80 turns 36g. enam. close-wound on .406 former, with slug. İ

Geloso piciank coil assembly, No. 4/112 rated 50 watts. 20 turns 22g. enam. on LF end pi-tank coil former. Suitable pie-wound RF choke, for parallel fed operation over full frequency range. Part of anti-parasitic unit: 8 turns 20g. enam. space wound on R13. 122 L15

NOTE: All items associated with the Geloso 4/104 VFO are as supplied on purchase, except the 160-metre coil assembly— see text. Function switch S2-S3-84 positions are: Position 1, Off-Position 2, Net; Position 3, CW; and Position 4, Phone. For Top Band operation at reduced power, either PA HT can be adjusted or a suitable resistor switched in series with R12, to reduce PA screen voltage.



Under-chassis view of the 6-band 50-watt mobile transmitter built by G3GMN. The Geloso 4/104 VFO is at lower left; the PA tank coil, tapped and switched, is let into the cutaway in the chassis and is supported by brackets.

Top Band Modification

For operation on the 160m, band a coil L11 was made for the oscillator grid circuit and positioned on the underside of the chassis, near the s/m drive; a small adjustment of the slug produces coverage of the 1.8-2.0 mc band with a little to spare each end of the scale length. To obviate the need for an additional wave-change switch for this coil, the "27 mc band" position, originally provided with the unit, was cut out; this is not a licensed U.K. band anyway. The switch connection shown dotted in the circuit should be removed.

Reference may be made to Short Wave Magazine, August 1958, p.300, where the original 4/104 VFO circuit is shown; this will enable comparison to be made with the modifications carried out by the writer.

A further VFO modification was that of changing the normally supplied 6CL6 for a 6CH6 with the result that the heaters may now be run in series or parallel according to the electrics of the vehicle in use. It is also necessary to re-wire the valve holder for use with the 6CH6.

The changes for 160m, to the connections of the pi-tank wave-change switch on the PA side were made as follows: Disconnect the 27 mc tap from the switch and move all the remaining connections up one contact each; this leaves a spare contact on one end of the switch which is reconnected to the junction of L12 and L13. An additional coil consisting of 20 turns is wound on the low frequency end of the pitank former and connected as shown in the circuit diagram.

Space for winding this coil is provided by removal of the mounting strap at one end of

iitter	R19, R21 = 15,000 ohms, ½w. R22 = 0.5 megohm potentiometer, 4w	R23 = 2.000 ohms, 1w. R24 = 680 ohms, 1w. R25, R26 = 10,000 ohms, ½w. R27 = 3,000 ohms, ½w. R28 = 5,000 ohms, 2w. R28 = 5,000 ohms, 2w.		xformer T2 = Suitable mod. xformer (Bendix, Collins, Woden)
Table of Values Circuit of the G3GMN 6-Band Mobile Transmitter	C28 = $(across R17 in s/a) 100 \mu\mu\text{F}$ C29, C31, C37 = 8 μF 350v. elect.	C30, C33 = .01 μ F C32, C34 = 25 μ F, 25v. C35, C36 = 32 μ F, 60v. elect. R1 = 100,000 ohms, $\frac{1}{2}$ w. R3, R4,	R8 = 470 ohms, ½w. R5 = 4,700 ohms, ½w. R6 = 33,000 ohms, ½w. R7 = 10,000 ohms, 2w. R9 = 15,000 ohms, 1w. R10 = 7-ohm, 10w. w/w R11 = 50,000 ohms, 3w., w/w R12 = 20,000 ohms, 2w. R13 = 20,000 ohms, 2w. R14 = 50 ohms, 2w. R14 = 50 ohms, 2w.	
Circu	C1, C4, $C7 = 28\cdot18\cdot51$ $\mu\mu$ F, C2, C5,	C8 = 20 $\mu\mu$ F trinmer C3 = 75 $\mu\mu$ F, s/m C6 = 120 $\mu\mu$ F, s/m C9 = 91 $\mu\mu$ F, s/m C10, C11 = .001 μ F, s/m C12, C15 = 100 $\mu\mu$ F	C13, C14, C16, C17 C18 = .0047 μ F C19 = 470 $\mu\mu$ F, s/m C20 = 50 $\mu\mu$ F, migget Var. C21, C22 = .01 μ F, mica C23 = .004 μ F, mica C24 = 300 $\mu\mu$ F var. C25 = .004 μ F mica, 3000v	C25 = .004 μ F mica, 1000v. C27, C28 = 500 + 500 μ F, ganged


the coil and an additional piece made to fit inside the former.

The Modulator

This is due to a design by G2CDN, who felt that something better than the usual run of mobile modulators was required. So a pair of R.C.A. 5881 valves was obtained; these are similar to the 6L6 but are capable of working with a higher anode voltage, and when used in the Class-AB2 mode produce at least 40 watts of audio — more than sufficient for the 50-watt carrier.

The completed cabinet measures 10 inches deep \times $8\frac{1}{2}$ inches wide \times 6 inches high, a size which fits neatly under the parcel tray of the average small car.

In operation on the air during the past 18 months, this transmitter has been highly successful, with many hundreds of contacts made on the six bands.



Close-up of the PA section of the 50w. /M transmitter. The PA band switch is between the tank condenser (C24 in the circuit diagram) and the tank coll assembly, and is held on the tank coll bracket.

TWO DIFFERENT MAPS

So that there should be no misunderstanding or confusion, we should perhaps explain again that our DX Zone Map and the new International Radio Amateur Map are two different sorts of map. They both show the whole world, with a great deal of essential DX detail, but the Zone Map is great circle centred on the U.K., while the International Map is mercator projection. The Zone Map gives distances and beam headings from the U.K. only, while the other one will give distances between any two places with reasonable accuracy, but beam headings not at all. Hence, for serious DX work, particularly using a beam, both maps are really required. They are about the same size, both in full colour and intended for wall mounting, the price of the DX Zone Map being 11s. 9d. and of the International Radio Amateur Map 8s. 6d., both post free and obtainable from stock from our Publications Dept.

G9BF Calling!

All Clever Stuff

ENORMOUS response my important article last month—two postcards saying what's all this nonsense and one wanting know more about HSO mode what it is how it works etc—but still no QSL from phone station signing SUSIE. Have been trying years get card from SUSIE worked once on 40 phone.

But regret find some letters from readers show they barking up wrong tree entirely thinking this feature meant to be hi! hi!—this serious reflection on integrity me G9BF with sole objective help beginners work rare DX like DM, YO, ES, YL (under cover only), LY es other forgotten prefixes still in G9BF call book. This difficult stuff only possible with plenty pep at hot end ant—remember G9BF motto "Always give 'em Le QRO"—using latest Tx techniques like HSO mode invented by me G9BF.

In HSO all sidebands utterly suppressed es only half-carrier radiated ("You put back other half at Rx end just like SSB"). Thus all possible urge generated goes into half-carrier, with unwanted half (this where inventive genius and great cerebral capacity me G9BF come in) piped to earth down thick conductor. No use trying 7/22's for this part construction—wire must be thick not just thickish. Many xtals and xtal filters in antiphase cross-kick with negative amplitude generators involved this complex set-up too difficult beginners comprehend. Typical HSO signal characterised by key thumps only—if you can heterodyne those key thumps you are on to HSO. world's latest es most advanced form radio communication on any band sole inventor and patentee me G9BF copyright holder es concessionaire film TV rights all countries. Deeply mortified when old chum MO1FFI (chap with very splodgy note es permanently bloodshot eyes) said my HSO sig sounded like Chinese juggler playing Egyptian bagpipes. This just

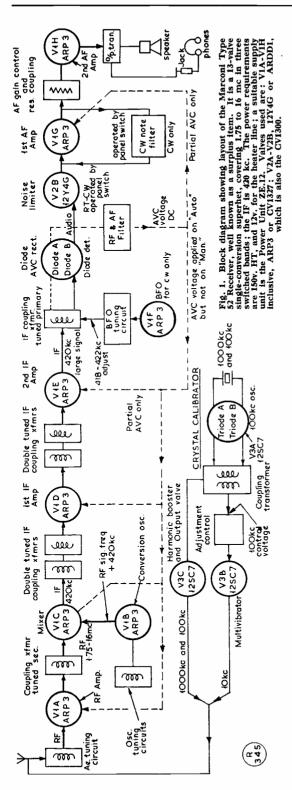
To go big on DX beginners must follow me G9BF. To get among komrades (es who does'nt these days) operating UA Klub stations kalling "CQ dx" all bands everywhere all the time, take ur beat from me G9BF well-known authority on really-rare stuff no spurious imitations offered. More good gen next month.

(Well, perhaps—this stuff is the product of a disordered mind, so we must be careful.—

Editor.)

CITY & GUILDS EXAMINATION PAPERS

Under the new procedure introduced by the City & Guilds for the handling of examination papers and the syllabus for the subjects they cover, for Subject No. 55, the Radio Amateurs' Examination, the charges will be: Pamphlet No. 55, with syllabus and list of text books, 1s.; Set of question papers for the last three years, 2s. Orders, with remittance, to the Sales Section, City & Guilds of London Institute, 76 Portland Place, London, W.1.



CANADIAN MARCONI 52 RECEIVER AND ARMY TRANSCEIVER W/S NO. 62

DESCRIPTIVE NOTES AND AMATEUR BAND APPLICATIONS

J. Akehurst (GW3OAZ)

INFORMATION on items of surplus radio equipment is always in demand, details required normally being for valve line-up, frequency coverage, and IF's used. It is with these considerations in mind that this article was written; it is hoped that information on the Canadian-Marconi Receiver No. 52 and Army Transceiver W/S 62 will give a prospective user of these sets a fuller picture of their capabilities and possible applications in the unmodified condition. No attempt has been made to give modification details.

Marconi 52 Receiver

This receiver is now on the surplus market and offers an excellent chance of a good set for amateur and general short wave coverage, and as a tunable IF/AF for HF converters. The frequency coverage is 1.75-16 mc in three bands, thus four of the amateur bands are covered. The receiver employs 13 valves in a superheterodyne circuit using 12-volt indirectly heated types. The valve line-up and block diagram is shown in Fig. 1; the IF used is 420 kc—see diagram opposite.

Front panel controls include the following: Separate AF and RF gain, CW filter, noise limiter, BFO tone, sharp and flat selectivity, speaker on-off switch (a built-in speaker is incorporated in the set and also provision for two headsets); further controls are the CW/Phone Select, crystal calibrator switch (see later paragraph for details), a multi-position meter switch and meter giving an instant valve check, HT and AVC readings. When the 52 is used with its companion transmitter this meter also reads RF current, and transmitter PA and grid currents.

Power for the receiver is fairly easy to supply; a companion PSU is listed as Power Unit ZE. 12 and is available from the same source as the receiver. This enables the 52 Set to be worked directly from the mains. For those without this PSU, the receiver voltages required are 150 volts DC for the HT and 12 volts for the heaters. Connections to the receiver are made at a plug on the rear chassis drop.

A good feature of the set is a crystal calibrator with front panel control switch; the calibrator uses three 12SC7 valves, and a front-panel switch has 1,000, 100 and 10 kc positions, enabling accurate check points to be obtained through the whole tuning range of the receiver — a particularly useful facility when crystal-controlled converters are used. The 52 Receiver lacks in bandspread, as do most of the surplus types; however, a two-speed tuning

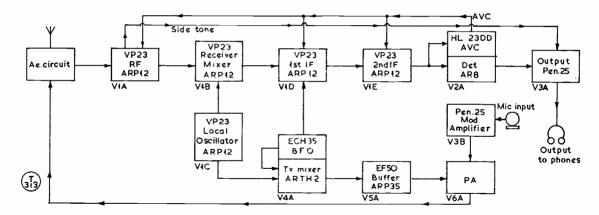


Fig. 2. Block diagram of the Army Wireless Set No. 62, which is a well-known surplus item. It is a low-power phone/CW transceiver with a useful frequency coverage, 1.6-10 mc, and quite a good receiving section. The set is designed for a 12-volt DC power supply, and some modification would be required to get it going on normal supplies. It can be operated either crystal or VFO-controlled. The valve equivalents are as follows: V1A-V1E, ARP12-VP23-CV1331; V2A, AR8-HL23DD-CV1306; V3A, Pen 25-CV65; V4A, ARTH2-ECH35-CV1347; V5A, ARP35-EF50-CV1091; V6A, VT510-QVO4/7-CV1510.

control is fitted, also a knob marked "frequency adjust"; this varies the frequency of the main tuning control plus or minus 2 or 3 kc and is a fine-tuning device.

Army Transreceiver W/S No. 62

This is the Army battery transreceiver generally known as the 62 Set and is appearing on the market at various prices; it offers several possibilities—as a main station QRP rig, a stand-by, or better still, as a set for /P or /M working.

The set is a complete Tx/Rx in compact form, not very heavy, and including power supply unit, aerial tuning, and built-in modulator. Frequency coverage is 1.6-10 mc in two bands, with common tuning on Rx and Tx. The set thus covers our 160, 80 and 40-metre bands, with VFO control and provision for crystal drive for fixed frequency working.

Power required for the set is 12v. DC at approximately 2·8 amps. on "receive" and 4·5 amps. on "transmit." The built-in power unit incorporates a rotary transformer and the necessary smoothing circuit

On the RF side, the ATU will match the transmitter into dipoles, \(\frac{1}{4}\)- or \(\frac{3}{4}\)-wave end-fed aerials and vertical rods such as a 16ft, whip aerial. Power output is 1-2 watts on CW and approximately one watt on telephony.

The Rx consists of RF stage, Mixer, local Osc., two IF stages, AVC, detector and AF amplifier. Valve line-up details and general arrangement are shown in the block diagram at Fig. 2. The valves are indirectly heated with 2-volt filaments, except that the BFO employs a 6-volt type; IF is 460 kc and the BFO is adjustable 2 kc either side of zero.

On the transmitter side, the arrangement is Master Osc., Mixer, Buffer Amp, PA and Mod. amplifier; the modulator is intended for a carbon microphone input. Valve line-up and block diagram are as in Fig. 2. Provision is made on the front panel for plugging in the Crystal Calibrator No. 10

which has been described in the *Magazine* previously—see January 1960. Power for the calibrator used with the set is taken from a socket also located on the front panel.

The writer has used the 62 Set in its original, unmodified form on the amateur bands with promising results. A 66ft, aerial produced QSO's with many European countries on 80 and 40 metres, using CW. On telephony using the same aerial and an unmodified 62 Set good U.K. contacts have been obtained on 160 and 80 metres. It is therefore reasonable to assume that with some modifications to meet more serious amateur-band requirements a really good /P or /M rig would result.

In conclusion, it is hoped that this article will have answered a few questions regarding the Canadian-Marconi No. 52 Receiver and the Army Transceiver W/S No. 62.

THE "HAM'S INTERPRETER"

For several years now, the booklet known as the Ham's Interpreter has been making steady progress because it succeeds in what it sets out to do-which is to provide a phrase book and pronouncing dictionary strictly applicable to Amateur Radio and AT station phone operating practice as we know it today. The Ham's Interpreter, produced by OH2SO and DL1CU in collaboration, now gives you the clues in nine European languages. From it, you can learn how to say things like It is very nice to meet you for the first time and Your report here is Q five and S seven in Spanish and Russian, as well as in French and Italian and four other languages. Of some 48 pages, in stiff covers with a spiral binding enabling it to open flat anywhere, the price is 7s. post free, obtainable from our Publications Department, from stock

Power On - Hands Off

CASE OF BCI

AND ITS CURE

A. W. Sheppard (G3JBS)

DESPITE the wealth of information available to the amateur on the subject of Broadcast and Television Interference it is sometimes interesting to hear an account of an actual complaint and the steps taken to remedy the situation.

The writer has been fortunate in receiving very few complaints, but each case has been dealt with as expeditiously as possible; shelving the problem or the use of delaying tactics are to be avoided as they serve only in aggravating the situation and will most certainly destroy any feelings of trust or the desire to co-operate on the part of the complainant. Likewise, any tendency to restricting transmission to periods when it is hoped that the victim will not be using his receiver(s) should be firmly resisted if only because it is a negative approach. Most amateurs already have their operating activities curtailed because of business and domestic commitments, so to reduce operating periods further is both frustrating and unnecessary.

Recently, a neighbour, having noticed that the G3JBS jalopy was unexpectedly "at home" on a weekday, called to say that he had been experiencing break-through interference on the broadcast band for the past two months; he had waited for this opportunity to call as he had not wished to be a bother at week-ends—a most unusual but very considerate, not to say satisfactory, manner in which to make a complaint.

After telling this most courteous victim that he should have raised the matter very much sooner, explaining that in the absence of a complaint an amateur would not be aware that he was causing interference, he was invited in and as much information extracted as he was able to give. After showing him the station and gear, at which he expressed great bewilderment and surprise, it was arranged to call on him that evening. After he had left it was decided that it would be only fair to attend to the complaint immediately, and avoid the inconvenience to his family of an evening call.

My neighbour's house was a few doors away and he had been receiving ten-metre signals from G3JBS on the broadcast band at a good S8. On inspection it looked as if the job would be a piece-of-cake, as the saying is-the receiver was of cheap pre-war vintage, a superhet with unshielded valves and grid leads, so with quite a degree of confidence an aerial filter was hooked in, this being a simple single-stage rejector unit; it really is surprising how effective these simple filters can be in certain cases. However, a test with the transmitter soon indicated that this was not one of them; the filter succeeded only in cutting down the level of the desired signal. So without more ado the set, together with its aerial (a yard length of lighting flex) was removed to the writer's QTH.

Finding the Answer

It was the intention to go right ahead with the screening of the Rx front end, and the severity of interference with the receiver mounted alongside the Tx was hecked as a first step. The results were somewhat disturbing—not a trace of interference at any setting of the controls! Just to make sure, the receiver was plugged in at several points around the house with the same result; the piece-of-cake was beginning to lose a little of its flavour, particularly as on returning to the neighbour he remarked that he had forgotten to mention break-through also on a modern radiogram and a luxury transistor set.

Checking with Tx on confirmed his statement—the test modulating signal, an alarm clock, was competing only too well against "Music While You Work," at a good S7 to 8 on all receivers.

Unexpected Resonance

As the interfering signal was tunable it was obviously not mains borne, neither was it IF breakthrough. Just about then, at the head-scratching stage, the junior of the household came in from school; he volunteered the information that he received me best of all on his crystal set.

Before looking at it, the writer knew the lad's aerial would be 32 ft. long—it was, precisely. It was a simple case of re-radiation from the resonant (full-wave) length of wire he was using as his aerial.

A simple demonstration by earthing this wire to a convenient water pipe convinced all concerned. The results are now that the youngster is happy at receiving G3JBS loud-and-clear on his new 43 ft. wire, the neighbours are happy at receiving him not at all, and the writer is happy because there is no need to worry about BCI.

ANOTHER G.P.O. RADIO TOWER

The Post Office has been successful in getting planning permission to build a relay station in the Chiltern Hills at Stokenchurch, near High Wycombe, Bucks. From a flat building, a tower about 250 ft. high will protrude, carrying aerial systems for microwave communication links for emergency working, and for trunk P.O. services and TV relay channels. Objection was on the grounds of despoliation of the countryside. The G.P.O. pleaded the national interest.

COMMONWEALTH TECHNICAL TRAINING WEEK

By May 29, at local centres up and down the country, there will be displays and exhibitions all concentrating on the single main theme of Technical Training. Under the patronage, and the lively interest, of H.R.H. The Duke of Edinburgh, what is to be known as "Commonwealth Technical Training Week" is being organised all over the U.K., and many other parts of the Commonwealth as well, for the period May 29-June 4. Naturally, at many such centres, local radio amateurs will be assisting with displays and demonstrations—so, if an exhibition is advertised in your neighbourhood, your support will be appreciated.

BAND-WIDTH DETERMINATION IN HIGH-SELECTIVITY RECEIVERS

FINDING THE MAXIMUM SWEEP-RATE — METHODS FOR ACCURATE MEASUREMENT

R. Brown

Response measurements on high - selectivity receivers present quite a few problems. Where the bandwidth is not too narrow sweep methods can be used; but this means pushing the sweep technique to its limit, and the rate at which the frequency is swept has to be calculated with some care. The very slow sweep speeds called for usually necessitate the use of a long persistence screen on the display oscilloscope. and are often below the slowest speed at which general-purpose sweep generators will work. Pointby-point measurements using a signal generator have to be used for very narrow bandwidth receivers, and here the signal generator frequency drift becomes a problem. This frequency drift, even with the best of signal generators, makes it very difficult to carry out measurements on high-selectivity CW receivers, which have bandwidths of only fifty or a few hundred cycles. One is forced to use a technique such as the signal generator to a crystal, amplitude modulating it, and using one of the sidebands to measure the bandwidth.

Sweep Methods

An FM signal generator is probably the best instrument to use to produce the frequency swept signal. The time-base from the display oscilloscope is fed into the external modulation input of the signal generator, and sweeps the frequency across the passband of the receiver.

Frequency Calibration

It is usually rather difficult to arrange frequency calibration of the display. Most of the conventional methods of producing markers - beating the frequency-swept signal with the harmonics of a crystal oscillator, using an absorption wavemeter, etc. -seriously distort the display when used on narrow bandwidth receivers, as the marker takes up a considerable portion of the display. A single variablefrequency marker from a second signal generator, or accurately calibrated oscillator, provides the best means of frequency calibration. Instead of mixing the marker with the receiver output, however, minimum distortion will be produced if it is used to intensitymodulate the oscilloscope. Fig. 1 shows a complete set-up for this measurement, including the FM signal generator, and the marker circuits. Part of the swept frequency output from the FM signal generator is taken off and mixed with the calibrated marker oscillator. The beat which occurs when the sweptfrequency signal passes the oscillator frequency is fed into shaping circuits which convert it into a very narrow pulse. This pulse is then applied to the "Z

modulation terminals of the oscilloscope. When the pulse occurs it will cut off the oscilloscope beam, producing a blank spot on the displayed response curve. This blank spot can be made very narrow, and causes little or no distortion.

Sweep Rate

Having too fast a sweep-rate can give rise to very serious errors. If the frequency is being swept too fast the voltages in the tuned circuits do not have time to reach their maximum values. The displayed response curve has a lower amplitude than the actual response, and is usually shifted in frequency, in the direction of the sweep.

The maximum permissible sweep rate for any given tuned circuit can be found from the approximate formula:—

Where B is the bandwidth of the tuned circuit, F is the sweep width, and T the duration of the sweep. Fig. 2 is a graph relating sweep speed to bandwidth. This formula, and the graph, are correct for simple single tuned circuits, where the response curve is a guassian error distribution curve.

The response curve of high selectivity receivers is, however, the sum of a large number of tuned circuits. These are usually adjusted so that the response curve has steeper sides than would be the case with a single tuned circuit.

The graph and the formula can still be used in this case; but the sweep rate should now be slow enough to display correctly the response curve of a single tuned circuit which has sides as steep as the sides of the receiver response curve. This is shown in Fig. 3.

Where the time-base used to sweep the frequency is not a sawtooth, but a sine wave, a further correction must be made. The frequency band swept over in the course of each time-base will be the same in each case; but the rate at which the frequency is swept will now vary considerably during the time-base scan. At some points, the frequency will be swept much slower than with a sawtooth waveform but at other

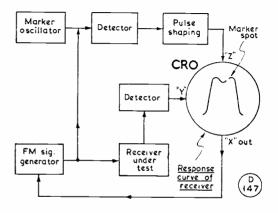


Fig. 1. Displaying the response of a receiver using an FM signal generator and intensity modulated markers.

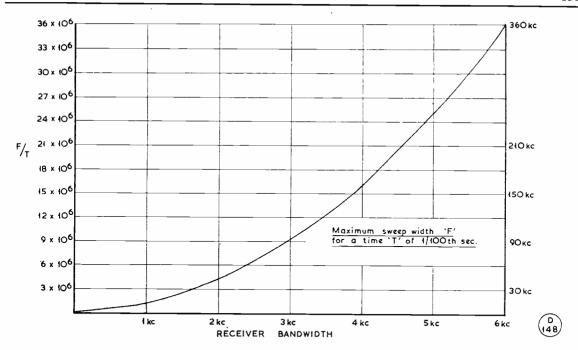
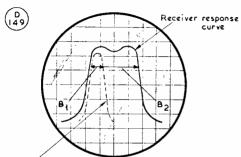


Fig. 2. Determining the maximum permissible sweep speed for any given receiver band-width. See text for discussion,

points the rate will be much higher. It is the maximum rate at which the frequency is being swept that is important, and it is this maximum rate which must be used when determining whether or not any given response curve will be correctly displayed.

For a sine wave time-base the frequency will be swept at a maximum rate at the points where the sine wave crosses the zero axis. At these points—at the beginning, the end, and the centre of the sine wave—the frequency will be swept 1.57 times faster than would be the case if a sawtooth waveform were used. Equation (1) must, therefore, be modified to

$$B = \sqrt{\frac{1.57F}{T}} \dots \dots \dots \dots \dots (2)$$



Response curve of simple single stage tuned circuit having same steep side as receiver response curve.

Fig. 3. The band-width B1, and not B2, should be used when determining the maximum sweep rate.

The graph of Fig. 2 can be redrawn, using this equation, and Fig. 4 shows the minimum bandwidth which can be correctly displayed for any given sweep rate when a sinusoidal time-base is used.

Point-by-Point Methods

Should the equipment to be aligned have a response curve with very steep sides it may well be found that the required sweep rate is much too low to allow a general purpose oscilloscope and FM signal generator to be used at all. In cases like this, and whenever sweep methods cannot be used, point by point methods using a CW signal generator must be employed.

Unfortunately, no matter how much care and expense is put into the design of a signal generator, the carrier will drift just that much. When using the instrument on high-selectivity receivers this drift can be a serious nuisance. This is particularly so when making measurements on the skirts of the response. With receivers designed to have a very high selectivity the signal generator drift can give rise to errors, and may make it impossible to carry out measurements at the operating frequencies.

Using a Locked Oscillator

The drift problem can be solved by using a set-up similar to the one shown in Fig. 5. The oscillator of the signal generator is locked to one of the harmonics of a crystal. This will reduce the drift to negligible proportions. The variable frequency signal for bandwidth measurement is provided in the following way:

The signal generator is amplitude modulated with

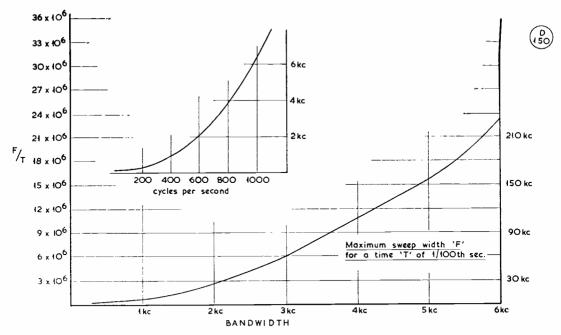


Fig. 4. This curve shows how the maximum permissible sweep speed can be determined when the sweep voltage is sinusoidal. As explained in the text, this voltage shape introduces a complication, not encountered where the sweep voltage is saw-tooth in waveform. Where the receiver band-width is less than 1000 c.p.s., the inset curve should be used.

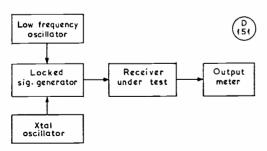


Fig. 5. A method of minimising signal generator drift while retaining the facility of variable frequency working.

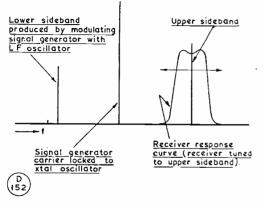


Fig. 6. Receiver response measured by the layout shown and discussed under Fig. 5.

an audio signal from an external variable frequency audio generator, the frequency of which is set to be much greater than the bandwidth of the receiver being tested. This will produce two sidebands, an upper sideband above the signal generator carrier frequency, and a lower sideband below the signal generator carrier frequency. The receiver to be tested is then tuned until one of the sidebands is within its passband.

Varying the frequency of the AF generator will cause the sideband frequency to vary across the receiver passband, and bandwidth measurements can now be made using this sideband as shown in Fig 6.

Really high-selectivity receivers certainly present problems to the serviceman and designer. But provided reasonable care is taken bandwidth measurements on such receivers can be carried out almost as easily as on wide-band receivers.

ORDERING THE MAGAZINE

You should be able to obtain Short Wave Magazine to order through your local newsagent, anywhere in the U.K.—after all, it is obtainable in the bazaars of Bahrein, Singapore and Chicago—and it should be available on, or within a day or three of, the date of publication, which is the first Friday of each month. In some parts of the country, newsagents dealing through wholesalers may not get their supplies till the Monday. A firm order with your newsagent should ensure your copy each month. In the case of any doubt, difficulty, delay or lack of interest locally, a cheque or postal order to us for 33s. will add you to our direct subscriber list.

STOP THAT NOISE!

THE SUPPRESSION OF AUTO-INTERFERENCE IN MOBILE RECEPTION

J. H. Jones (G3GBH)

This essentially practical article will be of great interest to all who are installing mobile equipment—or, having started up |M, are having trouble with noisy reception. Our contributor has for many years been professionally concerned with the problems of noise suppression in automobile radio-electrical installations. With the opening of the Mobile Season, his experienced guidance and suggestions will be of considerable assistance to those striving for quiet reception under |M operating conditions.—Editor.

TRAVELLING in cars fitted for amateur mobile operation, the author has been amazed at the number of installations, beyond reproach in other respects, that suffer from interference caused by the vehicle itself. This need not be so.

The suppression of interference is not always easy. Suppression cannot be classed as an "exact science," nor can it be taught in a "few easy lessons," but is rather an art made easier by experience. This experience takes the form of the ability to recognise the various forms of interfering noise, knowing where they originate and how they reach the receiver. It is also enriched by a good deal of patience. For these reasons, a definite approach procedure is essential if waste of time and temper are to be avoided.

Before tackling the actual interference, several basic considerations should be taken into account. Any vehicle radio receiver must be at a disadvantage, due to the limitation imposed by aerial facilities. It is therefore essential to ensure that the aerial system is as good as possible when viewed from the receiver. This aerial system has to be carefully matched to the transmitter to put out the best signal. The receiver input impedance may not be the same as that "seen" by the aerial when connected to the transmitter. It is therefore possible that a small aerial tuner unit between change-over switch or relay and receiver, carefully designed to match the aerial to the receiver, may increase signal input and improve signal-to-noise ratio.

Remember also that, in the radio sense, a car is a very good factory of noise; any aerial lead inside the car should be of good quality co-ax cable with the outer conductor well earthed at both ends. Also, any component inserted in this lead—such as aerial change-over device or the ATU already suggested—should be in shielded and earthed containers. Further, the receiver should be metal encased and efficiently earthed from an RF point of view. In this connection, it cannot be emphasised too strongly that where equipment, cables or suppression devices are connected to the metalwork of the car, both sides of the point should be clean and bright with all traces of

paint or dirt removed, and must be held firm and tight. Failure to ensure this can result in hours of unnecessary work in suppressing all sorts of random noises later on

Other Noise Sources

Now to actual suppression problems. The larger part of the interference on vehicles comes from the ignition and charging systems. This arrives at the receiver, usually by one or both of two routes—noise produced in the ignition system, or the generator is radiated by the vehicle wiring and is picked up by the aerial and thence into the receiver, or the noise impulses flow along the vehicle wiring and enter the receiver via the supply input leads to the power pack, In either case, it is common sense to tackle the problem as near the source as possible.

Take the ignition first. The distributor rotor and the plug points are the centres of noise impulses. A resistor in the main HT lead as near to the rotor as possible will damp out these impulses; this is now fitted by the car manufacturer in this country to suppress interference to television receivers. However, as these noise impulses are passed to the vehicle wiring system via the ignition coil, it is also necessary to connect a condenser between the S.W. terminal of the coil and earth (vehicle chassis) and thereby by-pass a large proportion of these impulses; the value of this condenser should be 1 μ F with a voltage rating of 150 volts or more.

Commutator Noise

The noise coming from the generator arises at the commutator and travels to the vehicle wiring via the D-lead connecting the generator to the control box or regulator. A condenser between the D-terminal on the generator (see vehicle wiring diagram in handbook) and chassis offers a low resistance path to earth for the interference; again, the value should be 1 μ F, but higher values can safely be tried. These condensers are sometimes obtainable at good garages and are of a type designed for the job, being in metal cans with earthy tags fitted and a flying lead for the live connection. It is important that no attempt be made to connect condensers to the F-terminal of a dynamo or control box, or serious damage to the regulator will undoubtedly follow.

The foregoing should be standard basic suppression on all installations and should be in position before any other form of suppression is commenced.

We can then proceed to clean up any interference that is still troublesome, and this is where method and patience are required.

Suppression Procedure

Park the vehicle in the clear away from buildings and outside interference, and start up the engine. If the receiver is fitted for medium-wave reception it will usually be free of interference even when the engine is speeded up, but in the case of the 1.7 mc to 30 mc bands, it may well be that further efforts are needed.

If the main interference is a sharp popping or clicking noise directly related to engine speed, the ignition impulses are the trouble. Remove the aerial lead from the receiver; if the noise ceases or is very much reduced, it is being picked up by the aerial. Next ensure that the bonnet is securely bonded to earth; the bonnet is part of the screening between the source of interference and the aerial, and if not effectively earthed (from an RF point of view) noise impulses will reach the aerial. Indeed, it may even collect these noise impulses and re-radiate them.

This bonnet bonding can best be carried out by "short circuiting" the bonnet hinges by flexible copper braid fastened securely to the bonnet at one side and vehicle body on the other. (Do not forget to close the bonnet before making any test with the receiver!).

The next step if ignition noise still persists is to fit plug suppression right at the plug terminals. These are specially-designed resistors of around 5K to 10K and are obtainable from most garages and auto-electrical service stations. Alternatively, special suppressed spark plugs are available.

By now most, if not all, the ignition noise should have gone, but if some still remains there is no cause for despair. More capacity between S.W. terminal on the coil and earth can be tried, followed by flexible copper braid straps shorting the rubber mountings on the *exhaust* system.

Check the receiver for improvement after each step; at this stage ignore any other forms of interference that may become audible as the ignition noise is reduced.

If the aerial is at the rear of the car, it is advisable to bond the boot lid in like manner to the bonnet.

From time to time unplug the aerial from the receiver, as direct pick-up by the aerial may have been cured but some power lead-borne noise may be left; if this is the case, a filter in the power feed to the receiver—on the lines suggested by G5JU in the March 1961 issue of SHORT WAVE MAGAZINE—is indicated, although various values of fixed condenser from .001 µF to 8 µF can be tried. Placed between the LT input to the receiver and earth (chassis), a value of condenser may be found to clear up the trouble. The flexible copper braid for bonding can be purchased from electric cable suppliers, but a cheaper source is to use the outer conductor stripped from odd lengths of a surplus $\frac{1}{2}$ in. coax cable: this should be flattened out to make a flat tape of braid, and when cut to the required length the ends should be heavily tinned with solder for about one inch. after which holes of the desired diameter can be drilled to take the securing bolts or screws.

Master Switch Interference

One special cause of ignition interference is worthy of mention here and concerns cars fitted with Battery Master Switches. Besides the terminals for the heavy battery earth cables a third terminal for lighter gauge wire will be found on these Master Switches. From this terminal a wire is taken to the C.B. terminal on the ignition coil. The purpose of this is to short out the contact breaker or distributor when the master switch is in the "off" position. (This is to make

sure the engine cannot be started by towing the car until the dynamo generates sufficient voltage to energise the ignition system.) When the master switch is in the "on" position this wire is open-circuit at the switch end and connected to the coil, which is a hot spot from an interference point of view, at the other end. The wire now acts as a good radiating aerial for interference impulses! The cure is, of course, to replace this wire with shielded cable, with the shield earthed at both ends.

Charging Circuit Noise

Having cleared up noise from the ignition side, next check for interference from the charging circuit. Noise arising at the generator is easily recognised, if present, by its whine, often slightly musical, rising and falling in pitch in sympathy with engine speed.

If this type of interference is present first check the generator brush gear with engine running fairly fast. If heavy sparking or flashing is evident at the brushes the generator requires attention and it is useless to attempt suppression until the machine has been serviced.

When commutation is satisfactory but interference is still causing trouble, various values of condensers up to 8 μ F may be tried between the D-terminal on the generator and earth. More often than not a 1 μ F at D on generator and another 1 μ F at D on the control box will effect a complete cure. This type of interference is seldom severe or persistent and will respond to treatment fairly easily.

Interference from the regulator can best be described as a confused irregular chatter. It is entirely absent at tick-over speed but, when present, appears as the engine speed rises and persists to some degree at all higher engine speeds. It can be confirmed by finding the engine speed at which the interference is strongest, keeping this engine speed constant and switching all lights on. This varies the load on the charging system and alters the speed of the regulator contact points and thus the interference rate. Fortunately, this form of interference is not common and appears to take place most often with the RB type of control box. The only safe way to deal with this trouble is to obtain from Messrs. Lucas Ltd. (through any garage or auto-electrical service station) a proper suppressor unit designed by them for the job and fit it in accordance with the instructions supplied.

Another source of irregular chatter interference is the electrical type of instruments often used on modern cars. These include petrol, oil and temperature gauges, electric speedometers and rev. counters, and electrically controlled automatic chokes and similar devices. Which one is causing the trouble can be found by disconnecting each in turn until the interference ceases. Having found the culprit a cure can be effected by connecting a 0·2 μ F condenser between the instrument terminal and earth; it is important that this value of 0·2 μ F be not exceeded or the calibration of the system may be affected.

Interference from clock, flashing indicators, screenwiper, horn, etc., are self evident and respond to simple condenser suppression across the terminals of the unit causing the trouble. Values of 0.1 to $1~\mu F$

of the usual radio type tubular condensers may be used in such cases.

By this time suppression should be such that, with the car stationary but with the engine running at any speed, any readable signal will be free from serious interference.

Road Noise

The next step is a run on the road listening for interference that may develop when the vehicle is under way.

This type of noise is known as "rolling static interference." It arises because where two materials are in sliding or rolling contact static charges can be built up; a difference of potential is set up between the two materials, and is neutralised by a series of tiny discharges across them. Under some conditions the moving parts are producing the static charge all the time and the tiny discharges are taking place almost continuously: It is these tiny discharges which the aerial picks up and passes to the receiver as "sharsh" interference.

This form of interference is most troublesome in fine dry weather and may completely disappear in wet or damp conditions, because the wet or damp atmosphere provides a short circuit between the materials causing the static charge and prevents (a). The charge building up, or (b) The charge having to jump a high resistance to leak away. The most common form of this interference is known as wheel static and arises because the wheel bearings as they revolve produce a difference of potential between the wheel and the axle. It appears in the receiver as a rushing noise related to vehicle speed and often disappears when the brakes are held on.

Various parts of the transmission can cause static interference and it is very difficult to trace the exact point of origin. However, it is not very common and the treatment for wheel and brake static seems to clear it up.

The brakes also cause trouble. This form of interference is soon recognised by its harsh irregular noise often varying as the brakes are applied or released. In severe cases this harsh rushing noise can blanket the strongest signals.

Static developed by the tyres is now very rare indeed as tyre manufacturers have made great efforts to eliminate the effect by various processes during manufacture. If it should be present it again responds to the same treatment as brake and wheel static.

Now all these forms of interference occur because a static charge builds up and creates a difference of potential between the wheel and all that revolves with it, and the chassis of the vehicle. It follows that if we can provide an effective short circuit between these two parts then no static charge can build up.

In the case of the front wheel this is fairly simple. Remove the hub cap and fasten a "bee-hive" shaped spring, with the larger diameter end to the inside of the cap, arranged so that the smaller diameter end of the spring makes contact with the centre of the axle when the cap is refitted. These springs can be obtained from the car manufacturers

or may be fabricated at home without too much difficulty. In fact, some makes of car now have them fitted as standard; it is to be hoped more vehicle manufacturers will fit them in the future. (In any event, there is no reason why the buyer of a new car should not demand that it be fully suppressed electrically.)

The rear wheels are a little more difficult but not beyond the handy amateur or local garage. treatment here entails fitting a spring-loaded carbon brush 3/16 in. to $\frac{1}{4}$ in. in diameter in the brake back plate so positioned that it bears on the inner edge of the brake drum. A short length of metal tube. threaded on the outside and having an internal bore to take a 3/16 in. or 1 in. carbon brush and spring (as supplied for small universal type mains motors) is required for each rear wheel. One end of the tube is closed by soldering on a suitable disc or cap. The brake back plate is drilled to take the tube. which is held in position by a suitable nut either side of the back plate. The carbon brush is fitted and the inside edge of the brake drum is polished with a smooth file or emery paper before being refitted in position. A piece of copper braid from the brake back plate to the vehicle chassis, of sufficient length to allow for axle movement, completes the job. A convenient source of supply for the short lengths of screwed tube are spindle bushings taken from discarded radio volume controls.

Loose-Metal Noise

The only other form of static interference likely to be met is haphazard noise not in direct relationship to engine or road speed. This can be caused by two parts of the vehicle, which should be firmly attached to each other but which, for some reason, have movement taking place between them, such as loose mudguards, loose metal floor boards, and so on. Here the obvious is the cure. Searching them out and securing a firm joint again may take time and patience but does not call for any elaborate treatment here.

Few vehicles should require all the treatment discussed here, of course—but this article does cover most forms of interference likely to be encountered. In any event, it is suggested that suppression be tackled in the order suggested, to effect a cure in the shortest time. Some little effort may be involved in severe cases, but the satisfaction of noise-free reception will surely be adequate reward.

CABLE SHIP IN RESCUE OPERATION

The Post Office cable ship, H.M.T.S. Ariel, 1450 tons (Capt. C. M. G. Evans, M.B.E.), was on a cable repair job in the Irish Sea on April 19, when an SOS was received from the small Dutch vessel Tuskar, saying she was sinking. Capt. Evans immediately buoyed the cable and made full speed for the Tuskar, taking off her crew of six just before she went down. Post Office cable ships are out on repair, maintenance and cable laying in all weathers, and carry a comprehensive radio installation for CW and R/T working.

L. H. THOMAS, M.B.E. (G6QB)

FROM nearly every point of view it has been a wonderful month. The LF bands have slipped a little, as one might expect; in particular, the real DX has vanished from Top Band. But the HF bands have come back with a real burst of Spring DX, much to the joy of the 'chasers, who have had a very exciting time of it.

DX-peditions such as VU2NRM (Laccadives) and HKØTU (Malpelo) have duly appeared, as promised, and have been handled very successfully. Other new countries have turned up, particularly on SSB; old, but rarish, ones have been there in profusion; and, much to everyone's relief, the early morning sessions on Twenty have at last come back to form with little or no worry from short skip.

"Suddenly, Twenty seemed to explode with rare DX, and I worked five new ones in a week," writes GI3NPP, and his experience was shared by many others. Even the Aurora conditions around March 26/27 merely quietened the bands down for one night and then brought them back better than ever.


There has been very little doing on Ten, but Fifteen has been excellent at times; and, up at the other end, Eighty is far from dead as a DX band . . . those who thought the DX would fade out as winter passed have had their pleasant surprise, too.

If we go on like this, it might be mistaken for a write-up in a seed catalogue, so we will proceed to the factual account of the goings-on.

DX-Peditions

Under this heading we are trying to group all the "movable" rare ones, present and future as well as

COMMENTARY



HH2V

CALLS HEARD, WORKED and OSL'd

a few in the immediate past. News of these doings is often unreliable; very often we hear "8Q1ZZ will be operating from Bonus Island from May 1-8," followed, two days later, by "Bonus Island expedition now scheduled for May 9"—and so it goes on until, eventually, he arrives. (More often he doesn't!) However, take them for what they are worth, and these notes may help a few struggling 'chasers to find the one they are looking for.

A chronologically-arranged table is not feasible on account of the high proportion of cancellations or postponements, so we will simply retail everything that comes our way, and hope for the best.

Laccadives: The VU2NRM affair duly happened as planned, in late March. Signals were pretty weak and very few Europeans seem to have been lucky. Malpelo Island: HKØTU likewise appeared on schedule or thereabouts; reports say that there was "a great hush of expectancy" on 14 mc on March 30, but we can't say that we noticed it! They apparently started operating on April 1 and continued until the 3rd. First

contact, W8BKP on 14 mc SSB, with HKØTU operating on 14348 kc and listening for calls below 14300. Excellent service for Europeans, both 14 and 21 mc.

Dead Sea: 4X5DS was due to be on from "the lowest spot on earth" (1300 ft. below sea level) with four operators during early April. Marcus Island: JA7QQ/1 reported active on 7 mc.

Timor: CR10 keeps on cropping up in the news; now it is said that VK8TB has permission, visas and everything, and hopes to be there in early May for a short foray. Liechtenstein: HB1KU/FL worked SSB thence in early April. Corsica: F9QV/FC is on SSB—probably for quite a few weeks. Gambia: A ZD3 station is expected to show up on SSB very shortly; whether permanent or temporary is unknown.

Galapagos: The HC8JU sortic seems to have been postponed, and is now due for the end of May or beginning of June. Cocos Island: The TI9 one, not VK9, this time . . . it is still on, but postponed and no new date quoted.

Antarctic Expedition: VKØTC was heard during early April, and is due on again for three or four weeks in June; they are apparently operating from an ice field near Wilkes Base, on 7 mc. The Wilkes Base fixed station signs VKØVK, running 100 watts to a beam with an automatic keyer, coming on six times during each 24 hours for ten minutes; presumably this means they would like a QSL, but it's no use calling them!

Eastern Carolines: Truk may be on SSB soon. At present KC6TM, at the Xavier High School, and operates a DX-40U; they now claim to have the biggest beam in the Pacific (on a 150-ft. tower!) and an SSB rig.

New "Countries"

Added to the ARRL's DXCC list are three new ones: Baja Nuevo Island (HKØ); Kure Island (KH6); and East Pakistan (AP). Accepted for credit from July 1.

We are still not in a position to publish an up-to-date list of DXCC countries, nor does it seem advisable to do so at present in view of the flexible situation in Africa and other parts. Every time we think of DXCC we are reminded of the proverbial Irishman who, when asked how many pigs he owned, replied that he didn't know, because the "little so-and-so's wouldn't keep still for him to count them."

News from All Over

5N2GUP (formerly ZD2GUP) now operates from Chelmsford as G3GUP and will not be returning to Nigeria; QSL chores in progress. The same goes in an even bigger way for 5N2AMS, who has the QSL's for his FD8AMS effort also on hand; when he returns to Nigeria he hopes to appear on SSB, and also as a mobile . . . ZS2MI (Marion Island) should soon be on again-CW this time ... VK2FR (Lord Howe Island) is on SSB . . . VK9HX is putting Cocos on the map again, 14 and 7 mc CW.

Ham Whyte, VE3BWY, writes to say that he has the complete log of VU2GI and AP2F, who operated from October 18, 1947, until April 10, 1949. Anyone short of a QSL for a contact 'way back then should send a QSL card, an s.a.e. and/or one IRC to VE3BWY, 214 Delaware Avenue, Toronto 4.

SSB in the USSR is spreading madly; UAØBP and UA9OI (both Zone 18) are already on, and UAØKAR (Dickson Island) will be active soon. The travelling SSB station, operated from UM8KAA during March/April, should have been on by now from UJ8 and UH8, and is due at UA2AO in May.

9N3PM, the Hillary Expedition, has been reported as signing /AC4, but latest information is that it has not been in Tibet, neither are there any plans to go there. Also "9N3PM/AC4" came from quite the wrong direction . . .

A new prefix is on the air— KR8! This has been allotted to Japanese citizens of Okinawa, now being issued with licences; KR8AB is already on the air.

Active from Senegal: 8W8AF, 8AP, 8CU, 8CY and 8BQ—the last-named on CW, the rest mostly on 21 mc phone. Others from around those parts have included 7G1A/FF7, FQ8AL (Gabon), FQ8HB and 8HT (Central African Republic). No activity reported from the Mali Republic.

News snippets from G2DC: Franz Josef Land (UA1KED)this station does exist, and is said to be active on 14 mc, but a sked arranged between KV4AA and UAICB produced no results . . . FK8AS is planning another trip to Wallis Island (FW8) . . . HC1JU, 1KA and 2ND hope to visit Galapagos (HC8) during late May or early June . . . VU2CQ has been heard discussing AC5 operation with AC5PN . . . W8OLJ/PK. frequently heard causing pile-ups, is not as useful as he sounds, being on board a ship anchored half-amile off Bima Bumbara; QSL's to Project Hope, Washington, D.C.

Some of these from W6NTR: VQ8APB (St. Bradon Island) is reported on 14050 kc, T7... LA1BF/P is on Bear Island, which counts towards WAE but has possibly never been submitted for DXCC... 5U7AH (Niger) on 14088 kc, around 1900 GMT... 6O2RS now back in U.K. as G3LOE, after creating a stir with

100 watts and a rhombic . . . 7G1A/FF7 was on during the ARRL Contest . . . AC4AX (or at least *one* of the stations signing thus) is genuine, and may be going to Sikkim as AC3AX. AC3SQ is in Bhutan and signing AC5SO.

K3HVN will be on the air as PK1SX from Tjimahi, Java, starting in June and probably staying for more than a year; he is "FCC approved," so the pile-ups should be considerable... HB9TL has authority to operate from "one of the neutral zones," which sounds pretty mysterious, using the call 9K4A — first two weeks in June, frequencies to be announced later

From ZC4CT: The JY (Jordan) trip is off—no permit possible . . . the Sovereign Base area will retain ZC4, but no news of the Republic's prefix as yet . . . ZC4DS will be a new call shortly active . . . Top Band operation promised for next season from ZC4PC as well as ZC4AK (both Club stations).

Top Band Topics

The real DX on One-Sixty has left us for the time being, as was to be expected. However, SWL Peter Day (Sheffield) reports that W1PPN was heard as late as April 6, when he was 559/569 at 0445 GMT. W8GDQ made the second 160-metre WAC on March 3 when he worked ZC4AK; others have probably followed by now. No W/9 contacts reported this month.

Everyone confidently expects next winter to show an improvement even on the excellent 160-metre season that we have just been through. Some of the regular DX'ers on this band have now vanished; were they still plugging away, it seems that the season might extend right through the summer.

Coming down to the more usual sorts of activity, we note plenty of changes of position in the WABC Table. G3NNO (Leeds) raised OK1ADX, OK1TJ, HB9QA and GM3LIG/A (Inverness), and three new ones on CW were Armagh, Montgomery and Carmarthen.

G3NAA (Chelmsford) still awaits his QSL confirming a phone QSO with ZC4AK. A recent multi-way contact was with EI3AE,

GI6TK, GW3OFV and GM3AVA . . . a GD and a GC on the frequency would have made this just perfect. G4JA (Baschurch) raised several new ones and put his total up by eight during the month.

G3NYQ (Cambridge) was on for several months, /A from R.A.F. Gaydon, exclusively on Top Band: he raised Anglesey (GW3OCX) for his sixtieth county on his very last night in the R.A.F.! He now hopes to start Top Band operation from home ... and he promises some activity from Hunts., for those who want

G3FS (Sidcup), who works them on phone, has got up to 73/76 and mentions GM3IQO/P (Dumfries), GM3NXA (Perth), GW3NWA/A (Carmarthen) and GW3IQO/P (Montgomery). Having worked all G and GW counties, G3FS is looking out particularly for GM's -in that country he still has 16 left to work on phone; he is on nearly every night, 2100-2300 GMT.

G3FZG (Liverpool) recently made a sortie into Merioneth, but had trouble with local noise (his own AC generator!). He and the other operators look forward to better luck on May 6/7, when a "full-scale operation" will be taking place—same county. Later on, the other Welsh counties within easy reach of Liverpool will be tackled.

GM3OM (Larbert) is another who reports "all set for portable expeditions," and he says that as there are about six "rare" counties within easy reach, the 'chasers should look out for GM3OM/P. Kinross, Clackmannan, Kincardine, Peebles, West Lothian and Berwick are all on the agenda. By the way, GM3OM had a report from Sweden on his Top Band phone—

G3MXJ (Gravesend) has climbed nicely, thanks to four new counties and a "purge" on missing QSL's. He would like to know more about the peculiar stations between 1800 and 1900 kc "sendsomething which between ancient Hebrew Morse and an auto-keyer gone wrong." They always seem to zero-beat on the station one is working - is something sinister happening here?

G3OHX (Alnwick) comments on the surprising GDX workable in daylight. Up there in Northumberland he has heard Beds, and Hants, on Sundays, later than 1100 GMT, peaking 5 and 7-but he can't raise them because they are working locals with the wicks turned down. However, he has made several contacts over 150 miles in daylight.

Eighty Metres

There has still been plenty going on at both ends of Eighty, but there is not much in the post to confirm However, GW5BI (Cardiff) upholds the honour of AM phone and CW; on the latter mode he connected with VE1ZZ, UA9CM and KV4CI, each of them being worked several times around midnight or later. He worked AM phone with 5A2TD, who claims it as the first 5A/G contact on Eighty phone; and one night he "nipped down among the SSB bovs" and raised PZ1AX.

G2DC actually worked Malpelo

AM PHONE DX WORKED

28 mc Band

5U7AH, SVØWO, G3IPV/MM, VQ2, ZE, ZS. G3NWT

VQ2, ZE, ZS.
CR6AT, 6BK, 7BC, 7ES, CX4CS, EL8D, FQ8AT, G3IPV/MM, HK3CF, KZ5FG, 5GH, LU, PZ1BW, VP6NW, VQ2HR, 2JV, 2SB, 2WM, VQ8AV, VS9ARC, ZC4, ZE, ZS (30), ZS3B, 3E, 9U5PD. G3NOF:

21 mc Band

EPIAD, 2AT, ET2VB, FB8CI, 8CT, FR7ZD, JA6BC, LA2DE/P, SVØWT, TI2RFT, UA9, VP9DL, VQ2BK, 2GD, 4AA, 4ASC, VS1IX, VS6EC, VS9MB, XEIHHT, XW8AL, ZC4, ZD6DT, ZF8JZ, ZS, ZS3LW, 4X4, 5N2ATU, 2FNX, 9GICC, 9K2AY, 9M2DW, 9UISNC G3NOF: 9G1CC, 9U5NC.

CR6AT, 6LA, CE3RE, CO2UM, 8RA, EA9EJ, EP2AT, EL8D, ET2VB, FQ8, HH2R, 2GR, 2RB, HC2CB, 2DB, HK3VR, JA3GM, 6BC, KP4, KR6, KZ5BA, MP4TAJ, OX3OL, PZ1AR, 1BN, 1BE, 1BW, UN1BC, VP2ST/VP9, VP3YG, VP4BD, VP5RD, 5GS, VP7BQ, VP8DW, VK9RO, VU2BK, VS5GS, VS9MB, KE2DO, XW8AL, ZS3LW. G3NAC · XE2DO, XW8AL, ZS3LW, ZP5CF, 9M2AD, 2EZ, 2GV, 9G1CQ, 5N2ATU.

RF7ZD, EA9EJ, KA2JL, 9JD KZ5BA, VP5BL, VK6HK, VS9MB, 1DN, 5N2ATU, G3NWT: 5N2ATU, 9Q5YZ.

EPIAD, UNIBC, 9M2DW. SVØWT, G3OAG: UL7FA XW8AL, ZB2U,

CW DX WORKED

14 mc Bond

OD5CQ, HB1DX/FL, 3V8CA, UD6, UF6, UW9, PY. G3OAG:

VUZNRM, HKØTU, HCIHV, HBIDX/FL, EPIAD, PI3WA, TIZPZ, VUZSOZ, VS6EC, VS9MB, 9ACC, W8OLJ/PK, ZD9AM. G2DC.

GI3NPP: HKØTU, HS2A, VU2NRM, 6W8CW. HVID

LASYB/P, MP4TAC, HL9KT, HKØTU, 601MT, JA's, HH2OT, KH6's, KL7's, UAØKAE, ØEH, VP8DM, G5B7 -VQ8BC, VR2DK, VQ5IB, VK9GP. VQ9HB, VS6DV ZKIAK, ZS3DA.

21 mc Band

HKØTU, VS5G LU2DA, PY7LJ. VS5GS, CR5AR, G3NAC:

FQ8HD, 8HK, HKØTU, W8OLJ/PK, PY7LJ, UI8KAD, VS1FW, 6W8CW. GW3AHN:

EP2AF, FO8HD. G5BZ: YA1BW CR5SP, VP5BL, VQ3HD, 3HZ, 1GZ, XE1AX, HKØTU, LU1ZO, FQ8HD, CR33, OA4HK, VQ3H, VS1FW, 1GZ, ZS7M, 7S, HKØTD, CE4EC, UI8KAD, CE4EC, UI8KAD, CE4EC, VI8KAD, CE4EC, VII8KAD, CE4EC, VIII8KAD, CE4EC, VIIII8KAD, CE4EC, VIII8KAD, CE4EC, VIIIIR, CEAEC, VIIIIR, V

CR5AR, FQ8HD, HKØTU, KA9JD, VP5BL, VQ5IB, TI2WA, W8OLJ/PK. GI3NPP:

HKØTU, 5U7AC, CRSSP, 5AR, CE3RY, 4EC, PY7LJ, VP2AD, VS9MB, VS9AAC, VK1-6, ZL1-4, all W. States. G2DC:

G3OAG: VS1KP, UI8KAD, 6W8CW.

SSB DX WORKED

14 mc Band

DUISA, KA2SC, 2VT, 8LF, KC6UZ, KG6AJB, 6AJF, KM6BJ, KV4AA, KW6DB, KX 6B Q, L A 1 L G / P, VE 3 B Q Q / S U, S V Ø W T, TA2AR, UA9OL, ØBP, UI8AG, UM8KAA, VK7AI, 8TB, VR2BJ, VU2NRM, 6O1DRS, 6W8BP. G3DO:

UAØBP, KR6MH, 6GE, Z L 2 G X , F 9 Q V / F C , LA1LG/P, 9K2AM, KW6DB, KC6UZ, KM6BJ, VR2BJ, G3NWT: VK8TB.

AP2CR, EP5X, FA8AN' F9QV/FC, KKØTU, KG1BO' KG6AJB, KL7, KP4AEB, KR6GH, 6KV, 6MD, LAHLG/P, MP4BCC, UA9OI, U18AG, UA41F/U18, UM8KAA, TI2HP, VR2BJ, VS6EK, VU2NRM, ZS7P. GW3AHN: AP2CR, F9OV/F

HB1KU/FL, KG1CX, LA1LG/P, UA4IF/UI8. G3NOF:

AP2CR, DUISA, F9QV/FC'HBIKU/FL, PZIAX, UL7JA UM8KAA, ZS7P, 9M2DB. GM3BCL:

21 mc Band

G3NAC: VP5RD, KA2JL, CE3RC. G3NOF:

KA2JL, KL7AHX, K3CJM/KG6, VS6CL, W2MAE/MM, 4X4DK.

GW3AHN: EA8CT, HC1KA, HKØTU, HZ1AB, KA2JL, KR6DO, U18KAD, OA5C, VS9APH, YNITAT, ZD9AL. KR6DO, VS9APH, (HKØTU) on this band—a real scoop! Others raised were all W districts (except 7), VE1-4, VO, PY, YV, HZ, UA9 and ZL—all on CW. He still handsomely leads the 3·5 mc column of the LF bands table, with 94 worked on this band; and we note from W4KVX's "DX" that the highest claimed score in the world for the band seems to be 117, from W8BKP.

Forty Metres

There's still plenty of DX on Forty for the asking, but nobody much seems to be doing anything about it! However, G2DC has hopes that we might get rid of the pirate broadcasting stations when the band assumes its new status, although it will only be 100 kc wide; he also raised HKØTU on this band, together with all W districts, VE1-4 and 7, ZL, VK, HZ, EP, PY, LU and YV.

G3NWF (Sidcup) thinks Forty has shown great promise but is apt to be temperamental (sounds like a school report!) In the late evenings he has worked SVØWI, VK5KO, UH8BI, 4X4MZ, JA6ACZ, KV4CI, UM8KAF and hordes of W's, VE's, VO1, PY1, 2 and 4; in addition, he has heard

LF BANDS TABLE (Countries Worked)

Station	7 mc	3.5~mc	1.8 m
G3FPQ	134	85	19
G2DC	127	94	12
G3IGW	95	51	19
G2YS	89	73	20
G3HZL	80	44	8
G2BLA	70	39	9
G4JA	57	40	7
GW3CBY	46	27	14
G3DRN	42	13	9
G2FQW	33	4	1
G2DHV	32	18	3
G3NFV	27	12	15
G3NNO	24	22	10
G3NPB	21	8	9
G3NYQ	21	4	10
GNDG	20	17	9
G3OQK	20	4	7

This Table derives from Countries Worked. Order is based on band in first column, changed monthly.



The "Antwerp CW DX Club" members are included in this group, all CW operators primarily interested in DX working. Standing, left to right, are ON4ES, ON4WB, ON4KU, ON4QJ, ON4NW, ON4SK, ON4JW, with ONL744, an SWL who looks after the issue of the Club's WOSA-HOSA awards. Seated left is ON4QX, who also holds the calls 3A2CZ, ON4QX/LX and $DJ\theta BG$; he is chairman of the group this year. Others in the front row are ON4EX, ON4IT, ON4GT and ON4FU. The group can always be worked on 14040 kc for the WOSA award, details of which can be obtained on application to CW/DX Club, P.O. Box 331, Antwerp.

KV4AQ, HK's, HP1SB, LA8FG/P, FQ8AM, KP4ATG and JA's. His rig is for 7 mc only, running 95 watts, and the receiver is a BC-455; with this set-up he has scored 72 countries on Forty, which is nice going. (For the record, he remarks that he was called twice by the same chap, first signing ZM7AA and then CR7AL... and he heard people calling SLØB!)

SWL A. F. Notschild (Harlow) did some intensive listening and mentions JA8AAF (2100), LA1SH /MM and CT3AV (0100); and YN4AB, ZS1M, KP4CU, VK's, ZL's and SM5CBC/MM (all early mornings).

Twenty Metres

Quite the most reliable and stable band has been Good Old Twenty, which has been bursting its seams with DX in the mornings, not opening much before 0730 GMT or thereabouts. On one occasion (mid-April) we heard KM6, KW6, KH6, KL7, VR2 and VR6, all within the space of three minutes or so. VR6AC came up on SSB several mornings with a real crackerjack of a signal; VR2BJ and a net containing some exotics was also very reliable and strong. And at the CW end there

was no shortage of similar DX, together with a good selection of VK's and ZL's. And—best of all—hardly anything from Europe at more than S6 or so. The DX man's dream come true—at last!

Most of the stuff worked by the 'chasers appears in the usual tabulated form, but once more we give them an opportunity to air their views under the various band headings.

G3OAG (Prestwich) says "the SSB boys seem to be creeping all over 14 mc—now even down to 14150 kc"; and that is precisely what will happen. The phone band will become more SSB, and less AM, and more stations will be squeezed in as a result.

GW3AHN (Cardiff) mentions the fact that the promised SSB activity from UM8 and UI8 duly materialised, and both stations were worked by most people who wanted them.

GI3NPP (Dungannon), who booked in five new ones in a week, says that HKØTU worked W's solidly for two days, inspiring many uncomplimentary remarks over here; then, the third day, they turned their beam this way and "dished out European QSO's at six per minute"!

G3DO (Sutton Coldfield) spent most of his time on Twenty SSB, and the list of his doings, under the appropriate heading, shows that results were worth it.

G2DC thinks that by the way Twenty is behaving now, it will carry most of our daylight com-

TOP BAND COUNTIES LADDER

(Starting Jan. 1, 1952)

Station	Confirmed	Worked
G2NJ	98	98
GM3OM	97	98
G6VC	96	96
G3APA	89	90
G2CZU	83	85
GM2UU (Phone	9) 80	81
G3NFV GM3AVA	78 78	78 78
G2DF	77	77
G3MXJ	76	80
GM3OM (Phone	e) 75	79
GM2HIK	74	76
G3NNO G3NPB G3FS (Phone)	73 73 73	85 77 76
G3NVO G3ISG (Phone)	72 72	81 74
G3LWQ G3OCA	71 71	80 74
G2CZU (Phone)	69	69
G3NBT (Phone)	65	68
G3OAG	61	64
G3OGY	59	67
G3NNF	57	61
G3NJQ	56	59
G3OHX G3NMZ (Phone)	55 55	59 58
G3NXQ	53	60
G3NAA (Phone) G3NPB (Phone)		60 58
G3LZF	51	64
G3NNF (Phone)	49	51
G3IDG	42	47
G3NNO (Phone G3NOW (Phone) 39 e) 39	60 42
GW3CBY	33	50
G4JA	30	40
G3OIK (Phone)	27	41

(Failure to report for three months entails removal from this Table. New claims can be made at any time.)

munication for the next five years. Two new ones for him were the two DX'ers — VU2NRM and HKØTU.

Fifteen Metres

And so to the phone-users' favourite band, although there has been no shortage of CW DX—see the lists for proof. G2DC comments on the evening openings when African and Central American stations have come in well; fortunately, the W's are inaudible at these times (usually 1900-2100). Two new ones for him were HKØTU and 5U7AC.

G3NWT (Sandiacre) suggests that now that our friends have discovered how to put a man into space, they might one day discover how not to cover Fifteen with "jammer offshoots."

GW3AHN comments that real DX has been pretty easy to find and work on Fifteen owing to the absence of U.S. signals for quite long periods. G3NOF (Yeovil) found the band good to the Far East (1400-1600 daily), with regular signals from KA, JA and KR6 in the mornings.

G3NAC (Bourton-on-the-Water) listened just after the Aurora (March 26/27) and found Fifteen alive with DX phone. All on the same frequency at one time were VS9MB, VS1JX, XW8AL and SVØWO (the latter the only weak one). He snagged HKØTU on the last day, thanks to spies, QSP's and many patient hours of stalking; eventually he turned up on CW at 599!

Ten Metres

Not much here this time! The band still has plenty of possibilities, but everyone is forsaking it for the better conditions on Fifteen and Twenty. However, those who have the odd look at Ten usually find something worth while.

G3NOF says the band was open to Africa between March 19 and April 3 every day between 1200 and 1800; and on March 27, when those signals faded out, it opened to USA until 2100, and then even later to South America. He worked quite a long list of DX, including thirty ZS's and many rarer pieces (see lists).

G3NWT raised a 5U7 on this

band—a country that many are still chasing after. G2DC worked a few Africans and W's, but thinks we are really about to say goodbye to Ten for a few years.

Miscellany

MP4BDG is the newly allotted call of ex-G3LOL, who hopes to be active on Fifteen and Twenty, phone and CW, very shortly. QTH: F/Sgt. Livermore, Sgts. Mess, R.A.F. Bahrein, BFPO 63.

The Amateur Radio Club of Uganda will be running a special station between May 29 and June 3, when Kampala is putting on a "Commonwealth Technical Training Week"; the call is not mentioned, but the home station of VQ5AU will be used and operated from the Exhibition stand by VQ5AU and others; gear built by him and by VQ5IB and 5IH will be shown. They will be on the air—CW and phone—on Twenty, Fifteen and Ten (also probably on Forty), 1100-1500 GMT each day.

G3ILS (Birmingham), who tells us he has worked 400 W's on Fifteen since January 1 (as well as plenty of other DX) has been approached by K9QIZ (Chicago), who wants to fix a sked with someone in the region of Wembley Park, preferably on Fifteen phone.

G3OGO (Croydon), during a period of enforced listening only, says he has learnt that many foreign stations like working G's so that they can improve their English . . . so the fatuous remarks one hears such as "Your English is very fine, much better than my German" don't really help them very much. G3OGO also says that TG9BK is active on Fifteen and works G's; and that 9M2GX is QRT after an accident on his motor-bike.

Heard on the Air

G3OAG reports a Russian on Ten, covering about 30 kc on either side of him, saying "I am very proud of my modulation system, which I have just devised"—needless to say, he was only just intelligible . . . probably wide-band FM!

Heard on One-Sixty by your conductor—a G on rather ropey phone informing the other mem-

bers of the net "I have never had a bad report yet." He must have been quite shaken to receive one (ours) by first post next morning!

G3NWT heard a W, discussing the "Master of Ceremonies" system, remark: "It gets so you may as well hire someone to do the queueing-up." He adds: "I can envisage a time when anyone with 250 plus is allowed to appoint a squire, like the knights of old to stick around the band and register with the M.C.'s while his master goes off and does something worth while. Alternatively, clubs could have robot transmitters working the DX-peditions by arrangement. the members' calls going in on punched tape at one end and reports on a standard QSL form coming out the other."

GM3BCL (Pitfodels) has some very trenchant remarks to make on the subject of M.C.'s and other operating points, but as his letter arrived right on the "tail end," we must keep them for next month.

HB1DX/FL, Liechtenstein, when asked why some stations used the suffix and others signed HE, replied that in his case the Austrian authorities wished him to use FL.

"CQ" World-wide DX Contest

Our preview of the results of the CQ Contest (Phone Section) shows that the U.K. has once again been poorly represented. Only ten G's appear in the list, plus two GM's, with the other prefixes not represented at all; the U.K. was outnumbered by the OK's, DL's, SM's, OZ's, PA's and others—we obviously just don't like this contest for some reason or other.

The leading G in the All-Band section was G2DYV (38,808) with G3LNG (31,408) as runner-up. By contrast, however, G3FXB made 103,818 on 21 me only, and appears in the Roll of Honour as Continental Leader for Europe in that classification; congrats, G3FXB.

All this refers to the single-operator category, in which the overall winner was VQ4DT (558.285) with no European in the Top Ten. CX2CO was the Single-Band Trophy winner with his score of 333.168, 14 mc only. Highest G score on this band came



G3OMH is operated by D. Hayward at 6 Larkhill Road, Yeovil, Somerset, and with the exception of the Eddystone 358X receiver, all gear is home-built and based entirely on "Short Wave Magazine" published designs; the main transmitter runs 80w. to a pair of 807's and covers 10-80 metres, for which the aerials are a 67 ft. wire and 20-40m. dipoles. Full BK facilities are provided for CW working, and the whole station is contained in the cabinet seen in the photograph. G3OMH/M is also constructed to Magazine designs, the transmitter being an adaptation of the "Top Band Talking Box" (October, 1956) with an 8 ft. centre-loaded whip and modified Command receiver.

from G3NNT (54,944).

In the Multi-Operator multi-transmitter section, GB2SM collected the honours with a score of 186,660, runner-up being G3HTA with 72,576. GB2SM has the distinction of appearing in the Honour Roll for this section, being third in the world. First was K2GL (383,112) and second ET2US (258,427).

Despite the poor U.K. entry overall, it is good to see three British stations in the Roll of Honour, and all credit to GB2SM, G3FXB and G3NNT for achieving this.

Late DX Flashes

Ivory Coast Republic, formerly FF4, is now signing TU2 . . . PK2HT is reported active on Twenty . . . XW8AL is the only station in Laos on phone; XW8AC is QRT, XW8AQ on Twenty CW only.

VS5GS is the only active station in Borneo — VS5JS is QRT . . . VQ4AQ was heard (by G3NWT) mentioning that he has 331 worked, and a few more still to chase!

HV1D (worked by GI3NPP and

others) said he was IIIL—no news yet of whether this is genuine, but could be . . . CR10AA activity is still promised (has there ever been a month when it hasn't?) W8DPF, who is licensed also as VK8TB, hopes to get the necessary permit.

The future of the Yasme Foundation is still uncertain, but VP2VB is making Yasme III seaworthy again and she will soon be ready for trials.

HP1SB and MP4BBE have both been logged on 7 mc CW (by SWL N. E. Bethune); our regular reporter Peter Day (Sheffield) has diverted from this band to sample the joys of 14 mc SSB, having acquired a new receiver.

EIØAB Expedition

The boys who took EIØAA to Blasket Is. last year—see SHORT WAVE MAGAZINE, August 1960, p.322—will be signing EIØAB from the Aran Islands during May 20-22 (Whitsun week-end). Bands used will be 15-20-40 metres, as they open, CW/AM/SSB, continuous operation from 1500 May 20 until 1200 May 22. Gear used will include a Heathkit DX-100U with SB-10 for Sideband, HRO

receiver, Mosley TA-33Jr. and V-4-6 antennæ, and various dipoles. All QSL's to EI6X, QTHR, and return cards via bureaux unless postage is sent.

For those who want to know, the Aran Is. are across the entrance to Galway Bay, off the west coast of Eire, and about 50 miles out from Galway itself. The QTH of EIØAB will be Kilronan, Inishmore, Aran Is. We imagine that this is one of those trips which could be affected by the circumstances of wind and weather.

Heading Photograph (p.136)

STATION

HH2V, Port-au-Prince, Haiti,

P & Z TABLE

PREFIXES ZONES WORKED

CW Only				
G2DC	440	40		
GI3NPP	394	40		
G3WP	368			
		36		
G3HZL	366	40		
G3ABG	336	40		
G2BLA	325	39		
GW3CBY	266	23		
G3LZF	238	34		
G3IDG	232	28		
G2BP	220	30		
ZC4CT	199	29		
VK6AJ	194	36		
GW3MLU	189	31		
G3OQK	105	12		
,	Phone Only			
G3DO	630	40		
MP4BBW	439	40		
G3GHE	386	39		
GB2SM	370	37		
G3LKJ	347	38		
G3NWT	332	39		
G3MCN	324	38		
G3BHJ	315	37		
G3NFV	292	37		
G3ABG	261	32		
G3HZL	138	26		
G2BLA	110	21		
GW3MLU	109	19		
G2FQW	99	6		
G3WP	80	25		

has the distinction of having made 160-metre history by working W1BB on 1805 kc, for the HH/W first contact on that band; it was on both phone and CW. HH2V thereby holds the "W1BB 160-Metre DX Certificate." He runs a Viking II transmitter and HQ-160 receiver, and though the aerial is only a 120-ft. wire, HH2V is well located, with a good earthing system. The W1BB contact took much patient schedule-keeping over several months before they made it.

Proposition

The Malayan Amateur Radio Transmitters' Society is submitting the following proposal to the IARU: (1) Power input should be restricted to a maximum of 250 watts on Ten, Fifteen and Twenty; (2) CW should have an exclusive allocation of 200 kc at the LF end of Ten; 150 kc on Fifteen; 100 kc on Twenty; (3) Traffic handling on these three bands should be confined to CW except in the case of a national emergency.

The Ex-G Net

The Ex-G Radio Club in the USA now publishes a monthly bulletin, from which we gather that amateurs born in the British Isles and now resident within the Commonwealth are eligible for membership. The regular meeting of the Net is now on Sundays, 1900 GMT, on 14270 kc—not the previously-quoted frequency in the 21 mc band. Full details from K5QWZ or W3HQO, QTHR.

Procedure

Various correspondents have suggested, from time to time, that "procedure" (as one might laughingly term it) has not exactly improved during the last year or so. Generally speaking, the CW users come out best, but in contest work or the pile-ups even theirs goes completely haywire.

We have heard contest-style QSO's handled in a manner that doesn't contravene the terms of the licence, but the operators concerned wouldn't have a ghostly chance of winning . . and at the other extreme we have heard the ten-second affairs that usually denote a winning score, sometimes

with only one call-sign from each during the whole QSO. (Those letters "BK" cover a multitude of sins—and as for signing-off, well, who ever bothers about old-fashioned stuff like that?)

And—best example of all—we have actually heard many snap contacts with rare ones, in the middle of a pile-up, in which the rare DX man didn't disclose his call-sign at all during eight or nine consecutive QSO's. True, he didn't need to . . . but is it right?

For those who have never got involved in this sort of thing, a specimen contact goes like this: (1) CQ de ZQIA K; (2) de G3XYZ K; (3) G3XYZ 579 K; (4) R 579 73 SK. So long as one can get the OSL...

On the phone side things are shocking, particularly among the SSB types, who will exist on "break" or "go ahead" for up to 25 minutes (actual observed time) without a vestige of a callsign. Surely someone, somewhere, is due to come a nasty cropper before long, when the pink slips start to circulate. (Of course, if one never signs at all, the monitoring bods. don't know where to send the pink slip!)

It's odd to think that the snappy operator—even the genuinely good one—thinks of the man who signs over and over again, far too often, as a typical Lid; and yet these types at the other extreme who never sign at all qualify for the term even more handsomely.

Net procedure, too—have you never listened to a net and emerged without knowing who was whom, or vice versa? We always seem to be hearing stations announcing "G 3 amerka and the QSO from G 3 balobba," and an outsider never would guess. But don't, please don't, go the other way and roll out all those ghastly phonetics! A good clear enunciation of the call letters would make all the difference.

And so to our signing-off, with the usual acknowledgments and thanks to all sources of information; particularly W4KVX's "DX," the WGDXC's Bulletin, the Polar Bears Radio Club's DX-er, and W6NTR of the Western Radio Amateur. Also, of course, our regular correspondents.

a few of whom have dropped out this month owing to the early deadline. We hope they will all take due note of the next "fatal date," which is first post on Friday, May 12; for the airmail correspondents who want to catch July it will be June 16. Everything addressed, as usual to "DX Commentary," Short Wave Magazine, 55 Victoria Street, London, S.W.1. Until then we wish you 73 and all Good Hunting. BCNU.

Short Wave Magazine DX CERTIFICATES

The following have been issued since the publication of our last list, in the January, 1961 issue:

FBA

```
SM5BPJ (Nykoping)
DJ3BB (Bottrop/Westfalen)
DL6UV (Stuttgart)
K2PFC (Canisteo, N.Y.)
SM3VE (Gavle)
CT1CF (Lisbon)
       No. 197
                     198
199
                     201
PRA
                                    W1NLM (Bethel, Conn.)
W9GFF (Chicago)
UA6UI (Astrakhan)
WABC (Top Band only)
No. 227 G3NPI (Loughton)
228 G3OAG (Prestwich)
229 G3NRL (West Kirby)
230 GM3OM (Larbert)
Phone No. 11.
WBC (Overseas only)
No. 193 W6BYB (Sebastopol, Cal.)
194 HA5FO (Budapest)
195 D12XP (Wiesbaden)
196 HA5AM (Budapest)
197 W0MLY (Perry, Iowa)
198 W2NUT (Roosevelt, N.Y.)
100 D1 1TA (Brainschweig)
                                  DL1TA (Braunschweig)
OY7ML (Thorshavn)
SP6AAT (Warsaw)
  WFE
                       48 XZ2TH (Rangoon)
       No.
```

WNACA No. 261 262

DJIVS (Nueremberg) UR2AR (Tallinn) SM5ATK (Strangnas) OK1AEH (Prague) UA9CM (Riabchikov) G2FAY (Chadderton, Lancs.) 264

Details of MAGAZINE DX AWARDS and CERTIFICATES and the claims required for them appear in full in the opposite

Overseas claimants may send either (a) A check list, without cards, duly certified by the Hq. of their National Radio Society, or (b) An uncertified check list, from which any or all cards may be called in for scrutiny by us. U.K. claimants must send the relevant cards for each award.

All claimants must include sufficient return postage for the cards and Certificate—five IRC's in the case of overseas claims.

SHORT WAVE MAGAZINE DX CERTIFICATES

WNACA (Worked North American Call Areas)

ALA (WORKER NORTH AMERICAN Call Areas)
Twenty-two cards to be submitted, for contacts with stations in ten U.S. Districts (W1-0); nine Canadian (VE1-8 with one 8 in Yukon, one in North West Territories); Alaska (KL7), Newfoundland (VO) and Labrador (VO). Contacts may have been on any bands, phone or CW. Operators in W, VE, VO or KL7 are not eligible for this Award (266 WNACA Certificates issued to March, 1961).

FBA (Four Band Award)

Cards to be submitted with confirmation of contacts with 20 different countries, each Cartos to be submitted with commitment of contacts with 20 different Countries, each country to have been worked on four different bands. Any four bands will qualify, e.g. 160-80-40-20, or 80-40-20-10, or 160-40-20-15 — and so on. Entrant's own country may count as one of the 20 countries. (202 FBA Certificates issued to March, 1961).

WFE (Worked Far East)

E (Worked Far East)

Eighteen cards to be submitted for 18 different countries selected from among the following: C (China), C3 (Formosa), C9 (Manchuria), CR9 (Macao), CR10 (Timor), DU (Philippines), FI (French Indo-China), HL (Korea), HS (Siam), JA/KA (Japan), KR6 (Ryukyu Is.), PK1-2-3 (Java), PK4 (Sumatra), PK5 (Dutch Borneo), PK6 (Moluccas), UAØ (USSR in Zone 19), VS1 (Singapore), VS2 (Malaya), VS4 (British North Borneo), VS5 (Brunei), VS5 (Sarawak), VS6 (Hong Kong) and XZ (Burma). All or any bands count. (48 WFE Certificates issued to March, 1961).

WABC (Worked All British Counties)

BC (Worked All British Counties)
Sixty cards required, from sixty counties of the British Isles, all to have been worked on the 160-metre band since January 1, 1952. Counties to be as shown in any standard atlas, not "administrative counties" such as the three Ridings of Yorkshire, East and West Sussex, County of Bristol, and so on. Isle of Wight counts as Hampshire — not separately. Isle of Man does score separately, as do all the Channel Islands. Scilly Isles also count separately. For London the L.C.C. area scores as one County. (230 WABC Certificates issued to March, 1961).

WBC (Worked British Counties)
Open only to claimants outside the United Kingdom and Eire. Cards required from 50 different counties of the British Isles, worked on any band 3.5 to 28 mc inclusive, phone or CW. The definition of U.K. counties is the same as for the WABC Certificate above. (201 WBC Certificates issued to March, 1961).

PRA (Polar Regions Award)

Claimants must be able to show cards as follows: (a) Arctic—QSL's from six of the areas Alaska, Canada, Finland, Greenland, Norway, USSR all lying north of the Arctic Circle. Jan Mayen and Spitzbergen (incl. Bear Is. and Hopen Is.) — making eight possibilities from which the six cards can be derived. Also (b) QSL's from any six of the following eight Antarctic areas: Antarctica, Falkland Is., Heard Is., South Georgia, South Orkneys, South Sandwich Is., South Shetlands and Macquarie Is. Cards must not be dated earlier than January 1st, 1955, and contact can be on any band, CW or phone. (Award instituted September, 1957. Fourteen issued).

MDXA (Magazine DX Award)
To qualify for this Award it is necessary to have worked 3 continents, 15 countries on 160 metres; 5 continents, 40 countries on 80 metres; 6 continents, 80 countries on 40 metres; 6 continents, 180 countries on 20 metres; and 6 continents, 90 countries on 10 metres. (Eight Awards issued).

CONDITIONS

Claimants in the U.K. are required to send all cards in support, by registered post with a check list, when making their claims. Overseas claimants (only) may send either (a) A check list, without cards, duly certified by the Hq. of their national Amateur Radio Society, or (b) An uncertified check list, from which all or any cards may be called in for scrutiny by us. In no case will any Award be issued without proofs we consider to be good and satisfactory.

Claims, enclosing return postage (five IRC's in the case of overseas claimants) for all the above-mentioned Certificates should be addressed "DX Awards," Short Wave Magazine, 55 Victoria Street, London, S.W.1

(Overseas Amateur Radio periodicals please copy)

OBTAINING THE MAGAZINE OVERSEAS

Like most other British periodicals, the export sales of Short Wave Magazine are handled by wholesalers in the periodical trade who specialise in export business. While we can, of course, accept direct subscription orders in any convertible currency, it is probably just as easy for Continental readers, for instance to obtain their copies through local newsagents, whose own wholesalers will know the sources of supply in this country.

GD6UW, EASTER VACATION

CAMBRIDGE UNIVERSITY
WIRELESS SOCIETY EXPEDITION
TO I.O.M., APRIL 5-12, 1961

C. D. H. LEWIS (G3NHL)


IT may be remembered that in 1960 a small C.U.W.S. expedition to the Isle of Man was mounted, involving gear and personnel for two stations. This year, the sights were set higher, and four stations were provided, to cover all bands Top to Two Metres, using mainly commercial equipment.

Most of the operation was from a boarding-house QTH in Douglas, but the two-metre rig was located at the M.T.C.A. Radio Station on the top of Snaefell (2034 ft.).


Equipment at the main station consisted of a Labgear LG300 transmitter with associated Mod/PSU, an Eddystone 888A receiver and a Mosley V-3 trap vertical aerial for 10, 15, and 20 metres; a 300 ft. wire was used for 80 and 40 metres. The two-metre station was a Withers TW-2 10-watt Transmitter, TW-2 Cascode Converter, and a J-Beam 4-over-4 slot fed. A Top Band transceiver (used with a 350 ft. wire), and a home-built SSB station for 14 mc completes the list of gear.

The interests of the operators were as diverse as the apparatus, and so whilst there were hectic sessions on 14 mc CW, there were also phone ragchews on 80 and 160 metres. In addition, personal QSO's were made with several of the "indigenous population" of GD amateurs, and a fair amount of time was also involved in setting up the 2-metre station on Snaefell—and in getting up there for operating sessions; for the last occasion, two of us had to walk the four miles from Laxey (at sea level) to make it!

In spite of all this, taking all stations, over 700 QSO's were made in about 55 countries. The expedition was much enjoyed by all of us, and it was a very interesting experience to use a DX call-sign.



The GD6UW team, all members of the Cambridge University Wireless Society, who took equipment for all-band operation, including two metres, to the Isle of Man during April 5-12. Left to right: G3NHL, G3OSU, G3MDR, SWL Sykes, and G3OBT.



G3OBT operating GD6UW on the HF bands. The Eddystone S.888A is fianked by the two units of a Labgear LG.300 assembly, with its Mod/PSU. The LG.300 fed out through an ATU. For CW working, a Vibroplex key was mainly used.

The HF Station

The 21 mc band seemed fairly dead whenever checked, so operation was mostly on 14 mc, with occasional sorties to 3.5 and 7 mc in the mornings. Some 550 QSO's were made, of which about half were with U.S. stations. DX worked included HK1, JA9, KL7, SVØ, UA9, VK, VP2, and ZP5. Conditions on one or two mornings were good, producing VK and JA. Most evenings were average, with 14 mc open for DX until about 0130z.

VHF Station

The Douglas QTH proved useless, possibly because of an incorrectly assembled aerial, and not aided by a faulty valve in the home-made IF/AF unit. However, soon after all this had been sorted out, GD5SF offered to drive operators and gear up to Snaefell, and this time the station was set up with the J-Beam put together properly and a CR-100 was borrowed from the Civil Aviation Station staff to use as an IF/AF unit. On the Sunday, April 9, only eight stations were worked, perhaps because the strong gale blowing discouraged any idea of swinging the beam round (it was set up headed east). On the Monday, with only a breeze and the beam rotable, 25 QSO's were made in about three hours, the aerial being frequently turned, and in addition being raised to 14 ft. instead of 4 ft. above the ground. On the Tuesday, the 11th, one of the M.T.C.A. Station staff, GD3IWP, had re-erected the aerial at its 14 ft. position before the operating crew arrived; this was fortunate as a 65 m.p.h. gale developed at the same time as our arrival. The beam was left on a S/E heading and another 25 QSO's were made during that evening.

The Withers equipment seemed to work very well

and excellent reports were obtained on modulation, quality and signal strength at distances up to 180-190 miles. Best two-metre DX was G5ML and G6XA (at Leamington Spa) and G3BNL (near Nottingham). Countries worked were G, GM, GW, GD, and GI, but no EI's were heard at all.

In strict accordance with "Murphy's Law" there was no sign of an opening during any of the VHF operating sessions. Also, there were several dead frequencies as far as we were concerned, due to break-through from the local M.T.C.A. and BBC stations within the site area. We would be interested to hear from any two-metre operator who called us without getting a reply. G5YV was missed the first evening due to the local break-through stations, but fortunately he had another crystal and worked us the next day on an alternative frequency. It is understood from reports received that the GD6UW/P frequency was about 144.98 mc, and not 144.87 as previously notified—so the crystal could not have been working on its nominal frequency. On the Wednesday, 12th, the last evening, the VHF gear was again tried at the Douglas OTH, but again without success. On the two-metre band, 58 QSO's in all were made from Snaefell.

Top Band

We seemed to get out well with the 350 ft. long wire; several stations in the south of England, e.g. G3GQS and G3FFL, were worked, with OK1ADX (579 both ways) as the best DX. About 100 QSO's were achieved, many on phone; the GD6UW/A series-gate modulation gained many favourable reports. Several 160-metre schedules had been arranged beforehand and about half of these duly came off.

SSB on Twenty

A 14 mc phasing-type Sideband rig. VXOcontrolled, was built specially for the expedition. It functioned well and satisfactory reports were received on carrier and lower-sideband suppression. However, there seemed surprisingly little demand for a GD6 on SSB and very few QSO's were made. Possibly our 50 watts got lost in ORM as far as Stateside stations were concerned; only one, a K1, came back to a "CQ." It is perhaps ironical that the only South Americans worked on SSB were CX2CO and PY2CK, probably the two best known DX men on that continent, who no doubt had GD QSL's anyway. When this trend became clear, and since there was always a response to our CO's on 14 mc CW, operation was continued on the key-both stations could not be run simultaneously without interference.

The operators, who shared the work on the various bands between them, were: G3MDR, G3NHL, G3OBT, G3OSU and SWL Ian Sykes. All are active members of the Cambridge University Wireless Society, for which the callsign G6UW has been in being for about 35 years—though during that time there have been long dormant periods, when no member of the University was available to take an active interest in amateur-band working.

As for the future, G3OSU and SWL Sykes



For Top Band, the GD6UW group had a transceiver built by G3MDR; the operator in this photograph is G3OSU.

(shortly to have a ticket, we hope) will almost certainly return next Easter, but the other three finish at Cambridge this year. They will be visiting W/VE this summer before taking up employment.

We of GD6UW would like to place on record our gratitude to the various manufacturers—Eddystone, Labgear, Mosley, J-Beams and Withers—who lent us excellent and most reliable equipment. Without their generous help the expedition would not have been possible.

NEW FLAW DETECTION TECHNIQUE

Electronic techniques have for long been used for the detection of flaws and failures in materials and processes, and there are many highly refined methods available. The Zenith Radio Corpn. of America now describe a new approach—the use of gamma rays with an intensifier system permitting exploration for flaws in steel up to 4 ins. thick, with projection on a TV screen. Cobalt 60 is used as the gamma source, impinging on a new device known as the Rauland intensifier tube, placed behind the material under inspection. The action of the Rauland tube is to transfer some of the energy in the gamma radiation to electrons of more manageable intensity, from which the visible image is produced—either for direct viewing, or for TV presentation. The merit of the system lies in being able to use, and control by electronic methods, the high energy radiation from Cobalt 60, these rays having the very high penetrative power which is needed for dense materials.

GOOD LUCK IN THE R.A.E.

At this late stage, we can only wish those taking this year's Radio Amateurs' Examination "good luck" in their attempt to convince the examiner that they know enough about it to deserve a pass!

SWL

THE BC-348 RECEIVER — READERS' IDEAS AND OPINIONS — THE HPX LADDER

SHORTLY after the war one would have said that the BC-348 was one of the most popular of all the receivers available on the surplus market. It was an excellent piece of equipment in nearly every way, its chief shortcoming being the frequency limitation. since it tuned only up to 18000 kc at the HF end. Very well built, it was designed for use in American homber aircraft.

Supplies must have been somewhat limited, for it has never invaded the amateur market in vast quantities, and the BC-348's one encounters nowadays are those that keep changing hands. In addition, quite a number are permanently tied up as "stand-by receivers" in stations where the normal equipment includes something a little better.

Those who know nothing of the BC-348, but have seen examples lying around and noted its compact size and unimpressive appearance, will be surprised to learn of its specification. There are two RF stages and three IF's—as in an AR88! But, of course, the power supply is not built in, and the audio end is normally intended for headphones only—hence the small dimensions.

As with so many American Service receivers, the BC-348 comes in a confusing variety of types. The BC-348 C, E, H, K, L, M, P and R use the valve line-up shown in Fig. 1, with 6K7's for RF stages and 1st IF, separate oscillator at the RF end, and combined third IF and second detector (a 6B8).

While retaining the same basic circuitry, other models are to the layout shown in Fig. 2, with 6SK7's for RF and IF, a 6SA7 for mixer/oscillator, a 6SR7 for second detector and BFO and so on. These are the BC-348 J, N, and Q.

Features common to all models are the IF of 915 kc and the design for use with 28-volt DC supply as found in aircraft. Thus, the first job for an amateur acquiring an unmodified BC-348—rather a rare thing nowadays, but they do come up occasionally—is the conversion of the heater wiring and the provision of a suitable power supply.

The heaters are naturally wired in series-groups of four. The most straightforward plan is to cut all the wiring out from the heater circuitry and to

rearrange the lot in parallel, running them from the normal 6·3 volts AC thereafter. There is a balancing resistor in series with the DC heater line, which must. of course, be removed. When they have been rewired in parallel, one side of the line may be earthed and the other brought out to a terminal on the output plug (pins 3 and 4 carried the 28-volt supply, so either may be used).

The output of the power supply should not be much over 200 volts, and certainly should not exceed 250. This, again, may be connected to the input socket, using terminal 2.

The audio will scarcely be adequate for operating a speaker, so, if it is essential to use one, a convenient overall modification is to build (a) the 200-volt power supply, (b) an extra audio stage and (c) the speaker all into one cabinet or metal box. You will then have the characteristics and advantages of a "big" receiver with the portability afforded by two reasonable-sized units. This is an important consideration for field day work.

A worthwhile modification if you are keen on CW and SSB reception is the separation of the RF and audio gain controls, which are mounted on a single shaft. Simply remove the leads from one of them and mount another of the same value (350,000 ohms if audio; 20,000 ohms if RF) somewhere else on the panel—not too far away.

Two tappings on the output transformer give outputs of 500 and 4,500 ohms, so a step-down transformer will be needed additionally for use with a speaker. The 4,500-ohm tapping is, naturally, suitable for use with high-resistance phones.

Many other modifications are, of course, possible to suit all sorts of individual requirements, but the BC-348 as it stands is still an excellent general-purpose receiver. Its dial is small by modern standards, but clear and easy to read, with quite a fine calibration. There is no bandspread in the accepted sense of the term, but a very highly-geared reduction drive makes tuning easy over the whole of the frequency range. The oscillator supply is not stabilised, but drift is surprisingly small after the initial warm-up.

In short, the BC-348 makes a really excellent starting-off point for the relative novice; with intelligent modifications it can be turned into a very good receiver for the more knowledgeable; and it is always a most excellent "second receiver" or stand-by, the latter being the purpose for which very many of them are known to be given a place in the shacks of our transmitting colleagues.

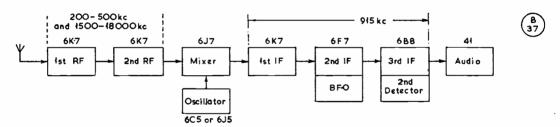


Fig. 1. Showing the line-up of the stages in the BC-348 receiver when its suffix is C, E, H, K, L, M, P or R. Note that a separate stage is used for the oscillator, but that the BFO and 2nd detector are combined with the 2nd and 3rd IF's.

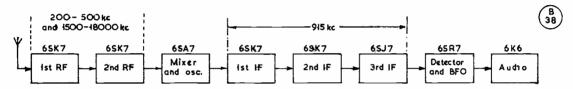


Fig. 2. A different arrangement from that of Fig. 1 is used in BC-348 models J, N and Q. There are still eight valves in all, but the oscillator and mixer are now combined, and the BFO goes with the 2nd detector, while all three IF stages are completely separate and not dual purpose.

READERS' FORUM

A very interesting letter from Ian J. Kyle (Belfast), in which he says that this feature has been responsible for bringing him back to the fold after ten years' absence. Having started in 1947 with an 0-V-0 which grew into a 1-V-2, he was commissioned in a TA Signal Squadron and "went dormant" for awhile. Then, after getting married and "having to provide some way of listening to Mrs. Dale," he re-hashed a junk-box broadcast set and found he could also hear 80-metre amateurs again.

Round about this time he made his acquaintance with SHORT WAVE MAGAZINE and "SWL," the dormant "bug" revived and became virulent-and now he is awaiting his call-sign with both tests passed! Present gear includes an R.107, BC-454 and 455, two-metre converter, wavemeter and an "assortment of junk," the ultimate aim being SSB and nothing less-because rag-chewing is the chief desire and SWL Kyle does not approve of the "interminable monologues" of most AM contacts. We certainly wish him luck and many enjoyable years on the air.

in the HPX Table for some time, is another who has now placed himself out of it-on February 28 he became G3OWA and so puts in his phone and CW scores (both near the top) for the last time. Incidentally, he says that he found the HPX Ladder excellent practice for CW-so take note, some of you phone-only listeners, if

you hope one day to achieve a

ticket.

Ken Scott (Birkenhead) has just acquired an R.208, which, he says, accounts for a good jump in his HPX figures. He asks: "Would it be possible to have a list of DX heard on the three HF bands, just for listeners?" The answer is that this Magazine just isn't big enough! These days a single keen and efficient SWL could fill a page with the DXreal DX-that he can log over one week-end, leaving out stations like W's, LU's, PY's, VQ2's VO4's and the like. The really rare ones reported by listeners are always mentioned in "DX Commentary," which is read, we have no doubt, by the SWL's who are keen on winkling them out. We hope to keep mentioning anything of exceptional interest heard by SWL's, but ordinary DX-collecting means so little nowadays.

P. J. Wevell (Richmond) reports that the KN4's seem to be exhausted, as he has heard a WN4 on CW-another new prefix, anyway. He also gathers that the former CN2's now sign CN8.

Allan Stirling (Stevenston, Avr) has been listening since he was thirteen—but that was only two years ago! He would like to see something on the lines of a Young SWL's Club, so that the "starters" could get together and share information and experiences. He has a BC-348 and a BC-221 frequency-meter, the latter being a great help. Together they comprise very nice gear with which to start on the air.

Nevill Bethune (London, N.14) also says he is fifteen and started two years ago, so he is obviously a parallel case. (The old story—"heard a local on an old BC set!") He now has an R.1155E with RF-24, RF-25 and RF-26 units, and a home-built Top Band receiver, but his main interest is Forty CW. on which he has heard more than 75 countries. He



Neat layout at the SWL station of D. Hanson, 26 Tomlin Avenue, Mirehouse, Whitehaven, Neat layout at the SWL Station of D. Hanson, 20 Iomin Avenue, Mirehouse, Whitehaven, Cumberland, and entirely home-built except for the Eddystone S.640 main receiver. Chief interests are in the 14-21-28 mc bands, for which a pre-selector (extreme right) is available, the aerials being 67 ft., 132 ft. and a dipole for 10 metres. Other items of uipment include a multimeter, stabilised power supply unit, and an 8-watt amplifier,

wants to correspond with another SWL of the same age (his address is 88 Whitehouse Way, London, N.14).

Is This a Record?

It is not all of our SWL's who regularly offer details of their prowess for publication, so it is pleasant to hear from Geoffrey Watts (Norwich) that he has 300 countries in 40 Zones confirmed! We have an idea that other SWL's around the world may have logged 300 countries (in itself is a terrific achievement) but to have them confirmed indicates that worth-while and appreciated reports have been sent to all of them. For the moment we are content to put this up for auction as a world record among SWL's. SWL Watts has recently heard 5U7AC in the Niger Republic—about the latest of the new ones; and has also logged KH6ECD (Kure Island, another new one) on at least fifteen SSB OSO's.

Robert Nixon (Liverpool) says he is now going on to 70 mc with his R.107 and RF-27; he would be pleased to hear from SWL's already on the band (at 2 Robeck Road, Liverpool 13). He thinks Twenty SSB the best spot for real DX these days, and finds the band open all the time to somewhere-or-other, though Central Americans such as XE's and TG's are scarce.

H. G. Shaw (Heswall) is also keen on SSB and has scored his century on that mode. He says: "I still hear folk saying SSB is the thing of the future—but it's already here, with AM rapidly becoming a thing of the past...though the SSB boys' procedure often leaves a lot to be desired, with no calls given in 20-25 minutes, and sometimes even signing finally without an identification." We agree, heartily—it's time some of them were "shook up" with a few pink slips or their equivalent.

DX on One-Sixty

Peter Day (Sheffield), although we always think of him as a 40-metre specialist, has been doing great work on Top Band, and has now logged 22 countries up there, including VP2VA, EL4A, ZC4, VO, VE and a long list of W's. Nice going—and a thrilling off-shoot of SWL as a hobby, to which we can strongly recommend those who are looking for a new challenge. It has been a very good DX season, and next winter should be even better.

Charles Harrington (Hounslow) puts in his first entry for HPX on CW, which puts him right at the head of the list, and no argument! He hopes it will encourage more listeners to read Morse. He has 305 prefixes and 166 countries confirmed, as well as 54 counties on Top Band, and has been "at it," with a long break, since 1935.

Barry Simpson (Stockport), who has just acquired a CR.100, is another who prefers CW to either AM or SSB, and deplores the lack of CW activity among SWL's. He got up to 14 w.p.m. in a matter of months, and has heard all his 177 prefixes since March 1 this year. He writes "used to wonder where all the VK's and ZL's were, but now I know—14 mc, CW, 0700-0800 GMT"—and he's dead right!

HPX LADDER

(Starting January 1, 1960)

Qualifying Score - 150

SWL <i>PHONE</i>	PREFIX	XES	SWL PHONE	PREFI	XES
H. G. Shaw (Hest J. Wooden (Kings	ston)	524 468	I. K. Gurney (C St. Peter)	halfont	235
J. E. Kennedy (W A. W. Nielson (G C. N. Rafarel (Po	lasgow) ole)	443 427 420	A. Warburton (A. H. M. Davison (K. Scott (Birken	(Ashtead) head)	235 218 211
D. G. Evans (Der J. A. Share (Plym G. V. Moss (Gree	outh) nhithe)	419 409 374	C. J. Smith (Hue D. F. Catherwood R. Ashby (Hinch	od (Huytón)	176 163 159
B. M. Crook (Abi G. Brown (Bishop R. M. Nixon (Liv	Auckland) erpool)	363 353 350	CW (C. Harrington (IR. B. Headland	Hounslow)	335 323
M. T. Bland (Oak G. E. Myers (Feli D. Hanson (White	xstowe)	317 312 302	J. Wooden (King J. A. Share (Plyn H. Warburton (A	nouth)	311 287 277
R. J. C. Coats (Co P. J. Weyell (Rich M. Phillips (Theye	mond)	300 298 268	D. G. Evans (De P. J. Weyell (Ric M. Phillips (The	enton) chmond)	273 249 247
W. J. Atherfold (S A. Griffiths (Solih J. Forsyth (Alvast	Southwick) ull)		P. Day (Sheffield	l) 7 mc only)	220 192
(,		B. D. Simpson (177

(Note: Listing includes only those who reported for this issue or the March issue. Failure to report for two consecutive issues will mean removal from the list. Next list — July 1961, continuing as above from January, 1960.)

A. W. Nielson (Glasgow) has been sticking to Twenty with his "aged CR.100," and SSB has brought him in some good catches, such as UA3FE/Ø (the Tannu Tuva expedition), KW6DB, KL7DKG (Aleutians) and many others. During the SSB Contest at the end of January he went on Eighty and increased his score on that band very nicely with some DX that included VE's, W's and KG4AP.

C. N. Rafarel (Poole) is another who comments on the way Twenty is "alive with DX" at 0800—from VK's and ZL's to VE8 and the Pacific. And he now has a hobby which has side-tracked him a little—looking for DX on TV! He has been getting regular pictures from Caen on Band I, Channel F2; and also "had his moments" on Band III under conditions of temperature inversion, when he found Lille and had a picture of "BBC quality" for six hours. Many other French stations have been identified, and SWL Rafarel says "there is a definite thrill in the first-time DX-TV; memories of the first Trans-Atlantic DX on short waves." Referring to the HPX Ladder, in which he scores 420, he says: "I certainly hand it to my rivals with higher scores—the going gets tough after the first 400."

Ronald J. C. Coats (Cowie, Stirling) is another with a liking for SSB, for which he finds his CR.100 quite suitable, the BFO being very stable. During the ARRL Contest he logged 81 prefixes on 21 mc phone, and he was lucky enough to get the Laccadive Islands DX-pedition (VU2NRM), logging them each day from March 23 to 27.

David Hanson (Whitehaven) visited a local twometre enthusiast and has become "infected"—work is in hand on a cascode converter. But he also enjoys SSB listening, and in addition is trying to attain the necessary 12 w.p.m. on CW.

R. W. Pennells (Tunbrtdge Wells) finds he has logged 376 prefixes, mostly on CW and SSB, since

last Christmas Day—good going! With a small battery receiver he finds that he can resolve SSB with the RF gain well back and the detector just oscillating. Try this one out, you 0-V-1 owners!

Radio Astronomy!

S. T. Hobbs (Darlington) describes himself as a keen short-wave listener whose main interest is satellites and the tracking thereof. He doesn't give any details, but says he is building a radio telescope to put up in his garden, and wonders whether any other SWL's are doing likewise. He has an SX-24, R.107, R.208 and P.104 converted.

John Ingram (Halifax) queries "UP5RF" on 80metre phone; we don't know of any UP5 prefix, but some of the Ukraine stations are now signing UT5.

Rod Lawson (Solihull), who has an R.107 and RF-24, has just started on Morse and has reached the stage when he knows he's missing something interesting by not being able to decipher it. That's the first step towards becoming really keen!

Graham Myers (Felixstowe) would welcome, for listeners, an LF Bands Table similar to that which appears in "DX Commentary." He has been hearing some good DX on Forty and Eighty, as well as a long list of W's, UB5WF, ZC4AK and VE1ZZ on One-Sixty. All these were heard on a modified R.1155 with a 140-ft. aerial. If there is sufficient demand for such a table we will certainly organise

Flying Doctor

VK2HV (Bargo, N.S.W.) confesses to reading this feature regularly and passes on the frequencies of the Flying Doctor radio service, as a matter of interest. They are 5100, 5300, 5360 and 5410 kc, and it would be interesting to know whether they have ever been logged in the U.K. There are also Australian broadcast stations with quite low power, many of which have been heard here; so the other might be possible.

F. Whitehead (Lytham St. Annes) has an R.206 Mk. I about which he makes some puzzling comments. He is worried because the manual says "With BFO on and strong CW signal tuned in, a whistle should be heard, varying as BFO is tuned," and so on. He says: "My BFO works quite well, injecting the necessary beat to make CW audible, but there certainly isn't any whistle—can anyone explain?" We should have thought the beat was the whistle—what goes on?

D. A. Newman (Ashford) has a "much-modified" CR.100, and heartily recommends the advice given in our issue of April, 1960, concerning the replacement of 6K7's in the RF stages by 6SG7's. He has added a crystal calibrator and removed the output stage to make room for it, finding that he still has more than enough gain.

New Type of Aerial!

G. Browne (Orpington) describes his aerial as "a 5½-in. diameter copper ball, suspended outside the house on a short mast"! We would like to know what the neighbours think . . . However, he says it

brings him excellent results on a pre-war R.G.D. four-valver.

David G. Evans (Denton) has found the 7 mc band "packed with DX" between 0100 and 0300 on various days, mostly CW, with the phone band almost dead. He asks about 5U7AC — this one, already mentioned, is in the Niger Republic. Also about the Norwegian suffixes, which are enough to baffle anyone! The suffix, if one is used, actually denotes the part of Norway from which the station is operating as a portable or mobile. Those on the rarer islands like Jan Mayen and Spitzbergen always sign /P.

J. Kennedy (Widnes) has replaced his original broadcast receiver with a BC-348, RF-24 and ATU; and he wants a ladder for Top Band only—but perhaps the already-suggested "LF Bands" affair would satisfy him. He mentions two strong dislikes—firstly, pirates; and secondly, all those who are discourteous on the air. With both of which, naturally, we heartily agree.

WPX Details

Quite a few readers, this month, have queried some of the slightly ambiguous aspects of WPX, and it is time to have an overall clear-up of these points.

One asks: "Can I count VE6/SU, K1/KL7, K8/VO1, W7/VO2, K6/3, W8/4 and so on?" Here, the answer is that you can count some of them, but the "and so on" has to be treated with reserve.

It is laid down that a VE6/SU, for instance, counts as "SU6." So, logically, a K1/KL7 would count as a "KL1"—and a W1/KL7 likewise. A W7/VO2 would count as if he were a "VO7"—although there's no such thing. But when it comes down to a W8/4 or a K6/3, they are simply a W4 and a K3, and nothing else.

So, with the KL7, or VO1, or VO2 suffix you have a whole lot to choose from, according to the figure in the prefix; but with stations operating in another district of their own country, such as the W8/4, you merely treat them as if they were using the prefix that they ought to have in any case.

This suffix business is the only feature that makes WPX a little bit confusing—in other ways it is an excellent system and works very simply. At any rate, there's no argument about whether so-and-so is really a separate country.

And that about brings us to the end of "SWL" for yet another month. Quite a number of useful and interesting points have been brought out by correspondents and the HPX table is being well supported, with a slow but steady expansion in the CW list.

Correspondence from short wave listeners is welcomed for this feature, the next appearance of which is in the July issue. Good photographs of SWL stations can be used and are paid for on publication; prints should be accompanied by adequate descriptive notes. The closing date is May 31 and all mail should be addressed: "SWL," c/o

The Editor, Short Wave Magazine, 55 Victoria Street, London, S.W.1.

A FTER the fine spread of last month, we could hardly expect VHF conditions to hold up into the next period—and so it has happened. Though GDX has been fairly good at times, there has been nothing in the nature of a widespread opening.

The barograph trace opposite shows this quite clearly, and it is already very interesting to see how some of the reports this time correlate with the shape of the curve. It would be most helpful if, when reporting, correspondents generally would mention dates and times when to them conditions appeared to be good. We also hope that readers are following the suggestion made in this space last month—that, if far enough away to notice changes in signal level, they are doing regular checks on GB3VHF for comparison with the barograph trace. In the case of those who actually write in-and we hope they will be many—there can be no wishful thinking or inspired guessing about this, for the simple reason that they will not see the curve until after their report has been written in here.

At the same time, as implied last month, the barograph trace is not the final answer to VHF conditions-the barometric pressure or, rather, the trend of the barometer readings, is only one factor in the development of good tropospheric conditions; on the other hand, it is also true to say that unless the barometer is high. or is rising towards a higher-thanaverage reading, VHF DX by tropo, propagation will not be good. In other words, the atmospheric pressure becomes one of the control factors when various other purely met. conditions are fulfilled-such as a warm day followed by a cool evening, a relatively clear sky, and little or no wind, all associated with a wide and stable high-pressure area. In a word, what the met. people would call "anti-cyclonic conditions."

Change in the Band

As you read this, there has been a subtle change in U.K. amateur operating conditions on the two-metre band — though the prob-



A. J. DEVON

Dull Conditions Prevail—
The Barograph Trace—
Rand Plan Problems—

News. Views and Comment-

ability is that few people will have noticed anything very different about it.

Anyway, the area 145-146 mc becomes an exclusive AT preserve, while 144-145 mc is "shared," with the R.A.F. holding a number of guard frequencies (see SHORT WAVE MAGAZINE, July 1960, p.264) which, though they are for emergency use and might never be needed at any time that matters to us, must nevertheless be kept This proviso, and the clear. sharing factor, makes the whole 144-145 mc area of doubtful practical value so far as amateur operation within defined zones is concerned.

Really, we are back again at the problem first raised in this space in November last (p.488), involving a re-thinking about the whole Zone Plan. It could well be that the Zone Plan (which was first advocated in these pages, and for years was the accepted system of frequency allocation) has now about outlived its usefulness, particularly as there is a tendency towards VFO control on two metres. While we still think that CC should be used, within defined zones, with 145-146 mc becoming an exclusive area it looks as if,

in any event, a new Zone Plan may be desirable; on the other hand, there are those who would say "Avoid another frequency upheaval, and let things take their course."

There is already a marked tendency to disregard zoning on two metres and, if the VFO takes hold, we may save frequency space in one way, but we shall certainly lose a good deal in other ways.

Who's Doing What

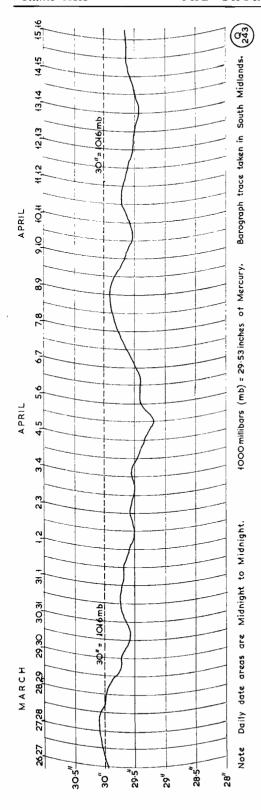
G3OBD (Poole) says he will be signing /P in Cumberland during June 4-17, running 25w. to a 4/4, with the Tx on 144·12 mc;

TWO METRES

COUNTIES WORKED SINCE SEPTEMBER 1, 1960 Starting Figure, 14 From Home OTH Only

Worked Station G3HBW 54 51 G2CIW 40 G6XA G3IWO 42 G3BNL, G3LAR 41 40 G6GN, G8VZ G3MTI 37 35 G3KPT 33 G3OJY G3KQF 32 G2BHN, G3NAE, GW3ATM 30 G3HWR, G5QA, GW3MFY 28 G3MPS 27 G2CVV G3MHD, G3OBD, G5ZT 26 25 G3HS, G3OBB 20 G3GSO, G5UM 19 G3OSA 18 G3KMT, G3NNK 16 G2AXI 15 G3ICO

This Annual Counties Worked Table opened on September 1st, 1960, and will close on August 31st, 1961. All operators who work 14 or more Counties on two Metres are eligible for entry in the Table. QSL cards or other proofs are not required when making claims. The first claim should be a list of counties with the stations worked for them. Thereafter, counties may be claimed as they accrue.



the South Midlands area for the period March 27 to April 16. Generally speaking, the farm the Graft one could say with fair certainty that in the farm the Graft one could say with fair certainty that in the state conditions for GDX working — and then they would not have been particularly as and Safuthay. April 18. The fact that there was Autors during March 26-27 was a for tropospheric conditions. As will be seen, in comparison with last month's chart bus with last month's — there is a period, not covered, between March 5 and 26 when 10° fewel. The good EDX/GDX results obtained during that period were reported in Chart showing barometric pressure trend in the Sout curve is well below the (arbitrarily chosen) datum is southern part of England at least, the periods of best colocidence the vernings of though, which are any baring or trop colocidence which would not have any baring or trop (p. 93. April issue) the trend as shown above is general temembreach that the curve here is not continuous wif the pressure was, in general, at or above the 30.0" ten

activity will be "most evenings and all day June 11." G3OBD has already had quite a lot of portable experience locally, so, if conditions give him a break, it should be a useful and interesting expedition.

An interesting letter from G8RO (Tangmere, Sx.), who announces himself as settled on four metres and looking for contacts: G3EHY and G3CLW had been worked at semi-GDX, and G3KI locally at Lewes, proving that the gear does function; the PA is an 832 taking 25w., the Rx is an RF-27 into an SX-24, and the beam a gammamatched 4-ele at 27 ft. G8RO is there every Sunday 0930-1230 clock time, and after 10.30 p.m. in the evening for a band check; he would very much like to resume contact on 70 mc with G5MR, old friend of 56 mc days pre-war. So. if Vernon is listening . . .

G2CIW (Birmingham) noticed some Aurora in evidence on April 14, and heard GM2FHH with a fading signal at 2320. Otherwise, Jack has found it a dull period. and has been taking the opportunity to do some bench work: he is one of those several correspondents who express themselves as particularly interested in the barograph trace, as a useful innovation. From G5QA (Exeter) comes a note that he and G2XV (Cambridge) are now running a 70 cm. schedule-the first result was obtained on April 17, when G2XV was heard in Exeter at 339. For those who may be interested. the glass had started rising, being at nearly 30.0 ins. by midnight on the 17/18th and, according to another note we have on the file. it looked like being a "fairly good

G3OJY (Churt. Sy.) clocks in another two counties, and was beginning to notice an improvement in conditions by the 18th. G5ZT (Plymouth) also worked a couple of new ones—on April 17, G2NY, a very good contact for the distance; and on the 18th. G3KBS/P for Hereford.

evening for some GDX."

A call-sign much mentioned in recent reports has been G3BNL; he writes in this time, from Keyworth, Nottingham, to say that he is on 145.36 mc about three evenings a week, running 50w, to an

829, with a slot-fed 4/4 at 25 ft.. the Rx being an A.1714/A.2521 Cascode job, into a BRT-400E tuning 24-26 mc. G3BNL is also getting under way on 430 mc, and may have made himself heard on that band before this appears.

G3MTI, from his fine location at Malvern, Worcs., reports four of the rarer Welsh counties worked with GW4LU/M. GW5ML/M and GW3FKO out /P in Carms. and Pembs.; he says his QSO with GW4LU/M (for Denbighs.) was a lucky one, because when '4LU moved a few yards into Merioneth, signals disappeared; GW3BA/M, giving Montgomerys., was missed. By April 18, G3MTI was finding conditions improving again; his total of stations worked is now 205S.

G2BHN (Yeovil. Som.) says he hopes to appear more regularly—for an hour, at least, most evenings—with 60w. into an 829B in

TWO METRES

COUNTRIES WORKED Starting Figure, 8

- 20 G3HBW (DL, EI, F, G, GC, GD, GI, GM, GW, HB, LA, LX, OE, OH, OK, ON, OZ, PA, SM, SP)
- 19 G3CCH (DL, EI, F, G, GC, GD, GI, GM, GW, HB, LA, LX, OE, OH, ON, OZ, PA, SM, SP)
- 18 G5YV, G6NB (DL, EI, F, G, GC, GD, GI, GM, GW, HB, LA, LX, OK, ON, OZ, PA, SM, SP)
- 17 ON4BZ
- 16 G3GHO, G3KEQ, G5MA, G6XM, PAØFB
- 15 G2XV, G3FZL, G4MW, GM3EGW
- 14 G2FJR, G2HDZ, G3AYC, G3FAN, G3HAZ, G3IOO, G3JWO, G3WS, G5BD, G6LI, G8OU, OK2VCG
- 13 G3BLP, G3DMU, G3DVK, G3GPT, G3KPT, G5DS, G6XX, G8VZ
- 12 EI2W, F8MX, G2HIF, G3EHY, G3GFD, G3GHI, G3LTF, G3WW, G5CP, G5ML, G6RH, GW2HIY
- 11 G2AJ, G2CIW, G2CZS, G3ABA, G3CO, G3JZN, G3KUH, G3LHA, G4RO, G4SA, G5UD, G6XA, OKIVR
- 10 G2AHP, G2FQP, G2HOP, G3BDQ, G3BK, G3BNC, G3DLU, G3GSE, G3GSO, G3JAM, G3KQF, G3MED, G5MR, G8IC, GW5MQ
- 9 G2DVD, G2FCL, G3DKF, G3FIJ, G3FUR, G3IUD, G4LX, G8DR, G8GP, GC3EBK, GM3DIQ, GW3ATM
- 8 G2DDD, G2XC, G3AEP, G3AGS, G3BOC, G3EKX, G3GBO, G3HCU, G3HWJ, G3KHA, G3MPS, G3VM, G5BM, G5BY, G8SB, GC2FZC

the PA, and a 3-ele flat-top at 45 ft., his location being 260 ft. a.s.l. G6XA (Leamington Spa) puts in claims, represented by Welsh counties in which people have been /P or /M, and is now up to 57°C in the All-Time.

G2AXI (Basingstoke) was actually AA 2AXI 'way back in 1936-'39, giving up altogether until last year, when he finally emerged as G2AXI, on the two-metre band. His Rx is a CC Cascode with A.1714 g.g. RF stage, into an Eddystone 358X tuning around 17 mc: the transmitter is, basically, the SCR-522 Tx unit modified to take a QQVO3-20A in the PA, at 15w., and the various aerials in use are all in the roof-space. With this lot. G2AXI has worked 79 stations in 16 counties since December 23, and the programme in hand envisages a better beam outside and a new transmitter running more power.

From Hendon, N.W.4 G2AOX writes that, being incapacitated, he is "able to get on the air almost every day and evening, and in the last 14 months has had over 700 OSO's on two metres, with 237 stations worked"—nice going. And in case anyone thinks G2AOX is "lucky" to be able to spend so much time on the air, let it be said that he suffers from an extremely trying spinal complaint. He is also to be heard on 4 metres, and would appreciate contacts with the new stations getting going on that band (OTHR), G2CVV (Derby) puts in claims, and is now at 27C in the Annual.

The Expeditions

The doings of GD6UW/P on Snaefell (also signing GD3OBT/P) during April 5-12 are chronicled elsewhere in this issue. Here, suffice it to say that the C.U.W.S. boys put up a good show; they made 58 contacts on two metres from the top of that mountain in the Isle of Man, mainly in very bad weather and with no vestige of an opening. A late report mentions that GD3OBT/P was heard in the Harwell district. which is nice DX for the conditions and the low-powered gear they were using. It is of interest to add that their Snaefell site was practically the same as that used by the late G3DA just ten years ago.

For the I.A.R.U. Region I VHF Contest on May 7—this is your reminder, by the way—the Midland Amateur Radio Society will be operating G3MAR/P from Lickey Beacon. near Rednal, which is 8m. south-west of Birmingham. There will be many other /P's out and, given the weather and reasonable conditions, it should be a very good party.

The Contest runs from 11.00 to 20.00 BST on May 7, and your A.J.D. will be out on a convenient hill-top (listening for the CW stations!).

Tabular Matter

We must apologise for not being able to show All-Time Counties, as promised last month, but the melancholy event reported in the next two pages upset the space allocation somewhat.

Statistical Evidence — see this space, pp.599-600, January — is still very much required from all parts. Though a good number of readers (and not all regular correspondents, either) have responded very helpfully, we would like to see more before attempting to summarise the data.

Memorial Note

The late G2NM had a long period of activity on two metres in the mid-1950's, from Bosham, and could be heard most early evenings, during which he ran a regular schedule with G2YB, Reading. Though not too well placed for VHF, Gerry gave the band a thorough working over. and was very keen on making schedules. We are sure that readers will think it fitting that he should be remembered here.

And Finally-

Dreaded deadline for our next is May 17, by which time some interesting things could have happened; whether they do or whether they don't, send in your news and views, and any outstanding claims for the Tables, to: A. J. Devon, "VHF Bands," Short Wave Magazine, 55 Victoria Street, London, S.W.1. Till June 2, then, 73 de A.J.D.—and have a good Whitsun.

THE LATE GERALD MARCUSE, G2NM

Passing of a Pioneer

ON April 7, a brief obituary notice appeared in the *Times* and the *Daily Telegraph* — it announced the passing, the previous day, of one of the pioneers of radio, who started as an amateur and remained until the end one of the most distinguished and best-known radio amateurs in the world.

In business life a Mincing Lane seed importer, Gerald Marcuse was one of the handful of keen radio experimenters of the early 1920's, busily engaged with others of his amateur contemporaries in exploring the possibilities of the then almost unknown, and commercially negected, short waves—which meant wavelengths of less than 200 metres.

When it became clear that, in fact, world-wide communication by short-wave radio was feasible—the amateurs of 1926 were working round the world, but there was virtually no commercial short-wave occupancy—Gerry Marcuse had the great idea from which was born what became known as Empire Broadcasting.

World-wide radio broadcasting is common-place now, but in 1926 it was a bold and original conception—so much so, that neither the Government, the BBC nor the Post Office would touch it. All that anyone outside the official orbit could do about it, Gerry Marcuse did—he obtained a special one-kilowatt licence from the Post Office authorising him to conduct experiments in short-wave broadcasting on 32 metres; he also got the backing of certain manufacturers for the supply of equipment, in particular transmitting valves, which in those days were always the hard-to-get items.

Caterham Days

The station was established at Caterham, Surrey, in late 1926, and was in two distinct parts: The transmitter was designed, built, maintained and operated by Gerry Marcuse himself at his house in Queens Park-a one-kilowatt anode modulated shortwave Tx was a formidable piece of equipment in those days, and it needed constant attention—the control room and studio being the responsibility of his great friend P. W. S. Valentine, who also lived in Caterham, about two miles away. Private G.P.O. lines were installed between the two houses to carry the programme signal between studio/control room and transmitter, and for speech communication. The studio was the music room at the Valentines' house, and it had a small raised stage at one end; the acoustics were excellent and in addition to gramophone record programmes, the local music society provided instrumentalists for studio performances. A Rice (carbon) microphone, mounted in a block of marble, was used, with curtaining for "acoustic control." The control-room equipment (the control room itself was a bedroom) included microphones, gramophone pick-ups and amplifiers, mixers, faders, land-line terminating units, and receivers for picking up BBC programmes for re-broadcasting, and monitoring—remember, this was in 1926!

Programme Schedule

Three evenings a week, from 10.0 p.m. until 1.0 a.m., G2NM was on the air with gramophone record programmes (the records were supplied free of charge, with a free performing-rights licence). Early on Sunday mornings, at 7.0 a.m., special programmes were given which were heard in Australia, New Zealand, India, Hong-Kong and other distant parts of the Empire (or Commonwealth, as it is now known). To make the programmes more "live," instrumentalists and solo performers were sometimes persuaded to appear—because of the early hour, they often had to be put up in the Valentines' house for the previous night.

A favourite late-night programme was the famous Savoy Orpheans Band, followed by the chimes of Big Ben, picked up in the control room by radio from the BBC and fed out by the landline to the G2NM transmitter on 32m., with its rows of bright-emitter triodes, ending in PA and modulator stages with glowing valves about the size of rugby footballs. Incidentally, one of the most difficult of their purely technical problems was to get this local landline to accept a reasonable range of audio frequencies; to check and calibrate the line, one of the earliest audio beat oscillators ever designed was used. All the valves in the transmitter and the control room were supplied free by Marconi-Osram and Mullards.

The operations of G2NM on the 32-metre band continued on this regular schedule until about the middle of 1928. Percy Valentine was getting married, and his studio and control room had to be closed down. Gerry Marcuse carried on single-handed for a short while, and it was not until some time after G2NM finally ceased transmitting his regular pro-



Eugen Gerald Marcuse, G2NM, at the age of 72. One of the last photographs of him, it was taken by G6FO at the Cheltenham Mobile Rally in May 1959.

grammes that the BBC started their own Empire broadcasting transmissions from Chelmsford, G5SW. In this particular connection, readers may remember that in the January-February. 1954, issues of SHORT WAVE MAGAZINE we had occasion to challenge the BBC and Sir Noel Ashbridge, the Chief Engineer at the time, on the fairness of the impressions given by a broadcast he made on the subject in December, 1953; those interested in the historical aspects of the matter are referred to these

While Gerry Marcuse, G2NM, was a great radio amateur who made his mark in the purely amateur sense, he was also a true pioneer in the wider field of radio communication. Moreover, as a pioneer, he used largely his own resources to develop his

theme, to pursue his objective and to prove his point—which was that short-wave broadcasting. world-wide, was a feasible proposition. In this, the BBC came long after him.

For what he did, he received neither thanks, recognition nor reward, financial or otherwise—indeed, as we have seen, there have even been official attempts to deny him the credit due to him.

The Later Years

His many other activities we can only touch upon here—he retired from business in 1942 (his office and premises having been blitzed) and joined the R.N.V.R. After the war, settling at Bosham in Sussex, and being a keen yachtsman, he ran a fine sea-going cruiser called *Irene II*, after his wife. He was active not only on the HF bands (more particularly 80 metres) but also on VHF, and in recent years he was operating mobile as G2NM/M. His public work included membership of the West Sussex County Council for



Photograph taken when Irene and G2NM, on the right, were touring in the West Country with G5VS and his xyl. G2NM's car was the Vanguard in the background, fitted mobile.



When Gerry Marcuse, G2NM, was in office as president of the First Class Operators' Club, he presented the Club's marathon cup to G3BDQ (right) at the F.O.C. annual dinner in November 1950. On G2NM's immediate left is the late G5PS, at that time hon. secretary of the F.O.C. In the centre background is G6FO, of "Short Wave Magazine."

12 years, and of the local Bosham Council up to the time of his death.

Gerry Marcuse made his last call over the air as G2NM on 80-metre phone on Wednesday, April 5. He died, suddenly, the following afternoon, in his 74th year. His funeral took place on April 10, at Bosham and afterwards at Brighton Crematorium, being attended by many old friends and several holders of old-timer callsigns, including G2DX, G2FK, G2WJ, G4RD, G5VS, G6CL (representing the Radio Society of Great Britain, of which G2NM was a past-president), G6NZ and G6OT.

The deep sympathy of radio amateurs, not only in this country but in many other parts of the world, will go out to Irene Marcuse, the widow, who looked after him so well, and to David, the son, of Eugen Gerald Marcuse, G2NM, of Tidewaters, Bosham, Sussex.

A.J.F.

Brit.I.R.E. 1961 CONVENTION

This year's Convention of the British Institution of Radio Engineers, on "Radio Techniques and Space Research," is being held at Christ Church College, Oxford, during July 5-9. A number of interesting papers, to be followed by discussion, are to be read on this very important subject. The Convention is open to members and non-members of Brit.I.R.E., subject to reservation fees being paid in advance; residence in College, naturally with a limitation on numbers, can be arranged for those requiring it. Non-members of Brit, I.R.E. who are interested in the subject of this year's Convention should apply for the brochure to: The Secretary, British Institution of Radio Engineers, 9 Bedford Square, London, W.C.1. This gives details of papers to be read and the charges for the various sessions, as well as other information for Convention visitors.

• • • The Mobile Scene • • •

OPENING OF THE SEASON

We hope to be reporting the Trentham Gardens meeting of last Sunday in the next issue, as we had cleared for press before April 30. In the meantime, there is a report on the Amateur Radio Mobile Society's "Essex Mystery Mobile Rally" on March 26 which, though intended for local amusement only, produced some support from further afield; on arrival at High Beech, "somewhere in Essex," participants were issued with sealed instructions, giving route and clues for a 70-mile run through the lesser-known Essex villages. The winning team was G3ALK/G3IRL in a Ford Anglia—we are told that one starter in this event was not heard of again for a fortnight!

On June 11, A.R.M.S. is co-operating with the Chiltern Amateur Radio Club in an event to be called "The Chilterns Mystery Mobile Rally," involving a 60- to 70-mile tour of those parts, starting out from High Wycombe. Tea is being arranged for along the route and intending participants are advised to have with them a good map of the area, and a second operator or co-driver who can understand it. (See calendar for further details.)

For July 8-9, the South Birmingham Radio Society are organising what they call the National Late Night Mobile Rally, involving a test route starting from Park Hill School, Alcester Road, Moseley, Birmingham, and taking entrants on a course "in and around the Black Country," between 9.30 and about 11.0 p.m. The object of the competition will be for contestants to cover a pre-determined course, during which they must work six particular stations, the call-signs and frequencies of which will be given in the contest instructions. (See calendar for further details.)

Following are the Mobile Rally events to take place during the next few months. In each case, those who intend to be present, either as visitors or participants in the competitions, should drop a card to the address given. This assists with the catering arrangements, and gives organisers some idea of what to expect in the way of numbers.

May 7: Cheltenham Mobile Rally, Montpelier Gardens, Cheltenham, and Thanet Radio Society Mobile Rally, at Hugin Site, Pegwell Bay, Ramsgate. For details, see p.78, April issue.

May 14: Rally and Hamfest at Cleethorpes, Lincs., organised by the Grimsby Amateur Radio Society. Full details and tickets from: P. Mason, G3NNN,

Organisers please note: Closing date for Rally details for publication in June issue is May 12 213 Clee Road, Cleethorpes, Lincs.

May 28: Northern Mobile Rally at Harewood House. near Leeds, organised by the Spen Valley Amateur Radio Society. Assembly from 12.30 p.m., entrance charge 1s. 6d. per head, harmonics half price: Top Band talk-in station G3MMK/A on 1981 kc will be on the air from 11.30 a.m. A special (free) Rally car park is being arranged, and there will be the usual competitions. Refreshments and teas available at the House, entrance to which is on the A.61. 7m. from Harrogate and 8m. from Leeds, at the A.659 junction. Harewood House is one of the finest of the stately homes and, with its magnificent surroundings, is well worth a visit for its own sake. For further information and Rally details apply: J. Charlesworth, G3IJC, hon. secretary, 23 Craven Lane, Gomersal, near Leeds, Yorkshire.

May 28: Mobile Rally at Hunstanton, Norfolk, organised by the Peterborough Radio Society—full details from D. Byrne, G3KPO, Jersey House, Eye, Peterborough.

May 28: Southern Counties Mobile Rally at Beaulieu Abbey, New Forest, Hants (B.3506 Lynhurst-Beaulieu). Attractions will include the Montagu Vintage Car Museum, boat excursions, mobile treasure hunt, prize draw and Beaulieu Abbey itself. There will be a reserved Rally car park, and there are ample catering arrangements on site. Talk-in stations G3IVP/A, 1880 kc, and G3ION/A, 144·14 mc, will be on the air from 10.30 a.m. The full programme can be obtained, for an s.a.e., from: L. H. Daish, G2FGD, 7 Bracken Lane, Shirley, Southampton.

June 11: Mobile Rally organised by Chiltern Amateur Radio Club in collaboration with A.R.M.S., starting at 2.00 p.m. from near High Wycombe, Bucks., and involving a Chilterns tour for those who wish to enter. Tea will be available

along the route if booked in advance. For bookings and full details, apply: C. Simpson, G3OOZ, 2 Mead Street, High Wycombe, or N. A. S. Fitch, G3FPK, 79 Murchison Road, Leyton, London, E.10.

June 18: Amateur Radio Mobile Society's Rally at the Barford St. John U.S. Air Base, nr. Deddington, Oxon. Details from N. A. S. Fitch, G3FPK, 79 Murchison Road, Leyton, London, E.10.




June 25: West of England Mobile Rally, at Longleat House, nr. Warminster, Wilts. (Details later.)

July 8/9: South Birmingham Mobile Rally, taking place late evening as a tour under competitive /M conditions, using Top Band to find best /M rig. Assembly at Park Hill School, Alcester Road, Moseley, Birmingham, from 7.30 p.m., with G3OHM/A open on 1900 kc from 6.0 p.m. for talk-in. Ample parking facilities at the school, running buffet 8.0 p.m. to midnight, and care of children arranged. All interested in taking part, either as visitors or competitors, are asked to write: T. Legg, Flat 3, 80 Alcester Road, Birmingham, 13 (South 2572.)

July 9: Mobile Rally organised by the South Shields & District Amateur Radio Club. Details from: D. Forster, G3KZZ, 41 Marlborough Street, South Shields. Co. Durham.

August 12/13: Mobile Rally and Hamfest to celebrate golden jubilee of the Derby Wireless Club (1911). Events will include assembly on the Saturday, visit to an exhibition covering "50 Years of Radio," an outdoor dance and a barbecue (surely the first to be laid on for a radio rally). On the Sunday, there will be a mobile treasure hunt, a really good junk sale, children's sports, various radio displays, and a brass band concert! This promises to be quite a celebration, and full details can be obtained from: T. Darn, G3FGY, 44 Laurel Avenue, Ripley, Derbyshire.

September 17: Annual Mobile Rally and Hamfest held by the Lincoln Short Wave Club. (Details later.)



" . . . Now again — And Standing By For Any Possible Call' . . . '

Organisers are asked to let us have their report as soon as possible after the Rally, with details as outlined on p.78 of the April issue of SHORT WAVE MAGAZINE—it is often a good thing to make one member of the committee entirely responsible for the compiling and despatch, within a day or two of the event, of the press report.

We are always glad to see, for possible use to illustrate this feature, good photographs from Mobile Rallies; those sending in prints, which should be clear and sharp, are particularly asked to make sure that adequate details are given, and that call-signs in groups are complete, correct and unambiguous.

THE 1961 "RADIO AMATEUR'S HANDBOOK"

This is the new (38th) edition of the standard guide to the techniques and practice of Amateur Radio. which is sold throughout the world. As ever, it is a magnificent compilation of more than 700 pages, including 584 of extensively illustrated text (with diagrams and photographs on nearly every page), 32 pages of valve data, an 86-page catalogue section in colour, and a cross-reference index of 16 pages. The coverage is complete, from the beginner end to the most modern AT station equipment, in all departments from HF, Mobile, SSB and RTTY to UHF/VHF, Antennæ for all bands, and including Power Supply, Measurement, and Operating. The treatment throughout is practical, with the constructional work amply illustrated.

It is a fact that the Radio Amateur's Handbook is an indispensable reference manual for the radio amateur, and it is only because of its practical value making it a world-seller that the publishers—the American Radio Relay League, the U.S. amateur organisation—can attract sufficient advertising to help defray the very high overall cost of production. Any similar text, of the same scope and coverage technically, produced anywhere outside the United States would, unless heavily subsidised, call for a cover price of at least 90s. As it is, the ARRL Handbook, as the Radio Amateur's Handbook has been known for

nearly 40 years, costs but 34s, post free (or 44s. in the de luxe edition with buckram binding). It is more than one inch thick, weighs nearly $2\frac{1}{2}$ lbs. and costs us 1s. 9d. to send you through the post. Obtainable from stock, from our Publications Dept.

SOURCE OF SUPPLY

Those looking for components and usable radio parts of a general nature should not forget that many radio/TV dealers have old receiver chassis which they would probably be glad to get rid of for a shilling or two—or even for taking away! The useful parts on these chassis are the variable condensers, valves and valve-holders, wirewound resistors, power supply items, coils and chokes, and the metal fittings, including the chassis itself. Unless they can be properly tested, it is best to throw away all fixed condensers and compression-type resistors, variable resistors and electrolytic condensers.

Aluminium pieces in odd shapes, but quite big enough for making chassis or panels of radio sizes, can often be obtained very cheaply from the larger garages specialising in car body repair work; ask the man for the offcuts left over from his last couple of jobs. And if you are wanting to make some really heavy low-resistance connections, such as for earthing or in RF tank assemblies, remember that the copper sheathing stripped from odd unwanted lengths of coax makes ideal material for the purpose.

NEW OTH'S

This space is available for the publication of the addresses of all holders of new U.K. callsigns, as issued, or changes of address of transmitters already licensed. All addresses published here are reprinted in the U.K. section of the "RADIO AMATEUR CALL BOOK" in preparation. QTH's are inserted as they are received, np to the limit of the space allowance each month. Please write clearly and address on a separate slip to QTH Section.

- DL2DB, Major D. Baynham, R. Sigs. (ex-G3DBH, VS1DB, XZ2DB, ZB1DB), Hq. 7 Armoured Brigade Group, B.F.P.O. 30, Germany.
- G30BX, D. H. Bemister, 69 Woodfield Drive, Gidea Park, Romford, Essex.
- GI30FG, L. F. Garland, 32 Gilnahirk Park, Belfast, 5.
- **G30LD**, R. Kilworth, 2 Wingfield Street, Belgrave, Leicester.
- G30RP, P. J. Pickering, 101 Chatham Road, Maidstone, Kent.
- GW30SV, J. P. O. Bushell, Park East Farm, Clarbeston Road, Pembrokeshire.
- **G30WH,** Amateur Radio Club, R.A.F. Station, Lyneham, Chippenham, Wilts.
- **G30WP,** R. A. Hall, 38 School Approach, South Shields, Co. Durham.
- G30WT, J. E. Podd, 52 Camden Road, Ipswich, Suffolk.
- GM30WU, V. W. Stewart, 2 South Oxford Street, Edinburgh, 8.
- GM30WZ, W. Gillespie, 29 Copland Road, Govan, Glasgow, S.W.1.
- GW30XE, J. G. Lewis, 33 Vernon Close, Merthyr Tydfil, Glam.
- G30XI, D. H. Mead, 41 Egley Road, Woking, Surrey.
- **G30X0,** P. E. Morrison, Sherika, Fair Mead, Lower Cam, Dursley, Glos.
- G30XP, M. H. M. Chamberlain, Flat 4, Hawley Park, Blackwater, Camberley, Surrey.
- G30XR, P. Garthwaite, 7 Park Avenue, New Lodge Estate, Barnsley, Yorkshire.

CHANGE OF ADDRESS

- EI3AE, EI7AF, R. Williams, Willfield House, Kinnitty, Birr, Co. Offaly, Eire.
- G2AAN, J. H. Clarke, Arlington, Ashtead Park, Ashtead, Surrey. (Tel.: Ashtead 2626.)
- G2BPW, I. W. K. Smith, Ignors, Compton, Surrey. (Tel.: Puttenham 464.)
- G2VV, J. N. Roe, M.I.R.E., F.R.S.A., 53 Thames Street, Sunbury-on-Thames, Middlesex.
- **G3BLP**, G. W. J. Haydon, Byron House, Slines Oak Road, Woldingham, Surrey.
- G3DKC, J. E. Wagg, 29 Ascot Road, Weeping Cross, Stafford, Staffs.
- G3DXA, C. J. Godden, 48 Parklands Grove, Ashford, Middlesex
- G3EUK, R. W. Curtis, 1 Fairlawn Avenue, Bexleyheath, Kent.
- G3EZZ, J. Eaton, 24 Orchard Crescent, Merry Hill, Wolverhampton, Staffs.
- G3FYV, H. G. Gosling, 79 Toothill Road, Loughborough, Leics. (Tel.: Loughborough 3938.)
- G3HSV, D. E. Alesbury, 3 Marlborough Road, Swindon, Wilts.
- G3HSY, R. J. Dixon, 6 Meadway Drive, Horsell, Woking, Surrey.
- G3IZY, R. A. Parsonson, 22 Cobmor Close, Gossops Green, Crawley, Sussex.
- G3JBG, S. E. Harding. 25 North End, Southminster, Essex.
- G3JDO, H. Martin, 7 Nairn Street, Primrose, Jarrow, Co. Durham.
- **G3JME**, M. Watson, 36 The Paddock, Boroughbridge Road, York.

- G3JXW, W. J. Wills, 18 Kingsmead House, Homerton, London, E.9.
- G3JZV, T. R. Mortimer, 72 Whitworth Road, Copnor, Portsmouth, Hants.
- GM3KCY, G. I. Buchanan, 26 Fisher Crescent, Hardgate, Clydebank, Dunbartonshire.
- G3KMQ, R. G. Heslop (ex-DL2ZO/DL4FH), 8 Parsons Pool, Shaftesbury, Dorset.
- G3LAS, J. B. Butcher, 12 Beech Avenue, Buckhurst Hill, Essex.
- G3LFZ, G. Ellis, Mondaine, Fairholme Road, Newhaven, Sussex.
- G3LXO, G. E. Southgate, 55 Salisbury Road, Maidstone, Kent
- G3MCK, G. P. Stancey, 61 Astley Lane, Swillington, Leeds, Yorkshire.
- G3MLX, J. Bourne, 615a Holderness Road, Hull, Yorkshire,
- G3NMW, T. Whateley, 57 Lower Beeches Road, Northfield, Birmingham 31.
- G3NR, A. Birt, 37 Horsell Park Close, Woking, Surrey.
- GI3NZZ, R. J. Copeland, 1 Dunaman Park, Kilkeel, Co.
- G30AS, M. B. Fradley, 77 Copenhagen Road, Gillingham, Kent.
- G30D0, W. Buckett, 113 Gossops Drive, Gossops Green, Crawley, Sussex.
- GM3UU, A. S. McNicol, 135 Kings Gate, Aberdeen.
- G6MC, J. C. Martin, 151 Park Road, Bingley, Yorkshire.

AMENDMENT


G2HNU, D. M. Byrne, 89 Ferry Street, Stapenhill, Burton-on-Trent, Staffs.

GENEVA DECISIONS IN FORCE

As explained in our review and summary of the 1959 Geneva Radio Conference in the February 1960 issue of Short Wave Magazine, the new regulations are now in force. This means that 40 metres is, for us, 7000-7100 kc only, while on the 80-metre band we can expect in due course an incursion of marine traffic, as 3500-3600 kc is allocated for Inter-ship

working, and 3600-3800 kc to Coast stations; thus, our 3500-3800 kc band remains shared, but with a different lot! The other HF band changes are not significant as regards U.K. amateurs, except that the 10-metre band is now 28-0-29-7 mc. Those interested will find the whole position stated in detail in our February 1960 issue.

THE OTHER MAN'S STATION



G8CA

HERE we have the layout owned and operated by A. J. Frisby, G8CA, at 26 Springcroft Avenue, Fortis Green, East Finchley, London, N.2, who started under the AA call 2BLK in the early 1930's and, having passed the Morse Test, was ready to come on the air with a full call just as World War II hostilities were breaking out—so the ticket was not then issued. He had to wait till after the war, during which he served in the Royal Air Force, before starting up as G8CA.

At first, operation was on 14 mc CW almost exclusively, running a neut'ed 35T in a crystal-controlled Tx circuit. With the advent of TVI, this rig had to be scrapped, and a completely new, fully screened and filtered, transmitter is now in use. This consists of a separate Clapp VFO, with two isolating stages, into frequency doublers using 6AG7's, followed by an 807 buffer amplifier with pi-section coupling into the PA, taking a pair of 807's. The PA is followed by a low-pass filter and suitable matching units. For phone working, a Class-B modulator (also using 807's) is available, with a separate speech amplifier and power supply, with MV rectifiers.

With this transmitter, the main activity has been phone working on the 10-metre band, on which quite a useful DX score has been compiled. Of great

interest have been aerial systems for 28 mc, the following having been tried: Windom, two ½-waves in phase, ZL Special, 3-element Yagi, and dipoles. Of them all, the array that has proved best for DX working is that at present in use—a Labgear Bi-Square, mounted on a home-built tower standing on the flat roof of the shack, the height to the top of the Square being 60 ft.

In the photograph can be seen the BC-221, with built-in power supply, and the aerial matching units (Z-Match and Mickey-Match); the station main receiver, an AR88LF, with a field strength indicator; the Clapp VFO with its own internal power pack; and speech amplifier with magic-eye modulation indicator. The power supplies and the modulator are under the desk.

G8CA says that he makes no claims for originality as regards his equipment, which, except for the AR88, is all home-built; however, he says he may have about the only transmitter actually built in the kitchen sink, as his gear is in a "suitably camouflaged wall recess under which is — the kitchen sink"!

A reader of SHORT WAVE MAGAZINE since the first issue (March 1937), G8CA is a keen and active member of his local group of AT station operators, the Barnet & District Radio Club, of which he is chairman.

Short Wave Magazine is an Independent Publication with a World-Wide Circulation

THE MONTH WITH THE CLUBS

By "Club Secretary"

(Deadline for June issue: May 12)

(Address all reports for this feature to "Club Secretary")

WE note an increasing number of Clubs for whom the chief problem is poor attendance at meetings. Since the majority of Clubs, we imagine, make a charge for attendance at each meeting rather than covering themselves by an annual subscription alone, this also represents a financial problem.

Of course it is always difficult to lay on a sufficient number of interesting talks on varied subjects to attract a large gathering at every meeting. However, many Clubs do manage to go at least halfway to doing this, and then let themselves down because their members do not know exactly what is coming in the future. (We are permanently surprised at the small number of Club publications in which one can find any details of forthcoming meetings.)

Another essential item of policy which seems to be widely overlooked is the attracting of new young members. A Club which does not do this is facing a continual reduction in membership until it reaches the ultimate and the last member is recorded as a departure! Young SWL's, or even would-be SWL's, are the raw material of the Club's future prosperity, and no pains should be spared to draw them in. Their membership is essential for the maintenance of the healthy state of Amateur Radio as a whole, and the Club movement in particular.

Burslem held their first AGM at the Town Hall, and followed up on April 19 with a lecture-demonstration on Interference, by the GPO. They meet on the third Wednesday, and visitors are welcome. East Kent recently heard a lecture on Two Metres by G3LCK; and two of their members visited the Thanet Club to hear G4ZU talking on the Birdcage. Another item was a successful Junk Sale,

Paddington are growing rapidly and have already trebled their original membership. They have a Top Band station on the air and have also been working DX on the HF bands; they are still awaiting the call G3PAD to become available. Programme for the summer includes CW training (by W1BHZ); and talks on Circuit Interpretation (G3JEA) and Practical Construction (G3KNL).

Sheffield meet on the second and fourth Wednesdays at the Dog and Partridge Hotel, Trippett Lane, Sheffield 1, and a warm welcome awaits any interested visitors. A full programme is under way for the coming months; see new secretary's QTH, in panel.

South Birmingham will meet on May 18 for a lecture (subject yet to be decided) and on June 15 for a visit to Birmingham Airport. Meeting place is the Friends' Meeting House, Moseley Road, Birming-

ham 12. Apart from normal meetings, they are running a Late Night Mobile Rally on July 8/9, at Park Hill School, Alcester Road, Moseley, Birmingham. One of the attractions will be a competition to determine the most efficient rig and operator—see "The Mobile Scene." in this issue.

Clifton turned the tables on their rivals, Crystal Palace, and won the second round of their inter-Club Quiz by a narrow margin; they will hold the Dulwich and New Cross Shield for a year. On May 19, G3HGE will demonstrate "TW" VHF equipment.

Cornish held their AGM at Redruth, electing G2FQO president, G3AET chairman and Mr. W. Gilbert secretary. G3OCB won the G2AYQ Shield and G2FHB Cup; W. Gilbert Jr. the Sheila Locke Shield and John Bray Cup; and G3LPB the Norman Elliott Cup; G3OGT and G3OHB, of the local Cheshire Home, were jointly awarded the "Mullard Award" for 1961. Two Mullard Films were shown after the business meeting; next meeting was due for May 3 at Falmouth.

Crawley will devote their May meeting, on the 24th, to a discussion of field day arrangements; they recently visited the Croydon ITA transmitter; and they hope to organise a DX-pedition from Hereford in December, operating on One-Sixty and Two.

Guildford held their AGM on April 28, and their May meetings are booked for the 11th and 28th—subjects not announced. Midland have their monthly meeting on the 16th—likewise not announced at present.

Purley have a talk by G3OGO on May 5, the subject being The Gentle Art of Short Wave Listening; May 19 is the date for their AGM. Southgate, Finchley & District heard a talk from G2BVN on the subject of SSB during April.

Torbay, at their AGM in April, elected G5SY president; G2GK, 2GM and 3GDW vice-presidents; G3ABY chairman; G3LHJ vice-chairman; and Mrs. G. Western, G3NQD, secretary. The president reviewed an excellent year and reported that 26 members out of 45 were now licensed, with nine more taking R.A.E. in May. The business meeting was followed by a very successful Junk Sale.

Aberdeen are holding a "Grand Auction Sale of Gear" (something higher up the scale than a junk sale) on May 5; on the 12th there is a talk on Human Voice Characteristics; on the 19th one on "Uses of the 1in. Surplus CRT," and on the 26th finalising and checking of field day arrangements; they report a steady increase in membership and invite visiting

amateurs to pay a call.

Acton. Brentford & Chiswick are holding their final briefing for field day on May 16, and all members taking part are asked to attend; their Tx is now in use on the first Tuesday, a CW practice class being held the same evening; all meetings at the AEU Club, 66 High Road, Chiswick W.4.

Cheltenham are all set for their Mobile Rally. with a full and interesting programme laid on. The field day is the next big item on their agenda, and during June and July they hope to organise some D-F

Names and Addresses of Club Secretaries

reporting in this issue: ABERDEEN: G. A. Roberts, GM3NOV, 111 Great Southern Road, Aberdeen.
ACTON, BRENTFORD & CHISWICK: W. G. Dyer, G3GEH, 188 Gunnersbury Avenue, London, W.3.
ARMY WIRELESS RESERVE: Maj. D. W. J. Haylock, G3ADZ. ARMY WIRELESS RESERVE: Maj. D. W. J. Haylock, USADZ, 3 Norris Gardens, Grange Estate, Havant, Hants. BARNET: E. W. Brett, G3LUY, 28 Edward House, Edward Grove, New Barnet. BRADFORD: M. Powell, G3NNO, 28 Gledhow Avenue, Roundhay, Leeds 8.
BURSLEM: L. R. Beeson, G3IVB, 9 Woodside Avenue, Brown Edge, Stoke-on-Trent.
CHELTENHAM: J. H. Moxey, G3MOE, 11 Westbury Road, Leckhampton, Cheltenham.
CIVIL SERVICE: G. Lloyd-Dalton, 2 Honister Heights, Purley, Surrey. CLIFTON: C. H. Bullivant, G3DIC, 25 St. Fillans Road, London, CLIFTON: C. H. Bullivant, G3DIC, 25 St. Fillans Roau, London, S.E.6.
CORNISH: W. J. Gilbert, 7 Poltair Road, Penryn.
CRAWLEY: R. G. B. Vaughan, G3FRV, 9 Hawkins Road, Tilgate, Crawley.
CRYSTAL PALACE: G. M. C. Stone, G3FZL, 10 Liphook Crescent, London, S.E.23.
DERBY: F. C. Ward, G2CVV, 5 Uplands Avenue, Littleover, Darby Derby KENT: D. Williams, G3MDO, Llandogo, Bridge, EAST Canterbury.
ENFIELD: V. Croucher, G3AFY, 15 Nelson Road, London, N.13.
FLINTSHIRE: L. W. Barnes, 1 Bryn Coed Park, Rhyl.
GUILDFORD: Mrs. E. Bennett, The Inglenook, Gravetts Lane, GUILDFORD: Mrs. E. Bennett, The Inglenook, Gravetts Lane, Worplesdon.
HARROW: S. C. J. Phillips, 131 Belmont Road, Harrow Weald.
HASTINGS: W. E. Thompson, G3MQT, 8 Coventry Road, St. Leonards-on-Sea.
LEEDS: D. Dinsdale, 69 Spen Lane, Leeds 16.
MIDLAND: C. J. Haycock, G3JDJ, 360 Portland Road, Birmingham 17.
MITCHAM: M. Pharaoh, G3LCH, 1 Madeira Road, Mitcham.
NORTH KENT: D. W. Wooderson, G3HKX, 75 Mount Road, Rexleyheath. Bexlevheath PADDINGTON: N. Lambert, G3LVK, 22 Sunderland Terrace, London, W.2.

PURLEY: E. R. Honeywood, G3GKF, 105 Whytecliffe Road. Purley.

R.A.I.B.C.: W. E. Harris, G3DPH, 4 Glanville Place, Kesgrave. READING: R. G. Nash, G3EJA, 9 Holybrook Road, Reading. REIGATE: F. D. Thom, G3NKT, 12 Willow Road, Redhill. SHEFFIELD: D. R. A. Hill, 16 Tylney Road, Sheffield 2. SLADE: C. N. Smart, 110 Woolmore Road, Birmingham 23. SOUTH BIRMINGHAM: T. W. Legg, Flat 3, 80 Alcester Road, Birmingham 23. Birmingham 13.
SOUTHGATE: R. Pedder, G3NEE, 6 Greenall Close, Cheshunt, Herts.
SOUTH YORKSHIRE: E. Brailsford, 15 Ayrsome Walk, Cantley 4, Doncaster.

SPEN VALLEY: N. Pride, 100 Raikes Lane, Birstall, Leeds.
STOKE-ON-TRENT: J. Brindley, G3DML, 40 Milehouse Lane, Newcastle, Staffs.

SURREY (CROYDON): S. A. Morley, G3FWR, 22 Old Farleigh Road, Selsdon, South Croydon.

SUTTON COLDFIELD: L. E. R. Hall, G3IGI, 24 Calthorpe Road, Walsall.

THAMES VALLEY: K. A. H. Rogers, G3AIU, 21 Links Road, TORBAY: Mrs. G. Western, G3NQD, 118 Salisbury Avenue, Barton, Torquay.

WOLVERHAMPTON: J. Rickwood, 738 Stafford Road, Fordhouses, Wolverhampton.

WIRRAL: A. Seed, G3FOO, 31 Withert Avenue, Bebington.

CLUB PUBLICATIONS RECEIVED

We acknowledge, with thanks, the receipt of the following Club publications: South Birmingham (OSP. Vol. 2, No. 3); Surrey (Newsletter, April); R.A.I.B.C. (Radial, Vol. 7, No. 1); North Kent (Newsletter, No. 44); Derby (Newsletter, April); Southgate (Newsletter, April); Derby (Newsletter, April); Southgate (Newsletter, April); Purley (Newsletter, April); Guildford (Monthly Natter, No. 6); Crystal Palace (Newsletter, No. 62); A.W.R.A.R.S. (Broadcast, Spring 1961); Enfield (Lea Valley Reflector, Vol. 12, No. 11); Reigate (Feedback, No. 13); Wirral (Newsletter, Vol. 14, No. 1); Hastings (Natter-Net Notes, No. 18); Northern Ireland (Gee-Eye, Vol. 3, No. 1, Jan./Feb., '61); Lothians (Lothians Radio Amateur, Vol. 1, No. 6, March, '61); A.R.M.S. (Mobile News Morch 1961) News, March 1961).

tests—one on a Club night and two on Sunday afternoons. In September they are again running a stand at the Cheltenham Hobbies Exhibition.

Civil Service meet at the Science Museum on Tuesday, May 16; the proceedings will be informal, but a Tape Lecture on Receiver Design will be run at 6 p.m. Visitors welcome at all meetings, and prospective members are invited to contact the hon secretary (see panel).

Derby are holding a two-metre field day with GB3ERD at Harborough Rocks on May 7; on the 10th they have a D-F practice run-7.30 p.m. at the Clubroom; on May 17 G8DD will talk about RTTY, and on the 24th G3JXL will describe an all-band SSB exciter. On May 28 they will be entering a D-F challenge match against the Burtonon-Trent Club.

Harrow discuss Top Band Converters on May 12: on the 26th there will be a 16-mm. Film Show. May 5 and 19 are Practical Nights; all meetings, which are at 8 p.m. at Roxeth Manor Secondary School, are preceded by a Top Band Net.

Hastings will be hearing about G3MOT's new 80-metre mobile on May 9; on the 23rd the subject of the talk will be Capacitors - one of a series of talks on the basic components of radio circuits. On June 6 G3MOT and G3HRI will describe their tour in DL-land.

North Kent will be operating G3ENT/A, phone on all bands, from Crayford Town Hall in connection with the Commonwealth Technical Training Week Exhibition. (Probably most of the work will be on Top Band in the evenings and Forty on the Saturday afternoon); May 11 is the date for their AGM, and May 26 is booked for a Junk Sale and discussion of field day arrangements.

Reigate will discuss NFD details on May 13, and on the following day will hold an actual rehearsal on the site (The Old Reigatian RFC ground in Park Lane, Reigate). There will be an informal meeting at The Tower, Redhill, on June 1.

Surrey (Croydon) held their 20th AGM and discussed the reason for the average 33 per cent attendance at meetings (50 per cent at Junk Sales); they, like many other Clubs, report a constant struggle to find suitable lectures sufficiently close to Amateur Radio. G8TB was re-elected chairman and G3FWR, hon, sec. for the past ten years, was "elevated" to honorary life membership. At the meeting on May 10 (Blacksmiths Arms, Croydon) the Club Constructional Contest will be judged.

Thames Valley had a lecture-demonstration on 30-cm. work by G3FP at their April meeting, showing that anyone already on 70 cm. could get on the higher band quite easily; using a temporary beam just outside the Clubroom, a 10-mile contact was made. On May 3, G2CRD was due to give a talk on his Top-Band mobile gear. A number of new junior members are being gained, and the Club are anxious to make it known that young people are every welcome at their meetings; help will always be available to those wishing to improve their knowledge and gain their licences.

Barnet have a talk on Mobile Equipment by G3KVF on May 30; on June 27 G3HGE is the speaker, on VHF Equipment—both at the Red Lion Hotel at 8 p.m.

Bradford hold their Treasure Hunt on May 9, and on the 23rd visit the Granada Studios in Manchester. June 13 is booked for the subject of Model Aircraft (G3OGV).

Crystal Palace, on May 20, will be hearing about Three Years in New Zealand from G2RX; on June 6 their Morse class will be held at the QTH of G3IIR. Flintshire will discuss final field day arrangements on May 29 at the Bee Hotel, Rhyl.

Leeds have their NFD discussion on May 10; the Northern Mobile Rally will be keeping them busy on the 28th; and on the 31st there will be a description of a home-built transmitter.

Mitcham are hearing about The Grid System on

May 5, and on May 21 they hold their Dummy Run for NFD. **Slade** hear about the use of Electronic Devices in Industry on May 5, Map Reading for D-F on the 19th, and a Criss-Cross Ouiz on June 2.

South Yorkshire have a free night on May 11, and a talk by G2BOJ on the 25th. Sutton Coldfield meet on May 11 for a discussion on Home-Built Receiver Design; on the 25th they have a Film Show and on June 8 the subject is Transistors.

Spen Valley have an open meeting for Rally arrangements on May 10; a visit to Copley Hill Railway Sheds on May 24; and a demonstration of radio-controlled boats on June 7.

Wolverhampton hold their first two-metre field day on May 7; the following day they have a Tape Lecture (Adventure in Tibet). May 15 is the day for their Annual Dinner at Newbridge Hotel, and on the 29th they have a ragchew at their Headquarters (Neachells Cottage. Stockwell End. Tettenhall).

Wirral report that their "DX-pedition" duly took place as planned. On May 3 they were due for a Junk Sale; on the 17th there is to be a talk, probably by G3AKW, on Modern Valves; and on the 24th they have an extra field day meeting.

Stoke-on-Trent elected as president G3EHM, chairman G3UD, treasurer G3COY and hon. secretary G3DML at their recent AGM; the assistant secretary, SWL A. Bucknall, looks after the interests of new members; the Club is in a sound financial position and is looking forward to another year of intense activity.

NATIONAL RADIO

We Can Now Supply

THE NEW TIGER TRANSMITTER

THE FINEST TRANSMITTERS IN THE WORLD

FULL DETAILS ON REQUEST

H.P. TERMS AVAILABLE

						s.				s.	
AR881)				42	10	0	BC221	17	10	0
AR88L	.F				40	0	0	Tiger 60 Watts TX	50	0	0
	•••							Marconi Valve Volt Meter	8	10	0
	•••	• • •	•••		75	0	0	Minimitter Receiver			
CR100	٠		•••		17	10	0	Smiths 8-Day Clocks			
	• • •							Avo Valve Tester		10	
	Comp										-
SX28	•••	•••			37	10	0	Heath Kit DX40 with VFO			
S27	•••		• • •	• • • •	20	0	0	Avo 7 with Shunts	15	0	0
CRI50	•	•••	•••	•••	37	10	0	Metal Cases $20\frac{1}{2} \times 15 \times 8\frac{1}{2} \dots$	ı	5	0

WANTED:

7F7, 7N7 VALVES. AR88, CRIOO EDDYSTONE RECEIVERS. TEST EQUIPMENT.

Please add 10s. towards packing and sending.

Collection of any Equipment available, arranged

6 SHIRLEY ROAD, SOUTHAMPTON

Tel. 21640

HOME RADIO OF MITCHAM

Available Again! **EDDYSTONE**

898 Slow Motion Dial



Geared drive with vernier scale and 110 to 1 reduction. Flywheel loaded movement giving smooth positive action. The pointer has 7" horizontal travel. Complete with escutcheon, knob, fixing screws, or Science 10" or 15" etc. Size $9\frac{1}{4}$ " x $5\frac{3}{4}$ ".

£3.11.4

plus I/- post overseas

post 7/6



NEW CRYSTAL MICROPHONES

Special offer of high-grade crystal Hand Microphone with built-in stand for desk use. Strong neat moulded case and com-plete with 5-feet screened lead. Limited quantity at ONLY 21/- EACH, plus 9d. post. We also stock comprehensive range of microphones by Acos, Grampian, Reslo, Simon, Grundig, Lustraphone, etc.

WE ARE ACTUAL STOCKISTS OF HEATHKITS

Appointed Agents and Stockists for Eddystone Receivers, Mosley Aerials, KW Electronics Transmitters, Woden Transformers, etc. Careful attention to Overseas Orders AND SHIPPING ARRANGED TO ANYWHERE.

Dept. S, 187 LONDON ROAD, MITCHAM, SURREY Shop hours 9-6.30 p.m. (Weds. I p.m.)

MIT 3282

The TW 2 Metre Cascode Converter

- Excellent Noise Factor
- Silver Plated Chassis
- I.F. to Order

II gns





The TW2 Miniature 2m Tx

- Full 10 watts Input
- 10 watts of Audio
- Beautiful Speech Quality

23 gns

ALSO AVAILABLE .

- TW CONVERTER P.S.U. with Silicon Rectifier
- TW MAINS P.S.U.—Control Unit for the TW2 and l2 gns Converter Complete with Coax Relay -
- ★ We are taking orders for the TW NUVISTOR PREAMPLIFIER with P.S.U. - 6 gns

FOR FULL DETAILS WRITE TO:

T. WITHERS (Electronics) 156 GILBERT STREET, ENFIELD, MIDDX.

G3HGE

Tel. Waltham Cross 26638

G3HGE

G4GZ's BARGAINS

VALVES: EA50, EF50, 1/6. 64H6M, EB34, 6K7G, 2/-. 2X2, 6B8G, 6F32, 12SC7M, EF36, EF50(S), 2/6. 6AL5, 6AM6, ARP12, AR8, EAC91, EB91, EP91, EL32, TT11, VP23, Z77, 3/-. 1L4, 6C4, 6J6, EF39, 3/6. 6AC7M, 6SN7GT, 1626, 1629, DC70, DF73, DL70, 4/-. 6AK5, 6J7G, 6ST7M, 12A6M, 12K7G, 12C97, 12SJ7M, 35Z4G, 959, EBC33, 5/-. 3Q4, 6BH6, 6BJ6, 6F6M, 6K8G, 6SJ7M, 6SL7GT, 6X4, 5/6. 1S5, 1R5, 6AU6, 6BA6, 6/-. 12AU7, 12AX7, 80, ECC83, KT33C, PY80, 6/6. 12AT6, 6L67, 7/-. 6Q7G, 6V6G, 12AU6, 12BE6, 12C8M, 42, GT1C, PCF82, PY83, VR150/30, 7/6. 2A3, 830B, 6AQ5, 6BW6, 6L7M, 12SQ7M, EBF80, 8/6. 3A5, 6K8M, 6L6M, PCC85, 9/-. 50L6GT, EM80, 5R4GY, EL84, 9/6. 12K8M, DET24, EABC80, EC80, GZ32, VLSG31, 10/-. 446A, ECL80, ECH42, 10/6. HK24G, 805, 3E29 (829B) 25/-, ECC84, 8/6.

original cartons) 3 for 20/- (1/6 P/P).

Post/packing 6d. per valve. Free over £2.

RF AMPLIFIERS AM33/ART. ½ Kw PA. 25-100 m/cs. Rotary Inductors, Pr. 836, Pr. 4E27 or HK257B. To speed clearance of our remaining surplus stocks we now offer these American units brand new, boxed in sealed cartons and crated, at the ridiculous price of ONLY £3/17/6, carriage paid U.K. mainland. If you haven't had one of these super units don't miss this bargain Send now

offer. Send now.

MC METERS: $3\frac{1}{4}$ " rd.fl. $(2\frac{1}{4}" \text{ dial})$ 0–500m/a, 0–30m/a, 0–15v.

AC (Cal at 50cps), 15/-. $2\frac{1}{4}" \text{ rd.fl.}$ ($2\frac{1}{4}" \text{ dial}$) 0–1m/a, 22/6. 2" rd.fl.
0-500μA, 17/6. $2\frac{1}{2}"$ rd. plug-in 0–1500v. Electrostatic, 16/6.
0-250μA, 22/6. 2" rd. plug-in 0–1500v. Electrostatic, 16/6.
0-250μA, 22/6. A. 22/6. 250–375–375–550–620v. 250m/a, 4v. CT 3a., £l each. 620–550–375–0375–550–620v. 250m/a, 5v. 3A. twice, 50/-. ET4336 trans. 190–250v. input. 10v. 10A., CT, $2\frac{1}{2}$ v. 10A CT twice, 28/6. BC906D frequ. meter 145–235m/cs.
NEW, 32/5. Res. Unit 23l (12, 50w. 80 ohm carbon res.) 15.
Octal 4.6m/cs. xtals., 6 for 7/6. B9A moulded v/hldrs. and screens. 11/6 doz. Micalex ditto, 13/6 doz. Pyranol 10mfd. 2Kv. oil-filled, 25/-. Command RX 3–6 m/cs., used, 38/6. BSR MONARDECKS. New and boxed, £7/10/-. AR88 CHOKES (10H. 100 m/a) 3 for 18/6. All carriage paid U.K. mainland.

SAE enquiries

ANGLIN JOHN

385, CLEETHORPE ROAD, GRIMSBY, LINCS. Tel. 56315

4/6, A.T.P.4, 3/6; SET OF FIVE VALVES, 19/-. Postage on each item, 1/6 extra (except valves).

TRANSMITTER-RECEIVERS. Type "18" Mark III. Brand New complete with 6 valves, etc...... Carriage paid £4/10/-ATTACHMENTS for "18" Transreceiver. HEADPHONES, 15/6; MICROPHONE 4a, 12/6; AERIALS, 5/-; MORSE KEY, 6/6; VALVES.—ARP12, 4/6, ATP4, 3/6, ARR, 7/6; SET OF SIX VALVES, 25/-. Postage extra (except Valves) 1/6 each item, QUARTZ CRYSTALS. Types F.T.241/F.T.243. 2-pin ½" spacing, F.T.241, 20 to 38.9 mc/s, (54th and 72nd Harmonic). F.T.243, 5700

to 8650 kc/s. (Fundamental), 4/6 each. Lists of available frequencies on request. Crystal Holders for F.T.241/243, 1/3. F.T.241/243 Crystals New but not guaranteed (Ideal for using the case or regrinding), 12/6 per dozen, post paid.

RECORDING BLANKS. New 13", 6/- each or 15 complete

CONDENSERS. 100 Assorted. Mica, Elec., Tubular, etc. New 15/- per 100 MORSE PRACTICE SETS. Key with Buzzer on Base, with

Complete with 6 valves. New condition 47/6 each Post or Carriage Extra. List of Radio Publications, etc., 3d.

SOUTHERN RADIO SUPPLY LTD

II LITTLE NEWPORT ST., LONDON, W.C.2. GER 6653

TRANS-RECEIVER No. 22. 2 megacycles to 8 Mc/s. Built almost exactly as Number 19. Set much more economical in battery consumption. Complete in fully working condition with power pack for 12 volts, head-gear and microphone assembly, key. 29/19/6. Carriage 15/-.

U.H.F. SIGNAL GENERATOR TYPE TSI4 3,200-3,370 mc/s., power measuring range 20-200 mW., R.F. output power —20 to —100 dbm below 1 mW. Power supply I15 w. A.C. Price 415. Carriage I5/-.

TELEPHONE HANDSET. Standard G.P.O. type new, 12/-. P. & P. 1/6.

MARCONI SIGNAL GENERATOR. TF 144G, 85 Kc/s.— 25 Mc/s. Made up to new standards, £70. Delivered free.

SCR 522 RECEIVERS (BC624), 100-156 Mc/s., no valves, 7/6. P. & P. 5/-.

H.T. CHOKES made by Bendix Radio (U.S.A.) 3 henrys .600A D.C. 25 ohms D.C. resistance 18 volts R.M.S. 60 cycle test £1/12/6. P. & P. 6/-Ditto 10 henrys 250 amps. D.C. 90 ohms D.C. resistance 1500 R.M.S. 60 cycle test 16/6. P. & P.

FIELD TELEPHONE TYPE "L". Excellent guaranteed condition. £5/5/-, per pair, carriage Soid

CARBON INSET MICROPHONE, G.P.O. type 2/6. P. & P. 1/-.

MINIATURE RELAYS. Changeover 12-30v. D.C. supply, 5 amps. contacts, 5/-, P. & P. 2/-. PRE-SET DOUBLE POTENTIOMETERS, 2 x 3,000 ohms linear 4 w., 5/-, P. & P. 1/6.

VACUUM CONDENSER. 32,000v., 50pF., 12/6. P. & P. 3/-.

SPECIALLY BUILT POWER PACK for TCS Receiver. 230 volts A.C. mains, including 6X5 GT valve. £3/10/-. Carriage 5/-.

COMPLETE SET OF STRONG AERIAL RODS (American). Screw-in type MP49, 50, 51, 52, 53, total length 15ft. 10ft. top diameter 0.615in., bottom diameter 0.185in., together with matched aerial base. MP37 with ceramic insulator, ideal for car or roof insulation, £2/10/-. Post free.

BRAND NEW ORIGINAL SPARE PARTS FOR AR88 RECEIVERS

I.F. TRANSFORMERS. Ist, 2nd, 3rd, 4th (for type D), 12/6 each or complete set of 6, 60/-. I.F. TRANSFORMERS. Crystal Load, 12/6 each. PLATES escutcheons (for D and LF), 15/- each. DIALS (for type D), 10/- each.

LOGGING DIAL (for D and LF), 10/- each. FILTER CHOKES (for D and LF), 22/6 each. OUTPUT TRANSFORMERS (for LF), 30 /- each. CRYSTAL PHASING (D), 2/6 each.

ANTENNA TRIMMERS (LF and D), 2/6 each. FILTER CONDENSER 3 x 4μ F, £2/10/-.

CONDENSERS $3 \times .25\mu\text{F}$ (D and LF), 2/6 each. $3 \times .01\mu\text{F}$ (D and LF), 2/6 each.

REANTENNA INDUCTORS (D and LE), 7/6 ea. MAINS TRANSFORMERS (LF), £3 each.
Small mica condensers, various values, 1/6 each. INSTRUCTION MANUAL FOR AR88D, £1.

TCS RECEIVERS made by Collins of U.S.A., in fully guaranteed working condition, 1.5-12 Mc/s. Line-up: 1257 (1), 12507 (1), 1266 (2), 125K7 (3), power requirements 12 volts L.T., 225 volts H.T. £11/10/-, carriage 12/6.

VARIOMETERS for W/S No. 19. Fully and working 12/6. Post and packing 2/6.

RIO9 RECEIVERS. 1.8 Mc/s.—8.5 Mc/s. working from 6v D.C. Complete with all valves and built-in speaker. In excellent, guaranteed working condition, £3/5/—. Carriage and packing 15/-.

P. C. RADIO L'

170 GOLDHAWK RD., W.12

SHEpherds Bush 4946

A HUGE SELECTION OF VALVES AT VERY LOW PRICES

Write or phone your needs

FREQUENCY METER BC221 TECHNICAL MANUAL. 22/6.

MARCONI CR-100 COMMUNICATIONS RECEIVER. 60 Kc/s.- 30 Mc/s. with noise limiter. Completely reconditioned £25. Carriage and packing 25/-.

LABORATORY PRECISION VARIABLE CONDENSER. Manufactured by General Radio Co., U.S.A. 50-1, 500pF with micro metric drive and calibration chart. Overall dimensions of case 9" x 8" x 7". Price £15. Carriage and packing 15/-.

8" x 7". Price £15. Carriage and packing 15/R209 RECEPTION SET. A 10 valve High-Grade
Super Heterodyne Receiver with facilities for
receiving R/T (A.M. or F.M.) and C.W. Frequency
I Mc/s-20 Mc/s. Hermetically sealed. Built on
miniature valves and incorporating its own vibrator
power supply unit driven by a 6v. battery (2 point
connector included). The set provides for reception
from rod, open-wire or dipole aerial with built-in
loudspeaker or phone output. Overall measurements:—length 12", width 8", depth 9". Weight
23 lbs. In as new, tested and guaranteed condition.
223/10-j. including special headphone and supply
leads. Carriage and packing £1.

SUPPLY UNIT RECTIFIER, No. 21. Fully sealed enabling all sets built for 6v. (R209, R109, etc.) to work from A.C. mains. Input 90v.-260v. A.C. (Taps at 10v. intervals). Output excellently smoothed up to 10 amps with meter indicating exact output voltage. Measurements 12" x 9" x 10". Price £8. Carriage and packing 15/-.

19 SET OWNERS. To increase output of your set 6 to 10 times use RF AMPLIFIER No. 2 with built-in rotary converter for 12v. input. Four 807 valves output. Simple connection with transmitter. Fully tested condition £9/15/-, including necessary connectors and instructions. Carriage and packing 15/-.

AR88's. Completely rebuilt with new PVC wiring Type "D" £75; Type "LF" £70.

ERSIN MULTICORE SOLDERS

for a first class joint every time

cores of extra-active, non-corrosive Ersin Flux. Prevents oxidation and cleans surface oxides.

SIZE 1 CARTON 5/-

HANDYMAN'S CARTON

average joints.



HOME CONSTRUCTORS 2/6 PACK

In addition to the well-known Home Constructors Pack (containing 19ft, of 18 s.w.g. 60/40 alloys) a similar pack is now available containing 40ft. of 22 s.w.g. 60/40 alloy especially suitable

for printed circuits.

Ersin Multicore contains 5 Wherever precision soldering is essential, manufacturers, engineers and handymen rely on MULTICORE. There's a MULTICORE SOLDER just made for the job you have in hand. Here are some of them.

SAVBIT TYPE I ALLOY

A specially formulated alloy to reduce the wear of soldering iron bits. Contains 5 cores of non-corrodering purposes



SIZE 1 CARTON 5/-Available in three specifications

BIB WIRE STRIPPER

Strips insulation without nicking wire. cuts wire cleanly. splits extruding flex. 3/6 each

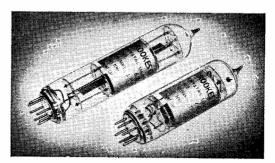
AND CUTTER



MULTICORE SOLDERS LTD..

Multicore Works, Hemel Hempstead, Herts . Boxmoor 3636

BROOKES Crystals



mean **DEPENDABLE** frequency control

Illustrated above are (left) Type G2 Crystal Unit, Frequency 62 kc/s: (right) Type G1 Crystal Unit, Frequency 100 kc/s.

ALL Brookes Crystals are made to exacting standards and close tolerances. They are available with a variety of bases and in a wide range of frequencies. There is a Brookes Crystal to suit your purpose-let us have your enquiry now.



Brookes Crystals Ltd

Suppliers to Ministry of Supply, Home Office, BBC, etc.

LASSELL STREET, GREENWICH, S.E.IO. Tel. GREenwich 1828 Grams: Xtals London, S.E.10

THE SPOT

G3EKX

THE SPOT

THE TOP TEN

- EDDYSTONE RX'S. 680X, £140; 888A, £110; 840A. £55;
- EDDYSTONE RX'S. 680X, £140; 888A, £110; 840A, £55; 870A, £33. Full range of components, including 898 dial, 58/-; Doublet Aerial, £3/3/2 complete, etc., etc. Post extra. HALLICRAFTERS. HT37; £215; SX101A, £187; SX111, £120; SX110, £78; S38E, £28, BIRKETT'S BETTER BEAMS. We introduce an add on 3 element unit which fits any W.S. 5 element 2 mtr. Yagi—with 1", Boom Price, 19/6 each, plus 3/- carr. Our usual 5 ele. W.S. Yagi and bracket to fit 1" to 2½" masts at 39/6 + 3/- carr. EX522 MOD. TRANSFORMERS. 7/-, 2/- P.P.; Driver, 6/-, 2/- P.P.; Anode Choke, 5/-, 1/6 P.P. Have you got a spare? STICK MIKE. BLACK AND CHROME. Xtal. 100-8000 c.p.s. with switch and attachments. This is a superior mike and only 45/- + 1/6 P.P. Table Stand 15/- post free. VIBRATOR PACKS. 1/P. 12v., 4/5a. O/P 300v. 100 m/a's., 21/- each, 3/6 P.P. Also 1/P 12v. O/P 170v. 50 m/a's, 17/6 each, 3/6 P.P.

- 3/6 P.P. 1961 BOOKS. By return post. Call Book, 4/-, 6d. post; ARRL Handbook, 32/6; SSB Book, 14/-; Mobile Book, 23/6; Antenna Book, 18/6. All the latest issues!

 BARGAIN CHASSIS. Rec. units 218 over 50 min. components
- silver plated chassis, etc., 6/-+2/-P.P. Also control unit No. 27. Similar Job, 6/-+2/-P.P. The Two! Send only 14/6
- postal order.
 TYPE 10 CALIBRATOR in haversack and spares, 92/6 each,

We buy in any make of receiver in good condition (No fancy mod's please). Best prices paid. Part exchanges always welcome.

NORMAN BIRKETT LTD THE SPOT, 26 OSMASTON ROAD, DERBY

DON'T SAY COIL, SAY

STABQOIL'

(Registered Trade Mark)

BRITISH & FOREIGN PATENTS



The ONLY Coil with a Built-in adjustable capacity trimmer plus

- TEMPERATURE COMPENSATION.
- LITZ WOUND L.F. RANGES.
- SILVER PLATED H.F. RANGES.
- ADJUSTABLE FERRITE CORE.
- EXCEPTIONALLY HIGH "O."
- INDUCTANCE FROM .I μH to 10 mH.
- EASY AND SIMPLE FIXING, etc.

A 3d. stamp will bring details of our products, including High "Q" IF XFS and our famous Hambands "Qoilpax."

13 x Full Size

RADIO WORKS FELIXSTOWE, SUFFOLK. BRIDGE ROAD Tel. 4500

SMALL ADVERTISEMENTS

("SITUATIONS" AND "TRADE")

9d. per word, minimum charge 12/-. No series discount: all charges payable with order. Insertions of radio interest only accepted. Add 25% for Bold Face (Heavy Type). No responsibility accepted for errors. Replies to Box Numbers should be addressed to The Short Wave Magazine, 55 Victoria Street, S.W.1.

TRADE

WANTED FOR CASH: Good clean communication receivers and SSB equipment. Please state price.—Short Wave (Hull) Radio, 30/32 Princes Avenue, Hull. (Tel. 18953.)

OSL's and Logs by Minerva. The best there are.—Samples from Minerva Press, 2 New Road,

Brentwood, Essex.

SL CARDS SL CARDS AND LOG BOOKS, G.P.O. APPROVED. CHEAPEST, BEST. PROMPT DELIVERY. SAMPLES. — ATKINSON BROS., PRINTERS, LOOE, CORNWALL.

WEBB'S LOG BOOK for recording signals heard and worked; 112 pages 93in. x 8in., approved format, semi-stiff covers. Excellent value; 6s., post free, or callers 5s. 3d.—Webb's Radio, 14 Soho Street. London, W.1

SL CARDS: Buff, blue, pink, green. 100 14s.: 250 22s. 6d.; 500 40s.; 1000 75s. s.a.e.—Reilly, Panxworth, Norwich. 56.Z. Samples.

KW TESTED: Collins KWM1 SSB Transceiver (180w. p.e.p.), complete with DX adaptor, all xtals, A.C. supply, £320; G207DR, £40; AR88D, £50; AR88LF, £40; 840A (mint), £40; 888A and S-meter (mint), £88; AR77E, £27.—K.W. Electronics, Ltd., Vanguard Works, Dartford, Kent.

READERS' ADVERTISEMENTS

3d. per word, min. charge 5/-, payable with order. Please write clearly, using full punctuation and recognised abbreviations. No responsibility accepted for transcription errors. Box Numbers 1/6 extra. Replies to Box Numbers should be addressed to The Short Wave Magazine, 55 Victoria Street, S.W.1.

SWL in need cash: P104, £3 10s. o.n.o.? R.1155E, internal p/pack and o/p stage, £6 o.n.o.? Heathkit RF Signal Generator, £13 o.n.o.?—Box No. 2438, Short Wave Magazine, Ltd., 55 Victoria Street, London, S.W.1.

SB: New style K.W. "Viceroy," complete with table-top power supply, as now advertised; guaranteed mint, used few hours only with FB results; no TVI; chance to obtain this FB Tx with out delivery delay. Price £95 complete. Surrey or London delivery by arrangement. Genuine reason for sale.—Box No. 2439, Short Wave Magazine, Ltd., 55 Victoria Street, London, S.W.1.

SALE: Eddystone 750, matching speaker, S-meter, mounting blocks and vibrator pack; bargain, £32. Prefer buyer collects.—Joslin, 13 Talbot Road,

Skegness, Lincs. (Tel. 1589.)

EXCHANGE PR-120v., in excellent condition, with handbook, for good commercial VFO Top Bander. Must be in FB condition; Labgear Top Bander or similar preferred. — G3OIA, Wingfield, Church Hill, Little Common, Bexhill-on-Sea, Sussex. LIZABETHAN Tx and PSU, 650 volts at 200 mA, 300 volts at 200 mA, filaments, etc.; in good condition; £25 o.n.o.? — G.A.R.S., c/o G3MXJ, 46 Fairway, Gravesend, Kent.

SMALL ADVERTISEMENTS, READERS—continued

N-100U for sale; very little used and in perfect condition; going SSB; £75 o.n.o.?—G3MXH, 16 Purleigh Avenue, Woodford Bridge, Essex.

WANTED: CR100/B28 Manual; your price paid Urgent!

paid. Urgent!—M. Morris, 47 Cotswold Road,

Malvern. Worcestershire.

GOING QRT, complete rig: Collins TCS12 Tx, R.109 Rx, power supply, TVI- and BCI-proof, £17 10s.-R. Harkin, 19 Selworthy Road, Holbrooks, Coventry.

FOR SALE: RME-69, manual, good condition. working order, £20. — Fraser, 11 Back Lane.

London, N.W.3.

WANTED, VERY URGENT: Manuals for Hallicrafters SX-28, and CR-100. Your price paid and all letters answered.—J. M. Allsop, 23 Audrey Crescent, Mansfield Woodhouse, Nr. Mansfield, Notts.

WANTED: AR88 original manual, or someone please photostat. Full price Frankie Aw, P.O. Box 2271, Singapore, 1. Full price refunded.—

SALE: R.1581, mains p/pack, 1·5·12 mc, 7 valves; not working but complete except for crystals; £3 o.n.o.? (and carriage). Will exchange for good 19 Set, R.109, etc.—C. McQuillon, 31 Harestone Road, Wishaw, Lanarkshire, Scotland.

SALE: All Short Wave Magazines from 1949 to present; 6 volumes, bound; 30 copies RSGB Bulletin; £3 lot. Delivered North London area.—Box No. 2440, Short Wave Magazine, Ltd., 55 Victoria Street, London, S.W.1.

AMATEUR MOVING, selling transformers, chokes, resistors, capacitors, Tx and Rx valves, AR88 spares, units, test gear, wire, tower, books, microphones; over 200 items; low prices; list, s.a.e.—Ellett, Ashleigh, Cardington Road, Bedford.

ASCODE crystal-controlled two-metre converter. with built-in AC power supply, IF output 15-17 mc, £10. Also many obsolete new valves; s.a.e. for list; state requirements. — Jeapes, 165 Cambridge

Road, Great Shelford, Cambridge.

LOBE KING 200 Short Wave Receiver Kit, com-GM3MUQ, 7 Wellpark Place, Kilmarnock, Ayrshire. ABGEAR LG.300 Transmitter with companion Power Unit/Modulator, as new, £95. Eddystone 888A Receiver with S-meter, as new, £80.—Desmond, Compton, Hampton-in-Arden, Warwickshire.

WANTED: Complete mobile transmitter; also receiver or converter, with power supply, 12 volts input. Will exchange for Geloso G.209 receiver or LG.300 transmitter, or both, with cash adjustment either way, according to value of your equipment. Open to suggestions. Also open to offers for above equipment. — G5ZT, Burnbank, Goosewell Hill, Eggbuckland, Plymouth, Devon. (Telephone Plymouth 71552

SALE: Minimitter, 150-watt Phone/CW Transmitter, perfect, £40; 144 mc Phone/CW Transmitter, 10-watt, miniature construction, fine as mobile, £11. Various HRO coils, 10s. each. New 813, 20s.-G3HS, 6 Highworth Road, Faringdon, Berks. (Tele-

HEATHKIT DX-40U and VFO, 115 volts, £23.—
Fennell, North Lodge, The Moat, Berkswell, Nr.
Coventry. (Tel. Berkswell 2221.)

SALE: K.W. "Vanguard" Tx, 80/10 metres, with
LP Filters and accessories, perfect condition; any test; buyer collects, London area; £35.—Box No. 2441, Short Wave Magazine, Ltd., 55 Victoria Street, London, S.W.1.



MR44/II

Communications Receiver



Compare this sparkling specification

- 12 Valves. Double Superhet. 6 Fully Bandspread Bands.
- Crystal controlled 2nd Oscillator.

 ½ Lattice Crystal Filter

 Built in "Q" Multiplier.
 2 Separate Detectors. Built in "Q" Multiplier.
- A.M.-C.W.-S.S.B.

 A.M.-C.W.-S.S.B.

 Noise Limiting on all modes.

 Latest "Frame-Grid" Valves.

 Calibrated "S" Meter.

 Electronic Dial Re-calibration.
- Output for Tape Recorder. • 2 Watts Audio Output.

PRICE £65 Complete

For full details, please send SAE to The MINIMITTER Co. Ltd. 37 DOLLIS HILL AVENUE, LONDON, N.W.2. Tel. PAD 2160

G. W. M. RADIO LTD

RECEIVERS Type 52 Canadian. 1.75 to 16 mc/s. in 3 Bands. I RF. 2 IF stages. 10 valves plus 3 valve Crystal Calibrator, 10, 100, 1,000 kc/s. Oscillator has separate vernier control for accurate frequency spotting. Crash Limiter. Broad/Sharp selectivity. 500 mic/amp valve check meter. 3° speaker or 'phones. Power required: 150 volts HT, 12 volts LT, £5 carr. £1. Vibrator pack to suit, 12 volts DC input, 10/- carr. 2/6.

COMPONENTS removed from Transmitter. 813 valve tested COMPONENT'S removed from transmitter. 613 valve tested in 'Ham Transmitter, £1 post 2/6. Base to suit, ceramic, 2/6 post 9d. Cooling Fans, 12 volt, 1 amp DC, compact unit 7/6 post 2/-. Aerial Relay, 2-pole C.O. 12 volts DC, 3/6 post 1/-. P.A. Tuning Capacitor, 200 + 200 pf. suitable for 1200 volt use, 7/6 post 2/-.

VALVES. Ex-equipment. All heaters tested before despatch. EF91, EF92, EB91, 1/- each, 9/- doz. 12AU7, 2/-; 6V6, 2/6. All guaranteed. Post 3d. singly, dozen free.

RECEIVERS. R1132 in good condition, £4 carriage 10/-.

CO-AXIAL Aerial Relays, only 2000 ohm left now at 5/- post 1/-. INFRA RED Monocular in hide case, new 35 /- post 5/-.

CAPACITORS. Sprague 0.1 μ f 350 volt and Metalpack, 0.01 μ f 1000 volt at 6d. each, 5/- doz. Post 3d. singly, dozen free. All new and guaranteed good.

One Only — H.R.O. RECEIVER, model MX with 8 coils and Mains Power Pack, £21 carriage £1.

Two Only - 358X EDDYSTONE RECEIVERS with coils and power pack, £14 10s. carriage £1.

MULLARD Resistance/Capacity Bridges GM4140/I, combench tester, 0.1 ohm to 10 megohm, $10\mu\mu$ F to 10 mfd. carriage 5/-.

3 INCH RIBBED PYREX GLASS AERIAL INSULATORS, I /-- each. Postage and packing I/-, free on dozen or more.

All equipment offered is complete but not tested unless otherwise stated. Carriage charges are for Mainland only.

Early closing Wednesday. Terms: Cash with order.

40-42 PORTLAND RD., WORTHING, SUSSEX

PRECISION MAINS FILTER UNITS, totally shielded $2\frac{1}{2}$ amps, 10/-(2/6). $2\frac{1}{2}$ " ELLIOTT BASIC METERS, 2000 ohms per volt, scaled $0/\frac{1}{2}\sqrt{10}$, 20/-(2/6). $2\frac{1}{2}$ " MILLIAMMETERS 0/30 or 0/100 or 0/500, 12/6 each (2/6); 0.9 Im/a, 15/- (2/6). 5 FT. P.O. RACKS, 19" wide, 55/- (15/-); 36" ditto, 40/-(7/6). 6 FT. BENDIX TRANSMITTER CABINETS, open 19" front, full length rear door ventilated, 100/-(20/-). BC-610 WHIP AERIALS 9ft. long in canvas holdall, 30/-(5/-). 40" AMERICAN ONE PIECE MOBILE WHIPS with loading coli in base effectively increasing height to 12 ft., 35/-(5/-). 20 FT. ALUMINIUM $1\frac{1}{2}$ " DIA. MASTS, self supporting with all fittings in canvas holdall, total weight only 7 lbs. beautiful job with twin 150 m/cs. folded dipoles on boom and stainless steel strainers, 10 ft. ground circle required, £12 (paid). BC-659 TRANSMITTER RECEIVERS, 14 valves crystal controlled (less crystals and valves), 35/-(10/-). BC-659 POWER UNITS for above, 6 or 12v. input (less vibrators), 25/-(10/-) BC-659 POWER UNITS for above, 6 or 12v. input (less vibrators), 25/-(10/-) BC-659 Bendix interstage, 7/6 (1/6); — 31 above are matching units and form complete mobile set. MODULATION TRANSFORMERS Bendix interstage, 7/6 (1/6); — 14 above are matching units and form complete mobile set. MODULATION TRANSFORMERS Bendix interstage, 7/6 (1/6); — 16, C.2. 200 watts, 65/-(7/6). MINIATURE RELAYS. 1700 + 1700 ohms. SPDT, 10/- (1/-) also 700 ohms DPDT: 145 + 145 ohms DPDT, 10/- each (1/-).

40 PAGE LIST OF OVER 1,000 ITEMS IN STOCK AVAILABLE — KEEP ONE BY YOU

AVAILABLE — KEEP ONE BY YOU

COLLINS AUDIO AMPLIFIERS with 3 transformers V/C 2 x 2000 ohms output 8 x 5 x 4 chassis, 15/— (less valves, requires 2 = 64% and 1 = 12S17) (3/6). METAL RECTIFIERS. 12v. 1Av., 50/— (1/6); 24v. 12A., 20/— (3/6). CABINET RECTIFIERS ETS. 200/250v. A.C. to 110v. 0.7A, 59/6 (7/6); 50v. 1A., 59/6 (7/6). STEP DOWN TRANSFORMERS. 250 watts double wound enclosed G.E.C., 230/10/— (1/5/-). WODEN CHOKES, 2014, 400 m/a, 20/— (5/-). BENDIX CHOKES potted 1I-H. 270 m/a, 12/6 (3/6). HIGH QUALITY INTERPHONE AMERICAN AMPLIFIERS, 4 valves, 3 stages, P/P output (2 = 12A6), totally enclosed with dynamotor for 28v. D.C. input, 40/250 ohms output 5 watts easily convertible to hi-fi. size 9 x 5 x 5 with valves, 25/— (5/-). AMERICAN MORSE KEYS J-47, 5/— (1/6); British Morse Keys, enclosed type D. 10/— (2/6). American 1-27 desk carbon mikes, 12/6 (2/6). Chest Telphones, T.39, 12/6 (2/6). TRANSMITTER DOOR SAFETY SWITCHES. DPST surface fixing, 3/6 (1/6). SIEMENS H.S. POLARISED RELAYS. 500 + 500 ohms, 6/— (1/6). SIX-INCH DIA. MILLIAMMETERS. Turner 0/1, 79/6 (3/6). Kurnan RELAYS. 7000 ohms SPDT Sigma, 10,000 ohms, SPDT, 12/6 each (2/6).

We have large quantities of "bits and pieces" we cannot list—and invite your enquiries—we can probably help—every one answered.

Amounts in brackets are carriage England and Wales.

P. HARRIS, Organford, Dorset

SSB

CENTRAL ELECTRONICS

The best USA, SSB transmitters

Reconditioned:	10B/458,	SSB	exciter	/vfo	160-15m, \$135
**	20A/458	.,	••	••	160-15m, \$220
,,	20A/458	,,	**	,,	160-10m, \$235
	Innv				80_10m \$625

The above prices include insurance and freight to London.

New: C.E. 200V. transmitters, MM2 'scopes, CDR Ham-M beam rotors, Telrex beams (the best in beams), Receivers. WORLD WIDE WRITE WOADN

ORGANS & ELECTRONICS

Box 117, Lockport, Illinois, U.S.A.

G2YH **ELECTRONICS**

OFFERS YOU A SERVICE WHICH HAS NOT BEEN PREVIOUSLY AVAILABLE

- EQUIPMENT DESIGNED AND MADE TO YOUR SPECIFICATION.
- RECEIVERS MODERNISED (HRO's A SPECIALTY).
- FREQUENCY METERS AND RECEIVERS CALIBRATED.
- COMPLETE OVERHAULS AND ALIGNMENT OF RECEIVERS by modern electronic equipment.
- HAND MADE 2 METRE CONVERTERS, £8 15s. Latest circuitry. I.F. 24-26 megs. (Other I.F. frequencies made
- 21 and 28 mc/s. CRYSTAL CONTROLLED CONVERTERS, £9. I.F.'s as required.
- 62 HINTON WOOD AVENUE, HIGHCLIFFE, HANTS
 Highcliffe 2488

SMALL ADVERTISEMENTS, READERS-continued

CR-100 with manual, fitted tuning meter, reconditioned inside and out, in excellent condition £23. — Pearson, 95 Northallerton Road, Northallerton, Yorks.

SALE: Eddystone 888A, excellent condition, £75. Crystals \(\frac{1}{4}\)in. and \(\frac{1}{2}\)in. pin spacing, 160/80/40; s.a.e. for list.—D. Gordon Spencer, 69 Deakin Road, Birmingham, 24.

SALE: Complete Amateur Station: R.1155, RF24, Geloso VFO, Modulator, power supplies, relay controlled, working order, £18. — G3JXV, 39

Cambridge Road, Seven Kings, Ilford, Essex.

COR SALE: VRL-250 Receiver, 14 mc to 28 mc, 19 valves, NL, phasing, xtal filter, xtal calibrator, manual, very good condition. Offers?—Morris, 12 Crwys Place. Cardiff, Glam.

EXCHANGE Nikon-\$2, F1-4-Nikkor, L/Hood, filter, ERC, cost £170, for modern Communicamiter, ERC, cost £1/0, for modern Communication Receiver, amateur bands; must be OK for SSB. Deal North of England.—Please write: Sigmund, 3 Toronto Place, Leeds, 7, Yorks.

DDYSTONE 888A, perfect condition, £75; (3)
New Eimac 4X150A, £2 each; (1) base with ceramic chimney, 10s.—GM3IC, 97 Watling Street,

Motherwell, Lanarkshire, Scotland.

SALE: CR100, as last month but less case, S-meter fitted, only £10.—Hardcastle, East Keswick, Nr. Leeds

WANTED: Manual for Collins TCS-6 Tx/Rx equipment; will buy or take on loan.—Reddington, Technical Wing, Baldonnel, Dublin, Eire. SALE: SSB Exciter, Central Electronics 20A, complete with BC-458 VFO, perfect condition; can be seen working. Reasonable offer to clear.—G3BXI, Farlow, 49 Mount Pleasant Road, Chigwell, Essex.

(Tel. HAI 4546.)

SALE: One BRT-400, £65. One Junior. One Senior HRO Rx, with GC coils, no pwr. supply, £12 10s. each. Two Eddystone 358X Rcvrs. with coils, £10 each.—71 Deakin Road, Birmingham, 24. (Tel. Erd. 2282.)

SALE: HRO-60, complete manual, matching speaker; 5 coils, all bandspread; mint condition; £170 o.n.o.? London area.—Box No. 2442, Short Wave Magazine, Ltd., 55 Victoria Street, London, S.W.1.

AVO ELECTRONIC TESTMETER, manual, £25.
AVO Widerange Signal Generator. AC model,
manual, £15. BC221-AK, modulated type, charts, manual. built-in AC supply. £16. Minibeam, latest type. 45 feet low-loss coaxial, £9. K.W. Trap Aerial, f4. Vacuum variable capacitor, valves, power supplies, crystals, meters, components.—G5RP, Old Gaol House, Abingdon, Berks. (Telephone Abingdon 380

after 6 p.m.)
OLLINS 32V-1, complete with auto-transformer, beautiful condition. guaranteed perfect operation; accept £85 or better.—Box No. 2443, Short Wave Magazine, Ltd., 55 Victoria Street, London, S.W.1

OMMANDER (RADIOVISION), 11 valves, full coverage 1.7-31 mc, separate calibrated amateur band scale, S-meter, matching speaker, manual; excellent condition; accept £30 cash.—Box No. 2443, Short Wave Magazine, Ltd., 55 Victoria Street, London, S.W.1.

WANTED: Short Wave Magazine, March, June, September 1959; RSGB Bulletin, April 1960. Also sundry Practical Wireless, 1951 to 1959. Please - G3ODF, 4 Upton Road, Hounslow, send list. -Middlesex.

SMALL ADVERTISEMENTS, READERS-continued

MINIMITTER RECEIVER MR44, ex. cond., little used, 160-10m. bandspread, Q-Multiplier; suit SSB/CW man; £45.—G2ARN (Nazeing 3221.)
R 107 RECEIVER, built-in S-meter, 100 kc oscillator, £10. Buyer collects.—G. Nichols, 8 Swanns Meadow, Great Bookham, Surrey.

SALE: AR77E with LS and phones, £32. 150-watt modulator (zero-bias 807's); Hallicrafter SX-101A (new condition). Radiovision 2-stage (AC) Preselector; high-voltage mains transformers, chokes, UM3 and UM4 mod. transformers, short wave equipment, valves. condensers, crystals, etc.. at low prices.—Ellis, G3SN, 47 Victoria Road, Saltash, Cornwall.

WANTED: Eddystone S.640 Rx, must be in good working order; state price.—Coltman, 301 Micklefield Road, High Wycombe, Bucks.

EXCHANGE SX28, HRO, 10 x 40 binoculars, as new, in case. WANTED: Oscilloscope, test equipment. BC221 case. — Gl3GGY, 26 William Street. Londonderry.

EDDYSTONE S-METER, 70s.; 25 used Brimar 12AU7, 2s. 6d. each. RCA valve books, 5s. 6d. each. Stamp list.—R. Grain, 15 Waverley Gardens, Grays, Essex.

WANTED: Prop-pitch motor in good working condition. American make preferred; no modifications, please.—Details to: Pyatt, 141 The Chantries, Coventry, Warks.

PHILIPS latest 4-track 3-speed Stella Type ST455 Tape Recorder. Speeds $1\frac{7}{8}$, $3\frac{3}{4}$, $7\frac{1}{2}$, i.p.s.; 7-in. spools, monitoring, digital indicator, superimposing second playback head for stereo, autostop freqs. $7\frac{1}{2}$ 50/20000, $3\frac{3}{4}$ 50/15000, $1\frac{7}{8}$ 50/7000; 16 hrs. playing time on one tape; new Jan. '61, still under guarantee, £42 10s. WANTED: HRO Rx, also all-band preselector (DB20 would do).—Box No. 2444, Short Wave Magazine. Ltd., 55 Victoria Street, London, S.W.1.

CELOSO 4-102V VFO, brand new, £6 15s. Wilcox-Gay VFO, £2 10s.; 5 ft. x 19 in. rack and panels, 20s.; 813, unused, 15s. — Mason, 390 Kingspark Avenue, Rutherglen, Glasgow.

FOR SALE: Hambander Rx—offers? R.1475, 2-20 mc, £25. Type 12 Tx, £10. Top Band Tx, mod. and mike, £10. R.1224—offers? Well. what about it, OM's?—Box No. 2445, Short Wave Magazine, Ltd., 55 Victoria Street, London, S.W.1.

2-METRE Tx, 832A PA, 5B/255M mod., 40 watts input, PSU, separate 500v., 300v. and 150v. bias supply; all relay controlled, separate fil. transformer, three 2-in. square meters; Ali panel size, 17 ins. x 12 ins. x 6 ins., $\frac{1}{8}$ -in. thick, ready to plug in. Details (s.a.e.), £15 (or £13 if collected).—G5NN, Daventry Northants.

SALE: Tx, GPO enclosed 3-tier rack, fitted with 829 PA unit, complete; new 3 heavy-duty power packs, 5 meters. Exciter unit requires rebuild (suggest Geloso); Labgear wide-band multiplier and valuable gear thrown in. Several new 829's. Suit handy amateur or club. All £10 or offer; must clear.—G2AKT, London, N.12. (HIL. 4860.)

FOR SALE: Panoramic Adaptor Model RCX 450-470 kc IF, complete with manual, set new spare valves and 3BP1 CRT, £30 o.n.o.? Will deliver.—G3GQK. 7 Leopold Close, Eaton, Norwich. (Tel. Eaton 2131.)

SALE: Eddystone S.640, matching speaker and S-meter. £24. Grundig TK20. 2 LP tapes, £30.—G30LZ. The Haven, Coronation Road, Loftus, Yorks.



Safety first every time with these patented springloaded AVO Prodelips.

Cleverly designed for use as insulated prods, they are invaluable for reaching and holding test points which are difficult of access.

Suitable for use with AvoMeter, Multiminor and Avo Electronic Test Meter Leads.

post free 15/- per pair

92-96 VAUXHALL BRIDGE ROAD, LONDON S.W.1

A MEMBER OF THE METAL INDUSTRIES GROUP OF COMPANIES

PC2

PETER SEYMOUR

COMMUNICATION EQUIPMENT SPECIALISTS

S. d.

Continuity of the conversion of the

We can now arrange HP on some of our equipment with the balance not less than £25.

WE STILL DESPERATELY NEED RECEIVERS OF ALL TYPES. PLEASE STATE YOUR PRICE.

410 BEVERLEY ROAD, HULL, YORKSHIRE

Tel. Hull 41938

SMALL ADVERTISEMENTS, READERS-continued

ELIZABETHAN TYPE TRANSMITTER, VFO, TVI-proofed, 1.8 to 30 mc, 75w. input, plate-and-

TVI-proofed, 1.8 to 30 mc, 75w. input, plate-and-screen modulator, power packs, WAS on phone; nearest £20. Two 813 and 829; offers? 1000v. power pack, £4. Going SSB.—Clews, 1 Ingleby Way, Wallington, Surrey. (WAL. 1866.)

HRO 12 COILS and power supply, 170s., plus carriage. DX-40U, £18. New valves: QQVO3/20A, 25s.; 4X150A, 55s.; OB2, 7s. 6d.; 5763, 7s. 6d.; EL84, 5s. 6d.; EL34, 7s.; VR150/30, 4s. 6d. New meters, 500 microamps, 12s. 6d. New Muirhead slow-motion dials 6s. Offers: Almost new Muirhead slow-motion dials, 6s. Offers: Almost new Avometer, Model 8X, BC453 Q-fiver, Geloso VFO 4/102, SX28 receiver.—Box No. 2446, Short Wave Magazine, Ltd., 55 Victoria Street, London, S.W.1.

SALE: Panda Cub Transmitter, perfect working order, £30 or offers?—G3IWC, 110 Skellingthorpe

Road, Lincoln. (Tel. 23762.)

Road, Lincoln. (Tel. 23/62.)

G3LOW SALE:

C300, £50; TA12C, £5; BC454, £3; TA12B

and charts; K.W. LP filter; 70w. Modulator, speech
amplifier, as Short Wave Magazine, July 1956; RG1
240A rectifiers; new, diecast box, drilled for GGIP converter; Parmeko chokes 4H. 250 mA; 5ft. GPO rack; Z-match, 19 in. panel; 3-inch Magslip Mk. II transmitters; compass, Type P11; Hi-Stab resistors; variable capacitors, key switches, relays and valve bases; valves; 6in. proj. meters; 12 El's; motors; large transformers and chokes; many other items; s.a.e. for lists. Short Wave Magazine, bound, Vols. XII, XIII, XIV, XV (unbound to date); Bulletin, August '57 to date; Wireless World, 1955-1960; QST, '58 and '60. — G3LOW, Lower Gentilshurst Farm, Fernhurst, Haslemere, Surrey.

Farm, Fernhurst, Hastemere, Surrey.

POR SALE: one R.107 Rx, with manual, £6. One R.308 Rx, 17-5-150 mc, AM/FM, £12. One Geloso VFO in case, £6. Two 5 ft. 19 in. racks, several blank panels, £1. One mains power unit, 500v. + 500v. 250 mA, and 6-3v., etc., £6. One Eddystone 358, less valves, one coil (Top Band), 30s. —(Phone BUC. 3707.) Will deliver London area.

WANTED: all-band transmitter, TVI-proof, complete CW/Phone, 40-75 watts.—Particulars and price to: Box No. 2447, Short Wave Magazine, Ltd.,

55 Victoria Street, London, S.W.1.

FOR SALE: R.208, £4; Bendix RA10B, built-in PSU, £5. Buyer collects. REQUIRED: Bendix MN26C.—Harwood, 14 Fairway Avenue, Tilehurst, Reading, Berks.

BRT-400, with manual, Minimitter "Mercury," with LPF and modulation meter, for sale. Nearest £110 complete, or would separate. — Box No. 2448, Short Wave Magazine, Ltd., 55 Victoria Street, London, S.W.1.

GING ABROAD: AR88LF, excellent condition, £35 o.n.o.? Will deliver London area. Class-D Wavemeter, modified mains operation, £3. New Philco short-wave car radio converter, easily modified amateur bands, complete, £2 10s.—Box No. 2450, Short Wave Magazine, Ltd., 55 Victoria Street,

London, S.W.1.

SALE: NC57 Receiver, good condition, £20. S38A, needs some attention, £5.—G3KHT, 6 Kingsway
Gardens, Westville, Hucknall, Nottingham.

FOR QUICK SALE: Geloso 209, £50; Minimitter MR38, £20; AVO Signal Generator, £5; new Test Gear Circuit Analyser, £2; Geloso M55 microphone, £1; xtal microphone on stand, £1; Labgear "Topbander" (new), £20; R107, fitted S-meter, £5.—G3OJY, Pondside, Sandy Lane, Churt, Nr. Farnham,

ABGEAR TOPBANDER Tx, mint condition; LABGEAR TOPBANDER 1A, mine comments of the Command Rx, 1.5-3 mc, with PSU, phones, mike, and the comments of t key; complete 160-metre rig. £20 the lot. Buyer collects.—G3LSN, 24 Belmore Avenue, Hayes, Middx.

 \mathbf{R}^{CA} TE-149 xtal controlled wavemetre, directly calibrated (new), in transit case, manual and spares, £8 10s. AVO 8, Mk. II (new), with leads, £16. Both plus carriage. — Box No. 2449, Short Wave Magazine, Ltd., 55 Victoria Street, London, S.W.1.

OLLINS ART13 Transmitter auto tune. 200 watt. complete with modulator, crystal check and permeability tuned oscillator, £13. 60 ft. 2 in. sectional mast, no fittings or guys, £3 (carriage 10s.).—Clegg, Bracken Bank, Glen Road, Eldwick, Bingley, Yorks.

SALE: Tiger TR200/HF; first £98 secures.
Ribbon microphone, £3. RF24 Unit (untouched), 7s. 6d. Power pack, 350v. 80 mA, 6·3v., 4 amps., 30s. Old issues *QST*, 1s. 6d. *Short Wave Magazine*, 6d. Mains Transformer, 250v.-0-250v. 200 mA, 5v. 5 amps., 12-6v. 3 amps., 4v. 2 amps., 8v. 3 amps., 6·3v. 5 amps., f.1. Valves: 6AJ4, 15s.; 6AF4, 10s.; 6BL7GT (suitable for keying circuits), 15s. 7021 mc crystal, 7s. 6d. Send s.a.e. for list.—GM3AKN, 4 Woodside Drive, Penicuik, Midlothian, Scotland,

SPECIAL AMATEUR LICENCE MORSE COURSE

COMPLETELY NEW METHOD takes all the drudgery out of learning Morse. Passes secured in all cases, even after previous failures.

By using SPECIALLY prepared recordings (3 speed L.P. player required) students learn automatically and without effort, perfect Morse in half the time required by any other method. Please S.A.E. full details. Tape/Disc/Tape Service also available.

G3HSC, 45 GREEN LANE, PURLEY, SURREY

G2ACC offers you—

POPULAR CATALOGUE ITEMS

Woden. Modulation Transformers: UMO, 25 watts R.F. input, 54/6; UMI, 60 watts R.F. input, 73/6; UM2, 120 watts R.F. input, 102/-; UM3 240 watts R.F. input, 110/-. Driver Transformers: DTI, 49/6; DT2, 56/-; DT3, 48/-. Mains Transformers: RMS 10A, 44/6; RMS 11A, 44/6; PTM 13A, 81/-; PTM 16, 118/6; PTM 17, 151/6. Postage extra on orders under £3.

These are some of the items held in stock for immediate delivery. CATALOGUE No. 12. 56 pages illustrated with over 2,000 new guaranteed items by leading makers. 9d. post free (refunded on first

Southern Radio & Electrical Supplies

SO-RAD WORKS, REDLYNCH, SALISBURY, WILTS

Telephone: Downton 207

GM3BQA £ s. d. TRIPLE QUAD, 10-15-20 metres, single feed line ... 0 0 50 and 75 ohm low loss coax per yd. 18 150 ohm twin lead 9 14 Gauge Copper Wire, enamelled or hard drawn per yd. BEAM ROTATORS, 12-24 volts AC/DC ... 9 10 0 BAMBOO POLES: 6ft. 2/3 ea.; 9ft. 2/6 ea.; 13ft. 4/6 ea. MAGSLIPS (selsynns) 3in. ... per pair 3 0 0 cially imported Japanese XTAL MIC PHONES, stick type with switch and cable MICRO-2 10 0 Postage extra FORTH MOTOR CO. Dept. "M" Edinburgh Road, Cockenzie, East Lothian, Scotland

THE MONTHS **BARGAINS**

AERIAL EQUIPMENT

TWIN FEEDER. 300 ohm twin ribbon feeder similar K25, 6d. per yard. K35B Telcon (round) 1/6 per yard. Post on above feeder and cable, 1/6 any length.

COPPER WIRE, 14G, H/D, 140 fc., 17 /- : 70 ft.. 8 /6. post and packing 2/-.

Other lengths pro rata.

RIBBED GLASS 3" AERIAL
INSULATORS. 1/9 each, P. & P.

FEEDER SPREADERS. 6" Ceramic type F.S., 10d. each or 9/- doz. Postage 1/6.

CERAMIC CENTRE PIECE for dipoles, Type AT, 1/6 each. P. & P.

2 METRE BEAM, 5 element W.S. Yagi. Complete in box with I" to 24" masthead bracket. Price 49/-. P. & P. 3/6.

SUPER AERAXIAL, 70/80 ohm coax, 300 watt very low loss, 1/8 per yard. P. & P. 1/6.

FOR THE DX ENTHUSIAST MOSLEY TRAP BEAMS

Vertical 3 Band V3 ... £7 10s.
3 Band 3EL Beam TA 33 dr. £24 15s.
Also the NEW Single Band Power
Beams. Send for details.
50 ohm, 300w. ‡" coax Low loss.
Ideal for Mosley and other beams,
I/6 per yd. P. & P. I/6.



BAND CHECKER MONITOR

This new, sensitive, absorption wavemeter is fitted with a 0-500 microammeter and a 0-500 microammeter and is also a most useful phone monitor. Covers 3.5-35 mc/s, in 3 switched bands. A "MUST" AT ONLY 3 gns.

MIKE CABLE. Ist Grade, 9d. yd. or 6/- per doz. yds. 12-CORE SCREENED CABLE, 2/- vd.

10-CORE (5 PAIRS) SCREENED CABLE, 1/8 yd. All wires. P. & P. 1/6.

TOUGH POLYTHENE LINE. Type MLI (100 ibs.) 2d. per yard, or 12/6 for 100 yards. Type ML2 (220 ibs.) 4d. per yard, or 25/- per 100 yards, post free.

ABSORPTION WAVEMETERS. ABSORPTION WAVEMETERS.
3.00 to 35.00 Mc/s. in 3 Switched
Bands. 3.5, 7, 14, 21 and 28 Mc/s.
Ham Bands marked on scale. Complete with indicator bulb. A MUST
for any Ham Shack. ONLY 22/6
EACH. Post free.

VARIABLE CONDENSERS. All brass with ceramic end plates and ball race bearings. 50pf, 5/9, 100-6/6, 160, 7/6, 240, 8/6 and 300pf, 9/6. Extension for ganging, P. & P. 1/-.

RACK MOUNTING PANELS:
19" x 5½", 7", 8½", or 10½", black crackle finish, 5/9, 6/6, 7/6, 9/respectively. P. & P. 2/-.


NATIONAL HRO CRYSTAL FILTER UNITS. 455 kc/s with Crystal, Sel. and Phasing Controls. New, boxed, only 19/6, P. & P. 1/6.

HEADPHONES DHR5B pensitive) 2000 ohms. 18/6, P. & P. 1/6. DLRI (low resistance) 7/6 P. & P. 1/6. B.I. 8 mFd. 1200 v. D.C. wkg. Capacitors, 12/6 each, P. & P. 2/-.

No. C.O.D. on orders under £1.
Please print name and address.

CHAS. H. YOUNG LT

Dept. 'S,' 110 Dale End, Birmingham. CENTRAL 1635



G8VB presents his latest 1961 Model

OLYMPIC' T100

Table-top Transmitter de luxe

120W, C.W. 100W, Phone. 160-10M. P/P 807s in Mod. TT21 in P.A. Three Power Supplies, 3 Meters. Woden UM2 Mod. Pi Output. Tran. 180 deg. VFO Bandspread all Max. BCl and TVI pre-Bands. cautions incorp.

Complete at £80

Special Conditions to Radio Clubs



Free " Z-match" Coupler with all T 100 orders up to end April

Send 3d. Stamp for details of this Superb TX and for news of Latest 200W DSB triple-deck Console TX Full 100W on AM, 200W on Sideband. H.P. Terms on all Models.

SOUTHERN RADIOCRAFT (TX) LTD 136 River Way, Christchurch, Hants.

INTRODUCING TO YOU THE WORLD-FAMOUS

Easy-to-build kit-sets of highest quality at lower cost



AMATEUR TRANSMITTER. Model DX-100U. Covers all amateur bands from 160-10 metres. Self-contained including power supply, modulator and V.F.O. ... £81 10 0 "HAM" TRANSMITTER. Model DX-40U. Compact and self-contained. From 80-10 m. Power input 75 w. CW., 60 w. peak, C.C. phone. Output 40 w. to aerial. Provision for £32 10 0 VAR. FREQ. OSCILLATOR VF-IU. From 160-10 m. Ideal for our DX-40U and similar transmitters. GRID DIP METER. Model GD-IU. Continuous coverage 1.8 to 250 Mc/s. Self-contained. 5 plug-in coils supplied ... £10 9 6 TRANSISTORISED GD. METER £10 8 6 R.F. SIGNAL GENERATOR. Model RF-IU. Provides extended frequency coverage in 6 bands from 100 Kc/s. to 100 Mc/s. and up to 200 Mc/s. on calibrated harmonics. Up to £11 18 0 100 mV output on all bands RES.-CAP. BRIDGE. Model C-3U. Measures capacity 10 pF to 1,000 μ F., resistance 100 Ω to 5 M Ω and power factor. 5-450 v. test voltages. With safety switch £8 6 6 AUDIO SIGNAL GENERATOR. Model AG-9U. 10 c/s to 100 kc/s, switch selected. Distortion less than 0.1%. 10 v. sine wave output metered in volts and dB's. £19 19 6 VALVE VOLTMETER. Model Measures volts to 1,500 (D.C. and RMS) and 4,000 pk. to pk. Res. 0.1 Ω to 1,000 M Ω. D.C. input imped. II M α. Complete with test prods, leads and standardising battery ... £13 0 0 R.F. PROBE. Model 309-CU. Extends the frequency range of our V-7A to 100 Mc/s, and enables useful voltage indication to be obtained up to 300 Mc/s. 5 in. OSCILLOSCOPE. Model O-12U. Has wide-band amplifiers, essential for TV servicing, F.M. alignment, etc. Vertical freq. response 3 c/s to over 5 Mc/s. without extra switching. T/B covers 10 c/s to 500 kc/s in 5 ranges ... £36 10 0 SWITCH ELECTRONIC S-3U (Oscilloscope Trace Doubler). Enables a single beam oscilloscope to give simultaneous traces of two separate and independent signals. Switching rates approx. 150, 500, 1,500, 5,000 and 15,000 c/s. ... £10 15 6 CAPACITANCE METER CM-IU. Direct-reading $4\frac{1}{2}$ in. scale. Full-scale ranges, $0\text{-}100\mu\mu\text{F}$, $0\text{-}1,000\mu\mu\text{F}$, $0\text{-}0.01\mu\text{F}$ and $0\text{-}0.1\mu\text{F}$... £14 15 0 AUDIO WATTMETER. Model AW-IU. Up to 25 w. continuous,

S-33

UXR-1

UXR-1

S-88

FM TUNER

VF-1U

DX-40U

THE "MOHICAN" GENERAL COVERAGE RECEIVER, MODEL GC-IU. In the forefront of design with 4 piezo-electric transfilters, variable tuned B.F.O. and Zener diode stabiliser. An excellent fully transistorised mobile or fixed station receiver for both Amateurs and Short-wave listeners. Other features include printed circuit boards, telescopic whip antenna, tuning meter, and large slide-rule dial approximately 70 inches.

£38 15 0 HI-FI F.M. TUNER. Tuning range 88-108 Mc/s. For your convenience this is available in two units sold separately as follows: Tuner Unit (FMT-4U) with 10.7 Mc/s I.F. output (£3/2/inc. P.T.). I.F. Amp. (FMA-4U) complete with cabinet and valves (£11/11/0). Total £14 13 0 TAPE RECORDING/PLAYBACK AMPLI-FIER. Thermometer type recording indicators, press-button speed compensation and input selection. Printed Circuit Board. Mono. Model TA-IM, £18 2 6. Stereo Model TA-IS £23 6 0 HI-FI I6W STEREO AMPLIFIER. Model S-88, 10 mV. basic sensitivity (2 mV. available, 7/6 extra). Ganged controls. Stero/Monaural gram., radio and tape recorder inputs. Push-button selection. Two-tone grey metal cab. £26 12 6
6-W STEREO AMPLIFIER. Model S-33. 0.3% distortion at 2.5 w/chnl. Inputs for Radio (or Tape) and Gram., Stereo or Monaural.

#12 8 6 HI-FI SPEAKER SYSTEM. Model SSU-1. Ducted-port bass reflex cabinet "in the white." Twin speakers. With legs (£11/16/6) £10 15 6 HI-FI EQUIPMENT CABINETS. Range now available to suit all needs.

"COTSWOLD" HI-FI SPEAKER SYSTEM
KIT. Acoustically designed enclosure "in the
white "26 in. x 23 in. x 15½ in., housing a
12 in. bass speaker with 2 in. speech coil,
elliptical middle speaker and pressure unit
to cover the full frequency range of 3020,000 c/s. Complete with speakers, crossover unit, level control, etc. £21 19 0

SHORT WAVE TRANSISTOR
PORTABLE. Model RSW-1. Four bands (2)

Short, Trawler and Medium). £21 18 6

DUAL-WAYE TRANSISTOR PORTABLE. Model UXR-I. Medium and Long
£14 18 6

2½" PORTABLE SERVICE 'SCOPE, OS-I. A compact, portable oscilloscope ideal for servicing and general laboratory work. Overall size 5" x 8" x 14½" long, weight 10½ lbs. Y amplifier sensitivity 10 mV/cm, bandwidth 10 c/s, 2.5 Mc/s. Time base 15 c/s—150 Kc/s. Uses printed circuit board & 2½" c.r.t. £19 10 0

All prices include free delivery U.K. Deferred terms available on orders over £10

THE "GLOUCESTER"
EQUIPMENT CABINET

DX-100U

Please	send	me	FREE	CATALOGUE	(Yes/No)		
Full details of model(s)							

NAME (BLOCK CAPITALS)
ADDRESS

50 w. intermittent ... £14 14 0

DAYSTROM LIMITED

DEPT. SW5, GLOUCESTER, ENGLAND

A member of the Daystrom Group, manufacturers of the

WORLD'S LARGEST-SELLING ELECTRONIC KITS

Printed by The Courier Printing Co. Ltd., Tunbridge Wells, for the Proprietors and Publishers, The Short Wave Magazine, Ltd., 55 Victoria Street, London, S.W.1. The Short Wave Magazine is obtainable abroad through the following: Continental Publishers & Distributors, Ltd., William Dawson & Son, Ltd.; AUSTRALIA AND NEW ZEALAND—Gordon & Gotch, Ltd.; AMERICA—International News Company, 131 Varick Street, NEW YORK. Registered for transmission to Canada by Magazine Post. May 1961.