


VOL. XII

OCTOBER, 1954

NUMBER 8



H. WHITAKER G3SJ

10 YORKSHIRE STREET, BURNLEY Phone 4924

Manufacturers of precision quartz crystals, in a wide variety of bases covering all Amateur, shipping and light craft, and commercial frequencies. All are made to extremely fine tolerances, and have an activity pass figure as good or better than Government standard for the frequency. In addition we can undertake calibration of your own crystals and supply certificate at nominal cost. Regrind service: Your own crystals can be reground to new frequencies at an average cost of 7/6, depending on tolerance, or can be taken in part exchange on new crystals. In addition your old crystals can be plated to lower the frequency 10 to 20 kc. depending on frequency. Early delivery can be given of all types, regrind service 7 days approx. Commercial users and others: We are prepared to quote for all types of cuts to your own specified temperature range. Overtone crystals a speciality.

This month's bargains

MORSEKEY: Air Ministry type D. Ref. No. 10A/773. The Elite of Service Keys. A really fine instrument capable of exceptionally high speeds. Completely enclosed in bakelite case size $7 \times 3\frac{1}{2} \times 2\frac{1}{2}$ ". Iridium silver contacts, cushioned, given away at 8/6 each post free.

STATION LOG BOOKS: 300 pages on quality cream laid paper, stout heavy cover, sample leaves on request. post free 18/-.

VALVEHOLDERS: 807 ceramic to clear 9/per dozen. 1625 type (7-pin American) ceramic
10/- per doz. All brand new boxed.

OF DESPAIR ABOUT TVI

New regulations permit the Amateur to transmit during T/V hours if he conforms with certain reasonable requirements.

A CLEAN SIGNAL IS ABSOLUTELY ESSENTIAL

The following L2 bgear components are of incalculable help to the problem :—

E.5023/B .. Pi-Network turret.

E.5025 ... Harmonitrap.

E.5026 . New Wide Band Multiplier.

E.5028 ... High Pass Filter.

E.5029 ... Standing Wave Ratio Meter.

E.5031 .. Low Pass Filter (For VHF TVI).

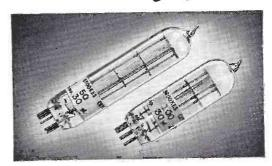
E.5032 . Parallel Feed R.F. Choke.

Labgear (Cambridge) Ltd.

WILLOW PLACE, CAMBRIDGE, ENGLAND

Telegrams: "Labgear, Cambridge." Telephone: 2494-5

BROOKES Crystals



mean DEPENDABLE frequency control

• Illustrated above are Left: Type G2 Crystal Unit Frequency 50 kc/s. Right: Type G1 Crystal Unit Frequency 100 kc/s. ALL Brookes Crystals are made to exacting standards and close tolerances. They are available with a variety of bases and in a wide range of frequencies. There is a Brookes Crystal to suit your purpose—let us have your enquiry now.



Brookes Crystals Ltd., Suppliers to Ministry of Supply, Home Office, BBC, etc. EARLSWOOD ST., GREENWICH, S.E.10

Telephone: GREenwich 1828. Grams: Xtals Green London. Cables: Xtals London



MAINS MODEL 100-130V. and 200--260V. A.C. 50-60 c/s. ... 630
or BATTERY MODEL 430

Sole Proprietors and Manufacturers: -

USE EDDYSTONE

TRANSMITTING CONDENSERS



No. 835

This is only a small selection from over 30 types of condensers fully detailed in the Eddystone Component Catalogue (I/post free).

and ensure High Efficiency!

SERIES 831/837 have double ceramic end plates, 2½ins. square and soldered brass vanes, silver plated.

	Cat. No.	Capacity	Spacing	Volts	Price
SINGLE SECTION .	835 836	230 μμF max. 100 μμF max.	.040"	1,250 2,500	£1 15 0 £1 10 0
SPLIT-STATOR .	831 832 833	25 x 25 μμF max. 50 x 50 μμF max. 100 x 100 μμF max.	.080" .080" .080"	2,500 per sect. 2,500 per sect. 2,500 per sect.	£1 9 0 £1 15 0 £2 12 6
DIFFERENTIAL .	834	100 x 100 μμF max.	.080″	2,500 per sect.	£2 [1 6
BUTTERFLY	837	55 x 55 μμF max.	.080"	2,500 per sect.	£2 0 0

SERIES 815/818 have single ceramic end plate. 2ins. square.

	Cat. No.	Capacity	Spacing	Volts	Price
SINGLE SECTION	815 816 817	60 μμF max. 175 μμF max. 250 μμF max.	.048" .024" .024"	1,600 1,200 1,200	16 0 17 6 £1 0 0
BUTTERFLY	818	34 x 34 μμF max.	048"	1,600	£1 4 0

TO ALL USERS OF THE GOOD OLD '640'
IMPORTANT NEWS!

Since a high-power German station commenced broadcasting on 1602 Kc/s, some folks complain of a breakthrough into the 1600 Kc/s 1.F. of the Eddystone '640.' Here is the answer, a tunable Filter Unit for series aerial connection. Also suitable for any other RX using 1600 Kc/s I.F. Eddystone No. 789, 1600 Kc/s FILTER UNIT, Price 7/6. All the new range of Eddystone communications receivers and components are available from the main London stockists.



4 SOHO STREET, OXFORD STREET, LONDON, W.I.

Telephone: GERrard 2089 Shop hours: Weekdays 9 a.m.-5.30. Sats. 9 a.m.-1 p.m.

accessos.

~~~~~~

**Faultless reception** 

DEPENDS UPON FAULTLESS JOINTS SOLDERED WITH—ERSIN MULTICORE

One faulty connection in your equipment may well ruin reception. Safeguard the efficiency of your set with ERSIN MULTICORE, the only solder containing 5 cores of extra-active, non-corrosive Ersin Flux. It prevents oxidation, cleans surface oxides and eliminates 'dry' or H.R. joints. Trouble-free to use, ERSIN MULTICORE helps to keep equipment trouble-free too.





HANDYMAN'S CARTON 6d. SUFFICIENT FOR 200 AVERAGE JOINTS

| Catalogue<br>Ref. No. | Alloy<br>Tin/Lead | S.W.G. | Approx.<br>length per carton |
|-----------------------|-------------------|--------|------------------------------|
| C 16014               | 60/40             | 14     | 21 feet                      |
| C 16018               | 60/40             | 18     | 55 feet                      |
| C 14013               | 40/60             | 13     | 19 feet                      |
| C 1:014               | 40 60             | 16     | 38 'eet                      |

SIZE ONE CARTONS 51- (SUBJECT)
specifications for radio enthusiasis (Illust.)

MULTICORE SOLDERS LTD., MULTICORE WORKS, HEMEL HEMPSTEAD, HERTS · BOXMOOR 3636

Greatest Tuning Range and Best Sensitivity of Any Commercial Receiver!



**RANGES:** 50-430 kc

480 kc-35 mc
50 mc-54 mc

SENSITIVITY: 1 mv or better at 6 db signal-to-noise ratio.

SELECTIVITY: Utilizes dual conversion and 12 permeability-tuned IFcircuits for the highest skirt selectivity ever achieved. Selectivity variable from 8 kc overall to approx. 1200 cps at 40 db.



FOB Factory, less Speaker. Includes 4 coils covering 1.7 to 30 mc with bandspread operation on the amateur 80, 40, 20, and 10-11 meter bands. Additional coils, speaker, rackmounting for speaker and coil-storage, and other accessories are available at extra cost.

The HRO-Sixty is the finest general communication receiver money can buy. National HRO receivers have long been used by Government Services, Commercial Operators, and Amateurs throughout the world, where the utmost in performance and reliability is required. Complete specifications will be forwarded upon request.

NATIONAL NC-98 is a popular-priced receiver with a range of 550 kc to 40 mc, and many advanced features. U. S. List Price, \$149.95



NATIONAL offers models at various price levels, down to \$49.95 U.S.List. Every National receiver is outstanding in its class. Complete catalog will be forwarded upon request.

Ad. Auriema, Inc. Exclusive Export Representative 89 BROAD ST., NEW YORK 4, N. Y. • Distributors' Inquiries Invited

# 

# MODEL '840' AC/DC COMMUNICATIONS RECEIVER



Model "840", illustrated above, possesses full Communication facilities and operates from either A.C. or D.C. mains 100/110 and 220/250 volts.

- Seven valve superheterodyne with R.F. stage.
  - Frequency coverage 30 Mc/s. to 480 kc/s.
- Gear driven tuning with 140/1 reduction.
- Mechanical bandspread. Accurate resetting.
- B.F.O. and noise limiter.
- Internal loud-speaker. Headphones jack.
- Robust diecast construction. Rustproofed steel case.
- Suitable for tropical service.
- Weight 30 lbs. Size  $16\frac{3}{4}$  ×  $10\frac{1}{2}$  ×  $8\frac{3}{4}$  high.

List Price (in U.K.) £45

PLEASE WRITE FOR FULL SPECIFICATION TO THE MANUFACTURERS:

STRATTON & CO. LTD., EDDYSTONE WORKS, BIRMINGHAM, 31

# WANTED ... AT ONCE!

# EQUIPMENT AS LISTED BELOW

Send us details now

#### We can pay more for your equipment

WE ARE NOT AGENTS

Send for list of our special requirements

We also require manuals for American Test Equipment

Tell us what you have

#### BRITISH TEST GEAR

Marconi, Muirhead, Salford, Sullivan, R.G.D., Furzehill, etc. Bridges, Audio Oscillators, Wattmeters, Signal Generators type, TF144G, TF390F, TF390G, 30, 31, 53, 54, 56, 57, 101, etc.

#### U.S.A. TEST GEAR

General Radio, Measurements Corporation Boonton, Dumont, R.C.A., Ferris, etc. Test sets type TS3, TS12, TS13, TS33, TS35, TS56, TS69, TS148, TS174, TS175, TSX-4SE, BC221, 605B, etc.

#### EQUIPMENT URGENTLY REQUIRED

Frequency Meters type BC221. Receiver type R89/ARN.5. Ferris Noisemeters type 32A. Receivers type AR.88D. Klystrons and valves type CV.273. 2K.25, RL.18 and 813.

# ELM ELECTRIC CO. 175 UXBRIDGE ROAD, LONDON, W.7



Please apply to the following address for our latest publication.

SALFORD ELECTRICAL INSTRUMENTS LTD PEEL WORKS • SILK STREET • SALFORD 3 • LANCS A Subsidiary of the General electric co. Ltd. of england



These G.E.C. television tubes combine all the requirements for perfect viewing. ALUMINISED SCREENS for brighter and more contrasty pictures with long life and freedom from screen burn. GREY FILTER GLASS faceplates with high light transmission efficiency permitting viewing under normal lighting conditions without loss of contrast and without need of separate viewing filters.

|          | BRIEF  | DATA     |       |
|----------|--------|----------|-------|
| 720      | IA     | 740      | 1A    |
| Vh       | 6.3V   | Vh       | 6.3V  |
| Ih       | 0.3A   | Ih       | 0.3Y  |
| Va (min) | 10.8kV | Va (min) | 11kV  |
| Va (max) | 14.0kV | Va (max) | 16k V |

Both tubes are provided with an external graphite coating, and have a scanning angle of  $70^{\circ}$ .

The heaters are suitable for both series or parallel operation.

For further information write to the Osram Valve and Electronics Dept.,
THE GENERAL ELECTRIC CO. LTD., MAGNET HOUSE, KINGSWAY, LONDON, W.C.2

#### INDEX TO ADVERTISERS

|                     |        |          |              | PAGE             |
|---------------------|--------|----------|--------------|------------------|
| Adcola              |        | (0)      | 4            | 472              |
| Altham Radi         | 0      |          |              | 471              |
| Anglin, J. T.       |        | 400      | a ***        | 472              |
| Automatic C         | oil    |          | c1.          | 417              |
| Ad. Auriema         |        |          | 55           | 419              |
| Brooks Cryst        | als, l | Ltd.     | cov          | er ii.           |
| Brown, S. G.        |        |          |              |                  |
| Candler Syste       |        |          |              | 469              |
| Clydesdale Su       | pply   |          |              | 464              |
| Clyne Radio         | 3"     | 9.57     |              | 468              |
| Elm Electric        |        |          | 5 A.g.       | 420              |
| E.M.I. Institu      | utes   | 4        | 8 64         | 467              |
| Foyle               |        | ·        | ,            | 470              |
| Frith Radioc        |        |          |              | 472              |
| G.E.C               | ~      |          |              | 422              |
| Harris, P.          |        | 375      |              | 470              |
| Henley's            | ***    | <i>i</i> |              | 465              |
| Henry's             |        |          |              | ver iv           |
| Home Radio          |        | 4 8%     |              |                  |
| Labgear             |        | 3 . ,    |              | ver ii           |
| Lyons Radio         |        | ***      |              | 466              |
| Miller's Rad        | io     | 444      | - 3- 4- a-   | 472              |
|                     |        |          |              | 418              |
| Multicore<br>Proops |        |          |              | 467              |
| Rollet, H.          | 4 9 4  | ***      |              | 472              |
| Salford             |        |          |              | 421              |
| S.W.M. Public       |        |          | t. <i>co</i> | ver iii          |
| Small Advert        | isem   | ents     | 46           | 8-472            |
| Smith. H. L.        |        |          |              | 467              |
| Southern Rac        |        |          |              | 464              |
| Stratton & C        | o I    | Ltd.     | 420 8        | <b>&amp; 467</b> |
| Universal Bo        | ok C   | Co.      |              | 466<br>464       |
| Universal Ele       | ectro  | nics     |              | 464              |
| Venner's            | "H" 8  | 200      |              | 424              |
| Watts               |        | ***      |              | 470              |
| Webb's Radi         | o      | epa ef   |              | 418              |
| Whittaker           |        | 4.000    | co           | ver ii           |
| Whittaker<br>Woden  |        | to* *    |              |                  |
| Woolley's Ra        | idio   |          | 100          | 466              |
| World Radio         | Han    | dbook    |              | 466              |
| Young               | 274.1  | 0.00     | 4.1          | 424              |

# SHORT WAVE MAGAZINE

VOL. XII OCTOBER 1954 No. 134 CONTENTS Page Editorial 425 Safe Top Bander, by N. P. Spooner (G2NS) ... 426 The Folded Ground Plane, by J. C. Belcher (G3FCS) 432 Automatic Change-Over System, by P. J. Powell (G3EFI)... 434 DX Commentary, by L. H. Thomas, M.B.E. (G6QB) 436 442 Transistor Topics ... Beam Design for VHF, by G4MW 446 451 VHF Bands, by A. J. Devon ... VHF Weather Report, by A. H. Hooper (G3EGB) ... 457 New QTH's 460 461 The Month with the Clubs - From Reports

Managing Editor: AUSTIN FORSYTH, O.B.E. (G6FO)

Advertisement Manager: P. H. FALKNER

Assistant Editor: L. H. THOMAS, M.B.E. (G6QB)

Published the Friday following the first Wednesday each month at 55 Victoria Street, London, S.W.1. Telephone: Abbey 5341/2

Annual Subscription: Home and Overseas 24s. post paid.

Copyright Reserved throughout the World.

#### **AUTHORS' MSS**

Articles submitted for Editorial consideration must be typed double-spaced with wide margins on one side only of quarto or foolscap sheets, with diagrams shown separately. Photographs should be clearly identified on the back. Payment is made for all material used, and it is a condition of acceptance that full copyright passes to the Short Wave Magazine Ltd. on publication.



### The LIGHTEST and smallest re-chargeable accumulator

Full details of this amazing accumulator will be sent FREE. Ask for Brochure SW/A.

## VENNER ACCUMULATORS LTD KINGSTON BY-PASS · NEW MALDEN · SURREY Tel, MALden 2442

Associated Companies: VENNER LIMITED

VENNER ELECTRONICS LIMITED



### G2AK

### THIS MONTH'S BARGAINS

### G2AK

### Aids for Aerial Efficiency

COPPER WIRE. 14G. H/D. 140 feet 15/-, 70ft. 7/6. Post and Packing 2/-. Other lengths

TWIN FEEDER. Special offer, 300 ohm flat twin, 150 watt rating. (Minimum 20 yards), 6d. yard, post free. Similar K25. K35B tubular 300 ohm 1/6 yard.

V.H.F. FANS THE BUY OF THE YEAR. Air spaced 150 ohm. Coaxial Cable, 20 yard coils, £1 each (Normal price 3/11 per ft.). VERY LIMITED QUANTITY.

STANDARD \( \frac{1}{2} \) 70 ohm coax 9d. yard or in 25 yards or over 6d. yard. P. and P. 1/6.

GLASS INSULATORS 3" long 1/6, 8" long 3/-.

METERS. 0-9A Hot Wire. 2" Flush 0-4A Thermo, 20/0/20 amps, 5/-. 0-350 mA Thermo, 7/6, 0-100, mA and 0-10 mA 2½" Flush, 12/6 each. 0-5 mA square 2". Flush, 10/-, 0-1 mA 2" square. 20/-. 2" square 0-10A D.C., 7/6. 0-50 mA 7/6 each. 0-5A Thermo 2" round Flush, 7/6.

RACK MOUNTING PANELS. Black crackle finish, 19" x 5½", 7", 8½" or 10½" at 5/9, 6/6, 7/6, 9/- respectively. Postage and packing 1/6.

POCKET VOLTMETERS. Dual range. 0-15 and 0-250v. 345. O.P.V. MC. worth 50/-, our price 17/6, post free.

PANL. HOME CRACKLE FINISH. Brown, black or green, 3/- per tin, packing and postage

PHILIPS CONCENTRIC AIR TRIMMERS. 8pf max 9d, each or 6/- doz. 30pf max 1/each or 10/- doz.

GERMANIUM DIODES, 2/-, or 6 for 9/-. STREAMLINED BUG KEYS by famous manufacturer. Listed over £4. OUR PRICE 45/- only.

HEADPHONES. Low resistance type CLR No. 3 9/6, DLR No. 2 13/6, high resistance CHR Mark 2 17/6 and the most sensitive of all DHR No. 5B 18/6 per pair. P. and P. I/per pair.

HIGH NOTE BUZZERS for practice, 5/-. Straight Keys, brand new, all metal, crackle finish, 5/-. Small round Buzzers, 2/-.

FISK SOLARISCOPES. Complete with charts. Give World time, light and dark paths, invaluable to the DX Man. List 21/-. Our Price 7/6, Post free.

AR88 SPARES. Cabinets complete with side channels and base, £4|15|-, p. and p. 7/6. Complete valve kit (14), £5/10|-. RCA matching speaker, £3/5|-. Panel escutchions, 22/6. "D" I.F.S. 12/6. Spare coils for some ranges only, 7/6 each. Output transformers to Government specification, 37/6.

SHADED POLE MOTORS. For Tape Recorders or Gram. Units, with voltage tapping plate 200/250 volts. 3-hole fixing. Our price 12/6 each or 21/- pair. Post and packing on either, 1/6.

SPECIAL VALVE OFFER. 1.4v. Midgets B7G base. IS4, IS5, IT4, IR5, 3V4, 3S4 all at 7/6 each or four for 27/6.

SPECIAL VALVE
OFFER. 8012. 12/6
each. 61.6G, 10/6,
813, 70/-, 829, 60/-,
866a, 17/6 each or
30/- a pair. 807 10/each or 17/6 a pair.
931A, 45/-. 832, 25/-.

### THIS MONTH'S SPECIAL

MULTI METER, BASIC UNIT. 400 micro amp F.S.D. Scaled, 8 ranges AC/DC volts, HI and LO ohms, complete with rectifier. Made by Triplett U.S.A. Size  $5\frac{\pi}{5} \times 2\frac{\pi}{4}$ 

ONLY 32/6 post free.



# CHAS. H. YOUNG, G2AK

MAIL ORDERS TO: Dept. 'S' Please Print Your Name and Address.

102 Holloway Head, Birmingham MIDLAND 3254

ALL CALLERS TO :- 110 Dale End, Birmingham.

CENTRAL 1635

#### EDITORIAL

#### Reversion

It is an interesting fact that though our licences are now issued as for communication purposes — rather than experimental, as they used to be — there is more purely experimental work going on in Amateur Radio circles than ever before. This is not only because we now have a far greater number of licensed stations, but also because of the widening scope for amateur experiment in the radio field.

Much of this "amateur effort" is, of course, not amateur at all in the strict sense, but semi-professional. It is true to say that some very large proportion — probably not less than one third — of licensed amateurs are dependent upon the radio industry for a living. Many are in positions of great responsibility as radio engineers or executives, and thereby are fortunate in having at their disposal resources (in terms of equipment, or design and constructional facilities) far beyond those of the average "non-professional amateur." There is nothing whatever to be said against this; indeed, it is a very good thing, if only for the reason that it helps to keep up standards and also contributes materially to progress.

Then there are also those amateurs who, not professionally engaged in radio at all, are leaders in other fields of industry and commerce. Theirs, too, is very often purely an experimental interest.

These remarks are inspired by the (somewhat surprising) results of a survey of the professional interests of a group of 24 readers of SHORT WAVE MAGAZINE, selected at random: Eight were in senior positions in the radio industry, either in research organisations or as directors or managers of nationally-known concerns; one was a director of a firm of knit-wear specialists doing a world-wide business; another was sales director of an equally famous perfumery establishment; two others, both personalities well in the public eye, were professional entertainers, one on stage and screen, and the other on the speedway; three were radio dealers; and the remaining nine were the sort of people one would expect to find at any radio club meeting.

It does not necessarily follow that a random selection made in this way is truly representative of all. But the interesting thing is that not one of these 24 licensed amateurs is either a double-813 tycoon or in the category of well-known DX operator. However, they all have one pursuit in common - in every case they said their main interest in radio is experimental.

Austin Forth

# Safe Top Bander

CW/PHONE TRANSMITTER
PROOFED AGAINST BCI
AND TVI

#### N. P. SPOONER (G2NS)

As many operators will know, even relatively low-powered equipment on the 1-8 m.c. band can cause TVI. Apart from this is the fact that on the 160-metre band there is often BCI trouble in a district where there may be broadcast receivers of the simpler designs having no RF stage, but only the frequency changer as the first stage. The transmitter described and illustrated here has been found to give trouble-free operation on the Top Band; it incorporates a simple NBFM unit for phone working.—

Editor.

THE fact that the 1.8 mc band is not far removed from medium-wave broadcasting often serves as a warning and prepares one for possible BCI complaints. At the same time the separation can also foster a sense of false security; the band is so far removed from vision and sound frequencies that surely TVI cannot arise. In order to prove that, contrary to popular opinion and in the absence of certain precautions, a 1.8 mc transmitter will cause as much trouble in a fringe-area as any other unsuppressed gear, a local Top Band enthusiast was recently tempted by the writer to come on the air during TV hours.

His equipment was an excellent example of really first-class pre-war workmanship and technique, but as business and domestic ties had always confined its operation to Sunday mornings this Peter Pan of rigs never knew the necessity of growing up with the times. Its one brief command performance during TV hours, however, produced an immediate and startling effect not only upon its owner's peace of mind but also upon the screen of the nearest viewer. some 150 feet distant, who almost became airborne in his armchair as the modulated carrier suddenly crashed through the intervening bricks and mortar. The devastation left no one in doubt that future construction would have to be along modern harmonic-free lines, and that even if some of the cost and labour went into "refinements" too much attenuation would be better than too little. A description of the prototype tentatively produced as the writer's contribution towards the problem

is the subject of the present article, and while a 6L6-807 combination for Buffer and PA is the worst possible choice it was incorporated to satisfy popular clamour and easy junk-box replacement.

#### Switching

Any type of favoured VFO may, of course. be wired into circuit, that actually in use being a Top Band version made by "Panda" of their remarkably stable EF50 Clapp oscillator, testreported in the July, 1953, issue of Short Wave Whatever the choice, the send-Magazine. receive switch in the "Net" position should allow HT to be applied to the oscillator quite independently of any other stages. signal has been tuned in on the receiver the VFO alone may thus be switched on and its tuning dial rotated until the oscillator is heard a few kc away from the received signal. The VFO is then switched off by returning to the "Reve" position; when the distant station signs over the other stages of the transmitter are ready to follow the oscillator in calling up if the switch is moved to "Xmit" and the toggle seen immediately above it in the frontpanel photograph is also resting in the "Xmit" position.

In the alternative "Tune" position the VFO and Buffer are both on, the PA is driven, but

# COAST STATION FREQUENCIES 1800-2000 Kc

1827 Folkestone GUR, Wick GKR

1834 Niton GNI

1841 Cullercoats GCC, Lands End GLD

1848 North Foreland GNF, Oban GNE

1855 Burnham GRL, Newhaven GUV, Stonehaven GND

1869 Humber GKZ

1883 Portpatrick GPK

1911 Lands End GLD, Niton GNI, Seaforth GLV

1925 Lands End GLD. Niton GNI, Seaforth GLV

1953 British Ships

1960 French Ships

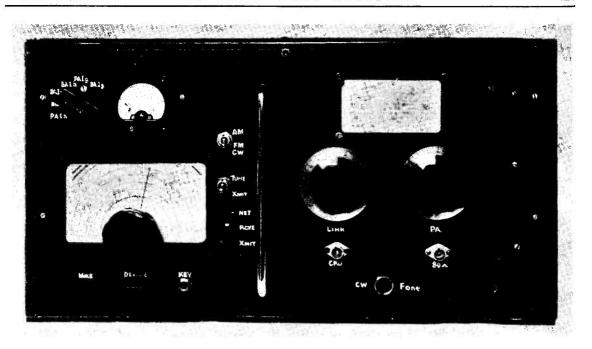
1974 Dutch Ships

1981 British Ships

1988 Danish Ships

1995 Dutch Ships

Note: Certain foreign Coast Stations work on spot frequencies between 1800 and 1827 kc, and there are coastal shipping frequencies above 2000 kc.



Panel appearance of the 160-metre CW/Phone transmitter described by G2NS. The VFO is on the left, and the dials on the right are for C14, C15 in the circuit, Fig. 1. Phone working can be either by plate-screen modulating the 807 PA, or by NBFM on the grid of the VFO.

it has no HT on its anode. This permits stageby-stage testing when desired and also the setting up of the NBFM system, which only requires the VFO to be running for the modulated effect to be monitored in the station on a superhet receiver.

Readers will notice a slight difference between the theoretical circuit and the front-panel markings in regard to the old Igranic BC switch used for Send-Receive which in the central "Reve" position has all its prong contacts When pressed down to "Xmit" the open. upper contacts close the transmitter pack centre-tap (and that of the modulator pack when in use) to suppily HT to the VFO, Buffer and PA stages (and modulator). When pressed up to "Net" the lower contacts close the centre-tap and supply HT to the VFO alone, while simultaneously removing HT from the Buffer and PA and opening the modulator pack centre-tap. The uppermost toggle in the photograph, marked "AM-FM, CW" diverts HT to the 807 plate and screen via the secondary winding of the amplitude modulation transformer, or alternatively it switches for NBFM or CW. While it was found that a 20,000 ohms PA screen voltage-dropping resistor and a .001 µF condenser secured plate-and-screen modulation depth reports of 90% they also allowed an additional, and unwanted, rise on

the screen of 160 volts with the CW key up. When these rises were limited to a comfortable 60 volts by the use of a screen voltage-dropping network consisting of a 6,800 and a 25,000 ohms resistor much of the audio then naturally escaped to ground and reports became "now only about forty per cent. modulation." to satisfy both modes another toggle switch marked "CW, FONE" was placed centrally below the two coax sockets of the front-panel to take HT to the 807 plate and screen either via the network for CW, or via the dropper and condenser for amplitude modulation. For NBFM, of course, everything is switched as for CW. For AM any desired type of modulator may be used, the circuit of that actually described being shown in Fig. 3.

#### Modulating

In the writer's opinion, little is ever gained by controversial comparisons between AM and FM—one might as well list the failings of AM when compared to single side-band suppressed carrier working. Both AM and FM play their own definite roles in varying circumstances, and although FM lacks ability to cut through heavy interference, quickly loses its intelligibility during selective fading, causes trouble if the deviation is excessive, and is always very weak in side-band power, it can nevertheless provide

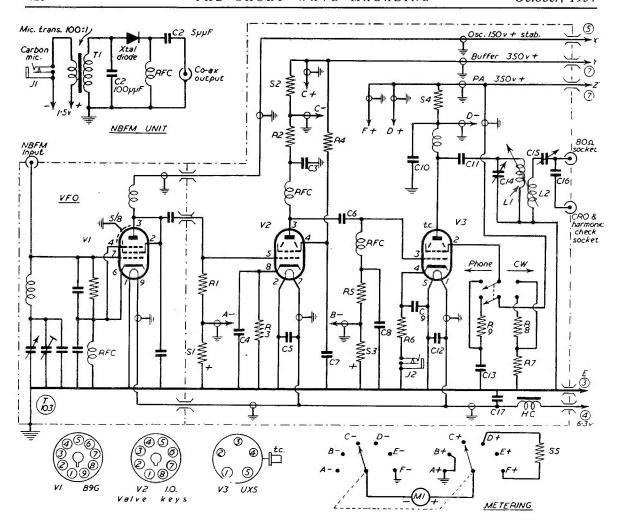


Fig. 1. Circuit of the VFO-NBFM-RF section of the BCI/TVI-proofed 160-metre transmitter designed and described by G2NS in this article. The VFO (round VI) is in this case a commercial unit, but any other type of home-constructed drive oscillator could be used; it should be in a screening box of its own. NBFM is applied to the grid of this stage, by the unit shown inset top left. The buffer-PA is 6L6-807, the popular combination, and HC is a heater choke. See table of values for full circuit details.

considerable relief, if not always a cure, in many cases of BCI. During TV hours it often allows the unrestricted use of telephony if a very slight amount of interference to vision still persists after normal harmonic suppression to the transmitter has been carried out. When vision is clear but interference to the sound channel is still evident, FM will often put this right also. In other words, although under normal conditions AM is superior to FM, the latter has distinct advantages during TV hours, in cases of BCI, and for any confirmed brasspounder who, when badgered by local crosstown rag-chewers to "be a sport and join the net," actually accepts the invitation. To these half-hearted participators who want no expense

and the minimum of extra gear the valve-less. and pack-less NBFM unit now introduced here should appeal greatly as being the most amazingly simple collection of humble components. it is possible to conceive for such a job. Excellent results with this system have been consistently obtained over a number of years. and on all amateur bands, especially with miniaturised 2-metre gear, by its originator, G8DL of Bournemouth. Any ordinary amateur communications receiver detuned slightly to one side or the other of exact resonance will resolve the NBFM speech. No shielding of the unit is required beyond the short length of coax that connects its output to the grid end of the VFO coil. Plugging this in for

#### Table of Values

Fig. 1. Circuit complete of the Top Bander.

| NBFM Unit<br>C1 = 100 $\mu\mu$ F<br>C2 = 5 $\mu\mu$ F<br>J1 = Carbon mic. jack<br>T1 = Mic. xformer, 100:1                                               | R9 = 20,000 ohms, 1-w.<br>V1 = EF50<br>V2 = 6L6m, 6V6m<br>V3 = 807<br>J2 = Keying jack<br>SW1 = DPDT, toggle                                            |
|----------------------------------------------------------------------------------------------------------------------------------------------------------|---------------------------------------------------------------------------------------------------------------------------------------------------------|
| Transmitter C3, C4, C5, C7, C8, C9,                                                                                                                      | HC = Heater choke; 18g<br>enam. close-wound<br>over 2 ins., on \(\frac{3}{3}\)-in<br>dia. rod.                                                          |
| C10,<br>C12 = .01 $\mu$ F<br>C6 = 100 $\mu$ F<br>C11,<br>C13,<br>C17 = .001 $\mu$ F<br>C14 = 500 $\mu$ F (BC type                                        | M1 = 0-5 mA meter, m/c.  S1-S5 = Meter shunts, to read as required; switch contacts arranged to select metering points                                  |
| $C15 = 300 \mu \mu F$ (BC type var.)<br>$C16 = 5 \mu \mu F$<br>R1 = 10,000 ohms, 1-w.                                                                    | L1 = 45 turns 18g. enam.<br>close wound on<br>1\frac{1}{8} in. diam. paxo-<br>lin tube                                                                  |
| R2 = 5,000 ohms, 3-w. R3 = 470 ohms, 1-w. R4 = 50,000 ohms, 1-w. R5 = 56,000 ohms, 1-w. R6 = 250 ohms, 5-w. R7 = 25,000 ohms, 1-w. R8 = 6,800 ohms, 1-w. | L2 = For 300-ohm react-<br>ance at 1.9 mc is<br>40 turns 18g. enam.<br>close-wound on 1½-<br>in. diam. paxolin<br>tube sliding into<br>L1 from cold end |


NBFM or removing it for CW produces only a small variation in the VFO dial calibration—in the writer's case, one degree at 2,000 kc and  $1\frac{1}{2}$  degrees at 1.800 kc.

#### Metering

Cost is avoided by switching a single 0-5 mA meter via the appropriate shunts to those parts of the circuit where readings of the Buffer and PA grid current, the Buffer and PA anode current and the PA anode voltage may be obtained. Current can be read directly from any milliammeter dial providing, of course, that it does not exceed full-scale deflection. To extend for higher readings a by-pass resistor or "shunt" to carry the excess current must be placed in parallel across the meter terminals. If the internal resistance in ohms is not marked on the meter face this must be ascertained with the help of another meter. The resistance of

#### Table of Values

Fig. 2. Power Packs and Switching for the Top Bander.



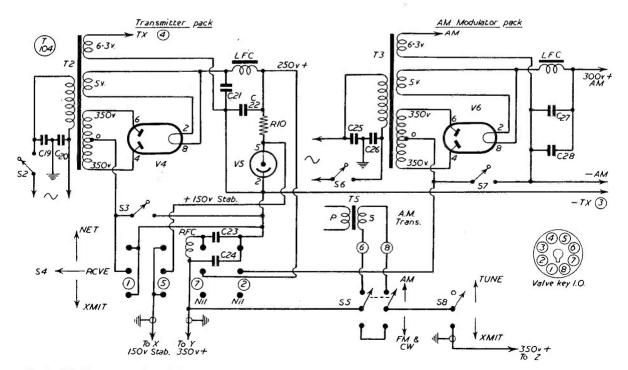


Fig. 2. Suitable power packs, which are separate units, for the Safe Top Bander. The control switching is also shown. If NBFM only were to be used — quite permissible and entirely satisfactory in this application — the amplitude modulator section would not be required, dispensing with the circuitry and switching round rectifier V6.

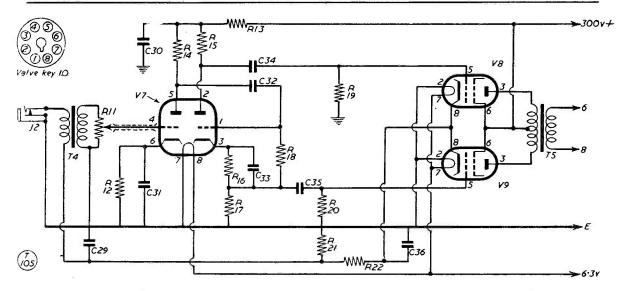


Fig. 3. A simple amplitude modulator for the 160-metre transmitter described in the article. This gives plate-and-screen control of the 807 PA. V7 is a 6SN7 and V8, V9, are 6V6; note how the energising current for the carbon microphone at J2, T4, is supplied by tapping off the cathodes of the 6V6's.

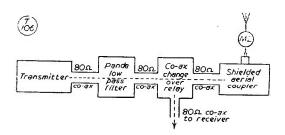


Fig. 4. Block schematic of the layout complete on the output side of the 160-metre transmitter—an arrangement contributing very largely to the elimination of BCI and TVI.

the required shunt can then be found from the following:

$$Rs = \frac{Rm}{m-1}$$

where Rs is the shunt resistance to be ascertained, Rm is the internal resistance of the meter and n is the scale multiplication factor.

Eureka wire wound on a former so that the turns will not short and with each end anchored to a length of heavier gauge tinned copper wire and a soldering tag will make a robust job. After computing the shunt resistance required, Eureka wire gauge tables should be consulted and the smallest gauge that will reduce the shunt to a reasonable length chosen therefrom. Appropriate lengths of wire to provide the shunts are cut and sufficient current to produce a full-scale reading is put through the meter without any shunt connected. Each shunt is

#### Table of Values


Fig. 3. Amplitude Modulator for the Top Bander.

then connected in turn and its length trimmed if necessary until the correct reading is secured on the proposed new full-scale range.

#### Shielding, Filtering and Harmonic Reduction

A metal cabinet encloses the transmitter, the two packs and the modulator (AM) being separate units with all inter-connecting leads in shielded cable. The entire wiring of the transmitter itself is in shielded cable, with the exception of the leads from the VFO anode to the Buffer grid and the Buffer anode to the PA grid, each run being bonded at both ends to chassis. A removable shielding-box (not shown in the photograph) connected to chassis by a flexible lead encloses the Send-Receive switch and the PA stage to reduce harmonic radiation. Heater leads are screened, choked and decoupled.

To lessen harmonic production a low drive to the PA is always advisable; the original 27,000 ohms grid leak allowed too high a grid



Interior view of the Safe Top Bander, with the PA section on the right. The coils L, L2, can be seen below the main tuning condensers C14, C15; this part of the circuit is normally enclosed in a shielding box. The VFO is on the left, with the buffer-stage valve immediately behind it. The frequency modulator section is mounted on the VFO, and connected to it by coax—see Fig. 1.

current (of 3 mA) and was changed to one of 56,000 ohms to cut the drive down to a sufficient  $1\frac{1}{2}$  mA. Loading of the PA is adjusted by varying the physical distance between the PA tank coil and the tuned-link coil that slides into it from the cold end.

The link condenser tunes out the inductive

reactance of the link circuit and allows the lowpass filter to operate into a resistive load impedance the correct nominal value. Quite an appreciable increase in output will be noticed as the link coil resonated. Coax is used between the transmitter and the shielded aerial coupler in

#### Table of Values

#### Fig. 4A. Detail for Aerial Coupler.

C18 = 500  $\mu\mu$ F, BC type var. M2 = 0-500 mA RF thermo,

or similar
L3 = 3-turn link on centre

L4 = 60 turns 20g. enam., close-wound on 2-in. former, tapped every 6 turns. Aerial tap for max. reading in M2

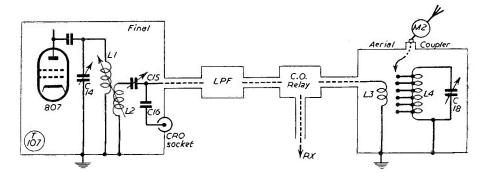


Fig. 4A. RF output feeder and aerial coupler, the latter enabling any normal length of end-on aerial to be energised. The adjustment is to get maximum reading in M2 at the correct PA input; this will involve finding the correct tap on L4 and resonating C18 at each adjustment. The coupling L1, L2, and the setting of C15 may also be affected as these changes are made. The general tune-up procedure is all-through adjustment from C14 to C18 for the best reading on M2.

order to allow the insertion of the low-pass filter and a change-over relay (Air Ministry surplus, Switch Type 78 A). This latter gives a coax connection to the receiver so that the same aerial may be used for transmitting and receiving. The nominal impedance of the coax used has a distinct bearing upon the reactance of the link coil and of the condenser setting that resonates it. This should be 3 or 4 times the impedance of the coax so that the link coupling circuit has an operating Q of 3 or 4. When this obtains, the coupling circuit will tune across the entire band without a change of coupling between the PA tank coil and the link coil that slides into it from the cold end.

As additional aids to the avoidance of interference a harmonic indicator may be plugged into the CRO socket and the panel above the two tuning dials serves as a reminder of the shipping frequencies best avoided by coastalarea amateurs. Fuller details are given in Table A.

One favourable effect of all this shielding and filtering was noticed immediately the transmitter was first tested. The XYL's Harmonica (so christened because harmonics of its local oscillator persist in beating with the OM's signal) has been burdened by its manufacturers with a frame aerial that forms the RF

tuned circuit and thus achieves very poor selectivity. Funny noises emanating from G2NS could be heard at unwanted times and places on the Harmonica's dial. It was therefore a pleasant surprise to find no trace of this, using phone or CW, on the Home or Light programme with the new Top Bander (although of course the G2NS signal could still be tunedin at various points on the BC receiver dial).

#### Keying and Aerial Coupling

No spacer was reported when the buffer was keyed so the cathode of the PA was opened and a keying-jack inserted there instead. The Panda oscillator invariably collects an "x" with its tone reports. The first aerial tried out was an 80-metre version of the T2FD which radiates on Top Band and with coax feed avoids the necessity of an aerial coupler. As, however, the average station uses some odd length of wire for  $1.\overline{8}$  mc, with end-fed working. this has been catered for by the tapped coil in the coupler. The aerial is clipped in turn to various taps until the highest thermo-couple (aerial RF ammeter) reading is reached. This is purely for comparative purposes and means nothing unless the impedance at the point of measurement is known; the heart need not break if old so-and-so down the road is getting more aerial current with the same input!

# The Folded Ground Plane

GIVES INCREASED FEED IMPEDANCE AND BROADER BANDWIDTH

#### J. C. BELCHER (G3FCS)

This article suggests an interesting application of the well-known folded dipole principle to the design of the Ground Plane, with the advantages enumerated in the text.—Editor.

THE ground-plane system, in its original form, suffers from the usual disadvantages of a high-Q aerial; these can be enumerated as follows:

(1) The input impedance is low, of the order of 35 to 40 ohms. Hence some form of matching device becomes necessary where a 100-ohm coaxial or a 300-ohm ribbon

feeder is required. This complicates the electrical and mechanical construction. and it must be admitted that the appearance of a quarter-wave transformer at the foot of the radiator leaves much to be desired.

(2) As a result of the high Q-factor, the bandwidth of the system is restricted, limiting efficient operation to one part of the band only. This effect may be emphasised when a resonant matching device is employed.

In the case of the centre-fed, half-wave radiator, these disadvantages have been overcome by putting additional elements in parallel with the main radiating element. In other words, by using a *folded dipole*. The result of this modification is that the terminal impedance increases as the square of the total number of elements.

$$\begin{array}{cccc} i.e. & R_f = N^2 R_d \\ \cdot \text{ where } R_{1} & \text{terminal impedance} & \text{of } folded \\ & & \text{dipole.} \end{array}$$

N = total number of elements.
R = terminal impedance of a halfd wave dipole.

Assuming Rd to be 75 ohms, the use of one additional element increases the terminal impedance to (2<sup>2</sup>.75) or 300 ohms, while two additional elements increase it to (3<sup>2</sup>.75) or 675 ohms. This, of course, will be modified if the relative diameters of the elements differ.

This artifice can also be used where a vertical quarter-wave radiator in general, and a ground-plane aerial in particular, is concerned. The equivalent radiating system of a ground-plane system is shown in Fig. 1, where the effect of the "ground image" is taken into consideration. The nett result is equivalent to a centrefed, half-wave dipole, which has a mean height above ground level of zero.

In Fig. 2(a) we see the effect of adding one additional element in parallel with this hypothetical radiator. This time the result is a

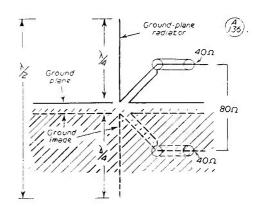


Fig. 1. The equivalent radiating system for the usual type of ground-plane aerial, which demands a low-impedance feed, sometimes awkward to achieve.

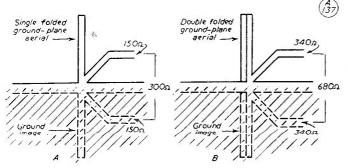


Fig. 2. Showing the equivalent radiating system for single and double-folded ground plane systems, with feed impedances.

The input power to an N-element folded ground plane =  $I^2R_{fgp}$ 

If, however, the field strength has increased N times, the power must have been increased N<sup>2</sup> times.

Hence, 
$$I^2R_{fgp} = N^2I^2R_{gp}$$
  
Therefore,  $R_{fgp} = N^2R_{gp}$ 

This formula is the same as that given for the folded dipole and hence our assumption is valid.

The electrical details having been straightened out, we can now turn our

folded dipole in which one half of each of the primary and secondary radiators is provided by the ground image. Logical development leads to Fig. 2(b) and so on *ad infinitum*.

It seems reasonable to assume that, as the impedance of the original ground-plane aerial is half that of an ordinary dipole aerial, *i.e.*, 35 ohms, then the impedance of the radiator in Fig. 2(a) will be 150 ohms, while that in Fig. 2(b) will be of the order of 340 ohms.

That this assumption is valid can be shown as follows:

Consider that a current I flows in a ground plane aerial of terminal impedance Rgp. What will be the terminal impedance Rfgp if a total of N radiating elements are folded in parallel?

The field due to the ground plane aerial itself = 
$$kI$$
  
The input power to the ground plane aerial itself =  $I^2R$  gp

The field due to an N-element folded ground plane = Nkl

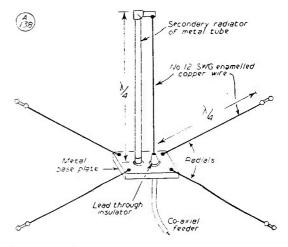


Fig. 3. A folded ground-plane, built on the same principle as a folded dipole. In the case illustrated, it calls for a feed line of 150 ohms surge impedance and gives a broad-band characteristic, which is an added advantage.

attention to the mechanical construction which should present little difficulty. In effect, the primary radiator is a length of wire which is supported at the top by the element or elements in parallel with it. The general view of the arrangement is given in Fig. 3. However, it is suggested that where a folded ground-plane is used under mobile VHF conditions, such as on the roof of a car, that in the interests of stability the primary radiator should be more substantial.

Upon reflection, there seems to be quite a number of applications for which this form of aerial would be suitable, least of which consists in loading up an earthed rainwater-pipe of convenient length! There is even the possibility of short-circuiting the elements at a point one-eighth of a wavelength from ground level, and using it on its "second harmonic" for two-band operation. But perhaps that is trying to make too much of a good thing!

# Automatic Change-Over System

IMPROVED
VALVE-OPERATED CIRCUIT

P. J. POWELL (G3EFI)

This article describes a send-receive circuit operated by the CW key, suitable delays being applied to prevent unintentional breaks in transmission. The ingenuity of such circuits apart, it is of interest to the keen CW operator to be able to effect rapid change-over, with the added facility of listening-through that such a system usually provides.—Editor.

MUCH has been written, during the last few years, on the desirability of employing a change-over system which requires a single switch movement. The ability to perform this operation rapidly is essential to the snappy operating called for on the amateur bands today. Full break-in facilities are not, however, such an essential but BK is, nevertheless, extremely useful—though it may be somewhat depressing to be able to pause briefly during transmission to listen to the indescribable racket usually cluttering up one's frequency. The ultimate, as far as rapid send-receive is concerned, is of course the key-operated system. whereby the first touch of the key will switch on the Tx, and it will remain in this condition until a predetermined period of time after the conclusion of keying, when the whole system will revert to the "receive" condition. delay is usually variable between 1 and 2 seconds.

#### Circuit Details

A type 6SN7 valve is used in the control unit. One triode portion is connected as a diode, whilst the second triode portion actuates

the change-over relay which is connected in its anode circuit. Alternatively, the functions can separated and a simple diode be used with a type 6J5 to operate the relay. The circuit used is shown in Fig. 1 and is very simple in operation. When the key is open a bias of about 30 volts is placed upon the grid of the triode, cutting it off completely, and the relay remains in the "receive" position. Upon closing the key the grid is made positive through R4 and the diode portion, whereupon the triode will draw anode current and operate the relay. At the same time C1 will be charged up through the diode to the full supply When the key is released, C1 will discharge slowly through R5, causing the triode to conduct sufficiently to keep the relay closed until C1 has almost completely discharged. If the key is also connected, via the usual filter. to the grids of the keyed valve(s) in the Tx the action of closing the key will remove the blocking bias simultaneously with operating the control relay; but it will be found that owing to the lag of the key filter the control relay will go over a fraction of a second before the removal of the blocking bias becomes completely effective. This is extremely useful since it means that any operation performed by this relay will have been completed before the actual keying of the transmitter takes place.

The length of the time delay before the relay returns to the "receive" position after the completion of keying will depend not only upon the time constant of R5. C1. but also upon the gm of the triode, the sensitivity of the relay and the fact that C1 will also discharge through R1. R6. R7 and the triode so long as grid current is being drawn. In addition, the delay will be increased by any capacity in the keyed circuit. For these reasons C1 is made semi-variable so that the delay can be varied to suit individual conditions and keying speeds. In position 1 and with a keying speed of about 18 words per minute it will be found that the

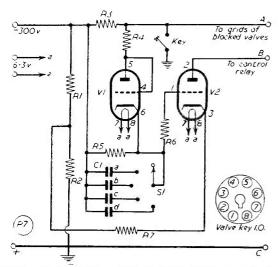


Fig. 1. Circuit of the control section in the change-over system discussed by G3EFI. VI, V2, can be a single 6SN7, one half V1 connected as a diode, or a separate triode and diode can be used. The unit requires a negative supply of about 300 volts.

relay will open up between words if the capacity used in the key filter is not too large. With the circuit constants shown the delay can be increased to a maximum of about 2 seconds on position 5.

R4 reduces the spark at the key resulting from the initial charging of C1 after a pause. R7 limits the anode current through the triode: its value should be chosen to give an anode current of about 10 mA, but will depend upon the relay used. At the writer's station the control relay has a resistance of 1000 ohms, closes with 7 mA and opens when the current falls to 2 mA, but any high-resistance high-speed relay will suffice provided that the value of R7 is suitably adjusted. R3 replaces the usual current limiting resistor found in all blocked-grid keying systems.

#### The Relay Unit

The change-over system, which is shown in Fig. 2, is very smooth in operation. It is adapted from a circuit devised some years ago by W1PMT and originally appeared in QST dated March, 1948. An SPDT relay is used to short the receiver input, reduce the receiver gain and operate any secondary relays necessary to bring the transmitter into action. If you are fortunate enough to possess a separate receiving aerial and a transmitter which, with all supplies switched on, is absolutely quiet

#### Table of Values

Fig. 2. The Relay Unit.

| R8 | Receiver RF gain       | C2 =                     | 0.001 μF Mica         |
|----|------------------------|--------------------------|-----------------------|
|    | control                | RFC =                    | 2.5 mH. RF Choke      |
| Ra | 10,000-25,000 ohms pot | $\mathbf{R}\mathbf{y} =$ | SPDT relay (see text) |

#### Table of Values

Fig. 1. The Control Unit.

| RI        | = 2,200  ohms, 2  watt                     | C1a = $0.01 \mu$ . 600 volt paper                                 |
|-----------|--------------------------------------------|-------------------------------------------------------------------|
| R2<br>R3, | = 25,000 ohms, 10 watt                     | $C1b = 0.05 \mu\text{F}.$ , , ,<br>$C1c = 0.1 \mu\text{F}.$       |
| R5,       |                                            | C1d = 0.5 $\mu$ F. "                                              |
| R6<br>R4  | = 1 Megohm<br>= 500 ohms, \frac{1}{2} watt | S1 = 5-way Yaxley                                                 |
| R7        | = 20,000 ohms, 5 watt                      | $V1 = \frac{1}{2}$ -6SN7 or D1<br>$V2 = \frac{1}{2}$ -6SN7 or 6J5 |
|           |                                            |                                                                   |

under no-drive conditions (which, so we are told, should be the case) then only the VFO need be switched on by the relay. If, however, you are not so blessed then you will find that the transmitter high voltage supply and the aerial change-over relays can also be operated from the control relay with only a slight amount of clipping of the first transmitted character. Receiver muting is by the now-popular method of auxiliary cathode biasing of the RF stages. This additional bias is shorted out in the "receive" position. An auxiliary gain control is useful here since the receiver gain can then be adjusted under keydown conditions. This is a very simple modification and in most receivers a suitable panel hole is already provided if the now-redundant "send/receive" switch is removed.

Finally, it might also be mentioned that the negative supply required for this unit can also be used to provide protective bias for any stage in the transmitter or modulator.

The writer does not claim originality for this system of automatic change-over—it has merely been adapted from an idea which was first suggested as far back as 1932.

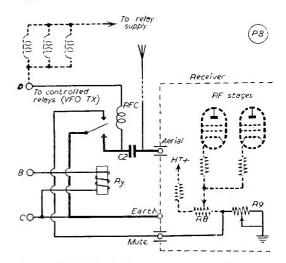


Fig. 2. Circuit of the relay unit, giving muting of the receiver (aerial shorted to earth on "mark," with aerial relay open) and in-step control of the transmitter relays. On "space," the aerial relay (not shown) closes, and the receiver is at a sensitivity determined by R8, R9. The leads to aerial and earth terminals on the receiver itself must be kept as short as possible to minimise direct pick-up of the radiated signal.

#### L. H. THOMAS, M.B.E. (G6QB)

ON the whole, we have a much better month to report. Although the general level of conditions is still well down, there have been patches of improvement; days when the bands could be described as "spotty" rather than really bad; and one or two real awakenings.


The fact is that one can now work DX on most days-if one is prepared to get up early or stay up late. Those who like it the easy way are still apt to be disappointed with daytime conditions. The main reason is, of course, that the true "daylight bands" - 21 and 28 mc-are still out of com-The 14 mc band is mission. excellent for daylight work when conditions will stand it, but nowadays it is likely to be full of short-skippers and all the miscellaneous QRM that seems to grow like fungus whenever conditions are below par.

Most of this stuff is absent in the early mornings and late evenings, and the 6 o'clock riser will often find a band that is quite reminiscent of the Good Old Days, with W6 and 7, KH6 and KL7 in evidence. Furthermore, there is not much competition, and a stray call will nearly always attract plenty of attention from these customers.

It is still the Top Band, though, that occupies most of the space in our post-bag, and the infectious but innocent habit of chasing the British counties around the map continues unabated. (Someone described it to us as "DX-substitute... guaranteed non-intoxicating.")

So, after this slightly more

# COMMENTARY



ZS6DRS

### CALLS HEARD, WORKED and QSL'd

cheerful preamble, To The Bands

#### The DX on Twenty

Our mainstay, the 14-mc band! It is still "open" practically all round the clock, but wider at some times than others. There have even been some new ones to be found (but only by those prepared to search!) G3IAD (Wakefield) scooped a good one by digging out VK1EG for his first G contact -nice work. This VK is a rarity, he being located on MacRobertson Land, Antarctica. There were some notes about the station and its unique location on pp.30-31 of our March issue. After G31AD's contact, G2LU (Coventry) also worked him. These were the first and second QSO's between G and MacRobertson Land, and the time of the first was 1715 BST on September 14.

Other good contacts by G31AD were AP2K, CEØAD, HB1MX/HE, MP4QAJ, ZC7BB and ZS9I.

He runs 100 watts to a 132-ft, end-on wire.

G3FPQ (Bordon) returns to the air after a year's absence, now wielding 80 watts instead of the previous 25. Twenty CW brought in CR6AI, CX4CZ. EA9DF, FM7WP, KH6WU, LU8ZS (South Shetlands). MP4QAJ, SVØWK/9 (Crete), VS4HK and many other interesting ones. Somewhat unexpected was VK4YP, who came back to a CQ at 2230 on a band full of PY's and W's. Phone operation brought in HB1MX/HE. ST2DB, VP1GG, T12TG ZD3BFC and ZD4BL.

G2WW (Penzance) worked ZD3BFC and CX2CO for new ones on phone; OZ7HM (Bornholm) gave him a new district for WAE II; HB1DU (Appenzell) was a new Canton towards H. 22; and PY8AT was his first PY8. Other events were personal contacts with Tony, Roger and lan of ZB2A (on the spot) and with EA7DJ in Malaga. G2WW is

now one of the few G's with genuine sunburn!

G2VD (Watford) keeps his Five-Band score up to date with a few additions, and says that the highspot of the month was a spell of exceptionally fine conditions on September 6.

G3lOR (Norwich) has been getting W6's and 7's most mornings around 0700, and, a little later, VE6. VE7 and KH6 have also been raised.

G4ZU (Croydon) made three new ones with ZD3BFC, ZD6BX and LU6ZE. He also worked SVØWK/9, but had Crete already. Visitors to the 'ZU shack included MP4QAH. VS1ES, 487EP, SU5EB and two ops. from YI2AM. 'ZU received his DUF Silver Medal a few weeks ago, and thinks it was well worth the work involved.

G6VC (Northfleet) has been raising "the usual stuff." which is his description of KH6, JA, FC and the like. G3ITY (Chester) is now on phone with a new rig, and has been working Europeans (R5 and S8/9 stations only!) and generally feeling his way around, being new to the 14 mc band.

G3FXB (Southwick) had burst of real activity which has brought him in some quite good stuff. CW was responsible for F18AP, FR7ZA, HV1AA (!), I5PP. JA6AK, VP4LZ, ZD6BX, VQ8CB, ZS91 and lesser lights such as ET. CR7, MP4, ST, VP6, VS1, 2 and 6. VU and ZE. Phone operation raised F8FW/FC, HZ1AB. MP4KK, SVØWK/9. VO5BVF. ZD3BFC and HB1MX/HE. 'FXB tells us that ZD3BFC uses a 725-ft. long-wire on the U.K., and a "better" aerial is under way! Look for him on 14105 and 14295 kc. VO8CB is apparently CC on 14045, but also runs a sked with FR7ZA on 7058 kc (Sundays at 0315 GMT!)

DL2RO (Hamburg) reports "dismal patches" but also very good ones, especially to the East in the afternoons. Some of these have brought good QSO's with VU. VS1, VS6, JA. CR9, KR6 and KG6. Late evenings have opened up for South America, with many LU's in Antarctica putting in good signals. 'RO thought the "plum" on this band

was SVØWK/9, calmly and efficiently giving contacts to all comers, despite heavy bombardment by long-range howitzers from the U.S.A. As the resident comedian he nominates ZC7BB. "with a note that can hardly be described in 'Ham' terms."

#### Forty Metres

And so to the next band—Forty—where things are by no means so beautiful and so good as on Twenty. In fact, only those with almost superhuman patience manage to stay the course, but they are rewarded for their efforts.

G3IAD raised HC2OT, HH2LD.

HK1TH, VP8AP and sundry PY. YV, VE and W stations. He would like the QTH of 4UAJ, worked on the band last year—no QSL as yet. G3FXB raised F8FW/FC. HB1MX/HE and T12PZ, as well as numerous East Coast W's, Phone skeds were also run with

as numerous East Coast W's. Phone skeds were also run with ZB1TD. G3IOR says "with a little more activity this could be a FB band—all 10 kc of it!" He has a session there every morning and has worked many W's. PY's. LU's and ZL's.

G3IGW (Halifax) has been listening a good deal on the band. and has logged CO8RM. KZ5IL. KV4AA, VP9AN and 9BF, and VQ8BA. Due to an unsuitable aerial, he has only raised VO3X. YI2AM, W and LU. He adds that ZA1KAD is on, apparently

#### AMBIGUOUS!


The World Wide DX Contest has been given two separate notices by ourselves, and in each case we have stated that the Phone Section is on October 23-25, and the CW Section October 30-November 1.

In the September issue of CQ, however, contradictory statements are made! Rule 1 confirms our statement, as above; but the schedule showing the starting times says "First weekend CW, second weekend Phone." And the specimen Contest Log reverts to the original, showing a CW entry dated October 30. We imagine that the intention is for

We imagine that the intention is for the Phone Section to come first, but it might be as well for entrants on both sides to make a check on the first weekend and see what is happening. We don't know for certain!

genuine, and not "WSEM" only. G3JKO (Nottingham) hasn't had much luck on Forty with his QRP, but tells us that stations called were CR6AI. VP2SH and 9GX, KP4DA, UD6KAB, PY's. LU's and W's.

DL2RO says "As ever, this band on first check appears to be full of intruders and queer noises that one hesitates to blame mankind for. But with determination, courage and plenty of digging, there is usually some small consolation prize to win." In his case, the prizes have been PY's, LU's (including LU4ZB and 7ZO-both "down under") and an odd CE and CX. Best contact really was with HB1MX/HE. Forty also has a "resident comedian." signing IEA43 and giving his QTH as Parma, North Italy. Genuine Il's



G3EJO of Erdington, Birmingham, has an AR77E as main receiver, and is active on Top Band and VHF, with crystal-controlled converters.

in Parma know nothing about him; he has a beautiful T5 note.

G3lOZ (Rugby) also queries this 1EA43 business; perhaps he will note the foregoing paragraph—all the information we have about this one.

#### 21-mc Interlude

It's no good pretending that the 21-mc band has really been wide open at any time this year. Various odd signals filter through from time to time, and medium-DX is possible on many occasions: but, on the whole, the band is regarded as a pretty good waste of time by most of those who give it a trial. DL2RO thinks it is a pity that it is so neglected-to such an extent that to the casual listener it is always "dead." But he remarks on the regularity of the American /MM's operating down the West and South-West coasts of Africa, and also quotes stations like CR6BH and FY7YC. A sked with MP4BBL gave him a new country; before and after this contact there was not another signal audible on the whole band. From 1700 onwards on September 5, PY and LU stations were heard working W6 and 7 as hard as they could go, but without the slightest trace of the North Americans here in Europe.

New ones for G4ZU were TF5TP, F8FW/FC and GW3AHN. His phone score now stands at 99! G6VC also had a look at the band and added SM and ON to his score; OQ5 and CR7 were heard.

but not worked.

G2WW has not noted any sign of improvement, but says that VQ4RF has come to life again. and EL1OA was a nice new one. ZS. CR6. OQ5 and the like were also heard, and a few South American contacts made.

G3FPQ. on phone, managed CR6BH and 6BX, HC1FB and 1LW, HP3FL, KP4UD, VQ4, 4X and EA6. CW was responsible for OQ5ZZ and CN8M1. G3FXB's only new one was FY7YC.

#### Top Band Topics

The possibility of DX is beginning to interest the Top-Band devotees once more, and possibly by now the first Trans-Atlantic contacts of the season have been made. G3EIZ (Liverpool) found August an excellent month for American DX at the HF end of the medium-wave broadcast band. where he logged four 250-watt stations between 1230 and 1400 kc. Three were in Florida and one in New Jersey. All were heard in the hour or so immediately before sunrise. 'EIZ adds that the WWV forecast for nights has usually been N6 or N7.

This is a definite indication that Top-Band G/W-VE contacts should be feasible by now, as they were last year. We are not beginning the organised Trans-Atlantic Tests until December, but we can be quite sure that the keen types will be on the look-out, particularly on Sunday mornings.

On the 160-metre DX theme, a very interesting letter from VP4LZ, who is with Pan-American World

Airways, and writes from Caracas in YV. He has a "professional interest" in the Top Band, in that the Loran chain is used as a navigational aid. VP4LZ reports that on their South American runs Loran has been much more useful and effective at long ranges this summer than last, and that this seems to presage good conditions for winter DX working. When at home as VP4LZ he is on 1833 kc CC. looking for G's in the early mornings. His first test was on Wednesday, September 22, but as his letter only reached us the day before, there was no time to pass on the schedule. However, you may take it that he is there whenever possible.

#### Far East and Top Band Tests


The VS6 group in Hong-Kong have laid on some 160-metre tests which, they hope, will give them a chance with W/VE and ZL. Naturally, the most suitable times in that part of the world are not good for us, but we give the schedule hereunder for the information of all who may be interested:

Sundays, October 17, onwards: 0945-1015 GMT, Far East stations using 1805 or 1824 kc, ZL stations on 1895 kc.

Saturdays, October 30. onwards: 2215-2245 GMT. Far East stations on 1870 kc, Europe and U.S.A. to be listened for over 1890-1900 kc.

ZL1AH will open on 14020 kc CW at 1030 GMT on Sundays to report results. DX stations participating are expected to be; HS1D, VS1FK, VS2EB, VS6CQ, VS6CW, VS6CZ, W8GDQ, ZC5VS and ZL1AH—and as interesting a group as any DX operator could wish for on any band, let alone One-Sixty!

By the same airmail as this information was received from VS6CQ, we had a letter from VR2AS (Suva) reporting that the claims, made in good faith, by certain W's to have worked "VR2BJ" do not hold water; the genuine VR2BJ, a neighbour of VR2AS, uses 14 mc CW only, and he is very annoyed about the cards reaching him for the alleged 160-metre QSO's—so it looks as if another of these wretched



". . . . Hr OSL direct . . . ."

"hoaxers" has been operating over States-side.

During the next series of Top Band DX Tests, we shall have to be very careful to authenticate all contacts with exotic DX calls—which is a great pity, as well as being a great nuisance.

WABC-chasing continues unabated, with some very high scores appearing at the top of the ladder. The goal to aim at now seems to be 90 counties, rather than the former 80.

Several stations report contacts with OK's, and some HB's have been heard on the band. QSO's between Scotland and the southern parts of England have been quite commonplace.

G3JHH (Hounslow) notes that the QRN is abating, and reports several good long hauls. G3IGK (Wolverhampton) worked mobile from Llandudno during his holiday, using a kite aerial which became a little embarrassing in heavy static conditions!

G6VC put his score up by one (Londonderry). but missed the GM counties made available by expeditions last month.

G2CZU (Bath) was one of the unfortunates who had a big score of counties by the end of 1951. but had to start reckoning again when we fixed the WABC deadline as January 1952! However, he now climbs on to the ladder with 41 worked, although he has 60 on an "all-time" basis.

G3GYR (Stoke-on-Trent) claims

his WABC with a QSL-ratio of 100 per cent. It includes 17 GM counties, and 'GYR says the GM's are the quickest at QSL-ing. Best DX is HB, and life's ambition is a contact with W-land on One-Sixty.

G2CZH (Morden) is another WABC holder, and he wants to hand a bouquet to the "expeditionists" — G5PP. 5RI, 3IWF. 3IGW and GM3HLQ. He thinks it was a great privilege to work them and adds that their lot could not have been too happy in the weather we have "enjoyed" this summer.

G3HIS (Ashbourne) is very near the top with 89 worked and 87 QSL's. also mainly due to the efforts of the gentlemen mentioned above. He was awaiting G3IGW's G1 trip with interest.

GM3JNW (Alloa) reports for the first time; he has kept Clackmannanshire on the air since GM3lGW's departure, and appeals for some QSL's, of which he is 13 short. He made a few contacts from Peeblesshire, at a camp, before his aerial blew down! He has his eye on Kinross and East Lothian, and says he is not very well situated for Top Band owing to aerial limitations, but he will remain plugging away to keep "Clacks" on the map.

G3BRL (London, W.5) raised G13IGB (Londonderry) a n d GM6JH (West Lothian) for new ones; G2NJ (Peterborough) remarks on GW3GIZ/A (Merioneth) as a good daylight signal, also

FIVE BAND DX TABLES
(POST WAR)

| Station | 3.5 7 14 21 28 mcmcmcmcmc o | Station         | Points | 3.5<br>m c | 7<br>m c | 14<br>m c | 21<br>m c | 28<br>m c | Countries |
|---------|-----------------------------|-----------------|--------|------------|----------|-----------|-----------|-----------|-----------|
| DL7AA   | 649 85 154 216 90 104 221   | G6QX            | 407    | 51         | 96       | 146       | 57        | 57        | 170       |
| G6QB    | 589 52 107 220 75 135 234   | G5FA            | 406    | 34         | 118      | 150       | 31        | 73        | 166       |
| G5BZ    | 562 60 111 223 103 65 229   | G2YS            | 384    | 53         | 68       | 143       | 74        | 46        | 158       |
| G2VD    | 499 47 91 180 72 109 189    | G2BW            | 357    | 24         | 57       | 144       | 89        | 43        | 16        |
| G4ZU    | 490 12 45 208 105 120 210   | GM2DBX*         | 337    | 27         | 31       | 156       | 42        | 81        | 16        |
| G2W W   | 488 23 70 190 98 107 198    | ZB1KQ           | 284    | 6          | 34       | 118       | 64        | 62        | 139       |
| G3FXB   | 471 64 117 179 65 46 184    | G8VG            | 280    | 36         | 76       | 124       | 18        | 26        | 141       |
| G2BJY   | 464 48 78 141 81 116 181    | G3IAD           | 196    | 26         | 81       | 84        | 4         | 1         | 117       |
| G3DO    | 445 24 46 196 72 107 221    | G2DHV * (Phone) | 177    | 20         | 23       | 108       | - 13      | 15        | 112       |

#### 21 mc MARATHON

| (Starting July 1, 1952) |           |  |  |  |  |
|-------------------------|-----------|--|--|--|--|
| STATION                 | COUNTRIES |  |  |  |  |
| VQ4RF                   | 108       |  |  |  |  |
| G4ZU                    | 105       |  |  |  |  |
| GW3AHN                  | 104       |  |  |  |  |
| G5BZ                    | 103       |  |  |  |  |
| G4ZU (Phone)            | 99        |  |  |  |  |
| G2WW                    | 98        |  |  |  |  |
| DL2RO                   | 93        |  |  |  |  |
| G2BW                    | 92        |  |  |  |  |
| G3HCU (Phone)           | 88        |  |  |  |  |
| G2BJY                   | 81        |  |  |  |  |
| GW3AHN (Phone)          | 77        |  |  |  |  |
| G6QB                    | 75        |  |  |  |  |
| G2YS                    | 74        |  |  |  |  |
| G3DO                    | 72        |  |  |  |  |
| ZS2AT                   | 67        |  |  |  |  |
| G3FXB                   | 65        |  |  |  |  |
| G3CMH<br>ZB1KQ          | 64<br>64  |  |  |  |  |
| ZB1KQ (Phone)           | 63        |  |  |  |  |
| G3CMH (Phone)           | 62        |  |  |  |  |
| 5A2CA (Phone)           | 60        |  |  |  |  |
| GM2DBX (Phone)          | 42        |  |  |  |  |
|                         |           |  |  |  |  |

GI3CVH (Londonderry) with 4 watts. Three OK's were heard on the band.

G3IGW worked GC2CNC when the latter was using a TTX, and was actually peaking at S8 on CW and S6 phone. This was believed. at the time, to be the longest TTX hop yet recorded\*. 'IGW was off to Ireland at the time of writing; we hope to have several accounts of increased scores, due to his efforts, next month. Incidentally. we hope also to be able to issue a WABC to G3IGW/P one day; this month we had the pleasure of sending the first "Portable WABC" to G5PP/P. Congratu-" Portable lations!

\*(GC2CNC claims other longrange contacts since.—See "Transistor Topics."—Ed.)

#### List of Counties?

G3JEL (London, N.7) wants us to publish a complete list of



W2SGX of Caledonia, N.Y., runs push-pull 250TH's at 900 watts input, modulated by a pair of 810's. Receivers are an HQ120X and HRO-7, with DB-20 preselector, and a VHF152A for two metres.

British Counties for the benefit of the 'chasers. But the draft list he submits does not conform to the standards we have already laid down, as he lists all the Western Isles and most of the Orkneys and Shetlands separately.

Our plan is quite straightforward and has never varied. The counties are the geographical counties, as shown in almost any not the administrative counties, which include the three Ridings, East and West Suffolk, East and West Sussex, the Soke of Peterborough, and so forth. Just the geographical counties. these add the Isle of Man, the four Channel Islands: Jersey. Guernsey, Alderney and Sark (counting as four), Orkney, Shetland but not the Isle of Wight, which counts as Hampshire, The position of the Scillies has not yet come into question, no activity on this band having yet shown up; but we are inclined to add them to the list as a separate scorer, London (Postal Districts) also counts as a separate county. The total appears to be 98. (See note p.392. September issue).

G3IOR has been on holiday on the Norfolk coast, and wonders how it is that there is any amateur coastal activity on Top Band. Due to ship-shore traffic, he says the only workable slice is 1910-1930 kc, and Loran jams that out in the evenings!

G3JJZ pushed his score up nicely with some of the portables, and also worked OK1KTI. G3IWF/P at Weymouth was worked while visiting G3BF at Worthing. G3CO (London. S.E.14) didn't manage his portable expedition to the Channel Is., but went to France and Spain instead. His GC trip is therefore put off until next Spring at the earliest.

G3JKO is running only 2 watts these days, and finds his reports just about one S-point down. He is well into the sixties and still climbing. Recent ones were GW3GIZ/P, GM5RI/P a n d GW3IGK/M. GW3HCP/P Carnarvonshire was heard just as his kite aerials (and signals!) were falling down.

G3ITY has been mostly on phone, and has been getting 8's and 9's from Hants.. Kent, Aber-

deen and Co. Down, to quote a few.

#### The Overseas Mail

4S7HK (Negombo) says something has shaken up Twenty, and in Ceylon they now enjoy a lively hour at night when almost anything might be heard or worked. There is a definite peak period between 1530 and 1630 GMT. A DL has been heard on 80 metres, but Pakistan Radio makes the 40metre band more or less useless. together with Japanese broadcast stations. If anyone still wants a card from ZE3JZ (his previous call). 4S7HK will see to them when he returns to the U.K. in October. He has no G call yet. but the QTH will be 248 Ryefield Avenue. Hillingdon. Uxbridge. 4S7WA and his XYL 4S7YL are both to be heard now on SSB.

W2NZT (Belleville, N.J.) describes himself as "an ex-Geordie migrant of 1928 vintage," but has never yet made a G contact! He operates only 10- and 40-metre phone at present. 'NZT is very interested in Civil Defense, now known as Disaster Control (DC), and he says the swing to

two metres for this work is almost complete. He adds that mobile operation adds greatly to the scope and effectiveness of DC work.

VS2DQ (Kuala Ketil) sends a newsy letter and raises the following points: VS4HK in Sarawak is using about 20 watts phone and 40 watts CW, both on 14 mc only. He is fed-up with the wolf pack and just goes off the air when operating gets bad. He will be in Sarawak for at least eight months.

VK1HM/ZC2 will be leaving Cocos in about two months, leaving ZC2AC behind, but not very active . . . VS6's have been in trouble with a bad typhoon, with aerials down all over the place . . . an HL1 station on phone appears to be genuine (no call given) . . . . VS2CP is now in a fine QTH in Johore, with a colossal four-element beam. VS2DS, 2DH and 2EB also have good beams. VS2DV is returning to England, VS2DW has a BC-610 modified for 150 watts, but says this is only to be the "stand-by" Tx (!).

General note—all VS1 and VS2 stations report that conditions towards the U.K. are greatly improving at last. VS2DQ. to whom thanks for all the above gen.. sends photos of his own beam, which looks like no mean affair!

VQ5EK (Box 1803, Kampala) is VQ5 QSL Manager and tells us that the following are active: VQ5AU, 5BVF, 5CB, 5CY. 5DZ. 5EB. 5EK and 5EP. Conditions have been very poor for six months and very few G contacts have been made. Outstanding G signals have been G3MK. 2PU. 3TR and 8KW. 21 mc opens occasionally, but 28 mc is quite blank still.

G3ATH/VS7PH/XZ2HP/ZB2A is now about to become a DL2! QTH Gutersloh, but no call-sign as yet.

David Mitchell or ZL1MP (ex-GW6AA) is now en route for the Bahamas, where his call will be VP7NI. He has what he describes as a "perfect QTH on Eleuthera Island," where he can run his aerials over salt water. David looks forward to operation, phone and CW, on 3.5, 7, 14 and 21 mc. Address: Barclay's Bank. Nassau.

ZS6ACD is now settled in as ZS1ACD (Box 1167, Cape Town) and would like to receive some of the many overdue QSL cards from various parts. He needs them for his DXCC as ZS6ACD.

4S7SS (Colombo) is licensed for only 5 watts of CW, but finds that his call has been pirated on 14 mc phone. He asks us to pass on the word that until he is licensed for normal power and phone any phone signal with that call must be regarded as a pirate.

#### Strays

GM2DBX (Methilhill) has just received his certificates for last year's World Wide DX Contest. He was the 2nd GM in the multioperator class (all band CW) and also 2nd GM in the single-operator class (all band Phone). His phone score, beaten only by GM3DHD, took second place in the U.K. Jimmy is now all keyed up for this year's event. Let us remind you:

For fuller details, see p.382 in last month's issue.

Another case of suspected piracy is reported by G3DNT (Matlock), who has been receiving cards for contacts that never took place. Actually, his station has not been on the air since the licence was issued.

#### **DX** Notes

HV1AA was most certainly a phoney, but DL4OR is trying to get the O.K. for HV work. . . . VQ8CB is on 14045 kc . . . . . VS4HK (Sarawak) on 14095 . . . . YK1DF has been heard on phone . . . ZB1CA (14100 phone) is on Gozo—useful for WAE . . . . CR5SP still on from Sao Thome on phone. (Thanks for all the above to G3FXB).

KC4AB did materialise. and made 600 contacts in the first 24 hours! VR2BZ/ZM7 also appeared for a few days, on Tokelau Island. VQ9NZK, Seychelles. may turn up some time in December,

and hopes to be on the air for some months, also making trips to Aldabra Island, VO7.

Deadline for the November issue is first post on Friday, October 15, and please address all your notes, news and scores to "DX Commentary." Short Wave Magazine, 55 Victoria Street, London, S.W.1. And would overseas readers please note November 12 as deadline for the December issue. Until then, BCNU and 73.

# TOP BAND COUNTIES ALADDER (Starting Jan. 1, 1952)

| Station                 | Confirmed      | Worked         |
|-------------------------|----------------|----------------|
| GM3OM                   | 90             | 92             |
| G5JM                    | 89             | 89             |
| GI6YW                   | 88             | 89             |
| G3HIS                   | 87             | 89             |
| G5LH                    | 86             | 87             |
| GM3EFS                  | 85             | 86             |
| G2NJ<br>G6VC            | 84<br>84       | 89<br>85       |
| G3JEL<br>G3HDQ          | 81<br>81       | 85<br>82       |
| G3IVH<br>G3CO           | 78<br>78       | 80<br>80       |
| G3HIW                   | 73             | 79             |
| G3EUK                   | 72             | 79             |
| G3BRL                   | 71             | 74             |
| G2AYG                   | 69             | 70             |
| G3JEQ                   | 68             | 79             |
| G3HTI                   | 66             | 70             |
| G3FTV                   | 65             | 75             |
| G3GYR                   | 64             | 64             |
| G3JKO                   | 63<br>63       | 74<br>69       |
| G3IGW<br>G3JHH          | 62<br>62       | 76<br>63       |
| G3DO<br>G2CZH           | 60<br>60       | 64<br>62       |
| G3ITY                   | 54             | 70             |
| G8VG                    | 50             | 60             |
| G2HKU                   | 48             | 50             |
| GM3JNW                  | 43             | 56             |
| G3HZM                   | *42            | 52             |
| G3JJZ<br>G3JBU<br>G2CZU | 39<br>39<br>39 | 45<br>43<br>41 |
| G3JZQ                   | 29             | 39             |
| G3JBK                   | 20             | 25             |
| G3JKM<br>G3HMF          | 17<br>17       | 37<br>20       |

# TRANSISTOR TOPICS

# Transmission by Sun-Power Achieved 63HMO World's First Daylight-Operated Station!

In "Transistor Topics" in the September issue, it was suggested that a local-coverage 160-metre transmitter, using a good transistor in a CO circuit, should be possible with ordinary daylight as the sole source of power. Within a few days of the appearance of the September Short Wave Magazine, that result—as reported in the daily press—had been obtained. (It might be mentioned, in passing, that this press publicity was not sought; it was the result of an "unauthorised leakage," but we are grateful to the Daily Telegraph for the unexceptionable way in which the story was handled). However, the results are what matter, and in the notes following we describe the equipment used by G3HMO in these

#### Further Notes on Transistor Applications

#### Recent GDX Results, and TTX News

historic tests. Moreover, on September 19 he was able to complete the round by obtaining good local-station reception on a sun-powered transistor receiver; and on that day he also worked a partial two-way QSO with another TTX station 8 miles distant, using only the selenium light-power battery, as described here, for both transmitter (TTX) and receiver (TRX). These remarkable results, achieved with apparatus home-constructed throughout, open an entirely new chapter in low-power communication possibilities. They fully justify the forecasts that have from time to time been made in SHORT WAVE MAGAZINE as to the future of transistors in the field of Amateur Radio.—Editor.

OUN-POWERED transmitter working over distances of thirty miles has been achieved. What was put forward in last month's "Transistor Topics" as a reasonable possibility has now become an established fact. Briefly, the equipment consisted of a 160-metre transmitter using a home-made transistor and a battery of sixteen selenium photo-cells to supply the power.

The Results. The first call put out on this equipment raised G3IYX (New Bradwell, Bucks.) at a distance of 8 miles. A solid twenty-minute QSO followed, in which the G3HMO transmitter was powered entirely by sunlight. During the course of the morning (Sunday, September 5), with G6FO as linking station, the following reports were obtained: G3ITW (Northampton, 20 miles) reported 569; G5LP (Wellingborough, 30 miles) reported 539; G5RZ (Leighton Buzzard, 15 miles) reported 569; and G5WW (High Wycombe, 32 miles) reported 339. G3ITW later confirmed his earlier report while working a normal QSO, which lasted about ten minutes, with G3HMO on the SPTTX.

It is difficult to evaluate these QRPP results in terms of miles-per-milliwatt, but it happened that the sun was shining brightly that morning! The average output from the photo-cells was probably between 10 and 20 mW. In dull, cloudy weather or within an hour of sunset, the output would be down to 3 or 4 mW. The electrical efficiency seems to be good, as the measured results on G6FO's S-meter, about a mile away, show a drop of only 20 dB on the SPTTX compared with the 1-watt valve transmitter.


To achieve these results the obvious lines to follow, after what was said on the subject last month, were (a) To obtain a transistor with good low-voltage characteristics and a good performance at 2 mc; and (b) To determine exactly what performance could be expected from a selenium cell in terms of volts, milliamps and milliwatts, with a view to making up a battery of such cells in series or series parallel.

By good fortune a transistor of the required quality appeared in the course of some experiments on etching germanium. (This transistor and its characteristics will be examined in detail next month). It looked sufficiently hopeful for a series of local ORP tests to be initiated. In previous tests it had been found that, with a particular transistor. on reducing the power from 100 mW to 6 mW. the radiated signal had fallen from S9+10 dB to S3. In other words, when the transistor was just oscillating the RF efficiency fell to a very low value. With this new home-made transistor, however, similar tests showed drops of only one or two S points. QSO's with G3IYX (8 miles) were maintained at RST-559. using an input of 2.7 mW! This was done by drawing 0.6 mA from a 4½-volt dry battery.

Thus, the time was ripe for a closer investigation of the power output from the selenium cell.

#### The Photo-Electric Power Supply

The audio oscillator described last month will function on less than 100 *microamps* at 0.3 volts. The 0.03 mW is easily provided by the selenium cell, even in quite poor artificial light. The question of



Front view of the selenium photo-cell assembly actually used for the sun-power transistor transmitter tests on Sunday, September 5. The cells are each about 1}-in. wide by 2-in. long and are individually mounted on a sheet of perspex, and series connected. The DC output in bright sunlight is 4-5 volts at about 3 mA, sufficient to run a good point-contact transistor at 12 mW input.

the maximum output from the cell in sunlight had to be settled. It was known that the cells had a high internal resistance. 50 to 500 ohms depending on the illumination, and that careful matching might be necessary to get the best results. A number of measurements showed that under conditions similar to sunlight one might expect to draw 0.75 mA at 1½ volts from a bank of four cells connected in series.

Having checked these results, a further dozen cells were obtained and a battery of sixteen cells was constructed. It was assumed that the power should be at least sufficient to energise the QRPP equipment with a comfortable margin in hand. The construction is shown in the photographs. The whole was

#### Table of Values

Fig. 1. Circuit of the P-E Cell Transmitter.

C1. C2 = 200  $\mu\mu$ F, tuning.

C3 = 50  $\mu\mu$ F trimmer.

C4 = .002  $\mu$ F.

R1 = 2.000 ohms.

R2 = 10,000 ohms.

VR1 = 25,000-ohm

pot'meter.

K = K ey directly in aerial lead.

L1 = Top Band coil
assembly.

RFC = 2.5 mH RF choke.

M = 0.5 mA meter.

B = 4½-voll dry battery.
P = Photo-electric cell battery (see lext).

G = Home-made point contact transistor.

made up of one sheet of perspex, a few 6 BA screws and some thin, springy brass.

Construction of the Photo-Cell Battery. Using a carpenter's tenon saw, five perspex strips  $10\frac{1}{2}$ in, x 3 1/16in. and one sheet  $11\frac{1}{2}$ in. x 8in. were cut. The strips were fixed to the sheet to make four channels 1½in. wide. With the strip held lightly in position, a little chloroform is brushed along the junction. The chloroform, which is a good solvent, creeps between the two surfaces, and after half-an-hour it has hardened and they become as one. 6 BA clearance holes are drilled and countersunk at  $2\frac{1}{2}$ in. intervals down the centre of each channel. Sixteen brass triangles are cut from the thin, springy brass sheet. each being 2ins, high and just under 1½ins, across the base. 6 BA clearance holes are drilled in each of these, near the centre of the base. In the extreme corners of the base an excrescence is made by using a centre punch on the reverse side. Next, a double bend is put in the triangle just above the hole, so that the top forms a clip which will eventually hold the cell in place.

The photo-cells have on the front two lines of aluminium paint (clearly visible in the photograph), to which one connection is made. This is done by resting the cell on the base of a brass triangle so that each line rests on a punch mark. So that it shall make contact, the cell is supported at the other end by a small piece of perspex 1/16in, thick (also visible in the print), thus supporting it in three places, and three places only. It is kept in this position by

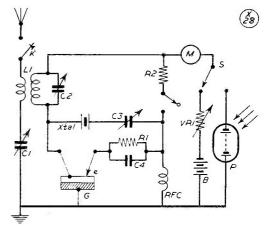


Fig. 1. Circuit of the ultra-low power Transistor Transmitter used by G3HMO in the sun-power experiments. The success of the tests was largely due to the production of a particularly good specimen of a home-made transistor, with alpha 5.25. First tests were with the battery B, the voltage of which was reduced to give an input of only three milliwatts to the TTX, with the transistor CO still oscillating and radiating a strong signal locally. The photo-cell battery P (see photographs) gave an input of about 12 mW and the results mentioned in the text were obtained over a period of two hours on September 5, using the p-e cell battery P as the sole source of power. It was found that keying directly in the aerial, at K, gave a clean TPX signal, the 1820 kc crystal thus being maintained in continuous oscillation during transmission. At G6FO, just over a mile from G3HMO, the SPTTX gave S9 - 20 dB, compared with S9 - 30 dB from the G5RZ 10-wait Top Band transmitter at 15 miles, taken on the same receiver.

pressure on the back by the apex of the next triangle. This automatically connects the face of one cell to the back of the next, thus putting them in series with no other connections. The end of each row needs a piece of brass which, in effect, is the base only of a triangle, but this is evident from the photographs. The end of each row is linked to the beginning of the next, so that the sixteen cells are in series.


The cells are the Megatron 37 mm. x 50 mm. Type B selenium; using this system of mounting. they give a total light-sensitive area of 40 square The conversion efficiency of light into electrical energy is poor - only about 1% using selenium cells, but this is the best that can be done commercially at present. The Bell Telephone Company's new cell has a very much higher efficiency and is reported to be about 6%. This cell is basically a silicon p-n junction (not, as was wrongly stated last month, germanium), and can give in sunlight up to 10 mA per square inch at 0.3 volts. The Megatron cells are probably the best selenium available, and the sixteen in the (English) sun can give 3.5 mA at 6 volts. which is 0.5 mW per square inch. Incidentally, the new twelve, which are darker in the photograph, are rather better than the old ones. Being blacker, they presumably absorb more light!

Photo-Electricity. Although not strictly within the scope of transistory, it is worth noting that there are three types of photo-electricity — photo-conduction, photo-emission and the photo-voltaic effect. The latter is the one that interests us, because only in such cells do we get electrical energy in return for light energy. In the others, we get an electric current proportional to the light energy falling on the cell, but this requires an external source to supply the current. The photo-sensitive devices used in television are all of the photo-emissive type, and obviously do not themselves generate power.

#### The QRP Transmitter

The circuit used is shown in Fig. 1. Basically, it is the same as the original TTX of Fig. 5(b) on p.15 of the March issue of Short Wave Magazine and is described fully in that issue. There are, however, three changes in detail:

- (a) The aerial is coupled inductively to the tank and is series tuned. This is not an improvement, but happens to be more convenient for coupling to the aerial at present in use at G3HMO.
- (b) A resistance R1 and condenser C4 in parallel in the emitter circuit provide self-bias to produce Class-C working. This has the effect of reducing the collector current by about 20% and, at the same time, getting a 2 dB increase in RF output. The values differ from valve practice, but the principle is the same.
- (c) The oscillator is, unfortunately, not always self-starting at low powers, and may have to be started by temporarily connecting a 10.000 ohm resistance from HT minus to the emitter. On removing



Rear view of the photo-cell battery constructed by G3HMO, shown as P in the circuit at Fig. 1. The triangular pieces are cut from springy brass sheet, set to give good contact with the back of each cell. The perspex sheet is about 8 ins. wide by 10 ins. deep, approximately the size of an ordinary window name.

it. the circuit bursts into oscillation. It seems that any "electric shock" will start it off, because even breaking the earth lead has the same effect. (It is hoped that circuit changes will make the oscillator self-starting and avoid this untidy detail).

In the meantime, however, to keep the oscillator going has necessitated keying the aerial. Experience shows that this frequently gives the best results for QRP working (even on valve rigs of 1 watt or so input). Certainly, in the case of a transistor transmitter it ensures a clean T9x signal. In the case of battery-operated equipment, of course, it would be a pity to lose the beauty of keying the power lead.

In addition to the photo-electric supply, a battery in series with a 25,000 ohm variable resistance is shown in Fig. 1. This alternative supply is useful in setting up in conditions of poor light and generally establishing optimum QRP settings on the TTX. No resistance is needed in series with the photo-cell supply, as the high internal resistance of the cells limits the current to a safe value. The short circuit current is only about twice the normal current on load.

#### Future of Sun-Powered Equipment

Although transmitting with sun power sounds good, the reader may well ask, "What is the practical use?" After all, nothing has been done that could not have been achieved just as well with a  $7\frac{1}{2}$ -v. dry battery, and much better with the mains. If the sun goes behind a cloud (unpredictable) or it sets (predictable, but inevitable), what then? In any case, the sun is notoriously a poor performer in this country—we are told that it is only in California that the sun *shines* with certainty every day!

The complete answer to what may be done with sun-power lies in the future. However, we may consider the facts and make some deductions. Sunpower transistor transmitters can transmit over ranges of 3 miles with certainty and S9+ signals, up to 30 miles under favourable conditions - and probably even more under exceptional conditions—using power supplies of only 20 mW. Such powers can be provided by intercepting and converting to electricity some 40 square inches of sunlight. Rather less power is available per square inch during the hours of daylight if averaged over the whole day. If the power could be stored and drawn when wanted, then we have at our disposal a source of power which will give, at a very conservative estimate, 120 mW hrs. per day.

This is not very much, but it would go a long way with transistorised equipment, especially if it was only used intermittently—and it would be as free and

as easily obtainable as the air we Further increase in breathe power only requires more square inches of sunlight, i.e. capital outlay, not running costs. increase of six to ten times on these figures is possible as soon as the silicon p-n junction cell is available. Nor is one confined lower - power transmitting equipment. Without stretching the imagination very far, one can visualise many circumstances when such a supply may be very useful.

#### Transistor Activity


G3CCA and G3IZS, of the Leicester Transistor Group, are busy with sun-powered transistor equipment; their line at present is to use the p-e cells to energise an LF oscillator, the output of which is rectified and used as DC power for TTX and TRX applications. This method produces higher voltages, even if at lower power (due to conversion losses), than can conveniently be obtained from a p-e battery direct; the point being that something around 22 volts is needed for best results with most commercial point-contact transistors.

#### LATE FLASH

#### First Sun-Powered All-Transistor Station

On Sunday, September 19—a day on which there happened to be bright sunshine in the Buckingham area-G3HMO succeeded in using the output of the photo-electric cell battery described in this issue to energise a transistor receiver using a GET-2 as detector, with a junction transistor as LF amplifier. On this, he was receiving locals G6FO and G6KJ at comfortable speaker strength, and some more distant stations on their 160-metre net could be identified. Later, in a transistor QSO with G3IYX (Bradwell, 8 miles)—also a TTX station—G3HMO was receiving CW signals from G3IYX at RST-329 on the SPTRX. Experimental work with the sunpowered transistor receiver is proceeding. In the meantime, this result may be claimed as the first occasion in history that radio communication. amateur or professional, has been achieved using daylight as the sole source of power for both receiver and transmitter at the one station.—Editor.

G3CCA and G3IZS have had short-range results on these lines, and they are also developing local calling circuits. on the principles suggested in



Junction transistors in a two-stage audio amplifier, used with a noise-cancelling microphone in an ordinary handset. This enables a telephone system to be operated in exceptionally noisy locations — such as workshops, engine testing sheds and in aircraft intercom, systems — without interference or the necessity to shout down local noise. This (experimental) unit was demonstrated by Mullard, Ltd. at the S.B.A.C. Show at Farnborough, OC71 junction transistors are used, with an additional OC71 amplifier to boost the output in the receiver at the distant end. In its finalised form, such an amplifier could be built into the handset itself.

"Transistor Topics" in the September issue. These calling circuits may well develop into one of the most useful amateur applications of transistors.

#### Success in Birkenhead

A most interesting report comes from G3CSZ. who is producing very good home-made transistors. Within two months of receiving his supply of phosphor bronze wire, he has made himself three working transistors with alphas of  $2\frac{1}{4}$ , 3 and  $1\frac{1}{4}$  measured on the Combined Tester and Processor, which he has also built as described in the April issue. The best of the G3CSZ transistors will oscillate. in the TTX circuit as given in March Short Wave Magazine, with a 7 mc crystal and gives harmonics up to 28 mc! Out of the 11 diodes tried at G3CSZ. the G.E.C. red-spot is recommended, as it is rated at 100 microamps at -10 volts. G3CSZ favours the 9-10 volts positive processing as opposed to the 140 volts negative alternative. He has obtained his results entirely by following the details given in the April 1954 issue of Short Wave Magazine, and is the first reader to report success on the home-constructor front. We are looking forward to hearing from others who have also succeeded.

#### **Transistor Communication**

GC2CNC (Jersey, C.l.) has written in to say that he has now worked G. GC. GM. GW and HB on TTX! He is thus one of our most successful DX stations, and is to be congratulated on these outstanding results. Best distances claimed by him to date are: G31GW (Nr. Halifax, 310 miles).

G3FTV/A (Wakefield, 342 miles). GM6JH (Linlithgow, 472 miles), and HB9T (Zurich, 500 miles). The HB contact was made in the early evening of September 19, and the QSO with GM6JH took place on September 16.

G2AUA and G2VU, both of Wellingborough. Northants., are busy on home-made transistors. G2AUA has also built a TTX using a GET-2 in the base-tuned circuit, on which he has worked locals only so far. It is interesting to note than G2AUA is using a 3.5 mc crystal which frequency-halves into the Top Band—see Fig. 3. p.166. May issue. Short Wave Magazine.

Also working locals on TTX is G3HGY (Coventry); he usually gets RST-549 on his weekly schedule with G5QI (nr. Birmingham). G3IYX remains active, and gets contacts by calling "CQ TTX" on 1820 kc; he and G3HMO maintain a regular schedule, with strong signals both ways.

TTX in ZL. ZL4GP (Dunedin), of Break-In. has started the TTX ball rolling in New Zealand by working ZL3FM of Christchurch, at 200 miles, with an RST-339 report; this signal was identified at 600 miles! ZL4GP is using a Mullard OC50 as a self-excited oscillator on 1.8 mc with 125 mW input. These are very interesting results, and we hope to hear more of VK/ZL doings in Transistory.

Dead-line for the next issue is October 14, by which date all news of activity, equipment and results should reach us, addressed "Transistor Topics," c/o The Editor, Short Wave Magazine. 55 Victoria Street, London. S.W.1.

# Beam Design for VHF

SURE-FIRE ARRAYS FOR TWO METRES AND SEVENTY CENTIMETRES

By G4MW

This article will meet the needs of those who require authoritative data on the design and matching of VHF beam systems. The author discusses in detail types for both VHF bands.

—Editor.

THE importance of matching a transmitting aerial to its feeder does not need to be emphasised, and a variety of systems for achieving this has been described from time to time in the *Magazine* and in the various handbooks. For receiving aerials, where the aerial is the "generator" rather than the "load,"

this is of less importance—most commercial T/V aerials seem to work.

This article describes a different approach to the matching problem, whereby the aerial array itself is designed to present the correct load to the feeder so that it may be directly connected without the need for any intermediate matching devices.

The importance of dimensional accuracy in the arrays to be described should be emphasised right away as no provision has been made for any subsequent adjustments. This, in fact, is the main feature of these arrays; no adjustments of any kind are necessary.

The aerials are all of the "Kooman's" stacked-array type which has proved very successful on VHF and UHF, and the method employed is to choose the dimensions of the elements so that when the required number of them are connected in phase, in parallel, a feed impedance results which is suitable for the chosen feeder. In the configurations to be described a feeder of 75 ohm impedance is assumed, but the method can, of course, be

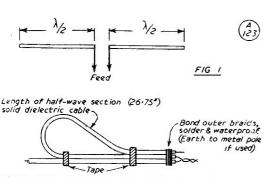
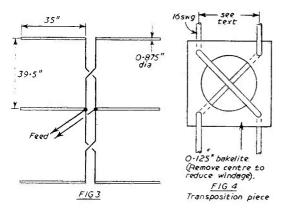


FIG 2 Balun impedance transformer for 145 mc



Figs. 1 to 4 above are explained in detail in the text.

adapted to suit cables of other impedances.

Reflectors are not shown; in any particular array the advisability of fitting reflectors should always be considered, weighing the small additional gain (3 dB) against the increased mechanical complexity, weight and windage of the array. Without reflectors, 90° of rotation will cover all directions. If a set of reflectors or a deflecting screen, is fitted to any of the arrays to be described, a mismatch will result, of greater or less importance depending upon the spacing of the reflectors from the elements; at quarter-wave spacing little disturbance of the characteristics should occur.

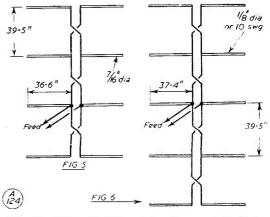
The feed impedance and resonant length of an aerial of the type shown in Fig. 1 ("centre fed full-wave" or "two half-waves in phase") is very dependent upon the average characteristic impedance of the elements; this should not be confused with the "radiation resistance" of the aerial. Data have been published which show the feed-point reactance and resistance of various element lengths (in terms of  $\lambda$ ) having different values of characteristic impedance, and it is from these data that the configurations which follow have been designed.

Since aerials of this type are of "high" feed impedance, and balanced, it was decided that the arrays should be designed for a feed impedance of 300 ohms in most cases, so that the well-known coaxial balance-to-unbalance impedance transformer could be directly employed. Direct feed with 300 ohm line is, of course, equally suitable electrically, although most amateurs will now agree that the other shortcomings of this type of feeder almost preclude its use, in a permanent installation. The dimensions of a balun for 145 mc made of solid-dielectric coaxial cable are shown in Fig. 2.

All the arrays are fed at or near the centre. This is to assist equal current distribution, and more important still, to ensure that any phase-error which might be present due to in-accuracies in the length of the inter-connecting sections, or in the stacking interval, is not cumulative. The effect of such a cumulative phase error would be to tilt the beam upwards or downwards, with resulting loss of range. (This effect, no doubt, accounts for many of the arguments one hears on the air about the relative effectiveness of Yagis and stacked arrays, of identical gain, for working DX).

#### Two Metre Arrays

The smallest practical array for two metresusing this system, is one of six elements. This is shown in Fig. 3. A gain of over 7 dB, or 10 dB with reflectors, can be expected from this, with a good low-angle pattern. Elements of  $\frac{7}{8}$ " dia. give a characteristic impedance of nearly 500 ohms and a feed impedance of 870 ohms at resonance. Three sets of elements in phase, in parallel, therefore give a feed impedance of 290 ohms presenting an excellent match



Figs. 5 and 6 can be followed by reference to the text.

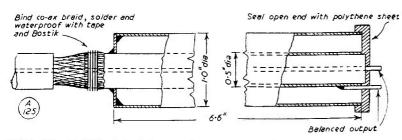


Fig. 7. Balun for 430 mc. The inner tube should be chosen to give a wall thickness making a tight fit over the polythene insulation of the cable used.

to the 300-ohm balun. It will be noted that the resonant length is much shorter than for the more usual smaller-diameter elements; the stacking interval is, of course, almost exactly an electrical half-wave.

The inter-connecting lines may be of any gauge and spacing since they are half-wave transformers terminated at each end in equal impedances. They must, of course, be transposed in order to keep the elements of the array in phase. A suitable transposition method is shown in Fig. 4; high grade insulation is not required here as the transposition is at a lower impedance point midway between the elements, and bakelite will serve.

The space between the ends of the pairs at the feed points is not critical, but the calculations do not allow for any additional capacity at this point. A spacing of about 2" for the 2-metre aerials is suggested, and any supporting insulators, unless of low capacity, are better mounted a foot or so away from this end.

In all cases the balun is clamped to the supporting mast and the ends soldered directly to the pair of elements marked "Feed" in the diagrams. Waterproofing of the open ends of the coax balun is most important; a small bottle of "Aquatect," obtainable from most garages, will prove a good investment for this purpose. Alternatively, a few lavish applications of polystyrene coil dope, covered when dry with "Bostik," will be effective.

If aluminium or dural tubing is used for the elements, connections may be made by plugging the ends of the tube, then drilling and tapping 4BA, so that solder tags may be connected to the feed wires. These joints should also have several coats of "Aquatect"; coil dope is less satisfactory on metal and tends to peel off in time.

#### An 8-element Array

The addition of another two elements to the six-element array will bring the gain up to

at least 9 dB. The elements must now be reduced in diameter as a feed impedance of 1200 ohms is required per pair, as against 900 ohms before. Because the elements are thinner, the resonant length will also be different. The dimensions are shown in Fig. 5.

#### 10-element Array

The addition of a further pair of elements to make a 10-element aerial gives a symmetrical array of excellent characteristics and a power gain of over ten times (Fig. 6). The height of this array is just over 13ft., *i.e.*, this length at least would project above the uppermost mast support. This is probably as much as one would want to have unsupported unless a fairly heavy mast is used. Here again the elements must be thinner to give the required feed impedance of 1500 ohms per pair, and a different form of construction may be required, for example, a wooden frame, since they must be of 10 S.W.G. ( $\frac{1}{6}$ " dia.) conductors.

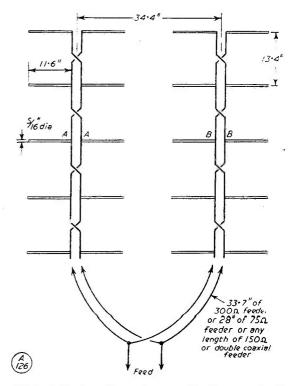


Fig. 8. A 20-element beam layout for the 430 mc band. It should be particularly noted that the correct feed points are at "A-A" and "B-B" and not at the bottom of the stacks.

#### Aerials for 70 Centimetres

On 70 cm higher gain aerials are required to offset the "wavelength factor" when the aerials are used for receiving. This means in effect that a larger number of elements is necessary on 70 cm to extract the same amount of energy from a radiated signal than would be required on 145 mc for a signal of equal power. Because of the reduced physical size of the elements a directly-fed multi-element array of compact dimensions is possible.

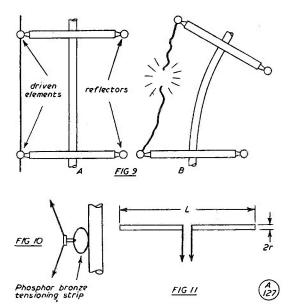
Bearing in mind the danger of a cumulative phase-error it is not desirable to go on stacking elements away from a single feed-point. Therefore, when a large number of driven elements are to be employed it is preferable to feed the array in sections. This is not difficult to arrange, and one such array for 70 cm will be described.

In order that self-supporting, and therefore low characteristic-impedance elements of standard diameter may be employed at this higher frequency, it was found preferable to design the array for 75-ohm feed, rather than 300 ohms. A different type of balun is then necessary, and a suitable one is shown in Fig. 7 made from copper or brass tubing. (The various dimensions are somewhat interdependent and those shown only apply when all are adhered to.)

#### 20-element array for 430 mc

This array consists of two 10-element stacks spaced horizontally at 5 quarter-waves between centres. The stacks are fed in parallel with equal in-phase voltages and therefore require to have a feed impedance of 150 ohms each. If two lengths of 150 ohms balanced feeder are available the leads from the feed-points to the balun may be any length, but equal. Otherwise two equal lengths of any balanced feeder may be interposed, each being a whole number of electrical half-waves long, due allowance being made for the velocity-factor of the cable used. (For 300-ohm ribbon this factor is 0.82 and for 75 ohm twin 0.68). A further possibility is to use two lengths of the smaller diameter 75-ohm coaxial cable to feed each stack, the outers being connected together at each end. These double-coaxial feeders to each stack may again be any length, but equal, as in the case of the 150-ohm lines. For clarity the diagram (Fig. 8) shows the stacks as if fed at the bottom but centre feeding is preferable.

The feeders should be kept well away from the elements and the lengths shown will allow for this. Care is necessary to ensure that the correct phasing is obtained between the stacks



In Fig. 11 Ka can be found from the expression  $K_{B} = 276 \log_{10} \frac{L}{r} - 120 \text{ ohms}$ 

where L = total length of element, and r = radius of the element.

as it is easy to get the twin-lead crossed over, A check with an ohm-meter between a pair of corresponding elements in each stack will reveal any error.

The spacing between the ends of a pair of elements should be an inch or less on this frequency. A transposition piece similar to that of Fig. 4, but of reduced dimensions to suit the spacing of the interconnecting wires, may be used.

No suggestions are made regarding the mechanical mounting of the arrays described. This will depend on the type of mast to be used and on the other materials available. piece of advice, however, is offered: Mount the driven elements close to the mast, otherwise excessive strain will be put on the interconnecting wires and on the element insulators as the mast sways in the wind. This is shown in an exaggerated fashion in Fig. 9. In one case, when the elements were only about 2" forward of a 1½" dia. steel mast, it was found necessary to allow for stretching of the interconnecting wires, and spring loading was introduced as shown in Fig. 10. When this is done, the phasing wires are made equal to the stacking interval shown in the diagrams. Spiral springs are less satisfactory for tensioning (unless of phosphor bronze) as they trap moisture in the coils and quickly rust.

#### Other Arrays

Other arrays can be designed easily on these principles, or those described can be re-designed to suit feeders of other impedances.

The procedure is as follows:

Suppose the feeder has a characteristic impedance of Z ohms and a stacked array of n

pairs of  $\lambda/2$  elements is required.

Using the  $\lambda/2$  balun, the feed impedance required for the array is 4Z, so that the required feed impedance of each pair is 4nZ ohms. From the curves published in Ref.1 it will be seen whether this feed impedance can be obtained with a "possible" value of characteristic impedance, *i.e.*, one lying between, say, 400 and 1200 ohms, the upper and lower limits being set by the practicable element dimensions at these frequencies.

If 4nZ is a possible value, then the characteristic impedance of the elements (Ka) corresponding to this required feed impedance can be read off the curves, and also the half-wave resonant length (L/2 in Fig. 11).

It is only necessary then to substitute the data in the formula for characteristic impedance:

Ka = 276 
$$\log_{10} \left( \frac{L}{r} \right)$$
 - 120 ohms (see Fig. 11).

and solve for r hoping that it will come very close to that of a standard diameter tube or rod. If unlucky the first time another arrangement of elements, or a direct feed at Z ohms rather than 4Z can be tried.

But before abandoning a non-standard, calculated diameter, assume that the elements are, in fact, the nearest standard size of tubing, and by re-substituting in the formula, work backwards to derive the new value of Ka produced by these elements, and the new feed impedance per pair. It will then be readily seen whether the mismatch produced is of serious consequences or not in terms of SWR.

Ref. 1. Radio Engineers' Handbook — Terman.
Ref. 2. Antenna Theory and Design — Williams,
Vol. II.

#### THOUGHTS FOR THE MORROW

Transistory is like VHF. It is not until you try it that your realise how interesting it is.

You Want a Quiet Band for the Local Net?
Why not try Ten Metres—ideal for local working.

You are Tired of the QRM on the DX Bands?

Why not give Fourteen Metres a trial? You may find it a bit barren at first, but several operators have worked more than 100 countries on 21 mc.

You are Looking for a New Angle on Amateur Radio?

Why not build a transistor transmitter and receiver? Almost anything you can work over 50 miles will be creditable DX.

The VHF Bands are Boring You?

With a local, why not start experimenting on the 1215 mc (25-centimetre) band? Valves like the 8012 and 15E, in coaxial line circuits, look as if they should work (at reduced ratings) in this band, and the receiver can be a super-regenerative job.

#### MOBILE RADIO USERS' ASSOCIATION

In its first six months the Association has succeeded in obtaining official recognition as the negotiating body on behalf of mobile radio users. It has been invited by the P.M.G. to nominate two members to serve on an informal committee set up to advise on matters connected with Mobile Radio. The M.R.U.A. is endeavouring to ensure that the frequencies allotted to member-users shall not be interfered with by other operators in Band III. Those

in any way interested in Mobile Radio—either as users, traders or manufacturers—are invited to join the Association and make use of the services offered. The minimum subscription is only one guinea per annum. For all details, write: R. E. Simms, Secretary, Mobile Radio Users' Association, Buckingham Court, Buckingham Gate, London, S.W.1.

#### "LETTERS TO THE EDITOR"

Heavy pressure on space this month has necessitated "Letters to the Editor" being held over until the next opportunity. The same applies to "Random Jottings" and "The Other Man's Station." They will be in next month.

#### CARDS IN THE BOX

If your call-sign appears below, send a large stamped addressed envelope to: BCM/QSL, London, W.C.1, and the card(s) held for you will be forwarded on the next fortnightly G clearance. If you would like your call-sign/address published in our "New QTH" feature and in the Radio Amateur Call Book, for which we are agents, please mention that at the same time.

G3BWZ, 3EQL, 3GMB, 3IXV, 3IYA, 3JKU, 3JQM, 3JRW, 3JV1/A, 3JVL, 3JVR, 3JXZ, 3IZZ, 3KFT, 3RL, 6HH/A, GD3IDS, GM3PV.

RATHER more heartening is the fact that this month we can kick off with a report of real C5 conditions, at least in the southerly part of the U.K. During the period August 26-31, with the peak around the 30th/31st, Europeans were coming in strongly as far as East Anglia, the Midlands, the West of England, and South Wales.

This was an unexpected break so much so, that there were not nearly enough stations on during the evening of August 30-31 to reap the full benefit of it. By those who were there, the late hours of Monday, August 30, have been likened to "March 1953" conditions-at any rate, G8VN (Rugby) was able to raise F8MX (Paris), getting an RS-59 signal from him on the indoor beam; other Midlanders worked F8MX were G2ATK, G2CVD and G3HHY, also G3IOO and G5CP from even further north. about the same time, G3GHO and GC3EBK had a comfortable S9both-ways contact.

Results generally are clearly reflected in the unusually extensive Activity Report herewith; this tells much of the story. It will be seen, for instance. that during the opening G6RH (Bexley, Kent) was very successful with the EDX, and that GW8SU, away down in Porthcawl, South Wales, also made some most excellent European contacts.

The met. appreciation — see "VHF Weather Report"—ties up well with these results; the chart at Fig. 1. p.457, prepared, of course, without any foreknowledge of the results obtained, shows clearly what was happening aloft; it also shows that this was a classic instance of the occurrence of EDX conditions.

It is conceivable that we may experience something similar again before the winter is upon us, and even "out of season" the band can open for good GDX, with the nearer Europeans workable from the South of England. Indeed, to stations like G3JHM (Worthing), G5MR (Hythe) and G5TZ (Isle of Wight), working F's across the Channel is nothing unusual; the number of contacts



A. J. DEVON

Continental Opening, August 30-31—

Spell of Good Conditions— G5YV Heads Annual Counties— Station Reports and News—

they can make is limited only by the French activity.

### Annual Counties, 1953-'54

You see the final placings here, with a summary of the results over the five years since this Table was instituted, with some notes arising from the analysis.

In connection with this Table and our congratulations to Harold of G5YV on turning in another fine performance—it is interesting to see what a large turn-over there is of stations entered from year to year in Annual Counties. This is no bad thing, as it keeps the interest going in County working, which, in turn, helps to maintain activity. Once again, however, we would say that there are far more stations who could appear than have actually entered, and we hope that for this year's Table many more will come forward as they work their "14C since Sept. 1st."

For the new Annual Counties, we have already had eight claims, ranging from 14C (G3BJQ) to 25C (G3GHO). Due to the amount of tabular matter we are carrying this month, first appear-

ance of Annual Counties 1954-'55 is being deferred till next issue. In the meantime, let us have your claims. Similarly, All-Time Counties is being held over till November "VHF Bands."

There have been several requests for the re-appearance of the 70-Cm Station List, which was last printed on p.170 of the May issue. This also is in hand, though actually that List can be taken as being pretty well up-to-date, as few amendments have been notified since.

### News from Belgium

ON4BZ (Brussels) Guy of reports that he is busy on a twometre version of the G3BKQ 70cm Converter, with which he is very pleased-however, he feels that results would be even better if he could get hold of a CV-364 diode, a type which is not obtainable in Belgium. He wonders if any reader of these notes could help him-we are sure that somebody will. Guy has a selection of diodes used for test purposes, and the best of them, of "unknown surplus" brand, gives an NF of about 7 dB; all his others are very much worse than

ON4AC (Nieuwport) was on for the EDX opening at the end of August, and had a number of good contacts, representing in all five European countries. He runs 35w, to a QOE06/40 (shortly to be pushed up to 75w.), the beam is a 4-ele flat-top, and the receiver a 3-stage SEO into a BC-342N at 7 mc. Nearby ON's active are ON4GG (Coryde) and ON4IE (La Panne); ON4AC himself, right on the coast, is on every Sunday 1100-1400 clock time, and most evenings after 2200, on 144.12 or 144.45 mc.

### Station Reports—Midlands and North

G3CCH (Scunthorpe) is a very consistent operator, adding steadily to his scores; his latest GDX is GD3UB, and GM3DIQ is a regular sparring partner.

From Clarke of GM3DIQ (Stevenston, Ayr) we hear that the GM's got a break around August 25-26, but evidently it did not

extend them very far South, and they were right out of it during August 30-31. For GM3DIQ, GW8SB/A giving Anglesey was a very helpful new one, and on the 26th G2CBR (Ormskirk, Lancs.) was a strong signal; at the time, EI2W was "such a terrific S9+" that the GM3DIQ beam would not reject him at all, at any setting.

G2DCI (Sutton Coldfield) gets all his results, like G8VN, on a 4-ele Yagi in the roof space, with 30w. into an 832; he has succeeded in working 155S in 36C All-Time, and stands at 28C in Annual Counties—which shows what can be done, if one is not too impatient and can keep steadily at it.

G6PJ (Sheffield) moves in the Tables, and G8NM (Lincoln) likewise brings himself up-to-date. G3EPW (Bury) stands well at 45C in the Annual, with G5MA/P and GW5BM/P as useful worked recently. G3DO (Sutton Coldfield) scored with G2BAT/P for Cornwall as a nice addition, and GW3GWA (Wrexham) reports that his additional counties have been gained under /P conditions, and so cannot be claimed for Tables; on August GW3GWA/P had a good day out, when 46S were worked, including 26 fixed stations and three VHF mobiles!

Which brings us to G3ABA (Coventry), who has been accompanying G2ATK/M on some of the latter's recent trips; on the evening of September 1st they were near Abergavenny, but in Breconshire, and worked G3FAN as best DX; activity was disappointing, though several semilocals were worked; G6NB was heard but could not be raised. The next evening, the stopping place was the top of Fish Hill, overlooking Broadway, Worcestershire, a site (and a sight) which must be well-known to many; from here, some of the Londoners were workable.

(Rugby) is naturally pleased with his DX results on the indoor beam, and remarks that, being in the Midlands, he often hears both sides of a N-S or E-W contact. So it may interest "those concerned" to know that on Sep-

### TWO-METRE ACTIVITY REPORT

(Lists of stations heard and worked are requested for this section, set out in the form shown below, with callsigns in alphabetical and numerical order).

GW8SB/A, Anglesey.

WORKED GZAK, 2BCR, 2FZU, 2OI, 3BW, 3CCH, 3CUZ, 3EHY, 3EPW, 3GPT, 3HHY, 3IUD, 3IWJ, 4SA, 5AU, 5BM, 5JU, 5YV, 6FK, 6NB, GI3FZQ, 3GOR GM3DIO 3GQB, GM3DIQ. HEARD: G2BVW, 2FJR, 3GHA, 3GMJ, 3IPH/A, 5TZ. (August 21-27).

GW8SB/A, Llanfaethlu, Anglesey.

WORKED: G3CCH, 3CUZ, 3EPW, 3IUD, 3IWJ, 3PY, 5YV. HEARD: G2FJR, 3GB, 4SA. (September 11-12).

G4SA, Drayton, Berks.

G4SA, Drayton, Berks.

W O R K E D: G 2 A O K,
2ATK/M, 2AVQ, 2CVD,
2CZS, 2DCI, 2FTL, 2FWW,
2HCG, 2HDZ, 2HIF, 2YB,
3ABA/P, 3AEX, 3AOO,
3APY, 3ASC, 3CRH, 3DJX,
3DOQ, 3DOQ, 3DOQ, 3EGG,
3EJA, 3ENY, 3EPW,
3ERD/P, 3FAN, 3FKO/P,
3EBJ, 3GHO, 3GPT,
3GBJ, 3GHO, 3GPT,
3GBJ, 3GHO, 3GPT,
3GBJ, 3GHO, 3GPT,
3GBJ, 3SC/P, 4JI, 4PR, 5AU,
5BM, 5DF, 5DS, 5HK,
5KW/M, 5MA/P, 5ML/P,
5RZ, 5YK, 5YV, 6AG, 6FK, 51WJ, 53C/Jr, 41J, 4FR, 5AU, 5BM, 5DF, 5DS, 5HK, 5KW/M, 5MA/P, 5ML/P, 5RZ, 5YK, 5YV, 6AG, 6FK, 6JK, 6NB, 6OU, 6XM/P, 6YU/M, 6ZH, GI5AJ, GW5BM/P.

G3JGJ, Plympton, S. Devon, WORKED: F3ER, 8ME, G2BAT, 3FIH, 3GOP, 3HZH. HEARD: F8MB, 8UK, 91Y, G2BMZ, 3AET, 3AGA, 3AUS, 3AVF, 3CQC, 3GVC, 5TZ, 6AG, 6NB, 8DA, GCZFZC, GW2ACW, 8SU, 8UH. (August 22 to September

G6RH, Bexley, Kent.

GORH, Bexley, Kent.

WORKED: DJIDC, 1VK,
DL3NQ, 6OR, F3JN, 3LP,
3LQ, 8GH, 8MX, 8NH, 8UK,
9CQ/P, 9JY, 9NW, G2BAT,
2FCH/M, 3AGA, 3CCH,
3DQQ, 3DV, 3ENS, 3ENY,
3YH, 3YZ/P, 5CP, 5KW/M,
5YV, 6FK, 6LI, 6UJ, 6XX,
8BP, 8NM, 8VN, GC3EBK,
GW8KW/P, 8UH, ON4AC,
4HC, 4HN, 4PA, 4TW, 4UD,
4ZK, PAØFC, ØNO, ØHAK.
HEARD: DL3VI, EIZW,
F8AA, 8OB, 9EA/P, PAØFB,
ØWO, PEIPL. (DX and |M
only: August 4 to September
15).

G3IUD, Wilmslow, Ches. WORKED: EISY, G2AIW, G2BMZ, G3EGW/P (West-morland), G3IOE, G4LX/P, GD3UB, GI3GQB, 5AI, GM3BDA, 3DIQ, 3EGW, GM3BDA, 3DIQ, 3EGW, 3JDD/P, 6KH, 6LW/P, GW2ADZ, 2XV/P, 3EGW/P (Radnor), 3GOP/P, 3GWA/P, GM3BDA, (Radnor), 3GO1 5BM/P, 8SB/A.

G2FJR, Sutton Bridge, Lincs. WORKED: EIZW, G2AIW, 2BMZ, 2CZS, 2DJM, 2DVD, 2FQP, 2XV, 2YB, 3AGS, 3CKQ, 3CRH, 3DLU, 3DO, 3DOV, 3DVQ, 3ENS, 3FAN,

3FIH, 3FUM, 3FXR, 3FYY, 3GGJ, 3GHO, 3GWB/P, 3HCJ/P, 3GPQ, 3HWF, 3GWBJP, 3HCJJP, 3HWF, 3IEX, 3IEX, 3INU, 3IOO, 3WW, 4KO, 4LO, 5DS, 5GX, 5TZ, 5YV, 6UJ, 6XX, 6YU, 8BP, 8SC, 8VZ, GM6WL, GW3EGW/P (Merioneth), 3TOW/J (MATERIAL COMMEN), 3TOW/J ( 3EGW/P (Radnor), ON4HN, PAØNO, PEIPL. (August 15 to September 16).

G3ITF/P, Nr. Farnham, Surrey WORKED: F9CQ, G2AHP, 2ATT, 2BMI, 2DDD, 2DSP, 2DTO, 2DVD, 2HIF/P, 2IT, 2MV, 2RD, 2TP, 2UJ/P, 2WS/P, 2XV/P, 2YB, 3AEX, 3BNC, 3DFF/P, 3DIV/P, 3DVQ/P, 3EJA, 3EYB, 3FD/P, 3FQS/P, 3FYY, 3GOR/P, 3GVG, 3FYY, 3FQS/P, 3FYY, 3GQP/P, 3GXG, 3HCU, 3HST, 3HXS, 3HZI, 3ION/P, 3IPN, 3IHM, 3IQN/P, 3YZ/P, 4AU, 4KD, 4SA, 5DS, 5NF, 5TZ, 6GR, 6JK, 6NB, 6NF, 8UQ/P, 8VZ.

HEARD: G3ARL/P, 3AVF/P, 6TA/P, 8OU. (September 15, 1100-2000 BST).

G2XV/P, Nr. Cromer, Norfolk. WORKED: G4KO, 4MW, 5BD, 5GX, 6AG, 6LI, PEIPL. HEARD: DJIDC, G2AIW, 2DRA, 2FJR, 2PU, 3CCH, 3DJX, 3ENS, 3FAN, 3GGJ, 3GPQ, 3IOO, 3WW, 4AU, 5TZ, 5YV, 6NB, 6RH, 6UJ, 6XX, ON4UD, PAØFC. (August 29 to September 4).

FISY. Dublin, Eire.

WORKED: EI2W, 3S, G2BCR, 3BW, 3EPW, 3GPT, 3ITY, 3IUD, GI3GQB, GW8SB/A. (August 31 only).

GW8SU, Porthcawl, Glam. **WORKED**: DL3NQ, F3JN, 8GH, 8OB, 9JY. HEARD: F8MX, GC2CNC, ON4EO, PAØUL. (August 29 to 31 only).

G3WS, Chelmsford, Essex. WORKED: DJ1DC, F3LQ, 8AA, 8GH, G2XV, 3BSU, 3100, 5GX, 5SK, 6UJ, 6XX, 8VN, GC3EBK, ON4AC, 4IE, 4PA. (August 20 to 31).

EI2W, Dublin, Eire.

ELZW, DUBBIS, EIFE.

WORKED: E13S, 5Y, 9N,
G2ATK, 2FJR, 2HGR,
3DQQ, 3EPW, 3GPT, 3HHY,
3IPH/A, 3IWJ, 4SA, 5AU,
SBD, 5BM, 5IU, 5TZ, 5VN/A,
5YV, 6FK, 6NB, GI3CWY,
3FZQ, 3GQB, 3IJM, 5AJ,
GM2BUD, 3BDA, 3DDE,
3DIQ, 3EGW, 3FOW, 6WL,
6WL/P, GW8SB/A. HEARD: G2DCI, 6MI, G13AXD. (A to September 14). CI, 3EHY, (August 19

G2CZS, Chelmsford, Essex. F8GH, 8JK. 2FTS WORKED: 8JR. WORKED: F8GH, 8JR, GZATK/M, 2FIR, 2FTS, 2HDZ, 2XV, 2XV/P, 3ANB, 3BSU, 3CGO, 3CRH, 3CVO, 3DIV/P, 3ENS, 3FD/P, 3FEX, 3FNL, 3FSD/P, 3GGJ, 3GHO, 3GIZ, 33HY, 3II, 3IJW, 3ION/P, 3ISA/P,

3JMA, 3WW, 4SA, 5DS, 5KW/M, 5TZ, 6LL, 6NF, 6NU, 6XX, 8SK. HEARD : F8MX, 9CQ/P, 3DO G2ATK, 2HCG, 3DO, 3ERD/P, 3FAN, 3FYY, 6TA/P, 8NM. (August 12 to

G3CUZ, Leek, Staffs

September 17).

WORKED: EI2W, G2AK, WORKED: EIZW, GZAK, ZeVD, 2HGR, 2JZ, 3CRH, 3DJQ, 3DQQ, 3EPW, 3FKY, 3GHO, 3GPT, 3GXR, 3INL, 3IUD, 3IWJ, 6FK, 6SN, 8SB, GW3EGW/P, 8SB/A.

RD: G2DVD, 3COB, 5AU, 5BM, 5VN/A. HEARD : (August 17 to September 16).

G3DLU, Compton Bassett, Wilts.

WORKED: E12W, G2AOK, 2FJR, 2FTL, 2PU, 3ARX, 3BJO, 3BRX, 3CCH, 3DQO, 3EGG, 3FD, 3GHO, 3GKZ, 3GPT, 3HHY, 3IUK, 3IVF, 3LP, 5YV, 6SN, 8DA, 8VN, CDUIR 3LP, 5YV GD3UB.

GD30B.

HEARD: G2AK, 2ATK,
2BMZ, 2BVW, 2COP, 2DVD,
3BW, 3CRH, 3DIX, 3DO,
3EHY, 3EPW, 3FAN, 3FIH,
3FMO, 3GNJ, 3HAZ, 3HXS,
3HZH, 3IOO, 3IUD, 3IWJ,
3YH, 4SA, 5BD, 5SK, 5TZ,
6AG, 6NB, 6RH, 6UJ, 6XX,
8BP, 8NM, 8SB, GW3GWA,
8SU, 8UH. (August 16 AC (August 16 to September 10).

G3JHM, www. NGR 51/125047. WORKED: F3JN, 3LP, 8GH, 8ME, 9CQ/P, G2BAT, 2DSP, 2DVD, 2HDZ, 2UN, 3AGA, 3CGE, 3FAN, 3FEX, 3FRG, 3GDR, 3GVF, 3HBW, G3JHM, Worthing, Sussex. 3FRG, 3GDR, 3GVF, 3HBW, 3HXS, 3JEP, 5DS, 6NB, 8KW, 8OS/M, GC3EBK. D : F3YE, 8AA, 8MX, 9EA/P, 9JY, 9NW, IP, 2AIW, 2BMZ, BOB, 9EA/P, 9JY, 9NW, G2AHP, 2AIW, 2BMZ, 2DDD, 2DTO, 2FIR, 2HCG, 2MC, 2PU, 2TP, 3ARL/P, 3AUS, 3BIII, 3BNC, 3DF, 3DIV/P, 3GVC, 3HCU, 3HWJ, 3IAM, 3JFR, 3XC/P, 3WW, 4MW, 4SA, 5KW/M, 5LK, 5MR, 5NF, 5TZ, 6AG, 6RH, 8OU,

G5MR, Hythe, Kent,

GSMR, Hyde, Rell,
NGR 61/153352.

WORKED: F3CA, 3JN,
3LP, 3ND, 3WH, 8GH, 8LO,
8MX, 9BB, 9C2/P, 9D1,
9EA/P, 9MB, 9NW, G2CZS,
2HCG/M, 3BSU, 3DIV/P,
3DVQ/P, 3F1H, 3IEX,
3ION/P, 3ISA/P, 3JMA,
5KW/M, 5KW/P, 5NF, 5RO,
5K, 6AG/P, 6LL, 6NB,
6RH, 6YP, GC3EBK.
HEARD: D19SH, F3FA. HEARD: DL9SH, F3FA HEARD: DLYSH, F3FA, 3LQ, 3YE, 8AA, 8NH, 8UK, 9EA, G2AHP, 2AIW, 2BAT, 2BMZ, 2FTS, 2HDZ, 2UJ, 3AGA, 3AUS 3BII, 3CGQ, 3EMU, 3ENS, 3ERD/P, 3GHO, 3GWB/P, 3HBW, 3JFR, 3WS, 3WW, 4AU, 5DS, 5TZ, 6AG, 6CH, 8KW, 8OU, ON4PA, PEIPL. (August 3 to September 18).

G3FYY, London, N.W.2. G3FYY, London, N.W.2.

WORKED: G2ABD, 2ANT,
2ATK/M, 2DVD, 2FJR,
2FSY, 2RD, 2TP, 3BJQ, 3DF,
3DO, 3DVD, 3DVQ, 3EYV,
3FD/P, 3FQS, 3FSG/M,
3GHO, 3GSM, 3GWB/P,
3HWF, 3HYF, 3IAM, 3IOO,
3ISA, 3ISA/P, 3ITF/P, 3IUK,
3JMA, 3WW, 4AJ, 4GT,
5KW/M, 6NF,
6TA/P, 6XH, 8GD, 8KW,
8UQ/P. (August 14 to September 15).

3GQB, GI3AXD. GM2BUD, 3BDA. 3DDE, 3EGW, 3FOW, 3FYB, 3IBV, 3INK, 4PW, 6KH, 6SR, 6WL, 6ZV, 8AH, GW8SB/A. HEARD: EI5Y, G3BW, 3CCH, 3IUD, 5VM/A, 5YV, GM3DYC. (August 4 to September 4; 94 hours onerating).

G4AJ, London, W.1.

GM3DIQ, Stevenston, Ayr. WORKED: DJIVK, F3LQ, 9NW, ON4HC, 4HN. (August 31 to September 2).

5AJ, G8VN, Rugby, Warks.

WORKED: F8MX, G2ATK, 2FTL, 3BA, 3BJQ, 3CKQ, 3CGQ, 3DLU, 3DVQ, 3GHO, 3HHY, 3HXS, 3IUK, 3IVF, 3WS, 4SA, 5JU, 5ML, 5SK 6RH, 6SN, 6YU.

HEARD: G2ABD, 2AIW, 2CZS, 2DVD, 2FZU, 3BW, 3EYH, 3FIH, 3CCH, 3FYY, 3GNJ, 3IRA, 3IWJ, 3JQN/A, 4GR, 5BD, 5CP, 5DS, 5YV, ON4BZ. (August 15 to September 15).

to report his Anglesey trips, as GW8SB/A, over August 21-27 and September 11-12, from a place called Llanfaethlu, overlooking Holyhead; stations heard and worked appear in the Activity Report. G8SB was running but 8w, to a portable outfit, the aerial was a 4-ele flat-top with an effective height of 18-ft. only, and he remarks that his "receiver noiselevel left a lot to be desired." However, 19C were covered, and in most cases the stations-heard were excellent signals, repeatedly called without avail; in particular, this applied to G2FJR, "called a dozen times" during both trips. G8SB says he hopes to go to the

G3IUD (Wilmslow) is another who keeps regularly active, and is giving Cheshire to a large number of stations; in the All-Time, he stands at 54C with 201 stations worked, in a relatively short period.

same place again next summer,

when he plans to have more power

with a better aerial.

### London and Home Counties

G3FYY (London, N.W.2) feels pleased with his final placing in Annual Counties, as his is very much a bricks-and-mortar location: weak carriers, which would be readable on CW, are occasionally heard from the northerly directions, and on September 15 GW8UH, never previously heard. was called by G3FYY. (Surbiton) shows the fine total of 561 different stations now worked on Two Metres, and G2HDZ (about to move to a new QTH in Pinner) sends his latest scores; he hopes to find the new location more favourable for VHF, and in the meantime is temporarily ORT.

G6RH (Bexley, Kent) wants to apologise to the GDX stations that have been calling him with no joy, and explains that a lot of his difficulty is due to the fact that he is between two main roads only 100 yards apart! Rochester Way, to the immediate north, is one of those routes on which the traffic density reaches 1,000 cars an hour, so that the roar of ignition noise has to be heard to be believed, says G6RH—and we can well believe it, when one realises that a converter of only ordinary sensitivity will easily pick up car rattle over distances of a quarter-mile. In spite of these handicaps, G6RH has been able to work quite a lot of GDX to the north-west, and hopes that he will continue to be called whenever heard.

G5MA and Mrs. Bob have had a holiday touring in Eire, without the /P tackle, and gratefully acknowledge the hospitality shown them by EI2G and EI2W. G4AJ, who operates from a block of flats in Park Lane, with a high local noise-level, nevertheless gets out when conditions allow; he was there for the August opening, and worked three new countries straight off, with DJ1VK as best EDX

From Slinfold, G2DVD writes that he is almost afraid to look at "VHF Bands" these days in case he is reported as having been called "from across the Atlantic, without replying." He would like to know what RF power there is

#### SEVENTY CENTIMETRES WORKED ALL-TIME COUNTIES Starting Figure, 4

| Worked | Station      |  |
|--------|--------------|--|
| 23     | G3BKQ        |  |
| 15     | G2XV, G4RO   |  |
| 13     | G3100, G6NF  |  |
| 11     | G2HDZ, G5YV  |  |
| 7      | G2HDY        |  |
| 6      | G3FAN, G3JMA |  |
| 5      | G3FUL, G3IRW |  |
| 4      | G2DDD, G3JGY |  |

On working four Counties or more on the 70-centimetre band, a list showing stations and counties should be sent in for this Table, and thereafter new counties worked notified as they accrue

tember 2, G3CCH in Scunthorpe was calling GW8UH in Cardiff, while at the same time G4GR near Cardiff was calling G3CCH! late as September 15, G8VN was receiving ON4BZ.

G3IOE (Newcastle) reports that he is still active, and very pleased to work G3WW "at long last"; G2XV was heard and called immediately after this OSO. Other new counties for G310E-who is now 120w. - have been running GM3DDE (Edinburgh), GM3BDA **G3IUD** and (East Lothian) (Cheshire).

G3BJQ reports from Rugby, with latest claims, and says he has since worked G3GHO, "whom nobody loves any more"; (see p.403, September). G3BJO has been in a spot of trouble with the gear, and remarks, inter alia, that early-evening activity seems to be lower than it used to be in 1952.

Having lost his 12-element stack in a gale, G3CUZ (Leek, Staffs.) is trying a pair of skeleton slots, which seem to perform very well, but, he thinks, are not quite up to the stack (this was the beam described in our November 1952 issue). G3CUZ's converter is a CC version of the G2IQ, "and is easily the best of the five types so far tried"; from which G3CUZ infers that it has taken him till 1954 to get the results G2IQ achieved in 1948!

Bernard at G3GHO (Roade) is once again a happy chap, not only because "they've begun to work him again," but also because his GDX log looks like this: August G3BW 26. for Cumberland, C4LX Northumberland; for August 30, F8MX; August 31, GC3EBK and GD3UB.

### Portable Doing

G8SB (Prestwich, M/cr) writes

in the beams of those GDX stations known to have been trying to raise him, and adds "the one-way traffic is getting rather monotonous." However, G2DVD got the EDX when the going was good, and feels he has made a reasonably good start for the current year.

### TWO METRES

ANNUAL COUNTIES 1953-54

#### FINAL PLACINGS

| Worked | Station                   |
|--------|---------------------------|
| 60     | G5YV                      |
| 54     | G3GHO, G4SA               |
| 52     | G3IUD                     |
| 48     | G2FJR, G3IOO              |
| 47     | G3WW                      |
| 45     | G3EPW, G6XX               |
| 43     | G3CCH, G3FAN              |
| 41     | G5MA                      |
| 40     | G2XV, G5BM                |
| 39     | G2DVD, G3DO               |
| 38     | G5DS                      |
| 36     | G3WS                      |
| 32     | G2AHP, G2HDZ, G3CUZ       |
| 30     | G2CZS, G3FYY, G5ML        |
| 29     | G3FIH, G3GVF, G3IRA       |
| 28     | G2DCI, G2DDD              |
| 26     | G2FCL, G3BW, GM3EGW, G5MR |
| 25     | G3IER, G6TA               |
| 24     | G8VN                      |
| 23     | G3BJQ, G3JMA              |
| 22     | GM3DIQ                    |
| 21     | G3JFR, G4RO               |
| 19     | G3FUW                     |
| 18     | G4AJ                      |
| 17     | G3JHM, GW3GWA             |
| 15     | G2AOL, G8NM               |
| 14     | G3FIJ                     |
| 1      |                           |

This Table is a record of Counties Worked during the 12 months September 1953 to August 1954. The total of stations placed is 48. The Table re-opened again w.e.f. September 1st, 1954. Claims are invited from operators who have worked 14 or more Counties since that date; with the first claim a list should be sent showing the station worked for each county claimed. Thereafter, counties can be added as they accrue.

# ANNUAL COUNTIES ANALYSIS

| SEPTEMBER<br>-AUGUST<br>TWELVEMONTH | TOTAL<br>STATIONS<br>LISTED | MAX<br>COUNTIES<br>WORKED | FIRST<br>TWO<br>PLACES               | COMPARATIVE<br>CONDITIONS |
|-------------------------------------|-----------------------------|---------------------------|--------------------------------------|---------------------------|
| 1949-'50                            | 55                          | 43                        | (1) G3BLP, G6NB<br>(2) G2OI          | Good                      |
| 1950-'51                            | 56                          | 45                        | (1) G2AJ<br>(2) G2Ol, G3EHY,<br>G6XM | Fair                      |
| 1951-'52                            | 47                          | 56                        | (1) G3BW<br>(2) G3EHY, G5YV          | Fair                      |
| 1952-'53                            | 53,                         | 59                        | (1) G6NB<br>(2) G5YV                 | Very<br>Good              |
| 1953-'54                            | 48                          | 60                        | (1) G5YV<br>(2) G3GHO, G4SA          | Poor                      |

NOTES: Only five operators — G2HDZ, G3FIJ, G3WW, G5DS and G5MR — who were in the first Annual Counties List four years ago appear in this year's listing. Of the 48 stations in the List for this year, only 16 hold pre-war radiating licences. On the placings for the five years, G5YV is shown as the most consistent and successful GDX operator. The increase in the total of counties worked since the first year is a measure of the increase in general activity.

G3DVQ (Purley, Surrey) a keen /P operator, decided to try his luck from the home QTH for a change, using the portable gear—the result was 17C in about three weeks, nearly every QSO on phone.

### **Eastern Counties**

G2XV was /P near Cromer in Norfolk for the week August 29 to September 4, running but 6w. with a 4-ele Yagi - see Activity Report. On August 17, G3WW (Wimblington) worked GD3UB for a first QSO, and has also been having car-ignition interference; all local main road traffic was diverted immediately past QTH all day on August 29. August 30 F8MX was worked, and G3WW found conditions good again on August 31, when DL3VJ was raised at 2105, several ON and PA stations being heard; on September 8, GW2HQ/P Merioneth was worked in the late evening.

During September 1-6, G2FJR (Sutton Bridge) had 18 contacts in 14 different counties and three countries; he badly wants GC and GD, and is on most evenings from 6.30 p.m. clock time. A "near-miss" was GM3DIQ, lost in local QRM.

In the Chelmsford area we now have G2CZS, G3CVO (recently

reactivated after marriage and a move) and G3WS. G2CZS raised number of stations during August 29-30 and September 1-2, with new counties worked for the All-Time, and also found conditions good again on September 15, when Midlands and South-Westerly stations were coming in strongly. G3CVO, at Great Baddow, has put up a 4-over-4 for Two Metres and a 16-element stack for 70 centimetres; a new converter and QRO transmitter are on the way, and in the meantime G3CVO, on the original gear, is heading the beam on London most evenings around 1900 clock-time, frequency 145.16 mc.

G3WS (Chelmsford) goes up one in Countries Worked, having raised GC3EBK, and G5AM (Ipswich) writes to say that he has got going again on Two after an interval of nearly a year; so far, not much worked or heard, but G3FAN (Ryde, I.o.W.) has been logged; G5AM feels that he is "in a direction in which few ever put their beams," and asks to be remembered, as he is on most evenings before and after TV.

### South and West

GW8SU (Porthcawl, Glam.), whose EDX has already been mentioned, is on every evening, and is plagued by the "weak, modulated carriers" we all hear but cannot resolve, but which would be readable, if not workable, signals if CW were occasionally to be used. This is a point that should be remembered by all regular phone operators; if everybody using phone would sometimes put out a call, or identity, on CW, things would be much more interesting all round.

G3FAN brings himself up-todate in the Tables, and we note with interest that he has worked 6 counties on 70 centimetres: another striking point from his report is that he has worked G5MA in no less than eight different counties! The only G/GW counties now wanted at G3FAN for the All-Time are Anglesey, Denbigh, Northumberland and Westmorland — which, from about as far south in the U.K. as one can get, is not bad going.

On August 15, a party consisting of G31TF, G3JFR, G4PS, G5NF and G6OU put G31TF/P on the air near Farnham, Surrey, using the well-tried portable equipment loaned by G3GVF—their results appear in the Activity Report. G31TF himself is active on Two from Basingstoke, but his mains connection being DC and himself being stationed at Worksop, Notts., he is somewhat handicapped.

G3JHM (Worthing) finishes the year with 20C worked, the best of the recent additions being G3AGA for Cornwall: during August 28-31 he was hearing and working many F's, as far west as F8ME of St. Brieuc in Brittany. GDX was also audible in Worthing, while on 70 centimetres G3JHM has worked G3GDR (Watford) and G3HBW (Wembley) for two most excellent contacts on that band; for those who may be interested, F8GH is now on 435 mc every Saturday and Sunday, calling "CQ G" 1400-1415 GMT and listening 1415-1430 for replies. Stations heard by G3JHM on the 430 mc band are G2DD and G3FRG.

Vernon at G5MR (Hythe, Kent) got his share of GDX during The Opening, and on August 30 conditions to the West were particularly good for him; G2BAT, G2BMZ, G3AGA and G3AUS



G2ATK (Shirley, Birmingham) is a well-known /PM operator on the two-metre band. For static working, the beam is a 3-ete knock-down Yagi; for operation on the move, a quarter-wave vertical, seen on the near side of the car, is used. G2ATK at the microphone, photograph taken by G3ABA. Nice site, too, by the look of it!

were coming in at excellent strength, and all were busy with the Continentals, which shows the area over which this opening extended. Portable-mobiles recently worked by G5MR include G2HCG/M, G3ION/P and G5KW/M.

Round to Plympton in S. Devon, G3JGJ reports with a calls h/w list, and from Jersey GC2CNC claims G2BAT and G3AGA as new ones for Cornwall. G3DLU (Compton Bassett), anticipating a move to the home QTH at Weston-s-Mare, is building a new beam consisting of 4 c/f dipoles by reflectors spaced backed 1-wave, stacked at 5-wave intervals and inter-connected by wavelengths of 300-ohm line—this being a lighter and more compact assembly than the 16-element G4SA (Drayton, Berks.) says that conditions are often quite good during the early part of the evening, but not enough

stations come on then to try for GDX.

G3FIH (Combe Down, Nr. Bath) has been short of time for it during the last few months, but was there on August 30 and GC3EBK again. worked remarks on having worked five portable-mobile stations during September, including G3EGW/P on Porlock Hill. As '3EGW is also well known as GM3EGW, and has been reported from various /P locations, he is evidently getting about on these portable jaunts almost as keenly as Bob of G5MA.

## Notes from Eire

EI2W (Dublin) and GM6WL/P from Drummore have been carrying out a carefully-planned series of tests on the 70-centimetre band, which so far have resulted in EI2W being identified by GM6WL; unfortunately, the violence of the weather ruined



The 4-over-4 used by HB1PQ for the abortive DX-pedition during August week, on the St. Gotthard at 7,900 feet a.s.l. They could hardly have had a better site!

their most recent attempt, the schedule on September 16 being held under gale conditions at both ends.

The evening of August 25 was particularly good for EI-GM and EI-GI working on Two Metres, when the GM's were bending the S-meter at E12W. On August 31 E15Y (Dublin) got across the Irish Sea, and on September 13 E14N-E19N were in two-metre QSO for the first time. E14E (Killarney), on 145.1 mc, is looking for G's every evening 2200-2300 clock time, and should be a chance for our more westerly stations.

## TWO METRES

### COUNTRIES WORKED

Starting Figure, 8

- 15 G4MW (DL, EI, F, G, GC, GD, GI, GM, GW, HB, LA, ON, OZ, PA, SM).
  G6NB (DL, EI, F, G, GC, GD, GI, GM, GW, HB, LA, ON, OZ, PA, SM).
- 14 G3GHO, G5YV, G8OU, ON4BZ
- 13 G3BLP, G3CCH, G5BD, G6XX
- 12 G2HDZ, G2HIF, G2XV, G3WW, G6LI, G6RH.
- 11 G2AJ, G3ABA, G3IOO, G4RO, G4SA, G5UD.
- 10 EI2W, G2FJR, G2FQP, G3BK, G3EHY, G3FAN, G3GHI, G3HAZ, G5DS, G5MA, G8IC, GW5MQ.
- 9 G2AHP, G3BNC, G3FIJ, G3WS, G6XM, PAØFB.
- B G2XC, G3GBO, G3GSE, G3HCU, G3VM, G5BM, G5BY, G5ML, G5MR, G8SB, GM3EGW

### The European VHF Contest

Regarding the European Contest, scheduled for August 28-29, which EI2W is almost the only correspondent even to mention, Henry points out various weaknesses in the conduct, organisation and publicity handling of this contest, with which we are in full agreement. Last year, U.S.K.A. (the HB amateur society responsible) failed to produce any European VHF Contest at all; this year, they succeeded in keeping it almost a secret by failing to circulate details in time-which was a great pity, because it happened that one of the few DX openings we have had this year occurred over the period of the contest.

For the European VHF Contest to be a success, it must be well publicised; this is only possible if the rules are circulated to all authorities able to give publicity at least three months before the date of the event. Moreover, the rules should be drawn up in such a way as to ensure the minimum of complication and log-keeping procedure - the old numberexchanging business is out; it never did check anybody or anything, and it is obvious that if a sufficient number of entry-logs are received, they cross-check one another without any other aid being needed.

After last year's failure, one would have thought that steps had

been taken to ensure that what should be the most important event in the VHF year had been put on a proper footing.

### Some of the Sayings

"I was told that I was quite definitely causing TVI because someone had seen my 'number' on their screen!" (G5AM) . . . "In my view, the use of VFO's on VHF is neither desirable nor necessary. Would it be possible for you to invite opinions on this important matter?" (G2HDZ) . . . "I called two GDX stations trying to raise one another, in hopes of being able to put them in touch, but they were off my frequency. How I wished I had a VFO!" (G8VN) . . . "I have raised my beam to 45 feet, much to the XYL's disgust" (G3GHO) ... "G4SA was a very consistent signal, but dozens of calls failed to raise him" (G3IOE) . . . "I was operating /P at the Lord Mayor's Garden Party on Sept. 11 and we had been placed at the end of the clay-pigeon range; anyone hearing G3ABA/P on that occasion may have wondered what the shooting was about " (G3ABA) . "ON4BZ is not dead on Two Metres" (ON4BZ).

### VHFCC Elections

We are glad to notify the election of the following to the VHF Century Club, their claims being in accordance with the rules: G31EX, Bexhill, Certificate No. 171; G2DCI, Sutton Coldfield, No. 172; G3DVQ, Purley, No. 173.

The general conditions for the issue of the VHFCC parchment appeared in this space last month.

## Finally-

Your A.J.D. would like to thank nearly 50 correspondents this month for their useful, interesting and instructive reports, between them accounting for some 60 claims for the Tables—totals as large as those recorded in the best of times. We hope that everyone finds himself in the right place, and that everything of importance has been covered.

So, till November 5, 73 and thank you again. Deadline for the next issue is Monday, October 18, addressed A. J. Devon, "VHF Bands," Short Wave Magazine, 55 Victoria Street, London, S.W.1.

# VHF WEATHER REPORT

PERIOD AUGUST 14 TO SEPTEMBER 17

A. H. HOOPER (G3EGB)

A BRIEF but limited opening at the end of August to report.

The first hopeful event was the arrival of an anticyclone over Scotland on August 15, but its beneficial effect extended no further south than the Midlands and Eire, and by August 17 conditions had reverted to this year's normal. After a week of varied conditions, a high pressure system arrived over England and the neighbouring continent, with limited VHF extension for August 25, 26. Two days later this had intensified, producing warm weather and a three-day spell—still of limited extent—for the southern counties. Then followed more than two weeks of unsettled cyclonic weather taking us into mid-September.

On clear, calm evenings cooling over land in the surface layers of the atmosphere leads to conditions which enhance the refraction of VHF waves. Such occasions are listed in the first line of Table I, which gives the time when the effect had developed to a maximum. On the evening August 31, for example, refraction continued to develop through the night until 0500 next morning and was quite marked. For the following evening, midnight proved to be the time limit. The values given are for the South Midlands.

For long distance and overseas extensions we generally need the aid of reflecting layers aloft. The results of radio-soundings reported in The Daily Aerological Record of the Meteorological Office. London, have been studied. Occasions when radio refractive index discontinuities are thought to have caused extended propagation in certain directions from South-East England are set out in Table 1. Using country prefixes and the simple code, we can see that extensions to Lancashire on August 29 and further to GI and GM on August 31 were likely. Little is shown for the eastern path and nothing towards Norway and Sweden. To fill in some of the Table gaps, the GI/GM path appeared favourable on August 15, 16, 29, 31, September 4, 12 and 17, while for Shetland to GM. August 15, 16, 18, September 2 and 12 were possible dates.

The charts of Fig. 1 are for the first two nights of the spell which occurred at the end of August. The limits of the favoured area extended southeastwards during the 24 hours between the first and second charts as the associated anticyclone began to drift away. By the following night, August 31/September 1, the layer was no longer well defined, and confirmation of the validity of the resulting entries in the Table must await operating results. The HB contest organised for August 28-29 appears just to have missed this chance of an HB/G QSO.

The MSL barometric pressure graph is continued in Fig. 2 and, unlike the last two months, the main body of entries in Table I are seen to occur for pressures greater than the supposedly critical value of 1018 millibars.

### Second Thoughts

From last month's results, August 4 is of interest. It was an occasion with a weak high-pressure belt over the North Sea and a broad band of vaguely defined RRI discontinuities extending from Southern England north-eastwards to Denmark. Judging from the several reports of this occasion, the favoured zone must have extended northwards over our eastern coastline and the North Sea. A check has revealed no evidence overland of this and, of course, no information from over the sea, and we can only leave this occasion open.

Extreme QSB was reported by GM3DIQ on signals from G3CCH (Scunthorpe) during the late evening of July 25. Having been S4 for well over an hour, the signal built up over a five-minute period from 2225 GMT to S9+. Signals from Cheshire also

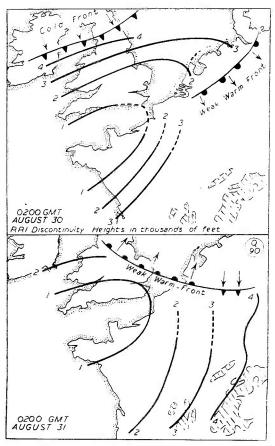


Fig. 1. Showing part of the limited opening which developed at the end of August. The opportunities were to the South and South-East.

| Date                                                            | _          |          |       |     |       |          |          |      | AUGUST | UST         |      |           |           |          |       |      |     |    |                                   |     |     |                                                                                                                                                                                                                                                                                                                                                                                                                                                                                                                                                                                                                                                                                                                                                                                                                                                                                                                                                                                                                                                                                                                                                                                                                                                                                                                                                                                                                                                                                                                                                                                                                                                                                                                                                                                                                                                                                                                                                                                                                                                                                                                                | S     | SEPTEMBER | EMB   | ER                                                                                                                                                                                                                                                                                                                                                                                                                                                                                                                                                                                                                                                                                                                                                                                                                                                                                                                                                                                                                                                                                                                                                                                                                                                                                                                                                                                                                                                                                                                                                                                                                                                                                                                                                                                                                                                                                                                                                                                                                                                                                                                            |                |       |      |        |          |        |      |
|-----------------------------------------------------------------|------------|----------|-------|-----|-------|----------|----------|------|--------|-------------|------|-----------|-----------|----------|-------|------|-----|----|-----------------------------------|-----|-----|--------------------------------------------------------------------------------------------------------------------------------------------------------------------------------------------------------------------------------------------------------------------------------------------------------------------------------------------------------------------------------------------------------------------------------------------------------------------------------------------------------------------------------------------------------------------------------------------------------------------------------------------------------------------------------------------------------------------------------------------------------------------------------------------------------------------------------------------------------------------------------------------------------------------------------------------------------------------------------------------------------------------------------------------------------------------------------------------------------------------------------------------------------------------------------------------------------------------------------------------------------------------------------------------------------------------------------------------------------------------------------------------------------------------------------------------------------------------------------------------------------------------------------------------------------------------------------------------------------------------------------------------------------------------------------------------------------------------------------------------------------------------------------------------------------------------------------------------------------------------------------------------------------------------------------------------------------------------------------------------------------------------------------------------------------------------------------------------------------------------------------|-------|-----------|-------|-------------------------------------------------------------------------------------------------------------------------------------------------------------------------------------------------------------------------------------------------------------------------------------------------------------------------------------------------------------------------------------------------------------------------------------------------------------------------------------------------------------------------------------------------------------------------------------------------------------------------------------------------------------------------------------------------------------------------------------------------------------------------------------------------------------------------------------------------------------------------------------------------------------------------------------------------------------------------------------------------------------------------------------------------------------------------------------------------------------------------------------------------------------------------------------------------------------------------------------------------------------------------------------------------------------------------------------------------------------------------------------------------------------------------------------------------------------------------------------------------------------------------------------------------------------------------------------------------------------------------------------------------------------------------------------------------------------------------------------------------------------------------------------------------------------------------------------------------------------------------------------------------------------------------------------------------------------------------------------------------------------------------------------------------------------------------------------------------------------------------------|----------------|-------|------|--------|----------|--------|------|
|                                                                 | 4          | 14 IS 16 | 91    | 11  | 17 18 | 61       | 20 21    |      | 22 2   | 22 23 24 25 | 4 25 | 26        | 27        | 28       | 56    | 30   | 31  |    | 31 1 2 3 4                        | £   |     | w                                                                                                                                                                                                                                                                                                                                                                                                                                                                                                                                                                                                                                                                                                                                                                                                                                                                                                                                                                                                                                                                                                                                                                                                                                                                                                                                                                                                                                                                                                                                                                                                                                                                                                                                                                                                                                                                                                                                                                                                                                                                                                                              | •     | 7         | 2     | =                                                                                                                                                                                                                                                                                                                                                                                                                                                                                                                                                                                                                                                                                                                                                                                                                                                                                                                                                                                                                                                                                                                                                                                                                                                                                                                                                                                                                                                                                                                                                                                                                                                                                                                                                                                                                                                                                                                                                                                                                                                                                                                             | 7 8 9 10 11 12 | 1     | 2 1. | 3      | 13 14 15 | 91 9   | 5 17 |
| Radiation over<br>Bedfordshire                                  | 0.5        | 05 01 04 | 90    | ì   |       | 1        | 1        | 0 10 | 2      | İ           | 22   | 2 02      | ह।        | 21       | 1     | 05   | 81  | 12 | 21                                | 10  | 03  | 23                                                                                                                                                                                                                                                                                                                                                                                                                                                                                                                                                                                                                                                                                                                                                                                                                                                                                                                                                                                                                                                                                                                                                                                                                                                                                                                                                                                                                                                                                                                                                                                                                                                                                                                                                                                                                                                                                                                                                                                                                                                                                                                             | 81    | 24 2      | 45    | 1                                                                                                                                                                                                                                                                                                                                                                                                                                                                                                                                                                                                                                                                                                                                                                                                                                                                                                                                                                                                                                                                                                                                                                                                                                                                                                                                                                                                                                                                                                                                                                                                                                                                                                                                                                                                                                                                                                                                                                                                                                                                                                                             |                | 24 01 | 1    | 02     |          | 02     | 2 24 |
|                                                                 | NE         |          | 1 1 1 | - 1 |       | 1:       |          |      |        |             |      |           |           |          | = 0   |      |     |    | -                                 |     | 1 1 | į                                                                                                                                                                                                                                                                                                                                                                                                                                                                                                                                                                                                                                                                                                                                                                                                                                                                                                                                                                                                                                                                                                                                                                                                                                                                                                                                                                                                                                                                                                                                                                                                                                                                                                                                                                                                                                                                                                                                                                                                                                                                                                                              |       |           |       | 1                                                                                                                                                                                                                                                                                                                                                                                                                                                                                                                                                                                                                                                                                                                                                                                                                                                                                                                                                                                                                                                                                                                                                                                                                                                                                                                                                                                                                                                                                                                                                                                                                                                                                                                                                                                                                                                                                                                                                                                                                                                                                                                             |                |       |      | 1]     | 4        |        |      |
|                                                                 | - <u>a</u> | Ī        | £     | 4   | ·e    | 1        | 1        | 1    |        | :           | 1    | 4         |           | PA       | 75    | PA - | PA  |    | 1                                 | !   |     | ΡĄ                                                                                                                                                                                                                                                                                                                                                                                                                                                                                                                                                                                                                                                                                                                                                                                                                                                                                                                                                                                                                                                                                                                                                                                                                                                                                                                                                                                                                                                                                                                                                                                                                                                                                                                                                                                                                                                                                                                                                                                                                                                                                                                             | •     |           |       |                                                                                                                                                                                                                                                                                                                                                                                                                                                                                                                                                                                                                                                                                                                                                                                                                                                                                                                                                                                                                                                                                                                                                                                                                                                                                                                                                                                                                                                                                                                                                                                                                                                                                                                                                                                                                                                                                                                                                                                                                                                                                                                               |                |       |      | PA     | PA PA    | pA and |      |
| Discontinuities aloft, from S.E. England to countries indicated | SE         | 3        | 3.    | ř   |       | 1        | 8        |      |        |             |      |           |           | ON HB HB |       | НВ   | HB  | 1  | L                                 | *   |     |                                                                                                                                                                                                                                                                                                                                                                                                                                                                                                                                                                                                                                                                                                                                                                                                                                                                                                                                                                                                                                                                                                                                                                                                                                                                                                                                                                                                                                                                                                                                                                                                                                                                                                                                                                                                                                                                                                                                                                                                                                                                                                                                | 0     | NO<br>O   | !     | :                                                                                                                                                                                                                                                                                                                                                                                                                                                                                                                                                                                                                                                                                                                                                                                                                                                                                                                                                                                                                                                                                                                                                                                                                                                                                                                                                                                                                                                                                                                                                                                                                                                                                                                                                                                                                                                                                                                                                                                                                                                                                                                             |                | 1     | ;    | 0      | ON ON    | 7      | 1    |
|                                                                 | - S        | 2        | 1     |     |       | 2        | <u> </u> | 1    |        | 1           | **   |           |           |          | 45 43 | 4    | 54  | ,  | 47                                | 4.  | , , | ą.                                                                                                                                                                                                                                                                                                                                                                                                                                                                                                                                                                                                                                                                                                                                                                                                                                                                                                                                                                                                                                                                                                                                                                                                                                                                                                                                                                                                                                                                                                                                                                                                                                                                                                                                                                                                                                                                                                                                                                                                                                                                                                                             |       |           | 4     | <b>\$</b>                                                                                                                                                                                                                                                                                                                                                                                                                                                                                                                                                                                                                                                                                                                                                                                                                                                                                                                                                                                                                                                                                                                                                                                                                                                                                                                                                                                                                                                                                                                                                                                                                                                                                                                                                                                                                                                                                                                                                                                                                                                                                                                     | <u> </u>       |       |      | E<br>V |          |        |      |
|                                                                 | AS         | . C      | į.    | 1   | gc    | N June S |          |      |        | - k         | Ğ    | . 55<br>! | - 25 25 · |          | 31    | ဗ္ဗု | 20  |    | 25 25 <del>25</del> <del>25</del> | 1 1 |     |                                                                                                                                                                                                                                                                                                                                                                                                                                                                                                                                                                                                                                                                                                                                                                                                                                                                                                                                                                                                                                                                                                                                                                                                                                                                                                                                                                                                                                                                                                                                                                                                                                                                                                                                                                                                                                                                                                                                                                                                                                                                                                                                | 200 A | £ ,       | . · · | Table of the control |                |       |      | 4      |          | - 99   |      |
|                                                                 | NW         |          | 87    |     |       | T        |          | T T  |        |             |      | 7 7       |           |          | 1     | 1    | I,N | 1  | L . I,M                           |     | 2   | The state of the s |       |           |       |                                                                                                                                                                                                                                                                                                                                                                                                                                                                                                                                                                                                                                                                                                                                                                                                                                                                                                                                                                                                                                                                                                                                                                                                                                                                                                                                                                                                                                                                                                                                                                                                                                                                                                                                                                                                                                                                                                                                                                                                                                                                                                                               | -              |       | 1    |        |          |        | I,M  |

Notes: (1) Conditions listed are for the evenings Figures in the first line are the times of the dates shown. reached its peak  $\overline{\mathcal{O}}$ 

Sub-divisions of distance have been eastern DL, WD Lancashire, 1 DL, L3

Country prefixes indicate the approximate limit of good conditions. C.W. 3

the southern path degrees latitude are given. (2) 3

were very variable. The situation was of a weak ridge of high pressure lying over GM and extending south to the Midlands, with a reflecting layer at about 4000 feet. Surface conditions for most of the area were quiet, with a light erratic wind and partlyclear sky. Despite a detailed examination, it has not proved possible to associate reported signal fluctuations from either Lincolnshire or Cheshire with any weather feature. The fluctuations are of the kind one associates with varying refraction in the surface layers during a radiation evening, while reflecting layers usually yield steady signals. It is possible that the reflecting layer, which was intense over Central Scotland, did not extend far enough south to establish the usual steady propagation, and that fluctuating surface conditions made a significant

#### Malaya

Last month's note of the first two-metre activity in Malaya brings us to the question of their DX chances, and when VS2DQ raised this with the writer last winter, the first reaction was to discount the possibility of much more than line-of-sight working.

contribution. We shall never be certain of this.

For stations at sea level, tropical conditions might at first appear capable of yielding super refraction over sea paths. Large-scale vertical motion of the air occurs, however, as evinced by large clouds. thunderstorms and tropical downpours, and, as we have seen, even the weaker examples of our own climate serve to prevent extended propagation. As our proven need is for stabilised horizontal airflow. little hope of VHF DX seemed to be justified in such conditions.

The views of people with experience of that area were sought. They confirmed the general picture, but referred to the arrival most years in June of dry dust-laden air from the SE, marked by a reduction in the usually excellent visibility and

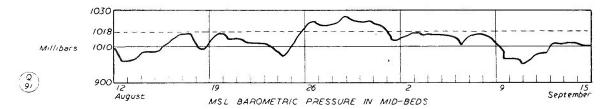


Fig. 2. The pressure graph this month is in general agreement with the assessment of Table I. Pressure was 1018 millibars or more on those occasions when VHF DX was expected.

capable of damping down the otherwise daily showers. From the information available, it appeared likely that this air originated more than 1800 miles away in the Australian desert. Similar dry air from the north-east (Asia) sometimes arrived.

As we have seen from experiences in the Middle East (Short Wave Magazine, August, p.346) dry desert air flowing out over a hot sea can establish excellent conditions for anomalous propagation. It is a question of magnitudes, and one can only

wonder whether for a week or so each year conditions are set up for extended working from Malaya. Let us hope that sporadic-E will augment these limited prospects and that the "activity" problem—so much greater than ours—will be solved by the appearance of more stations for 'DQ and 'DV to work. Their results will be interesting.

Permission of the Director, Meteorological Office, London, to make use of information gained from the publications referred to is gratefully acknowledged.

### UNEXPECTED DISCOVERY

When G31GK, of 4 McBean Road, Wolverhampton, was operating as GW31GK/M from a site on the Prescelly Mountains during the latter part of August, he chanced to find a battered tuning knob and dial lying in the heather. Enquiries have established that these items are not the property of G5MA—who has been using a site in the neighbourhood on his VHF expeditions. One wonders, therefore, whose they can have been.

### ANOTHER R.A.E. COURSE

We are informed by G3ABG that, under the Staffordshire Education Committee, he is conducting a course for the Radio Amateurs' Examination (to be held in May next year), and the G.P.O. Morse Test, at the Walsall Road C.P. School, Walhouse Street, Cannock, from 7.15 to 9.15 p.m. on Tuesday and Thursday evenings. Application to join the classes should be made direct to C. J. Morris, G3ABG, at the address given.

# 250 WATTS ON 500 mc—MULLARD DEMONSTRATION AT S.B.A.C. SHOW

Among the exhibits on the Mullard stand at the S.B.A.C. Show at Farnborough was a demonstration 500 mc transmitter. This had been constructed to prove the effectiveness of the latest types of Mullard VHF and UHF valves. It showed, on the one hand, 15w., 50w. and 250w. RF output stages for 500 mc, and on the other, suitable multiplier and driver sequences necessary to achieve these outputs, using a crystal multiplication factor of 81. The demonstration transmitter consisted of three units: A driver-multiplier to give the 500 mc drive, a unit consisting of two successive power-buffer stages, and the final RF power amplifier giving 250 watts on 500 mc, into a dummy load. The valve sequence was ECC81-ECC81, QQV03-5. QQV03-10, QQV03-20A,

QQV03-20A, QQV06-40A, into a pair of UHF discseal tetrodes, QV1-150A, connected in push-pull and giving 250 watts RF out.

The QQV03-5 and QQV03-10 are new miniature double-tetrode RF types, dissipating respectively  $2\frac{1}{2}$  and 5 watts per anode. The QQV03-20A is a double-tetrode frequency multiplier, with internal neutralisation and the "butterfly" arrangement of electrodes to minimise stray lead inductance; its very low output capacities enable most of the tuned circuit to be kept outside the valve, even at the highest frequencies. In the transmitter demonstrated, it gives 15 watts RF out at 500 mc. The QQV06-40A. also a double tetrode connected push-pull, gives about 50 watts at this frequency. The only essential difference between the '20A and the '40A is that the latter has twice the anode dissipation.

In the final amplifier, the QV1-150A is forced-air cooled, has an external anode, and is rated to dissipate 150 watts.

### CORRECTION

In the Advertisers' Index in p.365 of our September issue, the name of Harris & Gillow should have appeared as H. Harris, who trades from Organford in Dorset. The error is regretted, as the two firms concerned have no connection with one another.

### AMATEUR HOME-PARTNERSHIP

In our Small Advertisement columns this month appears an offer from a reader who wishes an active amateur (with or without family) to join forces with him in a house to be specially built for their joint, but domestically separate, occupation, *i.e.* a detached house constructed as two semi-detached residences. The site selected, in the South Birmingham area, is good for radio, and the idea is that the house itself should be designed to be convenient for full Amateur Radio activity.

# NEW OTH'S

This space is available for the publication of the addresses of all holders of new U.K. callsigns, as issued, or changes of address of transmitters already licensed. All addresses published here are reprinted in the quarterly issue of the "RADIO AMATEUR CALL BOOK" in preparation. QTH's are inserted as they are received, up to the limit of the space allowance each month. Please write clearly and address on a separate slip to OTH Section.

- 5A4TT, Sgt. H. I. Martin (ex-G31BD), R.A.F. Station, Idris, Libya, M.E.A.F.1.
- E17V, J. Cahill, 6 Soho Terrace, Sunday's Well, Cork.
- GM3AEY, H. G. Henderson, B.Sc., 20 Hendry Crescent, Kirkcaldy, Fife.
- GM3AEY/A, H. G. Henderson, Viewforth Secondary School, Loughborough Road, Kirkcaldy, Fife.
- G3ANN, W. E. Williams, 19 Shalnecote Grove, Kings Heath, Birmingham, 14.
- G3BXY, T. Murname, 19 Western End. Newbury, Berks.
- G3IMT, D. M. Timmins, 2 Windmill Drive, Burgess Hill, Sussex.
- G3JDS, H. Staniforth. 18 Birch Lane, Dukinfield, Cheshire. (Tel.: Ashton-u-Lyne 3436).
- GM3JKG, J. Richardson, 4 Octavia Cottages. Greenock, Renfrewshire.
- G3JKS, F. Smith, Jnr., 98 Fryston Road, Airedale, Castleford, Yorkshire.
- G3JNZ, V. D. Knibbs. 39 Mixbury, Brackley, Northants.
- G3JPV, Hatfield County Secondary School Radio Club, Ash Hill, Hatfield, nr. Doncaster, Yorkshire.
- G3JQR, J. M. Cox, 102 Sydney Road, Muswell Hill, London, N.10.
- G3JSR, P. L. Chapman, 127 Springfield Drive, Ilford, Essex.
- G3JTG, E. G. Gibbins, 13 Mountbatten Place, Kingsworthy, Winchester, Hants.
- G3JTO, F. E. Gell, 17 Lincoln Street, Old Basford, Nottingham, Notts.
- G3JTP, E. Oldham, 5 Round Acre, Nabs Head Lane, Samlesbury, Preston, Lancs.
- G3JTZ, D. Mellor, 555 Wakefield Road, Dalton, Huddersfield, Yorkshire.
- **G3JUB,** S. Turner, 5 Balfe Street, Seaforth, Liverpool, 21.

- G3JUC, R. G. Timms, 160 Woodside Avenue, Green Lane, Coventry, Warks.
- GM3JUD, C. Urquhart, 153 Den Walk, Methil, Fife.
- G3JUW, C. L. Lovell. 17 Albion Mews. Albion Street. London. W.2. (Tel.: AMBassador 8976).
- G3JVK, R. P. Wayne, 6 Colebrook Close, Worthing, Sussex.G3JVT, M. J. Ayres, 328 Beavers
- Lane, Hounslow West, Middlesex.
- G3JVU, F. B. Allen. 4 Cobham Street, Gravesend, Kent. (Tel.: Gravesend 6344).
- G3JVV, J. H. B. Mulcahy, 36 Engel Park, Mill Hill, London. N.W.7.
- G3JWE, D. P. Cockle, 18 Gatcombe Road, Tufnell Park, London, N.19.
- G3JWQ, B. A. Maycock, 25 Oxford Street, Ripley, Derby. (Tel.: Ripley 189).
- G3JWU, J. E. Hunt. 49 Oxford Street, Ripley, Derby. (Tel.: Ripley 102).
- G3JWY, B. Reddington, Snr.. 42 Woodhouse Avenue. Fartown, Huddersfield, Yorkshire.
- G3JWZ, A. Rowley, 37 Leveson Road, Hanford, Stoke-on-Trent, Staffs.
- GI3JXS, J. T. McMillan, Ventnor, The Green, Dunmurry. Co.
- G3JZB, F. W. Boulton, 15 Holm-croft Road, Stafford, Staffs.

# CHANGE OF ADDRESS

- G2ACK, M. T. Aitken, 5 Dell Road, Stoneleigh, Ewell, Surrey. G2ALB, A. W. James, 15 Harbour Hill Crescent, Poole, Dorset. (Tel.: Parkstone 4699).
- G2AMX, C. D. Bailey. Evere. Swallow Street, Iver Heath. Bucks.
- GW2CPM, W. B. Mansell. Franklin House, Upper Frog Street, Tenby, Pembs.
- G2DWM, H. E. Hardy, 4 Ravencroft Avenue, Golders Green, London, N.W.11.

- G2HLU, H. Owen, B.Sc., Ph.D., 31 Beechwood Avenue, Woodley, Reading, Berks,
- G3ABG/A, C. J. Morris, D.F.M.. Cannock School Radio Club. Walsall Road C.P. School. Walhouse Street, Cannock. Staffs.
- G3AQZ, J. E. Cowley, Calary, Wyndham Crescent, Reading Road, Woodley, Reading, Berks.
- G3CVO. M. Barlow, 10 Baddow Place Avenue, Gread Baddow. Chelmsford, Essex.
- G3EKV, M. J. Newington. Halmer House. Spalding, Lincs.
- GM3EOJ, C. F. Sherrit, 5 Springbank Terrace, Aberdeen.
- GC3FSN. R. A. Butcher, 5 Valley Gardens, Bel Royal, St. Lawrence, Jersey.
- G3FZL, G. M. C. Stone, 10 Liphook Crescent, Forest Hill. London. S.E.23. (Tel.: FOR. 6940).
- G3GAC, E. J. Leech. Foxes Bench, Sutton Field, Whitegate. Northwich, Cheshire.
- G3GHQ, D. Metcalf, 80 Kings Road, Southsea, Hants.
- G3HCS, H. F. W. Martin, Trinity House Depot, Holyhead, Anglesev.
- G3HHS, B. J. Kite, 3 Loddon Bridge Road, Woodley. Reading. Berks.
- **G3HLJ**, D. M. Robinson, The Bungalow, Peacemarsh, Gillingham, Dorset. (Tel.: Gillingham 298).
- G3HSL, F. B. Peppert, 1 Brenda Road, West Hartlepool, Durham.
- **G6WI**, R. J. Crutchley. 7 Cobham Close, Charford, Bromsgrove, Worcs.

### CORRECTION

- G3CCX, P. Craw, Dinard, Sea Lane, Rustington, nr. Littlehampton, Sussex. (Tel.: Rustington 1953).
- G3FZR, M. W. Capewell, 20 Stainburn Road, Leeds, 17. Yorkshire.

# THE MONTH WITH THE CLUBS

# By "Club Secretary"

(Dead-line for Next Issue: OCTOBER 15)

In this section we publish, in full, the rules for this year's "MCC," the ninth of the series. All Club Secretaries and officials are asked to make due note of this, the *only* publication of the rules, which will not, as heretofore, be circulated to Clubs.

Last year's set of rules is virtually unchanged; the only alteration, in fact, is the very important stipulation that Club stations, after sending their "QRA," must add the word Club. This should finally remove the lurking ambiguity that has haunted all contestants since the Contest started in 1946. Even if your fraternity calls itself a Society, or embodies the word Society in its initials, e.g., TVARTS and others, the word Club must still be sent to remove all doubts.

All participants in last year's event seemed quite satisfied with the operating hours — two Saturday and two Sunday afternoons. Scoring was fast enough at all times to keep up the interest, and single-point contacts with non-Club stations were important enough to make all the difference between a winning score and a runner-up.

This year we hope for more than the customary 25 contestants, and look forward to a real trial of resource-fulness and operating skill. A further reminder will be given next month, but the rules will not be repeated.

#### The Winter Season

Now that even the calendar agrees that our so-called "summer" is behind us, Clubs are getting down to their routine once more. Meetings are becoming regular, attendances increasing, and the mystic letters "AGM" appear on Club notepaper of all kinds.

From a rather larger batch of reports than of late we gather the usual odd scraps of news, many of which deal with the final outdoor items of the "summer" programme. Chester, for instance, set out on a WABC expedition for Merionethshire, complete with three cars and a 4-5 ton lorry. The weather was cold, overcoats the order of the day, and the Hon. Sec. slipped down a mountain, injured his knee and finished up in bed (we hope he is once more mobile). The previous outing, to Mold, North Wales, was marred by wind, mist and heavy rain, but some contacts were made.

Liverpool held a D-F Contest, but no one found the transmitter. The final one of the season was due on September 19. Several members have been out with portables, and the Club station, G3AHD, was active one Sunday from Altcar, 12 miles North of Liverpool.

Lothians held a Bucket-and-Spade Party at North Berwick. Instead of trying to work DX, they were shown GM3AEI's radio controlled motor-boat. After the outing they attended evening service, conducted by GM3BDA at the Church of St. Andrew.

Fine weather actually favoured the **Reading** outing to Sandbanks and Swanage, and everyone had a good time.

### Indoor Activities

Chester and Liverpool had a "Club-to-Club Natter" over the air (on the Top Band), when many members "met" for the first time. An actual meeting between members of two Clubs was arranged by Southend and Medway, when many amateurs who knew one another well over the air were able to meet in person for the first time. It is reported that the oldest member (94) and the youngest (2½) were both present!

At the recent regular meeting at *Torbay* the theme was crystal-grinding. At the meeting on September 18, the subject of Transistors was discussed after a talk by G3AVF.

West Lancs. now own the call G3JQA, and are working on their winter programme, both on and off the air. Plenty of test gear is available, and new members will be welcomed.

Gravesend is also appealing for more members, although the Club already has a nucleus of some extremely good operators and technicians. Their winter programme will include a visit to the G.P.O. station at Cooling. Normal meetings are on Thursdays at 7.30 p.m.

More than 50 members and friends attended *Clifton's* Junk Sale, right in the middle of the summer season. A Tx and Rx Contest, held on August 7-8, was won by G3DIC and Mr. N. Moore.

The Hon. Sec. of *Lancaster* notifies us of his recent change of address — see panel for new QTH.

#### **ORP** Exhibition

The QRP Society is breaking new ground by holding an exhibition at Walton-on-Thames on October 30. G2MI will be performing the opening ceremony at 2.30 p.m. on that day. A low-power transmitter, G3JNB/A, will be on the air, and there will be a "live" display by members of RAEN. Transistor Tx's, VHF gear and a display of all kinds of modern components will be balanced by historical exhibits going back to 1913. The location is St. Mary's Parish Church Hall,



Displayed at the Hastings Hobbies Week exhibition was this radio-controlled launch, built by T. A. Curtis; the boat is powered by a 20-volt motor, and the control transmitter is a self-excited push-pull oscillator, with a quench receiver. The control motions give five steering settings, half-speed and stop.

and blocks of six or more tickets may be obtained in advance (at a reduced rate) from the Hon, Sec. (see panel for address).

### Good Cause

The Radio Amateur Invalid and Bedfast Club reports an increasing membership. There is no subscription, but the Club is restricted to those who are either invalid or bedfast, and have Amateur Radio as their hobby. The Club may be assisted by sending surplus books or magazines (to John Gill, 30 Sholebroke View, Leeds 7) or small donations (to EI5L, Oldbawn, Gordon Avenue, Foxrock, Co. Dublin) or unwanted components (to the Hon. Sec.).

Portsmouth have now acquired their own premises at the British Legion Club, Queens Crescent, Southsea, and meet every Tuesday at 7.30 p.m. A high-power transmitter is being designed, and the clubrooms are available to members every evening.

A newcomer to our columns is Newark with meetings on the first Sunday of the month, 7.0 p.m. in the Northern Hotel. In October the programme continues with a talk by G3HLG on Telephone Systems, followed later by a visit to the local G.P.O. Exchange.

Deadline for next month's reports is:

First post on Friday, October 15, addressed "Club Secretary," Short Wave Magazine 55 Victoria Street, London, S.W.1.

### Coming Events

CHESTER: October 12, U.S.I.F. Talks: "Moving Film Strip. QTH" (G31TY); "Making and Adjusting of TVI Filters ": "Home-Built Electronic Organ." At the Tarran Hut, Y.M.C.A. Grounds. Tuesdays, at 7.30 p.m.

CLIFTON: October 8, Junk Sale; October 15 and 29, Constructional Evenings; October 22, Talk on Miniaturisation (G3BCM).

EDINBURGH (LOTHIANS): October 21, Exhibition Business; November 4, Grid-Dip Oscillators. Hobbies Exhibition, Edinburgh. October 27-30.

HOUNSLOW: October 14 and 28, at Grove Road Junior School, and fortnightly thereafter.

LEEDS: October 13. Transmitting Evening; October 27. Visit to Leeds Police Radio: November 3. Talk on Record Reproduction. All at Swarthmore Educational Centre, 3/4 Woodhouse Square, Leeds 3.

LIVERPOOL: October 12. Rummage Sale: October 17. Film

Evening: October 26, Tape Recorder Demonstration: November 2, Constructional Contest. All at St. Barnabas Hall, Penny Lane, Liverpool.

NAMES AND ADDRESSES OF CLUB SECRETARIES REPORTING IN THIS ISSUE

CHESTER: N. Richardson, 23 St. Mary's Road, Dodleston.

Chester.
CLIFTON: C. H. Bullivant, G3DIC, 25 St. Fillans Road, London, S.E.6.
EDINBURGH (LOTHIANS): L. Stuart, 38 Caledonian

Crescent, Edinburgh.
GRAVESEND: R. Appleton, 23 Laurel Avenue, Gravesend.
HOUNSLOW: R. J. Parsons, 16 Cypress Avenue, Whitton,

LANCASTER: A. O. Ellefsen, G3FJO, Silver Birches, Manor

LANCASTER: A. O. Ellefsen, G3FJO, Silver Birches, Manor Lane, Hest Bank, Lancaster.
LEEDS: B. A. Payne, 454 Kirkstall Road, Leeds 4.
LIVERPOOL: A. D. H. Looney, 81 Alstonfield Road, Knotty
Ash, Liverpool 4.
NEWARK: R. Clayton, 160 Wolsey Road, Newark.
PORTSMOUTH: L. Rooms, G8BU, 51 Locksway Road,
Milter Portsmouth

Milton, Portsmouth.

QRP SOCIETY: J. Whitehead, 92 Ryden's Avenue, Waltonon-Thames

on-Ihames.

RADIO AMATEUR INVALID AND BEDFAST CLUB:
W. Harris, 25 Playford Lane, Rushmere, Ipswich.

READING: L. Hensford, G2BHS, 30 Boston Avenue, Reading
SLADE: C. N. Smart, 110 Woolmore Road, Birmingham 23.

SOUTHEND: J. H. Barrance, M.B.E., G3BUJ, 49 Swanage

SOUTHEND: J. H. Barrance, M.B.C., G. P. Road, Southend.
SOUTH MANCHESTER: M. Barnsley, G3HZM, 17 Cross Street, Bradford, Manchester.
SPEN VALLEY: N. Pride, 100 Raikes Lane, Birstall, near Leeds.

STOKE-ON-TRENT: A. Rowley, G3JWZ, 37 Leveson Road, Hanford, Stoke-on-Trent.
TORBAY: L. D. Webber, G3GDW, 43 Lime Tree Walk,

Newton Abbot.

WEST LANCS: S. Turner, G3JUB, 5 Balfe Street, Seaforth, Liverpool 21.
WIRRAL: A. C. Wattleworth, 17 Iris Avenue, Claughton, Birkenhead.

# MCC — NINTH ANNUAL 1.8 MC CLUB TRANSMITTING CONTEST

### RULES

- Duration: Saturday, November 20; Sunday, November 21: Saturday, November 27; Sunday, November 28. On each of these days between the hours of 1430 and 1830, GMT. Sixteen operating hours in all.
- 2. Frequency and Power: All contacts will be in the 1800-2000 kc amateur band, using CW only, with a power not exceeding 10 watts input to the final stage. All reasonable precautions will be taken to avoid interference with other services using the band.
- 3. Call-Signs: Where a Club has its own transmitting licence and call-sign, that call-sign is to be used. Clubs without their own call may use a member's station, provided this is nominated as their official entry by the Club Committee.
- 4. Calling: Club stations will call "CQ MCC" (Magazine Club Contest) and will sign off at the end of each transmission with "AR MCC K" or "AR MCC VA." Clubs in contact with one another will identify themselves by giving, after the RST report, "QRA" instead of "QTH." This will be followed by the name of the Club, abbreviated forms being permitted, e.g., "QRA Grafton Club" or "QRA Medway Club" or "QRA TVARTS Club." The word Club must be sent in EVERY CASE. Clubs working non-Club stations will send their QRA, and will log the other station's QTH.
- 5. Scoring: Other Club stations may be worked on each of the four days of the Contest, and will count for three points each time. Non-Club stations may be worked only once during the Contest and will count one point only. The three points for in inter-Club contact must not be claimed until the "QRA" and the word Club have been logged. Thus any Club station may be worked four times, giving a total of 12 points, but other amateur stations may be worked only once for one point.
- 6. Logs: Contest logs must give the following information: Col. 1, Date and Time. Col. 2. Call of Station Worked. Col. 3, QRA, if Club. Col. 4, QTH, if non-Club. Col. 5, RST, outwards. Col. 6, RST, inwards. Col. 7, Points claimed for contact. Col. 7 must be totalled at the bottom of each page and the running totals brought forward.
- 7. Any Club stations receiving reports consistently worse than T9 will be liable to disqualification.
- 8. Logs, addressed to "Club Secretary," Short Wave Magazine, 55 Victoria Street, London, S.W.1, must be posted to reach us by Monday, December 6, 1954. The Editor's decision on the results will be final, and will appear in the January, 1955 issue of Short Wave Magazine.

PORTSMOUTH: October 12, Junk Sale; October 19, Open Date; October 26, Business Meeting; November 2, Film Show.

READING: October 9, Films: October 30, Lecture by Mr. Edwards of A.E.I.: November 13, Junk Sale. SLADE: October 15, Transistors, by Mr. J. Hughes (G.E.C.): October 23, Annual Dinner: October 29

(G.E.C.); October 23, Annual Dinner; October 29, SSB, by G3AYJ.

SOUTH MANCHESTER: October 8, Annual General Meeting: October 22, Fault Finding (G3DQU); November 5, Simple Receiver Construction.

SPEN VALLEY: October 20, Multi-Channel Telegraphy; November 3, Radio Valves and their Uses (G3FQH).

STOKE-ON-TRENT: Regular meetings at the rear of the Cottage Inn, Oakhill, Stoke-on-Trent.

TORBAY: Third Saturday of each month, 7.30 p.m. at the Y.M.C.A, Castle Road, Torquay.

### "RADIO CURB ON REDS"

Thus the Christian Science Monitor of Boston. Mass., dated July 23, discussing the possibility of the Federal Communications Commission refusing to grant amateur or commercial operating licences to persons classified as "security risks." If the FCC proposals become effective, it seems that all licensed W's will have to be re-examined for security, and finger-printed for record! There are many arguments on both sides, but the American Civil Liberties Union sums it up most sensibly by saying "No person bent on espionage will be deterred by being required to sign a loyalty oath" and that "The restriction would not reach the secret operator with the clandestine transmitter." It will be interesting to see the ARRL reaction to this situation.

### **OUR CHANGING TIMES**

With the recognition, now imminent, of the West German Federal Republic as a sovereign power, it may be expected that one result will be either the cessation of DL2/DL4 activitiy as we now know it, or a change in the status of British and American amateurs operating on German territory. What is certain is that the DL5 situation will be interesting!

# NEW GECALLOY PUBLICATION

Salford Electrical Instruments. Ltd., has prepared Gecalloy Low Loss Cores and Micropowder Magnets to describe the production and use of various kinds of Gecalloy material. Full technical specifications are given, with graphs, and there is a section describing suitable designs of low-loss cores and magnets for different applications.

### V.E.R.O.N. - NEW QTH

The offices of VERON, one of the two Dutch amateur organisations, have been established at Sweelinckplein 40, The Hague, and all correspondence for the Secretary should be addressed to: VERON, P.O. Box 6011, The Hague. The QSL Bureau address (only) is still: VERON QSL Bureau. P.O. Box 400. Rotterdam, Netherlands.

# UNIVERSAL ELECTRONICS

€40

£22/10

€30 £37/10

£30 ...

£22 ... £25

£95 ... £18 ...

... £55 ...

... €50

... £65

| We offer the following Guaranteed 1     | Used and New Equipment.                                                    |
|-----------------------------------------|----------------------------------------------------------------------------|
| U.S.A. 1953 Harvey Wells type TBS50.    | TAPE RECORDERS                                                             |
| Phone, c.w. 80, 40, 20, 15, 10, 6 and 2 | DAIDD and a seed on Ale                                                    |
| metres. Crystal Osc. v.f.o. switching.  | SIMON B2, as New                                                           |
|                                         | 45 GRUNDIG, Type 2                                                         |
|                                         | WIREK wire recorder                                                        |
|                                         | £6 RECEIVERS                                                               |
| PANORAMIC Adaptor for S27, 5 Mc/s,      | EDDYSTONE, 640 £                                                           |
|                                         | 20 740 ,                                                                   |
| MCRI receivers, complete £8/            |                                                                            |
| HALLICRAFTERS S38 receiver, 550         | 680                                                                        |
|                                         | 15 RME 69, excellent condition, 550 kc/s-32                                |
| HRO receivers, Junior and Senior        | Mele                                                                       |
|                                         | 27 RCA, AR77E, as New £                                                    |
|                                         | 6 ARC3LF and D in stock.                                                   |
| QUAD. Amp and pre-Amp, complete as      | LIALLIAN A FEEDO CIVOS                                                     |
| NEW £                                   | 30 CV24                                                                    |
| ZENITH Transoceanic receiver, Battery   | 500                                                                        |
| mains. Complete, good condition £3      | 25 S20                                                                     |
| TAYLOR valve tester, type 45a. Com-     | G.E.C. BRT400, as New                                                      |
| plete, as NEW £11/1                     | 10 B2 Transmitter/Receiver, complete                                       |
| COSSOR portable oscilloscope, type      |                                                                            |
| 1039 £                                  | 18 MANUALS for the following receive                                       |
| TEST GEAR                               | AR88LD-D, AR77E, Marconi CR100,<br>crefters SX24, S20K, S20, B2 Transm     |
| MARCONI Vaive voltmeters, as New,       | crefters SX24, S20K, S20, B2 Transm<br>Receiver, HQ120, HRO, Junior and Se |
| Type TF887 £2                           |                                                                            |
| AVO Model 7 £15/1                       |                                                                            |
|                                         | f ADOOD 61 (10 (0 6 )                                                      |
| -                                       | 14                                                                         |
| AVO Minors £6/1                         | LANGE ADDITIONAL FREINISES                                                 |
| TAYLOR signal generator, as New, 65B £1 | 0 22 LISLE STREET, W.C.2 will                                              |
| 65C £                                   | 4 opened early in October. We s                                            |
| TAYLOR Oscilloscope, Type 30A,          | then be able to give even better serv                                      |
| an Nieus                                | to all who visit us or send their ord                                      |

receivers : RIOO, Halliransmitter/ and Senior. 1 /7 /6 each. name plate

IISES at will be We shall er service to all who visit us or send their orders by post.

Hundreds of other items, for the HAM and Service Engineer. All enquiries answered.

# 22 & 27 LISLE STREET, LEICESTER SQ., LONDON, W.C.2

£20

£9 & £13

Shop hours, 9.30 a.m. to 6 p.m.

WEE MEGGERS, 250 v. & 500 v.

as New

Thursdays, 9.30 a.m. to 1 p.m.

# We will purchase YOUR surplus; gear

Please send us details of any used or new equipment you wish to sell. By return of post we will make you a liberal offer.

# WANTED AT ONCE!!

£28 paid for BC2215 Frequency Meters R69/ARN5, Test sets, TS174/U or TS175, TS47AP. TS13 or TS45. TS148 or TSX-4SE. TS62 I-208 signal generator. Receivers S27, S27CA, RCA AR88's. APR4 receivers and units USA. TN16-17-18-19, whole or parts. KLYSTRONS 723/AB, 2K33, 2K39. Receivers BC348, BC342, 1294, 1359, P58, and any high-grade meters or test equipment by Marconi, General Radio, Ferris, etc. We can guarantee the highest price paid for equipment required, in good condition.

# WE PAY SPOT CASH

Write, Call or Telephone GERrard 8410 (Day) MEAdway 3145 (Night)

# Prices slashed at Clydesdale

ELECTROLYTIC CONDENSERS, Metal Can, Clip Mtg. Types. Cap. 24-24 mfd. 450V, D.C. Wkg. Dia. 18" x 2". ASK FOR SM'H971, POST 3d or 3 for 7/6 POST PAID Cap. 16-24 mfd. 450V. D.C. Wkg. ASK FOR SM/H972. Dia. 13" x 25". or 3 for 7/6 POST PAID
ASK FOR SMH918

Or 3 for 7/6 POST PAID
ASK FOR 3/- POST 34 or 3 for 7 /6 POST PAID or 3 for 7/6 POST PAID

Cap. 32 mfd, 450V. D.C. Wkg. Dia. 2" x 4½". With waxed cardboard cover and mtg. plate. U.S.A. made. ASK FOR SM/H852. I/9 Each

POST 6d. SM/H852. or 3 for 5/- POST PAID or 3 for 5/- POST PAID

PAXOLIN WAFER ROTARY WAVECHANGE SWITCH

Three wafers each, 2-pole, 5-way. Dim.: 3½" x 2½" x 2", spindle projects
1½" single hole mtg.
ASK FOR SM/E975.

2/6 Each

POST 6d. or 3 for 7 /6 POST PAID CORD DRIVE SPINDLE. Ratio 6-1.
Reverse Vernier Drive, i.e. cord runs outside chassis.
ASK FOR
SM/H976. or 3 for 3 /- POST PAID S-WAY GROUPBOARDS.
Pavolin panel  $2\frac{1}{2}$  ×  $2\frac{1}{2}$ , with tags for mounting 5 condensers or resistors, two hole fixing.

ASK FOR SM/H981.

6d. Each

PLEASE NOTE. Carriage and Postal Charges refer to the U.K. only. Overseas freight, etc., extra.

CO-AXIAL CABLE

Order direct from

Tel.: South 2706/9

or 3 for 1/6 POST PAID

CLYDESDALE CO., LTD.

2 BRIDGE STREET, GLASGOW, C.5

Any length supplies 52 ohms. (2mm. dia. price 5d. per yard, minimum 12 yards at 5/-, post paid. ASK FOR SM/E987.

Southern Radio's Wireless Bargains Contains gyro, motors, rev. counters, gear wheels, etc., etc. Ideal for model makers, experimeters, etc. . . . . . £3/5/- each plus 10/- carr. CRYSTAL MONITORS. Type 2. New in transit case. Less Crystals

LUFBRA HOLE CUTTERS. Adjustable \$\frac{1}{2}\$ to 3\frac{1}{2}\$ in. For metal, wood, plastic, etc. 6/6

RESISTANCES. 100 Assorted, all useful values, etc. Wire 12/6 per 100 CONDENSERS. 100 Assorted. Mica, Metal, Tub., etc. 15 PLASTIC CASES. 14in. by 10½in, Transparent. Ideal for maps STAR IDENTIFIERS. Type I A-N. Covers both Hemispheres. CONTACTOR TIME SWITCHES. In soundproof case, 2 impulses per second. Thermostatic control. Clockwork movement REMOTE CONTACTORS for use with above ... 7/6 each DIMMERS. Wire wound in bakelite case .. 1/3 each ; 12/- doz. LANTERNS. For Darkroom or Parking with bulbs (one Full List of Radio Books, 21d.

SOUTHERN RADIO SUPPLY LTD. II, LITTLE NEWPORT STREET, LONDON, W.C.2. GERrard 6653

E.C.I.

London,

51/53,

Hatton

Garden,







THE INSTRUMENT MODEL Specially designed for soldering operations in the compact assemblies used in present day radio, television and electronic industries. Weight 31 oz. excluding flexible. Length 9in. 25 Watts -220/240 volts List No. 625 Interesting features 19/8d I. Bit  $\frac{3}{16}$ " diameter, simple to replace. 2. Steel cased element also replaceable. 3. Detachable hook for suspending iron when not in use. 4. Moulded two part handle. remains cool in use. 5. Six ft. Henley 3-core Flexible. W. T. HENLEY'S TELEGRAPH WORKS CO. LTD.,

# STILL MORE BARGAINS IN UNUSED COMPONENTS

1,000 CERAMIC VARI-ABLE CONDENSERS split stator, plated vanes, spaced .035 ball bearings butterfly 15/15 P.F. extended spindle 2/6

500 CERAMIC TRIM-2,500 CERAMIC I RIM-MERS, air spaced silver-plated vanes, 22pF. Pack-ed in 10's and singles, screwdriver adjust. 5 /-ment, doz. 5 /-FINSULATORS only

miniature | inch, dox. 2/-

2,500 VARIABLE
CONDENSERS, 100
pF ceramic insular 2/tions. ... each
2,000 VARIABLE CONDENSERS, 50
pF, in screening case, 3½ x 1½ x 2½. Spacing each
0.040in. ... each 200 A.M. CHOKES, 60/100 mA. Core 5/-MALLORY VIBRATORS. Brand new 4/-PAXOLIN RESISTOR PANELS with fixing brackets, Size 4in. x 3in. contains 1-10w. 5K, 2-5w 120k. 1-47k., 1-56k, 5w. Brand new ea.

1,000 30-AMP, I-WAY DOUBLE POLE Charging Switches on ±in. Ebonite Base, ex Admiralty (scrap copper and 9d. brass, worth 2/-) ea.





250 TRANS-MITTER TANK CON-DENSERS. split stator 250 pF.each section. Heavily silverref-vanes rounded polished, air gap 096, sealed each ... 10/-







1,000 POTS 100K, & spindle ..... each 500 POTS, I meg. .....each /-1,000 POTS, 3 gang each, 70K, ..... each /-1,000 HUMDINGER POTS, 100 ohm. 2/Miniature wire wound each 2/1,000 POTS COLVERN. 200 ohms 5 2/watts. Wire wound, N.P. case each 2/-1,000 WIRE WOUND POTS, 2,000 ohm 1/6

250 100K MINIATURE POTS, each 1/-10,000 ERIE RESISTORS, 47K, 2-watt, boxed in 50's and 5's. ERIE RESISTORS, 1,200 ohm, ½ watt. Boxed in 50's. Also 33K 2 watt, 150K I watt, 22K I watt, 70K I-watt; price 2 watt, 3d.; I watt, 2d. ½ watt, 1d.

800 Wire-wound Vitreous 10-watt wire ends 9d. each 9d.

Switched Coil Units ex HF range of 1116 RX Covers 4.5-65 mcs. 4 coils switched through small geared drive. Ideal Unit for RX or with our 100 pf variable. Will make ideal 5/6 absorption wave meter. Each

5/6,000 gross yds. SLEEVING, various colours.
1 mm, and 1.5 mm. Permanoid, Peribraid
and Systoflex. Minimum order 100 yds.
Per 100 yds.

5/6,000 COILS MICRO FLEX 10/-10,000 YAXLEY TYPE I-pole 6-way Switches, complete, less screws, with knobs 6d.

1,500 WAVE CHANGE, 2-wafer 6-pole 1/3 7,500 VALVEHOLDERS B9G, Paxolin 4/-

2,000 VALVEHOLDERS, UX5. Amphenol 5/-

Quantities mentioned still available minimum order 5/- postage extra.

# WOOLLEYS RADIO & ELECTRICAL SUPPLIES LTD.

615 BORDESLY GREEN, BIRMINGHAM, 9. Phone: VIC 2078

WE HAVE HUNDREDS OF OTHER ITEMS, SEND S.A.E. FOR LIST.

### NEW BOOKS ON RADIO & TELEVISION

Radio Designers Handbook, by Langford Smith ... 43/6
Basic Electronic Test Instruments, by Rufus Turner ... 31/T.V. Receiver Servicing Yol. 1, Time Bases, by E. Spreadbur ... 22/At a Glance Receiving Valve and Tele. Tube Equivalents,
British, U.S.A. and Service Types, by B. Babani ... 5/3
Electronic Musical Instruments, by Alan Douglas ... 31/The Oscilloscope at Work by A. Haas and R. W. Hallows ... 15/6
Electronic Gadgets for the Constructor, by E. Bradley ... 3/10
Radio Control of Model Ships, Boats and Aircraft, by
F. C. Judd ... ... 9/-Radio Designers Handbook, by Langford Smith

ALL POST FREE Write for New List of ENGLISH AND AMERICAN BOOKS AND PERIODICALS

# UNIVERSAL BOOK CO.

12 LITTLE NEWPORT STREET, LONDON, W.C.2

Just published

The New Edition

### WORLD RADIO HANDBOOK

A new extended and improved edition - the eighthready. In its preface highly recommended by the UNITED NATIONS and UNESCO.

NATIONS and UNESCO.

The new edition of WRH is the best ever published, containing a lot of new short wave stations, with all medium-wave

and television stations.

WRH opens a new world for you and is the only complete guide to the short wave services of the world.

LISTEN TO THE WORLD WITH THE NEW EDITION OF WORLD RADIO HANDBOOK

Extended and Improved

Published by O. Lund-Johansen

Price : 9s.

136 pages.

# LYONS RADIO

3, Goldhawk Rd., Shepherds Bush, London W.12

Telephone: SHEPHERDS BUSH 1729 Dept. MS.

POWER UNITS TYPE 3. A high grade A.C. mains operated unit. Input 200/250v. 50 cps. Outputs: approx. 220v. smoothed D.C. at 80mA and 6.3v. A.C. at 4A. Designed for use with the R.I.132A and R.I.48I receivers but quite suitable for most communications receivers. Made for rack or bench mounting, panel size 19 x 7in., and depth over dust cover I lin. Front panel is fitted with 0/300 voltmeter and 0/150 milliammeter for indicating output voltage and current. Both input and output circuits are fused and a two section choke filter gives exceptionally good smoothing. In good condition and working order. PRICE 87/6, carriage 7/6.

REMOTE CONTROL UNITS TYPE 8. Consists of a nicely made wooden panel 12 x 10 x 2 in., which looks like teak, on which is mounted two tumbler switches, to the right is a row of 7-4BA terminals mounted on a paxolin panel and to the left a heavy duty Morse Key, Air Ministry type D. In condition as new. PRICE 10/6, postage 2/6.

BENDIX TRANSMITTERS TYPE TA12. Frequency range: Channel 1 (1-1.7mc). Output Power 10w. Channel 2 (2-3.4Mc.). O.P. 25w. Channel 3 (3-4.8Mc.). O.P. 40w. Channel 2 (2-3.4Mc.). O.P. 40w. Channel 3 (3-4.8Mc.). O.P. 40w. Channel 4 (4.37.7Mc.). O.P. 40w. C.W. or M.C.W. Each channel can be set up independently. Valve line-up 4-125K7's (Oscillator for each channel) 1-807 Buffer driving 2-807's in Push-Pull in the Output stage. The separate controls for each channel are all clearly marked, and are brought out to the frons panel on which is also mounted an 0/5 RF. ammeter which indicates aerial current. Overall size 14 x 10 x 10in. An external power supply is required. Condition both internally and externally is very good. A circuit diagram is supplied with each Tx. PRICE £9/9/0., carriage 10-

THIS MONTH'S VALVE SPECIALS. All as new and guaranteed 866A ... 12/6 OZ4 6/- VP23 6/6 6L7 ... 7/6 6SS7 7/6 6H6 (Metal) 3/-

A.C. METERS. Switchboard mounting M.I. types. 0/30 amps, flush panel mounting, 5½ in. dia. ... 0/15 amps, projection type, 4in. dia. ...

VOLTMETERS, calibrated 90-170v., flush panel mounting, 5-in. dia. ... PRICE 17/6

# Have you seen these EDDYSTONE PUBLICATIONS?

# EDDYSTONE CATALOGUE

The current illustrated Eddystone Catalogue provides comprehensive information on a wide range of radio components and accessories. A number of new items are included and generally the Catalogue is full of interest. Eddystone products are renowned for high quality and by choosing them you ensure PEAK performance and complete reliability. The Catalogue costs 1/- (plus  $2\frac{1}{2}d$ , postage)

### 145 Mc/s GUIDE

This booklet gives details of a three valve converter using easily obtainable valves and capable of an excellent performance. It is intended for use with a receiver (of any type) which can be tuned to 10 Mc/s. The companion transmitter is of efficient design, and operates conveniently from a single external 300 volt H.T. supply Text, drawings and photographs are clear and make construction easy to follow. Price 1/6 (Plus 2½d. postage).

"MAKING THE MOST OF YOUR RECEIVER" This interesting booklet assists the short wave enthusiast and considerably improved reception can be secured by following the advice and suggestions given. Useful information is provided on aerials for shortwaves, for general purpose and for shipboard use. Other sections deal with earths, electrical interference and kindred subjects. Price 1/- (plus 2½d. postage).

AVAILABLE FROM YOUR EDDYSTONE DEALER OR BY POST FROM STRATTON & CO. LTD. WEST HEATH, BIRMINGHAM.31.

# CALLING S.W. ENTHUSIASTS

COURSES FOR

RADIO AMATEURS EXAMS AND P.M.G. Ist & 2nd CLASS CERTIFICATES (THEORY). ALSO GENERAL COURSES FOR S.W. LISTENERS

Take our special postal courses which have been written by experts both in these subjects and in modern methods of postal instruction. E.M.I. INSTITUTES are part of a world-wide electronics organisation, and many former students testify that our tuition was invaluable in ensuring their success in examinations.

# SPECIAL PRACTICAL KITS

are available as part of our Radio Courses. A typical Kit for beginners covers the design, construction and operation of a short wave 2 valve receiver. This Kit is supplied upon enrolment, and remains your property.



# POST THIS COUPON TODAY

| To E.M.I. | INSTITUTES, Dept R, 43 Grove Park Road, London, W.4. |
|-----------|------------------------------------------------------|
| Subject(s | of interest                                          |
| Name      |                                                      |
| Address   |                                                      |
| Oct       | i.C.43                                               |

# The Mullard 5 Valve 10 HIGH OUALITY AMPLIFIER

as demonstrated at the Radio Show

can now be heard at



Component Specialists since Broadcasting started.

who can supply all the parts for under £8 (less valves)

Priced parts list available.

Full details are contained in a booklet by Mullard technical experts, price 2/6 from :

# SMITH & CO. LTD.

287/289 Edgware Road, London, W.2.

Tel.: Paddington 5891

Hours 9 till 6 (Thursday, I o'clock)

Near Edgware Road Stations, Metropolitan and Bakerloo.

# It will pay you

to pay us a visit!

# NOW OPEN I

Here's a new idea in buying your equipment ! Just walk around and take your choice in your own good time - of a wide selection of surplus items. No lists at present. Come and pick your bargains.

# The Walk-around Shop 52 TOTTENHAM COURT ROAD w.i.

A few minutes from Lyons Corner House.

# ★ SPECIAL OPENING OFFER ★

SURPLUS TEST EQUIPMENT including

Cossor Ganging Oscillators Model 343 Beat Frequency Oscillators Multi-Range Test Meters by AVO, EVERSHED-VIGNOLES, FURZEHILL, TAYLOR, etc.

Numerous other items!


ALWAYS AVAILABLE: A large and varied stock of RADIO VALVES, COMPONENTS, RECEIVERS, TRANSMITTERS, TEST EQUIPMENT, etc.

PROOPS BROS., LTD. Open all day Saturday 52 Tottenham Court Rd., W.1. LANgham 0141

We also have a Walk-around Shop at : 39 CAMBRIDGE ROAD, KINGSTON-ON-THAMES. Kingston 4614.

# F.M. !! (Frequency Modulation)

We are pleased to announce our complete Kit for the "Denco" F.M. Feeder Unit. This unit provides an A.F. output suitable for



This unit provides an A.F. output suitable for feeding into the audio section of a standard broadcast receiver where triode/pentode output are available. Within an average of 30 miles from a V.H.F. stage should be adequate, but our complete kit aupplied includes all components and valves for an extra I.F. stage if necessary, or if the unit is used at greater distances. Full Constructional details, theoretical circuit, and point-to-point wiring diagram can be supplied for 1 /6 post free, or the complete Kit right down to the last nut and bolt, at only £6/7/6, plus 2/6 packing and postage. This unit can be supplied, if desired, ready assembled, aligned and tested, at £8/10/-, plus 2/6 p. and p. If required we shall be pleased to align this unit for constructors not possessing the necessary equipment, for a charge of 7/6. N.B.—Valve line-up is 6AM6, 12AM8, 2-6BA6 and 6AL5. Chassis measures only 6½ in. x 5½ in. x 1½ in.

Demonstrations at 18, Tottenham Court Road 1!

| ·              |              |        |           |          |         |        |       |
|----------------|--------------|--------|-----------|----------|---------|--------|-------|
| F.S.D.         | Size         | Type   | Fitting   |          |         |        | Price |
| 50 microamp    | D.C. 2in.    | M.C.   | R.P.      |          | 490     | 0.00   | 50 /- |
| 250 microamp   | D.C. 21in.   | M.C.   | F.R.      |          |         |        | 40 /- |
| 500 microamp   | D,C, 2in.    | M.C.   | R.P.      | 2.63     |         | 200    | 13/6  |
| 500 microamp   | D.C. 2in.    | M.C.   | F.R.      | lings.   |         |        | 18/6  |
| 500 microamp   | D.C. 21in.   | M.C.   | F.R.      |          |         |        | 35/-  |
| I mA.          | D.C. 2in.    | M.C.   | F. Sq.    |          |         |        | 17/6  |
| l mA.          | D.C. 2in.    | M.C.   | F Sq. (sc | ale cal  | ib. 1.5 | kV.)   | 15/-  |
| I mA.          | D.C. 21in.   | M.C.   | F.R.      |          |         |        | 22/6  |
| I mA.          | D.C. 2+in.   | M.C.   | Desk Ty   | /Pe      |         |        | 27 /6 |
| 5 mA.          | D.C. 2in.    | M.C.   | F.Sq.     |          |         |        | 7/6   |
| 10 mA.         | D.C. 24in.   | M.C.   | R.P.      |          |         |        | 8/-   |
| 10 mA.         | D.C. 21in.   | M.C.   | F.R.      | 4.55     |         |        | 10/-  |
| I5 mA.         | D.C. 2in.    | M.C.   | F.R.      | Sekrari. |         |        | 7/6   |
| 20 mA.         | D.C. 2in.    | M.C.   | F.R.      |          |         | * * *  | 7/6   |
| SO mA          | D.C. 2in.    | M.C.   | F. Sq.    | 4.       |         | 2      | 8/6   |
| 150 mA.        | D.C. 2in.    | M.C.   | F. Sq.    | * ***    |         | ***    | 7/6   |
| 200 mA.        | D.C. 21in.   | M.C.   | R.P.      | * 4.7    |         |        | 10/-  |
| 500 mA.        | D.C. 2in.    | M.C.   | R.P.      | . 02     |         |        | 6/6   |
| 500 mA.        | D.C. 24in.   | M.C.   | F.R.      | * 4-45   |         |        | 8/6   |
| 0.5 amp.       | R.F. 2in.    | Thermo | F. 5q.    | 1950     |         |        | 4/6   |
| I amp.         | R.F. 2jin.   | Thermo | R.P.      | V 800    |         |        | 10/-  |
| 3 amp.         | R.F. 2in.    | Thermo | F. Sq.    | 1.00     | ***     |        | 6 /-  |
| 5 amp.         | D.C. 2in.    | M.C.   | F. Sq.    |          |         |        | 13/6  |
| 6 amp.         | R.F. 24in.   | Thermo | F.R.      |          | 0.00    | 84.    | 7/6   |
| 20 amp.        | D,C, 2in.    |        | R.P. (W   | ith shu  | int)    |        | 10/6  |
| 50-0-50 amp.   | D.C.         | M,C.   | F, Sq.    |          |         |        | 7 /6  |
| 15 volt        | A,C, 21in.   | M.C.   | F.R.      |          |         | */*    | 10/-  |
| 20 volt        | D,C, 2in.    | M.C.   | F. Sq.    |          |         | 4.6%   | 7/6   |
| 15-0-15 volt   | D.C. 21in.   | M.C.   | F.R.      | ***      |         |        | 17/6  |
| 150 volt       | D.C. 2in.    | M.Ç.   | F.R.      | ***      |         |        | 15/-  |
| 300 volt       | D.C. 2in.    | M.C.   | F. Sq.    |          |         |        | 8/6   |
| R.P. Roun      | d projection |        |           | ermo=    |         | mo-c   |       |
| F. Sq. = Flush | Square       |        | М.        | C. =     | - Mo    | ving ( | -011  |
| F.R. = Flush   | Round        |        |           |          |         |        |       |
|                |              |        |           |          |         |        |       |

RIISSA RECEIVERS guaranteed serviceable in original packing cases, 67/19/6. Fully assembled Power Pack and output stage, to plus straight into RIISS for A.C. 200/250 volts, at 79/6. We have a few brandle WRIISSA at £11/19/6, also in original packing cates—Deduct 10/2 purchasing either receiver together with power pack. Plus 10/2 packing

TI154 TRANSMITTER UNIT. Medium /highpowered for C.W.-M.C.W. R/T. 3 ranges, 10-5.5 Mc/s., 5-3.3 Mc/s., 500-200 Kc/s. Absolutely complete; 4 valves, 2 meters, hundreds of resistors, condensors, etc., in wooden transit case. Price 39/6, plus 7/6 carriage and packing.

in wooden transit case. Price 39/R.F. UNITS. All new condition and complete. Case size, 9½in. × 7½in. × 5in.
Type 24....20.30 Mc/s., 15/-. Switched Tuning. Type 25....0.50 Mc/s. 19/6. Switched Tuning. Type 17...25-85 Mc/s. 45/-. Variable Tuning.
We have a limited supply of RF27 new condition and complete, but tuning dial damaged. Price 30/-each only. ALL these units Post Free!!

each only. ALL these units Post Free!!

METER SPECIAL! We have a limited quantity of aircraft electrical thermometers. Brand new, by Weston. 2in. moving coil meter, flush square fitting. These meters have a luminous scale graduated 40-140 degrees centigrade, but the full scale deflection is approximately 150 microamps! Price 12/6 each only, plus 1/-P. & P.

LIGHTWEIGHT CRYSTAL HEADPHONES. Brand new, by Rothermel. List price 70/-. by Rothermel. List price 70/-. Our Price 25/-! Limited supply.

HEADPHONES. Brand new, ex-Govt., by S. G. Brown. Type CLR. Low resistance, 7/6 per pair. Type CHR, high resistance, 12/6 per pair. We can also supply very special brand new American ex-Govt. lightweight high resistance phones by Trimm, at 15/- per

L.T. TRANSFORMER — AD-MIRALTY. Heavy duty type, 180/230v. input, 4.2v. plus 4.2v. at 10 amp. 25/- only plus 1/6 P. & P.

Staff Call Sign : LIONEL E. HOWES, GJAYA

Please add postage under £1. C.O.D. or Cash with order. C.O.D. charge extra. Open 9 a.m. 6 p.m., Monday to Friday, Sorry, but we close at 1.0 p.m. on Saturday.

# CLYNE RADIO LTD

18, TOTTENHAM COURT ROAD, LONDON, W.I. MUS. 5929/0095.

### SMALL ADVERTISEMENTS

9d. per word, minimum charge 12/-. No series discount; all charges payable with order. Insertions of radio interest only accepted. Add 25% for Bold Face (Heavy Type). No responsibility accepted for errors. Replies to Box Numbers should be addressed to The Short Wave Magazine, 55 Victoria Street. S.W.1.

### TRADE

O SL's and LOGS by MINERVA. The best there are. Samples from Minerva Press. 48 Queen's Road, Brentwood. Essex.

W ANTED: TUNING UNITS TN17. TN18. TN19 and R54/APR4; £50 each offered.—Box 1383, Short Wave Magazine. Ltd.. 55 Victoria Street, London, S.W.1.

7 ALVES: VT501 (TT11), 5/-; EF36. 4/-; EF39. 5/-; many other types.—CHORLMET RADIO. 480 Oldham Road, Manchester 10.

R ECEIVERS in good working order. MCR1 with Power Pack, £8; TBY8 Tx/Rx. 27 to 80 mc, £15; HRO Junior, P/Pack and 3 coils, £17 10s, 0d.; BC348, fully modified AC, £18; Radio-Vision Hambander with Preselector and Speaker, £25; DST-100. less P/Pack, double superhet. £28 10s. 0d.; HRO Junior with P/Pack and 4 coils. £30; HRO Senior Table Top with P/Pack and 4 coils. £31; HRO Junior, civilian model, rack with speaker and P/Pack. coil cabinet and 4 coils. £32 10s. 0d.; RCP Valve Tester (American), brand-new, complete with manuals, £15.-N. T. Lowe, 6a Middle Brook Street. Winchester.

SL CARDS AND LOG BOOKS. APPROVED G.P.O. SAMPLES FREE. — ATKINSON BROS., PRINTERS, ELLAND, YORKS.

6 AM6. EF91, EF92, 6AL5. EAC91, 5/-; 12AT7. 6BR7, 6CH6, 6BW6, 6F33, EC91, 6AM5, 6AK5-CV284, CV286, 7/6. — Skillman, Franchise Street. Weymouth.

WANTED: BC610 Hallicrafters. ET4336 Transmitters, AR88D's and LF's, Receivers and spare parts for above; also BC-221 frequency meters; best prices.—P.C.A. Radio. Beavor Lane. Hammersmith, W.6.

ANTED: RCA Speech Amplifiers, Type M1-11220 J or K, and aerial tuning units BC939a.—Offers, stating quantity and price to P.C.A. Radio, Beavor Lane, Hammersmith, W.6.

WANTED: Compass Indicators 1.81-A. 1.82-A; W ANTED: Compass Indicators 1.51-A. 1.82-A; Inverter Supply Units MG.149; Cryptograph Converters M.209. Top prices paid.—R. Gilfillan & Co., Ltd., 7 High Street, Worthing, Sussex. (Phone: Worthing 8719).

TRADER" SERVICE SHEETS REQUIRED.—
The following Trader Radio Receiver Service TRADER "SERVICE SHEETS REQUIRED.—
The following Trader Radio Receiver Service
Sheets are required for Technical Library:—
4, 5, 6, 9, 10, 15, 16, 18, 21, 25, 28, 30, 35, 40, 42, 44, 45, 46, 52, 54, 56, 57, 58, 61, 63, 68, 70, 72, 73, 74, 76, 77, 80, 81, 88, 89, 90, 91, 92, 95, 96, 99, 102, 103, 104, 105, 110, 118, 120, 121, 122, 127, 128, 136, 141, 142, 144, 147, 149, 150, 152, 153, 158, 160, 164, 166, 172, 174, 178, 179, 180, 181, 184, 186, 188, 189, 191, 193, 194, 195, 199, 200, 203, 204, 211, 212, 217, 219, 220, 225, 226, 228, 232, 236, 238, 242, 246, 248, 252, 254, 255, 256, 257, 258, 259, 264, 269, 270, 271, 274, 275, 276, 278, 280, 282, 283, 284, 288, 292, 293, 295, 297, 299, 300, 303, 304, 309, 310, 311, 314, 315, 320, 322, 324, 325, 326, 327, 328, 330, 331, 332, 333, 340, 341, 342, 344, 345, 346, 350, 351, 352, 353, 355, 356, 357, 358, 359, 360, 361, 363, 364, 365, 368, 370, 375, 378, 381, 383, 391, 396, 402, 403, 406, 411, 417, 418, 419, 421, 422, 451, 495, 505, 535, 557, 587, 591, 689, Details of those available, with price asked, to:—Watts, 62 Belmore Road. Sheets with price asked, to:-Watts, 62 Belmore Road. Thorpe. Norwich, Norfolk.

### READERS' ADVERTISEMENTS

3d. per word, min. charge 5/-, payable with order. Box Numbers 1/6 extra. Replies to Box Numbers should be addressed to The Short Wave Magazine, 55 Victoria Street, S.W.1.

WANTED: Reasonably priced, clean Communication Receiver and Test Equipment.—Box 1475, Short Wave Magazine, Ltd., 55 Victoria Street, London, S.W.1.

NO ROOM AT NEW QTH.—FB QRO Tx for sale; made for Commonwealth Government; 2-22 mc, A1, A2, A3, with press-to-talk or voice-operated carrier; VFO and switched crystals; manual or auto keying to 200 w.p.m.; Pi-Network Aerial Coupler; TVI-proof all bands. Twenty-three valves in all; 2-813's in PA. Input variable at turn of one control knob from zero to 350 watts. Fully metered and protected by relays against damage due to component or valve failures. Size 72" x 28"x 28"; weight 8 cwt. Instruction manual covers every aspect of installation operation and maintenance in 90 pages text, 22 circuit diagrams and 13 photographs. Price £90 (or nearest offer); purchaser to arrange collection.—Box 1476, Short Wave Magazine, Ltd., 55 Victoria Street, London, S.W.1.

MATEUR SELLING UP! Offer for sale: AVO Signal Generator (Batt 1948), AVO Valve Tester (1948), Signal Tracer, Tape Recorder, complete (Premier 1951), T1154 with rotary power pack; Master Oscillator M119467-A: Crystal Oscillator M1-19466; BC 454's; R1132A; Misc. Power/Packs, Chassis, Valves. C.R.T.'s, variable condensers, fixed condensers, resistors, transformers, microphones, earphones, etc. Prefer selling en bloc and buyer collecting.—Sykes, 41 Croydon Road, Westerham, Kent.

ALE: 18 Bulletins: 18 Short Wave Magazines, 1953 onwards; 7 Wireless Worlds; 3 Rudio Electronics; £3 the lot. FOR DISPOSAL: 14 mc folded dipole, 300-ohm ribbon, feeder length 33½ ft. What offers?—17 Park View, Morden, Surrey.

TOR SALE: Meissner Signal Shifter with Auto Transformer for same, and three sets of coils for 10, 20 and 40 metres; extension speaker in cabinet; also one R/C Bridge by Victoria Instruments, little used. The lot, £8.—North, Hill Crest, Broad Oak, Northop, Flints.

FOR SALE: Eddystone 750 and Brown's Phonestype F; one owner; perfect condition; £35.—Macaulay, 23 Albert Square, London, S.W.8.

SALE: Labgear W.B. Multiplier and 5-Band Switched Coil Turret, Det-18; chassis panels and brackets; set of BC-610 PA grid and buffer coils. All above brand-new. 1000v. 200 mA P/Pack. 2 x 866, 2 racks; 3-band Tx, 807 PA; Receivers S27. R1155, Hambander; complete dance hall Radiogram. — S.A.E. details and price: G311Y, The Mansion, Harrold, Beds.

5/- EACH: 6V6GT; nine 5Z4M; three 6J7M; 6SLMGT; two CR100; £28. — Box 1477, Short Wave Magazine, Ltd., 55 Victoria Street. London, S.W.1.

CR 100/1 FOR SALE. Good order; full circuit details, maker's manual; £22.—120 Hedge Lane, London, N.13 (or PAL. 1375 Evenings).

POR SALE: Eddystone 640, £18; perfect condition.—Newton, 3 Napier Road, Edinburgh.

AR 88D, with handbook; good condition; £55.
Delivery London or Home Counties after inspection.—Box 1478, Short Wave Magazine, Ltd., 55 Victoria Street, London, S.W.1.

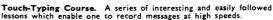


commercial side of telegraphy, the Services or who take a real interest in Amateur Radio work.

The Special Course covers all the Code training necessary to pass the G.P.O. test for an Amateur Transmitting Licence.

The Junior Course is a complete Code Course for the Beginner who desires to secure the G.P.O. Certificate in which he is interested.

The Advanced Course is for those with a consistent sending and receiving speed of not less than 15 w.p.m. who desire to improve their speed and accuracy in code work.



Courses supplied on Cash or Monthly Payment Terms.

You are invited to send for a copy of the CANDLER "BOOK OF FACTS," it gives full details of the above training.

# THE CANDLER SYSTEM CO.


(555W) 52b, ABINGDON ROAD, LONDON, W.8. Candler System Company, Denver, Colorado, U.S.A.

# HOME RADIO OF MITCHAM

Are the Specialists in

# EDDYSTONE

RECEIVERS AND COMPONENTS



We can offer from stock a good range of Eddystone receivers, and at time of going to press can give immediate delivery of the 740, 750, and the 840. Full details and H.P. terms on request.

All available Eddystone short wave components are here in stock. Send 1/3 for the new illustrated Short Wave Component Catalogue, or better still, call and see us.

# HOME RADIO

187, LONDON ROAD, MITCHAM, SURREY. MIT. 3282.

Open until 6.30 p.m. every day (Wednesdays 1.0 p.m.)
Buses 44, 77, 80, 115; Trolley Bus 630 PASS THE DOOR.

# **SURPLUS**

AERIAL EQUIPMENT. R.C.A. YAGI 5 element 420 m/cs, 16" mast mount 30/- (3/6). TWIN DIPOLE BIRD CAGE, 200 m/cs. on mount with 45 feet co-ax. 25/- (5/-). 30 FOOT ONE PIECE WOOD POLES. 4" dia, throughout, smoothed, metal bound, 35/-(extra). 45ft., 9 section, 1½" dia. steel tubular masts, £5/10/- (12/6). BC-610, 18ft., 6 section tapered whip, 30 /- (2/6). U.S. Police 9ft. solid, one-piece whip, 10/- (2/6). 12" American & wave whip on mount, 2/6 (1/-). RACKS de luxe type, channel iron sides, drilled and tapped heavy base, 3' 6" high, 40/- (7/6). 5' 6" high, 70/- (10/-). HEAVY L.T. SMOOTHING PANELS, includes 4 chokes and 4 condensers, enclosed rack mount, 19J– (3)6). RACK SHELVES, 12" deep, folding, 12/6 (2/6). TRANSMITTER CABINETS 4' 6" high  $\times$  19"  $\times$  12", 40 /- (10/-). CABINET RECTIFIERS smoothed output, 120/168v., 600 m/a and 26/38v., 11 amps with controls, £5/10/- (15/-). 22v. 10 amps Westat, £6 (10/-). Westalite, 36v. 15 amps, automatic, £12/10/- (15/-). Westat, 50v: 20 amps £14 (£1). Westat, 36v, 36 amps, £14 (£1). EDDY-STONE 100 WATT TELEPHONE TRANSMITTERS for Broadcast Band in 4 units. £40. TRYLON 50ft. SUPER LATTICE LADDER TOWERS, £40. RECEIVER CABINETS, American AR-88 pattern, MISCELLANEOUS DST-100 Receiver, £30. LORENZ W.S. 100 watt Transmitter, £15. T. [13] Transmitter, £35. Type 68A Scanner, £9. BC-603 Receiver, £12. NC-200 Receiver, £40. BC-728 Receiver, £14. S.38 Receiver, £24. BC-604 Transmitter, £25. Elliott 1st grade  $2\frac{1}{2}$ " Voltmeters  $0/\frac{1}{2}$ , 20/-; 0/5, 12/6; 0/25/150, 20/-; R.C.A. Filament Transformers 10v. 3 amps twice CT, 15/-. MC ELROY HIGH SPEED MORSE EQUIPMENT. Transmitters £6 (5/-); Receivers £4 (5/-); Tape Pullers £4 (5/-). LARGE CHOKES. Kenyon, 24/2\H. .4/.05 amp 7" x 7" x 5" 10KV, 25/- (5/-) Woden 20H, 400 m/a 5" x 5" x 4", 14 lbs. 5KV, 30/- (5/-). LARGE TRANSFORMERS. All 190/250 Primary, 4480, 2240, 2000 CT at 300 m/a, 10" x 9" x 8", 62 lbs., 95 /- (10/-), Woden 7.5v. 13a., 4v. 6a., 4v. 3a., 4v. 3a., 4v. 4a. all C.T. 7" × 7" × 6", 19 lbs., 45 /- (5/-). Large assortment Transmitting Transformers Chokes and Condensers. Amount in brackets indicates carriage England and Wales. Vast quantities Ham Gear. Full lists available

# P. HARRIS, ORGANFORD, DORSET

Lytchett Minster 212

# THE WORLD'S GREATEST BOOKSHOP



Huge range of new, secondhand and rare Books on Radio and Allied subjects.

Foyles have departments for Music, Records, Handicraft Tools and Materials and Stationery. Subscriptions taken for British, American and Continental radio magazines.

119-125 CHARING CROSS RD., LONDON, W.C.2

Gerrard 5660 (16 lines) ▼ Open 9-6 (inc, Sats.)

Nearest Station: Tottenham Court Road

# KINGSTON - ON - THAMES

# NOW OPEN

our shop catering exclusively for the Home Constructor

FULL HIRE PURCHASE FACILITIES, DEPOSIT only 2/- in the £

### WATTS RADIO

8 Apple Market

Kingston-on-Thames

Kingston 4099

SMALL ADVERTISEMENTS, READERS-continued

FOR SALE: Eddystone Communication Receiver 640; perfect condition; with matching speaker. Offers wanted.—Box 1479, Short Wave Magazine, Ltd., 55 Victoria Street, London, S.W.1.

FOR SALE: Eddystone Receiver S.640, in mint condition; £17 10s. 0d. or nearest offer.—T. Chrisp, 39. Holystone Avenue. Whitley Bay. Northd.

OF SPECIAL INTEREST TO AMATEURS.—
BRIDPORT, DORSET. FREEHOLD S/D
GEORGIAN VILLA, £2,500, INCLUDING PANDA
32-ft. TOWER WITH 10-METRE ROTARY BEAM.
—FURTHER PARTICULARS FROM LAWRENCE
& SON, AUCTIONEERS, BRIDPORT.

ALE: Commercially-built 5 Amateur Band Transmitter; 100 watts phone or CW; fully TVI-proofed; 3-deck cream-finished console cabinet; cost £125; accept nearest offer to £90 (going QRT). Grundig tape "Reporter," mint condition, cost £84. sell for nearest offer to £70.—G3UY, 41 Ashenden Road, Guildford (Tel.: 4885).

CR 100 COIL PACK CONDENSER, IF'S Xtal Filter, BFO, new, £3 10s. 0d. GEC VHF Tx. Xtal Oscillator, three Doublers, RK34 Final, Modulator, easily modified 144 mc, £3 10s. 0d. Eddystone 400X Receiver. similar 358X. less coils, valves cabinet, 100 kc, IF's. Twin Xtal Filt., Manual, £3. BC221, perfect, but case damaged, £10. Twenty Wireless World (mostly 1952/3), 10/-; 36 RSGB Bulletins, 1947/50, 15/-; 36 QSI, 1946/51, 30/-. All postage extra.—Chorley, 6 Calton Road, New Barnet, Herts.

FOR SALE or Exchange: For any useful Rx. Ecko 12-volt Car Radio, preset tuning. Offers?

—GD3KY, Uwch-Y-Don, Llanfwrog, I.O.A.

AR 77, £12 10s.; SX17, £13; BC221, £8; Vibroplex Bug, £2. Buyers must collect (callers preferred); evenings or week-ends.—G3CCN, Highfields, Bath Road, Sturminster Newton, Dorset.

FOR SALE: Army 12 Set, £20. WANTED: HRO. 28 mc B.S., coil. — G210, 17 Trevose Gardens. Sherwood. Notts.

POR SALE: Table Model SX28, as new; any trial; buyer collects. WANTED: E52B or any parts.—R. Field, 103 Claybrook Road, Hammersmith, W.6.

WANTED: Bulletin, July 1926; CQ. January. March, April, June, November, December 1945. May 1946; Radio before 1936; R/9 before April 1935; QST before 1924; Radio REF, April 1935; many QIC, Ham Chatter, Radio RES. Amateur Radio. Break-In, Xtal, I.R.T.S. News, QRV, QMF., R.S.G.B. Guide, 1934; Call Book, Diary, 1927/8; Hints and Kinks, Vols. 1-2; Calling CQ (de Soto).—G31DG. 95 Ramsden Road, London, S.W.12.

YOUR PRICE for Scrap BC-348.—Box 1490. Short Wave Magazine, Ltd., 55 Victoria Street. London, S.W.1.

CR 100 RF Section, re-built with miniature valves. S-meter; sprayed grey; excellent condition; £21 (or reasonable offer),—G2BIP, 724 Anlaby Road. Hull.

LIZABETHAN Tx. 150w. CW/120w. Phone; built as per designer's specifications in same cabinet; separate Mod.-Preamp. and PU; Acos Xtal Mc type 22-2 relay controlled. Inspection and demonstration without obligation. £60 (or nearest offer). Owner going QRT. Buyers collect. — B. Wormald. 23 Coda Avenue, Bishopthorpe, York.

SMALL ADVERTISEMENTS, READERS—continued

EDDYSTONE 750 with S-meter; little used; perfect, circuit; £45.—(Croydon 7722, Ext. 14). Gibbs, 61 Clancarty Road, Fulham, London, S.W.6. SIGNAL GENERATOR for sale; Taylor 65c, 100 kc to 160 mc; dummy aerial; audio output; perfect condition; £13 (o.n.o.).—White. 38 Cliffsea Grove, Leigh-on-Sea, Essex.

SEVERAL DOZEN VALVES must be cleared. Interesting types at Amateur prices. S.A.E. for list. - G2XV. 129 Cambridge Road. Trumpington.

Cambridge.

FOR SALE: CR100, £17 10s.; 1155N, £9 10s.; Wavemeter, £4; DST 100, £19. BC221 for cash, or exchanges with Class-D above.—Box 1491, Short Wave Magazine, Ltd., 55 Victoria Street, London, S.W.1.

WANTED: BC221; offer £20 or exchange LM and £5.—Box 1492, Short Wave Magazine.

Ltd., 55 Victoria Street, London, S.W.1.

HRO POWER PACK and eight coils, £26 10s, WANTED: BC221. Would exchange above plus small cash adjustment.—Bo— 1493, Short Wave Magazine, Ltd., 55 Victoria Street, London, S.W.1.

SX 28 in new condition, £45, or would consider exchange for BC221 and/or AR88; cash adjustments.—Box 1494. Short Wave Magazine. Ltd.. 55 Victoria Street, London, S.W.1.

VALVES: 6J6. 6AK5. EF91. EF92. 6SN7. 6Y6. 6V6GT. 5/6; 6C4. EB91. VT52. CV329. 6J5. 3/6; TZ40, 809, 811, 832, 15/-; 810, 805, 20/--

Box 1495. Short Wave Magazine, Ltd., 55 Victoria Street, London, S.W.1.

NATIONAL NC120 11-Valve Receiver, 0.54 mc to 30 mc; S-meter, Xtal, Noise Limiter; FB condition; £17 10s. 0d.—Full details, Barrington, 4

Coxstalls, Wootton Bassett, Swindon.

ALE: New Marconi B36 Receiver, 1 to 21 mc, 2 RF, 3 IF; coil turret, circuit; less valves; SALE: £6. New unused Marconi, G56 Wavemeter, 15 kc to 25 mc; charts, valves, circuit; £4. Both carriage extra.—Box 1480, Short Wave Magazine, Ltd., 55 Victoria Street, London, S.W.1.

E DDYSTONE 740, as new; few hours used only; mint condition; £28. Canadian 19 Set, Mk. III; complete installation; perfect working order and

condition; £15 (carriage extra).—Details: L. Grout.
68. The Drive. W. Worthing. Sussex.

GERMAN Communication Receiver R3: seven

"E"-series valves. 2.5-26 mc. 3 wavebands. 110-220v, AC. 24v. DC; carrying handle; gift, £6.-Huggins, 46 Helmsdale Road, London, S.W.16.

E DDYSTONE 640, excellent condition; phone and dust cover; £20 (or near offer).—H. Bell, 60 Canterbury Road, Morden, Surrey.

FOR SALE: AR88D with matching speakers, and \$27; both in superb condition with handbacks. S27: both in superb condition, with handbooks. Would consider part-exchange of either or both above for SX28, SX42 or similar.—Details to Box 1482, Short Wave Magazine, Ltd., 55 Victoria Street, London, S.W.1.

E DDYSTONE Receiver, 358X, with 10 coil units, giving complete coverage from 40 kc to 31 mc; power pack, crystal filter, switched meter, BFO, noise limiter: condition almost as new: £12.—Box 1483. Short Wave Magazine, Ltd., 55 Victoria Street.

London, S.W.1.

R 100, good condition, £22 10s. 0d.; Laine Tape Recorder, £25; R.1355 TV. conversion partly completed: p/pack complete with brand-new components; £6 the lot.—Box 1481. Short Wave Magazine. Ltd., 55 Victoria Street. London, S.W.1.

# WE PAY TOP PRICES

AMERICAN SURPLUS **ELECTRONIC EQUIPMENT** 

# LOOK AT THESE EXAMPLES

For equipment in good condition

| Receiver R54/APR4, | compl  | ete     | 4 +    | 11.0 | £200 |
|--------------------|--------|---------|--------|------|------|
| Transmitter ET4336 |        |         | Var.   |      | £110 |
| Test Set TS13      |        | 444     | . 50   |      | £100 |
| Frequency Meter TS | 175/U  | -Ca. Rr | above. |      | £80  |
| Frequency Meter BC | 221    | 40% \$  | 4.475  |      | £28  |
| Receiver BC348R    |        | . 16    |        |      | £25  |
| Receiver R89/ARN5  | 4.1019 |         |        |      | £25  |

We pay similar remarkable prices for

AR88D, Receivers. RIII/APR5, R5/ARN7. BC348.

Transceivers. ARCI, TCS, BC800, RTI/APN2. Transmitters. TII/APN3, ARTI3.

Indicators. ID17/APN3, BC1151, BC1152.

Tests Sets. Any unit with prefix "TS" also

IE19, I-208, I-100.

Modulators. BC1091, BC1142. Synchroniser, BC1148.

Power Units. RA34, RA42, RA62, RA88, RA90, MG149, PE158, DM28.

Tuning Units. TN17, TN18, TN19, TN54, TU57, TU58, TU59.

Control Gear. BC1150, BC1145, JB91, JB95, JB98, JB102, C45-ARC1.

And almost every American made unit even if not mentioned above.

Phone us immediately, transfer charge.

TO HAMS WHO PURCHASED BC348, BC342, BC312 etc. Post to us all the bits and pieces which you removed, i.e. plugs, sockets, dynamotors, etc. We will pay you several pounds for this junk. You need not write; just send it.

# TO OVERSEAS BUYERS

We have the largest stock in Europe of American Government surplus electronic equipment and we would be pleased to quote by return of post against your enquiries. The following are a few examples only of the equipment which we can supply from stock.

ET4336 **Transmitter** SCR72OC Search Radar, complete BC348 Receiver Transmitter ART13

Deal with the firm that has been established for twenty-five years.

# ALTHAM RADIO CO.

JERSEY HOUSE, JERSEY STREET MANCHESTER 4

Telephone: Central 7834/5/6

SMALL ADVERTISEMENTS, READERS-continued

SB TRANSMITTERS, Models 20A and 10B; Multiphase Exciters and Sideband Slicer; all SSB equipment, phasing networks, audio transformers, etc.; s.a.e. - Rouse, 13 Mowson Lane, Worral, Sheffield.

HRO SENIOR for sale: 9 general coverage coils: 50 kc to 30 mc; grey crackle and first-class condition; with power pack; £30.—G2AKQ. Heathlands, Ashley Heath. Ringwood. (Ringwood 708).

£40 OFFERED for AR88: collection arranged. FOR SALE: HRO Power Pack and eight General Coverage Coils, £25.—Box 1484, Short Wave Magazine, Ltd., 55 Victoria Street, London, S.W.1.

EXCHANGE: CR100 Receiver for BC221; small cash adjustment.—Box 1485, Short Wave Maga-

when the street of the street Would consider exchange for clean SX28, plus cash adjustment. Collection arranged.—Box 1486, Short Wave Magazine, Ltd., 55 Victoria Street, London, S.W.1.

R 109 and R208 for sale or exchange, WANTED: 813 Valves, BC221 and S27 Receiver. — Box 1487, Short Wave Magazine, Ltd., 55 Victoria Street, London, S.W.1.

FOR SALE: CR100 Equipment Cabinet, £1 2s. 6d.; Driver and condenser, £2 10s. 0d.; Audio filter, 17/6; Mains Transformer, £1 2s. 6d.; Coil Assembly, £2. Also AR88 Cabinet, £2 5s. 0d. All carriage paid.—Box 1488, Short Wave Magazine. Ltd.,

55 Victoria Street, London, S.W.I.

VALVES (new, unused), majority in makers' cartons; 8013A (4), 393A (4), 6AJ7/6AC7 (8), 6H6M (4), 6AK7/6AG7 (2), 6X5GT (3). CV31 (4). Offers? Vibroplex De Luxe Morse Key in case, £5, or exchange photographic or motor-cycle workshop equipment.—Pratt. Hoyland Vicarage, Barnsley. Yorks.

SALE: Army Transmitter No. 12, £10; 1155 Receiver, £7; TX33, 250w., £20; MCR1, £6. WANTED: Eddystone 640.—G2DFH, Pendennis.

St. Erth, Cornwall.

St. Erth, BUILT TO AMATEUR AND HOME REQUIRE-MENTS. PROPOSED SITE, SOUTH BIRMING-HAM AREA. SOME CAPITAL REQUIRED. HARMONICS NO BAR. — Box No. 1489, Short Wave Magazine, Ltd., 55 Victoria Street, London. S.W.1.

### **G4GZ'S BARGAINS**

G4GZ'S BARGAINS

VALVES: 6J6, 6AGS, 6C4, 6KTG, 6J7G, 15D2, 6H6M, 2X2, AC6Pen, EF50, EF54, EC52, 6AM6, 6AL5, 6F8, EF91, Z77, EB91, VS110A, 954, 955, 956, 5/-. 6AC7M, KTW61, KTZ63, 6U5G, OZ4, 6Z4, 6/-. 6F6G, 6K7M, 6K7GT, 66GG, EL32, 6K6G, 6CH6, 6/6. 12BE6, 12A6, 7C5, 6F7, 6J7M, 6V6G/GT, EF50(Sy1), X66, 6AK5, VR150/30, 3S4, 1T4, 1R5, 1S5, 6AT6, 6BJ6, 6B57, 6BW6, 6X5GT, 6SG7M, 6BA6, 6BE6, 6X4, SY3GT, 7/6. 6SL7, 6SN7, EL33(6L6G), 6C7G/GT, U22, 12AT7, 12AX7, 5U4G, 5Z4G, 8/6, 6KBG, 7S7, 501.6GT, IW4/350, 9/-. 3763, 6SQ7M, KT66, CBL1, ECH35, 10/-. SR4GY, 6AG7M, 866A, ECH42, 12/6, 4304CA(834), 20/-. 3ST, TZ40, HK24G, 806, 30/-. 805, 811, 832, 35/-. 813, 80/-. 829, S0/-. 829B, 70/-. 2SOTH, 120/-. Twin Telcon 80 ohm, 6d. yd. K25B 300 ohm ribbon, 9d. 300 ohm (100 watc), 6d. yd. high note buzzers, 6-12v., 3/9. G. E.C. BTH Germanium diodes, 2/- ea., 18/- doz. Mica by-pass, 002 mfd 5Kv. wkg. 2/6 ea., 5for 10/-. 10-way plugs and sockets, 1/- ea., 10/6 doz. IT'S WORTH REMEMBERING THAT ALL GOODS ARE DESPATCHED BY RETURN. PLEASE ADD POST/PACKING.

J. T. ANGLIN

J. T. ANGLIN
160, CLEETHORPE ROAD, GRIMSBY, LINCS. Tel. 56315

# Wanted for Cash

All types of American Equipment. Communication Rxs. A.R.88s S.X.28s. Hallicrafters, B.C.221s, B.C.348s. Test Gear. Sig. Gens. Oscilloscopes. Valve Testers, Tape Recorders. Portable radiograms. 3-speed players, etc., etc. Highest price in the trade paid, call, send or write, every letter or enquiry answered, all goods forwarded will receive personal attention, cash forwarded by Telegraphed money order as soon as offer is accepted. Send to Dept. "S"

# Miller's Radio

38a Newport Court, Charing Cross Road.

Close Leicester Square Tube Station, London W.C.2. Established 20 years
Phone Ger 4638. Ham 0713.

CV364 crystal diodes for the LOW-NOISE 430 Mc CONVERTER described in the July issue of the Short Wave Magazine

PRICE £1/7/O post free

Price List of other parts required free on request



# BRASS, COPPER, BRONZE, ALUMINIUM, LIGHT ALLOYS

IN ROD, BAR, SHEET, TUBE, STRIP, WIRE

3000 STANDARD STOCK SIZES

# CO., LID.

6, CHESHAM PLACE, LONDON S.W.I. SLOane 3463

Works: 36 ROSEBERY AVENUE, LONDON, E.C.I. Branches at LIVERPOOL, MANCHESTER, BIRMINGHAM, LEEDS "No Quantity too Small"

# ADCOLA (Rogd. 17000 Marx) ADCOLA SOLDERING INSTRUMENTS (Ragd. Trade Mark)



Reg. Design No. 860302 British, U.S. and Foreign Patents

Supplied for all volt ranges from 6/7v-230/250v. Meets every requirement for radio assembly, maintenance, telecommunications, etc. High Temperature. Quick Heating, Low Consumption, Light Weight.

Dia. Bit Standard Model Dia. Bit Standard Model Dia. Detachable Bit Type 3/16in. 1/4in. 3/16in.

Sole Manufacturers: ADCOLA PRODUCTS LTD.

Head Office and Sales: Gauden Road, Clapham High Street, London, S.W.4. (MACaulay 4272).

# **USEFUL BOOKS**

# "Hints & Kinks"

A collection of ideas, circuits, workshop tips, short cuts, adaptations and suggestions — all tried and tested in practice — for the radio experimenter.

Vol. 5. Price 11s. 5d. post free

# "Mobile Handbook "

Probably the most comprehensive guide to practical /M operation yet published. All bands 160 metres to 10 metres are fully covered.

Price 17s. 6d.

# "How to Listen to The World"

For the SWL interested in short wave broadcast reception.

Price 1s. 11d.

# "Radio Amateur Call Book"

Foreign Edition excludes only American amateur stations. Otherwise complete with latest callsignaddress listings for all countries, and including much DX data. In its 32nd year of publication.

> Latest Edition 10s. post free

# OTHER PUBLICATIONS FOR IMMEDIATE DELIVERY

| Post                                   | Free         | Post Free                                         |
|----------------------------------------|--------------|---------------------------------------------------|
| RADIO HANDBOOK 13th Edition            | 49/6         | SURPLUS CONVERSION MANUAL Vol. 1                  |
| ANTENNA HANDBOOK                       | 14/6<br>28/- | Vol. 2 21/5                                       |
| HINTS AND KINKS Vol. 5                 | 11/5         | THE RADIO AMATEUR'S LICENCE MANUAL 4/10           |
| HOW TO LISTEN TO THE                   | 7/6          | HOW TO BECOME A RADIO AMATEUR 4/10                |
| HAM'S INTERPRETER                      | 1/11<br>5/-  | TELEGRAPH CODE 2/8                                |
| POST-WAR COMMUNICATION RECEIVER MANUAL | ***          | WORLD RADIO VALVE HANDBOOK 11/10                  |
| Vol. 1                                 | 28/6<br>28/6 | RADIO TUBE FUNDAMENTALS 8/4                       |
| A COURSE IN RADIO FUNDAMENTALS         | 4/10         | RADIO AND TV HINTS 8/5 RADIO AMATEUR CALL BOOK    |
| WORLD RADIO HANDBOOK                   |              | (Complete Edition) 27/-<br>(Foreign Section) 10/- |
| 1954 Edition                           | 9/-          | RADIO AMATEURS' MOBILE                            |
| 31st Edition, 1954                     | 31/-         | HANDBOOK 17/6                                     |

# MAGAZINES BY SUBSCRIPTION

| One                          | Year  |
|------------------------------|-------|
| Radio Electronics            | 33/-  |
| Popular Mechanics            | 32/-  |
| Radio Electronic Engineering | 56/-  |
| Service                      | 24/-  |
| F.M. and Television          | 32/-  |
| Electronics                  | 160/- |
| Popular Science              | 32/-  |
| Proc. I.R.E                  | 152/- |
| RCA Review                   | 20/-  |
| Tele-Tech                    | 80/-  |
| Television                   | 48/-  |
| Television Engineering       | 32/-  |
| CQ                           | 29/-  |
| Audio                        | 29/-  |
| Radio and Television News    | 36/-  |
| QST                          | 36/-  |
| Transistor Research Bulletin | 40/-  |

# SHORT WAVE MAGAZINE

(PUBLICATIONS DEPARTMENT

55 VICTORIA STREET · LONDON · S.W.1 · ABBEY 5341

# 

### SETS OF VALVES

| Ten EF50 (Ex-Brand<br>New Units), 5 /-<br>each 45 /-          | Set |
|---------------------------------------------------------------|-----|
| 6K8G, 6K7G, 6Q7G,<br>5Z4G, 6V6G 37/6                          | ,,  |
| 1R5, 1S5, 1T4, 1S4, or (3S4 or 3V4) 27/6                      | 1,  |
| TP25, HL23/DD, VP23,<br>PEN25 (or QP25) 25/-                  |     |
| 6K8G, 6K7G, 6Q7G,<br>25A6G, 25Z5 or<br>25Z6G 37/6             | 3.9 |
| 12K8GT, 12K7GT,<br>12Q7GT, 35Z4GT,<br>35L6GT or 50L6GT 37/6   | **  |
| 12A7GT, 12SK7GT,<br>12SQ7GT, 35Z4GT,<br>35L6GT or 50L6GT 37/6 |     |

#### CRYSTAL MICROPHONE INSERTS



Ideal for tape recording and amplifiers. No matching transformer required.

#### BRAND NEW R.F. UNITS

| RF24 20-30 mc/s | 15/- post free  |
|-----------------|-----------------|
| RF25 40-50 mc/s | 19/6 post free  |
| RF26 50-65 mc/s | 35 /- post free |
| RF27 60-80 mc/s | 35 /- post free |

#### 6-WATT AMPLIFIER

Manufactured by Parmeko and Sound Sales for Admiralty. 4 valves: PX25, MS/PEN, AC/HL, MUI4. Output Matching 3  $\Omega$  and 15  $\Omega$ . 100/250v. Output A.C. Pick-up and Microphone Inputs Complete in steel grey amplifier case, £9/10/0.

Call for demonstration.

#### PYE 45 Mc/s STRIP, TYPE 3583 UNITS

Size I5in. x 8in. x 2in. Complete with 45 Mc/s Pye Strip, 12 valves, 10 EF50, EB34 and EA50, volume controls and hosts of Resistors Sound and and Condensers. vision can be incorporated on this chassis with minimum space. New condition. Modification data supplied. Price £5. Carriage paid.

### No. 38 "WALKIE-TALKIE" TRANS-RECEIVER

Complete with throat mike, phones, junction box and aerial rods in canvas bag. Freq. range 7.4 to 9 Mc/s. Range approx. 5 miles. All units are as new and tested before despatch. £4/10/-.

PHOTO-ELECTRIC CELLS

Baird GS18, 25/-. U.S.A. 71A, 25/-. Brand New and Boxed.

# (RADIO LTD.)

We have over 20,000 American and B.V.A. valves in stock.

#### ALL VALVES NEW AND GUARANTEED 0 /\_ FE80

0 (6 111741

| IR5  | 7/6    | 605      | 7/0   | 35L6G1   |       | U 141     | 7/-   | ELOO   |                  | 10/9 |   |
|------|--------|----------|-------|----------|-------|-----------|-------|--------|------------------|------|---|
| 154  | 7 16   | 6U5G     | 7 /6  | 50L6GT   | 8/6   | 4DI       | 4/-   | ECL80  |                  | 10/6 |   |
|      |        | 6N7GT    | 7/6   | 42       |       | 8D2       | 41-   | PCC84  |                  | 12/6 | , |
|      |        |          | 8/6   |          | 8/6   |           | AL    | PCF82  |                  | 12/6 |   |
|      |        | 6Q7GT    | 0/0   | 43       | 0/0   |           | 37    | PEN25  |                  | 6/6  |   |
| IC5  |        | 6SJ7GT   | 8/6   | 75       | 8 /6  | D41       | 2/-   | PENZS  | • • •            |      |   |
| 3A4  | 9/-    | 6X5G     | 8/6   | BO       | 8/6   |           | 5/-   | PEN46  |                  | 7/6  |   |
| 3V4  | 7 /6   | 6SA7GT   | 8 /6  | 866A     | 15/-  | U52       | 8/6   | QP25   |                  | 6/6  |   |
|      | 7/6    | 6SQ7GT   | 8 /6  | TZ40     | 37 /6 | UI9       | 10/-  | SP61   |                  | 4/-  | - |
| 5Z30 |        | 6SG7     | 7 /6  | 931A     | 50 /- |           |       | SP41   |                  | 4/-  | - |
|      | 0/0    | 4647CT   | 7/4   | EAE0     |       |           |       | HL23/C |                  | 6/6  |   |
| 5U40 | 9/0    | 6SK7GT   | //0   | EA50     |       |           | 11/0  | VP23   |                  | 6/6  |   |
| 5Z40 | S 8/6  | 65L7GT   | 9/-   | ECH35    | 14/-  | PL81      | 11/-  | VF23   |                  |      |   |
| 6A70 | 3 8/6  | 65N7GT   | 9/-   | EF54     | 6 /-  | PL82      | 10/-  | VP41   |                  | 7/9  | ? |
| 6AC  | 7 6/6  | 6CS7     | 10/-  | EB34 :   | 3 /6  | PX25      | 12/6  | U22    |                  | 8/6  |   |
| 6A80 | 8/6    | 6V6GT    | 7 /6  | EBC3     | 8/6   | PY81      | 10/-  | ATP4   |                  | 4/-  |   |
| 6AM  | 6 9/-  | 6AG7     | 12 /6 | EF36     | 6/6   | PY82      | 8 /6  | TP22   |                  | 8/4  | 6 |
|      |        |          | 7/4   | EF39     | 6 16  | KT33C     | 10 /- | TH233  |                  | 10/- | _ |
| 6B8  |        |          | 2 10  | EVEI     | 12/-  |           | 12 /6 | 4IMP   |                  | 7/6  | 6 |
| 6C50 |        | 12K7GT   | 0/0   | EY51     | 14/5  | KT66      | 12/6  |        |                  | 6/-  | • |
| 6C6  | 6/6    | 12K8GT   | 8/6   | EK32     |       | GU50      | 12/0  |        | • • • •          |      |   |
| 6D6  | 6/6    | 12Q7GT   | 8/6   | EF91     |       | XP2V      | 4/-   | 215SG  |                  | 4/-  | - |
| 6F6C | 8/6    | 12SA7GT  | 8/6   | EL33     | 10/-  | XH (1.5)  | 4/-   | MS/PEN | 4                | 7/   |   |
| 6G6  | 6 16   | 12SQ7GT  | 8/6   | EL32     | 7 /6  | VUIII     | 41-   | MS/PEN | 1B               | 7/0  | 5 |
| 6H6  | CT E   | - 12537  | 8 16  | EF50     |       | VU133     | 41-   | VT501  |                  | 7/6  | 6 |
|      | P 2/   | 12577    | 0 /4  | Red Syl. | 10/   | VILLIONA  | 41_   | AC/PE  |                  |      |   |
| 615G |        | - 12SK7  | 9/0   | EEE Syl  |       | OP230     | 01    | / (O)  | * ( * )          | 10/- |   |
|      | 9/-    |          | //0   | EF50     |       |           | 0/-   | DENIDE | 100              | 10/  |   |
| 6AK  | 5 9/-  |          | 8/6   | SP2      |       | VR 105/30 | 8/0   | PENDE  | J40 <sub>2</sub> | 12.  |   |
| 6370 | 6/6    | 25Z5     | 8/6   | VP2      |       | VRI50/30  |       |        |                  | 12/  |   |
| 6K70 | 6 6    | 35Z4GT   | 8 /6  | TDD2A    | 8 /6  | CK5IOA>   | (5/-  | FC13C  |                  | 10/- |   |
| 6K8  |        | - 35Z5GT |       | DK40     | 9/-   | DI        | 2/-   | VP4(7) |                  | 8/   | 6 |
| 6L60 |        |          |       | UL41     | 01_   | AC6PEN    | 6/6   |        |                  |      |   |
| OFF  | 3 IV/- | - 25A6   | 3/0   | · OL-11  | -1-   | ACOI EI4  | 5/0   | A.     |                  |      |   |
|      |        |          |       |          |       |           | 7     |        |                  |      | _ |

MORSE PRACTICE BUZZER
Complete with tapper and 4-volt
buzzer on base board, 6/-, brand buzzer Post paid.

R.F. OSCILLATOR COIL UNIT 6-18 kV., including EY51 valve,

|    |       | CF    | RYSTALS   |     |      |
|----|-------|-------|-----------|-----|------|
| 00 | kc/s, | 2-pin | (U.S.A.)  |     | 10/- |
| 65 | kc/s, | 2-pin | (Ü.S.A.)  | *** | 10/- |
| 00 | kc/s, | 2-pin | (British) |     | 15/- |

T.C.C. .1 5/7,000 v. wkg. Type CP58QO, Bakelite Case, 7/6 each.

# TAPE-AMPLIFIER & POWER PACK DESIGNED FOR "TRUVOX" UNIT

4

Selective Negative Feed-Back. Variable Tone Control. "MAG Level Indicator. Four Watts Undistorted Output. 7 Valves: I 6V6GT, I KT61, I 6J5, I 6U5G, I 5Z4. "MAGIC EYE" Valves : 2 6BR7,

AMPLIFIER (10in. x 6in. x 2½in.), £13/5/-, complete and assembled. POWER UNIT (9in. x 5in. x 21in.), £4/15/-.

TWO UNITS COMPLETE, £16/6/- (Technical Circuit Supplied). SPECIAL OFFER: "TRUYOX" TAPE DECK AND COMPLETE AMPLIFIER AND POWER UNIT, £36.

VOLTMETERS

M.C.  $2\frac{1}{2}$  Projection M.I.  $2\frac{1}{2}$  Flush ... M.C.  $2^{n}$  Square ... M.C.  $2\frac{1}{2}$  Flush ... A.C. Projection 5" Dial

# AMP-METERS T/C 2" Square ... M.C. 2½" Projection T/C 2" Square ... T/C 2½" Flush ... Projection 2½" Flush Mtg. 500 mA 500 mA IA 3A 6A I5 A M.I. (50 c/s) 20 A M.I. (50 c/s) 30 A 20 A M.C. 2" M.C. 2"

|        | MILLIAMMETE      | RS |      |      |           |
|--------|------------------|----|------|------|-----------|
| 500μA  | M.C. 2" Round    |    |      |      | <br>15/-  |
| I mA   | M.C. 2" Square   |    |      |      | <br>17 /6 |
| I mA   | M.C. 2½" Flush   |    |      |      | <br>22/6  |
| I mA   | M.C. 2⅓ Desk     |    | 533  | 4.50 | <br>25 /- |
| .5 mA  | M.C. 2" Square   |    |      |      | <br>7 /6  |
| I0 mA  | M.C. 2½" Flush   |    | 40.5 | ***  | <br>10/-  |
| 30 mA  | M.C. 2" Round    |    |      | 198  | <br>7/6   |
| 30 mA  | M.C. 2½" Flush   |    | ***  |      | <br>10/-  |
| 50 mA  | M.C. 2" Square   |    |      |      | <br>7/6   |
| 150 mA | M.C. 2" Square   |    | 4.5  |      | <br>7/6   |
| 200 mA | M.C. 2+" Flush   |    |      |      | <br>10/-  |
| 500 mA | M.C. 21" Flush   |    |      |      | <br>10/-  |
| G.E.C. | I mA Meter Rect. |    |      |      | <br>10/-  |
|        |                  |    |      |      |           |

Square Round

28-page Catalogue, 3d.

6 V 15 V (50c) 20 V 150 V 300 V (50c)

# INDICATOR UNIT TYPE

unit contains VCR517 Cathode Ray 6in, tube, complete with Mu-metal screen, 3 EF50, 4 SP61 and I 5U4G valves, W/W volume controls, resistors and condensers. Suitable either for basis of T/V or Oscilloscope. "Radio Constructor" 'Scope constructional circuit included. 67 /6 (plus 7/6 carr.).

#### CATHODE RAY TUBES (Brand New)

VCR97° (slight cut-off) 15/-VCR97, guaranteed full 40 /-VCR517C; guaranteed full T/V Picture ... 35 /-VCRI39A, guaranteed full T/V Picture ... 35/-3BP1 guaranteed full T/V Picture ... 30 /-

#### DENCO F.M. FEEDER UNIT

Carr, and packing on all tubes, 2/-.

Finest Audio available. Complete kit of parts, including drilled 5 valves: types 6AM6, chassis. 12AH8, EB91 and 2 6AB6. Also complete circuit and wiring diagram. £6/7/6. Or assembled and aligned, £8/10/-. Alignment only. 10/-.

### TRII96 RECEIVER

Receiver 27/73. This is a sixvalve superhet receiver with 465 kc/s I.F's. Complete with all valves: 2 EF39, I EK32, 2 EF36, 1 EBC33. In brand new condition with full conversion data. SPECIAL OFFER, 27/6, plus 2/6 carriage.

RECORDING TAPE (G.E.C.)

600 feet reels, 10/-. 1,200 feet reels, 17/6.

### STROBE UNITS

10/-10/-7/6

6/-10/-7/6 21/-10/-7/6 7/6

...

Brand new in sealed cartons, these contain 6 EF50's, 5 EA50's, I SP61, a host of condensers, resistors, transformers, chokes, relays, switches, 7 pots and 5 smoothing condensers. Size 18in. x 8 in. x 7 in. Only 59 /6, carriage free.

#### RCA 931A PHOTO-ELECTRIC CELL AND MULTIPLIER

For facsimile transmission, flying spot telecine transmission and research involving low lightlevels, 9-stage multiplier. Brand new and guaranteed, only £2/10. Special II-pin base, 2/-. Data sheets supplied. Replacements for Mazda 27MI and 27M2.

# 5, HARROW RD, PADDINGTON, LONDON, W.2. Tel: PADDINGTON 1008/9, 040

Printed by The Courier Printing Co., Ltd., Tunbridge Wells, for the Proprietors and Publishers, The Short Wave Magazine. Ltd., 55 Victoria Street, London, S.W.1. The Short Wave Magazine is obtainable abroad through the following: Continental Publishers & Distributors, Ltd., William Dawson & Son, Ltd., ; AUSTRALIA AND NEW ZEALAND—Gordon & Gotch, Ltd.; AMERICA—International News Company, 131 Varick Street, New York. Registered for transmission to Canada and Newfoundland by Magazine Post.

October 1954.