

EXCLUSIVELY FOR THE RADIO EXPERIMENTER & TRANSMITTING AMATEUR

VOL IX. No. 3 MAY 1951

# I. WIIITAKER G3SJ

# 10 YORKSHIRE STREET, BURNLEY Phone 4924

FREQUENCY METER. Collins. TS-69/AP. Freq. coverage 340 Mc to 1000 Mc, continuous. Brand new and unused in black crackle cases 22ins. × 6ins. × 5ins. Veda counter dial, 22ins.  $\times$  6ins.  $\times$  5ins. Veda counter dial, individually calibrated throughout the range, with 10 hinge leaf tuning charts. 4½in. × 4in. 200 microamp meter. Resonant cavity tuned, Accuracy is such that on the 420 Mc band average is 8 divisions per Megacycle. One of the nicest lines we have ever offered. £8, Carr. paid.

MICRO WAVE FREQ. METER. Lavoi TS127/U. Range 327/725 Meg. Accurately calibrated throughout the entire range with individual calibration charts. Modulation switch, gain control, fone jack for monitoring, 3in. 200 Microamp meter, Automatic time switch, Micrometer dial with 100 divisions to one Micrometer dial with 100 divisions to one division of the main dial. Button base values, operates entirely all dry, Only battery required for immediate operation. In grey crackle cases  $11 \text{ins} \times 8 \text{ins}. \times 8 \text{ins}$  with carrying handle. \$27/10/0 Carr. paid. Suitable layer type batteries 90v + 1.5v available at 8/6 each.

1154 TRANSMITTER. Brand new and unused in original transit cases, complete with all valves. A grand bargain at \$5 Carr. paid. Eire 15/- extra.

1155 RECEIVER. Brand new in original transit cases. Complete with all valves £10 carr. paid. A few new but slightly soiled £7/10/0.

R.C.A.4336 TRANSMITTER. Frequency coverage 2 to 20 Mc continuous. 5ft. rack and panel, weight 5 cwt. Input 230v 50 cy. Line up panel, weight 5 cwt. Input 230v 30 cy. Line up 807 xtal Osc. driving a pair of 813's, modulated by a pair of 805's. Complete with all valves including 4 866 rectifiers, and power supply. A speech amplifier is required giving approx. 8 watts to drive the 805's, the input circuit of which is for 500 ohm line. Carr. paid, crated, in the British Isles, **260**.

SPEECH AMP. TRANSFORMER. Suitable and specially designed for the speech amp, for the 4336 Tx. P.P. 6L6's to 500 ohm line. Primary 6600 ohm C.T. Manufactured to specification by Woden. Handle up to 20 watts of Audio, 22/6 post free.

4336 SPARES. A complete range of spares available for these Tx's, quotations on receipt

STURDY ELEC. Plate trans, Input 230/50cy. Output 2200/0/2200v. at 200 mills. plus 4v. for pilot lamp. Note the price, 35/- carr. paid. 6/- extra Eire.

**PARMEKO.** Primary 100 to 250v/50cy. Output 670/0/670 at 200 mills. 5v 3 amp. 6.3v 2 amp. 42/- carr. paid.

**PLATE TRANS.** Input 230v 50 cy. Output 450/0/450 at 250 mills, 7½v 5 amp, 7½v 5 amp. 30/- carr. paid.

THERMADOR. Plate Trans. Input 230v 50cy. Output 2280/1725/1420/0/1420/1725/2280. at 800 mills. Porcelain stand offs and completely screened. In original transit cases, brand new. Net weight 150lbs. Carr. paid £7/10/0.

MET-VIK. Plate transformers. Input single phase 230/50 cy. Output 19000/0/19000v at  $\frac{1}{2}$ /6 Kv amp. Oil filled. 6in. stand offs. Weight 5cwt. £10 carr. paid.

THERMADOR FIL. TRANS. Input 230/50cy, Output 10v ct 10 amp., 10v ct 8 amp. For a pair of 813's plus a pair of 805's, completely screened, 30/- carr. paid.

R.C.A. FIL. TRANS. Input 190/250v 50cy. Output 10v ct twice for a pair of 813's, 25/-post free. Ditto with 105/125v primary 15/-. These are completely screened and potted in copper plated cases.

R.C.A. DRIVER TRANS. P.P. 6L6's to 805 grids. 15/-.

THERMADOR. Driver Trans. 500 ohm line to split. Secondary 805 grids. Completely screened, potted. Ratio 1 to 1.27, 20/-.

THERMADOR. Mike or speech input trans. Completely screened, potted copper cases. Primary 30 or 250 ohms ct. Secondary 50,000 ohms. Plus or minus 1db 400/4000cy. 15/-.

MIKE OR FONE. Standard Plug and jack, 2/6 complete.

MODULATION TRANS. Thermador. 400 watt. Primary 6700 ohm ct. Secondary 4500, 5000, or 5500 ohms. Flus or minus 1db 400/ 4000cy. 7 ins. × 6ins. × 5ins. Completely screened with porcelain stand offs. 50/- in original transit cases. Woden. UM 54/-, UM2 72/6, UM3 90/-, UM4 215/-, R.C.A. P.P. 805's to 813's 70/-. Parmeko 360 watt. for plate and screen modulation of a 813, brand new in original crates, 25/- carr. paid. BC456 replacement 1625 to 807, etc. 25 watt, 5/6.

TELEVISION PATTERN GENERATOR.

J.V. Type PG II. Complete with 230/50 cy
Power supply. 7 valves. Covers all television
channels. 40/70 Mc. One Horizontal bar optical number of vertical bars. Sound modulation. Indispensable to the service engineer. £14 Carr. paid.

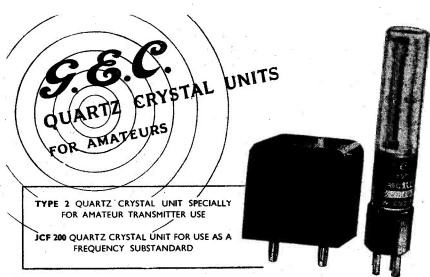
T.V. SIGNAL GENERATOR, and combined Grid dip meter. 40/70 Mc. Self contained power supply, 200/250v AC. Accurately calibrated. \$6/12/6 carr. paid.

XTALS. 1000 kc Bliley, Valpey or Somerset, standard \(\frac{2}{2}\)in. pin spacing 20/-. 100 kc RCA, Bliley, sub-standards, 17/6. Western Elec. 500 kc 1in. Ft 243 holders, 7/6.

XTALS. 3.5 Mc any spot freq., \$\frac{3}{4}\text{in. pin spaced holders, } 15/-, 7 Mc band. Any spot freq. Ft 243 holders with \$\frac{1}{2}\text{in. pin spacing, } 12/6, 8 Mc band for 144 any spot freq., 15/-.

**XTALS.** I.Fs. A complete range 450 kc to 500 kc any spot freq., ½in. Ft 243 holders, by Western Elec. at 12/6 each.

Our Stocks of Amateur equipment are second to none in the country, if you do not see your requirements advertised, drop us a line, but stamped envelope please. We have many choice items of equipment held in too small a quantity to advertise, including a fine selection of U.S.A. Mains and Fil. transformers of every conceivable type.



For further particulars apply to :-

# SALFORD ELECTRICAL INSTRUMENTS LTD

PEEL WORKS - SILK STREET - SALFORD 3 - LANCS - ENGLAND A SELECTRIC CO. LTD. OF ENGLAND



# · THE FAMOUS'

# R.C.A. TRANSMITTER ET4336B.

THIS MAGNIFICENT PHONE & C.W. TRANSMITTER IS COMPLETE
IN ONE TOTALLY ENCLOSED RACK AND INCLUDES AERIAL
TUNING PANEL.

TUBE LINE UP: 807.C.O./Buffer. Two 813 P.A. Two 805 P.P. Class B Modulator. Four 866A Rectifiers. CONTROLS: Manual or Remote. POWER OUTPUT: Normal 350 watts, but with the fitted QRP SWITCH output is 100 watts. FREQUENCY COVERAGE; Normal 2 to 20mcs but by doubling in final excellent output may be obtained on 28mcs. FREQUENCY CONTROL. THE TRANSMITTER HAS A DETACHABLE FRONT PANEL FOR INSERTION OF WILCOX GAY V.F.O. OR CRYSTAL MULTIPLIER.

All you need to get going is the insertion of Valves, Connection to Mains and Aerial! 20 page manual and circuit diagram with each equipment. Every Instrument is Air Tested and Guaranteed perfect.

Supplied including CRYSTAL MULITPLIER AND ALL VALVES.

NATIONAL HRO 'S' METERS 55/-.

JOHNSON TRANSMITTING
TUNING CONDENSERS, complete with high voltage flexible coupler, Type
1000 D25, 20/- TUNING UNITS TU5B, TU6 22/-. TUNING UNITS TU7/8/9/10 and 26B, 12/6.
All new with outer cases. NATIONAL 'RBY' Transceiver Spares. All items in stock.

IDEAL 25 WATT TRANSMITTER. Army Type No. 12 Frequency Coverage, I to 17.5 Mc/s. in four switched bands. CW and Fone. Built-in modulator. AC Mains, 100 volt or 250 volt, complete with all tubes, and delivered, £25/0/0. BENDIX BC 221 FREQ. METER £30.

# McELROY-ADAMS Manufacturing Group Ltd.

(Sole concessionaries U.K. for Hallicrafter Communication Equipment)

Phone Fulham 1802. 46 GREYHOUND ROAD, LONDON, W.6. Cables Hallicraft London.

# **HENRY'S**

A SIGNAL TRACER at minimum cost. An easy-to-build unit that can be used for R.F., I.F. and Audio signal tracing, without any switching or tuning. Highly sensitive, easy-to-build, responds to signals picked up from an ordinary receiving aerial. The circuit is that of a high-gain, 3-stage resistance-coupled audio frequency amplifier, with a 5-inch speaker in the Output of the Power Amplifier stage.

We shall be pleased to supply a complete kit for the construction of the above, right down to the last nut and bolt, for the low price of £3/18/6. Concise instructions and circuits are supplied. If preferred, circuit and instructions only can be supplied for 1/6 post free. All items may be purchased separately. This is a highly efficient instrument, and a MUST for every radio man.

RECTIFIERS. S.T.C. 300 V., 75 mA., 5/-. G.E.C. 6 V., I A., 4/-. S.T.C. 24 V., 21 A., 17/6. W6, W.C. 1/6. CV/02 Crystal Rect., 3/6. H4/200 E.H.T., 2,400 V., 3 mA., 15/-. 650v. Im/a, 4/7. 1000v I m/a, 6/-. S m/a Meter Rect. 5/-. Also J50 500v. 2 m/a, 7/6.

VIBRATOR POWER UNITS, 2 volt. As for Canadian 58 set. Completely smoothed, output 1.5v. L.T. and 90v. and 180v. H.T. at 35 m/a. Complete in grey metal box. Size 8 x 3\frac{3}{4} x 4\frac{4}{1} ins. 50/- only. sead manufacturers' packing cases. Incorporating 15 valves, type EF50. 2 of SP61, EF36, EBC33, 3 of EB34, Complete 45 Mc/s. 1.F. Strip, motor, dial and drive, pots etc., etc., £6 only, plus 10/- packing and carriage.

FILAMENT TRANSFORMERS. Input 200/250 volts. Output 6.3v. 1.5 amps, 7/6. Input 200/250 volts. Output 6.3v. 2.5 amps, 10/-. Input 200/250 volts. Output 6.3 and 12v. 3 amps, 15/-. Input 200/250

If unable to call please send stamp for Current Comprehensive Component List.

volts. Output 6.3v 12 amps, 37 /6. Input 200/250 volts Output 12v. and 24v. 6 amps, 42 /-.

RECEIVER TYPE 21. The receiver portion of the W/S 21 operating from 4.2-7.5 Mc/s. Double superhet from 18-30 Mc/s. Incorporating B.F.O. and crash limiter. Valve line-up 7-ARP12 (VP23) and 2-AR8 (HL23DD). Absolutely brand new, complete with circuit. Only 45/- complete. Vibrator power unit for above, brand new, 17/6 only.

MICROAMMETER. 0-500 µA., 2in. scale, moving coil, panel-mounting, 7/6 each.

INDICATOR. Type 6.—Needs no introduction. Absolutely new in manufacturer's packing case. As recommended for ex-Government T/V construction, and "Wireless World" Oscilloscope. Incorporates VCR97 and mu-metal shield, 4 valves EF50, 3 of EB34, Only 75/— (plus 7/6 carriage and packing).

EX-R.A.F. INDICATOR UNIT. Type 62.—Containing VCR-97 CRT with mu-metal screen; crystal unit and valves 16 VR65 (SP61), 2 VR84 (EB34), 2 VR92 (EA50), etc., etc., two-deck chassis in metal case 19in. x 18in. x 114in. New Condition. 67 /6 each, plus 7/6 packing and carriage.

RECEIVER R.1355.—As specified for "Inexpensive Television." Complete with 8 valves VR65 and L each 5U4G, VU120, VR92. Only 55 /-, carriage 7/6.

R.3515 I.F. STRIP. A complete I.F. Unit, comprising 6 SP61 I.F. Stages, tuned to 13.5 Mc/s., I EA50 diode detector, and I EF36 or EF39 output or video stage. A few modifications only are required to adapt this unit, which will give pictures of extremely good quality. Price, complete with valves, and foolproof modification instructions, is 45. – plus 5/- carriage and packing. Limited quantity only.

No. 38 "WALKIE TALKIE" TRANS-RECEIVERS. Complete with Throat Mike, 'Phones, Aerial Rods, Junc. Box, Freq. Range: 7.4 to 9 mc/s. Brand new and guaranteed, £4/19/6. Carr. 2/6.

# 5. HARROW ROAD. W.2

We are situated at the junction of Edgware Road and Harrow Road facing Edgware Road Tube Stat on.

OPEN ALL DAY SATURDAY. Telephone—PADdington 1008/9 and 0401



MOXIEY ROAD

# PANDA RADIO CO.

Now for that new antenna you were going to put up!

14s. H.D. copper wire 7/9 per 100ft. post 1/6. 75 ohm flat twin feeder 7½d. per yd., postage extra. 3in. ribbed glass insulators 4 for 3/-, post 1/-.

FOR T.V. 6H Indicator Units. Complete with VCR 97-4 EF50's and 3 EB34's. 39 /6 plus 10/- carr.

NEW SELENIUM RECTIFIERS. H.W. 650v at 15 m/a, 3/3 post 6d. 1355's 55/-, carr. 10/-..lmfd. 5kv.w., 5/6.

TRANSFORMERS. NEW 500-0-500 170 m/a (conservative) and 4v. 4a. 230v. 50c. primary only, 19/6 still. Pass. carriage 6/6. New 670-0-670 200 m/a 6.3v. 3a., 5v. 3a., with tapped primary 100-110-130-200-225-250v 50c. Tested to 3000v, 28/6, post 1/6.

TYPE 74 UNITS. Useful for conversion to 'scopes, having 230v. 50c. P.P's. and complete with VCR 139 Tube. £4/19/6, carr. 10/-.

VIBRATOR UNITS. New Mailory 4-pin 6 voit type 650. 3/9, post 6d., 36/- doz.

VALVEHOLDERS. Ceramic 807, 8/6 per doz., post 9d.

Protect those mercury vapour rectifiers by using thermal delay valve switch. CV 190's (DLS 10s) 4v. heater to break 6 amps. at 250 volts. New and boxed 5/6 post and packing 9d.

CREED high speed telegraph keying relays, model no. 27/C./L. New 45/- each. Post and packing 1/6. Available in quantity.

CHOKES. 15h. 150 m/a. 7/6, post 1/2.

Please note all ET4336's sold out.

Send S.A.E. for NEW lists. Export orders receive prompt attention.

'Grams & Cables: PANDA, Rochdale. Tel. 47861

# 58 SCHOOL LANE, ROCHDALE

Telephone: ROCHDALE 47861

# CLYDESDALE

Bargains in Ex-Services Radio and Electronic Equipment

Ex. U.S. Radio Receiver CRV46151.

6 Valve superhet suitable for shipping and general use with frequency coverage of 195 to 9050 kc/s. in four switched bands. Two I.F. frequencies are employed - 125 kc/s on two of the frequency langes and 900 kc/s on the remaining two ranges, the I.F.s. being changed over during the range switching operation. Valves are: 4/125F7, I/12A7, I/12A6 and I/991 stabilizer. H.T. supply is taken from a 28 volt dynamotor built into the unit-input 28v. D.C. I.5 A. output 260v. at 70 m/a. Valve heater circuit in series/parallel for 24v. In metal case 15½ x 8 x 7½ ins. Weight 26.8 lbs. Clydesdale's

| Paid |

#### REFLECTOR AERIAL

This unit provides an excellent aerial for mounting in the loft for indoor use, but can be mounted outdoors. Makes an extraordinary FB omnidirectional portable unit for either receiving or transmitting, can be loaded admirably on "40" by using Collins Coupling). Packed in original moisture proof carton with assembly instructions.

Height assembled 6ft. approx. Width assembled 4ft. approx. Clydesdale's Price only 5/6 each.

Post paid

COMMERCIAL RADIO	£ s.	d.
Walnut Wooden Cabinet H394	1 5	0
Ivory Control Knobs H403		9
Brown Control Knobs H404		8
Wave Change Switch 3P.4W.2B H393	4	- 6
.00035 Mfd. 2 Gang Cond. H399	7	6
16/24 Mfd. 450v. Condenser M401	4	6
8 Mfd. 450v. Condenser H400	. 2	9
Mounting Clips for H401		3
Mounting Clips for H400	A	4
Loudspeaker 8-in. PM	17	6

Order direct from:-

'Phone: SOUTH 2706/9

CLYDESDALE SUPPLY CO. LTD • 2 BRIDGE STREET GLASGOW C.5

VISIT OUR BRANCHES IN SCOTLAND, ENGLAND AND NORTHERN IRELAND

# SENSATIONAL DEVELOPMENT of the New 1355 Conversion

DATA FOR ALL FIVE T.V. CHANNELS 3/-

RECEIVER P40 Tunes 85—95 mc/s; crystal controlled oscillator, with subsequent frequency multiplication ensures stability. With 4 EF54's (RF, mixer, and multipliers) I EC52 (L.O.) 2 EF39's (2.9mc/s IF's) EB34 (det) and 615 and 646 (audio), these may be easily converted for "2" or the new BBC UHF transmissions from Wrotham. In SEALED MAKER'S CARTONS. 65/-

MODULATION TRANSFORMERS to match Class B 211's to a class C 221 final, these may be used as 2:1 mains auto-transformers handling some 75 watts. ONLY 6/6. Input transformers, to drive class B 211's which may be used as 2:1 mains auto-transformers (approx 40 watts) 4/6.

(approx 40 watts) 4/6.

POWER UNIT S44IB 300v at 200mA DC, 12v 3A AC and 5v DC provided from 200/250v 50cps input. These, in attractive grey crackle finish cases, use separate HT and LT transformers, with individual switching and indicator lights, the HT being also relay controlled if desired. In SEALED MAKER'S CARTONS. 65/-.

TRANSMITTER 21 Covering 4.2—7.5 mc/s, sending speech, CW or MCW, and complete with valves, key, control box and circuit, the PA coils (not formers) and relays have been stripped by the MOS, but may easily be replaced by following our data. Complete with front panel for mounting receiver and vibrator pack. 25/-.

VIBRATOR PACK 21 Delivers approx 140v at 40mA from 6v input. These contain a host of parts—condensers, chokes, metal rectifiers, transformer and vibrator etc, ONLY 15/6.

AMPLIFIER 1135A With EBC33, EK32, and EL32, These have twin inputs and multi-ratio output. Our Conversion data and circuit ensure simple conversion. ONLY 15/-.

POWER PACK KIT. Suitable for use with the above; 230v input, 18v at 200 mA and approx. 175v at 30 mA output. Complete with data, 19/6.

TOOL CHESTS Beautifully constructed timber cases, metal re-inforced, and waterproof, these contain six compartments, (two with lids) and measure 36 x 24 x 15 ins. outside.With carrying handles and quick release hasps. 30/-.

RECEIVER 1225. With FIVE EF50's, two other valves, and a host of resistors, condensers, etc., these are ideal for stripping for components. ONLY 35/-.

NON - SPILLABLE ACCUMULATORS
Multi-plate, in celuloid cases (approx 4x3x1\frac{1}{2}ins.).
2v, 7AH. OUR PRICE 5/11.

# RADIO EXCHANGE CO.

9 CAULDWELL STREET, BEDFORD

Phone 5568

# **BROOKES of GREENWICH**




Type "\$"

Frequency range 100 kc/s to 15 mc/s. Black bake-fite case 1 £ins. high, 1 ½ ins. wide, ‡in. thick, with two ‡in. diameter pins spaced ‡in. centres.

World-famous for Crystals of Supreme Accuracy

BROOKES
CRYSTALS LIMITED
10 Stockwell Street, Greenwich,
London, S.E.10
Phone: Greenwich 1828. Grams: Xtals
Green, London. Cables: Xtals, London



# CONSISTENTLY Courate PULLIN SERIES 100 TEST SET

Sensitivity 10,000 ohms/volt with A.C./D.C. Voltage Multiplier for 2,500v and 5,000v. Volts A.C. and D.C. Range: 10, 25, 100, 500, 500, 1,000. Milliamps D.C. only: 2-5, 10, 25, 100, 500. Ohms: 0-10,000 and 0-1 megohm. A.C. Current Transformer. Range: 0-025, 0-01, 0-5, 1-0, 5-0, 25-0 amps. We can give early deliveries. Address all enquiries to:

MEASURING INSTRUMENTS (PULLIN) LTB DEPT. T, ELECTRIN WORKS, WINCHESTER ST., LONDON, W.3. Telephone: ACOrn 4651/3 and 4995

# HIGH SENSITIVITY

Because of their High Sensitivity the S. G. BROWN Type "F"



(Featherweight) Headphones are a popular choice by all requiring efficient, dependable and long service.

TYPE "F" D.C. Resistance 4,000 ohms. Impedance 14,000 ohms at 1,000 c.p.s.

Weight 9 ozs.

Send for Brochure "S" it gives details of all types of S. G. Brown headphones.



SHAKESPEARE STREET, WATFORD, HERTS.

# SAMSONS=

# SURPLUS STORES

PRITCHETT & GOLD 6 v. 100-125 BATTERIES in teak cases, size 16in. x 11in. x 8in. Brand new. £6/10/0.

DELCO 6 v. CAR BATTERIES, size 9in. x 9in. x 7in. Brand new. £4/15/0. Above batteries callers only.

WILLARD 12 v. 85 A.H. BATTERIES in vulcanised case, size 13in. x 10½in. x 7½in. Brand new. £6/10/0, carriage 5/-.

E.D.C. ROTARY CONVERTERS. D.C. input 200-220 v., A.C. output 230 v. 175 watt, completely shrouded in metal case. £10/10/0, carriage 5/-.

HEAVY DUTY AUTO. TRANSFORMERS.
1.6 KVA tapped 0, 110, 150, 190, 230 volts.
£4/17/6, carriage 5/-.
HEAVY DUTY FILAMENT TRANSFORMERS, sec. 6.3 v. 15 amp. Prim. 200/240 v.
50 cycle. 17/6, carriage 1/6.

SPECIAL OFFER. A.M. 6 mfd. 1500 v. condensers, size 43in. x 33in. x 3in. 5/6, carriage 9d. 30FT LENGTH COILS CO-AXIAL CABLE, with Pye sockets on each end. 8/6, carriage 1/-.

# ==== 169/171 EDGWARE ROAD

LONDON, W.2. Tel: PAD 7851

125 Tettenham Court Road, W.I. Tel: EUS 4982 Hundreds of Bargains for Callers

Edgware Road Branch Open All Day Saturday. All orders & enquiries to our Edgware Rd. branch please

# This Month's Bargains **G2AK**

U.H.F. Receivers Type 1481. (66-86mc) Same as R.1132 except for frequency range. R.F. Mixer, Osc. (Voltage Stabilised) 3. I.F. Stages, 2nd Det. B.F.O. Etc. 11 valves in all. Brand new in transit case 23/19/6 Plus 7/6 carriage. new in transit case 23/19/6 Plus 7/6 carriage.

HEAVY DUTY L.F. CHOKES. FULLY

POTTED. 30Hy. 100 mA. 150 ohms (weight
14 lbs.), Price 13/6. 20Hy. 126 mA. 100 ohms
(weight 14 lbs.) Price 15/6. 30 Hy. 150 mA.
150 ohms. (weight 18 lbs.) Price 17/6. All
carriage paid. Eire 5/- extra.

R.F. CHOKES. Pie wound 2.5 mH, 100 mA,
RX type, 9d. each, or 7/6 per dozen. 250 mA.

TX type, 1/- each. 10/- per doz.

TYPE 25 RECEIVER PART 1196. Complete
with valves. Last few to clear 25/- each.
P. & P. 1/6.

with valves. P. & P. 1/6.

TWIN FEEDER. 300 ohm Heavy Twin Ribbon Feeder 5d. per yd. Standard K25 300 ohm Twin Ribbon Feeder 9d. per yd. Co-ax Cable Jin. dia. 70 ohm 8d. per yd. Jin. dia., 1/- per yd. Post on above feeder and cable 1/6 any length. STATION LOG BOOKS. 200 pages printed one side only. Size 84ins. × 11ins. First class paper and bound with heavy cover. Price 17/6. Post free. COMPLETE NOISE LIMITERS. Wired on a small sub chassis with 6H6 type valve, boxed, with circuit and instructions. Only 5/- post free.
MOVING COIL HEADPHONES with moving

coil hand microphone. Price 6/- plus post 1/-. Transformer to suit, 2/-. RECEIVERS TYPE 18. Cover 6-9 Mc/s. For battery operation. (2v. and 120v.). New condition. Complete with 4 valves. Only 17/6 each. Headphones to suit 4/6.

AR88D SPARE CRYSTALS. 455Kc/s 15/-each

AR88 MATCHING SPEAKERS. Black crackle cases. 2/5 ohms. Price 75/-.
TANNOY POWER MIKES. Few only 7/6

each. Post 1/-.
VIBRATOR POWER UNITS. 6 volt input.

Made by Philips with dual vibrators. Fully smoothed and Filtered. Output 230v. at 60ma.

Price 30/- P. & P. 1/6. AMERICAN SINGLE BUTTON CARBON BREAST MIKES with Aluminium Diaphragm. Beautiful Job. Only 5/- each. P. & P. 1/-. THROAT MIKES Dual Unit 4/- each, P. 6d. COMMAND RECEIVERS. 3-6Mcs. Complete with dynamotor and all valves 50/- each. P. & P. 1/6.

Carriage paid on all orders over £1 except where stated. Please include small amount for orders under £1 PLEASE PRINT YOUR NAME and ADDRESS

# CHAS. H. YOUNG. G2AK

All Callers to 110 Dale End, Birmingham CENTRAL 1635 Mail Orders to 102 Holloway Head, Birmingham MIDLAND 3254

# RADIO CLEARANCE LTD.

#### 27. TOTTENHAM COURT ROAD, W.I MUS 9188

#### SPECIAL LINE TELEVISION COMPONENTS

Comprising, Line Transformer with E.H.T. winding, (gives 7KV using E.Y.51), Scanning Coils (low imp line and frame), and Focus Coil (res 10,0000, current approx 20 mÅ). Special offer at 42/- the set, Post 1/6, while they last. We have also, Scanning Coils for Viewmaster at 12/6, plus 1/- postage, available separate.

#### **MEDIUM-WAVE PERSONAL RECEIVERS**

3-valve medium-wave dry battery operated receiver, housed in smart bakelice box, size 7" x 6\frac{1}{2}" x5", with plastic carrying handle. T.R.F. circuit, using 3-1.T.4 valves, with reaction. Output to pair of lightweight H.R. phones, self-contained. Frame aerial in lid, provision for external aerial, S.M. dial. Powered by self-contained dry batteries, 1-W1435 and 2-U2's. Supplied brand new, with valves and batteries. Open the lid and it plays. Covers whole M.W. band. Purchase Tax paid. £3/19/6. Not ex-Govt. surplus.

#### MOVING COIL METERS

Metal cased 2in. circular 0/15-600v (500 micro.A, F.S.D)., 7/-. 2in. Square bakelite cased 0-1mA, 9/6; 0/5mA, 6/6; 0-50mA, 7/6; 0-20v, 5/6; 2½in. bakelite cased, 0-200 mA, 9/6; all flush mounting.

#### **ROTARY POWER UNITS**

Type 104. 12v D.C. input, outputs 250v 65mA, 6.5v, 2.5A, D.C. P.M. rotary on chassis with cover-size  $8\frac{1}{4}$ "  $\times$   $6\frac{1}{4}$ ",  $6\frac{1}{6}$ , post paid. Type 87, input 24v, output as Type 104, 5/6 post paid.

#### **MAINS TRANSFORMERS**

Primary 0-110/210/240v 50c/s. Sec, 300-0-300v, 80mA, 6.3v 2.5A, 4v 2A, 15/6, post paid. Primary 200/250v 50c/s. Sec. 6.3v 3A, autowound, 8/-, post paid. Primary 200/250v 50c/s. Sec. 280-0-280v, 60mA, 6.3v 2A, 4v 1.1A, 14/6 post paid.

P.M. LOUDSPEAKERS  $6\frac{1}{2}$  in. P.M. New and Boxed. 12/6 post paid.

#### **SMOOTHING CHOKES**

5H, 200mA, 100 z ... 5/6 20H, 80mA, 350 z ... 6/6

8H, 250mA, 50 z Ootted 10/-

# RADIOCRAFT ADVISES

you to buy now before steadily increasing costs of components and material force us to raise our prices of our standard range of equipment. The tems listed below are still available at the original list prices.

# RECEIVERS:

Radiocraft "DX2" Receiver Kit, details List R/2, £3/18/6. Radiocraft "DX2" Receiver Wired and Tested, £4/19/6. Radiocraft "DX3" Receiver Kit, details List R/3, £8/18/0. Radiocraft "DX3" Receiver Wired and Tested, £9/17/0. Plus 1/6 Packing and Postage.

# TRANSMITTERS:

Type 44 £7 / 0 /0. £13 /13 /6. £7 | 16 | 0 £46 | 0 | 0 £13 | 18 | 6 Type 45 Type 48 Type 45P Type 44P £13/ 2/6.

# TX KITS:

Type 44 Type 44P £4/19/0. Type 45 Type 45P £5/15/0 £9/16/0. £10/ 0/6 Full details of above transmitters given in List M/9.

TRANSMITTER TYPE 57, details in List M/15, £83/0/0.

Send stamp for general list TR6.

# RADIOCRAFT LTD

25, BEARDELL STREET, WESTOW HILL UPPER NORWOOD, LONDON, S.E.19

Telephone: GIPsy Hill 5585

SOUTHERN RADIO'S WIRELESS BARGAINS

SOUTHERN RADIO'S WIRELESS BARGAINS WALKIE-TALKIE (TRANSMITTER-RECEIVER). Type 38 Mark II. Complete with 5 valves, Throat Microphone, Headphones and Aerial. 7 mcs Amateur Band suitable for field use. Powerful Superhet Receiver. Modulated Transmitter. Guaranteed ready for the Air, less batteries, £3/10/0.
R.3515 TELEVISION UNITS. Complete with 21 valves. 6 Stage 14 mc. I.F. Strip. Ideal for T.V. Conversion. Brand new in original wooden cases, £3/10/0.
R.1355 RECEIVERS. Brand new, as specified in Inexpensive Television, £3/5/0.
RECEIVERS B.C. 454 (49-100 Metres) B.C. 455 (39-49 Metres). BRAND NEW COMPLETE WITH 6 VALVES. BLACK CRACKLE FINISH, £3/10/0.CT-461 04 (1.5 mcs to 1.5 mcs). The Complete with 10 striples wit

with long lead and plug, 4/6.
CONTROL CABLES for COMMAND RECEIVERS.
B.C.453/4/5. 14 feet, with adaptors, 9/6.
RADIO COMPASS. INDICATORS with internal salayn Motor. Type 7-62a, 3 inch Dial, 13/6. 5 inch Dial,

15/6.

HAND GENERATORS, 6 volts at 5 amps. With

Crank, 21 /-. Yvith SPEAKERS. Celestion 2½ inch. P.M. Moving Coil 3 to 5 ohms. 17 /6.

SPEAKERS. Celestion 4: Incn. F. II. 1998.

5 ohms, 17/6.

PLASTIC TRANSPARENT MAP CASES. 14 inches by 103 inches. Ideal for Maps, Charts, Display, Photographs, etc., 5/6.

STAR IDENTIFIERS. With Hydrographic Office Modifications A-N Type I. Complete in case, 5/6.

CONDENSERS. 100 Assorted Tubular and Mica all useful sizes up to 2 Mid., 15/- per 100.

WESTECTORS. Type WX6 and Wil2, 1/- each, 11/- doz

Full List of Radio Publications, 24d.

SOUTHERN RADIO SUPPLY, LTD.

11, Little Newport St., London, W.C.2. (Gerrard 6653)

# COME TO

# SMITH'S OF EDGWARE ROAD

The Friendly Shop

# FOR ALL RADIO COMPONENTS

We stock everything the constructor needs—our 25 years' experience of handling radio parts and accessories enables us to select the best of the regular lines and the more useful items from the surplus market in:

Loudspeakers and Valves and CR Tubes. Loudspeakers and

Phones. Cabinets and Cases. Capacitors and Transformers and

Chokes. d Test Coils and Formers. Equipment. Plugs and Sockets. Meters and Test

Pickups and Turntables.
Switches and Dials.
Metalwork and Misser and Cables.
Metalwork and Fuses.

Metalwork and Fuses.

Bakelite. Books and Tools. s and Metal Rectifiers. Valve Holders and Cans.

Sleeving, Nuts and Bolts, Tags, Clips, Grommets and all other bits and pieces.

NOTHING TOO LARGE—NOTHING TOO SMALL

Everything you need under one roof-at keenest

possible prices.

No general catalogue is issued owing to constantly varying stocks and prices, but we shall be pleased to quote you.

# H. L. SMITH & CO. LTD. ELECTRONIC COMPONENT SPECIALISTS 287/9 Edgware Rd., London, W.2

Tel. Paddington 5891. Hours 9 till 6 (Thurs. 1 o'clock). Near Edgware Road station, Metropolitan and Bakerloo.

# OPPORTUNITIES



# Get this FREE Book!

" ENGINEERING OPPOR-TUNITIES" reveals how yo can become technically qualified at home for a highly paid key appointment in the vast Radio and Television industry. In 176 pages of intensely interesting matter it includes full details of matter it includes full details of our up-to-the-minute homestudy courses in all branches of RADIO AND TELEVISION, A.M.Brit. I.R.E., City and Guilds, Special Television, Servicing, Sound-film Projection, Short Wave, High Frequency and General Wireless Courses.

We definitely guarantee 'NO PASS-NO FEE'

If you're earning less than £12 a week this enlightening book is for you. Write for your copy to-day. It will be sent FREE and without obligation.

BRITISH INSTITUTE OF ENGINEERING TECHNOLOGY

149 Shakespeare House, 17-19 Stratford Place, London, W.1.

# Benson's Better Bargains:

Resistors.

Station WT/RT Portable Type 12. Comprises: Tx T1403A, 2-7mcs. 40w W/T, 10w R/T, for xtal or MO operation. Pierce CO (EBC33), tuned buffer (EL33), P.A. (807), Mod. (EL33). Contained in hinged grey case 20 × 14½ × 15½ ins. Twin metered panel. Rx R1224B, 1-10mcs (3 bands) Bat. S'het. RF (ARP12), FC (FC2A), IF (ARP12), Det (VR21, O/P (VR22). Case 15 × 10 × 10½ ins. POWER UNIT TYPE 266, Input 77v. 1500c. with outputs to feed both above, including GB and LT to Rx, case 13.× 9½ × 9½ ins. The above 3 items, unused, £12, or Tx £8, Rx £4/10/-, P.U. 30/-. 6 sets only.

VALVES: EA50, 7193, EB34, at 2/6. 12H6, 6H6, 2X2, 6SH7, 8D2, 4D1, VR65, VR65A, VR66, 9001, 9004, 9006, 12SH7, CV6, VU120, VU111 at 3/6. 6AC7, 6SG7M, 6SK7, 6K7G, 12SK7, 12SG7, 954, 955, 956B, 9D2, EF39, EF36, EF50, ARP12, AR8, 9003, VT90 (VHF), at 5/6. 5Y3, 5Z4M, 5U4G, 6AG5, 6B8M, 6C4, 6J7M, 6JSM, 6N7M, 6SJ7, 12SJ7, 6X5, 7Y4, 7F7, 12SR7, 12A6, 25A6, 2BD7, VR136, VR137, EL32, CV66, AC6/Pen, SC21, Pen46, 1625, 1619, 1629, ATP4, 9002, 6K7M, SP4, KT2, at 6/6. 3Q5, 6AG7, 6F6, 6K6, 6L7M, 6Y6G, EBC33, 5R4GY, EK32, N77, VR150, 6SL7, at 7/6. 807, VR105, 6SN7, 6SA7, 6V6M, 12K8M, ECH35, 6L6M/1622 at 8/6. 931A, 25/-. 723A/B 45/-.

Batt. Charges AC Mains to 6/12v. 4A. £5/10/-Met. Recs. 12v. 1A 11/6. 230v. la. HW 17/6. 230v. la. V. Dblg. 25/-. Chassis as R3084, plus Tx section, 17/6. Power Packs (Admlty) Mains to 500v. 6.3v. Switched, fused and double choke smoothed, 18×8×8ins. \$57/6. Interference Suppressors 10A rating, 3/-. Testboxes, metal, with handle, include 10ma MC meter 3½in. rd. fi. 12/6. Meters M.I. 6in. rd. 0/250v. cal. 500c. 17/6. RXs 78, less valves, xtal, tuning knob, 10/-. Ceramic Insulators; Aerial double "U", chassis through double ½in. cones, pillars 2in., double cones with skirt, cach 6d. Aerial 4in. metal ends, 1/-; Induction Motors 200/250v. suitable tape recorders etc. 17/6.

CHOKES-20H 250ma (75ū) 17/6, 20H 150ma (150u) 12/6, Block Condensers; 4mfd. 1.5Kv 4/-, 1Kv. 3/-, 750v. 2/6 Transformers; 350/0/350 180ma 4v4a 200/250v input, 16/6. HF Tx Chokes, 1.5mH 250ma (similar to Eddystone 1022) 1/3. Pre-Amps. Use 2xEF50, sil. plated chassis, less valves 15/-. R1155 type 3x. 1mfd tub. conds. 1/-.

TERMINALS black, insulated, 9d. Co-ax plugs/skts. USA threaded type, chassis "F" 6d., straight "M" 9d., elbow "M" 9d., 2-way splitters 2/6. Smaller type 1/6 pr.

Terms: C.W.O. CARR, PAID OVER 7/6. S.A.E. enquires please

W. A. BENSON, 308 Rathbone Rd., Liverpool, 13 STONEYCROFT



# Pointers for Designers

AND CONSTRUCTORS

# TELEVISION SOUND RECEPTION



One of the main requirements of a television sound receiver is a high attenuation of the adjacent vision carrier frequencies. This attenuation should not be less than 30-40 db and is normally effected by the use of several tuned circuits used in conjunction with R.F. pentodes having high mutual conductance which, however, usually have an input resistance of under  $10~k~\Omega$ .

It is apparent that the required attenuation may be achieved with fewer tuned circuits if the associated valves

associated valves have a higher input resistance — resulting in less damping of the circuits. The Osram W 77 meets this requirement, having approximately three to four times the input resistance of the normal RF Pentode. This is only one of many applications of the W 77 miniature valve.

Write for a copy of the data sheet on the W 77 to: Osram Valve and Electronics Dept., Magnet House, Kingsway, W.C.2: WATE PRITODE

DESCRIPTION

WIT PENTODE

DESCRIPTION

The VIVI is in informacy beard redubiency periods in the analytic range, and managing for P and P analytics.

MATHEMATICAL STATES AND ANALYTICAL STATES AND ANALYTICAL

THE GENERAL ELECTRIC CO. LTD., MAGNET HOUSE, KINGSWAY, W.C.2.

# INDEX TO ADVERTISERS

				Page
Adcola			185	192
Alpha Rac	lio Serv	ice		185
Anglin, J. Ashworth, Barnes Ra	T.			191
Ashworth,	н.			187
Barnes Ra	dio			190
Bensons				135
RIET	•••			
Bensons B.I.E.T. Brookes C			• • •	132
Brown, S.		Lu.		
	<b>G.</b>		•••	133 190
Burn Engi				
Candler Sy		•••	•••	189
Clydesdale		Co.,	Ltd.	
Electrad I	Radio			192
Electradix	Radios			187
Electradix Francis &	Lewis		***	188
Gage & Po	mara		Cove	r iii
G.E.C. Grout		•••		136
Grout				188
H.A.C.Sho	rt-Wav	ePro		
Hanry				100
Hillfield R	adio			191
Hillfield R Hoile, A. (				101
H.P. Radi	o Comic	 T	4.3	100
Johnsons Lawrence,	•••	•••		192
		•••	Cove	
Lyons Rac McElroy A	lio	•••	•••	186
				129
Panda Rad P.C.A. Rad			131 &	
Premier R				187
Pullin (M.)	r i	•••	•••	138 132
Pullin (M.) Radio & E	lect Mi	***	•••	13Z 185
Radio Clea	rance	at t	•••	134
Radiocraft	·			134
Radio Exc	hange	•••		132
Radio Mai				185
		ο.		187
Radio Serv Radio Sup	ply Co.			
Rock Radi Rollett, H Salford Ele Samsons S Small Adv	io			
Rollett, H				190
Salford Ele	ec.	•••		129
Samsons S	urplus S	Store	· · ·	133
Smith, H. Southern I	L.		•••	135
Southern I	Radio	•••	• • •	134
Southern I	Radio &	Elect	t	186
The Radio	Mail C	rder	Co.	189
	•••		cove	130
Whitaker	•••	ţ .	cove	r ii
Young	14.0			133

# SHORT WAVE MAGAZINE

FOR THE RADIO AMATEUR & AMATEUR RADIO

Vol. IX MAY 1951 No. 94

# CONTENTS

Editorial			•••			200	*
Top Band Trans- (G6QB)	Atlant	ics, 1	951 by	L. H.	Thom	as, M.	B.E.
Amateur Fist Anal	yser b	y N. P	. Spoot	er (G2)	NS)	•••	
Aerial Checks with	the G	DO b	J. N.	Walke	(G5J)	U)	¥
VR65 for Audio Us	e by P.	. Short	M.Sc	, A.M.	I.E.E.	(G3CW	'X)
DX Commentary b	y L. H	. Thom	as, M.	B.E. (G	6QB)		•••
Invisible Sky Wire	by J. 1	D. Hey	s (G3E	DQ)			
G1BF Here	•••		•••	4			
GDO for VHF by J.	. N. W	alker (	G5JU)				•••
VHF Bands by E. J	. Willi	ams, E	3.Sc. (C	2XC)		•••	•••
The Other Man's 8	Station	ı—G5]	BY		•••		•••
Our QSL Bureau				.00	121		+ 1/5
Here and There	•••	٠.,	5.0				
New QTH's	•••		•••				
The Month with th	e Clui	<b>58</b> — <i>F1</i>	om Re	borts			· · ·

Editor: AUSTIN FORSYTH, O.B.E. (G6FO)

Advertisement Manager: P. H. FALKNER

Assistant Editor: L. H. THOMAS, M.B.E. (G6QB)

Published the Friday following the first Wednesday each month at 53 Victoria Street, London, S.W.I. Telephone: Abbey 2384 Annual Subscription: Inland 20s. Abroad 22s. post paid.

Copyright Reserved throughout the World

# AUTHORS' MS

Articles submitted for editorial consideration must be typed double-spacea with wide margins on one side only of quarto sheets, with diagrams shown separately. Photographs should be clearly identified on the back. Payment is made for all material used, and a figure quoted in the letter of acceptance. It is a condition of acceptance that copyright of all material used passes to the Short Wave Magazine Ltd., on publication.

THE SHORT WAVE LISTENER ASSOCIATED WITH THIS MAGAZINE IS SPECIALLY FOR THE RECEIVING ENTHUSIAST

# PREMIER RADIO

MORRIS AND CO. (RADIO) LTD.

Please note change of address

All Post Orders To: 148 Files 1.17 740 HIGH ROAD, TOTTENHAM (Tottenham 5371/2/3)

152 & 153 FLEET STREET (Central 2833)

207 EDGWARE ROAD, W.2 (Ambassador 4033) (Open until 6 p.m. Saturdays)

# GREAT CLEARANCE OFFER OF BRAND NEW AND PERFECT CATHODE RAY TUBES AND VALVES

# CATHODE RAY TUBES

C.V. No.	Civil'n No	Dia. in inches.	Focus.	Defn.	E.H.T.	O.K. for T.V.	Price.	Rail, Pkg.
600 953 1596 ————————————————————————————————————	5CP1 — VCR528 — VCR516 VCR522 EM1.4/1	11.5 11.5 11.5 11.75	E.S. Gas E.S. E.S. Mag. E.S.	E.S. E.S. Mag. E.S. Mag. E.S. E.S.	2Kv 1.5Kv 1.2Kv 6Kv 4Kv 5Kv 800v 800v	T.V. Yes No Yes No Expmtl. No Yes Yes	25 /- 17 /6 25 /- 60 /- 40 /- 15 /- 17 /6	and Insur. 2/6 2/6 2/6 12/6 10/- 10/- 1/6
3776	_	5.25	E.S.	E.S. }	4Kv	Expmtl.	20/-	2/6

VCR517C C.R. Tubes, 61 in. diameter, Green/Blue Screen, excellent for T.V., 20/- each. Carriage, packing and Insurance, 5/-. Base 2/6 each.

Now available C.R. Tubes Type ACR13. A perfect replacement without alteration for the VCR97. Guaranteed free from "Cut-off." 35/- each.

5CP7 C.R. Tubes, 50/- plus 5/- carriage, packing and Insurance

A limited quantity only of the following C.R. Tubes at the ridiculous price of 5/- each. Preferably to callers only as packing, carriage and Insurance amounts to 7/6. ACR1. ACR2. ACR2X. ACR8. VCR1381.

VCR97 C.R. Tubes with slight "Cut-off." These are excellent for Scopes, 10/- each. Carriage, Packing and Insurance, 5/-. Bases, 2/6.

# Transmitting and Special Purpose Valves

	200		5/-	703A				51-	357A		60 /-
			5/-	EL266				5/-			40/-
	5500	1.4.4	5/-	813	176			60/-			6/6
***	724		5/-	1B24		200		60 /-			60/-
	-900	5	5/-	3B24	100			20 /-	HF300		60/-
	1.4		5/-	707B				60 /-	VT58A		60/-
		122	5/-	U19				6/6			15/-
	100	0.0	5/-	327A				20/-			15/-
			VT3	0 7/6	Po	stage a					,
				5/- 5/- 5/- 5/- 5/- 5/-	5/- EL266 5/- 813 5/- 1824 5/- 3824 5/- 707B 5/- U19 5/- 327A	5/- EL266 5/- 813 5/- 1B24 5/- 707B 5/- 707B 5/- U19 5/- 327A	5/- EL266	5/- EL266	5/- EL266 5/ 5/- 813 60/ 5/- 1B24 60/ 5/- 3B24 20/ 5/- 707B 60/ 5/- U19 6/6 5/- 327A 20/-	 5/-     EL266     5/-     282A       5/-     813     60/-     2822       5/-     1824     60/-     715A       5/-     3B24     20/-     HF300       5/-     707B     60/-     VT58A       5/-     U19     6/-     803       5/-     327A     20/-     805	 

V130 ... 7/6 Postage and packing - 3/6.

CV190 Thermol Delay Switches, 6/6 each, CV1124 (MS PEN) 4v. 7-pin Base, 5/- each, 36/- doz. CV3505-HY114B, 6/6 each. CV3830 (XH 1.5), 2/6 each, 20/- doz. CV1123 (EF8) 6.3v Low Noise HF Pentode, 5/-each, 36/- doz. CV1141 Thyratrons, 6/6 each, 50/- doz. CV22 Thyratrons, 20/- each. CV43 Klystrons, 30/- each. CV90 T.R. Box, 20/- each. CV115 T.R. Box, 5/- each. CV186 Magnetron, 10/- each. CV1529.

STC-ARP3. 13v. 2a HF Pentode, 3/- each, 24/- doz. CV19, 30/- each. CV1262 Mercury Vapour Rectifiers (GU1), 7/6 each. CV1072 Mercury Vapour Rectifiers (GU50), 7/6 each. CV52, 4/6 each. Type 956 Acorns, 2/6 each, 20/- doz. Type 958A Acorns, 3/- each, 24/- doz. Type 9004 Acorns, 3/6 each. Type 9005 Acorns, 3/6 each. Type RL18 UHF Oscillators, 5/- each, 40/- doz. Type EL50 Bayonet Base (Side Contact) 6.3v, 5/- each. Type 861 1 KW Pentodes, 20/- each, (callers only). Type DET5 Output Triode (replacement for PX25), 10/- each, 75/- doz. Type 2X2/879 EHT Rectifiers, 2/6 each, 20/- doz. Type 7198 UHF Triodes, 1/6 each, 12/- doz. Type 717A "Door Knobs" UHF Pentodes Vale ach, 24/- doz. Type E1148 1/6 each, 36/- doz. Type 717A, A similar Valvet to the 717A, 4/6 each, 36/- doz.

#### TERMS OF BUSINESS

Postage and Packing is free for orders over £2 in value unless otherwise stated. Under this amount, please include 1/- for orders up to 10/- and 1/6 for orders over 10/-. C.O.D. orders cannot be sent under 20/-.

PLEASE PRINT YOUR NAME AND ADDRESS IN BLOCK LETTERS

Payment may be made by cheque, crossed postal order, money order or cash. Cash should be registered.

# SHORT-WAVE Magazine

FOR THE RADIO AMATEUR AND AMATEUR RADIO

# EDITORIAL

# Background

One of the more interesting sidelights on the practice of Amateur Radio is the great diversity of individuals who have become its devoted adherents, especially in these post-war years. Amateurs are not drawn from one particular segment or stratum of the population, and the minority are radio engineers by profession—though it is widely held that a good radio engineer is all the better for being an active amateur, contending with a set of practical problems quite different from those he encounters in the course of his work.

Active amateurs in this country today are drawn, literally, from every walk of life and all trades and professions. It might well be asked how we know this—the answer is that in the last five years we have seen such a volume of correspondence, and heard so much on the air (to say nothing of having enjoyed a great many personal contacts) that it has not been at all difficult to gain an accurate impression of the background of Amateur Radio in terms of human personalities.

If all this is true in fact, then collectively amateurs comprise a potent body in terms of ability and intelligence, and between them should be able to cope with almost any human problem. Which is a staggering thought. But it is also this very diversity in terms of human personalities that calls for the exercise of tolerance on the part of amateurs in their dealings amongst themselves. And, in these days, tolerance is one of the great virtues.

Aurtin Foth

# Top Band Trans-Atlantics, 1951

# SURVEY OF RESULTS ACHIEVED IN A NOTABLE TEST SERIES

# By L. H. THOMAS, M.B.E. (G6QB)

For nearly 30 years the potentiality of our lowest-frequency band for yielding real DX in due season has been known, though this fact has often been lost sight of, due to the much higher level of interest and activity on the HF com-Nevertheless, 1.7 munication bands. mc has always remained as a challenge to the DX enthusiast and the experimenter, giving as it does scope for new achievements under operating conditions much more stringent than on the other DX bands. It is for these reasons that SHORT WAVE MAGAZINE has organised, regularly when the sunspot cycle has served, tests designed to establish the data for DX working on the Top Band and maintain active interest in it. The series reported below is unquestionably the most successful ever to have been held on 1.7 mc as we now know the band, in terms both of support given and results achieved.—Editor.

THIS is a record of present achievement rather than past results. It is not proposed, therefore, to attempt a long history of Trans-Atlantic Top-Band work. However, for the benefit of the many post-war converts to Amateur Radio, it is important to put things in the right perspective and to emphasise the fact that there is nothing new about DX on our lowest frequency band.

The first Trans-Atlantic contacts were made in 1923 and 1924, on various wavelengths between 100 and 200 metres—but under very different conditions on this side from those prevailing today. Special licences were issued, and powers of 250 watts or thereabouts were in use.

After the 1.7 mc band, more or less in its present form, together with the 10-watt limitation, came into being, the first Trans-Atlantic tests were organised privately—late in 1932. In December of that year W1DBM was heard in this country, and then in February, 1933. W1DBM and G6FO made contact for the first G/W QSO under what we may

term present-day conditions, with 10 watts and crystal control at this end.

Similar Tests took place each year until 1937, with varying degrees of success. In 1938 a Test Period was arranged between February 19 and 27; though well supported, results were disappointing, although W1BB (whose call was later to become so well known on 1.7 mc) was heard consistently over here.

Then, in 1939, a highly successful series of Top Band tests was organised by Short Wave Magazine, and the by Short Wave Magazine, and the results were quite startling. Again, the outstanding signal from the other side was W1BB's, and VE1EA upheld the honours for Canada. Some thirty stations from the W/VE side were heard or worked from the United Kingdom, and a dozen or so British stations managed to make contact. Some outstanding QRP work by G3JU. of Sandy, Beds., is worthy of special mention even twelve years later for he mention even twelve years later, for he succeeded in raising several W's, including two in the 4th district, with an input of 4 watts.

In 1939 the best times were found to be between 0430 and 0830 GMT-a discovery confirmed by results during the 1951 series. The 1939 tests were run during February, and the report on them in our issue of April, 1939. suggests that the peak period might well have been earlier that year.

Some 40 British stations took part. and plenty of support came from HA. HB, OZ, SM. FA and other European countries.

# The 1951 Tests

From the general run of conditions last year, it was obvious that we were approaching another favourable period for Top Band DX, and so the Magazine arranged this series of Testsonce again with the invaluable and enthusiastic assistance of Stewart S. Perry, W1BB, Winthrop, Mass. All those who took part know how much we have to thank W1BB. not only for



A fine view of the operating position at the well-known station of WIBB, Stewart Perry of Winthrop, Mass. with himself at the microphone. He undertook on our behalf the whole organisation of the 1951 Top Band Tests on the W/VE side of the water, and his own signals were consistent throughout the Test period.

being the guiding spirit on the other side, but also for providing, as usual,

the outstanding signal.

The organised Test periods were fixed for five Sunday mornings (January 14 and 28, February 11 and 25, March 11) and two extra sessions on January 21 and February 18 were added to test the theory that the hours round about midnight might be worth investigating. The results showed that the standard periods of 0500-0800 GMT were undoubtedly the best for two-way work.

In between these organised tests, however, much free-lance operation was taking place, and we propose to review this as well, since a lot of interesting contacts were achieved outside the test

periods.

So we will embark right away on a brief but full survey of happenings in chronological order.

#### The First Openings

On December 31 at 0445 (all times from now on are GMT) G6BQ and VE1EA jumped the gun with the first T/A contact of the season. On January 7, EK1AO (Tangier) appeared on the

band in a big way and knocked off VE1EA and W1BB for the first postwar contacts between North Africa and North America.

On the same day WIBB worked G3PU and G6GM; W1EFN worked G2YS, G3PU and G6GM; VEIEA VEIEA worked G6GM and heard G3PU. G6GM, who will show up throughout this story as a notable performer, carried on and also worked W2EQS, W2ESO, W8FLH and W8WXV; the two W2's were worked at 0850 and 0852—surely a record for late working!
On January 11, W1LYV came into

the picture, working G3ERN, G5KM and GD3UB, and on the 12th he worked G3ERN, G6BQ and heard G3KP. January 14 saw the first of the organised Tests, but, before it started, a new piece of history was written, when VEIEA raised HZ1KE for the first Asia/America contact ever recorded for the band; a grand piece of work at both ends.

# First Test, January 14

So we started on the first real run, and conditions were not too good.

W/VE STATIONS WORKED DURING TOP BAND TEST PERIODS, 1951

STATION	JAN. 14 0500-0800	JAN. 20/21 2200-0200	JAN. 28 0500-0800	FEB. 11 0500-0800	FEB. 17/18 2200-0200	FEB, 25 0500-0800	MAR. 11 0500-0800
G2NM		ĺ		W1BB, 1LYV, 1SS, 2PEO, 4KFC		I,	
G2PL	WIBB	İ	W1BB, 2ESO, VE3AAZ	1	-1	*	1
СЗДІ	1	-	WIEFN, ISAN, 2EQS	W1LYV, 3LII	1	1	1
G3PU			WIBB, ILYV, ISAN, 2BFA, 2EQS, 3PMG, VEIEA	WIBB, ILYV, ISS, 2BFA, 2KDX, 2PEO, 3LII, 4KFC	ļ		1
GSJU			1	WIBB		W3EIS, 3LOE, VEIEA	1
G6BQ	VEIEA, WIPLO		1	W1BB, 1SS, 2BFA			
С6СМ		ı	W1BB, 1LYV, ISAN, 2EQS	WIBB, IEFN, ILYV, 2PPV, 2WC, 3LII		WIBB, 3EIS	WIBB, 2PEO, 8BKH, VEIEA
G6LB	J	1	1	W1LYV, 1SS, 2PEO			
G6QB	1	1	WIBB	W1BB, 1SS, 2PEO			1
GSNF			WIBEU, 1LYV	WIBB		WIBB, VEIEA	-
GW3FSP	,		VEIEA, W2UKS	WIBB, 1LYV, 1SS, 2PEO, 2WC, 3LH, 3OKU, 4KFC, 9CVQ	- 1	1	
GW3ZV	W1BB, 1EFN, 2EOS, 2ESO, 2PTV, 2H, VE1EA, VE3AAZ	1	I	WIBB, ILYV, ISS, 2BEA, 2BLR, 2PEO, 3PTR, 2WC, 3LII, 3OAG, 4KFC, 8BKH, VEIEA (Phone: WILYV, 3FNF, VEIEA)	n .}		

WIBB, ILYV. 2PEO, SEIS, 4KFC, VEIEA	мівв, 2рво, ввкн, уеїва	ZLIAH heard WIBB, 9CVQ and "G6GM(?)"
W.IBB, 3EIS, 4KFC, 8BKH, VEIEA	Wibb, ILYV, 2WC, 3BIS, 3LOE, 4KFC, VEIEA, KV4AA	KV4AA worked W's 1BB, 1EFN, 2ESO, 2PEO; 3EIS, 3LOB, and VEIEA
KINRE, W1BB, 1BFN, 1EZ, 1LV, 1MQB, 1RQR, 1SS, 22BFA, 2PEO, 8CDT, VEIEA	WIBB	
	WIBB, IEFN, ISS, 2BFA, 2BIR, 2PFA, 2PFB, 2PFC, 2PFC, 2PFC, 2PFC, 2PFC, 2WC, 2WC, 3UI, 3OAQ, 3OKU, 4FFC, 8BKH, 9CVQ	
W1BB, 1BEU, 1IDVS, 1EFN, 1KDX, 1LVV, 1FLO, 1RQR, 1SHO, 1ZE, 2BFA, 2BLR, 2BSO, 2UKS, 3LOE, 9PNE, VEIEA, 3AAZ	WIBB, IBEU, IEFN, IDVS, ILXV, ISAN, 22BFA, 2ESO, 22GS, 2LVN, 22GS, 2LVN, 22GS, 2VN, 3EIS, 3PNF, 3EIS, 3PNF, 3FMC, OTOD, VEIEA, KV4AA	W2EQS heard G5HB, 5RI, 5VB, GW3FX, KV4AA heard by G's for first time G. C. Allen heard WØTQD
1	WIBB, IDVS, ILYV, ZESO, VEIEA	HC1JW worked by W's 1BB, 2UKS, 8BKH (0045-0130) HC1JW heard by EK1AO
W1BB, 1EFN, 1PLO, 2EQS, 2ESO, 3PMG, 3LII, 3FLH, VEIEA	W1BB, 1EFN, 1PLO, 2CDH, 2ESO, 2PTV, 2UKS, 3FNF, 3LH, 8FLH, VE1EA, VE3AAZ W3AAA (Phone)	VEIEA worked HZIKE for first QSO between N. America and Asia.
EKIAO	W/VE Stns. heard in U.K.	Other Notes

contacts made are summarised in Table I, which shows that only G2PL, G6BQ and GW3ZV got across. The latter, with an enormous Vee-beam, was star performer on this occasion and many others.

W1BB was the best and most reliable station that morning, and many G's, both SWL's and transmitters, heard their first Trans-Atlantic DX when they tuned to his beautiful signal on 1813 kc, peaking at about 569 and fading down to 339.

On January 16, W1EFN worked G5VB, G6GM and G8JR; on January 17 he worked G6BQ, G6GM and G8JR. Then, on January 18, GW3ZV had a night out and raised W1EFN, 1LYV, 1ORP, 2EQS, 2UKS, 2WJE, 3FNF, 4BPD and 9FIM. This seems to have been a really good night; G6GM was there and worked W1EFN, 2EQS and 2WJE, continuing up till 0830. G2PL worked W1LYV, 2UKS, 8FLH and 9FIM; G6BQ and G2ACV also got across.

# Special Test, January 20/21

During the first trial of the 2200-0200 period, no contacts were made between this country and North America. A startling arrival, however, was HClJW (reputed to be using 3 kW!) He worked W1BB, 2UKS and 8BKH for the first 1.7 mc contacts between North and South America, and was also heard by EK1AO. Later in the morning, after the test was over, a number of contacts were made, the successful stations on this side being G2PL, G6BQ, G6GM, G8NF and GW3ZV.

On January 22, G3DIY (Penzance) heard HCIJW at midnight, and GD3UB was also heard calling the HC. On January 23, W2OHH was working ZLIHM on 3.5 mc and suggested cross - band testing. W2OHH went on to 1800 kc and ZLIHM told him that he could hear short bursts of signals through the static on an otherwise dead band. This report is as yet unconfirmed.

January 25 was a good morning, with W1BB working G2PL, G3ERN, G3SU, G5KM, G6GM and GW3ZV. The last two also worked a few more W's.

# Second Test, January 28

It was obvious that this was going to be a big morning when G3DIY

started up early and raised W1BEU, 1LYV, 1PLO, 1RQR, 1ZE and VE1EA. Sure enough, when the clock got round to 0500, the signals from the other side were good. The actual contacts made are all shown in Table I under the appropriate date—and note the wonderful work of EK1AO again. GW3ZV was not active, and the absence of his terrific signal on the other side gave some of the weaker ones a chance!

KV4AA put in an appearance on 1995 kc, where he was heard by G. C. Allen (Thornton Heath) and by G6QB. G.C.A. also heard WØTQD in Nebraska, which must be record reception for an overland path on this band. Another outstanding contact that morning was between W9PNE and EK1AO.

After this test there was a distinct lull until February 9, on which date KV4AA worked W1BB. On February 10 a few odd contacts were made as a prelude to the big day which followed.

# Third Test, February 11

This was probably the best day of all, among the organised tests, and showed the most impressive number of Transcontacts-See Table I for Atlantic W4KFC came up with a marvellous signal—the first from the 4th district—and proceeded to exchange serial numbers in the ARRL DX Con-GW3ZV worked him on five bands during that week-end-definitely another record of some kind. ('ZV remarks that if he had been working on TV he could have had a look at him, too!) On this morning GW3ZV worked two W's and a VE on phone. W9CVQ was another nice piece of DX —he worked GW3FSP and heard G6BQ, G6GM and GW3ZV. W1EFN reported hearing "GM3PIG"—but who this might be we do not know. WIBB confirms that this was the best DX night of the year.

#### Special Test, February 17/18

This one was definitely a failure, as far as we were concerned. EK1AO, however, managed to work a large batch of W's. W1BB heard him, but absolutely nothing else. Later that morning, however, well after the 2200-0200 test period, the DX boiled up; GW3FSP worked W1BB, 1EFN, 1LYV, 1SS, K1NRE, W2BFA and VE1EA, G6BQ and G6GM also got across.

# Fourth Test, February 25

Conditions were tailing off by now

and contacts were becoming difficult. Table I shows the actual contacts made—and note KV4AA's QSO's. Static was pretty bad on this side, and many G stations must have returned to their beds rather quickly.

Free-lance work was also tailing off, but on March 4 GW3ZV was rewarded for many hours of lost sleep. A schedule with KV4AA suddenly "came good," and they had an easy contact, both stations using break-in! This, of course, was yet another "first"—see Table II.

On March 10, KV4AA and EK1AO had another successful morning, but in these latitudes there was nothing doing.

# Fifth Test, March 11

The only British station to work on this morning was G6GM (see Table I). Conditions were very poor, and WWV had been heard giving his warning of disturbed ionospheric conditions. But it was on this morning that the real event of the season occurred! ZL1AH, with ZL1MP as witness, heard W1BB (549) and W9CVQ (329). He also reports logging "G6GM??" at RST 219. It really is too bad about that query, since G6GM was certainly on that morning. It might, of course, have been a W station calling him. But we all hope that it really was G6GM, and next season will see the ZL's properly organised for the purpose of proving it.


Note that this event has brought all six Continents into action during these Top-Band tests. Truly a most remarkable performance by W1BB and W9CVQ—not forgetting the credit due to the listeners at the New Zealand end.

And that is the end of the chronological survey, so now for some remarks about the stations taking part.

#### Successful U.K. Stations

It is much to be regretted that by no means all the successful stations sent in their logs to us, so the record is not as complete as it could have been. Our Table I is compiled from the logs of those who *did* put them in, with one or two non-reporters added on the strength of information supplied by W1BB. On the credit side, it must be added that many G's who were not successful reported regularly, and their logs were of great assistance in compiling the full story.

We want particularly to thank all the following for their reports, logs and



Transmitter and operating position at EK1AO, Tangier. The final is an 805 running 250 watts on all bands 1.7 to 28 mc, and the station is very well located for DX work.

general information: G2AMV, 2AOL, 2DPQ, 2HKU, 2NM, 2PL, 2YS, 3DIY, 3GUM, 3GYV, 3PU, 4OU, 4XF, 5JU, 5MR, 6BQ, 6GM, 6LB, 8NF, 8PX, G16YW, GM2H1K, 3EHI, GW3FSP, 3ZV, EK1AO, ZL1AH and SWL's G. C. Allen (Thornton Heath), N. C. Smith (Petts Wood), R. H. Jeakings (Luton), and R. Iball (Worksop).

The gear used on this side is hardly worthy of comment, since one 10-watt transmitter for the Top Band can hardly be much more efficient than another. Aerial systems, however, are capable of infinite variation, and it is obvious that these were the deciding factor.

G3DIY had up a half-wave end-fed running NE/SW. G3PU used a similar wire, direction unspecified, and so did G6LB. G6GM had three different arrangements in operation during the period—a half-wave Zepp, a 264-ft. centrefed doublet, 60 ft. high.

GW3ZV put up a monumental Veebeam with three wavelengths (we make this roughly 1650 ft.!) on each leg. Later on he had to cut down to 1000 ft. per leg, and it was on this that he worked KV4AA. GW3FSP had another big one, consisting of two half-waves in phase. G6QB had two half-waves at

right-angles to each other, and used them both.

Since this was not a contest and did not set out to prove that anyone was "better" than anyone else, we will not express any opinions about where the credit should fall. But to all those G's who did get across, we say "Good show!"—and to those who didn't, "Try again next year, and good luck."

# The Successful W/VE Stations

The foregoing survey and Table I make it quite clear which stations on the other side were most often heard and worked. We have no great wealth of detail concerning their gear, but the following points are of interest: W1BB used 200 watts to a 133-ft. aerial, 70-ft. high with 45-ft. feeders. His receiver was a 1935 HRO, and he describes his location as "good, over moist saltwater ground." His transmitter for the band is "same as always, with P/P 211's in final." Stewart Perry doesn't go in for DX Contests, but can always be counted on to support tests of this nature—and "support" is a mild word to use for his tremendous assistance.

VE1EA runs 100 watts at an "ideal" QTH, on a hill surrounded by salt water, and well away from all sources of noise. W2ESO, by contrast, is in the

noisest location in the world—New York City. W2EQS used only 70 watts, and this was his first Top Band DX. W1MYB ran 75 watts and was also new to it. W3LII used even lower power—30 watts, to a 266-ft. aerial.

W9PNE was running 130 watts to a 133-ft. aerial, and his receiver was an 0-V-1 battery job! W2QHH used 20 watts to an aerial only 12-ft. high. EK1AO wielded 300 watts to a half-wave aerial in an absolutely ideal situation—and made the best of it, obviously. His clear, detailed reports both to ourselves and to W1BB deserve special mention.

# **General Comment**

On the whole, the organisation worked smoothly; a few G stations were foolish enough to go into the W/VE frequency area, but were soon told what others thought of them. The time schedule didn't matter so much; some were able to sneak a quick QSO during a five-minute period instead of calling for five minutes and listening. Because of the frequency separation, this did not hurt anyone.

There were, however, two minor faults committed on this side. Several W stations comment that the G's huddled together far too much, round

"FIRSTS	TABLE II. " and NOTABLE TOP BAND	EVENTS on
Dec. 31, 1950	G6BQ/VE1EA	First T/A of season
Jan. 6, 1951	VE1EA/EK1AO W1BB/EK1AO	First post-war between N. Africa and American Continent
Jan. 14, 1951	VE1EA/HZ1KE	First recorded QSO between Asia and America
Jan. 21, 1951	W1BB/HC1JW W2UKS/HC1JW W8BKH/HC1JW	First North America/Sth. America contacts
Jan. 28, 1951	KV4AA and WØTQD heard in U.K.	First reception of KV4
Mar. 4, 1951	GW3ZV/KV4AA	First KV4/ U.K. contact
Mar.11, 1951	ZL1AH and 1MP heard W1BB, W9CVQ and "G6GM//"	First reception in N.Z. of American or British signals



This smiling chap is EK1AO, Tangier, one of the heroes of the recent DX activity on 1.7 mc. He has given many G's their African contact, and was also most successful in working W/VE stations during the Tests.

about the 1780-1800 kc marks, and that if they had spread out as far as 1740 or 1720 kc, many more would have been identified. W1BB had to send a warning—"Keep away from GW3ZV's frequency" (for obvious reasons!). He also had to suggest, over the air, that people should concentrate on their own call-signs instead of sending his for three minutes. After all, any signals he heard were likely to be G's, and quite likely to be calling him.

He lost quite a few after hearing his own call, clearly and distinctly, several times, because by the time the sender had decided to sign he had sunk into the noise level or been subjected to QRM.

The best times were again proved to be between 0400 and 0800, with the peak usually occurring between 0530 and 0630.

In conclusion, we must thank all those on the other side who co-operated so nobly. W1BB thinks the conditions were "more rugged" for them than for us, saying that sitting up until 0300 is

more tiring than getting up at 0500 and staying up. (We wouldn't argue on this one). We have already bestowed our thanks, with all sincerity, on W1BB, whose airmail flashes and final log entailed a considerable amount of work for him. And we must also thank the ARRL for publishing, in *QST*, advance notice of the tests, and for giving world-

wide broadcasts over W1AW on all frequencies, both CW and phone.

And so end the 1951 Trans-Atlantics.

And so end the 1951 Trans-Atlantics. It will not be long before we announce the dates for the 1952 Tests—which will probably start a little earlier in the season and end somewhat sooner as well. Stand by for them, and get up as much wire as you can!

# Amateur Fist Analyser

-VVV000VVV-

HOME-BUILT MORSE RECORDER

By N. P. SPOONER (G2NS)

W HILST an appreciation of good Morse adds greatly to the enjoyment of the hobby and ensures that faulty letter formation and general spacing are not easily overlooked, the decision at an early stage in an operator's progress as to whether improvement or stagnation is taking place may often be misleading if the ear alone is relied upon. Only a permanent visual record can provide the indisputable evidence needed by classes, clubs and individuals who are developing better fists, correcting bad formation habits, working up speed or mastering a bug-key. With the help of a recorder, all these aims may be realised gradually, because the inked reproductions obtained from direct keying make faults immediately visible.

ing make faults immediately visible.

In connection with this type of practice, it might be mentioned in passing that every letter of the alphabet is contained in the old commercial transmitter-testing sentence: "The quick brown fox jumped over the lazy dogs tail" (no apostrophe to the plural of the word "dog" which is brought in to provide the otherwise missing letters "g" and "s").

# **Practical Considerations**

During the inter-war years, of course, Morse Inkers were often available, but they are still expensive and are now out of general circulation. This article discusses a simplified Morse recorder producing an undulator-type trace, for checking personal keying characteristics and correcting formation faults. In its present form it is not quite suitable for recording off a receiver, but this aspect of the problem is having the further attention of our well-known contributor.—Editor.

To produce the required visible symbols for the original function, an ink-immersed revolving wheel was caused to strike a length of moving slip (as paper tape is properly termed), and although the example word THE of Fig. 1a looks simple enough, ink-wheels in action have to revolve in a direction opposite to that in which the slip is being driven. The home-construction of a strong spring-driven train of wheels to perform these two vital operations is best avoided by the simple expedient of merely changing the mode of interpretation. If instead of dots and dashes we adopt the commercial undulator signals shown at Fig. 1b, then as the moving slip need not actually be struck for the production of visible symbols, the inking source can be conveniently attached to and actuated by any cheap surplus relay. This altered function requires that the inking source remains in contact with the slip, whether signals are being received or not, and the key-open, nosignal spacer period is thus indicated by a line continuously inked down the centre of the paper. Directly the key is closed, however, and the relay energised thereby, the inking source attached to it is displaced to one side of the central idling line and a marker is accordingly indicated.

Readers will agree that the employment of a surplus relay is simpler and cheaper than the planning and con-

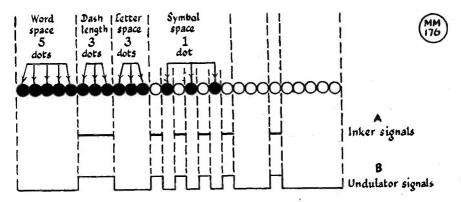



Fig. 1. The standard lengths and spacing for all sound or vision Morse signals. Sent fast or slow, signals should always conform to these relative time intervals.

struction of a train of wheels, and they may also rest assured that although dots and dashes may appear to be the oldest of friends, the reading of undulator signals is just as easy to acquire. Thousands of typists were transcribing them at high speeds during the last war after four to six weeks' training; in the present case no reading speed whatever is required, because shifts are not being worked and we only need sufficient understanding of a recording to compare the letter formation and general spacing shown thereon, accurately but at leisure.

# Principles of Keying

To encourage those to whom these signals may at first appear as strange squiggles, an easy start can be made if everything is covered over except the horizontal portions of the marker displacements themselves. Faults in the Fig. 2 slip will become obvious if automatic Morse is remembered as a standard. Happily for the transmitter mechanism, there are with this none of those long, medium and short dots or dashes that seem to creep into some hand-sending to suit the fancies of various operators. Instead, and quite irrespective of the speed, each perfect machine-made dash is always equal in length to three dots; the space between the symbols forming the same letter is equal to one dot; the space between letters is equal to three dots; the space between words is equal to five dots. The one-dot spacing rule between symbols forming the same letter is, of course, not purposely laboured with handsending, because the actual rebound of the key itself provides just the required interval of time.

Fig. 1 illustrates the internationally accepted standards for all sound and vision Morse signals, and although as radio amateurs we have no commercial standard to satisfy, any efforts we make to approach perfect spacing and length will be amply repaid by increased esteem at the receiving end and the fuller personal enjoyment of smoother operating. If readers accept the fact that (put the other way round) the time taken to send three dots should be the same as the time taken to send one dash, they will understand how a small percentage of careless operators have brought the labour-saving excellence of the ingenious semi-automatic key into such disrepute on this side of the Atlantic. No amount of argument or "demonstration" "demonstration" on the air should convince anyone that Samuel Morse intended the crowding of four, five and even six or more dots into the time it would take to send one dash, and yet this is exactly what advertises to the receiving end and to the listening world in general the sorry and certain fact that the sender is "playing with a bug." That a bug is being used at all should be quite imperceptible if the operator can handle his key well. To produce automatic dots faster than manual dashes can be made to correspond is quite meaningless, so the weights on the key shaft should always be set as far back as reasonable; preliminary attention is usually given to the gap between



The equipment as described by G2NS for recording Morse signals, entirely home-made from oddments. The handle on the left-hand unit winds up the gramophone motor which draws the slip past the (ball-pen refill) inking head; this can just be seen standing vertically in the centre of the right-hand chassis, and is actuated by a relay which follows the keying. Some examples of the record obtained are given in the article.

the dash contacts, but that between the dot contacts, which is the main cause of all the trouble, is often overlooked. The ear alone provides quite fair accuracy in adjustment if this gap is slowly varied until the greatest possible number of dots are produced before coming to rest after one smart stroke of the paddle, but only a recorder can provide indisputable evidence of what is really happening. It is, of course, the standing distance between these two dot contacts when the key is at rest that determines the spacing automatically made between successive dots when the key is in action. If the distance apart is correct, the spacing between each dot will be equal to the length of each dot, as will be shown on the Recorder. If the distance apart is too great, the spacing between each dot will be greater than the trace length of each dot, while if the distance is too short, then the spacing between each dot will be shorter than the length of each dot, as seen in the trace. A series of dots should therefore be made while the position of the adjustable dot contact is varied and the recorder can be relied upon to indicate immediately when the correct position for permanently fixing the dot contact has been reached. Wider intervals provide clearer comparison, so the slip should be running at its highest speed for this test.

Turning now to the question of the construction of a suitable recorder, few actual measurements are specified because interested readers will build with available components. The photograph gives a general idea of the operating head and the paper drive, each of which has been constructed entirely with what-have-you and junkbox components.



Actual size of the trace formed by the G2NS Recorder. It should be noted that all the other examples given are to a reduced scale for reproduction purposes.

# The Operating Head

Fig. 3 shows closer details of the head assembly, which is mounted on an old chassis and consists of a cheap surplus relay, a roll of slip and an inking source. The relay coil resistance happens to be 200 ohms, but this is immaterial providing use is made of a sturdy 6, 12 or 24 volt type with an armature that is returned smartly by a tension-spring. As a DC source to energise this relay, the writer uses two old chargers in series, and chose this particular kind because the fulcrumbalanced armature of the more numerous and popular Type 3000 relay is not suited to the present (entirely original) inking source and mode of operation. As explained later in the text, however, a Type 3000 GPO relay could be used for a different purpose.

The slip used with the recorder is 950 feet in length, wound into a roll measuring 8 inches across, and after use on one side may be re-wound with a hand-drill for use on the other. Automatic re-winding can be carried out if a separate drive is taken from the motor spindle to the spindle of a second spool.

Alternatively, two spools fixed on the same spindle so that one is re-winding as the other is unwinding should work quite satisfactorily. Slip can always be left unattended after it is through the paper drive, as, although it festoons profusely, it very rarely knots itself and may be lifted in a loose heap for re-winding in any more convenient place.

The width of the slip is 3/8th inch and, subject to present-day fluctuations, may be bought through the Sales Manager, Creed & Co., Ltd., Telegraph House, Croydon, Surrey, for 1/8 per roll plus postage and packing. When calculating charges, each roll weighs about 7½ ounces and is described as Tape "ABARP." It is strengthened at its centre by a stout cardboard ring, and a coloured portion of the slip gives warning of the need for renewal. If chosen for size, the sawn-off end of a spool used for wire will be found to fit this cardboard ring, and such a wood plug should be bolted to the middle of a metal cross purposely cut wider than the roll itself in order to prevent any slack outer turn from falling off. To complete one spool, the ring has only to be firmly pushed over the plug and the




Fig. 2. Some examples of direct keying on the Recorder described by G2NS.





Fig. 2A. First efforts with a bug key, as recorded on the instrument.

entire roll sandwiched by another metal cross. A length of screwed rod through the centre, held by nuts on each side, forms a secure spindle on which the spool will turn. Two metal uprights take the spindle in their slotted heads and, after unpicking the outer turn of a new roll, the slip should first be taken under one of the tension rollers formed by a short piece of hollow tube revolving freely on a fixed bolt standing out from an angle bracket. It is then passed between one of the guides formed by an upright metal "U." Immediately below of armature the the horizontallymounted relay stands a writing-platform consisting (in the present case) of a paxolin block with a 3/8th-inch-wide groove cut across its middle; to afford the slip a smooth passage, the groove is hump-backed by extra depth where the slip enters and leaves the platform. The two upright bolts holding the platform should elevate it well above the level of the rollers in order to steady the slip by tension as it passes.

#### The Inking Device

The operating head of a commercial undulator usually includes two coils, and the armature is saddled with a very fine tube that acts as a syphon when one end is immersed in ink and the other trails on a length of moving slip. A rough syphon for amateur use can be made by extracting, secretly, the tube from the XYL's scent spray and soldering it to a saddle made of a flat piece of tin bolted to the relay armature. It will produce a broad, heavy, but plainly decipherable signal and a rich, quick-drying ink can be made from Crystal Violet, obtainable in powder form for a

few coppers at any chemist. A small quantity should be thoroughly shaken up in equal parts of methylated spirit and distilled water, and the mixture passed several times through filter paper before bottling and tightly corking. Its rate of flow can be controlled to some extent by adding more spirit to quicken or more distilled water to retard, while the addition of glycerine will, when needed, help to prevent undue clogging of the syphon tube and ink container. If recording is only occasional, the tube is best removed and kept in a spirit bath.

containing much the same Ink ingredients but without glycerine can be bought ready mixed from Creed & Co., at 1/3 per quarter-pint can, plus postage and packing. The weight is about 7½ ounces and the description number is 13548. Readers who wish to experiment with recording direct from a receiver may find it necessary to obtain the full advantages and refinement of a standard commercial syphon tube, and these may be purchased from Creed & Co. for a few shillings, the description number being 920/94A. Owing to their remarkable manufacture and extreme lightness, one of these very thin tubes could dispense with a saddle and be fixed directly to the armature of a Type 3000. relay by a blob of beeswax, obtainable in tablet form for a few coppers at most ironmongers. A short length of brass rod heated in a flame will melt the wax for attaching or detaching syphon tubes, and the already-mentioned precautions against clogging should be observed. Wetting the slip when necessary near the mouth of the syphon will usually start the ink flowing, and, when not in




Fig. 2B. The same operator as in Fig. 2A, after practice on a bug key.

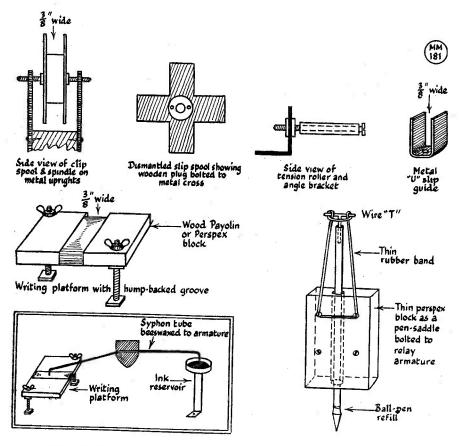


Fig. 3. Detail drawing showing a set of parts required to make up the Recorder.

use, the writing platform and slip should be lowered out of contact to prevent the ink from draining away. Complete clogging of the syphon through neglect may necessitate the use of a bulb and rubber tube to start the flow by suction, and, if this fails, the last resource is the passing through of a very fine strand of steel wire.

#### Ball-Pen Inker

For the amateur recorder at present being described, however, the writer has hit upon the idea of turning a cheap surplus relay into an undulator operating head, and has replaced the normal syphon tube and ink reservoir by a humble ball-pen ink refill, referred to hereafter as "the pen." Unlike a

freely-flowing syphon, a ball-pen requires constant pressure, and this problem has been overcome by employing a thin rubber band in the manner of a cross-bow. Bolted to the armature of the relay after the removal of all contacts is a thin block of perspex, down the centre of which is drilled a vertical guide-hole very slightly larger than the body (not the tip) of the pen. The open head of the pen is inserted into the bottom of this guide-hole and the pen pushed upwards into position before bolting the block, or pen saddle as it really is, to the armature. When standing vertically upright, the pen has no side-play (to be avoided if uniform signals are to be produced), but the ball-point is still free to press down-

wards on to the moving slip. The required amount of pressure, which is only slight, can then be obtained by first soldering two short pieces of stout wire together in the shape of a letter "T" and dropping the leg down the head of the pen. One end of a thin rubber band is then looped over the "T" and stretched downwards in the manner of a cross-bow until it catches and is held by one of the bolt-heads securing the block to the armature. If the action of the pen is sluggish or markers are being missed, the pressure should be lessened, and when out of use the band should be slipped off and the pen point lifted from the slip to prevent ink action. To commence recording, the cross-bow is stretched, the paper drive is started at the required rate of flow, and keying may then take place.

No attention is required beyond the renewal of spools and the occasional cleaning of the ball-tip with a rag and spot of methylated spirit. The faults to look for on the slip are unequal lengths of dots and dashes, unequal letter- and word-spacing, and disjointed and uncertain letter formation.

# The Paper Drive

For this purpose a variable-speed clockwork motor from an old portable gramophone was boxed-in so that it would stand in any position with its

spindle protruding through a hole in the side. The original brake was a friction-pad pressed against the underside of the now unwanted turntable, so the motor for its new function has to be stopped by making use of another friction-pad originally there to restrict the rise of the speed-regulating governor disc. The action of this pad still regulates the speed, but by bending its arm more with a pair of pliers it will, when more with a pair of pliers it will, when turned to its lowest point of travel, effectively stop the motor by a downward pressure of the pad on the governor disc itself. These modifications should hold good for most Garrard motors.

In order to obtain drive, the slip must be gripped by two pressure rollers, between which it passes, and, as will be seen from the photograph, these can be plastic 5 ampere sockets with a width of cycle inner tubing slipped over each to provide friction. They turn freely in each case if bored through the centre and allowed to revolve on fixed bolts standing out from the sides of metal arms. A tension spring attached to arm "A" keeps the upper pressure roller in close contact with the lower pressure roller, which, by means of another spring attached to arm "B," is in turn likewise kept in close contact with the tip of the motor spindle upon which the turntable originally sat. If

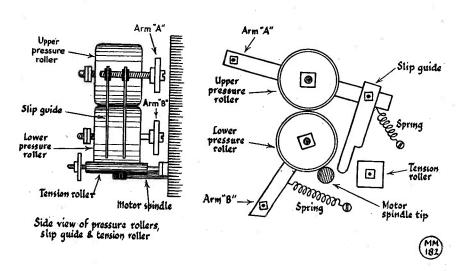


Fig. 4. General arrangement of the paper (slip) drive for the Recorder as described by G2NS.

this tip is wound with a turn or two of insulating tape, it will drive the lower pressure roller by friction at a uniform speed. After the slip from the operating head has passed over the tension roller, two strips of metal hanging down from arm "A" on either side of the slip keep it aimed at the centre of the two revolving pressure rollers and prevent it from riding out. Closer details of construction are shown in Fig. 4. If very much faster speeds are required, the ratio can be altered by feeding the slip between the spindle tip and the lower pressure roller, but precautions should then be taken to prevent frequent riding off.

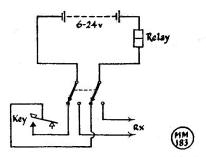


Fig. 5. Change-over switching circuit, for putting the Recorder relay on the key or on the receiver.

MADOUM

# AERIAL CHECKS WITH THE GDO

FINDING RESONANCE
POINTS OF
AERIAL/FEEDER SYSTEMS

By J. N. WALKER (G5JU)

WITH the assistance of a Grid Dip Oscillator (and nothing else) a most interesting study can be made of the characteristics of aerials of all types. In many cases, some quite unexpected figures will be obtained and usually it will be possible to effect minor improvements to aerial systems, both for transmission and reception.

# Long Wire End-On Aerial

A long wire aerial is generally cut to resonate fundamentally within an amateur band—for instance, 135 feet is a popular length for 3.5 mc operation. However, it is not always recognised that the actual resonant frequency is affected by such factors as height above ground, nearness of other objects (metal masts, stay wires, trees, gutter-pipes, etc.) and interaction with other nearby aerial systems—incidentally, these factors affect almost any type of aerial. Again, the total length must include the wire from the aerial lead-in right up to the transmitter or receiver and in many cases the indoor portion is of a length which it will not do to ignore.

The notes below prove the value of a GDO for only one possible practical application at an amateur station, and perhaps the most important—that of finding on what frequency the aerial is resonant under actual operating conditions. For this purpose alone (and there are many others) a calibrated GDO is well worth the time spent in its construction.—Editor.

It is assumed that a GDO of the type described in the April 1951 issue of the Magazine is available, complete with a set of calibration curves. The end of the aerial lead—that is to say, the end which normally connects to the equipment—is allowed to rest on the GDO coil and the resulting small capacitative coupling will usually be found sufficient. It will be known roughly to what frequency the aerial ought to respond and a pronounced reading should be obtained somewhere near this frequency, but quite likely not so near as might have been expected.

The harmonic resonances can then be determined and again it may be found that there is an appreciable discrepancy between the actual frequency and the expected frequency, particularly as the harmonic multiple increases. The GDO indication will be quite positive in all cases, although the amplitude of the meter movement will not be constant.

Where interest is taken in the low frequency bands, it will be useful to find the resonant frequency of a long wire aerial when earthed. To do this, add a few turns of wire (thin insulated PVC flexible is suitable) around the lower part of the GDO coil and connect the ends, one to the aerial lead-in and the other to earth. The resonant frequency will now be about half the figure obtained with the aerial "free."

Where necessary or desirable, adjustments to the physical length of the aerial can follow on the foregoing tests until eventually the resonant point is brought spot-on the selected frequency. It must, however, be borne in mind that the length will only be absolutely correct on one band and a compromise length must be chosen when the aerial is used on a number of bands.

# Aerials Using Untuned Feeders

A number of aerial systems employ feeders of the matched impedance or untuned type—for example, the dipole (folded or simple), the ground plane and the multi-element beam. The impedance of the feeder may be anything between 50 ohms and 600 ohms, but its actual value does not matter for the present purpose.

The incoming feeder should be coupled to the coil on the GDO with a few turns of link winding, as mentioned earlier. One or two turns will be sufficient if the impedance is low (50 to 80 ohms) but more turns will be required—up to six and dependent on frequency—when the feeders are of medium impedance.

As before, the major resonance of the aerial will be immedately and definitely recorded. Explorations should then be made to discover any subsidiary resonances. Some will be found at odd harmonics (e.g. the third and fifth), but there should be little or no response to even harmonics.

One or more resonances may be found for which it is difficult to account. They will not be of importance if well away from any of the transmitting frequencies normally used, but further investigation is desirable should a second resonant frequency be found near the main one. As far as a transmitting amateur is concerned, an aerial of the type being discussed will only be used at its normal fundamental frequency and complications are unlikely to arise. With a receiver, however, subsidiary resonances may occasionally produce peculiar effects—in particular, loss of signal

strength over small bands and perhaps wide variations in noise level.

These subsidiary resonances are due to a mismatch between receiver and feeder—and, of course, such a mismatch is bound to exist at frequencies other than the fundamental. At certain points, the feeder itself will show a resonance independent of the aerial and it is when such a point coincides with a working frequency that action must be taken (by lengthening or shortening the feeder) to avoid it. Again, and usually with unbalanced low impedance co-axial feeder, the combined length of feeder plus one arm of the aerial proper may give rise to a resonance, much of the lines of an end-on aerial earthed at its Or, if balanced feeder is free end. employed and is not earthed, the effect will be the same as a free end-on aerial, the overall resonance then being at a much higher frequency than when earthed.

The GDO will be found of considerable assistance when lining up a beam aerial. Because of the interaction between parasitic elements and the radiator proper, it is advisable to commence by measuring the natural frequency of the radiating element alone. Adding the parasitic elements will almost surely affect the fundamental resonance. The length of the radiator should not be altered but the frequency brought back to the correct dial reading (on the GDO) by adjustment to the length of reflector and director(s). Obviously a good deal of patience is required but it is worth while to spend some time getting things just right.

#### **Tuned Feeders**

The popular Zepp type of aerial uses feeders which are purposely tuned to the frequency in use by the addition of series or parallel capacity. This however does not alter the fact that such feeders have a natural fundamental resonance and further resonances at odd and even harmonics.

The feeders should be terminated in a small coupling coil wound temporarily around the GDO coil and indication will be given on the GDO meter of the aerial resonances, of the feeder resonances and of those resulting from effects where aerial and feeder act as one continuous long wire. The resonances of the aerial proper will be quickly recognised as they will fall in or near amateur bands (presuming the aerial has been designed accordingly).

As before, any odd resonances well removed from a working frequency can be ignored but not if they fall near an amateur band. As a matter of fact, if the fundamental resonance of tuned feeders did happen to be near the working frequency, it would be found most difficult to tune them up properly.

#### The Windom Aerial

A number of resonant frequencies will be discovered in the case of a single wire fed Windom aerial. First, there will be the fundamental of the horizontal top, then the harmonics of the top, also the long wire effect of the feeder plus the short aerial arm, again, the feeder plus the long aerial arm, and the harmonics of the last two systems. When looking for the frequencies applicable to the

horizontal portion, the feeder should be connected to a few turns of link winding on the GDO coil. The others will show up better if the end of the feeder is laid on the coil, to give a small degree of capacitative coupling.

The foregoing does not take into account mutual effects between two or more aerials, resonant lengths of stray wire, mains wiring, telephone wires, clothes line and many other similar complications, but enough has been said to show how interesting it can be to investigate the resonant frequencies of aerial systems and subsequently to take steps, aided by further measurements, to ensure that any particular aerial is working at maximum efficiency. Which, all said and done, is the vital factor in any amateur station.

#### BOOK TO BUY

For over 25 years, the ARRL's Radio Amateur's Handbook has been standard manual of Amateur Radio. It covers theory, design, construction and practice-from the LF bands to the VHF's — for receivers, transmitters, power supplies, modulators. aeriaĺ systems and much else besides. The "ARRL Handbook," as it is generally known, can truly be said to give the whole story in a way that no other publication can, because it is written for amateurs and is therefore practical. The 1951 (28th) Edition runs to 550 pages of well-illustrated text, with a further 57 pages of detailed valve data. There are 27 chapter headings, covering everything from basic theory to the construction of a wide range of amateur receiving and transmitting equipment for all bands, with large sections on aerial design, VHF communication, mobile equipment, measuring apparatus every kind, and much practical information on construction generally. The first printing of 75,000 copies of the 1951 The first ARRL Handbook was sold before it had been run through the presses, but further supplies are now available. The cost is 22s. (post 1s. extra), and it can be ordered in this country through Gage Pollard, Publishers' Agents, Victoria Street, London, S.W.1, who can also accept orders from any other country and in any currency for which an official exchange rate against sterling is quoted.

#### GEAR FOR GB3FB

**-**VW(000)WV-

Equipment for station GB3FB, to accompany the Festival of Britain Land Travel Exhibition, is being supplied by the following firms: Labgear, All-Power Transformers, Panda Radio, Telegraph Construction & Maintenance Co., Ltd., Teleradio, Q-Max, Stratton & Co., Automatic Coil Winder and Electrical Equipment Co. Ltd., Metropolitan-Vickers Electrical Co. Ltd., Advance Components, W. T. Henley's Telegraph Works, E. K. Cole, Multicore Solders, Walter's Electrical Manufacturing Co., Webb's Radio, Smith's English Clocks, Reslosound, Richard Allan Radio, Whiteley Electrical Radio Co. Ltd., R. Martin & Co. Ltd., and Leabank Chairs Ltd. The first appearance of GB3FB will be at Manchester during the period May 4-26, with G6OM in charge.

# CARDS IN THE BOX.

Operators listed below are asked to forward, to BCM/QSL, London, W.C.1, a large S.A.E. with name and callsign, for the delivery of QSL cards held for them in our Bureau. Publication of the callsign/address can also be given in "New QTH's," and in the Radio Amateur Call Book, if this is desired.

G2AJL, 2BMP, 2CJK, 2CZS, 2DOZ, 3APG, 3CHQ, 3DYR, 3ETZ, 3EVO, 3EYU, 3FCB, 3FUA, 3GBI, 3GFT, 3HCT, 3HDA, 3HDM, 3HFL, 3HHV, 3HRG, 3QH, 4PV, 4VF, 5YI, 5ZO, 8PT, GI3FWF, GWZDNJ.

# VR65 for Audio Use

DESIGN DATA

By P. SHORT, M.Sc., A.M.I.E.E. (G3CWX)

A TTENTION has recently been drawn (Short Wave Magazine, August 1950) to the use of the VR65 as a receiver audio output pentode. Design data are given below for pentode and for triode connection. They cover the use of any valve obtained under the titles of:

CV118/CV200/CV1065/VR65/ARP36 POVT200/SP6L (6.3 V, 0.63 A heater)

and:

CV1600 / CV1700 / ARP19 / POVT150 POVT150A/SP41 (4 V, 0.95 A heater)

The pin connections are identical in all these cases. The figures for 8000 and 5000 ohm loads may reassure those who wish to couple this valve (which is very cheap on the surplus market) to existing loudspeakers with built-in output transformers. The valve is then best used triode-connected, the half watt thus obtained being quite enough for the average loudspeaker.

# Pentode, Class-A

Anode Volts
Screen Volts
Bias Resistor
Anode Current
Screen Current
Optimum Load
20,000 ohms

Load Resistance, ohms	•••	20,000	20,000	8000
Input Volts RMS		1.4	1	
Output power, watts		1.0	0.5	0.5
2nd harmonic, %		7.5	5.5	12.0
3rd harmonic, %		9.5	3.0	3.5

#### Triode, Class—A (Anode, Screen and Suppressor strapped)

Anode Volts
Bias Resistor
Anode Current
Optimum Load

250
150 ohms
15 mA
25,000 ohms

Load Resistance, ohms		05.000	0000	=000
	***	25,000	8000	5000
Input volts, RMS		1.5		
Output power, watts		0.5	0.5	0.5
2nd harmonic, %		2.0	1.5	4.5
3rd harmonic, %		2.5	4.5	5.5

These figures are average values obtained from a number of valves of various origins. The writer is indebted to Professor J. C. Prescott for facilities provided in the Electrical Engineering Department of Kings College, University of Durham, for these measurements.

# THE CORRECT OTH

We are still finding that some of our correspondence is being "returned to sender" because our name does not appear on the envelope. The reason is that 53 is a large office building accommodating some sixty firms, several of them publishers, and unless the name SHORT WAVE MAGAZINE (and not "S.W.M.") or "S.W. Mag," or "Ed. S.W.M.") appears on the envelope in full, delay or mis-delivery is almost certain. We know just what happens, because incompletely addressed letters intended for other firms in the same building are frequently delivered to us!



# A GERMAN MERGER

With the formation of the Deutscher Amateur Radio Club (DARC), the two publications previously covering amateur interests—QRV and CQ—have been merged under the title Das DL QTC, as the official DARC publication. This is a rational arrangement which has overcome a number of serious difficulties, and the split in the DL (national) ranks during the immediate post-war period has been mended. Das DL QTC is a worthy little monthly and is devoted entirely to DL interests.

# XTAL XCHANGE

This space is available on a free-of-charge basis for readers who may wish to exchange crystals; buy-or-sell notices cannot be accépted for insertion here. Offers should be set out in the form shown below, on a separate slip headed "Xtal Xchange—Free Insertion," and all negotiations between interested parties conducted direct,

G3EAR, 59 Maple Road, Horfield, Bristol, 7. Has Standard Radio 7000 kc crystal, \(\frac{3}{2}\)-in. mounting. Wants any frequency 3530-3503 kc.

G3GOT, 75 Shaftesbury Road, Romford, Essex.

Has 1000 kc. bar, ex-W.1191, \(\frac{3}{4}\)-in. pin spacing. Wants 100 kc bar, any mounting. **G3HDJ**, 75 **Pittville Avenue**, **Mossley Hill**,

Liverpool, 18.

Has QCC 1795 and 7078 ke crystals, with certificate. Wants any frequency 7000-7025 ke.

G8UA, 406 Higher Brunshaw, Burnley, Lancs.

Has 1000, 7500 and 8000 kc crystals, all 4-in. spacing. Wants frequencies 7000-7060 kc, with or without holder.



By L. H. THOMAS, M.B.E. (G6QB)

NOTHER very awkward month for A the DX fraternity, mostly with conditions just about as low in the noise as they could possibly be. There are those who protest that they must have been pretty good, because they worked this, that and the other; but don't you believe it-they've been shocking!

It is a striking fact that some of us in the 1951 Marathon Table have already worked 100 countries this year, but that has largely been a question of trying really hard and deeming nothing too weak to copy. If this had been 1946 or 1947, with the level of activity that there is at present, 100 countries in days would easily have been possible. The only reason why we didn't go ahead very fast in those years was the lack of stations in certain areas.

From what the sun-spot prognosticators tell us, it seems possible that this summer will see the real trough of the cycle and that next winter will at least be no worse than the past one—and might even be better. We have a dreadful feeling, though, that a sudden spell of really good conditions now would produce QRM the like of which we have never heard before. European activity is at its highest level in history; and the operating is just about at its lowest standard ever.

## The Three Grades

This reminds us that an Old Timer who was recently compelled to spend five weeks in bed told us that he did a tremendous amount of listening during that time, with a bedside receiver. He heard lots of things that he would have missed had his Tx been available, and, as a result, he has categorised amateurs into three grades: Types, Bods and Clots. The latter class replaces the "Lid" of olden days and is more insidious.

# Calls Heard, Worked & QSL'd

The Lid was usually just a poor operator, who couldn't send, or couldn't copy, or had a bad note. The Clot of modern times is a greater menace, because he may even be a good operator when he uses his head; most of the time he doesn't bother to observe that formality. So, with his beautiful T9x note and wonderful fist, he calls CQ DX on top of the only bit of DX on the band; or he calls a station while the said station is actually replying to someone else on the same frequency; or he butts into two-way phone contacts with facetious remarks; in fact, there's nothing he might not do, just because he's a Clot.

Save them up as you come across them, and we'll have a Clots' Corner each month; not for the Hot-Underthe-Collar fraternity, but so that we can get a good laugh out of them as an antidote to what they do to us when we're on the air.

# How to Waste Watts

This "CQ DX" menace seems to get more serious every day. We recently took a series of very rough and very rapid checks on the 14 mc band (CW section) with the following specimen results: Tuning from 14000 to 14120 in five minutes, we heard 72 stations; 20 appeared to be in QSO; 18 were calling other stations; and 34 were calling CQ DX. The total number of DX stations heard among these 72 appeared to be 8—including W's. This was at 1930.

Second check, at 0830 next morning, revealed the following: 36 stations heard; 12 in QSO; 6 calling others; 18 calling CQ DX. DX stations heard, only 3—all ZL's.

From these two rough checks it seems that no less than 50 per cent. of the signals you hear on the band are



This photograph is of particular interest because it shows all the CT3's (Madeira) together for the first time, with G2ML (beret) fourth from right. The CT3's are, left to right: CT3AC, CT3AE, CT3AV, CT3AA, (G2ML), CT3AN, CT3AK and CT3AD. G2ML (Macclesfield) is himself one of the Old Timers having started with his first receiver 'way back in 1911.

calling CQ DX, all at once! If there's practically no DX there to come back to them, this represents not only a complete waste of time and watts, but ensures that they will miss any possible QSO with a DX station that might pop

up and call CQ himself.

How long can you listen round what seems a dull band without itching to pull that switch and pound the key? We're all in favour of the odd CQ once every fifteen minutes or so, if nothing else shows up, but some of these Clots do it all the time. As a definite example, here's a true story. We worked a nice bit of DX on 7 mc the other evening; while he was calling CQ there was a G on top of him, calling CO DX. When he came back to us, the G was doing it again; when we signed off, the G was still doing it. The DX station heard him all right, because he complained of his QRM on our frequency. But the chances are that the G never heard the DX station at all. Why call CQ DX if you can't hear 'em, anyway?

#### The 14 mc Band

There is still plenty of rare material on this band for those who like wasting time! Just after the last issue went to press, FR7ZA (Reunion Island) turned up. Some of the ZS's were the first to work him, and then the F8's got busy with a kind of "closed shop" technique, so we haven't heard of a G who has worked him, as yet. (Stop Press: We got him this very evening!)

By the time you read this there should have been more trouble in the shape of FG7XA and FG7XB—none other than CM9AA and his XYL on a holiday in Guadeloupe. Rather too near the USA for comfort.

A number of CE7's with the "Z" call-sign denoting Antarctica have also appeared—CE7ZA and 7ZB on CW, with 7ZM, 7ZN and 7ZO on phone.

G3ATU (Roker) still maintains his

handsome lead in the Marathon table, although he says he has not been very active. He contributes a couple of funnies in the shape of "6K6AA" and "3P6MN." Honestly, some of these calls must just be the product of a mad typist.

G5FA (London, N.11) bagged FP8AW for a new one, plus VT1, VS6, KV4, KR6 and a lot of the usual DX. He, too, heard two good pirates calling themselves M1B and VQ1AU. GM3EST (Motherwell) has been mostly on phone, on which he waylaid YV, YS, CM, VS1, VU and other nice pieces. His only two appearances on CW brought him two new countries—JA4AI and SUIGM. G3DCU (London, N.W.11), after

holding his G call for three years, is off to become a VK—and we all wish him bon voyage.

G3HDA (Kidderminster) has put his score up to 34Z and 103C, which undoubtedly puts him ahead in the "G3H..." class! Recent new ones have been FY8AC, KG6GA, CR5AD and 5AF, YS1O, XZ2EM, VK9QK, VP7NM, VT1AF, FP8AW, VR1C and ET3Q. Yes—25 watts . . Why use more?

G8IP (Hampton) queries the station

# FOUR BAND MARATHON (STARTING JANUARY 1, 1951)

Station	Total Points	3.5 mc	7 mc	14 mc	28 mc	Countries
G3ATU	200	20	78	99	3	123
G6QB	185	17	55	100	13	113
G5BZ	175	21	44	107	2	117
G5FA	167	15	68	79	5	98
G5JU	147	24	45	69	9	82
G6QX	138	32	57	47	2	77
G3FXB	135	14	55	65	1	90
G3ABG	132	20	63	44	5	78
G8IP	112	12	48	44	8	72
G2AJ	101	13	34	38	16	57
G2BW	96	14	28	51	3	63
G6TC	89	12	32	43	2	56
GM2DBX	87	1	8	36	42	68
G8KU	85	13	26	44	3	59
G3EDA	79	12	32	34	1	51
W2WC	74	16	25	. 28	5	43
G3GUM	68	14	19	34	1	46
G2YS	40	9	21	4	6	27
G6AT	39	7	20	10	2	27
G3COI	35	10	5	19	1	28
GĴIAR	18	4	10	3	1	18

(Note that new entries to this table must not include QSO's dating back more than two months from the time of entry. Regular reporters should send in their score month by month—three months' failure to do so will be taken to indicate loss of interest and the score will be deleted). signing FP8BX—chiefly because he heard him without the usual "rat race" going on. He's perfectly genuine and used to work sporadically as FP8PX a long time ago. Lots of G's have now worked him, both on 14 and 7 mc.


G2HKU (Sheerness) complains about a number of G's who have been working (or trying to work) a rare DX phone operating on 14010 kc. He has heard FR7ZA and FQ8AE in the mornings, round about 0630. 'HKU has just received his DXCC Certificate, and the ARRL have told him that he is among the first five for QRP DXCC, although his Certificate is No. 1216. He wonders whether he is the lowest-powered G to claim it—input being round about 21 watts from batteries and vibrator. Nice piece of work, 'HKU, in any case.

G2BW (Walton-on-Thames) has collected a few new ones on the band, including EK, EQ, CT2, FP8 and GD! He hopes by next month to have the Tx on full power, to have mastered an electronic key, and to be the possessor of a Ground Plane that works.

Those who are still short of confirmations from these parts may be consoled to know that G2DHV has recently had cards from MD4GC, ZK1BC and ZS3K. (Personally, we're held up on the All Africa Award for a ZS3 card, although we've worked four of them!)

G3GUM (Formby) notches up a few more, such as DU6IV, I5ZU, PJ5HM, PZ1AL, VP9AAA, FP8BX and AP2Z. In addition, he heard a lot of nice ones, including AC4NC, who may well be genuine. This chap called "CQ W," and all Europe seemed to hold off except an SP, who called him and offered to "QSP to W." This, though a new one on 'GUM, is an old trick which we have used ourselves before now, though seldom with any success. In the case of this SP, it worked. 'GUM, by the way, is up to 122 countries with his 18-20 watts, and wonders how long it would have taken with 150 watts and a good piece of the sunspot cycle.

GM2DBX (Methilhill) says it is a Bad Thing to become known as a DX-hound, to such an extent that everyone assumes you're always looking for DX and nothing else. You lose some pleasant QSO'S that way. He also dilates on the vexed question of when to call someone who is presumably signing off with another station. This all boils down, of course, to the one question: Does your VA really mean VA? Surely



The station of EA3GI, Barcelona, who runs a pair of 807's in the PA, with an SX-42 on the receiving side.

the first station to send what he considers his "final" should not send  $\overline{VA}$ , but K? Then, if the other station takes the hint and seals it off, he can sign  $\overline{VA}$  and the first station can just send the quickest of OK's and then  $\overline{VA}$  himself. (But you can't make rules in this game—first, because very few people learn of them; and secondly, very few of them would stick to them. So we go ahead without any procedure, and muddle through somehow).

G3FXB (Hove) seems to have been making hay since going on full power, and weighs in with CO5PN, CX6AD, JA7WH, KR6DT, UAØAA, VP4LZ, YV1AI and many lesser lights. He heard a station signing "C3JK" during the month, but every time he called him another station came on saying "C3JK is phoney." 'FXB wonders why certain stations always have outstanding signals—his present example is LU2FN, always S9 when the other LU's are S6. We have often wondered ourselves, but assume that it's more due to the aerial system than anything else.

# Forty-Metre News

This overcrowded band has continued to give us surprises, among which has been the way the signals from VQ3CF hold steady from as early as 1830 until

after midnight. If more African stations were active on the band it would be mighty interesting.

G3HDA has done well on this band too, with VQ3, VS7, ZC4, EK, MP4, ZD4, W's, ZS's and the like. G5FA, as devoted as ever to Forty, has collected VQ3CF, TF5TP, KP4NC, VS7DB, VO1W, ZB2A and a few other choice ones. He heard ZD4BC but had no luck with him. G3FXB doesn't enjoy the European QRM that the summer is bringing, but whipped up CO8AI, FM7WF, FP8BX, HP1BR, KG4AO, ST2TC, T12TG, VQ3CF and others. (We note that VQ3CF was worked at 0300, which extends his hours even further!) 'FXB thinks the band shows a peak between 0100 and 0200, after which QRK falls off.

G3DHE (Leicester) worked CO8FH at 2325 and gave him RST 589. He was so strong, in fact, that 'DHE appears to have doubted the whole thing, but we would say he was all right.

The VP8's seem to have melted away for the time being, and we heard a nice signal from HH3L the other night, but couldn't raise him; and that just about represents the 7 mc news this time. That band is worth watching, but you have to lose sleep to do it justice!

# **Eighty Metres**

Good news from GW8WJ (Prestatyn), who has done it at last, "it" being a contact with ZL, on 3.5 mc, with 8 watts input. 'WJ has been trying for this for a long time, and is naturally pleased. It's the first GW/ZL contact on the band—with 8 watts input. Since the war, with the same power, GW8WJ has worked VK5, W 1, 2, 3, 4, 8 and 9, VE 1 and 3, OX, ZB1, FA8 and so on. There's nothing magic about his aerial, which is an 84-ft. 'EDP, 20 ft. high. A nice piece of QRP-work.

G2BTO (Bolton) wields 5 watts on the band, although he doesn't chase DX overmuch. But he says the month of March yielded 37 phone QSO's (all 100 per cent.) with G, GM and GW stations, and his low power astonished many of the 150-watters. He finds the way to keep a clear channel is to work a QRO station and let him do most of the talking!

# Top Band Topics

Full news of the Trans-Atlantics appears elsewhere in this issue; there are, however, a few interesting snippets about the band. Apparently a recent Russian contest sent a whole crowd of them on to the Top Band, and SWL G. C. Allen logged UA1KMC, 3AW, 3CR, 4FC, UB5BO, 5BY, 5BP, 5KAA, 5KAE and 5KAO. He stayed up late, hoping that some UD6 or UG6 might break through, but the band folded up. There was, however, an OK station calling UG6KAA—so anything might happen out that way.

G2BTO tells us that GM3CCK is in Kirkwall, Orkney, and therefore a nice prize for the county-collectors. As soon as the GM's QTH was discovered, the band apparently came to life! Thanks also to GM3DZB for "sponsoring"

We can probably assume that Top-Band DX will by now have disappeared for the season—but look out for it next winter. This band has had a lot of publicity this year, and if we find some VP6, VP7, CT2, CR4, TF and other stations up there next winter we shall be pleased but not surprised.

# General Patter

G2PL (Wallington) reports a peculiar happening; G5UX, only ten miles away, worked VT1AB and 1AF when they weren't even an S1 signal with G2PL, but later he heard them and 'UX lost them. Unusual for 14 mc.

G3FXB had an experience that underlines the importance of getting conditions just right for a contact, when FP8BX came back to his CQ on 7 mc, with the band loaded with W's. No queues, no spivs, no trouble.... Obviously the skip was just about right and the W's weren't hearing the FP8.

GM3EST would like to find a Wireless Company supplying operators for DX islands. He means it—he really would like to go DX and become VR6EST or perhaps ZD7EST! Any offers of help will be appreciated.

Just about the only mention of 28 mc this month comes from G5JU, who heard VT1AF calling CQ, on CW, well up in the phone portion of the band, with few taking any notice of him.

G6QX (Hornchurch) seems to have doubts about HE9LAA, but we had a very long chat with him and he appears to be all right. 'QX worked a UA9 in Zone 18 on 7 mc (new Zone for him) and has had cards returned from VP2AA and OX1FU, both of whom can now be taken as phoney. He reminds

# ZONES WORKED LISTING POST WAR

Station	Z	C	Station	Z	C
Phone	and C	w	Phone	and (	CW
G6ZO	WAZ	227	G3ABG	37	1 133
G6RH	WAZ	224	G6OX	37	131
G6OB	WAZ	216			
Ğ5YV	WAZ	205	G2FYT	36	133
G3ATU	WAZ	204	G2YS	36	130
G2FSR	WAZ	196	G3CIZ	36	127
G4CP	WAZ	195			
G3DO	WAZ	191	G3GUM	35	111
G8IG	WAZ	188	G6TC	35	110
G2VD	WAZ	171	G2DHV	35	106
G3BI	WAZ	162			
G3TK	WAZ	157	G3FGT	34	129
G3AAM	WAZ	154	GM3CVZ	34	107
G210	WAZ	152	G3HDA	34	103
G3YF	WAZ	152	G6AT	34	100
G8IP	WAZ	143			
G3AZ	WAZ	133	G3FXB	31	122
G5BJ	WAZ	126			
G5VU	WAZ	124	G2BBI	30	101
COAT	40	197	Phon	e onl	V
G2AJ	40	183	G2AJ	38	1 156
G2WW	40	150	GZAJ	20	130
G3FNJ	40	136	G3DO	37	154
G6BB	40	134	G6WX	37	135
G3BNE G5MR	40	130	GOWA	3/	135
COMIK	40	130	G8OX	36	139
G3DCU	39	163	G3COJ	36	134
G5FA	39	157	G2WW	36	134
G8KU	39	156	52W W	30	134
G3BDO	39	140	G2VJ	34	116
V	"				1
G3COJ	38	157	GM2DBX	33	98
G2BJY	38	152			1
GM3EST	38	133	G2BBI	30	98

us that there are whispers about Saarland being recognised as a country, so keep those 9S's in your pocket until the

word comes through.

Several readers reply, for the benefit of G3GWO, that the QTH of UN1AE is Oupa. G3ABG (Cannock) adds that he has a secret method of extracting Russian QSL's, as a result of which he has them back from 17 of the 18 districts. Later, he talks about learning the Russian alphabet, so perhaps the secret is out?

#### Overseas News

W2QHH (Hamilton, N.Y.) thinks the Magazine DX Award should be "duck soup" for anyone over here, but not easy for him because of the 15 countries needed on the Top Band. He is flat out for his DXCC on 80 metres only, and has amassed 86 of them so far. And he tells us that ZA2AA (who sent out QSL's) has now been proved to be in the same category as the notorious CZ2AC—a Swiss pirate. This gen. comes from the Swiss PTT. Strike him off, chaps!


VS9AA, who is ex-VU7JU and G3JU,

tells us that the only active stations in Aden are VE9AA, 9AF and 9AH, though VS9AO is licensed and will be on about June; VS9AH leaves in May, too. By the way, we gather that ex-MT2E is now VQ9E, which will cause some eyebrows to twitch—but he is genuine.

ST2TC (Wadi Halfa) made the first ST/W and ST/VE contacts on 7 mc when he worked W4CEN and VE3XY early in March. Since then he has worked a lot more, and VK's as well. He finds 14 mc a dead loss after 2100 GMT.

VS1DB (Singapore) says the radio society out there is going great guns, and sends us a lot of interesting details. In roughly four months' operating, 'DB has worked 91 countries in 35 Zones. Static on 80 and QRM on 40 makes those bands hardly worth while, so even the local net operates on 20. Recent good ones on 14 mc for him have been FY7YC, KC6WD, UM8KAA, HS1CU and 1VR, TI2TG, PK5AA and VT1AF.

A note from Egypt makes it clear that the various SU's are "pirates," but not phoneys. The position there is some-



GM3AEL, Alves, Morayshire, remarks that he is the "local copper" in that part of the world. He has an 1155A receiver, a TU5B modified to give drive output on Forty, and an 1154. The aerial is a N/S 66-foot Zepp and operation is on CW only for the time being.

what peculiar and conducive to "non-legal" operation in certain quarters. It is inadvisable to say more, except to appeal to people working the SU's not to do silly things in the way of QSL cards. Writing from Ismailia, ex-G3DYY also asks for discretion in the

matter of the SU's.

G2AVP has, to his joy, landed in Kenya; he has been heard operating VQ4ERR, and will be on himself as VQ4CM before long—on 7 mc with a ground-plane, of course. KP4HU, who has given countless people their first VP4 or 7 and 3.5 mc is going home to KP4 on 7 and 3.5 mc, is going home to W4-land, whence he will be operating, at first, as KP4HU/W4. By the time you read this he will be on the banks of the Mississippi.

G2MI forwards a Late Flash: cable from Zomba, Nyasaland, caple from Zomba, Nyasaland, stating that ZD6NJC will be on the air from May 15 to 17 in connection with the Nyasaland Jubilee Celebrations. Working all bands—100 per cent. QSL with special Celebration cards.

That's all for this time; next month's deadline is first post on May 16. Overseas readers please note the closing date for July issue: June 13. All your reports and results to "DX Commentary," Short Wave Magazine, 53 Victoria Street, London, S.W.1. Until next time, cheerio, 73 and BCNU.

#### **--**VVV000VVV--

## Invisible Sky-Wire

ANOTHER LOCAL PROBLEM SOLVED

By J. D. HEYS (G3BDQ)

THE writer is unfortunate enough to I live in a densely built-up area; the view from the window of the first-floor shack consists of roofs, chimney stacks, water tanks, wire clothes lines, and BCL aerials! When first arriving at this QTH (which is also only 50 feet a.s.l.) eighteen months ago, one had doubts of ever getting signals out at all. However, many experiments with all types of 33-foot aerials 20 feet up at the "high" end and but 12 feet at the low end culminated in the adoption of centre-feed, using 17 feet of tuned 600-ohm open-wire line. This has worked wonopen-wire line. This has worked won-ders on 14 mc, despite the screening and its southward slope; the only noticeable dead spots are VE7 and 8, and KL7. On 7 mc the whole thing is loaded up as a half-wave, although, of coursce, only the top is an effective radiator. This makes DX on 7 mc difficult, and W, VE and KP4 QSO's are hard work! The decision to enter DX contests seemed to make 3.5 and 7 mc operation a "must," and a long-wire had to be fitted in somewhere, somehow.

#### Getting Outside

inaccessibility complete helpful-looking chimney pots at the rear

of the house turned attention to the front, or street side. Running a wire from the front of the house would mean having either about 27 feet of radiator indoors or else building a remote tuning unit linked to the transmitter with a low-impedance line. The latter course was abandoned; the idea of running through to the next room when tuning up or changing bands evoked no enthusiasm in the occupants of the other room!

A "W3EDP" type of aerial was finally selected, multi-band operation being the deciding factor. Thought of 57 feet of flat top in the clear 30 degrees North of West was a spur, and some 18 SWG wire was soon up indoors for the 17-foot counterpoise and the 27-foot lead to the proposed outdoor section.

Alas! a final snag was encountered. The jungle telegraph had it that the local Council strongly objected to "obstructions" either on or over their highways, although the road in question happens to be a dead end.

#### The Solution

It seemed as though G3BDO's debut in competitive DX would have to wait still longer. Then, when all seemed lost, another local operator mentioned the possibility of an invisible aerial, as described in QST some time back. A search was rewarded by details of a very 132-foot long-wire which had worked well on Eighty at 20 watts input.

Deciding it was worth the trial, a 57-foot length of 30 SWG enamelled

wire (taken from an old transformer) was craftily slung in place during the doldrums of one Sunday morning. Normal insulators were out of the question, and those used were made up from 4-inch lengths of 4 mm. polystyrene wire sleeving. A hot iron sealed the ends and helped towards weather-proofing, and three of these "insulators" were put at either end of the wire. A word of warning—beware kinks, and do not pull hard when tying up at the ends.

At a height of 20 feet, the aerial was almost invisible from the ground; a timid application of 50 watts on 7 mc brought back a G station immediately, who gave 589. This was an S-point better than the average report with the 33-foot top on 7 mc, and further European contacts confirmed this. Later in the day, defying all the rules on the current-carrying capabilities of the 30 g.

wire, QRO to 150 watts was tried—rather expecting to lose 57 feet of radiator! For some reason, this was not the case; and after dusk, with a book on the key, no red glow could be observed in the sky!

#### Results

Extensive tests with this aerial have shown it to hold its own with more normal radiators on 3.5 and 7 mc, and operated on Ten as an end-fed five-half-wavelength long-wire (leaving off the counterpoise) good reports were forth-coming from North America, VK and East Africa. On 14 mc, however, the old 33-footer seems best, although the W3EDP raises stations in what used to be the dead spots.

The weight of the 57 feet of 30 SWG wire is under half an ounce, and it easily supports its own weight.

## 

## **GIBF** Here

#### MORE AUTHENTIC GEN

Persistent demand by 1000's readers (well—Susie, Popoff and old pal MO1FFI) compels Editor open pages again to well known authority OMØTO this of course is me G1BF. Have said am prepared give benefit my advice provided beginners watch this space for reliable technical dope without prejudice and results always guaranteed.

But pse don't waste my time asking what ant I use for working super DX. Beginners should know by now it's not ant but watts you need to raise DX specialities such as QP, SR, JF, LQ, to mention only few. Even stuff like this chicken feed if my principles thoroughly grasped.

Have now completed rebuild OMØTO-EH5HE-SI5SI/MM (all these of course are me GIBF) with principle Watts for DX as theme new station. Hence am running three 813's in final, two in parallel and one as triggered-bashing-amplifier; TBA stage is urged by T20 in SEO and whole Tx designed to keep all tuned circuits on same band, as have eliminated fiddle-faddle with doublers, neuting and bias; all valves run free for max RF output, as indicated by loop-lamp held near tank coil.

Key in common cathode of course and

efficiency whole set-up proved by ½-inch arc drawn across contacts any time I like. Note is maybe slightly rusty but all beginners now know that is FB for

real DX using exotic calls.

When I give handle (Mynddisllwyn, to test whether they can read Morse) and describe rig other operators very envious my 813's and often ask Do they run warm, Joe OM? Answer is Fairly, but explain of course no need to worry till you can see grids through anode. Beginners should specially note this point in management 813's, ignored by all other technical writers. Locals naturally very jealous my rig and results and make remarks like Your Tx FB for jamming Russian BC, and Why not try 21 mc band. Laugh it all off with some crack like QRX on my freq when

DX is breaking through.

Next month: How to Modulate the TBA Stage.

(Not if we can help it.—Editor)



#### MORE SSB STATIONS ON

In a recent "Radio Amateur Programme" in a Voice of America broadcast, it was mentioned that there are now known to be 75 stations in the States and Canada operating on SSB. European activity is also increasing steadily, and an interesting QSO was that between W2ALG and CN8EJ, both using SSB, on the 14 mc band.

## GDO for VHF

GRID DIP OSCILLATOR FOR THE 30-160 MC RANGE

By J. N. WALKER (G5JU)

THE April 1991 issue of since.

Magazine contained a description of frequency THE April 1951 issue of Short Wave a grid dip oscillator having a frequency range of 32 mc to 820 kc, obtained with five plug-in coils. It was pointed out that the design lent itself to the construction of a similar instrument covering very high frequencies, and the present article deals with this VHF version. Four plug-in coils, of a simple type and wound to the specification given later, permit a frequency coverage of 31 mc to 164 mc, making the instrument invaluable for experimental work of many kinds. The 145 mc amateur band is included and the harmonic frequencies (48 and 72 mc) encountered in a 145 mc transmitter. Also, the frequencies employed by the BBC station at Wrotham (Kent) are covered, not to mention the whole of the television band.

#### Circuit

The particular feature of the HF instrument, considerably increasing its sensitivity as a GDO, was the inclusion of the DC amplifier, and this principle is, of course, retained. The circuit of the VHF Grid Dip Oscillator is shown in Fig. 1, and it will be seen to resemble closely the circuit of its predecessor. The only real difference lies in the oscillator section, which uses a Colpitts circuit and incorporates a split-stator tuning condenser.

#### Construction

The photographs illustrate the construction clearly, and little more information is required. Again a diecast metal box holds all components (except the plug-in coil), and the same type of valve—a miniature double-triode—is employed. As (in the writer's case) this instrument will not be used so frequently as the HF version, it was decided not to fit a meter in the box but to provide instead a jack to allow easy connection of an external meter when required. In many cases, of course, the VHF version will be of

This article will be of particular interest to all VHF experimenters, as it describes a practicable GDO for the upper frequency ranges. If built exactly as specified, the calibration given should be approximately correct, and can be adjusted for more accurate readings by reference to the known points around 40, 60, 90 and 145 mc.—Editor.

greater importance than the HF instrument, and then it will be desirable to fit a flush-type meter, 2-in. diameter, with a full-scale deflection of either 500 microamperes or 1 milliampere—the values given for the resistors will suit either. Fitting a meter also eliminates an additional loose lead. A slight rearrangement of some parts may be necessary when the meter is included but there is a fair amount of space available.

The wiring of the oscillator circuit should be followed closely—it is important to keep all leads very short, as otherwise the frequency range will be affected to a considerable degree. Fig. 2 indicates the connections to be made to the valveholder before it is bolted in position. The wires from the A1 anode tag and from C2 (connected to the G1 grid tag) are aligned so that they point directly towards the tuning condenser to which they are soldered.

Coils

The variation in capacity across the tuned circuit is only  $11~\mu\mu F$ , and, as every quarter of an inch makes a difference, the actual frequency coverage is dependent on the distance up the former the turns are placed, on the number of turns, and on the spacing between them. A wider range, using fewer coils, could be achieved by replacing the tuning condenser with a butterfly condenser (Eddystone 584), but then the effective scale would be reduced to fifty dial divisions.


Each coil is wound with 18 SWG enamelled wire on two-pin formers \(\frac{1}{8}\)-in. diameter. Details are as follows:—

Coil No. 1. 10½ turns close wound, lowest hole ½in., second hole lin. from base of former.

Coil No. 2. 6½ turns close wound, lowest hole in., second hole in. from base of former.

Coil No. 3. 3\frac{1}{2} turns spaced one diameter, lowest hole \frac{1}{2}\tin., second hole \frac{1}{2}\tin. from base of former.

Coil No. 4. 1½ turns spaced one diameter. One hole ¼in. from top, other hole ¾in. from top of former.



General view of the completed GDO for the VHF range, with coils used in the foreground; they plug in externally.

include is desired to the 28 mc amateur band, a coil

### VHF Grid Dip Oscillator

#### LIST OF COMPONENTS

1	Diecast Metal Box		No.	650	Eddystone
1	Microdenser (C1) 25 $\times$ 25 $\mu\mu$ F		No.	583	Eddystone
1	Coil Base (2 pin)				Eddystone
4	Coil Formers (2 pin)				Eddystone
1	Direct Drive Dial	Cat.	No.	595	Eddystone
1	Knob	Cat.	No.	785	Eddystone
1	Valve type ECC91				Mullard
1	Valveholder type XM7/U				McMurdo
1	Jack type P72				Igranic
1	Switch SP on/off				
1	Potentiometer 50,000 ohm	ıs (R	7)		
1	5 way Tag Strip				
1	3 way Tag Strip				
Fi	xed Condensers				

C2-50 μμF Silvered Mica C3, C4-100 μμF Ceramic Tubular

#### Resistors

R1	4,700 ohms	watt
R1	10,000 ohms	watt w
R3	100,000 ohms	watt 🖟
R4, R5	, R6 47,000 ohms	watt watt
R8	27,000 ohms	att watt

having  $12\frac{1}{2}$  turns is necessary. a matter of interest, it might be remarked here that a coil with only half a turn, near the centre of the former, oscillated quite readily, the

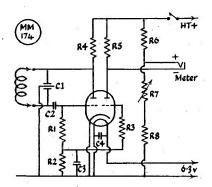


Fig. 1. Circuit diagram of the VHP grid dip oscillator designed by G5JU for the 30-160 mc range of frequencies.

## VHF Grid Dip Oscillator TABLE OF AVERAGE DIAL READINGS

	Frequency in megacycles					
Dial Reading	1½ Turns	3½ Turns	6½ Turns	10½ Turns		
0	110	70	44.5	31		
10	112	72	46	32		
20	114	74	47.5	• 33.4		
30	118	77	49	35.2		
40	123	81	51	37.1		
50	130	85	53	37.8		
60	137	89	55.5	40.8		
70	144	94	58	42.6		
80	151 ·	100	60	44.2		
90	158	105	62	45.7		
100	164	111	64	47		

The calibrations obtained with the VHF GDO as described and illustrated in the accompanying text. It is unlikely that individual instruments will give the same readings, but the calibration can be adjusted by checking against known frequencies in the range of each coil.

lower frequency limit being in the region of 160 mc; no measurement was made of the upper limit, which probably approached the 200 mc mark. As frequencies in this range are of no immediate interest to amateurs, the coil was not retained.

#### Power Supplies

The requirements are 6.3 volts 0.45 amps LT and 150 volts 4 or 5 mA HT. As mentioned in the previous article, a small power unit built to match is desirable, but a suitable mains transformer is difficult to come by. The power supplies are therefore fed in via a three-core cable from any convenient source. It is of benefit if the HT voltage is stabilised at 150 volts and, in any case, it should not exceed 200 volts.

#### Calibration

The dial is fixed to read zero when the capacity of the condenser is at maximum, so that the dial reading increases directly with frequency.

It is appreciated that, in the majority of cases, calibration will present something of a problem. If an S27 or similar wide coverage VHF receiver is available, the signal emitted by the

GDO can be picked up and direct readings taken on each range. Failing this, an absorption wavemeter will enable indications of resonance to be obtained at various frequencies.

Where no means at all exists of securing accurate calibrations, the constructor will have to rely on the figures given in the panel, at the same time taking particular care to duplicate as exactly as possible the construction of the instrument itself and of the coils. It is fortunate that, for most purposes and except in rare instances, accurate calibrations throughout the range will not be necessary. With the aid of equipment already in the possession of the constructor (or his friends) it will not be difficult to secure a number of spot frequencies. For instance, any kind of receiver which tunes to 32 mc will enable a check to be made of the lower limit to which the GDO tunes, and similarly any 145 mc converter (or complete receiver), provided it is known to be in good working order and on the right frequency, will fix points within the 2-metre band and also give further checks at the frequency of the oscillator local to the converter. Then, in many parts of the country, transmissions from Alexandra Palace or Sutton Coldfield are audible, and their frequencies can be noted on the dial of the GDO. few such figures will act as a useful guide to the differences which may exist between the actual dial readings and those shown in the panel, and, when opportunities offer, the gaps can be filled in. Slight adjustment to the spacing of the turns may be found necessary to give an overlap between one range and another.

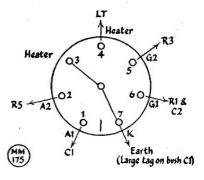



Fig. 2. The valve base connections; they should be made before the valve-holder is boited into place.



In the die-cast aluminium box housing the parts for the VHF grid dip oscillator. Keyed components can be referred to the circuit diagram, Fig. 1, and table of values.

#### Uses

The meter is used in exactly the same way as the HF version, except of course that the tuned circuits tested will be in the VHF range. It is, perhaps, worth pointing out that sharp indications will be seen when the circuit under test possesses high "Q," but the rise and fall of the needle will be less pro-

nounced (and coupling between the two circuits will need to be tighter) when the circuit is loaded, as it may well be, by aerial coupling, by damping resistors for wide bandwidth, and perhaps by a valve. In this connection, it is interesting to note the effect on the meter of a circuit, first with the associated valve cold and then after it has warmed up.

#### SUBSCRIPTION NOTE

Just to remind you that with effect from June 1st, the direct subscriber rate for Short Wave Magazine becomes 24s., home and abroad, for a year of 12 issues—but, as announced on p.85 of our April issue, new subscriptions and renewals at the existing rate of 20s. will be accepted until June 1st, and from overseas up to June 30. Readers wish-

ing to purchase their copies on a monthly basis direct from us can do so by remitting a postal order for 2s. 2d. Remittances should be made payable to Short Wave Magazine, Ltd., and all subscription or copy orders addressed to The Circulation Manager, Short Wave Magazine, Ltd., 53 Victoria Street, London. S.W.1.



By E. J. WILLIAMS, B.Sc. (G2XC)

IF anyone had any doubts that VHF propagation was under the control of the weather, the first three months of 1951 should have served to dispel those doubts. G3EHY summarised the matter very aptly last month, when he wrote: "One fine warm day and everything is OK, but the trouble is we only average one fine warm day per month." In the four weeks under review in this "VHF Bands" the fine warm day was April 5, and although it did not produce the excellent 300-mile DX of March 4, things were certainly above average—at least in the southern half of the country, and contacts beyond the 100mile mark were numerous. The good April 7 and 8, the Activity Week-end, conditions were just about as poor as they have ever been. It is only natural that such conditions should discourage activity, but, in spite of the discouragement, the remarkable fact remains that the total number of stations listed in the current Activity List is over 200, and once again your conductor would stress that these stations have actually been reported active in this month's correspondence. These remarks apply, of course, to Two Metres, but activity also appears to have been maintained on Seventycems, and it is suggested that a 70 cm Activity List by Counties might now also be produced. If space permits, this will be done next month.

#### The Activity Week-end

As already mentioned, conditions during the April Contest and Activity

Conditions Still Disappointing—
Activity Well Maintained—
The Fiveband Club Dinner—
Station Reports & DX News

Week-end were extremely poor, and most who entered worked nothing beyond the hundred-mile distance. With the final date for receipt of entries as late as April 14, it is impossible to give a full analysis for the results of the Contest in this issue of the Magazine, as we originally promised. But at the present moment we can say that G3ENS (Loughborough, Leics.) and G6AG (Bexley, Kent) appear to be well ahead in the race for first place. The former worked stations in 15 counties and claims G2FTS (Hailsham) as his best DX, while G6AG worked 16 counties and G3ENS was his best DX contact. There is still time, as we write this, for further entries to come in, so maybe some even higher scores will be claimed; but under the conditions that existed, to work 15 or 16 counties was an achievement, and congratulations must go to both these operators. Little was heard of Continental stations, and only two reports have reached us of contacts. with the French stations, who were also running a VHF contest. G5MR (Hythe) worked F8OL, and G2MV heard F8NW working G2AVR. DL2DV (Fassberg) DL2DV (Fassberg) confirms that conditions on the Continent were also extremely poor. He describes them as "heart-breaking," and says he was very sorry for DLISI and DL1SJ in Detmold, who had erected a 100-watt CC transmitter on a lorry and taken it to the top of a 1600-foot hill, worked DL4XS and some complex together with They arrays. DL3JI at about 150 miles, but with the rain pouring into their van and a gale which blew their aerial down, DL2DV did not need to understand much German in order to gather that they were rather browned off! DL7AH was active in Berlin, but, as far as is known, he worked no DX. The DL's have another 2-metre event on May 19-20, and they hope for something better then. Our own Activity Week-end for May is May 5 and 6. This will not be

#### TWO-METRE ACTIVITY BY ZONES AND COUNTIES

(Based on reports for current issue only)

#### Zone A (144.0 to 144.2 mc)

Ayr: GM2BUD, GM3DDE, GM3DIQ, GM3FVX Bute: GM3DOC

Dumfries: GM3OL Fife: GM3EGW, GM3EN]

Lanark: GM3BDA, GM6WL, GM6ZV

#### Zone C (144.2 to 144.4 mc)

Cumberland: G3BW Durham: G2DKH Lancashire: G2ALN, G2DCI, G2FCV, G2HGR G2IN, G2OI, G3AGS, G3AOO, G3BKS, G3BY, G3CSC, G3DA, G3GMX, G3GUU, G3HII, G5TH, G6OT Yorkshire: G2IQ, G3DMK

#### Zone D (145.8 to 146 mc)

#### Zone E (144.4 to 144.65 mc)

Cheshire: G3AOS, G3ATZ, G3BOC, G3DH, G3FMI G3FMI
Derbyshire: G2DLJ/A, G2FZU, G5RW
Leicestershire: G2BVW, G2FNW, G2RI,
G3CHY, G3ENS, G3FFC
Nottinghamshire: G2XS, G3APY, G6CW
Staffordshire: G2XS, G8KL
Warwickshire: G2AK, G2ATK, G3ABA,
G3HAZ, G4RK, G5SK, G6CI, G6XY, G6YU,
G8QY

#### Zone F (145.65 to 145.8 mc)

Flintshire: GW2FVZ, GW5MQ Glamorgan: GW3EJM Montgomeryshire: GW2ADZ Worcestershire: G5IW

#### Zone G (144.65 to 144.85 mc)

Bedfordshire: G3CGQ Buckinghamshire: G3CVO, G3GBO, G3MI, G4MR, G6] K, G6NB, G6PR, G8WV Cambridgeshire: G2UQ, G2XV, G3GGP, G3WW, G4MW Hertfordshire: G4RO, G5UM Huntingdonshire: G2FQP

Norfolk: G3VM

Northants: G2HCG, G2HOP, G3BA Suffolk: G2CPL

#### Zone H (145.25 to 145.5 mc)

Berkshire: G3AVO/A, G3CCP, G4SA, G8LG Dorset: G3ABH Gloucestershire: G2AOK/A, G2HX, G3FRY, G3FSL, G3GEN, G3YH, G5BM, G8ML Hampshire: G2DSW, G2NS, G2VH, G2XC, G3ARL, G3BHS, G3BNC, G3CVE, G3DEP, G3FAN, G3GAV, G3GOP, G6TS, G6XM, G8LY

Oxfordshire: G6KB Wiltshire: G2BUJ, G4AP, G8IL

#### Zone I (145.5 to 145.65 mc)

Devonshire: G2BMZ, G3AUS, G3AVF, G3GAO, G5BY, G5QA Somerset: G3EHY

#### Zone J (144.85 to 145.25 mc)

Essex: G2WJ, G3ECA, G4HO, G6NR Kent: G2AJ, G2KF, G2UJ, G2WS, G3BVA, G3BTC, G3DCC, G4FB, G5MR, G6AG, G6VX

London: G2AOW, G2BZ, G2DTO, G2ZI, G3BCY, G3CNF, G3EIW, G3ENI, G3EYV, G3FLP, G3FSD, G3FZI, G3GTH, G4DC, G4HQ, G5CD, G5KH, G5LI, G5LN, G6LO/A,

G6LR
Middlesex: G2AHP, G2BMI, G2FMF, G2HDZ,
G2YC, G3BWC, G3CWW, G3EEI/A, G3EOH,
G3GSE, G3GXO, G3SM, G4KD, G5LQ,
G6HG, G6JP, G6UH
Surrey: G2KI, G2MV, G3BLP, G3GHI,
G3HCU, G3HEA, G4CG, G5AS, G5DS,
G5LC, G5MA, G5NF, G6BZ, G6CB, G6QN,
G8OU

ussex: G2AVR, G2FTS, G2JU, G2MC, G3BEX/A, G3DIV/A, G3FEX, G3HCK, Sussex: G8OS

Note: The frequency areas given above are in accordance with the Two-Metre Zone Plan, as accepted by the majority of VHF operators. A few stations are not conforming.

a contest, and the times are, as usual, 1830 to midnight on the Saturday and 1000 to 1600 on Sunday.

#### Station News

From Scotland, GM3DIQ (Saltcoats) reports that his 16-element stack has survived four more gales. GM3DDE (Largs) has discovered that the only way to get signals into Glasgow, some 30 miles to the east of him over the hills, is to aim his array to the southwest on Arran. His signals are then S6-7 in Glasgow, with no signs of fade flutter. Both GM3DIQ and GM3DDE are running a schedule with G3BLP on Wednesday and Friday evenings from 2230 to 2330. The GM's transmit for the first ten minutes, listen

for the second, and so on throughout the hour. News that GM3DOC is active in Rothesay (County and Island of Bute) should interest the countyhunters.

The GM's are not the only ones to find it necessary to aim beams in unexpected directions in order to get through or over hilly country. GW5MQ (Rhosesmor) works GW2ADZ (Llanymynech) by reflection. GW2ADZ has found he has to aim his beam due south so that, presumably, his signals rebound off a range of hills near Welshpool in order to reach GW5MQ in a more northerly location. Similarly, during a demonstration at Bolton Radio Club it was necessary to align the beam in a south-east direction in order to hear

GW5MQ to the south-west. GW5MQ has been having considerable trouble with oscillator frequency shift in his converter, due to mains voltage variations. He has now changed to crystalcontrolled injection, and says it is a pleasure copying weak signals which stay put, instead of having to chase them as the mains volts vary. Not only has the weather made conditions poor, but, as with many others, it has prevented GW5MQ from making any Most consistent aerial amendments. station heard during the April Contest was G3CXD.

A newcomer to Two in Lancashire is G3HII (Liverpool). So far he has worked all four stations he has heard and is hoping for some long-distance con-G3CXD (Newcastle, Staffs.) found no DX during the Contest, and is still running an SCR522 at 18 watts input. A 3-over-3 Yagi type beam is doing duty until a more ambitious array can be erected in the summer. A 6J6 converter is used with an HRO.

G3CXD needs only two more cards for his VHFCC.

It was good news to hear that oldstalwart G6YU (Coventry) is back on VHF once more. To your conductor it recalled the old five-metre days, when G6YU and G2XC ran some early morning schedules. G6YU is now on 144.8 mc, with an Eimac 4/65A in the final of his transmitter. Normal input is 30 watts, but this can be switched up to 90 watts if required. The aerial is a 4-element Yagi with .15-wave spacing throughout, and fed with 100-ohm balanced screened cable. The receiver has a 6J6 RF stage, Z77 mixer, 6J6 oscillator operating on half injection frequency. G6YU finds this much superior to the modified SCR522 which he tried first. G6CI (Kenilworth) is on 144.45 mc and has enrolled in the Fiveband Club, after 16 months of continuous work on two metres.

G3ENS (Loughborough) heard little of the southern stations during the Sunday of the Contest and wonders if

#### TWO-METRE ACTIVITY REPORT

#### GW5MQ, Rhosesmor, M. Flints. NGR 33/209695. Mold,

WORKED: G2ALN, 2DCI, 3FCV, 3HGR, 21N, 3AOO, 3AOS, 2AGS, 2ATZ, 3BKS, 3BOC, 3BW, 3BY, 3CSC, 3CXD, 3DA, 3DH, 3ENS, 3EHY, 3FMI, 3GMX, 3GUU, 3HII, 5TH, 6CW, 6QT/P, GM3BDA, 3OL, GW2ADZ.

(March 13 to April 8).

#### G3BEX/A, Hove, Sussex.

WORKED: G2DSW, 2JU, 2MC, 2XC, 3ARL, 3BNC, 3DIV/A, 3FAN, 3FEX, 3GAO, 3HCU, 5UF, 6LK, 6NB, 6UH, 8IL, 8LY, HEARD: F9AE, G2AVR, 2AHP, 2BMZ, 3AUS, 3AVO/A, 3DEP, 3EHY, 3GHI, 5BY, 5MA, 6AG, 6XM, 8OS.

(March 12 to April 8).

#### G3BA, Daventry, Northants.

WORKED: G2AK, 2AOK/A, 2ATK, 2FNW, 2FQP, 2FZU, 2HCG, 2HDZ, 2IQ, 2MV, 2OI, 22XS, 2YC, 3AKU, 3BCY, 3BLP, 3BVJ, 3BW, 3GQ, 3CXD, 3DUP, 3ECA, 3ENS, 3FAN, 3FD, 3FFC, 3FMI, 3FXG, 3GHS, 3GOP, 3GSE, 3GWB, 3HAZ, 3WW, 4AP, 4RK, 4RO, 4SA, 5BY, 5DS, 5IW, 5LN, 5MA, 5SK, 6AG, 6CI, 6CW, 6LK, 6XM, 6XY, 6YP, 6YU, 8KL, 8MZ, 8OU, 8QK, GW2ADZ, 5MQ. (March 1 to Abril 8). (March 1 to April 8).

G2HOP, Wothorpe, Northants WORKED: G2FNW, 2FOP, 2UQ, 3AEP, E3NS, 3WW, 6YU. HEARD: G2HCG, 3BA, 3BK, 6CW, GW2ADZ.

G3FRY, Cheltenham, Glos. WORKED: G2BUJ, 3EHY,

GNB/A, 8ML.

HEARD: G3AHX, 3BA, 3CCP,
3FSL, 3MA, 4VH, 8KL, GW2ADZ,

#### G6YU, Coventry, Warwickshire

WORKED: G2AK, 2AOK/A, 2ATK, 2BFT, 2BVW, 2FNW, 2FNW, 2FZU, 2HCG, 2HOP, 3ABA, 3AHX, 3BA, 3BLP, 3BVJ, 3CHY, 3DUP, 3DWK, 3EHY, 3ENS, 3GHI, 3GR, 3HAZ, 3WW, 4HT, 4NB, 4RO, 4RK, 4SA, 5BM, 5IW, 5LJ, 5SK, 6CI, 6NB, 6XM, 8KL, 8QK, 8QY, GW2ADZ. HEARD: G2BUJ, 2MY, 2OI, 2XC, 5DS, 6AC 6GW, 6LK, 6VX 2XC, 5DS, 6AG, 6CW, 6LK, 6VX. (February 28 to April 9).

#### G3HCU, Chiddingfold, Surrey.

WORKED: G24HP, 2ANT, 2DTO, 2MV, 2XC, 3BCV, 3BLP, 3BNC, 3EYV, 3FAN, 3FEX, 3FXG, 3GDR, 3GSE, 3GTH, 3HCK, 4CG, 4HT, 4MR, 5DS, 5LI, 5MA, 5NF, 5QL, 6AG, 6KB, 6LK, 6XM, 6UH, 8OS.

#### G2XC, Portsmouth, Hants.

WORKED: G2AHP, 2DSW, 2HDZ, 2MC, 2MV, 2VH, 2WJ, 2XS, 2YC, 3ARL, 3AUS, 3BCY, 3BEX/A, 3BNC, 3CGQ, 3CVE, 3DEP, 3DIV/A, 3EYV, 3FAN, 3GAV, 3GH, 3GHS, 3GSE, 3HCK 3HCU, 3WW, 4CG, 4HT, 4MR, 4MW, 4RO, 5BC, 5DS, 5IW, 5LI, 5MA, 5NF, 5SK, 6AG, 6JK, 6KB, SIL, 8LY, 8OU.

HEARD: G2HCG, 2XV, 3ABA, 3BA, 3BLP, 3ENI, 3GAO, 3GRA, 6CB, 6UH, 6XM, 8OS, GW2ADZ. (March 14 to April 11).

#### G2FNW, Melton Mowbray, Leics.

WORKED: G2AOK/A, 2BWW, 2CPL, 2DLJ/A, 2FQP, 2HCG, 2IQ, 2RI, 2XS, 3ABA, 3BA, 3BK, 3GQ, 3CHY, 3EM, 3FFC, 3WW, 5MA, 5RW, 55K, 6CW, 6XM, 6XY, 6YU, 6QY, GWMQ, HEARD: G2ATK, 2FO, 2FZU, 2UQ, 2XV, 3BLP, 3CXD, 3DUP, 3EHY, 3ENS, 3GHI, 4HT, 4RK, 6VX, 6UH, 8SB, GW2ADZ.

(March 1 to March 31).

#### G4HT, Ealing, Middlesex.

WORKED: 24 G2AVR, 2FTS, 2HCG, 2XC, 2XS, 2XV, 3BEX/A, 3CUA, 3DIV/A, 3DUP, 3EDH/A, 3ENS, 3FEX, 3FUI, 3HCK, 4SA, 51W, 6CI, 6CW, 6YU, 806, GW5MQ.

(March 3 to April 8).

### 70 cm Activity Report


#### G4HT, Ealing, Middlesex.

HEARD: G2DD, 2FKZ, 2QY 2RD, 3FP, 4CG, 5CD, 5DT 5TP, 6VX, 8KZ, 8SM. 5CD, 5DT,

(March 25 to April 8).

#### GW5MQ, Mold, Flints.

WORKED: G2DCI, 2JT, 201, 3DA, 3ELT. (March 13 to April 8).



Members of the VHF Century Club present at the FBC Dinner on April 14. The photograph was taken in two sections, hence the double appearance in some cases

were all beaming on France. G2FNW (Melton Mowbray) comments. that, in addition to himself, G2BVW, G3CHY and G3FFC are active most nights. G2HOP (Stamford) tells us that Stamford is in three counties: Lincs., Northants. and Rutland. This, however, does not mean that you can kill three counties with one stone, as it were, by working G2HOP. His postal address is but geographically he is in Northants. His frequency is 144.77 mc, and an 832A is running at 32 watts and feeding a 5-element Yagi 50 feet high. A G2IQ converter pulls in the signals, and G2HOP is usually on from 1900 to 2300. He is active on the LF bands as well, and will be glad to arrange twometre schedules with stations he works on these bands.

G3VM (Norwich) has succumbed to the lure of 1.7 mc after about two years of almost exclusive 2-metre working. During the Activity Week-end he spent quite a lot of time on Two, but, with the barometer down to 29.81 and frequent statically-charged hail and rain, it was a dead loss. G3VM regrets that his remarks last month were misunder-

stood and, in fact, he intended his comments regarding GW2ADZ and your conductor to be taken as compliments! In a contact with G2FO on Top Band; it was learnt by G3VM that there is nightly activity in the Durham area. G2FO, G3DMK, G3EHZ, G5QU, G5XT are all reported to be regularly on. Judging by the little heard of them down south, it looks as if the Durham Closed Shop extends to VHF as well! Or is it an Iron Curtain?

G3BA (Daventry), a comparative newcomer to VHF, has been putting out a very consistent signal during the adverse conditions that have existed in recent months. He is using about 60 watts to an 829B, while the aerial is a 16-element stack mounted on the roof, and rotatable. It can also be raised or lowered at will, so that it lies in the horizontal on a cradle when not in use. The converter is fundamentally a G2IQ type, but has been modified by using Lecher lines and separating the RF and mixer stages by inductive instead of capacitative coupling. The 300-ohm feeder taps directly on to the input

lines and gives an accurate match to the aerial. The oscillator is of the SEO type, as the many high-power commercial stations in the vicinity of G3BA's QTH make crystal control out of the question. He comments that push-pull 955 acorns give a much superior note to a 616.

G3FRY (Cheltenham) is suffering from having to run into the garden every time he wants to turn the beam. However, he hopes to have a suitable motor installed soon. The beam is a 6-element wide-spaced Yagi, the transmitter an SCR522 and the converter a 6AJ5-6J6 type. Being at the foot of the Cleeve Hills, he is handicapped to the north-east. G3EHY (Banwell) has found conditions patchy but with a few good openings now and again. March 10, 15 and 25 were fair nights, but April 5 the best of all. He reports a strong revival of interest in the Gloucester area, which is heartening, and G5QA (Exeter) advises us that he is still active on two metres.

G3FAN (Ryde) found the Contest conditions generally poor, although he heard G2HCG and G3ENS and worked G3BA. On the other hand, he was surprised at his failure to attract the attention of a number of stations who were S8 or more with him. G3CVE (Christchurch) is a welcome newcomer in the Hampshire area. G3GAV (Winchester) has been trying out a new 4-element Yagi in place of his turnstile. There appears to be a marked improvement.

G3BEX/A (Hove) has been meeting with much more success from his /A QTH than he did from his home location. The increase in activity is Sussex has been very encouraging. G2FTS (Hailsham) is running an 832 PA at 35 watts, into a 6-element stack 45 feet high. Further east along the coast G5MR (Hythe) decided to concentrate on France during the Contest, but found conditions in that direction very poor. His best DX was F8OL at 162 miles.

Leaving the coast, we must welcome two new correspondents, G3HCU (Chiddingfold) and G8OU (Ashtead). The former had some trouble with his aerial feeder on the Sunday morning of the Activity period and had to spend about two hours doing repairs. He is using a modified '522 as transmitter. Input is 15 watts, and the beam is a 5-element Yagi 36 feet above the ground. G8OU was active during the April 7 and 8 week-end and was delighted to discover that he could get a signal over the hills to G2XC.

#### TWO METRES

ALL-TIME COUNTIES WORKED LIST
Starting Figure, 14
From Fixed QTH only

Worked	Station			
49	G2OI (183)			
46	G3BLP (363)			
45	G3EHY (213)			
43	G2AJ (304), G3COJ (123), G5WP, G6NB			
41	G2NH (283), G3ABA (182), G5MA			
39	G3WW, G4HT (344), G6XM (208)			
38	G2IQ, G3APY, G5BY			
36	G2XC, G3CGQ, G3CXD			
35	Gelk			
34	G3VM (143), G4AU, G4DC, G5BM, G8SB			
33	G2XS (147), G5JU			
32	G2CPL (200), G3BK, G6CW, G8WV			
31	G2CIW (231), G5RP, G8IP (216)			
30	G2FNW, G3BOB, G4CI (181), G8IL, G8SM (172)			
29	G5DS (182), G5NF			
28	G3BW			
27	G3DAH, G8UH (223), G8QY			
26	G3BHS, G4NB			
25	G3FAN (123), G3GSE (201)			
24	G2AIQ, G3FXG, G3AKU, G8KL			
23	G2NM, G3AVO/A, G4RO, G5PY, G6CI			
22	G3GBO (174), G4RK, G5SK			
21	G3FMF			
20	G2ANT, G3AEP, G3EYV (142), G8KZ			
19	G6CB			
18	GM3OL, GW5MQ, G6YU			
17	G3HBW, G4MR, GM3BDA			
16	G2AOL, G5LI (121), G5LQ, G5MR			
15	G2AHP (135), G2AVR, G2HDZ			

NOTE: Figures in brackets after call are number of different stations worked. Starting figure 100.

G6CB (Wimbledon) finds his beam much sharper on receiving than transmitting, and so fails to hear G2XC calling him! He castigates stations that come on during a Contest just to work any DX that is going and ignore locals who call them. Regarding the Contest scoring, he feels this favours the man who is nicely situated, as huge points are given for distance. (There is no satisfying everyone on this question of Contest scores, but your conductor feels that a Contest which just determines how many local stations can be worked in a given time is no real test of the efficiency of equipment, and therefore the scoring method should be such as to give the longer-distance contacts a markedly greater importance. Admittedly, location does play an important part in deciding the chances of any particular station winning in the Contest, but it is considered impossible to assess handicaps, or the like, on the basis of location, as so many factors would have to be taken into account. Past experience has shown that the extra county bonus points make little or no difference to the positions of stations; they are there just to help produce bigger scores and so make the event a little more exciting and perhaps add to the fun!)


G3EYV (London, S.W.4) thoroughly enjoyed the Contest, and his biggest disappointment was not working G2XC, whom he heard calling G6CB in vain. Regarding G6CB's comment on the Band Plan, G3EYV suggests an additional London assignment from 145.6 mc upwards. (Your conductor

suggested this at the November 1949 Fiveband Club Dinner, but the suggestion was not accepted!) G6AG (Bexley) is running 140 watts to a Mullard QQV-06/40, and his aerial is a 16-element stacked array at 65 feet up.

G5LQ (Chiswick) heard nothing further than G3FAN and had difficulty in raising him; he is one of many who ask for a CW-only contest. G3GSE (Kingsbury) rather liked the scoring method and hopes it may be tried out again under better conditions; he used a 3E29 with 40 watts input and a 4-over-4 beam. G2AHP (Perivale) made a bad start when his bias supply transformer burnt out early in the Saturday period; he heard over 50 stations active, but some of them made only a brief appearance. G4HT (Ealing) has now reached 2094 contacts on two metres since July, 1949. He is looking for his 40th county.

G3BLP (Selsdon) relates that one recent Saturday morning he found the band dormant except for one station who called CQ for 2½ minutes, listened for 35 seconds and then repeated the procedure 5 times. (While on this subject of CQ, your conductor would like to suggest that it is the duty of a station making a CQ call to search the band for replies to that CQ before deciding to answer someone else's CQ. G2XC has personally experienced several instances of failure to do this in recent weeks.)

G2HDZ (Pinner) had quite a lot of fun in the Activity periods and found the scoring system satisfactory. G3ENI (Kew Gardens), using 20 watts to an 832 and a 2-over-2 indoor beam, heard



At the Fiveband Club Dinner in London on April 14. Left to right: G2UJ, G3APY (Midlands representative, FBC), G3BLP (London area representative, FBC), G6FO (Editor, Short Wave Magazine), G2XC ("VHF Bands"), G6VX, G5RP (Western representative, FBC), and G6LX (Assistant organiser) DL4XS, who was also present, unfortunately missed the camera.

nothing over 50 miles and not a whisper from the south coast. (G3ENI was received on the south coast—see Calls Heard).

G4MR (Slough) was disappointed with April activity and conditions, and suggests contest scoring should be one point for every 25 miles (or part thereof). G4SA (Staventon) is using a 4-over-4 array with 15 watts input to an SCR522. He has worked 14 counties in

less than one month.

EI2W (Dublin) has made extensive alterations to his two-metre installation and now has two Yagis—one of 6 and the other of 8 elements, both horizontal. He is active every evening from 2100 to 2130 and on Sundays from 1100 to 1130 with the beams aimed east, and would like schedules with G or GW stations; frequency at EI2W is 144.06 mc. He reports there are about six stations active on Two in the Dublin neighbourhood—so we should be hearing of some new "firsts" when conditions serve.

#### Continental News

ON4BZ (Brussels) sends details of his 2-metre converter, which has good sensitivity and a low noise ratio. He is using coaxial tuned circuits; these consist of silver-plated copper pipes 20 cm long with an inner diameter of 35 mm. The central rod has a diameter of 5 mm. The oscillator is a 9002, and injection is by stray capacity. The whole circuit of the converter consists of two EC80 GG stages and a 6AK5 mixer. He comments that, with grounded grid stages, the best noise figure is obtained with correct matching and peak tuning, a condition which is not true in other circuits.

DL2DV (Fassberg) reports he can hear OZ2FR on about three nights out of every five, which is nice going for the distance. SM7BE has not been heard again, in spite of a regular schedule. This seems queer to DL2DV, as the weather conditions have often appeared

to be quite suitable.

A very interesting letter from EK1AO (Tangier) discloses that he is now ready for 144 mc work with crystal control (144.144, 144.280 and 145.759 mc), with an SCR-522 driving an 829B to 100 watts, and a 6AG5-6J6-6J6 converter. He is exceptionally well located for VHF, as well as being geographically in an area where long-distance ducting is a fairly common occurrence. EK1AO is a man of parts, as other DX reports in this issue show, and in view of the Malta activity reported in "VHF

Bands" last month, we may expect to hear of some very interesting contacts before long—with G working not at all unlikely when OM Condx gives us the expected summer breaks. Anyway, with active stations in Malta and Tangier, offering schedules and with good equipment (EK1AO has two 145 mc arrays up), one feels sure the G's will get through at the first opportunity.

Incidentally, the summaries above, taken with the other Continental news in recent issues, shows that there is now a chain of active and—what is just as important—effective stations all the way from Scotland into North Africa. Thus, there are opportunities on Two we could only dream of in the days of the old five-metre band. So get those schedules fixed, let us hear about them, and keep a close watch on conditions!

#### Seventycems

G4CG (Wimbledon) reports that a recent meeting of the South London VHF Group strongly disapproved of any plan to restrict the present 6 mc portion of the 70 cm band being used for crystal controlled transmissions. They feel that any such plan would tend to discourage activity from present two-metre stations. It is suggested that greater use be made of QLH, QLM, in first calling. In addition, a new calling system is being introduced, as follows: CQ 32 means that search will be made from 432 to 433 mc; CQ 33, search from 433 to 434 mc; et seq. (We are not sure that we are particularly in favour of this idea. It may be all right in the London area, but G2XC, and DL4XS we imagine, is going to find it very annoying to hear a London station calling CO 32 and realise the impossibility of making contact, as his crystal is in the wrong section of the band.)

G3FZL (East Dulwich) has 25 watts input to a STC 3B/401J, which gives 8 watts output. The receiver gives an S3 CW output for 0.3 microvolt input. A composite 2-metre and 70 cm beam has been constructed and is being erected. The 70 cm section consists of a 12-element collinear array backed by wire mesh reflector spaced ½ wavelength. This is fed by 2 stub-matched 300 ohm air-spaced lines (one for each bay), the junction of which feeds into a concentric balun transformer and matches into semi-air-spaced 100-ohm coaxial cable by means of a double stub tuner. The array is 45 feet above ground. G4HT (Ealing) has, in spite of last month's

remarks, now got a receiver working on Seventycems.

G5QA (Exeter) is also preparing for 70 cm work, while G3EHY (Banwell) rejoices at having persuaded some South Wales stations to take an interest in the band. Signals from GW3HCH are quite readable in Somerset, the distance being around 30 miles. The GW is using a corner reflector and an 832 trebler. The receiver at Banwell uses a tuned lines 6J6 mixer, with a 6J6 oscillator tuned 30 mc from signal frequency.

GW5MQ (Rhosesmor) has been having trouble due to mains voltage variations causing the tuning to drift on his receiver. This has been overcome on telephony and MCW by using a broader IF, but CW is still difficult to hold at times. G2OI, at 42 miles, produces an S9 plus 15 dB signal, and G2JT, at 50 miles, is S7 when he is using only ½-watt input to a 6J6 tripler.

In Germany, DL4CK has made a cross-band contact with DL3NQ over a distance of 70 kilometres. The transmitter was CC and the receiver a superhet. Unfortunately, the DL3's are not allowed to transmit on 70 cm.

#### Fiveband Club Dinner, April 14

The first 1951 FBC Dinner was held in London on April 14, with no less than 76 members present. The gathering, much larger than we had expected or hoped for, was representative of VHF activity in the West Country, Midlands and the North, as well as in the London and Home Counties area. Several members made long journeys to attend, and we believe they enjoyed what turned out to be a most successful evening, very well organised by G3BLP (London area representative, FBC), assisted by G6LX.

Part of the time was devoted to a general discussion, initiated from the chair, on such matters of VHF interest as the Zone Plan, Contest Scoring and the Seventycem Operating Band. More than 30 of those present contributed to these subjects in the discussion, and—as is right and proper—some conflicting views and opinions were put forward. Many useful ideas were propounded, which to us of Short Wave Magazine will be food for future thought.

The evening terminated with a modest prize draw and the usual get-together of old friends and new acquaintances. A full roll of those present, with a summary of the discussions, will appear in the June issue—and, for the information

#### TWO METRES

#### COUNTIES WORKED SINCE SEPTEMBER 1, 1950 Starting Figure, 14

Worked	Station
34	СЗЕНУ
33	G3WW, G4HT, G5MA
31	G3ABA
28	G5DS, G6CW
25	G2FNW, G2OI, G3GSE
24	G2AIQ, G2AJ, G3VM, G5RP
23	G8IL
22	G2CPL, G2XC, G3FAN
21	G3AKU, G3BOB, G3COJ
20	G3AEP, G3FD, G3GBO
18	G2CIW, G3EYV, G5PY, G6CW, G6YU, GW5MQ
17	G2ANT, G3HBW
15	G8IP

of those who may want to know, prints of the photographs taken can be obtained from F. Wise, 5 Victoria Street, London, S.W.1.

#### Sayings of the Month

"I am in Northamptonshire, but can throw a stone from my QTH into Rutland" (G2HOP) . . . "I do wish stations would learn the meaning of CQ" (G6CB) . . "Whether I am top or bottom in the Contest result makes no difference to me" (G5LQ) . . "The weather forecast for the week-end was cold and showery. This proved a masterpiece of under-statement" (G3EHY) . . "Heard a local calling a local to ask him the QTH of a station he had just worked, as he had missed it. (Perhaps he will not be sending in an entry!)" (G8LY) . . "You will never satisfy the diehard contest wallahs" (G3BA) . . "The idea of always signing off a phone QSO with CW is not much good in a contest, as one has not the time to sit on a carrier in the hope that he may do so" (G8LY) . . "I feel sure some of those owing cards are members of the VHF Century Club" (G3CXD) . "Stations around here lost interest. They don't seem to

like working for their points" (G3ENS)... "I am looking forward to better luck next time—if only it will stop raining!" (G3VM)... "I am still rather staggered by the spate of activity, particularly on Sunday afternoon" (G3EYV)... "I was disappointed with activity, especially on Sunday" (G4MR)... "A few were reluctant to collect points one at a time" (G2HDZ)... "Contest was like a fishing competition. The big 'uns got away" (G2AHP)... "A watt in the beam is worth two on the plate" (G4HT).

#### In Conclusion

Once again, our apologies for not being able to produce the April Contest result this month—there just has not been the time to do it justice. A number of letters came in a day or two late for the present issue, and in some cases the proper amendments to the various Tables could not be made as a result. However, all this will be rectified next time, and those interested will appreciate that it has been another of those tight months, in the calendar sense.

Reports for the June issue should be with us by May 16, and the address for all VHF correspondence is, as usual, E. J. Williams, G2XC, Short Wave Magazine, 53 Victoria Street, London, S.W.1. Be with you again on June 8, and while we think of it, the closing date for the July issue will be June 13—again a tight one, so please note that deadline now! 73.

#### **BOOK REVIEW**

"Short Wave Radio and the Ionosphere"

Many readers will already know T. W. Bennington's Radio Waves and the Ionosphere, first published in 1943. The author has now entirely re-written this work, and under its new title of Short Wave Radio and the Ionosphere it is much more than just a revised edition. The earlier book had 6 chapters and 81 pages, while the new production runs to 10 chapters and 138 much larger pages; some 56 new illustrations have been included.

Among the new chapters is one devoted to amateur transmission. The acknowledgment by the author of the contributions made bν amateurs, often as a result of working on unorthodox frequencies, is noted with pleasure as recognition long overdue. The useful data in this chapter include a series of graphs showing the MUF's which might be expected for certain circuits from this country at various times of the year during sunspot minimum and maximum periods. There is also an account of the effect of sporadic-E ionisation at amateur frequencies and a brief explanation of tropospheric refraction on VHF transmissions. (There appears, however, to be no mention of the auroral reflection type of propagation which has interested amateur VHF workers for some years

Other chapters in a useful book give details of the technique of measuring


ionospheric characteristics, the variations in the ionosphere and their effect on short-wave transmission, the possibilities and methods of forecasting conditions, the causes and effects of ionospheric disturbances and radio noise. On all these topics the author is an acknowledged expert, and the information given can be taken as authentic and up-to-date.

The opening chapters are given to fundamentals concerning ionisation and the general behaviour of radio waves. Here the author seems less happy, and at times his explanation of simple facts tends to develop into unnecessarily involved sentences. One must also criticise looseness of , perhaps, be a certain terminology which may, perhaps, excused by the author's conversational Doubtless a further edition of this book will be required in due course, and it is suggested that the opportunity should then be taken to correct the rather numerous minor errors, mainly of a literary nature, which a critical reader will find in the present edition.

However, those who want authentic information on the ionosphere and are not perturbed by occasional lapses will find this book excellent value. Short Wave Radio and the Ionosphere, published by Iliffe & Sons, Ltd., Books Dept., Dorset House, Stamford Street, London, S.E.1, price 10s. 6d.

E.J.W.

## The other man's station . 65BY



POR many years, G5BY—owned and Tail, South Devon—has been one of the world's leading amateur stations, with a long record of consistent activity and many "firsts" to his credit. In 1929, the ARRL ran a competition for the world's best amateur station; the QST cup for the winner of this contest stands on the table in the foreground of our photograph.

A view of the operating position at G5BY appeared on p.105 of our April issue, and the brief description following is of the transmitter side, pictured above, with notes on the aerial system.

The transmitter racks are surplus T1131 cabinets. All panels finished light battleship grey, with nile green surrounds and dark grey plinth. The left-hand rack. No. 1, starting at the bottom, contains the filament superstead of all transmitters; the 1000 v. HT supply for the 430 and 144 mc exciters; the 430 mc exciter and 2 x 8012 (tripler) PA; the 144 mc exciter and 2 x 834 PA.

Next rack contains two 250 to 700 v. 250 mA variable HT supplies, mainly used for the 430 mc equipment; the grid bias unit containing two separate stabilised 130 v. supplies, so designed that, upon first applying power, the spare unit operates, tests itself out and then changes over to the normal supply

—all whilst the 866 delay relay is warming up. Any failure of the unit in use automatically brings the spare into service, with appropriate warning lights.

The panel with the three spare mA meters also carries the four toggle switches which enable the rack equipment to be powered, keyed, modulated (tone) and run on half power—all without retracing one's steps to the operating desk. These switches are duplicated on the adjacent panel in the next rack (No. 3), for operating convenience. Meters on this panel read: exciter HT volts, modulator HT volts, and PA HT volts.

In the base of this (No. 3) rack are the exciter and buffer 300 and 800 v. HT supplies; the all-wave wide-band exciter, located immediately above on the 3½-in. wide panel, has outputs on 3.5 through to 28 mc. Then comes the 28 mc PA, with KT8c buffer and 35T PA. Then above this is the 28 mc aerial tuning unit, which has relays to change over from flat to tuned lines, according to whichever aerial is selected.

Rack 4 contains the separate 1000 v. HT supplies for the PA's and Modulator. Above these two panels is the unit containing the 24 v. DC supply for all relays, the master filament and HT controls, and the delay relays for the 866's. Next come the spare and

normal Modulator units, each running a pair of TZ40's in the output Class-B

stage.

A total of nearly sixty relays is in use

throughout the station!

Some of the aerials available are: For 430 mc—a 5-element Yagi with direct feed to receiver. An identical beam with direct feed to transmitter; both beams 40 ft. high and rotatable. A 24-element rotary, 37 ft. high with send/receive relay mounted near beam, and separate feeders to receiver and transmitter. All feeders of 330-ohm openwire 11 SWG line. For 144 mc—a 14-

element, 50 ft. high, rotary, comprising two 7-element wide-spaced Yagis, stacked one wavelength apart. A ffelement rotary, 50 ft. high, consisting of four 4-element Yagis stacked half-wave apart. A 24-element rotary 50 ft. high, For 28 mc—a Zepp, 137 ft. long, running torth and south. A 3-element close-spaced beam, fixed on S. America. Rhombic, 440 ft. per leg, slung from 40-ft, masts and beamed on California. For 50 mc reception—4-element fixed and rotary beams.

With some 19 acres of ground available, there is room for plenty-more!

### OUR QSL BUREAU

#### SOME EXPLANATORY NOTES

This has now been in operation for more than four years, and the total of cards handled has shown a progressive increase as the way in which our Bureau works has come to be understood.

There are many who question (a) The reason for our running a QSL Bureau at all, and (b) How it can give service if the IARU bureaux will only handle cards amongst themselves.

The answers to both questions are simple. First, the reason for establishing the Short Wave Magazine Bureau remains now as it was in November, 1946—that there are large, and increasing, numbers of unattached amateur transmitters and SWL's who require QSL bureau facilities. It was therefore nothing less than an obligation on us to provide these facilities.

#### How BCM/QSL Works

As to the functioning of our QSL department, the fact that IARU bureaux do not (officially, at least) accept cards in bulk from independent agencies makes not the slightest difference outwards from because cards Magazine QSL Bureau are delivered by direct mail to the operators, all over the world, for whom they are intended. This eliminates the fundamental weak-ness, inherent in all other bureaux' eventual systems, whereby delivery depends upon the addressee being a member of his IARU society and maintaining envelopes at his national bureau; two things which by no means always happen. (In any case, no IARU bureau could in practice reject cards in bulk from any recognised independent agency for the obvious reason that, by so doing,

they would be penalising their own members).

So far as the Magazine QSL Bureau is concerned, it is true that cards for G's inwards from overseas are usually bulked via the IARU bureaux concerned, so that a G sending his cards outwards through our Bureau does not necessarily get the return QSL's through us. But this merely means that the operation of our Bureau contributes to the speeding-up of QSL interchanges.

Hence, it can be seen that those operators who can use our Bureau as their sole QSL address get a service which cannot be approached by any other agency.


### No Conditions

Naturally, for us the operation of our system is extremely expensive in postage alone. Therefore, its both-way use is confined to direct subscribers only, who can avail themselves of our QSL service as they please without extra charge.

One-way working, where cards are received for operators at home or overseas who may or may not be subscribers to or even readers of Short Wave Magazine, is, of course, automatic and inherent in the functioning of the system.

#### The Safeguards

Finally, it is perhaps worth adding that since the whole underlying motive of our system of QSL handling is always delivery of cards, we have entirely adequate safeguards for the interests of those who do not in the ordinary way feel inclined to make any use of our Bureau—in other words, there is no fear of anyone losing cards, whoever may be the addressee. It can be assumed that in these four years we have met, and have had to overcome, all the problems likely to arise in the operation of our own or any other QSL Bureau!



#### Getting Around

A recent check through our overseas direct subscriber index discloses that Short Wave Magazine now goes to readers in no less than 45 different countries outside the United Kingdom and Eire—from Iceland to the Falklands, and from Russia (yes!) to Alaska. Nor does this survey take account of any additional overseas coverage obtained through supplies in bulk to various export wholesalers for retail sales abroad.

### "Clamp Modulator"—Slight Slip

In the circuit on p.19 of our March issue, an error crep' in where V2 is concerned; its grid ought not, of course, be strapped to the other elements of that valve; only screen, suppressor and plate of V2 should be connected together. We hope that readers interested in the article will have spotted the mistake, and that nobody is still struggling with V2 as drawn. Ink has been drunk in atonement.

#### **AVO Signal Generator**

We are informed that it has become necessary to advance the price of this excellent instrument to £30, applying to both the mains and battery-operated models. The "Avo" Signal Generator covers a very wide range—50 kc to 80 mc—and incorporates all the refinements called for in a modern laboratory test instrument of its type.

#### Army Supplementary Reserve

The Adjutant-General to the Forces has issued, in War Office publication 5746, information in broad outline on the Army's Supplementary Reserve, open both to officers and other ranks, and offering vacancies in a wide range of technical branches of the Service. The openings which will be of interest to amateurs in particular are those in Royal Signals and R.E.M.E., for the operation and maintenance of radio communication and radar equipment.

Except for the 15-day summer training in certain cases, the obligation incurred by those joining the Supplementary Reserve amounts to nothing

more than an undertaking to serve in the Army if a state of emergency arises involving the call-up of the Reserve; those in the SR would go straight to the job for which, as individuals, they had volunteered and been accepted in the first place. In other words, joining the Supplementary Reserve means, in effect, having one's job ready if war should come, instead of being pitch-forked into something probably less congenial for which no choice could be offered. Pay and allowances at full Regular Army rates are drawn by officers and other ranks during training and, in addition, certain cash bounties are earned by those who undertake the 15 days' annual training. Further details are given in "The Supplementary Reserve," W.O.5746,

Further details are given in "The Supplementary Reserve," W.O.5746, obtainable on application to the War Office, London, S.W.1, or from local Army Recruiting Offices, of which there are 60 situated in the main centres of population throughout the United Kingdom. The local telephone directory will give the address of the nearest.

#### Spring 1951 "Call Book"

The U.K. listings alone now occupy some 18 closely-printed pages of the Radio Amateur Call Book, and those given in the current (Spring 1951) issue are complete up to and including the callsign/addresses which appeared in "New QTH's" in Short Wave Magazine for February, including changes of address and corrections. The Call Book costs 20s. post free, obtainable from Gage & Pollard, Publishers' Agents, as advertised in the Magazine.

#### Transmitters-Only Organisation

Certain events recently have tended to focus attention once again on the prospects for a new transmitters-only society, and the possibility of taking active steps towards establishing it. With this end in view, the titles of "British Amateur Radio Transmitters' Society" (BARTS) and "British Amateur Radio Association" (BARA), as the alternative choice, have already been registered. But, for the moment, this is as far as matters have gone.

## NEW QTH's

This space is available for the publication of the addresses of all holders of new U.K. callsigns, as issued, or changes of address of transmitters already licensed. All addresses published here are reprinted in the quarterly issue of the "RADIO AMATEUR CALL BOOK" in preparation. QTH's are inserted as they are received, up to the limit of the space allowance each month. Please write clearly and address on a separate slip to QTH Section.

G2FHF	C. D. Didcott, M.B.E., Elmbridge, Rectory Lane, Appleby Magna, Burton-on-Trent, Staffs.	СЗНІК	M. C. Frakes, 105 Mansfield Road, Warsop, nr. Mansfield, Notts.
G3AGP/A	F. J. Barns, 40 Park Ridings, Hornsey,	G3HIU	F. H. Dewick, Grad.I.E.E., 47 Gloucester Road, Wolverton, Bucks. (Tel.: Wolverton 3270).
G3AKZ	London, N.S. R. T. Glynn, Oberon, Kayte Lane, nr.	G3HIW	F. G. Jarvis, 60 Auckland Road, Ilford, Essex.
	Cheltenham, Glos. (Tel.: Cleeve Hill 98).	G3HIX	C. A. Knight, 53 Belmont Road, Ilford, Essex.
G3CYC	E. D. Ross, 28 Grassmere Avenue, Hounslow, Middlesex.	G3HIZ	I. F Coles, 58 Bateman Road, New
G3CYS	J. B. Walker, 125 Tombridge Crescent, Kinsley, Pontefract, Yorkshire.	GI3HJA	Parks, Leicester. P. J. Flanagan, P.T., Castlederg, Co. Tyrone. D. H. Careless, 5 Clifton Mansions, Welligeste, Pood, Wester, super,
G3DMT	C. Whitcutt, 180 Tynedale Road, Tyseley, Birmingham, 11.	G3HJD	waniscote Road, weston-super-
<b>GW3EMZ</b>	E. V. Arnold, 60 Stratford Road, Milford Haven, Pembrokeshire.	G3HJF	Mare, Somerset.  L. J. Smith, 120 Crest Drive, Enfield, Middlesex.
G3ERE	J. W. Lucas, Magnolia Bay, Radstock Road, Midsomer Norton, nr. Bath,	G3HJG	D. Whiteling, 23 Link Avenue, Urmston, Manchester.
G3ERF	Somerset. C. W. Liversidge, School House,	G3HJK	B. I. Mitchell, 34 Swayfield Avenue,
G3EUZ	Condicote, Cheltenham, Glos.	G3HJS	Dickenson Road, Longsight, Man- chester, 13. (Tel.: RUS. 3987). R. V. Woodford, Osney Hill Farm,
GSEUZ	A. Morris, The Anchorage, Queen Camel, Yeovil, Somerset. (Tel.: Marston Magna 298).	G3HMS	Witney, Oxon. A. T. Appleby, 69 Matilda Street,
G3FUO	C. Pearce, 17 Fairview Avenue, Earley,	<b>G3HPM</b>	Islington, London, N.1.
G3GHH	L. Osborn, 49 Nelson Road, Hornsey, London, N.8.	G3HYL	P. J. Mullock, Poulton Hall, nr. Wrexham, Denbs. (Tel.: Rossett 82). Mrs. M. E. Allen, High Acre, Stone-
G3GNH	F. Lamsley, 59 Canning Road, Weald- stone, Middlesex. (Tel.: HARrow	CHOW	nouse Lane, Combe Down, Bath,
G3GWV	6046). J. L. Murray, 47 Windermere Street,	G3IOW G4HS	Avenue, Ventnor, Isle of Wight.
	Gateshead, 8., Co. Durham. (Tel.: Gateshead 72836).	GM4RF	H. Childs, 8 Huish Terrace, Mitchell Avenue, Ventnor, Isle of Wight.  S. J. Hopper, 3 Kimberley Road, Brighton, 7., Sussex.  A. Maxwell (ex-VS1A1/G2RQ), The Lodge Wightler of t
GI3GXU	Portadown Amateur Transmitting Club, 13 Henry Street, Portadown.	Omina	Lodge, Newhailes, Musselburgh, Midlothian.
G3GZV	Club, 13 Henry Street, Portadown. Sgt. L. J. Norris, No. 2 Married Quarters, R.A.F. Station, Honiley,		CHANGE OF ADDRESS
G3GZZ	nr. Kenilworth, Warks.  A. A. Bevan, 19 Talbot Avenue, Kingswood, Bristol. (Tel.: Bristol	G2AUB	<ul><li>N. I. Neame, 3 Rudyard Road, Brighton 7, Sussex.</li><li>M. F. Long, 46 Headley Way, Head-</li></ul>
G3HAP	73934).	G2CL	ington, Oxford.
	83 Reserve Centre Amateur Radio Club (R.A.F.V.R.), Old Church Lane, Stanmore, Middlesex.	G2HKT	L. R. Hawkesford, 28 Woodfield Road, Kings Heath, Birmingham, 14.
G3HCW	Stamfore, middleser, A. E. Ashby, 40 Eastbourge Terrace, Baghill, Pontefract, Vorkshire. Dr. I. Brown, 58 Crescent Road, Sheffield, 7, Yorkshire. D. M. Cole, Dolberthog, Llandrindod Walls, Dedocribed, Lindrindod Walls, Dedocribed, Standrindod  Stan	G2HNO	L. J. J. Morgan, 25a Wentworth Avenue, West Southbourne, Bourne-
G3HEB	Dr. 1. Brown, 58 Crescent Road, Sheffield, 7, Yorkshire.	G3AGN	mouth. S/Ldr. C. J. Curtis (ex-ZB1BD), 58 Queens Road, Felixstowe, Suffolk.
GW3HEF	Wells, Raunoismie, (161 Liun-	<b>G3AHO</b>	(Tel.: Felixstowe 848). C. Finch, 2 Settle Road, Harold Hill,
G3HFB	drindod Wells 2570).  F. H. Barnes, 2 School House, Darley	G3CHN	Essex.  P. V. Thorn, Staplewards, Buckland
G3HFI	Abbey, Derby. (Tel.: Derby 58070). J. S. Wilkins, 86 Hampstead Road, Brislington, Bristol, 4. (Tel.:	G3CMY	St. Mary, nr. Chard, Somerset. R. W. Rowsell, 18 Oakford Avenue, Weston-super-Mare, Somerset. D. Winterburn, 82 Moyse Avenue, Walshaw, nr. Bury, Lancs.
G3HGY	Bristol 78558). J. E. Francis, 66 Lincroft Crescent,	G3DQQ	Weston-super-Mare, Somerset.  D. Winterburn, 82 Moyse Avenue,
<b>G3HHC</b>	Coventry, Warks. G. C. Eley, North End, Felsted, Chelmsford, Essex.	G3DRS	
<b>G3HHX</b>	East Brighton Short Wave Club, 27	<b>G3ENI</b>	Lane, Hollingworth, nr. Manchester. Lt. Cdr. A. J. R. Pegler, R.N., 4 Broomfield Road, Kew Gardens,
	Warren Avenue, Woodingdean, Brighton, Sussex. (Tel.: Brighton	CZEKD	London. T. R. Acock, 4 Stanley Grove, Weston-
<b>G3HIB</b>	25458). J. Nicholas, 76 Haig Road, Leek,	G3FKR G3GCX	super-Mare, Somerset.
G3HID	Staffs.  F. W. Fox, Armadale, Manor Road, Barrham-on-Sea, Somerset, (Tel.:	G3GES	M. G. Linfoot; 27a Carr Lane, Acomb, York. (Tel.: Yark 78385). E. T. Smith, 102 Wrekin Drive, New
G3HIE	Burnham-on-Sea, Somerset. (Tel.: Burnham-on-Sea 511).  R.E.M.E. Radio Club, Hazebrouck	G3GKZ	M. D. Fowler, 25 Crossway Lane,
G3HIF	Barracks, Arborfield, Reading, Berks A. Reid, 17 Iolanthe Terrace, South	G3GUF	A. E. Buckmaster, 117 Erith Road,
СЗНІН		G3GUG	Belvedere, Kent.  I. P. Bainbridge, Westcombe, Whalley
G3HII	<ul> <li>H. W. J. Ralfs, 67 Meadow Lane,</li> <li>West Derby, Liverpool, 12.</li> <li>C. J. Fox, 69 Feltwood Road, West</li> <li>Derby, Liverpool, 12.</li> </ul>	G3DU	Road, Wilpshire, Blackburn, Lancs. A. E. Hyde, 253 Vernon Road, Old Basford, Nottingham.
	Derby, Liverpool, 12.		Bastord, Nottingham.

## The Month with the Clubs

#### FROM REPORTS RECEIVED

This month we publish reports from 25 Clubs, most of whom have their eyes on the weather with a view to starting portable and outdoor activity for the season. So far they have not received much encouragement!

We also wish to acknowledge receipt of the following Club Circulars and broadsheets: Midland News Letter, Rag-Chew (Worthing), South Manchester Monthly Magazine, and Brighton Link.

Will Secretaries please keep in mind our standing offer to publish good photographs of Club meetings and activities? We are always glad to receive them, for illustrating this feature—and payment is made for all photographs used, by way of a donation to Club funds.

Deadline for next month's reports will be first post on Wednesday, May 16, and June 13 for the July issue. Address your reports to Club Secretary, Short Wave Magazine, 53 Victoria Street, London, S.W.1.

Wrekin Amateup Radio Society.

—This Club meets every Monday, 8 p.m. at the YMCA Canteen, Wellington. A local net also operates on Sundays at 11.30 a.m. and on Mondays and Fridays at 7 p.m. Most local stations take part, on 1820 kc. Local interest is divided between SSB and 420 mc operation.

Aberdeen Amateur Radio Society.—The first exhibition of its kind in Aberdeen will open on May 24, when a display of Amateur Radio equipment will be on display in the Music Hall for three days. It will show a panorama of the various stages in the career of an amateur—from SWL to 150-watt Phone station. GM3ALZ is chief organiser, and the live station will be that of GM2FHH, working under the Club call GM3BSQ. The war-surplus section of the exhibit will be run by GM3ALB. It is hoped that the public will turn up in large numbers and learn more of the story behind Amateur Radio.

Watford & District Radio & Television Society.—Forthcoming events include an exhibition of home-built gear (May 15) and a talk and demonstration on Test Gear by G6GR (June 5). Meetings start at 7.30 p.m. with a half-hour discussion period—at "Cookery Nook," The Parade, Watford.

Slade Radio Society.—Future events are as follows: May 6, Harcourt Trophy D-F Test; May 11, Lecture-Demonstration on Tape Recording; May 25, Exhibition of Members' Gear; June 8, Discussion evening. Birmingham & District Short Wave Society.—Meetings are held at 7.45 p.m. on the second Monday, and visitors are always welcome. The May meeting will comprise a Mock Auction, not the talk mentioned last month, which is deferred until June 11.

West Kent Radio Society.— The Annual Dinner took place recently, some 40 members and guests being present. Other meetings have included a discussion on Field Day and a lecture by G4IB on Symbols Used in Radio. The AGM is on April 11.

Brighton & District Radio Club.—This Club hopes to form a section for members interested in TV, to deal with both constructional and theoretical sides of television receivers. On May 15 and June 12 there will be further mullard film-strip lectures, and on May 22 a general discussion.

Manchester & District Radio Society.—Monthly meetings are held at the Reynolds Hall, College of Technology, Manchester, at 7.30 p.m. on the first Monday of the month, and a cordial invitation is extended to all. The committee is organising a series of lectures for the next twelve months. On May 7 G2HW will talk on Power Packs, and on June 4 G2ALN will discuss HF Beams.

Midland Amateur Radio Society.—At the last meeting Dr. John Simmonds (Physical Research Dept., Birmingham University) gave a most interesting lecture on the new Synchrotron in course of construction at the University. With the aid of lantern slides this machine and its principles were explained to even the less advanced members. Meetings are held on the third Tuesday, 6.45 p.m. at the Imperial Hotel, Birmingham.

Ravensbourne Amateur Radio Club.—The club Tx, G3HEV, is nearing completion, and a portable QRP Tx for field day purposes is also being built by a member. Meetings are on Wednesdays, 7.30 p.m. at Childeric Road School, S.E.14, and membership is now widespread over South London and North West Kent.

Isle of Man Amateur Radio Society.—The AGM and Dinner is to be held on May 9; tickets, of which the numbers are limited, may be obtained from the Hon. Sec. During April a visit was paid to Ronaldsway Airport, where the radio and radar gear was inspected.

Brentwood & District Radio Society.—Mr. J. F. Moseley, G2CIW, secretary of this Club for a long time, is resigning and moving abroad. Please note new secretary's name and address, in panel.

East Surrey Radio Club.—Recent meetings have included a technical discussion, a film show and a talk on BCI and TVI by Mr. Bird of the GPO. The next meeting will be on May, 17, 7.45 p.m. at the Barn Room, 8 Lesbourne Road, Reigate. In a recent report the "G5LJ Trophy" was erroneously described as the "G5LK Trophy." We regret this error.

Reading Radio Society.—At the AGM, recently held, Mr. J. Budd was appointed as Scribe in place of the previous official, Mr. Mercer. The Hon. Sec. continues in office.

The Bedfast Club (W.F.S.R.A.).—This club makes steady progress and has now opened a fund; contributions will be gratefully accepted by the Hon. Sec. A correspondence section has also been formed, and club activities are publicised in Skywire, obtainable from G3AAU at 3d. per copy, plus postage.

Bradford Amateur Radio Society.—Members have benefited by the series of elementary technical lectures, and several candidates were taking the Radio Amateur Examination just held. Meetings will continue throughout the summer, the next

being on May 22, 7.30 p.m. at Cambridge House, 66 Little Horton Lane.

Chester & District Amateur Radio Society.—Well-attended meetings have coped with Clampy Modulation, Mullard film strips, notes on Sound Recording, demonstrations and so on. Future meetings are May 8 (subject to be fixed), May 22 (Workshop Practice), May 29 (Final arrangements for a field day). The Clubroom is now open on Fridays at 8 p.m., when G3GIZ is "aired."

Clifton Amateur Radio Society. -Recent meetings were well attended, and the "Build an O-V-O in One Hour" contest O-V-O in One roun resulted in all competitors making receivers. G3GYZ lectured on D-F work, and members are looking forward to D-F Contests. Forthcoming events— Film Strip lectures, Projection Film Strip lectures, Projection Television, Instrument Calibration. Attendances are higher than

Coventry Amateur Radio Society.—Mr. T. R. Theakston, B.Sc., gave his talk on "Mathe-matics—Why?" in April, and opened new vistas on what many members had previously considered a dull subject. The portable rig for field day use is to be undertaken by members studying for their licences, although the

operation will of course be carried out by licensed members. Next meetings, May 7 and 21, 7.30 p.m. at BTH Social Centre, Holyhead Road.

Gillingham Telecommunica-tions Society.—A new Tx is, being built for use at the Club station, G3GTS, and plans for a field day are well under way. New members will always be welcome at the Medway Technical College, Gardiner Street, Gillingham, at 7.30 p.m. on alternate Tuesdays.

Grafton Radio Society.-Clubs organising parties to visit the Festival of Britain (particularly those from the provinces) are cordially invited to arrange a visit to Grafton, where meetings are held every Monday, Wednesday and Friday. Please advise the Hon. Sec. in advance to facilitate catering arrangements.

Stoke-on-Trent Radio Society. This Club held its AGM recently, and indications are that it is developing satisfactorily. The financial position is sound and the membership is increasing. The transmitter (G3GBU) is active on the 3.5 mc band. Further demonstrations of sound, transmitting and television equipment will be given shortly—all local enthusiasts welcome.

Gravesend Amateur Radio Society.—This club has now acquired a shack, thanks to the generosity of G6VC, and it is hoped to get a transmitter on the air quite soon. Preparations for field day work are in hand, even to the extent of carrying out a dummy run on May 6. Recent programmes have included a debate on Receivers and a talk on Modulation Methods by G6BO.

Chesterfield Model Engineering and Radio Society.—This club now meets in the Hartington Room, Bradbury Hall, 7.30 p.m. on alternate Tuesdays. Recent talks have concerned TV and Radio Control of Models. Morse classes are being arranged and will be held in the Club Workshop. Two forthcoming local exhibitions will see the society on show. Next meetings: May 8 and 22.

Shefford & District Radio Society.—The Club Tx. G3F JE, is now on the Top Band, and is making progress towards 144 mc and 420 mc as well. Recent meetings have heard a talk by G2DPQ on Aerial Coupling and seen a demonstration by G2DUS of his 2-metre rig. Talks on Radar and Centimetre Technique and also in progress. The 13-cm band is being explored by three Shefford & District band is being explored by three members, who have "Heath Robinson" rigs under construction after successful trials.

### NAMES AND ADDRESSES OF CLUB SECRETARIES REPORTING IN THIS ISSUE:

NAMES AND ADDRESSES OF CLUB SECRETARIES REPORTING IN THIS ISSUE:

ABERDEEN: G. M. Jamieson, 66 Elmfield Avenue, Aberdeen.

BIRMINGHAM: W. V. Shepard, 174 Gristhorpe Road, Selly Oak, Birmingham 29.

BRADFORD: V. W. Sowen, G2BYC; Rushwood, Grange Park Drive, Cottingley, Bingley.

BRENTWOOD: J. F. Moseley, G2CIW, 45 Geoffrey Avenue, Harold Park, Romford.

BRIGHTON: R. T. Parsons, 14 Carlyle Avenue, Brighton 7.

CHESTER: W. Lloyd, 124 Tarvin Road, Chester.

CHESTERIFIELD: K. Robinson, G3BHQ, 51 Hill Top Road, Old Whittington, Chesterfield.

CLIFTON: W. A. Martin, G3FVG, 21 Brixton Hill, London, S.W.2.

COVENTRY: K. Lines, G3FOH, 142 Shorncliffe Road, Coventry.

EAST SURREY: L. Knight, G5LK, Radiohme, Madeira Walk, Reigate.

GILLINGHAM: C. E. Pellatt, G2FAQ, 101 Boundary Road, Chatham.

GRAFTON: W. H. C. Jennings, G2AHB, Grafton LCC School, Eburne Road, London, N.7.

GRAVESEND: R. Appleton, 23 Laurel Avenue, Gravesend.

ISLE OF MAN: H. Grist, GD3FBS, Broadway House, Douglas, I.O.M.

MANCHESTER: H. Marshall, G4ND, 14 Greenway Close, Sale.

MIDLAND: H. B. Bligh, 52 Norman Road, Birmingham 31.

RAVENSBOURNE: J. Wilshaw, 4 Station Road, Bromley, Kent.

READING: L. Hensford, G2BHS, 30 Boston Avenue, Reading.

SHEFFORD: N. A. Eaton, 25 Stanford Road, Shefford, Beds.

SHADE: C. N. Smart, 110 Woolmore Road, Birmingham 23.

STOKE-ON-TRENT: K. H. Parkes, G3EHM, 159 Belgrave Road, Longton, Stoke-on-Trent.

WATFORD: R. W. Bailey, G2QB, 32 Cassiobury Drive, Watford.

WEST KENT: L. King, G4IB, Glenisla, Maidstone Road, Lower Green, Pembury, Kent.

WF.S.R.A. (Bedfast Club): J. Woodward, G3GYR, 6 Council Houses, Rode Heath, Stoke-on-Trent.

WREKIN: J. C. Tranter, G3BQQ, 78 New Street, Wellington, Salop.

#### THE 1951 R.A.E.

The Radio Amateurs' Examination for this year was held on May 2, at examination centres all over the country (and at-many places abroad), but the results will not be out for some months yet, nor have we at this moment any information as to the numbers sitting or the paper which was set.

## THE RADIO & ELECTRICAL MART

## OF 253-B PORTOBELLO ROAD, LONDON, W.11

Remember money back guarantee. Phone: Park 6026 Please add postage when writing.

Valves. 6Q7GT, 8/6; VR150, 8/6; 9003, 6/-; 6K7, 7/6; 954, 955, 4/6; 6C8, 8/6 each; 1S5-IS4, 8/6; 1T4-IR5, 8/6. Y63 Tuning Eye, 8/6; 354, 6AG5, 9/6; 117Z6, 12/6. 6SH7's better than EF50's, 5/-. Post 6d.

Selenium Rectifiers. 120mA, 8/6. F.W. 6 or 12/11/8/6 disease.

12v 1A, 8/6, ditto \( \frac{1}{2} \) amp, 6/-, 6 or 12v. 4A, 26/-.

Post paid.

New and Boxed P.M. Speakers 61in., 14/6 each. 8in., 17/6 each, plus I/- postage.

New IN34 Germaniam Crystal Diode with

New IN34 Germaniam Crystal Diode with wire ends, 5/6, P.P.
Type R1350 Receiver Power Pack. In grey steel cage 8" x 9" x 6½", contains two separate complete power units with outputs of 390v at 80 mA and 300v at 60mA. Each with 6.3v 3A LT. Price £4/12/6.

Mains Transformers. Input, 200/240v, output 6.3v 1.5A, 9/0. Post 10d. 300-0-300v, 80mA, 6.3v 3.5A, 5v 2.5A, 23/6, also 350-0-350v, at same price, post 1/-. One Year's Guarantee.

TU9B Units. Complete in black crackle cases, 17/6. Carriage paid.

R1132A. We have a few of these splendid 10v Receivers 100/120mcs, new, £4/19/6. Carriage and Packing, 10/-.

and Packing, 10/-.

RF24 Units. Converted to 28 mcs band, variable tuned with 100-I geared SM. dial. Complete with plug and leads for immediate use. £2/15/0. Post paid.

A.M. Mains Transformers. Input 200/250. Output 525-0-525v 250mA. 6.3v 4.5A, 5v 3A, 35/-.

Meters. M/C 0-300v. 2in. 10/-, 0-500 Microamp. 2in. 10/6 Post 6d. New G.E.C. Trans Double Wound. 250 watt, 230/115v. in grey steel cases, 47/6. Carriage paid. Army Practise Morse Key and Buzzer set, new and boxed 5/6 P.P.

new and boxed 5/6 P.P. Signal Generator. 200mcs. Easily converted to 144mcs. or T.V. Band. Complete with 6v. Vibrator Pack in Black Metal Case. 34/- post paid. Sig. Gen. only 12/6 P.P. with circuit. Admiralty S.M. Dial, 33in. 100.1 with Vernier white Ivorine Dial 0-100. Worm Driven. Beautifully made. New and Boxed. 8/6 post paid. Deaf Aid Miniature Valves. DL72 and CK512AX New 9r., P.P. 34in. Scope Tubes VCR138/ECR35. New and Boxed, 20/-; 1/6 P.P. Westinghouse ImA Meter Bridge Rect. 8/6, P.P. Army Carbon Microphone with switch, 4/6, P.P. Trans. to match, 3/6 P.P. Britool 0-9 BA Tool Kits, Chrome Alloy Steel, 26/-, P.P.

26/-, P.P.
New Ultra 12in. Elliptical Energised Speakers, 400 ohm, with transformer, 22/6, P.P.
Microphones with Switch, 6/6, P.P.
Transformer to match, 5/- P.P.

Army Day and Night 6 volts Signalling Lamps 4in. dia. with morse key and steel rods stand—complete in metal case,  $8 \times 8 \frac{1}{8} \times 6 \sin s$ . 13/6 P.P. RCA 100 kc Crystals, 1st Grade, 25/6, P.P. New odd Freq. Crystals between 6 to 8mcs 3/6 each P.P.

#### SPEAKERS.

5in. Goodmans P.M. 2/3 ohms, 13/6 each. 6in. Truvox P.M. 2/3 ohms, 13/9 each. 8in. Plessey P.M. Lightweight 2/3 ohms, 13/6 each.

Invicta Speaker cabinets with carrying handle size 17ins. x 17ins. x 6ins. to take a 10in. speaker unit. SPRAYED BROWN, 13/6 each. We can quote for a speaker suitable for above on request.

#### METAL RECTIFIERS.

L.T. 2 volt ½ amp, 5/- each. L.T. 12 volt ½ amp, 1/--each. H.T. 300 volt 80 M/A, 4/9 each. H.T. 280 volt -60 M/A, 4/6 each.

#### **VOLUME CONTROLS.**

:1, 1 and 1 and 2 Meg. Morganite with switch, 4/3 each-2K ohms, 3K ohms, 5K ohms, 25K ohms, less switch-I /6 each.

#### MOULDED MICA CONDENSERS.

..0001, .0002, .0003, .0005, .001, .0004, .0008, .00027, ·4/- doz.

Buzzers for battery working, suitable for doors etc., 1/6 each. Bell push with warning light, numerous uses, ideal for offices, 1/6 each.

#### **VALVES. GUARANTEED NEW AND BOXED.**

*VU120	4/-	2X2	4/-	EF8	7/6
7193		CV6	1/9	EF36	7/-
215SG	4/-	VR54	5/-	EK32	7/6
YUIII	5/	MS/PEN	7/6	6C6	8/6
:SP41	5/-	7Q7	7 /-	DLSIO	6/-
:SP61	3/6	PEN220A	4/-	VS68	6/-
E1148	2/-	VT61A	2/-	CV73	5/-
2050	6/9	. 37	4/9	6G6G	7/9

POST ORDERS ONLY. C.W.O. or C.O.D. CARRIAGE PAID ON ALL ORDERS OVER £2.

#### ALPHA RADIO SUPPLY CO.

5/6, Vince's Chas., Victoria Square, LEEDS I

#### ALL GOODS IN FACTORY CONDITION IMMEDIATE SERVICE.

AR88 SPARES. We can supply most spares for these receivers and will be pleased to quote. Please

these receivers and will be pleased to quote. Please state your exact requirements.

RECEIVERS TYPE 3584. Brand new, less valves and Pye strip. Wired for 9 EF50 and 7 octal valves with hundreds of resistors, condensers, etc. Also included are multi-contact relays, pots, gear box, motor, drive and dial. Brand new in metal case, this unit is outstanding value at 38/6 plus 5/- carriage.

QUARTZ CRYSTALS. Western Electric 400 Kc/s jin. 2-pin, 2/6 each. HUNDREDS OF ODD CRYSTALS OFFERED AT 2/- each. SEND FOR LISTS. EX-GOV. VALVES, NEW, BOXED. EF50, 6/6; SP61, 3/6; EA50, 3/-; EB34, 2/6; EBC33, EF36, 5/-. AFOIL JP : EASU, 3/-; EB34, 2/6; EBG33, EF36, 5/-, METAL METER BOXES. 6in, x 3in, x 3in, For 2½in, meter. Chromium handle. Rubber feet. Grey finish. Louvred top and side. One co-ax and two 2-pin sockets. Wafer switch with pointer knob, Fitted diode holder and a score of ½, 1, and 2 watt resistors, condensers, etc. Supplied with plugs, 6/6 plus 1/6 carriage.

plus 1/6 carriage.

POWER UNITS. Grey aluminium chassis 8in. x 6in. x 2±in. Includes two 4 mf 600 V working oil-filled condensers, 300 V 60 m/a metal rectifier, 20K pot, smoothing choke and other components. 80 V high frequency input. Brand new. 8/6 plus 1/c arriage.

"PYE" 45 Mc/s STRIPS. The complete TV Receiver, employing 6 EF50s and 1 EA50. Brand new, less valves. A definite bargain at 38/6 plus 1/6 carriage. less valves. A definite bargain at 38 /6 plus 1/6 carriage. CONTROL UNITS. In metal box 9in. x 5in. x 4jin., containing 4 pots, wafer switch, toggle switch, knobs, resistors, condensers, etc. Brand new, 3/9 plus 1/- pos. INDICATOR UNITS. Complete with VCR97 in mu-metal shield. This 2! valve unit is offered less valves at the value of the VCR97, mu-metal shield, holder, and mask, which means that the unit itself with its hundreds of useful components is given to you for nothing. Supplied in original transit case at the low price of 47 /6 plus 6/- carriage.

RADIO MAIL 74 Mansfield Road, Nottingham

Short Wave Magazine, Volume IX

### LYONS RADIO LTD.

TEST SETS TYPE 74. Consists of a special purpose oscilloscope that requires but little alteration to convert it into a first class standard oscilloscope. Fitted with a built-in 50 cycle power pack for 230v A.C. mains input, a 3in. C.R. Tube (VCR139) and 11 valves including VU120, 524, VR65's, 615, VR92, etc. Controls are "X shift," "Y shift," "Brilliance," "Focus," "Recurrence," etc. Complete in metal case 19 x 12 x 84ins. In good condition and tested before despatch. Price £6/19/6, carriage 15/-, (5/6 returnable on crate).

SELENIUM RECTIFIERS. Half wave 250v. 50mA. Price 5/6 post paid.

R.F. UNITS TYPE 25 or 24. These well known converter units complete with valves, store soiled but otherwise in good condition. Price 19/6, postage 1/9.

MOTOR GENERATOR TYPE J. Input 12v. D.C. Outputs; 6v. at 5A., 150v. at 10mA., 30v. at 70mA. intermittently. Wound fields, R.F. condensers fitted across each commutator. In perfect working order. Price 18/-, carriage 4/-.

BENDIX TRANSMITTERS TYPE T12. For modifying as a 20, 40 and 80 metre Tx. in varying condition from 35/-. For callers only.

VALVE EQUIVALENTS MANUAL. Includes Services and commercial types. 3/2 post paid.

MAGNETIC TAPE RECORDER construction manual. 3/8 post paid.

3 GOLDHAWK ROAD (Dept. MS), SHEPHERDS BUSH, LONDON, W.12

Telephone: Shepherds Bush 1729

## RADIO SUPPLY CO.

34. Hanover Street, Park Lane, Leeds.
BRAND NEW GUARANTEED GOODS

## G2ACC OFFERS YOU.

## An Efficient Amateur Service

AVO - BELLING LEE - BRIMAR
B.T.H. - BULGIN - COSSOR
DENCO - DUBILIER - EDISWAN
EDDYSTONE - E.M.I. - ERIE
G.E.C.-HAMRAD-J.B.- LABGEAR
MAZDA - MULLARD - Q.C.C.
Q-MAX-RAYMART-ROTHERMEL
TAYLOR - TELCON - T.C.C.
V A R L E Y - WESTINGHOUSE
WEARITE - WODEN, ETC.

MORE AND MORE AMATEURS LOOKING OUT FOR A BETTER SERVICE ARE BECOMING REGULAR CLIENTS. WHEN YOU WANT THE BEST MAKES WITH PROMPT ATTENTION " DIRECT YOUR BEAM" TO US,

# Southern Rad o & Electrical Supplies 85 FISHERTON STREET, SALISBURY, WILTS.

Telephone: Salisbury 2108

## **RECEIVER TYPE 25**

(TR1196)

Makes an ideal basis for an all-wave receiver and is supplied with full conversion data.

Is fitted with 6 valves, types EF36 (2), EF39 (2), EK32 and EBC33. An excellent article on this set appeared in last month's Practical Wireless.

140 only available.

Price 39/6, plus 1/6 postage.

Owing to enormous advances in buying costs we recommend you to buy now and save money. These sets will be absolutely unobtainable in a few months time.

## H.P. RADIO SERVICES LTD.

Britain's Leading Radio Mail Order House,

55, County Road, Walton, Liverpool 4

Tel. Aintree 1445.

Established 1935

## Some good investments

METERS: 2in. M.C. Ammeter 50-0-50 A., 51-, 10-20 A., 51-, post 6d. D.C. M.C. Ironclad Voltmeters, G.E.C., 4in. Switch B., 0-40 A. and 0-60 V., 351- each, post 21-; 5in. Switch Bd. meters, A.C., 0-300 V. and 0-50 A., 351- each, post 21-, 4in., M.I. 0-25 amps, Ironclad, 251-, post 21-Cell testing Voltmeters, M.C. 3-0-3V. in leather case, Evershed and Walsall, 151-, post 116.

RELAYS: G.P.O. bank of 20 100-ohm. relays, enclosed in metal case, 101-, post 21-. G.P.O. relays in circular metal cases, as new, operate on-6-12 V. 30 ohms 2 S.P.C.O. contacts 165 ohms, D.P.C.O. contacts 1,000 ohms, 2,000 ohms, both 2-S.P.C.O. contacts 2/6 each, or 251- doz., post 6d. each relay.

INDICATOR UNITS, TYPE 6: New and in Transit

INDICATOR UNITS, TYPE 6: New and in Transit case with V.C.R. 97 Cathode Ray Tube EF50 and EB34 valves, Hood, Dipole, etc., an interesting parcel of components for the Amateur, 75 /-, carriage 7/6.

MICROPHONES: Table type, in adjustable frame, sound power model needing no battery, brand new on solid base with on/off switch, 8/6, post 1/6.

solid base with on/off switch, 8/6, post 1/6.

MORSE KEYS: A.M. type on bakelite base, precisionmade with insulated knob, 2/6, post 9d. Practice Buzzer in
metal case, 2/-. G.P.O. twin-coil Buzzer, 2/6, post 9d.
Iny Townsend High Note Wavemeter-type Buzzer, 5/-.
MAGNETS: Swift Levick S.L.S. 36 circular horsehose
lins, dia, in, thick, jin. Polar gap, drilled poles, weight
20z., lift 3lb., 2/6 each. Alni disc Magnets in dia, jin.
thick, 3/16 in centre hole, 3/6. D.C. Electro Magnets,
twin coil, weight 10oz., lift 4lb. on 6 V., 3lb. on 4 V. and
1/1b. on 2 V., new surplus, 5/-, post 6d.
MERCURY SOLENOID SWITCHES: New and
boxed 15 A. size, 5/-, post 1/-. Dewar Key Switches 7-pole
C.O., 3/6. Yaxley 3-pole 3-way or 1-pole 8-way, 2/- each,
post 6d.

post 6d.

BATTERY CHARGERS: Switchboards, Dynar

Motors, Alternators, Lighting Plants, Motor Pul

Rotary Converters in stock. Send us your enquiries.

#### ELECTRADIX RADIOS

214 QUEENSTOWN ROAD, LONDON, S.W.8

Telephone: MACaulay 2159

```
MAINS TRANSFORMERS, SCREENED, FULLY INTERLEAVED
HAM Shronded— AND IMPREGNATED
    Haif Shrouded-
                                                                                                                                                                                           led — AND IMPERSHATED
INDUI 200/250V. Output 250/0/250v. 60 m/a.
6-3v 3 amps, 5v 2 amps
Windings as above, 4v 4 amps, 4v 2 amps
Imput 200/250v. Output 250/0/250v. 80 m/s
Imput 200/250v. Output 350/0/350v. 80 m/s
Imput 200/250v. Output 350/0/350v. 80 m/s
Imput 200/250v. Output 250/0/250v. 100 m/s
Imput 200/250v. Output 350/0/350v. 100 m/s
Imput 200/250v. Output 350/0/350v. 100 m/s
Imput 200/250v. Output 350/0/350v. 100 m/s
                                                                                                                                                                                                                                                                                                                                                                                                                                                                                                                                                                                                                                                                                                                                                                                                                                                                                                   18/6
18/9
21/-
21/-
21/-
23/-
23/-
23/-
        FF FI 40
    H.S.2.
H.S.30.
        H B 80X
H.8.3.X. Input 200/250v. Output 350/0/350v. 100 m/a
F.8.12. Input 200/250v. Output 250/0/250v. 80 m/a
F.8.3.6. Input 200/250v. Output 300/0/350v. 80 m/a
F.8.3.8. Input 200/250v. Output 300/0/350v. 80 m/a
F.8.3.X. Input 200/250v. Output 300/0/350v. 80 m/a
F.8.3.X. Input 200/250v. Output 300/0/350v. 100 m/a
F.8.3.X. Input 200/250v. Output 300/0/350v. 100 m/a
F.8.3.X. Input 200/250v. Output 300/0/350v. 100 m/a
F.8.4.S. Input 200/250v. Output 300/0/350v. 100 m/a
F.8.4.S. Input 200/250v. Output 300/0/350v. 200 m/a
6.3v 4 amps C.T. 6.3v 4 amps. 5.4-0v at 2 amps.
F.3.0.X. Input 200/250v. Output 250/0/250v. 80 m/a
6.3v 6 amps C.T. 5v 3 amps. Half-shrouded
F.3.0.X. Input 200/250v. Output 300/0/30v. 80 m/a
6.3v 7 amps. 5v 2 amps.
F.3.0.X. Input 200/250v. Output 350/0/350v. 150 m/a
6.3v 3 amps C.T. 6.3v 2 amps C.T. 5v 3 amps Flaff-shrouded
F.3.0.X. Input 200/250v. Output 350/0/350v. 150 m/a
6.3v 2 amps C.T. 6.3v 2 amps C.T. 5v 3 amps Flaff-shrouded
F.3.0.X. Input 200/250v. Output 350/0/350v. 150 m/a
6.3v 2 amps C.T. 6.3v 2 amps C.T. 5v 3 amps Flaff-shrouded
F.3.5v 2 amps C.T. 6.3v 2 amps C.T. 5v 3 amps Flaff-shrouded
F.3.5v 2 amps C.T. 6.3v 2 amps C.T. 5v 3 amps Flaff-shrouded
F.3.5v 3 amps C.T. 6.3v 2 amps C.T. 5v 3 amps Flaff-shrouded
F.3.5v 3 amps C.T. 6.3v 2 amps C.T. 5v 3 amps Flaff-shrouded
F.3.5v 3 amps C.T. 6.3v 2 amps C.T. 5v 3 amps Flaff-shrouded
F.3.5v 3 amps C.T. 6.3v 2 amps C.T. 5v 3 amps Flaff-shrouded
F.3.5v 3 amps C.T. 6.3v 2 amps C.T. 5v 3 amps Flaff-shrouded
F.3.5v 3 amps C.T. 6.3v 2 amps C.T. 5v 3 amps Flaff-shrouded
F.3.5v 3 amps C.T. 6.3v 2 amps C.T. 5v 3 amps C.T. 6.3v 2 amps C.T. 6.3
        Fully Shrouded
F.S.2. In
                                                                                                                                                                                                                                                                                                                                                                                                                                                                                                                                                                                                                                                                                                                                                                                                                                                                                                   23/-
23/-
23/-
25/9
25/9
25/9
                                                                                                                                                                                                                                                                                                                                                                                                                                                                                                                                                                                                                                                                                                                                                                                                                                                                                                            61/-
                                                                                                                                                                                                                                                                                                                                                                                                                                                                                                                                                                                                                                                                                                                                                                                                                                                                                                            81/9
                                                                                                                                                                                                                                                                                                                                                                                                                                                                                                                                                                                                                                                                                                                                                                                                                                                                                                            20/9
                                                                                                                                                                                                                                                                                                                                                                                                                                                                                                                                                                                                                                                                                                                                                                                                                                                                                                            93/-
                                                                                                                                                                                                                                                                                                                                                                                                                                                                                                                                                                                                                                                                                                                                                                                                                                                                                                            84/9
    ### FILAMENT TRANSPORMERS

Input 200/250v. 6-3v at 10 amp. 5v at 10 amp. 10 v at 5 amp. 12-6v at 15 amp. 10 v at 5 amp. 10 v at 10 amp. 10
```

H. ASHWORTH (Dept. S.W.) 676 Great Horion Road, Bradford, Yorks.

YOU CAN RELY ON US FOR BRAND NEW, CLEAN COMPETITIVE COMPONENTS. IMMEDIATE DISPATCH.

#### VALVES

NALVES
In addition to our large stock we again have a few of
the following:—6.6. (Metal), 111-; 6C5gt., 71-,
ECC32, 816; EL32, (Mullard), 716; 774, 716; VU39a,
81-; EL35, 716; 12K7gt., 1016; EF39, 101-; 6D6,
81-; EB41, 716; EL42, 716; 6A6K, 816; 6K6, 716;
KTZ41, 81-; 25Z5, 1016; 77, 716; U78, 101-;
N37, 101-; D77, 716; 594, 51-; 6K7m., 81-; CV1141,
4v Thyratron, 51-.

MINIATURE SHORT WAVE TUNING CON-DENSERS. 25 Pf. Single Section, Ceramic. Size \$\frac{1}{2} \times 1\frac{1}{2} \times 1\frac{1}{2} \times 1\frac{1}{2} \times 1 \frac{1}{2} \times 1 \frac{1

AUDIO CHOKES. New 5000v. ohms. 10/6.

FILAMENT TRANSFORMERS

Finished in green crackle and of very small dimensions 210/240v to 6.3v at 1.5a, 8/6; 210/240v to 4v 3a, 12/6; 210/240v to 12v 3a, 8/6; 210/240v to 6.3v 3a, 12/6. SELENIUM RECTIFIERS.

250v, 35m/a 3/6. 250v at 60m/a. New and checked at this rating, 5/6 each. 12v., 1½a. 7/6. 12v. 5m/a meter rectifiers, 1/- each.

#### SPEAKER TRANSFORMERS

Goodmans, 55: 1, 4/6; midget mains pentode, 3/9; super midget for personals to match 354, DL92, 4/3. TWIN-GANGS

.0005mfd New, Complete with slow-motion drive and drum, rubber mounting, standard size, 1016.
Don't forget some postage, chaps.

#### RADIO SERVICING CO.

Dept. M/O, 444 Wandsworth Road, Clapham, S.W.8 MACaulay 4155

CATALOGUE No. 7 available, 21d. stamp 77, 77A, 168, 169 Buses. 100 yds Wandsworth Road S.R. Station. Open till 6.30 p.m., I o'clock Wednesday

## P.C.A. RADIO

HALLICRAFTERS. B.C.610 (or HT.4B) operating over 2 Mc to 18 Mc and modified for 21 and 28 Mc. Crystal and VFO on all bands complete with speech amplifier, antenna tuning unit, exciter units and coils for all bands, set of x-tals specially made for BC.610 and new valves.

AMERICAN ULTRA High Frequency Transceivers UFI, UF2, 60-75 mc.

TRANSMITTERS No. 12. With coupling units, remote control, microphone, etc.

S.27's, AR.77's, HRO's with power pack and coils. NC.200, NC.45 (540kc-30 mc AC/DC supplied).

All above items in excellent working condition with new valves, working demonstration on request.

TX VALVES. 803, 805, 807, 814, 861, 866A, 6L6M and many others.

arge stock of transmitting condensers, crystals and other components. Alignment and repair of communication receivers and all other amateur equipment undertaken.

## P.C.A. RADIO

Transmitter Div.: Cambridge Grove, The Arches, Hammersmith, W.6. Tel. RIV 3279. Receiver Div.: 170 Goldhawk Road, Shepherds Bush, W.12. Tel. SHE 4946.

#### WANTED

Cash waiting. BC 221's, BC 610's, BC 348's, AR 88's, S 27's, S 36's, S 37's, also 807's, 813's, 250 TH's. We pay highest prices. Write, 'phone or wire full description, condition and appearance. We will then make our offer and arrange either to collect or send special crates for forwarding together with full instructions. Now is the time to turn that spare gear into hard cash!

## PANDA RADIO CO. 58, SCHOOL LANE, ROCHDALE

Tel. 47861. 'Grams: PANDA, Rochdale.

NEW BOXED VALVES, OA4G, 12/6; 1R5, IT4, 1S5, 3S4, 6C6, 6D6, VP2B, TDD2A, PEN220A, KTW63, EF39, EBC33, MS/PEN, VP133, 8/6; 1L4, 3A4, 3Q4, 6K7M, 6X5GT, 6C4, ATP4, 7/6; EF36, 6AC7M, 6K7G, 9002, 6/6; 6C5GT, 9D2, 5/-; 6J5GT, 954, 955, 3/6. UNBOXED BUT GUARANTEED, TT11, EF36 (Canadian) 4/- each or 6 for £1. EF50, EF54, EC52, 6/6. 500 kc's Crystals, on small TX Chassis with valveholders, Coils, etc. 8/6. Send Stamp for Comprehensive List. Please add postage on orders under £1.

ELECTRAD RADIO

64, Gt. Victoria Street, Belfast, N.I.



SOLE MANUFACTURERS

FRANCIS & LEWIS

ENGINEERS

68 PRESTBURY ROAD

CHELTENHAM

53882

## Barnes Rad. - Elec. & Wholesale Co. 12 Pipers Row, Wolverhampton, (Central)

12 Pipers Row, Wolverhampton, (Central) Micro switches (normally open) 5 amp. 4/6; normally closed 4/-; Set of Transmitter coils in box P.A. 100 watt, fixed and variable, 12 coils 160-20 metres, 30/- csplete; 12/6 less valves; \$\frac{1}{2}\text{silver} plated wire} \]; Amplifiers Al134 2-valve battery type new, 30/- complete; 12/6 less valves; \$\frac{1}{2}\text{in.} stand off insulators only 4/- doz.; new M.C. mikes with switch and handle holder, 10/-; Very few R1116 all-wave battery double superhets left — £11 tested 8v. Leaflet 3d.; V.C.R. Mu-metal screens 5/-; Q.P.21 Valves 8/6; Muirhead 2-pole 25-way 3 amprotary switches, ideal train controllers or meter work 10/-; Transmitter portion of T.R.9 unit; less valves; salvaged; with meters 15/- bargain; Huge stocks for callers; are you on mailing list? (6d.); new L.F. transformers, Ferranti A.F.3 5/-; Jones plugs and sockets all sizes.

#### SMALL ADVERTISEMENTS

9d. per word, minimum charge 12/-. No series discount; all charges payable with order. Insertions of radio interest only accepted. Add 25% for Bold Face (Heavy Type). No responsibility accepted for errors.

#### TRADE

METALWORK. All types cabinets, chassis, Metal Works Ltd., (G4BI) Chapman Street, Loughborough, Leics.

QSL'S and LOGS by MINERVA. The best Sthere are. Samples from Minerva Press, Gueens Road, Brentwood, Essex.

WANTED: RCA speech amplifiers type MI-11220 J or K; Offers stating quantity and price to PCA Radio, The Arches, Cambridge Grove, N.6.

WANTED: BC-610 Hallicrafter transmitters, SX-28's, AR-88's, HRO's, Receivers and spare parts for above. Best prices. Write Box: 864, c/o Spiers Service, 69 Fleet Street, E.C.4.

OSL CARDS AND LOG BOOKS. AP-ATKINSON BROS., PRINTERS, ELLAND, YORKS.

AR88's WANTED. Good prices paid. Also 805, 807, 813, 832 and 833A. Your own price. New Ex-WD only. Box: 906.

CRYSTAL Microphone Inserts (Cosmocord Mic-6) Guaranteed brand new. 15/6 post free. Radio-Aid Ltd., 29 Market Street, Watford. (Phone Watford 5988).

WANTED 6SN7GT'S in makers' cartons 6/- each offered. Also acceptable if new and unboxed at 4/6 each. Any quantity purchased. Box 922.

FESTIVAL YEAR. SEND A "FESTIVAL QSL"—printed in two colours on ART card. 250 for 25/-. only, from G6MN, Printer, Worksop.

ELECTRONIC Organ construction data: Component values, practical layout, etc. Further details—C. S. Co., 10A, Duke Street, Darlington.

Short Wave Magazine, May 1951

Phone

#### SMALL ADVERTISEMENTS TRADE-continued

WANTED. 3 American C.R. Tubes type 7FP7, 7FP5, or similar. New, or used in good condition. Good price paid. Box: 924.

WANTED. New or nearly new Receiver AR88D or AR88LF. Also frequency meter BC221. Also Radar scanning aerial. Good prices paid.

A wide range of components and valves available from stock. Our 1951 catalogue sent free upon request. M. Watts & Co. 8 Baker Street, Weybridge,

INDIVIDUAL service covers details, calibration, conversions all equipments and surplus; also supply and construction. S.A.E. A. J. Schofield, A.M.I.E.E., 3 Sussex Chambers, Havelock Road, Hastings.

#### AGENCIES

LONDON REPRESENTATION offered to Pro-vincial Firm of repute requiring good office address and all facilities, convenient City and West End. All commissions undertaken. Box No. 900.

#### READERS' ADVERTISEMENTS

3d. per word, min. charge 5/-, payable with order. Box numbers 1/6 extra.

OSCILLOSCOPE for sale.—Type 6.E indicator unit converted to oscilloscope, 230 volts AC operation, time-base, continously variable 2-20,000 e/s, single amplifier, input sockets for AC/DC and amplifier, new VCR. 97 tube. Controls - focus, brilliance, amplifier gain, time-base capacity, time-base resistance, "X" amplitude, pre-set "X" and "Y" shifts. No reasonable offer refused. 62 Belmore Road, Thorpe, Norwich, Norfolk.

RCA transmitter, type ET4336 in excellent condition. TVI traps and chokes available if required. First £27 10 0 secures. Mortimer, Townhead Road, Dore, Sheffield.

HRO coils, set low frequency range, 5 coils to 2050 kc, £10 Box: 919.

U.S. miniature crystals 4852.5, 5500, 5780, 7306.67, (3 of), 7478.3 8000 kc. 7/6 each or will exchange lot for B7G Vac. mounted 5 mc crystal. Hill, 2 Bedford Place, Maidstone.

WANTED Bendix type collapsible masts, tripod mounted, also DST100 receiver. Quote best price. Captain Casey, American Embassy, Olso, Norway.

1116A receiver, good working condition,

## **NOW AVAILABLE!!!**

A Special Candler Course for all desiring to pass the G.P.O. MORSE CODE TEST

for securing an Amateur Transmitting Licence.

The course includes all essential training to enable the average student to be successful. The fee is reasonable too.

Please send for the

#### CANDLER "BOOK OF FACTS"

stating which of the following courses you are interested in:

- (1) Special Course for G.P.O. Morse Code test for Amateur Transmitting
- (2) Candler Junior Course for Beginners.
- (3) Candler Advanced Course for Operators who desire to increase their speeds and accuracy.

#### THE CANDLER SYSTEM Co., (55 S.W.) 121 KINGSWAY, LONDON, W.C.2

Candler System Company, Denver, Colorado, U.S.A.

OUTPUT TRANSFORMERS. Parallel P/P 6L6's to 200 and 500 ohms. Secondaries 50-75 watts output size 4½ x 5 x 5ins. Brand New. 17/6 

MODULATION TRANSFORMERS. U.S.A. manf. Potted. P/P 211 to single 221 Ratio 1 to 1.2 100 watt size. Suitable P/P 807's to 807 single 6/-DRIVER TRANSFORMERS. Class B. Suitable 6L6 to P/P 807's with monitor windings. ... OUTPUT TRANSFORMERS. P/P 3 ratio 45 m/a twice. 32-1. 55-1. 80-1. Brand new and DUTPUT TRANSFORMERS. 60 m/a 3 ratio 32-1. 55-1 80-1. Brand new and boxed. ... 5/-OUTPUT TRANSFORMERS. 60m/a 6V6 to 30 ohms Speaker. Brand new and boxed. 4/6 465 IF'S TRANSFORMERS Standard Size.

CONDENSERS. 6Mfd. 2000v test ... 3/-CONDENSERS. I Mfd. 1500v Wkg. Cornell Dubilier Porcelain insulated Terminals. 42 x 13 x 1in. Ideal for Scopes. ... 2/6 HAND MIKES. Moving Coil with switch.

Please add something for Postage. MONEY BACK GUARANTEE. Send P.C. for

## RADIO MAIL ORDER COMPANY

64-65 Church Lane, Wolverhampton.

### "GLOBE-KING"

Short Wave Kits and Components. Production fully booked up until new series commence Autumn, 1951. Watch this Magazine for later announcements:

> JOHNSONS (Radio), MACCLESFIELD.

## METER CASES



4"×4"×41" of Ridged Steel construction. Black or Grey, 5/8 each. Post Free. Meter Holes cut to size 6d.

## BURN ENGINEERING 8 · VICTORIA ST · LIVERPOOL · 2

## BRASS, COPPER, DURAL, ALUMINIUM, BRONZE

ROD, BAR, SHEET, TUBE, STRIP, WIRE

3.000 Standard Stock Sizes NO QUANTITY TOO SMALL

List on Application

H. ROLLET & CO. LTD.

6 Chesham Place, S.W.1. SLOane 3463

Liverpool, Kirkby Estate Simonswood 3271

#### **ROCK RADIO (G3LN)**

ROCK RADIO (G3LN)

DURAL TUBE. 1½ x 20, 6d. ft.; ½ x 16, 7d.; ½ x 16, 6d.; ½ x 20, 4d.; small stocks, carr. extra.

TWIN FEEDER. 300 ohm, heavy duty, 5d, yd.; 75 ohm, god quality, 6d. yd. Telcom K25 300 ohm, 9d. yd.

EDDYSTONE COMPONENTS at 1/3 off list prices, shop soiled, cat. Nos. 1091, 1092, 534, 1129, 1131, 1094, 1130, 538, 137, 533, 612, 611, 1011, 1022, 535, 699.

1133 CHASSIS for stripping, approx. 16 resistors, 21 condensers, 4 valve holders, 3 stand offs, 3 coils, 2 switches, 4r f. chokes, etc., 1/6 each, 2 for 2/6, 6 for 6/6, 12 for 12/carr, 1/- each.

MIDGET 3 gang condensers, 54 x 54 x 33pf, 2/9; MC, hand microphones, No. 7 with sw, 3/-.

VALVES. GUSO 8/6, 8011 10/-, 615G 3/6.

TURN REGULATORS. Heavy duty relay operating oil or valve, 2/6: Large PO 4-way jack plugs and sockets, 6d., pr. midget chokes, 5H 2/-; copper wire, 14 to 40 swg, enquire please.

We stock EDDYSTONE, DENCO and RAYMART

We stock EDDYSTONE, DENCO and RAYMART

1801, Pershore Road, Birmingham, 30. Kin 2797

## SMALL ADVERTISEMENTS

READERS'-continued

"RADIOVISION" Commander Rx. Double Superhet. 1.7 mc to 31 mc in five switched bands. Separate electrical bandspread on amateur bands, S-meter, 12 controls, complete. Details on request. Must sell, space restriction. £40 or best offer. Few hours use only. D. G. Palmer, 28 Braemar Road, Plaistow, London, E.13.

BC221D £13 Eddystone 640, £18 10. 6 volt Vibra-pack, 12/6. RF26, 35/-. All first-class condition and carriage paid. Box: 920.

 $\begin{array}{lll} BC348M & {\rm for \quad sale. \quad Excellent \quad condition.} \\ Recently & professionally \quad realigned \quad \pounds 13. \quad O.N.O. \\ Halket, \ St. \ John's \ College, \ Cambridge. \end{array}$ 

SALE. BC348 as new, internal pack, £14 10. Radar receiver S4/APR4/TN16 35—95 mc, new auto-trans (spare 12 tubes £1 5.) £9 5. 1132 new, 55/-. 8 65H7, new, 2/- each. 20 yds. 30-ohm coax, 7/6. Jeakings, c/o 7 Waller Street, Luton, Rade

R1155 modified, built-in power pack, in good complete in case-would exchange for unused 813 valves - what offers?. . 6 Exeter Gardens, Ilford.

COMPLETE 40 watt all band CW transmitter, in fine black crackle table top cabinet. As new £15. GW3ENN, 4 Graving Dock St. Barry, Glam.

WANTED. T1154 type 45 mains transformer, G81X, 17 Nelson Road, Hanley, Stoke-on-Trent.

G3HCR going DX offers sell AR88D mint S-meter, 8 in. Hyflux cabinet, RCA 20000 ohm phones, manual, complete £42 10. Also Hallicrafter freq. standard xtal. 1000/100/10 ke, AC operated, new, £7 10. Inspection appointment, Jones, 75 Denbigh Street, London, S.W.1. (Phone VIC. 0692 after 7 p.m.).

REQUIRED very urgently BC221. 3 grand bargains. Hambander RX, good condition, £10. Unused commercial 2-metre converter: 6,16—6,16—EC52, only £10. Box of oddments, 10/-Will interchange for BC221. Whitaker, BSWL, Stile-House, Shelf, Halifax.

EDDYSTONE 504 receiver. Two RF bandpass, vorhauled and re-aligned, including fitting new wavechange switch. £35 or offer. G2AHT, 73 Pinewood Drive, Bletchley, Bucks.

RECEIVER wanted by ham who is re-equiping, 1155 type or similar, would collect in London area, G5NZ, 72 Highland Road, Northwood, Middlesex.

WANTED HRO bandspread coil 7 mc. Sale BC348, AC mains, S-meter, fitted 1851 RF, guaranteed perfect, top line performance. Offers to G2PU, Windsor Road, Cambridge.

SALE, Taylor model 85A/P meter unused, as new, approximately one month old, fully guaranteed. Offers? Yaxley, 61 Anchor Street, Norwich.

Short Wave Magazine, May 1951

#### SMALL ADVERTISEMENTS READERS'-continued

SALE 813 with base 25/-; filament trans. 10v 10a, twice, C.T., 12/6; 680-0-680 225 MA, 26/-. Wireless World 1949/1950 complete, Practical Wireless May 1947 to date (8 missing); Short Wave Listener September 1947 - September 1949, 3 missing. Offers? Wanted HK257B, Labgear coupmissing. Offers? Wanted HK257B, Labgear coup-lers 1000-0-1000 volt trans, Hughes, 101 Grove Street, Glasgow.

R103A, NL, £6/10. Class D wavemeter, £4/10. G3EGS, 47 Lindsworth Road, King's Norton, Birmingham 30.

RECEIVERS SX28, £35; S27, £20; Eddystone 358, P/P 13 coils, £15. BC348, p/p, £15. TCS13, £5. Wavemeter W1119, £7, and others: all letters answered. G3EJO, 39 Kingsbury Road, Erdington, Birmingham 24 Birmingham 24.

QST - bound six-monthly volumes complete 1934 to 1943, and loose copies later issues. Offers. Leftwich, 27 Walpole Street, S.W.3.

NEW, Marconi marine key type 365A, with spares 30/-. New, Hytron TZ40's boxed, 25/-. G3FXT, 11 Cecil Street, Huddersfield.

B2 minor Tx Rx, AC P/P, £8 10. or offer. Q5'er, 23. Xtals, valves and components. S.A.E. Armstrong, c/o 20 Thornton Gate, Cleveleys,

BC342H. Beautiful condition. Internal external S-meter. £17 10. plus carriage. RF26 unused, new, 37/6. Heaps, Toll Gavel, Beverley, Yorks. (Phone BEVERLEY 160).

WANTED. MCR1 or Hallicrafters S29 battery portable. Cheap and in good condition. Write. Dolby, Male Ward, Ransom Sanatorium, Rainworth, Notts.

HALLICRAFTER S40 with S-meter, realigned, perfect, £25 or nearest offer. Write Browns Wireless, 45 George IV Bridge, Edinburgh.

RADIOVISION Preselector, as new, £12 or Write. Browns Wireless, 45 George IV Bridge, Edinburgh.

UNIVERSAL Avominor, perfect, £7. 5 in. 7/6. Motor generator, 9/6. Pick-up 10/. 6C5, 6N7, 6J5, 6.3v, tuning indicator, 5/. each. Junk box £1. Radio library, cheap, list on request. Wood, 118 Moscow Drive, Liverpool 13.

WANTED aerial mast. Tapped modulation transformer. 70 centimetre converter. Dural tubing. HRO receiver. For sale. 640. 8 Grainger Avenue, Prenton, Birkenhead.

AR88LF, manual and matched speaker, BC221 with power pack, £13. Bendix TA12, with modification details, £6. Type 9 power supplies, £4. Kit of AR77 spares complete, £15. Buyer collects. 123 Hamil Road, Burslem, Staffs.

WANTED to purchase, working instructions Parts I and II of DST100, and manual of BC1147. GM3CCK, Herald, Kirkwall.

Short Wave Magazine, Volume IX

G4GZ's BARGAINS.

NEW VALVES: 6SQ7M, 6SG7M, 6J7M, 6J7G, 6N7M, 6N7GT, 6AG5, 5Z4M, AC6Pen, 1T4, 1R5, 6F8G, 8]- each. VR150/30, 8012, 1S5, 6F7, 6L7M, KT66, 9]- each. 2A3, 1622, 10]6 each. 6C5GT, 6]6, 6]5M, 6]-, 5CPl, 25]-, 801A, 17]6, 12SQ7, 12]6, 811, 37]6, 832, 45]-, 832A, 55]-, 3E29 65]-, ALUMINIUM COIL GANS: 2jins. × 7in. sq. 4]6 doz. MAINS TRANS: 230v. input, 5v. 5amps, 16v. 1amp, 220, 260, 300v. 80m/a (HW) O/p. 11]-each. Few ditto less 16v. winding 9]6 each. Cer. 807 V/hldrs. 6 for 5]6, 10]- dozen. LAST FEW: Eddystone Power Packs, 200-250v. input, 175v. 60m/a double smoothed O/p and 12.6v. 3 amps with 5Z4 rect. 38]6 carriage paid. N.P. Croc clips 3]6 doz. Large glazed feed thru's, 1½in. × 1½ins. 2 for 3]9 or 19]- doz. 500 ohm 5 watt w/w res. 1]-each. 9]- doz. All post paid by return of post.

J. T. ANGLIN, 106, Cleethorpe Road, Grimsby, Lincs.

## H.A.C.

## Short-Wave Equipment

Noted for over 15 years for . . . Short Wave Receivers and Kits of quality

One Valve Kit, Model "C" Price 20/-" " "E" These kits are complete with all components, accessories and full instructions.

Before ordering send stamped addressed envelope for descriptive Catalogue.

"H.A.C." SHORT-WAYE PRODUCTS (Dept. VIC.) II Old Bond St., London, W.I

#### RADIO **G200** ANNOUNCES

Return Post Service

Return Post Service

VALVES EB34, EA50, D1, VR78, CV6, VR65
3/-, 6J5G 3/9, 6J5gt 4/-, 6J5 4/3, 6K7G 5/6, 9006,
VU111, CV1111, 4/9. 2X2, 12SH7, 5/-, 6K7gt.
5/9, 6J7G, 6K6gt, 6J7 6/-, AC6Pen, CV66, KTW61,
KTW62, VU120a, 6C4, 6C5, 6D6, 6SH7, 6N7gt,
"45," 717a, 1625, 8012, 9003, 6/6. OZ4a, 3A4,
6L5g, 6/9, 6L7, EF8, 6K7, 7/-, 1A5, 1C5, 1S4,
3B7, 1291, 3Q5, 6AC7, 6G6g, 6SG7, 6SK7, 6SQ7,
7W7, 12Q7, 12SG7, 12SK7, 1299a, 1619, EF8,
GU1, TT11, VT501, 7/6, 5U4, 6F6, 6SA7, 12A6,
807, 2051, 8/6. 816, VS68, STV280/40, NS1,
STV280/80, 9/6. 6AM6, 8D3, 10/6. Remit by
cheque, cash, or Postal order. Also C.O.D.

Trade and overseas enquiries invited.
Cables: 'Hoilerad Maidstone.

ARTHUR HOLE

ARTHUR HOILE 55 UNION STREET, MAIDSTONE, KENT

## Phone: 2812 TRANSFORMERS

**GUARANTEED** 1. 250-0-250v. 80m.a.; 4v. 5a; 6.3v. 4a; 4v. 2a; 5v. 2a.

2. Same as I but 350-0-350v




3. 24v. 2a. tapped to give steps of 3v. up to 28v. All secondarys 200-220-240v. 17/- each all types. Post-age I/-3 or more post free

HILLFIELDS RADIO-8, Burnham Road, Whitley, Coventry.

### **NATIONAL "1-10" RECEIVERS**

each Carriage

Paid



Cannot be repeated. Limited quantity only. Orders in strict rotation. Each fitted with HRO Type Dial. Supplied with 954 and 955 Acorns; less 6C5 and 6F6. Coils provided for two ranges for each receiver. (Ranges I and 2; I-3 metres approx. Ranges 3 and 4: 3-6 metres approx. Ranges 5 and 6: 6-10 metres approx.—Please state which range required). Used and serviced by Govt. Dept. and tested prior to despatch. despatch.

## **EDDYSTONE** VHF TRANSMITTERS



36/6

Carriage

Xtal Osc., two triplers and Final Amper. Class B Mod: Uses I-6V6, 3-RK34 and 2-ECC91 Valves not supplied. All circuits metered. Power required 300v 200 ma and 12v. AC. Provision for carbon mike. Will make excellent 2 metre Tx by altering coils. Used by Govt, Dept. as above.

#### L. GROUT

68 THE DRIVE, WORTHING, SUSSEX

## ADCOLA (Regd. Trade Mark) SOLDERING INSTRUMENTS



Reg. Design No. 860302 British, U.S. and Foreign Patents Supplied for all volt ranges from 6/7v-230/250v. Meets every requirement for radio assembly, maintenance, telecommunications, etc. High Temperature. Quick Heating, Low Consumption, Light Weight

3/16" Dia. Bit Standard Model
1/4" Dia. Bit Standard Model
3/16" Dia. Detachable Bit Type
Sole Manufacturers: ADCOLA PRODUCTS LTD

50 Clapham High Street, London, S.W.4. (MACaulay 4272) Sales & Service:

SMALL ADVERTISEMENTS READERS'-continued

Tx/Rx, Xtal controlled 80 and 40 metres, complete with 115/250 AC power supply and 6 volt vibrator unit for portable work, all contained in suitcase. Offers? G3EHG, 70 Westbourne Road, Penn., Wolverhampton.

NEW Valves. Makers' boxes, 8-Eimac 35T at 130/- each. 6-8011 at 15/- each. 4-U19 at £1 each. 4-U19 at £1 each. 12-801A at 12/6. 12-VR150 at 7/6. 12-6AC7 at 5/6. 12-6J5M at 5/6. Complete set valves for AR88, £3/5/0. 123 Hamil Rado, Burslem, Staffs.

WANTED. All-wave communications Rx for AC mains in exchange for all or part of the following. Eddystone 640. Vidor attache case portable with converter for 200-230 AC. Brand new 8 × 40 Prismatics wide angle, with case, cost £18/18/0. Box 923.

AR88D SX28, HQ129X, CR100 or similar only. Full particulars and price to: Peel, Flat 4, 64 Palace Road, East Molesey, Surrey.

VARIAC Transformer wanted. State condition, type and price to P. H. Wade, (G2BPJ), 46 Cottage Road, Leeds, 6. (Telephone 52363).

LIVERPOOL. Will anyone interested in helping with Signals training at local Army Cadet Force units please contact G3BHT, 10 Alfriston Road, Liverpool 12. (570 2392).

WANTED — RCA AR77E. Must be in perfect condition. G3EGH, 4 Gainsborough Avenue, Withington, Manchester 20.

ROTARY converter, 150 watt, 230v fiftered, silence cabinet, £11. Admiralty 75 watt. Pizzey, 29 Fairview Road, Birkenhead. (Phone 6452).

WANTED High-class communication receiver, brand new, or sell £30/0/0. J. Fawkes, St. Chloe Green, Amberley, Stroud, Glos.

WANTED: Instruction book L.M. freq. meter, buy or borrow. Also new or used calibration book for BC221. G3FMJ, 42 Glenthorne Road, London, W.6.

FOR SALE. Transmitter 1154, £7. R.A.F, 1190 QRO power pack. RF Section needs slight attention, Nearest £20. Tannoy amplifier, 60 watt, £11. G2FU, The Pines, Kearsney, Dover.

MCR1 for Sale. Complete with coils, phones, Graves, 38 Pink Lane, Newcastle-on-Tyne.

SALE — 18 set Mk. III T/R complete, phones, mike, handbooks, new battery, spare ATP4, £5/15/0. c/o Bruckshaw, 15 Meal St., Heaton Norris, Stockport.

HALLICRAFTERS S29 Sky Traveller. AC/DC batteries. 550 kc-30 mc. Manual. Good clean condition. £16 plus carriage. T. B. Atkins, Bridge House, Kington, Herefordshire.

Short Wave Magazine, May 1951

# GAGE & POLLARD

#### ANTENNA HANDBOOK

Latest edition of the A.R.R.L's, own publication on Aerial Theory and installation. Written to be of practical value to amateurs and engineers engaged on the design of all types of receiving and design of all types of the limmediate transmitting aerials. Immediate IIs. Post 7d.

#### Ca

An Independent American magazine for Radio Amateurs, Published monthly. Full of general-interest and sound constructional articles, with special activity sections. CQ is successor to the well known pre-war magazine Radia. For a year of 12 issues. 29s.

#### RADIO AMATEUR HANDBOOK

The latest (28th) Edition of the A.R.R.L's, standard manual on Amateur Radio, known throughout the world. Revised and brought up to 1951, and covering Theory, Design, Construction and Practice. An essential buy for every amateur.

Immediate delivery. 22. Post 1s. Immediate delivery.

#### ANTENNA MANUAL

Design and Construction of Aerials of every kind for Radio Amateurs, Engineers and Technicians. Aerials for all bands, with many tables and diagrams. 300 pages, cloth covers. Immediate delivery. 27s. Post 10d:

#### POPULAR MECHANICS

"Written so you can understand it."

America's leading hobbies and handyman's magazine. Monthly 300 pages, many in colour. 125 articles and 500 pictures. Yearly subscription

#### RADIO AMATEUR CALL BOOK

Spring 1951 Edition now being distributed: Giving callsigns, names and addresses of amateur stations throughout the world and much useful information for the DX man. The G Section alone lists some 6,500 amateurs, corrected to February, Immediate delivery. 20s. Post Free.

The leading American monthly on Amateur Radio, established over 30 years ago as the official journal of the American Radio Relay League. Subscribers become associate members automatically.
For a year of 12 issues.

36s.

#### HOW TO LISTEN TO THE WORLD

Containing information suitable for beginners, for it deals with the mechanism of short wave propagation, gives advice on how to use the short wave bands, and explains how to prepare a log-book and how to write up a report, using the appropriate international abbreviations. Is, 6d. Post Id.

#### HINTS AND KINKS

Useful collection of technical ideas and practical workshop data, with plenty of diagrams, written up in shortened form. Latest edition of a recommended A.R.R.L. publication. Immediate delivery. 11s. Post 5d.

#### SURPLUS CONVERSION MANUALS

Giving much detailed practical information on the adaptation of a wide range of American surplus items. Well illustrated with circuit diagrams, drawings and photographs. In two vols. Immediate delivery.

per Volume 21s. Post 5d.

#### RADIO HANDBOOK

Eleventh Edition, 1949. Theory with emphasis on Amateur Radio. 25s. Post Is. 2d. Twelfth Edition, 1950. Practical and Constructional Material only (see previous advertisements) for the Radio Amateur and Experimenter. Immediate delivery. 25s. Post 10d.

#### RADIO NEWS

One of the large American generalinterest monthlies, covering television and including regular articles on design and construction for radio amateurs. An average issue runs to about 170 pages, profusely illustrated.

For a year of 12 issues

#### **WORLD RADIO** HANDBOOK

Revised and enlarged to include the Copenhagen Wavelength allocation Copenhagen wavelength allocation and giving essential information covering the World's Broadcasting Stations. World Radio Handbook is recommended by such authorities and organisations as UNO, IRU and UNESCO. Immediate delivery, 6's. 6d. Post 5d.

#### AUDIO ENGINEERING

A monthly of quite unusual value and interest to all concerned with the design, construction and operation of audio equipment of every kind. For a year of 12 issues.

#### POST WAR COMMUNICATIONS RECEIVER MANUAL

Gives essential data on a wide range of modern American ground, range of modern American grounds air and communications type receivers. (See p. 571 October SHORT WAVE MAGAZINE for fuller details). Immediate delivery. 27s. 6d. Post 10d.

VICTORIA ST., LONDON, S.W.1 - Abbey 5342

## LAWRENCES

### A Guarantee of satisfaction with everything we sell

GOVERNMENT VALVES. At 2/6. 7193; EB34; P61; V872; VR116; 954; 957. At 3/6, 2C26; 7V7; 12J5; 28D7; 713A; 8D2; VU120; At 5/-. 2X2; 12A6; 12AH7; 12SG7; 12SR7; 9004; 9006; CV66; EF39; EF50; EC52; EL35; AU5; HL23; NR77; KTZ41; RL37; U17; U22; VR91; VR136; VR137; VC63/E1323; VT25; NR73; VT52; 220VSG; VU111; VU113. At 6/6-3B26; 6C8; 72; 73; 12SK7; VR135. At 7/6. 1R5; 6AG5; 6K7G; 6SA7; QP21; CV121; KT61; X66; 4074B. At 10/-. 717A; 8019; 1616. At 15/-, 866A; 931A; 3FP7. At 25/-, 805: 8025; CV15/E1266.

All fully guaranteed. Two or more valves post free otherwise add 6d.

NEW PHOTO-MULTIPLIER CELLS TYPE 931A. High vacuum type with high response in visible region. Great sensitivity, low noise level, freedom from distortion, low dark current and small size. Ideal for film-scanning, colorimetric measurement. Spectography, Astronomical measurements, Alpha particle counting and facsimile transmission. Directly equivalent to type 27MI Ediswan. Complete with special RCA Lightproof chamber, incorporating holder, resistance network, etc. 23/with circuit. Guaranteed perfect.

**NEW METAL STORAGE CABINETS.** Of improved design, fitted with 12 sliding drawers, over-all dimensions  $10\frac{1}{2} \times 7\frac{1}{2} \times 6$  ins. Extremely useful for segregation and neat storage of small parts, saving endless time in location. Price 17/6 each.

AMERICAN AIR BLOWERS. 28v. DC. Operate satisfactorily on transformed AC. Quality ball-bearing motor. Compact. Powerful blast, suitable for cooling valves, etc. 8/6.

**NEW FREQUENCY STANDARD CRYSTALS.** 100 kes. Special type free from drift. Made by Blilelv. RCA, etc. Unrepeatable at 8/6

BARGAIN PARCEL—HIGH GRADE METAL CASE CONDENSERS. One .lmfd 3 kV and assortment of 11 other good types. The parcel 7/6.

NEW PLESSEY OUTPUT TRANSFORMERS. 7000 ohm load into 4 ohm voice coil. Bestquality only 5/-.

RADAR WAVEGUIDE SECTIONS. 1, 3 and 10 cm. for 'X' 'H' and 'S' Bands. Various types. Send for descriptive leaflet.

FLEXIBLE TUNING SHAFTS for radio compass BC433G, MN26, etc. In new condition 7/6.

SENSITIVE HEADPHONES TYPE DLR. Comfortable to wear, excellent reproduction. Complete with cord and jack-plug. 7/6.

THROAT MICROPHONES No. 2. Magnetic type which require no energisation. Extremely sensitive.

AMERICAN POTTED L.F. CHOKES, 8H, 100mA. Compact, finest quality. 7/6.

CERAMIC VALVE HOLDERS. For 829B, 832, etc. 3/6.

NEW GUARANTEED ELECTROLITIC CONDENSERS. Sprague, 30 mfd. 450v. Midget can. 2/6. BEC 32 mfd. 350v. can 2/-. Dubilier 16 mfd. 350v. miniature can 2/-. BEC 8 mfd. 150 v. miniature can 1/6.

CONNECTORS. 12p. No. 50B. Employed to connect the two units of the AFV type 38 TX/RX sets. 4/-.

NEW JENSEN AUDITORIUM ENERGISED SPEAKERS 15in. Cone with exceptional frequency response. Energisation of 16.7 watts in the field coil. Flux density 12,980 gauss. Gap energy 7.5 million ergs. This is the famous model A-15 orthodynamic listed at \$89. Eve only at \$7/10/0.

**DESYNN CONTROL UNITS 12v.** A selsyn type of remotely controlled tuning capacitor, in oil-filled container, mounted on octal base. 5/- each.

VHF RECEIVER UNITS TYPE SCR 522. Contains four B7G valve holders, 2 Split stator condensers, 2 meter coils, etc. 6/- each.

MISCELLANEOUS CLEARANCE BARGAINS. Large stock CR tube holders for VCR 97 etc.—Offer wanted to clear. TV Glass resistors for EHT .25 megohm. 9d. each. American Radar Indicators. Contain scanning and focus coils and tube type 5FP7 25/-. Westinghouse miniature blocking Osc. potted transformers 3/6. Aerial Ammeters 0-4 amps—pocket type with switch 5/-. Evacuated thermostats for heat control contacts open 36 deg.C. 3/6. Amplifier chassis type AM-19/APA14. Many useful parts 5/-. Moving Coil headphones with MC mike. Large rubber earpieces 5/3.

Experienced export shippers. All prices U.K. Carriage. Terms C.W.O. Satisfaction guaranteed or money immediately returned.

Lawrences, 61 Byrom Street, Liverpool, 3.

CENtral 4430

Printed by The Courier Printing Co., Ltd., Tunbridge Wells, for the Proprietors and Publishers, The Short Wave Magazine, Ltd., 53 Victoria Street, London, S.W.1. The Short Wave Magazine is obtainable abroad through the following: Continental Publishers & Distributors, Ltd.; William Dawson & Son, Ltd.; Canada—Imperial News Co., of Canada; Australia and New Zealand—Gordon & Gotch, Ltd; america—International News Company, 131 Varick Street, New York. Registered for transmission to Canada and Newfoundland by Magazine Post. May, 1951.