SHORI-WAYE Magazine



EXCLUSIVELY FOR THE RADIO EXPERIMENTER & TRANSMITTING AMATEUR

10 YORKSHIRE STREET, BURNLEY

Phone 4924

XTALS. The complete Xtal Kit in sealed cartons for the SCR, 536 (BC611) Walkie Talkie. 14 xtals in all with 14 coils, 7 osc. and 7 final covering the complete freq. range of the unit. There are 7 tx. freqs, and a further 7 xtals spaced 455 kc for the receiver. All are in Ft 243 holders with \$\frac{4}{2}\$ non-spacing. The complete range is as follows: 3885/4340, 4080/4535, 4280/4735, 4397/4852, 4840/5295, 5327/5782, 5437/5892 kc.

The complete kit including coils, 56/-, post free. Set of 14 xtals less coils, 48/-, set of 14 coils, 8/-, Any pair of xtals, 8/-, with the exception of 5327-5 and 5295, these 7/6 each. All xtals are by leading

U.S. makers.

XTALS. 1000 kc Billey, Valpey or Somerset, standard ¼" pin spacing, 20/-. 100 kc RCA, Billey, sub-standards, 17/6. Marconi, etc., 500 kc British ¾" pin spacing, 6/-. Western Elec. 500 kc ¼" Ft 243 holders, 7/6.

XTALS. 3.5 Mc Band any spot freq., 15/-.

FOR 144 Mc. Any freq. 8000 kc to 8110 kc Ft 243 fitting at 15/-. A few Bendix 3" pin spacing 8007.69 kc at 12/6.

FOR 28 Me. Any spot freq. from 7 Mc to 7500 kc at 12/6, with the following specials. 7200, 7225, 7250, 7275, 7300, 7325, 7350, 7375, 7400, 7425, 7450, 7475, 7500 kc at 7/6 each or 72/- per doz. All ½" Ft 243 holders.

7000 to 7300 kc any spot freq. at FOR 7 Mc. 12/6, with the fone band specials as above.

6 Mc Band for 144. 6000 kc to 6083 kc any spot freq. at 12/6. Ft 243 holders.

FOR 21 Mc. 5250 to 5350 kc any spot freq., 12/6. Ft 243 ho ders.

TOP BAND. Double, 850 kc to 863.5 kc and 937 to 1038.5 kc, Ft 243 holders, by Western Elec. Prolific harmonic generators, Plated type, spot welded contacts, mounted in air gap, at 5/- each. To Commercial users and others. A complete range available from 2 Mc to 9 Mc in either $\frac{3}{4}$ " or $\frac{1}{2}$ " holders. The entire range by: RCA, Bliley, ½" holders. The entire range by: RCA, Bulley, Valpey, Stand, etc., and all leading American manufacturers. Quantity quotations are available on request. Export enquiries welcomed.

VALVES RX AND TX. Another exceptionally keen 3SJ offer. All are brand new in sealed cartons

and carry our full guarantee.

615 gt. 2/6, 24/- doz.; 813 RCA or Westinghouse, 22/6, £12 per doz. 805, 12/6; 832, 12/6, all £6 per doz., can be mixed if desired.

per doz., can be mixed if desired.

100th, 25/-, £13 per doz.; 866/866a, 10/6, £5/8/per doz.; 807, 6/-, 60/- doz.; VU 508 Vac. Rec.

4v Fil. 2750v at 125 Mills, 8/-, 80/- doz.; 5R4 GY,

1625, 4/-, 36/- doz.; 6L6 G, 1622, 616, 8/- 80,

6C4, 6AG5, 7/6, 72/- doz.; 5Z4, 6N7, 6N7 gt, 6K8,

717a, 6/-, 60/- doz.; 6V6, met. 6F6 G, 6SK7 met.

6SK7 G, 6SK7 gt, 6J7, 6J7 gt, 6K7, 6X5, 6C5,

6C5 gt, 6AC7, 6SH7, 6SQ7, all at 5/-, 48/- doz. 174,

1A5, 707, 955, 9001, at 5/6. 12C8, 12SR7, 12SG7,

at 4/-, 36/- doz.

VR 150, 8/-, Sylvania Xtal diodes, 3/-, 30/- doz. VCR 97, 32/6.

BC 221. Brand new. Another small stock, £17/10/-. POWER UNIT. Type 247. Input 230/50cy, Output 500v at 300 mills plus 6.3v 3 amp. In grey stell ventilated cases. £3/19/6, carr. paid.

MORSE KEYS. U.S. Signal Corps. Flameproof, J5a, 2/6, 24/- doz. Ditto, Nr2 Mk2, 1/9, 18/- doz.

PILOT LAMPS. Small Bay, 6.3v, 12v or 28v, at 6/- doz.

MODULATION TRANSFORMERS. R.C.A. P.P. 805s to P.P. 813s, 60/-, carr. paid.

THERMADOR. 400 watt. Pri. 6,700 ohms ct.— Sec. 4,500, 5,000 or 5,500 ohms, 7"×6"×5". Porcelain Standoffs, and completely screened at 50/-. Woden, UM1, 2, 3 or 4, immediate delivery from stock.

PLATE TRANSFORMERS, Thermador, Primary 210/230v 50 cy. Secondary, 2280/1725/1420/0/1420/1725/2280 at 800 Mills. Porcelain standoffs. Sec. test volts 6,000. In original sealed crates, nett weight 150 lb., £7/10/-, carr. paid.

R.C.A. 230v primary. Output 2000/1500/0/1500/ 2000 at 800 mills, £4/10/-.

HALLICRAFTER. Switched Primary 110/230v. S20.R. replacement, 30/-.

HALLICRAFTER. Output transformers. P.P. Primary. Separate High and Low impedance secondaries. 55CO19. 30/10,000 cy, 7/6 each. BC 454 complete with Dynamotor, brand new and boxed at 50/-, carr. paid.

THERMADOR. 350/0/350, 150 Mills. 5v 3 amp, 6.3v 3½ amp, 230v Primary, 30/-.

THERMADOR. Output trans. Primary 5,000 ohm plate to plate load. Secondary 5, 7½ or 15 ohm and 500 ohm line, plus winding for 10 per cent. inverse feedback, 20/-.

R.C.A. Filament trans. 230v primary, 10v ct Twice for a pair of 805s or 813s at 25/-. Ditto Thermador, 230v primary Output 10v ct 10 amp plus 10v ct 8 amp at 30/-.

THERMADOR. 230v Primary. Output $2\frac{1}{2}v$ 10 amp twice for a pair of 866s. Sec. test volts 7,500. Porcelain standoffs, 30/-.

DRIVER TRANSFORMERS. R.C.A. P.P. 6L6s to 805s or TZ 40s, 25/-. Ditto Thermador, 500 ohm line to Split Secondary 805 grids, 1 to 2.7, 20/-. AUDIO LF CHOKES. 150 hy, BC221 replacements, 5/-.

L.F. SMOOTHING. Miniature U.S.A. By Stancor Thordarson, etc. A well-assorted dozen at 12/-, post free.

THERMADOR. 10 hy at 225 Mills., 20/-. R.C.A. Swinging 5/15 hy at 450 Mills. Weight 30 lb. carr. paid, 20/- Thordarson 8 hy 80 Mills. Max cur. 150 Mills., 6/-. Parmeko 8 hy 50 Mills., 3/6. U.S.A. JACK PLUGS. 3 circuit for BC 348, etc. A seldom seen line, 6/- doz.

A Scholin Scaling, 91-202.

CONDENSERS. Thermador. 20 mf 450v wkg. Metal can round. In tropicalised cartons of 5 at 10/-. Mallory 30+10+10 450v wkg. + 25 mf 25v wkg. met. can round at 2/- each. Cornell-Dubliler 25 mf 25v Bath tub or Tubular, 1/-, 10/doz. R.C.A. 10 mf 25v met. can round at 1/6. Cornell-Dubilier 40 mf 250v wkg., 2/-. Solar 20 mf 50v met. can round, 1/3, 12/- doz. R.C.A. 40 mf 25v, 1/6. I.C.C. 4 mf 600v met. can round, 2/9. Mallory met. can 2.000 mf 15v wkg., 12/- doz. **PAPER & OIL.** 650v wkg., $5'' \times 4'' \times 2\frac{1}{2}''$, 4/-, 36/- doz.

KELLOG. 4+4+4+2+1 650v wkg, in detachable reached cases with Dzus lid these are exceptionally good, 7/6 each. T.C.C., etc. 4 mf 2,000v wkg. $5 \times 5 \times 3$, 5/-. Ditto, 4+2 mf 2,000v wkg., $9 \times 5 \times 3$, 7/6. 10mf 1,000v wkg. $5 \times 4 \times 4\frac{1}{2}$, 5/-.





This instrument, which is an up-to-date example of current instrument practice, has been developed to meet the growing demand for an instrument of laboratory sensitivity built in a robust and portable form, for use in conjunction with electronic and other apparatus where it is imperative that the instrument should present a negligible loading factor upon the circuit under test.

The instrument consists basically of a balanced bridge voltmeter. It incorporates many unique features and a wide set of ranges so that in operation it is as simple to use as a normal multi-range testmeter.

The instrument gives 56 ranges of readings as follows:—

D.C. VOLTS: 2.5 mV to 250V (Input Resistance 11.0 megohms). 25mV to 10,000V (Input Resistance 110.0 megohms).

D.C. CURRENT: 0.25uA to 1 Amp (250mV drop on all ranges).

A.C. VOLTS: 0.1V to 2,500V R.M.S. up to 2 Mc/s. With diode probe external 0.1V to 250V R.M.S. Useful measurements can be made up to 200 Mc/s., the applied voltage being limited to 100V above 50 Mc/s.

A.C. OUTPUT POWER: 5mW to 5 watts in 6 different load resistances from 5 to 5,000 ohms.

DECIBELS:-10db to +20db.

CAPACITANCE: .0001µF to 50µF.

RESISTANCE: 0.2 ohm to 10 megohms.

INSULATION: 0.1 megohm to 1,000 megohms.

The thermionic circuit gives delicate galvanometer sensitivity to a robust moving coil movement which it is almost impossible to damage by overload. The instrument is quickly set up for any of the various tests to be undertaken, a single range selector switch automatically removing from the circuit any voltages and controls which are not required for the test in question.



BRITISH MADE

PRICE **C3**5

The instrument operates on A.C. mains supply, 100-130 volts and 200-260 volts, 50-60 c/s.

Fully descriptive pamphlet available on application.

Sole Proprietors and Manufacturers :-

The AUTOMATIC COIL WINDER & ELECTRICAL EQUIPMENT CO.LID. WINDER HOUSE DOUGLAS STREET - LONDON - S.W. Adaptions: VICTORIA 3404/9


A NEW COMMUNICATIONS RECEIVER ONE MODEL '750'

(A British Product)

It gives you (I) High Selectivity

(2) High Sensitivity

(3) Low noise (4) Ease of Control



Four wavebands covering 32 mc/s to 480 Kc/s continuous except for a small gap around 1,600 Kc/s. Eleven valves. Separate oscillator, supplied with stabilized H.T. Independent R.F., I.F. and A.F. gain controls. Linear frequency scales, directly calibrated. Mechanical bandspread. With high reduction ratio geared tuning mechanism.

Price £49 10 0 (Exempt from Purchase Tax)

A user writes: "The '750' Receiver is a real pleasure to handle, and the DX simply rolls in. Signals on 10, 20, 40 and 80 metres are quite exceptional, and I have never before experienced the joy of sitting down with such a 'Distance Eater'."

Full specification available from any Eddystone Registered Dealer or from the Manufacturers ;

STRATTON & CO. LTD.

EDDYSTONE WORKS, ALVECHURCH ROAD, BIRMINGHAM, 31 Telephone: Priory 2231/4 Telegrams: Stratnoid, Birmingham

Try us first for all first-grade components, including:

Transmitting and Receiving valves · Transmitters · Modulators · Wavemeters ers and Convertors
Grid Dip Oscillators
Standing Wave Indicators
Field Strength Meters V.H.F. and U.H.F. Receivers and Convertors Frequency Meters Aerial Tuning Units · Power Supply Units Convertors and Preselectors ·

Our stocks are large and comprehensive, and we can give a service second to none,

Standard Stock Lines include components by;

Connoisseur Hunts Solon A.M.C. Decca Labgear Sound Sales . Amplion McMurdo Silver Allen Denco Taylor Dubilier Morganite T.C.C. Avo Elac Multicore Solders Truvox Barker Varley Eddystone New Look Products B.E.L. N.S.F. W.B. Erie Belling-Lee Gardner Partridge Westinghouse B.I. Wharfedale Plessey Garrard Bulgin Hazlehurst Radiospares Wright & Weaire Centralab Heybeard Rothermel Woden Collaro

All orders, large or small, will receive prompt attention. Packing and carriage free on all orders of £2 or over.

We will gladly send goods C.O.D. if you prefer it.

VALLANCE & DAVISON LTD

Dept. S.W.M. 144 BRIGGATE, LEEDS I Tel.: 29428/9

COULPHONE RADIO

"The Return of Post Mail Order Service" PROPRIETOR: C. COULBORN, G3AJM.

Britain's Best Radio Bargains <

All goods BRAND NEW unless otherwise stated



Any type of electronic equipment built to specification THE RADIO SHOW **CASTLE BROMWICH**

Birmingham Sept. 6-16 STAND No.97

VALVES

VALVES

VALVES

We hold the largest and most varied stock of receiving and transmitting valves in the United Kingdom—and, what is also important, we pride ourselves on a "RETURN OF POST SERVICE." The following are a small selection of popular types—we also have some very unusual ones and many obsolete types.

ALL IN MAKER'S CARTONS VALVES 813 KENRAD 832 **VALVES** 14/6 RENRAD 832 VALVES 14/6 666 156 9/6, 6L6 9/6, 6L6 9/6, 6L6 9/6, 6L6 69/6, 6K8 6/6, 5U4G 6/6, 5Z3 8/6, 805 23/6, 807 6/-, 954 7/6, 9001 7/6, 9002 7/6, 9003 7/6, 6AH7 8/6, 6AK5 9/6, 6SK7 6/-, 6C4 7/6, EA50 3/3, 6SN 7/6, 6SL7 5/-. VCR97 32/6 3CPI 17/6

QUANTITY DISCOUNTS. 6-12 Valves (your choice) 5 per cent. (1/- in the £): 13-24 Valves 10 per cent. (2/- in the £): 25-50 Valves 15 per cent. (3/- in the £): 51-100 Valves 20 per cent. (4/- in

the £).

TRANSMITTER/RECEIVER No. Complete station in six cartons—an unrepeatable bargain. Note the price—£13/10/-, carr. paid. 115/2309 500 VA AUTO TRANSFORMERS. Made by Cowan Switchgear Co. Completely shrouded. In scaled tropical packs. Weight, 20 lbs. List price £15/10/0. Our price £2/2/6.

COMMUNICATION RECEIVERS. R.C.A. COMMUNICATION RECEIVERS.
TYPE CRV46151. 195 kc/s to 0-05 Mc/s in 4 bands. Two R.F. and I.F. stages. Line up (4)12SF7, 12A7, 12A6 and 991 stabiliser. Complete with dynamotor for 28v—easily modified for mains. Cases soiled but unused. Note the price, carriage paid. £4/19/6.

COMMAND RECEIVERS 6-valve superhet with R.F. stage and two I.F.

stages. In maker's cartons COMPLETE WITH VALVES. R26/ARC5 = BC454 R27/ARC5 = BC455 3-6 Mc/s 6-9·1 Mc/s £2/2/6 CONTROL PANELS for above with thru

reduction drives (one being for R25/ARC5), reduction drives (one peing 101 Actions, three volume controls, six switches, etc. In 9/6

CONTROL CABLES for above, 14 ft. long. 9/6 MAINS POWER PACK for above. Plugs in, in place of dynamotor—no alteration to set required. Complete with 6×5 valve. £2/10/0 PRICE AERIAL RELAYS. D.P.D.T. To handle 2 KW of R.F. 25v D.C. operation.

Note my price. WESTERN E WESTERN ELECTRIC BALL MICRO-PHONES. High fidelity moving coil. List price

£22. Our price £4/15/0. CARLTONCONVERSIONCOILSforBC453/4/5 To convert to Medium Wave, accurately made,

boxed with circuit and instructions. per set 10/-100 KC/S R.C.A. and BLILEY XTALS 14/6 Holders with retaining springs for above 2/6 POTTED SMOOTHING CHOKES. 2000:2 EA50 VALVEHOLDERS. 4d. ea. Per doz. 2/6 TYPE 25 RECEIVERS. With valves 25/-

TU5B TUNING UNITS 19/6 Unused cases are soiled due to storage, Each unit guaranteed perfect and complete.

TU9's and TU26's 10/6
T1154 TUNING PANELS containing two
00025 single and one split stator condensers,
with reduction drives. Used. 4/6

TOP BAND TX ("S.W. MAG." Feb,)
TUNING UNIT CAY47155 RANGE C maker's carton. As above, range B, 860-1500 kc/s. No case. 10/6 VIEW MASTER TELEVISION RECEIVER Why risk indifferent results with surplus equip-ment?—build the VIEW MASTER and be sure of success. We not only stock the complete specified kits but can also supply from stock all the individual items separately. Full range of W.B. and TALLON cabinets. Constructional envelopes with 34-page book and

stage by stage details.

MAINS TRANSFORMERS We supply transformers to the B.B.C., Ministry of Supply, Admiralty, Army, R.A.F., Universities and Local Education Authorities, so they should be good enough for you!

We hold stocks of all types of wire, tape and disc recorders and spares.

A 6d. postal order will bring you our latest 64-page catalogue—it contains over 1,000 attractive lines—it will save you £'s.

Meet us at The National Radio Exhibition, West Bromwich. 6-16th September. Stand No. Stand No. 97

COULPHONE RADIO, 53 Burscough Street, Ormskirk, Lancs.

"The Return of Post Mail Order Service"

Phone: ORMSKIRK 987

Grams: Coulphone, Ormskirk

You must have good Books!



RADIO HANDBOOK

Eleventh Edition, 1949. Theory with emphasis on 25s. Post 1s. Amateur Radio.

Twelfth Edition, 1950. Practical and Constructional Material only (see previous advertisements) for the Radio Amateur and Experimenter. Immediate 25s. Post 9d. delivery.

RADIO AMATEUR'S HANDBOOK

An A.R.R.L. publication. Now in its 27th Edition! 600 pages on Theory, Design, Construction and Practice. A leader in its class. Immediate delivery. 18s. 6d. Post 9d.

ANTENNA MANUAL

Design and Construction of Aerials of every kind, for Radio Amateurs, Engineers and Technicians. (300 pages). Immediate delivery. 27s. 27s. Post 9d.

ANTENNA HANDBOOK

Fifth Edition of the A.R.R.L.'s own publication on Aerial Theory and Installation. Immediate delivery. 11s. Post 7d.



Giving much detailed practical information on the adaptation of a wide range of American surplus items. Well illustrated with circuit diagrams, drawings and photographs. In two Vols. Immediate delivery. per Volume 21s. Post 5d.

HINTS & KINKS

Useful collection of technical ideas and practical workshop data, written up in shortened form. An A.R.R.L. publication. Immediate delivery. 11s. Post 5d.

RADIO AMATEUR CALL BOOK

The World's only directory of amateur stations— Over 10:000 callsigns and addresses, alphabetically -Constantly revised and kept up to date. Latest quarterly issue, 16s. Post 9d. Immediate delivery.

Any American Radio or Technical Publication Supplied. Ask for our Quotation.

OST, the leading American monthly on Amateur Radio, established over 30 years ago. For a year of 12 issues

CQ, an independent American magazine for Radio 12 issues 29s. Amateurs, monthly.

AUDIO ENGINEERING

A monthly of quite unusual value and interest to all concerned with the design, construction and operation of audio equipment of every kind. 12 issues. 29s.

Suppliers of Technical Books and Publications to Schools, Universities, British and Colonial Government Departments.



GAGE & POLLARD, Publishers' Agents,

49 VICTORIA STREET, LONDON, S.W.1.

Abbey 5342

This Mo 62AK Bargains

POWER TRANSFORMERS. 620/550/375/0/375/ 550/620v at 200 mA, plus 250 mA at the 375v taps. Two separate windings for rectifiers of 5v at 3a each. Primary 230v 50c. Rated at 278 watts. Our price, 39/6, carriage paid.

MODULATION TRANSFORMERS. 360 watts. Prim. 5,500, 5,000 4,500 ct. Sec. 1 3550 at 450 ma. Sec. 2 6700 ohms 12 watts. Ideal for Plate and Screen modulation. Price only 27/6, carriage paid.

HEAVY DUTY L.F. CHOKES. Fully potted. 30 Hy. 100 ma. 150 ohms (Weight 14 lb) Price 13/6 20 Hy. 126 ma. 100 ohms (Weight 14 lb). Price 15/6 30 Hy. 150 ma. 150 ohms (Weight 18 lb). Price 17/6 All transformers are carriage paid except to Eire for which we must ask for 5/- extra.

MICROPHONES. Brand new American single button carbon breast assembly. Complete with three position switch. Price 5/- Extra 3 position switch with 10 ft. length of three core flexible T.R.S. cable for above. Price 1/3.
Special Throat Microphones. Two midget micro-

phone with strap. Price 1/6.
Moving Coil Hand Microphone with switch. Price 3/11 Moving Coil Headphones. Price 4/11. Above two items together. Price 6/-.

VIBRATOR PACKS. 6v input. Output 180v 40 ma, fully smoothed. Price 19/6 plus postage 1/6. 12v input. Output 300v 100 ma, fully smoothed. 19/6 plus postage 1/6. All packs are tested and sent out in working order

SPECIAL FOR AR88 USERS. Matching Speakers, 2.5 ohms. Black crackle case, £3/15/0. Spare Crystals for D model only. 455 kcs., 15/-. Sealed carrions of spare valves (14), £5.

TWIN FEEDER. 80 ohm. 5d. per yd. Twin

Ribbon Feeder 300 ohm (Heavy duty) 5d. per yd. Co-ax Cable, ½" dia. 70 ohm 8d. per yd. Postage on above feeder and cable, 1/6, any length.

H.T. BATTERIES. Heavy duty 157v plus 5 2v, in sealed metal cases, $10\frac{1}{2}"\times4\frac{1}{2}"\times4"$; Wt. 11 lb. These are a special mercury type and are excellent at 8/6, plus postage 1/6.

AMERICAN TELESCOPIC PLYWOOD
MASTS, These excellent 30 ft. masts can be erected by two people in half-an-hour on tripod support and will carry a really heavy beam antenna, their hollow construction lends itself to this application, together with the fact that they are non-metallic and the telescopic feature allows tune up at a height of only 10 ft. 5" dia. at base, 3" dia. at top, tripod 8' long 4" dia. Please write for photographs. Only £4/10/- each. Packing and carriage 10/-.

Carriage paid on all orders over £1 except where stated. Please include small amount for orders under £1 PLEASE PRINT YOUR NAME and ADDRESS

CHAS. H. YOUNG, G2AK

All Callers to 110 Dale End, Birmingham CENTRAL 1635 Mail Orders to 102 Holloway Head, Birmingham MIDLAND 3254

Lyons Radio

3 GOLDHAWK ROAD (Dept. MS), SHEPHERDS BUSH, LONDON, W.12 Telephone: Shepherds Bush 1729

POWER UNIT TYPE 234A. One of the finest POWER UNIT TYPE 234A. One of the finest A.C. mains power units made. Input 200-2509 50 cps. Outputs: 220v D.C. at 85mA. (with internal switch for reduced H.T.), and 6-3v A.C. at 4-5A. Exceptionally well smoothed. Includes 5Z4 rectifier valve. Designed for the R1132, R1481 and R1392 receivers but is suitable for most receivers. Incorporates 2½* meter for indicating A.C. input voltage which by means of a panel switch will show H.T. voltage. New and unused and supplied in maker's transit case. Price 90'-. and supplied in maker's transit case. Price 90/-, carriage 5/-.

CRYSTAL MONITOR TYPE 4. High-grade instrument for providing a modulated R.F. over a frequency range of 100 to 130 Mc/s. from the 18th harmonic of a crystal. (We supply one crystal free.) Seven valves are employed: 2-EF50's and one each VR66, VR92, Vi77, VR67 and VU39. The monitor has its own built-in A.C. power pack for 200-250v 50 cps. operation. In new condition Price £5/10/-, and perfect working order. carriage 6/-.

MAGNETRONS TYPE 725A. Brand new, made by Western Electric. Price 50/-, post free.

CERAMIC ROTARY SWITCHES. each 2-pole 4-way. Price 4/6, post free.

R.F. UNITS TYPE 27. A few more of these now well-known converters in stock. Condition is good and they are complete with valves. Price 27/6. Post 1/6.

RECEIVING UNITS TYPE 184. Partly dismantled by us we supply these units with 6 valves type VR65 (all tested O.K.), 4-EF50 valve holders, 1-4-pin high voltage, v/hdr., chock full of condensers, resistors, wire-wound pots, tag boards, iron dust cored coils, screening cans, etc., all assembled on a neat metal chassis and fitting into a case approx. $16\frac{1}{2}$ × $8\frac{1}{2}$ × $7\frac{1}{2}$. An excellent source of spare parts especially for the televi ion constructor. Offered at a fraction of the price of the valves alone. Price 17/6, carriage 4/-.

AMERICAN I.F.F.T/R. UNITS TYPE BC966.

A useful piece of equipment fitted with 12v D.C. input motor gen, having an output of 450 v. D.C. at 60mA. (These are easily convertible into an efficient A.C./D.C. fractional H.P. motor.) Contain 12 valves: 7-65H7's, 2-6H6's and 3-7193's, control of the control of several relays, reduction gears, carbon pile voltage regulator, etc. Price 29/6, carriage 4/6.

12 ft. AERIAL RODS. Comprises 3-4 ft. sections of copperised steel, plus one spare section, all supplied in canvas bag. Would also make a good fishing rod. Price 7/6, post free.

INTRODUCTION TO HAM RADIO. A splendid book for those who wish to, or have just obtained, a Transmitting Licence. Price 3/8, post paid.

C.

30 COMMERCIAL ROAD, NEWPORT, MON. Phone: 4711 Also at 25 WYNDHAM ARCADE, CARDIFF

FOR VHF ENTHUSIASTS. This month we offer two useful American radar items in black crackle cases

TX CHASSIS. Originally a jamming transmitter. Line up: Push-pull oscillator using 6C4's into 832, driving 832/829 PA.

Latest type of tank circuits using rotary variable inductance tuning, from BA grid circuit onwards. The Tx portion is a compact and complete subassembly. Can be converted to an excellent 2-metre transmitter.

Remainder of unit is a 500-cycle power supply with useful transformers, oil-filled condensers and chokes, etc.

The unit is partly stripped by the Ministry, and less valves, but a genuine bargain at 15/6.
RECEIVER CHASSIS APS13. Originally a broad

band 420 mc/s transmitter-receiver. Has been partly stripped by the Ministry. Contains a complete 27 mc/s IF strip, using 10 midget IF cans (7 of 30 mc/s) and 6 AG5 valves, in midget screens. Also includes dynamotor and relay (24v type). This unit is suitable for conversion to a compact TV receiver. Our price for this receiver (less valves)

tains a host of useful transmitting components. All coils are ceramic grooved types, the PA coil containing an adjustable link. Other components include high grade R.F. choke, miniature relays,

COMMAND TRANSMITTERS. Compact unit capable of 100 watts on CW using 1625's in parallel, with VFO and PA tuning ganged. Con-

and neutralising condenser. Very little work required to "put on the air." The tuning condensers alone worth the price asked. Less valves, 6/6, post free.

ROTARY TRANSFORMERS. Input 11-12v, output 220v at 60 m.a., or can be used 6v input 120v output. Suitable for car radios, etc. Price 6/6 each

6/6 each.

DURALUMIN TUBING. 11/32" dia in 9 ft. lengths approx. Price, 4 lengths for 6/8.

ACCUMULATORS. Lead acid type. 2v 10 Ah. Brand new in original packing. 3/9 each.

NICKEL ALKALI CELLS. ("Nife Accs."). These

are in good condition and do not contain electro-lyte, 9"×2½"×2½" (2 cells in series giving 2.5v). An absolute "snip" at 6/6 each. ROTARY TRANSFORMERS. Made for the 1196 Ty/Rx with Permag field. 12v and 24v types.

TRANSFORMERS. Originally vibrator transformer, 230v input giving 6-0-6v at 3 amp output. Price 6/6 each.
COLLINS POTTED MIKE TRANSFORMER.

41 to 1 ratio. Response 150 to 5,000 cps. \pm 1db. Price 4/6 each.

RECTIFIERS. 300v 40 m.a., at 2/- each TANNOY CARBON MIKE INSERTS. Brand new in maker's tins. 2/- each. VALVES. EF54, CV66, EC52, at 6/- each. NO. 38 SETS. This well-known transceiver still available at 10/6 each. The Tx valve ATP4 at 6/5 cach also the determine at 1 acch.


6/6 each, also the circuit at 1/- each.

All orders and enquiries to our Newport address. Please add 6d, postage on orders less than 10/-,



ELECTRONIC ENGINEERS

17 FIVE BELLS LANE, ROCHESTER, KENT



MODEL 2 F/L.

"M" derived end sections. Two constant "K" mid sections.

Price £2.0.0

including packing and postage within Gt. Britain.

TELEPHONE · CHATHAM 45256

TX Harmonic Filter for Elimination of T.V.I.

THE BUTLER

LOW PASS FII TFR

- Provides high attenuation above 30 m/cs.
- Maximum attenuation in T.V. Rands
- Negligible insertion loss.
- Standard 72-ohm Co-axial connections.
- Tests on production filter show 68db's down at 45m/cs.

Instructions with each filter.

TELCON R.F. CABLES



To meet the demand of Specialist amateur requirements a redesigned 300 ohm transmission line, having stabilised electrical characteristics in varying weather conditions, has been introduced.

ELECTRICAL CHARACTERISTICS

| Nominal Impedence | 300Ω | |
|--|---------------|--|
| Capacity µµ F/ft. | 4.0 | |
| Attenuation db/100 ft. at Mc/s at 100 Mc/s | 0.125 1.35 | |
| Power Handling Capacity at 100 Mc/s | 550 watts. | |
| Velocity Ratio | 0.86 | |

TYPE: FLEXIBLE TELCOTHENE INSULATED TRANSMISSION LINE

Further details of this and other R.F. Cables on application

THE TELEGRAPH CONSTRUCTION & MAINTENANCE CO. LTD

Head Office : FOUNDED 1884 Enquiries to :

22 OLD BROAD ST., LONDON, E.C.2 TELCON WORKS, GREENWICH, S.E.10
Telephone: LONdon Wall 7104 Telephone: GREenwich 3291



SALE! SALE!! SALE!!!

To make space in our Warehouses in preparation for reorganisation we are "slaughtering" prices of goods offered below. Help us and help yourselves while supplies last. First come, first served, so avoid disappointment and order early.

R.1155 COMMUNICATIONS RECEIVERS. This world-renowned 5 waveband R.A.F. receiver is too well known for the specification to be repeated. Every set is guaranteed in working order, and is aerial tested before despatch. Full conversion details for mains use supplied. ONLY \$713,96 (carriage 12/8).

RECEIVERS TYPE 25/73. Part of the TR.1196. Covers 4·3-6·7 mcs, and makes an ideal basis for an all-wave superhet, modification details supplied. Complete with six valves: 2 ca. of EF 36 and EF 39, and 1 ca. EK 32 and EBC 33. New condition. ONLY 22/6 (postage, etc. 2/6).

RECEIVERS 18. Covers 6-9 mcs, and only requires normal battery supply to operate. Complete with 4 valves: 3 of VP 23 and 1 of HL23DD. New condition. 6NLY 15/e (postage, etc., 2/6).

BATTERY AMPLIFIERS. Ex R.A.F. Originally used for intercomm on aircraft but ideal for use as a pre-amp or with a gram pick-up. Complete with valves QP21 and HL 210 in original transit cases. ONLY 19/6 (postage, etc., 2/6).

RECEIVERS R.1132A. Covers 100-124 mcs, but lends itself to conversion for other frequencies. Has superb slow motion drive and tuning scale, and 0-5 ma tuning meter. Complete with 11 valves and only requires normal power pack for 6-3v valves to operate. ONLY 536 (carriage, etc., 12/6).

T.1154 TRANSMITTING ASSEMBLY. A vital part of the famous T.1154 Transmitter this assembly contains some beautiful transmitting condensers, pre-set tuning devices, variable inductances, large bar and circular knobs, etc., etc. Designed as a complete replacement unit these are BRAND NEW IN MAKERS' CARTONS. ONLY 7/6 (carriage 3/5).

POWER UNITS TYPE 10. Ex R.A.F. Input 24v, Output 6v 5a, 150v 10a, 300v at 70-240 ma ONLY 12/6 (carriage 5/-).

AMERICAN INDICATOR UNIT APMA Less valves but complete with CR Tube 50P1 Ideal for conversion into a consequence.

AMERICAN INDICATOR UNIT APN4. Less valves but complete with CR Tube 5CP1. Ideal for conversion into a scope, or worth pounds in breakdown value. In perfect condition. ONLY 37/6 (carriage, etc., 12/6).

AMERICAN RADAR RECEIVER APN4. Less valves. In addition to the receiver components this aircraft receiver contains the power supply for the indicator. Contains shoals of components, including 15 valve holders, high voltage condensers, switches, LF. transformers, etc., etc. Perfect condition. ONLY 17/8 (carriage, etc., 5/-).

INDICATOR TYPE 62. Less valves and CR Tube. This fine two-deck unit is another first class proposition for component value. Contains 20 valve holders, condensers, resistors, potentiometers, etc., etc., ONLY 17/6 (carriage, etc., 7/6).

Cash with order and please write name clearly.

U.E.I. CORP, Radio Corner, 138 Grays Inn Road, London, W.C.I. (Phone: Terminus 7937)

Open until I p.m. Saturdays, we are two minutes from High Holborn (Chancery Lane Station) and 5 minutes from King's Cross.

PLEASE NOTE THAT WE SHALL BE CLOSED FROM AUGUST 8th-14th

RECEIVER TYPE 21, with 9 battery-operated valves, and covering 4:2-7-5 mc/s and 18-31 mc/s, these are complete with BFO, crash limiter, precision SM dial, etc., and our circuit and connecting data. ONLY 35/-.

"S.W.M." for conversion, these are complete with six (6-3v) valves, and may be turned into a first-class BC or SW Rx. OUR PRICE 20/6. Circuit 2/-.

RECEIVER 18. With 4 battery-operated valves, and covering 6-9 mc/s, the small size of this unit makes it the ideal portable or emergency receiver. Price 17/6. Circuit and connecting data 2/-.

POWER UNIT 21. This small 6v input, 150v 40 mA output unit is the answer to portable problems. ONLY 18/6.

AMERICAN TELEPHONES, complete with bell, hand ringing generator, and standard type handset, these are ready for use when a 3v battery is connected; in strong webbing cases, 37/6, or in solid leather cases, 45/-.

HT BATTERIES. The new wonder mercury batteries. 94v HT. plus 1·3v LT, measuring $8^+ \times 3^+ \times 3^+ \times 3^+ = 64^+ \times 3^+ \times 3$

MIDGET ACCUMULATORS, measuring 4 " $\times 1\frac{1}{2}$ ", made by famous manufacturers. ONLY 2/6 ea., or £1 per doz.

SPEAKERS. As recently listed at £4/4/-, in attractive circular metal cases (9" OD), in sealed maker's cartons. OUR PRICE 25/-.

BRAND NEW 1355's. The unit specified for the "S.W.L." televisor, complete with 11 valves in original makers' cases, these may have slightly discoloured metal-work due to storage. 55/-, plus 7/6 carriage.

MIDGET MOTORS, measuring 2½"×1½" dia., these may be operated from 12-24v DC, or from 24-110v AC. The fan and housing are, of course, detachable. 9/6.

TRANSFORMERS. Modulation: for matching class B 211 modulator to a class C 211 final, these may be used as auto-transformers (230-115v) handling some 75 watts. Price 6/6. Input: to drive class B 211 modulator, a tapped low resistance winding makes these the ideal heavy duty output transformer. 4/6 each.

VALVES. AR8 (HL23DD), 2/11. ARP12 pentode (VP23), 2/6. ATP7 output pentode (V226), 3/6.

STATIC INTERFERENCE LIMITERS. A plug-in unit, fitted with jack plug and socket, for insertion in the low imp. circuit of any receiver.

PANELS containing two 17 450v, one 01 350v, one 1 600v, one 8µf 150v condensers, a midget LF choke valveholder, etc. NEW and individually boxed, 1/9.

HAND GENERATORS. Developing 28v at 175mA and 300v at 40mA, these are supplied complete with highly geared handle. ONLY 7/6. DINGHY PANELS, part of the well-known R.A.F. dinghy transmitter, these contain a host of resistors, condensers, chokes, valveholders, etc. TO CLEAR, 5/-.

CONTROL BOX C-56/APX-2. New and boxed, these attractive black crackle units, measuring 5"×68" X3", contain two jewelled pilot lights, four fuses, one yaxley switch, one toggle switch, two pots, two knobs, etc. ONLY 5/-CONTROL BOX C-57/APX-2. New and boxed, measuring 5"×4½"×3", in black crackle, these contain three micro-switches, two toggle switches, one pot, with switch, one yaxley switch and two knobs. 4/3.

All goods sold as used unless otherwise stated.

RADIO EXCHANGE CO.

9 Cauldwell Street, Bedford Phone: 5568

SUMMER SALE

All Brand New Guaranteed Goods

OUTPUT TRANSFORMERS, Standard Pentode 5,000 ohms (6V6, etc.). Primary current 40m.a. max. Small size. 1/9 ea., 18/- doz. omms (6 vb, etc.). Frimary current would. Inst. Smars size. 1/9 ea., 18/- doz.

SELENIUM RECUTFIERS. Small size, 250v 75m.a. H.W. 413, 12v 48, H.W. C.R. (3 ea., 11/- doz.

MAINS TRANSFORMERS. 2 ea., 11/- doz.

150v-100 ea., 11/- ea., 11/- ea., 11/- ea.

150v-100 ea., 11/- ea., 11/- ea.

150v-100 ea., 11/- \$25.0-423v 200m.a. 6:3v-4v 4a C.T., 6:3v-4v 4a C.T., 0-45v 3a. 42/6
\$YEAKERS. Mains energised, 1,000 ohm field, fitted with 5.000 ohm pentode output trans (ULTRA) 14/11
\$LECTROLYTICS. 4mfd 350v tub., 11d.; 8mfd 450v met. tub., 1/9; 8-8mfd 450v, 16mfd 450v andiget cans, 2/9; 8-16mfd 450v cans, 3/3; 8-16-32 mfd 450v small cans, 4/9.

EX-GOV. VALVES (NEW). D1, EB34(6H6), 12J5GT, 11d.; EA36, SP41, 615GT, 2/3 ea.; SP61, 2/11; 9D2, 68K/Met, VU133, 4/3; 6C5GT, 6K76, EF36, 4/11; 6J5-Met, 524Met, U22, 6V6GT, EK32, EB033, 5/6; KTW62, 6F66, 647Met, CX5GT, 25.46G, 5/11; 6K7Met, 6/276, 6V6Met, 5/U43, 6KNFMet, 6KS0, 6/3; 807, MU14, 184, 174, 384, 1R5, 1LA4, 68NFGT, 251GGT, 6/11; 6L6, 8/11; 805, 12/11.

C.W.O, or C.O.D. over 21. Postage extra under 22. Callers welcome 9 s.m. to 5.30 p.m. Closed Sat.aft. Full list of Bargains, 3d. Special list for Trade, 3d. 425-0-425v 200m.a. 6·3v-4v 4a C.T., 6·3v-4v 4a C.T.,

RADIO SUPPLY CO.,

15 Queen Square, Leeds, 2

YOU CAN RELY ON US FOR BRAND NEW, CLEAN, COMPETITIVE COMPONENTS. IMMEDIATE DISPATCH VALVES

In addition to our large stock we again have a few of the following:—6L6 (Metal), 10/-: 6AM6, 9/8; 66AL5, 7/8; 6G4, 6/8; 6G54, 6/-; ECG22, 10/-: EL32 (Mullard), 6/8; 744, 7/8; 7C5, 6/-: VU39a, 7/8; EL33, 7/8; EL33, 10/-; L23, 10/-; EL35, 10/-; ER59, 10/-; ER

CONDENSERS

High Voltage New Surplus:—4,000v \cdot 25mfd, 2/6; 5,000v \cdot 01mfd Ali. tube $1\frac{1}{2}$ " \times 6", 3/6.

ALADDIN FORMERS

1" diam. with core, 7d.; \(\frac{2}{3}\)" diam. with core, 10d.; \(\frac{1}{2}\)" with core, as specified in "Portable Televisors," by Bradley, 9d.

FILAMENT TRANSFORMERS

Finished in green crackle and of very small dimensions, 210/240v to 6-3v at 1-5a, 8/6; 210/240v to 4v 3a, 12/6 210/240v to 12v at \$a, 8/6.

LIGHTWEIGHT SPEAKERS

Shallow with very small magnet. Brand new. 3", 12/6; 5", 10/6; 8", 15/-; 10", 21/-.

CERAMIC OCTAL VALVEHOLDERS

Can be used without any bolts by spring clip, 1/3 each.

Amphenol types: Mazda, 6d.; int. octal, 6d.; B8A, 1/-;

SELENIUM RECTIFIERS

250v at 75 m/a. New and checked at this rating, 5/6 each.

SPEAKER TRANSFORMERS
Goodmans, 55: 1, 4/6; midget mains pentode, 3/9; super midget for personals to match 384, DL92, 4/3.

BOOKS

All Bernards books stocked Personal Portables by Bradley .. 2/9 Post Free .. 3/3 Post Free Portable Televisors ... Don't forget some postage, chaps.

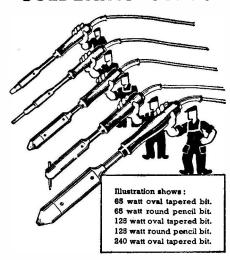
RADIO SERVICING CO.

Dept. M/O, 444 Wandsworth Road, Clapham, S.W.8.

M A Caulay 4155

CATALOGUE No. 7, available, 2½d. stamp 26, 28 Tram, 77, 77A Bus. 100 yds. Wandsworth Road S.B. Station. Open till 6.30 p.m. 1 o'clock Wednesday

SOLONS FOR YOUR SOLDERING JOBS!



These five models will satisfy practieverv soldering demand whether for the occasional household job or continuous soldering under workshop or factory conditions. With the Solon the heat is in the bit itself ... continuously ... hour after hour; all connections housed at end of handle away from heat. Each model complete with 6 feet Henley 3-core flexible. Now available from stock. Write for folder Y.10.



W. T. HENLEY'S TELEGRAPH WORKS CO. LTD. 51-53 Hatton Garden, London, E.C.1

G.S.V. AERIAL ARRAYS

... whether designed for the transmitting amateur, the television viewer, the F.M. enthusiast, or commercial telecommunication, are constructed in a special lightweight alloy: this material is rustproof and virtually uncorrodible, electrolytic action being reduced to negligible proportions. Even in heavily polluted atmospheres, the rate of corrosion is very low; satisfactory service in marine atmospheres containing actual salt spray, or in the tropics, may be confidently expected; and, because of their lightness, G.S.V. aerials are much easier to transport, quicker and easier to erect, resulting in an appreciable overall

Famous names demand quality, and amongst those to whom G.S.V. aerials have been supplied are G.E.C., Ltd., Pye Telecommunications, Ltd., Decca, Ltd., Mullard Equipment, Ltd., Murphy Radio, Ltd., G.P.O. Engineering Dept., P.O. Radio Laboratories, Burndept, Ltd., for a diversity of applications, fixed and mobile, ashore and afloat.

All standard arrays are available for immediate delivery from stock at currently-advertised prices. and our technical staff is at all times pleased to advise upon and quote for aerials for all frequencies and applications.

G.S.V. (MARINE & COMMERCIAL) LTD., 395 HIGH STREET, CHATHAM, KENT.

Telephone: CHATHAM 3253, 3254

SAMSONS SURPLUS STORES

S P E C | A L O F F E R BRAND NEW WALKIE TALKIES 5-valve Trans-Receivers Type No. 38, Freq. Range OFFER

5-valve Hails-Receivers type 10, 36, Fred. Range 7-4-9 mc/s. Complete with Phones, Throat Mike, Set of Aerial Rods and instructions, Guaranteed in working order. £4/19/6, carr. 2/6. Less Accessories, £4/2/6, carr. 1/-.

36-FT, AERIAL MASTS

R.A.F. Type 50. Complete kit consists of nine Tubular Sections, length 4 ft., dia. 2 in, set of Pickets, Top Plate Guys and all fittings. Brand new in canvas carrying case, £3/15/-, carr 7/6 MINIATURE VALVES

Hivac XH, 7/6, 6AG5, 7/6, IT4, 6/-, 9003, 5/-, 6J5GT/G, 4/6, 5U4G, 6/6, U15, 8/6, Base, 1/6. All valves supplied new. Postage 9d.

An vaives supplied new, Postage 9d, HEAVY DUTY TRANSFORMERS Prim. 200-240v, 50 cy., Sec. 6·3v. 15 amp, 15/-, carr. 1/6. Prim. 200-240v., 50 cy., Sec. tapped 20v., 14v., 20 amps., 37/6, carr. 2/-. Prim. 200-240v., 50 cy., Sec. 4·2v-4·2v. 10 amps., 17/6, carr. 2/-.

BRAND NEW BATTERY RECEIVERS
Type 18, Freq. Range 6-9 mc/s. Complete with
four valves and data card. 17/6, carr. 1/-.

A.C. Ammeters, 0-30A, $4\frac{1}{2}''$ dial, 22/6, carr. 1/-. D.C. Voltmeters, 0-150v., 3" dial, 12/6, carr 1/-.

169/171 EDGWARE RD-LONDON, W.2. Tel. PAD 7851

125 Tottenham Court Rd. Tel. EUS 4982

All mail orders to our Edgware Rd. branch, please HUNDREDS OF BARGAINS FOR CALLERS



5 HARROW ROAD, LONDON, W.2 PADdington 1008/9 0401

TYPE 6C INDICATOR UNITS. Comprising 34" VCR138 C.R.T. with mu-metal screen, 2 EF50, 2 EB34, plus high voltage condensers and resistors. In good condition, price 45/- only.

DUAL PURPOSE MAINS TRANSFORMERS. Special 350-0-350v 80 m/a, 6-3v tapped 4v, at 3a, 5v tapped 4v at 2a. Top chassis mounting, and fully guaranteed. 18/6 only, plus

ELECTRIC GRAMOPHONE MOTORS (Few only). Collaro A.C. 200/250v, 50 cycles, automatic stop and start, speed regulator, complete with 12" turntable and magnetic pick-up. Brand New. Special Price. £3/19/6.

THE COLLARO GATE CHANGER. A.C. mains, 100/250v, 50 cycles. Plays 8 records, mixed 10" and 12". The dimensions of Unitplate are 16" wide by 14". Depth below unitplate, 44". Height above unitplate, 54". With magneto, pick-up. Price incl. purchase tax, 27/10/-.

B.1355 MAINS TRANSFORMER. 200/250v input. Outputs 250-0-250, at 80 m/a., 6.3v at 6 a., 5v at 3 a. Fully shrouded top chassis mounting and guaranteed 100 per cent. Only 28/6.

MINIATURE MAINS TRANSFORMER. 250-0-250, 60 m/a., 6v 3 a., 5v 2 a., fully shrouded, well finished, size $3\frac{1}{4}$ × 3 × $2\frac{1}{4}$.

RECEIVER TYPE 25. The receiver portion of the T/R 1196. Covers 4:3-6-7 Mc/s, and makes an ideal basis for an all-wave receiver, as per "Practical Wireless," August issue, Complete with valves types EF56(2), EF39(2), EK32 and EBC33. Supplied complete with necessary conversion data for home use. Only 22/6. Chassis only, 8/6.

use. Only 22/6. Chaseis only, 8/6.

Ex-GOVT. VALVES. The following brand new and guaranteed valves are in stock:—515 at 12/6, 6AK5 at 10/6, 6F7, PEN46, 6L6 metal, at 10/1) each. 68N7GT, EF60, EF54, 25A6G, EF55, RL37, VUIII, VUI33, UI8, 574, 5R4GY, RL18, 6AG3, FM22A, VUI20A, 6K6 all at 7/6 each. 52/4, MUI4, 6K7GT, 6J7GT, 6RSGT, ML4, 128R7, 128L7, 128K7, 52SA7GT, 68L7GT, 68L7GT, 68L7GT, 6ST, 2P2, 12A6, 5D2, 15D2, EF36, EF39, Trade prices. Let us have your enquiries.

TX VALVES. Westinghouse 813, at 50/-; 805, ATP4, at 10/-; 832, at 15/-; 866A at 15/-; Klystron 723A/B at 82/6; 829B at 59/6. All brand new and boxed.

SANGAMO-WESTON. Ex-Govt. 0-1 m/a. M/c meters. 2½" panel-mounting. Absolutely brand new, 15/- each only. 5 KV ELECTROSTATIC VOLTMETER. 0-5 KV, panel-mounting, 3½" scale, brand new, 50/- each.

"OSMOR MIDGET Q" COIL PACKS. Size 3\pmass 'x2\pmass 'x1\pmass 'x2\pmass 'x2\

Please note that separate H.F. stage, for addition to the above Mains Superhet Coil Pack, can now be supplied at 15/- only. Complete with all necessary easy-to-follow it structions.

R3515 I.F. STRIP. A complete I.F. Unit, comprising 6 SP61 I.F. Stages, tuned to 13.5 Mc/s., 1 EA50 diode detector, and 1 EF36 or EF39 output or video stage. A few modifications only are required to adapt this unit which will give pictures of extremely good quality. Price complete with valves, and fool-proof modification instructions, is 45/-, plus 5/- packing and carriage. Limited quantity only.

No. 18 SET, RECEIVER PORTION. A four-wave superhet receiver operating from 6-9 Mc/s (33 m-50m). Valve line-up: 3 ARP12 (V123), and AR8 (HL281DD). Requires only 120v H.T., 9v G.B. and 2v L.T., in perfect condition. only 17/6, plus 1/6 packing and carriage. An absolute bargain. Suitable brand new headphones can be supplied at 3/6 per pair.

N.B.—Each receiver is tested working, prior to despatch.

SPECIAL PURCHASE. Brand new Standard Telephones H 4/200 E.H.T. pencil rectifiers, 2,400v 3 m/a, only 15/each. Also RECTIFIERS. Westinghouse J50 (new, Ex-Govt), 7/6 each. Westinghouse 36 EHT 35, 17/4; 36 EHT

SLIDER POTS. As used in all the latest T/V sets. A bank of four, comprising 2 of 10K, 100 ohm and 500 ohm. Only 6/- the set. Easily split up.

"DENCO" ALIGNMENT OSCILLATOR D.A.O.I. This unit provides a modulated signal for the alignment of I.F. amplifiers and associated circuits.

The two standard frequencies of 465 Kc/s and 1,600 Kc/s are selected at the turn of a switch.

All supplies are derived from one U.10 cell and one 1289 battery inside the unit. Consumption of 50 m/a, single valve type DL.93 is used. Dimensions of case: width 3\frac{3}{4}", height 4\frac{7}{4}". Price only 39/6, post free.

WAVE-FORM GENERATOR TYPE 34. Ex. A.M. Including WAVE-FORM EMBERTUR TYPE 34. EX. A.M. Including 6 SP61, 4 EF958, 2 EB34 and one CV116. Also relays, trans-formers, pots, condensers and resistors. The whole contained in metal box size-11½ X11 S.C. In clean condition, an abso-lute bargain at 25/-, plus 3/6 packing and carriage.

A.M. RECEIVER UNIT, TYPE 161. Comprising BL37, 2 EF54 and EC52. Colls, relay and many condensers and resistors. The whole in metal box, size \$\frac{1}{2} \times 6\frac{1}{2}^2 \times 3\frac{1}{2}^2\$. New, a bargain at only 15\frac{1}{2}, carriage paid.

R1626 V.H.F. RECEIVER. Ex-A.M. Comprising 10 EP50 valves, 2 EB34, 24v rotary generator, relays and hundreds of condensers and resistors. Complete in grey metal case. Absolutely brand new. 75/- only.

ALUMINIUM SHEET. Size $21\frac{1}{4}$ "× $10\frac{1}{4}$ "×16 s.w.g., 2 sheets 10/-; also $17\frac{3}{4}$ ×" $8\frac{1}{4}$ "×18" s.w.g., 3 sheets 7/-. Please add 9d. postage.

GENUINE .0005 mfd MIDGET 2-GANG TUNING CONDENSER. Size only 2½"×1½"×1½". Capacity guaranteed. Price 6 plus 6d. post. Complete with detachable mounting bracket. Also complete with "built-in" trimmers, at 7/6.

A SIGNAL TRACER at minimum cost. An easy-to-build unit that can be used for R.F. I.F. and Audio signal tracing, without any switching or tuning. Highly sensitive, easy to build, responds to signals picked up from an ordinary receiving aerial. The circuit is that of a high-gain, 3-stage resistance-coupled audio frequency amplifier, with a 5° speaker in the Output of the Power Amplifier stage. We shall be pleased to supply a complete kit for the construction of the above, right down to the last nut and both, for the low price of \$3/18/6. Concise instructions and circuit are supplied. If preferred, circuit and instructions only can be supplied for 1/6 post free. All items may be purchased separately. This is a highly efficient instrument, and a MUST for every radio man.

Send stamp for current Component List. Probably the most comprehensive in the trade

OUR REPUTATION IS YOUR GUARANTEE

INDEX TO ADVERTISERS

| | Page |
|----------------------------|------|
| Adcola | 455 |
| Amateur Radio Service | 449 |
| Anglin, T. J | 454 |
| Ashworth, H | 451 |
| Automatic Coil Winder | 393 |
| Barnes Radio | 453 |
| Bensons | 448 |
| B.I.E.T | 450 |
| Brookes Crystals Ltd | 450 |
| Brown, S. G | 451 |
| Butler Radio | 398 |
| Candler System | 453 |
| Clydesdale Supply Co. Ltd | |
| | |
| Coulphone Radio | 395 |
| Electradix Radios | 452 |
| Easibind | 456 |
| Electrad Radio | 450 |
| Fanthorpe | 452 |
| Fields | 252 |
| Ford | 455 |
| Frith Radiocraft | 454 |
| Gage & Pollard | 396 |
| G.S.V. Co | 401 |
| H.A.C. Short-Wave Products | 456 |
| Henleys | 401 |
| Henry's | 402 |
| Hoile, A. C | 454 |
| H.P. Radio Services Ltd | 450 |
| Johnsons | 455 |
| Lawrence, GCove | |
| Lyons Radio | 397 |
| Marks, C | 398 |
| P.C.A. Wireless | 452 |
| Powell, E | 400 |
| Premier Radio | 404 |
| Radio Clearance | 449 |
| Radio Exchange | 400 |
| Radio Servicing Co | 400 |
| Radio Exchange & Service | 462 |
| Rock Radio | 456 |
| Rollett, H | 455 |
| Samsons Surplus Stores | 401 |
| Silverstone, H | 453 |
| Small Advertisements453 | |
| Smith, H. L | 451 |
| Southern Radio | 451 |
| Stratton | 394 |
| | 399 |
| T.C.M. | 399 |
| U.E.I. Corp | |
| | 394 |
| Whitaker, H Cov | |
| Young | 397 |

SHORT WAVE MAGAZINE

FOR THE RADIO AMATEUR & AMATEUR RADIO AUGUST 1950 Vol VIII No. 85

CONTENTS

| | Page |
|---|------|
| Editorial | 405 |
| Compact VHF Transmitter, by H. L. O'Heffernan (G5BY) | 406 |
| "No Outdoor Aerials Allowed," by A. D. Taylor (G8PG) | 411 |
| RF Pentodes as AF Amplifiers, by E. J. Pearcey (G2JU) | 413 |
| Flea Power on Forty, by J. D. Heys (G3BDQ) | 415 |
| Balloon Aerials, by J. W. Swinnerton (G2YS) | 419 |
| More About Harmonic Suppression, by W. L. Vinicombe (GM8RV) | |
| Bass Cutting, by R. C. Ray, B.Sc., A.R.C.S. (G2TA) | 421 |
| First Class Operators' Club | 423 |
| DX Commentary, by L. H. Thomas, M.B.E. (G6QB) | 424 |
| Portrait Gallery—G2PC | 431 |
| Reducing the QRM, by The Old Timer | 432 |
| VHF Bands, by E. J. Williams, B.Sc. (G2XC) | 434 |
| G1BF Here | 441 |
| New QTH's | 442 |
| Here and There | 443 |
| Other Man's Station—G3FXL | 444 |
| The Month with the Clubs_From Reports | 115 |

AUSTIN FORSYTH, O.B.E. (G6FO)

Advertisement Manager: P. H. FALKNER

Assistant Editor: L. H. THOMAS, M.B.E. (G60B)

Published the Friday following the first Wednesday each month at 53 Victoria Street, London, S.W.1 Telephone: Abbey 2384. Annual Subscription: Inland 20s. Abroad 22s. post paid

Copyright Reserved throughout the World

AUTHORS' MS

Articles submitted for editorial consideration must be typed double-spaced with wide margins on one side only of quarto sheets, with diagrams shown separately. Photographs should be clearly identified on the back. Payment is made for all material used, and a figure quoted in the letter of acceptance. It is a condition of acceptance that copyright of all material used passes to the Short Wave Magazine Ltd., on publication.

THE SHORT WAVE LISTENER ASSOCIATED WITH THIS MAGAZINE IS SPECIALLY FOR THE RECEIVING ENTHUSIAST

PREMIER RADIO

MORRIS AND CO. (RADIO) LTD.,

All Post Orders To: JUBILEE WORKS, 167 LOWER CLAPTON RD. (Amherst 4723, 2763, 3111) LONDON E.S.

152 & 153 FLEET STREET (Central 2833)

207 EDGWARE ROAD, W.2 (Ambassador 4033) (OPEN UNTIL 6 p.m. SATURDAYS)

PREMIER TELEVISOR KITS

FOR LONDON AND BIRMINGHAM. USING 9" OR 12" MAGNETIC C.R. TUBES

£19.19.0 including all parts, valves and loud-(Car., etc., 15/-) speaker, but excluding C.R. TUBE

The Vision Receiver, 4 R.F. stages (EF54s), Diode Detector and Noise Limiter (6H6) Video valve (EF54). Complete Kit with valves, £3/16/0. Carriage 2/6.

The Sound Receiver, 3 R.F. stages (6SH7s), Double Diode Triode (6Q7), which acts as Detector and L.F. Amplifier, Noise Limiter (EA50), output valve (6V6). Complete Kit with valves, £3/10/-. Carriage 2/6.

The Time Bases, blocking oscillators on Line (6SH7 and 807) and Frame (VR137 and 6V6). E.H.T. from Line Output Transformer, 10in. P.M. Speaker, Sync. Output Transformer, 1 separators 6H6 and 6V6.

Complete Kit with valves, £8/15/6. Carriage 5/-.

The Power Supply, double wound transformer isolating the receiver from the mains. Rectifier 5U4G. Complete Kit with valves, £4/16/6. Carriage 5/-

The following Sensitivity figures prove that the Premier Televisor Kit is capable of reception at greater distances than any other Standard Commercial Kit or Receiver whether T.R.F. or Superhet.

VISION RECEIVER

Sensitivity: $25 \mu v$ for 15v peak to peak measured at the Anode of the Video Valve.

Sound Rejection: Better than 40 db.
Adjacent Sound Rejection: Midland Model. Better than 50 db.

SOUND RECEIVER

Sensitivity: $20 \mu v$. Vision Rejection: Better than 50 db.

CONSTRUCTION BOOK 3/-.

PREMIER MIDGET RADIO KITS Re-designed, easier than ever to assemble. These kits are now supplied with point to point wiring diagrams, are now supplied with point to point within diagrams, all parts are supplied including attractive plastic cabinet $12'\times5'\times6'$, loudspeaker, valves, etc. Illuminated glass dial with new wave lengths. 190-540, 1,000-2,000 metres. For use on 200-250v mains. 6K7, 6SH7, and CV1510 beam power output valves in the A.C./D.C. and 6K7, 6SH7 and 12A6 valves in the A.C./D.C.

model, both use metal rectifiers.

Please state if A.C. or A.C./D.C. is required.

Complete kit, £4/19/6, including Purchase Tax.

PREMIER 3-BAND MIDGET SUPERHET KIT

Re-designed to receive the short, medium, and long wavebands, 16-50, 194-540, 1000-2,000, with point to point wiring diagrams. A.C. valve line up, 6K8, 6K7, 6Q7 and CV1510 beam power output. A.C./D.C. is the same excepting the output valve which is 12A6. Please state which is required. Metal rectifiers are used in both models, and they are for use on 200-250v mains. Complete with cabinet as illustrated, loudspeaker, valves and all parts. £6/19/6, including Purchase Tax.

We are now supplying

NEW LONG RANGE TELEVISOR KITS (ELECTROSTATIC TUBE)

For the London or Birmingham frequencies at the same price as the standard kit

— £17/17/0 —

Five Easy to Assemble Kits are supplied:

Vision Receiver with valves, carriage 2/6 ... £3/13/6
Sound Receiver with valves, carriage 2/6 ... £2/14/6
Time Base, with valves, carriage 2/6 ... £2/7/6 Power Supply Unit, with valves, carriage 5/-Tube Assembly, carriage and packing 2/6.. £2/18/6
This unit includes the VCR97 Tube, Tube Fittings and Socket and a 6in. PM Moving Coil Speaker with closed field for Television.

The Instruction Book costs 2/6, but is credited if a Kit for the complete Televisor is purchased.

Any of these Kits may be purchased separately; in fact, any single part can be supplied. A complete priced list of all parts will be found in the Instruction Book.

20 Valves are used, the coils are all wound and every part is tested. All you need to build a complete Television Receiver are a screwdriver, a pair of pliers, a soldering iron and the ability to read a theoretical diagram.

WORKING MODELS CAN BE SEEN DURING TRANSMITTING HOURS AT OUR FLEET STREET AND EDGWARE ROAD BRANCHES.

VALVES. We have large stocks of new boxed valves at very low prices. All exempt from Purchase Tax 1LC6, 1LD5, 1LN5, 184, 185, 1N5, 1T4, 3A4, 3D6, 5U4, \$Y46, 5Z4, 6AC7, 6AG7, 6C5, 6F8, 6J5, 6J7G, 6K7, 6K8, 6N7, 6Q7, 6SA7, 6SJ7, 6SK7, 6SC7, 6SL7, 6SN7, 6U5, 6V6, 717A, 12A6, 9003, 9005, VR55 (EBC33), VT52 (EL32), VR137 (E52), CV66 (RL37) CV1120 (SU2150A), CV1137 (RL16), CV1068 (AW4), CV189 (U19), CV2941 (EL50), VU39, 807, HYVAC XW. KT61, KTW61, U50, 6F6, AW4, 4060A, all 6/6. 6H6, 6SH7, 7193, VR2 (EA50), VR95 (SS4), VT121 (955), CV649 (956), CV102 (Xtal Diode), 1626, all 3/6. 6X5, HL23, RL18, VU111, VU133, VU114, CV6, CV73 (I1E3), CV1189 (AC6 Pen), CV659 (1625), CV639 (843), NS2, DOP, BL63 (CV1102), 1616, CV67 (klystron), U17 (CV1113), FT25H (CV1046), all 5/-. 105, 1C5, 6C4, 6J6, 6AB7 (SQ7, 6SG7, all 6/6. 2X2, U74, CV1262 (GU1), CV1141 (GDT4B), GU50 (CV1072), VT30 (CV103), VR91 (EF50), all 7/6. 5V4, 6B8G, 25Y5, 25Z6, 2050, VT127 (Pen 46), CV1075 (KT66) (matched pairs, 18/6), all 8/6. 6L6, P27/500 (PX25), 705A, 332, CV662 (8012), DET5, all 10/-. 803, 10/-. 805, 10/-. 931A, 30/-. VV186 (4), CV186 (4), CV1181 (6), R38. 15/-. VALVES. We have large stocks of new boxed valves at (8012), DET5, all 10/-. 803, 10/-. 805, 10/-. 931A, 30/-. CV186, 40/-. CV19 (EHTT), 60/-. 861, 60/-. 838, 15/-. CV15 (EL266), 40/-. HY114B (CV3505), 15/-. MR300/E (CV3558), 15/-. E1232 (CV92), 20/-.

C.R. TUBES

VCR517E, 20/-; VCR522, 15/-; ACR8, 15/-.

OUR NEW SUMMER CATALOGUE NOW READY—PRICE 6d.

SHORT WAVE MAGAZINE

FOR THE RADIO AMATEUR AND AMATEUR RADIO

EDITORIAL

Amateurism

Amateurs are ever ready and able to improvise, and it has been truly said that if every amateur observed strictly the theoretical principles upon which the science of radio is based, there would not be much activity on our bands today.

Those who depart too far from theory "as laid down" and propound radical ideas of their own always run the risk of exciting derision—the long history of scientific progress is full of instances where men, either clever beyond their years or wise before their time, have been laughed at by local experts who could easily prove that they were wrong. The interesting thing is that some of the greatest thinkers—who in their day were derided, but are now venerated for the contribution they made to the widening of human knowledge—were themselves amateurs, interested in some particular scientific subject for the sheer love of it, and with no thought of personal gain.

In our own time, those privileged to call themselves radio amateurs fall somewhat into this category. This is not to say that all amateurs are original thinkers (far from it) but some at least are able to see beyond the present boundaries. So they may one day (almost certainly longafter they are dead!) be honoured for some achievement which can be counted a contribution to scientific progress.

It is this very willingness to question accepted theories that gives Amateur Radio life and helps to make it the common interest of so many differing individuals. The main objective of the radio amateur is to get results by his own efforts, and in so doing he has often to disregard theory—indeed, he is often more than hazy on the theory. But the result is an imperceptible but quite definite reaching-out that goes on continuously. And when what appears to be the boundary is finally reached, there is always some new objective on the horizon.

Austen Gosph

COMPACT VHF TRANSMITTER

CC Output on 144 and 432 mc

By H. L. O'HEFFERNAN (G5BY)

THIS little transmitter was originally designed for use in working portable on 70 cm., before the tropospheric contacts of last March put an end to thoughts of such operation for G5BY.

The unit was therefore made as small as possible and the chassis, of 18 g. aluminium, measures 9 in. \times 4½ in. \times 2½ in. deep, with 3 in. spacing between the two decks. Unless space is at an absolute premium the writer advises that the chassis dimensions be increased to about 11 in. \times 6 in., which would greatly facilitate the wiring of the three EL91 stages.

Circuit

The circuit of the crystal oscillator, tripler and doubler stages is similar to that described by G6VX in the *Short Wave Magazine* for July 1948.

An 8 mc crystal is used, with the oscillator tank circuit tuned to 24 mc. The second tank circuit is taken to 72 mc and the third to 144 mc. The output of the 832 stage is on 144 mc and this can either be plugged into the grid

Here is an interesting and effective design for a portable QRP VHF transmitter, also suitable as a driver unit for straight PA's run at full power on the two-metre or 70-centimetre bands. This article will be of particular value to those VHF operators who want authentic data on the construction of a 430 mc RF stage; it is one of the very first such designs to be published. The author is well known for the outstanding results he has achieved on the VHF bands over a period of many years.—Editor.

circuit of the 832A valve (which triples to 432 mc) or into the socket to which the 144 mc beam feeders are connected.

The three EL91 stages are each tuned by means of a concentric 3-30 $\mu\mu$ F trimmer (protruding through the chassis for easy adjustment) whilst the tank coils are mounted underneath the chassis on small stand-off insulators spaced 1 in. apart. A $\frac{9}{16}$ in. diameter hole between them allows clearance for the concentric trimmer.

Construction

Care should be taken to keep the leads between C19 and the 832A grid pins extremely short (1 in. or less), otherwise the value of inductance specified will not resonate. No screen grid by-pass condenser was used on the 832A tripler stage, since greater 70 cm. output was obtainable without it.

The 432 mc output tank is made from soft drawn copper tubing, with the ends tapped to take 6BA screws which secure the tubing to the 832A anode pins. The tuning disc is a piece of thin copper, I in diameter, soldered to the end

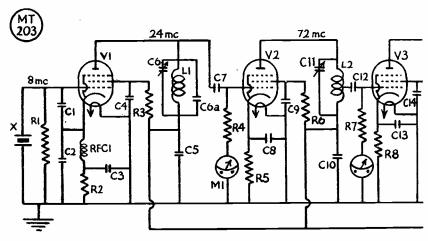


Fig. 1. Circuit of the 144/432 mc transmitter-exciter described by G5BY in his article. Power can be taken off on either band to drive a PA operated as a straight amplifier at full input.

X = 8 mc xtal

M1, M2, M3, M5 = 0-5 mA


Table of Values

Fig. 1. Circuit of the G5BY 144/432 mc Transmitter

 $C1 = 30 \mu\mu F$ M4, M6 = 0-150 mA $C2 = 40 \mu\mu F$ V1, V2, V3 = EL91 $C3 = .01 \mu F$ V4 = 832C4, C5, C8, C9, C10, C13 = \cdot 006 μ F V5 = 832AC6, C11, C15 = 3-30 $\mu\mu$ F, concentric trimmer L1 = 9 t., $\frac{3}{4}$ in. i.d., $\frac{3}{4}$ in. long, 16 SWG, enamelled $C6A = 6.8 \,\mu\mu F$ C7, C12 = 75 $\mu\mu$ F $L2 = 5 t., \frac{1}{2} in. i.d., \frac{3}{4} in. long, 16 SWG.$ $C16 = 200 \mu\mu F$ enamelled, tapped 11 t. from grid C17 = $700 \mu \mu F$ C18 = Split stator ex-AM No. 51486 $L3 = 6 \text{ t.}, \frac{1}{2} \text{ in. i.d.}, \frac{3}{4} \text{ in. long, } 16 \text{ SWG,}$ C19 = Split stator ex-AM No. W6861 enamelled $C20 = 500 \mu\mu F$ L4, L5 = 3 + 3 t., $\frac{1}{2}$ in. i.d., close wound, with $\frac{2}{3}$ in. between inside turns of the two coils. 16 SWG, enamelled $C21 = 75 \,\mu\mu F$ R1, R4, R7 = 50,000 ohms, $\frac{1}{2}$ watt L6, L7 = 3 + 3 t, $\frac{1}{2}$ in. i.d., $1\frac{1}{2}$ in. long, with $\frac{6}{8}$ in between the inside turns of the two coils. Wound with $\frac{1}{8}$ in. o.d. copper tubing, silver $R2 = 180 \text{ ohms, } \frac{1}{2} \text{ watt}$ R3, R6, R9 = 30,000 ohms, 1 wattR5, R8 = $700 \text{ ohms}, \frac{1}{2} \text{ watt}$ plated R10 = 22,000 ohms, ½ watt R11 = 20,000 ohms, 1 watt $L8 = 3 t., \frac{3}{8} in. i.d., \frac{3}{8} in. long, 14 SWG,$ silver plated $R12 = 100,000 \text{ ohms, } \frac{1}{2} \text{ watt}$ R13 = 20,000 ohms, wire-wound L9 = 2 t., $\frac{5}{8}$ in. i.d., close wound, 20 SWG, plastic covered RFC1 = 1.5 mHRFC2 = 80 t., 38 SWG, enamelled, $\frac{1}{2}$ in. $L10 = 4 t., \frac{5}{8}$ in i.d., 1 in, long. Wound with $\frac{1}{8}$ in. o.d. copper tubing, silver plated dia. rod former RFC3, RFC4 = 50 t., 30 SWG, enamelled, $\frac{1}{4}$ in. dia, rod former L11 = Constructed of $\frac{1}{16}$ in, o.d. silver plated soft copper tubing, U-shape $1\frac{1}{8}$ in, deep by $\frac{7}{8}$ in, across U RFC5, RFC6 = 5 t., 20 SWG, enamelled, $\frac{3}{10}$ in. i.d., $\frac{1}{2}$ in. long

shape $1\frac{5}{8}$ in, deep by $\frac{7}{8}$ in, across U L12 = Coupling loop of 16 SWG wire,

| 144 mc | 144 mc output | 144 mc output | 144 mc | 154 m



General appearance of the 144/432 mc transmitter-exciter designed by G5BY and described in his article. The 70-cm. stage triples, and matters are so arranged that drive can be taken off for either band. (See Fig. 1.)

of a short length of 4BA rod; this is threaded through the plywood base and enables the position of the disc to be varied in relation to L11. The closer it is, of course, the lower will be the inductance of the anode circuit.

In order to facilitate adjustment, and possible fault finding after the rough handling inseparable from portable operation, it was decided to install meters in all the grid circuits (except the crystal oscillator), with two more meters to measure the plate currents of the 832 and 832A valves. Since these small 2 in. meters are so cheap on the surplus market it was felt that the advantage of being able to see, at a glance, that all stages were operating correctly outweighed the saving effected by using a switch and a single meter for all the grid current readings.

The two panels on which the meters are mounted are of plywood, the necessary holes thus being easily cut out with a fretsaw.

Plywood is also used for the base of the upper unit and a large hole is cut in this, immediately below the 832A, to ensure maximum air circulation round this valve.

The 3 in. long black pillars, holding the top deck in position, are made up from standard 1½ in. pillars (threaded 6BA hole in each end) using a short length of 6BA studding to join them together.

Connections from the upper unit—earth, heater and modulated HT—terminate in a plug which fits into the socket provided on the main chassis.

Adjustment

Due to fairly tight coupling between stages, tuning is not at all critical in any stage except the 832A 432 mc anode circuit. In order to adjust this circuit—or, for that matter, any 70 cm. output tank—the writer advises the following procedure:

Construct a small Yagi beam, having say

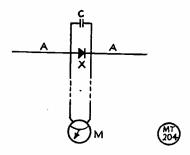


Fig. 2. Output checking device used by G5BY to set up the transmitter on the 430 mc band, as described in the text. The indicating meter M is remote and actually is placed alongside the transmitter when tuning.

reflector, folded dipole and three directors, with dimensions suitable for about 435 mc. Use open wire feeder of 14 SWG, spaced about $\frac{3}{4}$ in. to 1 in. apart, and about 5 ft. long. Make up a field strength measuring device, as shown in Fig. 2 and, at the start, position it

Table of Values


Fig. 2. Suggested Local FS Meter.

A = Each 61 in. long

 $C = 100 \mu\mu F$

M = 0-1 mA meter on long lead X = CV102, CV103 or 1N23A

about one wavelength away from the beam. Operate the exciter unit at about 250v HT, which should produce 1.5 to 2.0 mA on the 832A grid meter. Apply not more than 200v HT to the 70 cm. tripler plate and adjust the tuning disc, watching the field strength meter all the while. If no indication is obtained, switch off all HT and move the plate loop farther along the 832A pins and try again. At some point in the \(\frac{2}{3}\) in., or so, allowed for adjustment by the length of the 832A anode pins, an indication should be observed on the field strength meter. Once this has been obtained, adjustments in tuning, coupling, grid drive and so on can easily be made, increasing the distance between the field strength pick-up aerial and the beam whenever the FS meter goes off scale. Anything over



Rear view of G5BY's VHF transmitter unit, showing inter-stage coupling circuits.

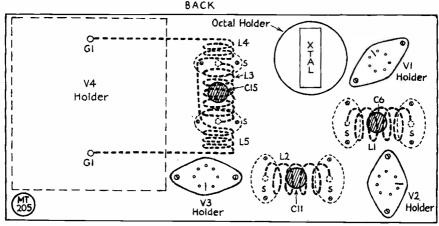


Fig. 3. General layout plan for the lower deck (see photographs) of the G5BY 144/432 mc RF unit.

300v HT (and 60 mA) on the 832A tripler stage may cause a valve failure. Particularly good 832A's can be run up to 350v or so to obtain the full 25 watts input, but this is not advised.

Keying

It is recommended that the negative HT lead be keyed, with a suitable key click filter in circuit. Whilst the resistances in the EL91 cathode circuits will limit the anode current in the event of excitation failure, there are no such resistors in the 832 and 832A cathode circuits and loss of drive will lead to high anode currents and excessive plate dissipation.

In conclusion, it may be mentioned that this transmitter is now being used to drive one of

| Main chassis | | | | Top deck (832A tripler)* | | | |
|--------------|----|-----------|-----------|--------------------------|------|------------|----------|
| нт | MI | <u>M2</u> | <u>M3</u> | <u>M4</u> | нт | _M5_ | _M6_ |
| 300v | | | 0·8 mA | | 400v | 2·45 mA | 47 mA |

*The 832A valve in use as 432 mc tripler is rather non-standard (usual figures are 300v HT and 60 mA).

the new Mullard QQV06/40 tetrodes, operating as a straight PA on 435 mc, with excellent results. It is hoped to describe this unit in a future issue of the Short Wave Magazine.

E.M.I. EQUIPMENT

A selection of high-quality equipment, mainly audio amplifiers and microphones, is being made available at "special concession" prices to bona fide amateurs by E.M.I. Sales and Service, Ltd., Hayes, Middlesex. They offer a wide range of attractive items in these categories, which will be of interest to many readers. Enquiries should be directed to the Amateur Radio Division, address as given.

THE DX WORLD

The shape of the DX world is rather different from the shape of the earth as usually conceived! This, and much else besides, is made clear by our DX Zone Map, a great circle map of the world giving a mass of information to anyone in the U.K. interested in the DX

aspects of Amateur Radio. The price is 6s., post free, of the Circulation Manager, Short Wave Magazine, Ltd., 53 Victoria Street, London, S.W.1.

TIBETAN OUTPOST

There are said to be only three Englishmen in the remote and mysterious country of Tibet—and two of them are radio amateurs, AC4RF and AC4YN. Bob Ford, AC4RF, is now at a place called Chamdo, where the western boundary of the province of Sinkiang in Communist China touches Tibet. AC4YN runs the radio station at Lhasa for the Tibetan Government, and it is these two amateurs whose-duty it will be to signal to the outside world any aggressive Communist move against Tibet.

"NO OUTDOOR AERIALS ALLOWED"

Practical Indoor Systems

By A. D. TAYLOR (G8PG)

COME few months ago the writer found himself in the enviable position of being at the top of his local housing list. The rejoicing was somewhat tempered, however, by a sinister sentence on the back of the rent book issued by the local Council-"No tenant shall erect an outdoor wireless aerial without written permission from the Surveyor." A few discreet enquiries soon showed that this clause was no formality, and that to get permission to erect an outdoor aerial suitable for transmission would require something in the nature of an Act of Parliament! No doubt a case could have been fought on the issue, but rather than do this it was decided to see if enough ingenuity could be found to get back on the air without an outdoor aerial. Had the writer's main interest lain in the HF bands this would have presented no great difficulty-indoor aerials for 14 and 28 mc are common—but as it was desired to carry out efficient working on 3.5 and 7 mc, the problem was a little more complicated.

Examination of the new house showed that the loft space available measured approximately 30 ft. by 20 ft., and was reasonably free from obstructions. At first the idea of folding dipoles into this space was considered, but an immediate snag appeared. Each dipole feeder would require a fairly large diameter hole in the ceiling to bring it into the operating room and the Surveyor did not like holes in the ceiling either! It was therefore eventually decided to use a long wire aerial, folded around the loft and worked against ground through a really good aerial coupling unit. This would only mean one hole of § in. diameter in the ceiling, and could be used on several bands.

The Earth System

When the question of a suitable earth was considered another snag appeared. The operating room was so placed that the minimum possible length of earth lead would be between 20 and 25 ft. It was therefore apparent that great care would have to be taken to reduce earth resistance to the lowest possible value. The system eventually adopted was as follows: A length of multi-strand rubber-covered cable was found, the inside core of which was some \$\frac{1}{3}\$ in. in diameter. This was used as the earth lead proper, while lengths were cut from it to

Though compelled to allow the erection of unsightly H's cocked at all angles for TV reception, many local Councils nevertheless prohibit absolutely the use of any type of longwire outdoor aerial on housing estates under their control. It is more than probable, however, that any tenant who is a licensed amateur could (once he is safely installed in the house) contest this on the grounds that it is an unjustifiable restriction on the free enjoyment of a recognised hobby-the Acts from which local authorities derive their powers provide for this. But there are obvious difficulties and disadvantages, with the inevitable delays, in attempting to enforce such rights, and most readers in a position similar to the author of this article will prefer his solution.-Editor.

connect to the eight copper rods which were to form the earth system. These rods were each 4 ft. in length (but could be conveniently made longer if sufficient tubing is available). A short length of cable was carefully soldered to one end of each of the copper rods, the other end of the cable then being twisted round the end of the earth lead. When all the rods were connected in this manner, the twisted joints at the end of the earth lead were soldered up, using plenty of heat, then painted over and thoroughly taped. A hole was then dug in the garden and the eight earth rods driven as deeply as possible into the heavy clay soil. The trouble taken in preparing this system has been amply repaid by the results obtained.

The Aerial Coupler

It was decided to employ the well-known arrangement as shown in Fig. 1. This system is very simple and efficient and seems to give an excellent impedance match between PA tank and aerial. It is also convenient from the point of view of quick changes from band to band. Should any reader not be familiar with the method of adjusting this type of coupler, it can be found in any of the handbooks.

(over

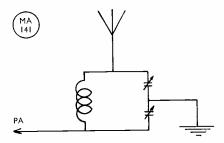


Fig. 1. Aerial coupling tuner used by G8PG to feed the indoor aerials described in his article.



Fig. 2. A suitable 66-ft, indoor system, which can be rigged in a roof space or loft with a straight run of about 30 ft.

System for Forty

When the station was first reassembled in the new house, it was decided to commence operations on 7 mc. A 66-ft. length of 14-gauge copper wire was cut and hung in the loft in a "V" shape as shown in Fig. 2. A short length of polythene sleeving was slipped over the downlead where it passed through the ceiling and the aerial proper was supported on insulators hung from the roof beams. This aerial was worked against ground through the coupler already described.

As was only to be expected, the first tests of this system coincided with a spell of bad conditions, but contact was made with SM, even though the report was only RST 339. The next week-end produced excellent conditions and over a five-hour period the log showed contacts with an F8, three HB9's, FA3 (S7) and W1 (S6). The next week-end gave a contact with UA9CQ. (This, incidentally, producing the long-awaited WAC). In all, during the first six weeks of operation with this aerial, 4 continents and 19 countries were worked on Forty. The transmitter in use was a very ordinary 25-watt job with an 807 in the output.

The 3.5 mc System

After the initial spell on Forty it was decided to investigate the possibilities of operation on 3.5 mc with an indoor aerial. The 66-ft. system described above was first tried but although some contacts were made, loading was poor and it was obvious that the arrangement was inefficient. The writer has always believed length to be the secret on Eighty, so an extra

33 ft. of wire was soldered to the free end of the existing aerial. This was brought back to complete the "N" shaped arrangement shown in Fig. 3, giving a total length of 99 ft. The first two or three days of operation with this set-up showed 3.5 mc to be even better than 7 mc as far as indoor aerials were concerned. Distances of up to 250 miles could be worked in broad daylight, while after dark almost anything in Europe could be raised.

During the first two months that this system was in use 14 countries were worked on 80, including HA and OK1, the average report being S6, with quite a few stations giving S8. Once again the input at no time exceeded 25 watts. Great interest in the aerial system has been evinced by Continental stations worked,




Fig. 3. The same arrangement as Fig. 2 applied to a 99-ft. aerial, which can be loaded up on the LF bands (see text).

one PAØ going so far as to demand the dimensions of aerial and house in metres!

Conclusion

This article has been written in the hope that it may encourage those who are kept off the LF bands (or off the air entirely) merely by lack of outdoor space, to consider using the free space that exists under every roof. Provided a properly handled VFO is available and a good earth and coupling system are employed, the loft aerial is capable of giving results nearly equal to an outdoor aerial, with much greater ease of erection and maintenance. From the point of view of interest, these aerials have given more fun and sense of achievement than anything else the writer has tried since Amateur Radio was resumed after the war, and the advent of the winter DX season is awaited with the keenest anticipation!

RF PENTODES AS AUDIO AMPLIFIERS

Discussing AF Applications of the VR65 (SP61)

By E. J. PEARCEY (G2JU)

IT is the opinion of the writer that the average amateur is not fully aware of the high wastage of DC power occurring in the audio output stage of equipment such as a communication receiver when using a normal AF power valve, and that he does not know that such wastage can easily be avoided without loss of quality.

Normal Output Level

When using these receivers it is normal practice for the amateur to listen for long periods with an audio output to the loud-speaker of less than 0.1 watt, which is 0.7 volt across a 5-ohm speech coil. On account of the high "sound" sensitivity of the present day loudspeaker, this represents quite a loud signal and generally there would be no need to exceed such a level.

In high quality audio equipment for broadcast listening, it is necessary to use a final audio stage capable of large output, of the order of 10 watts. This is not so much from the point of view of high average output level, but is chiefly in order that the stage shall handle transients without distortion.

The amateur who is interested in communication work, however, has no such requirement. It is rather the average output level which he should consider, and the large excursions of output voltage occasioned by transients need hardly concern him—and in any case the average output level necessary is considerably less than that required for high-quality broadcast listening.

Modifying Surplus Equipment

It is common practice for the amateur who modifies surplus equipment to use a valve of the 6F6 or 6V6 class in the audio power output stage. The manufacturer of communication receivers is also prone to this practice, but then he usually has a "commercial reason" in making the design more competitive and more versatile. The AR88 receiver, for example, has a 6V6 output stage.

The two valves mentioned above have an output capability of 2.5 and 5.5 watts respectively, for an anode and screen DC input of between 34 and 40 mA at 250 volts. This represents a power intput "to the last

As the author rightly points out, in general we have far too much available output at the audio end of our receivers—a high undistorted output capability is quite unnecessary and is in fact hardly ever used. A maximum AF output level of one watt is ample for amateur communication purposes. He shows that modern British RF pentodes used as AF amplifiers will give this with negligible apparent distortion.—
Editor.

stage alone" of 10 watts and an output capability which is rarely going to be utilised in the light of our normal amateur requirement of 0.1 watt.

The Solution

It is not generally realised amongst the amateur fraternity that the ideal solution to the problem lies in the use of the high slope RF pentode.

It may come as a surprise to many that such a valve could be used as an AF power output valve. It can be stated with assurance, however, that such a type is very well suited to the purpose.

A valve of this class operating with a DC power input of a mere 12 mA, total anode and screen, at 240 volts (3 watts) is capable of giving an audio output far in excess of the 0·1 watt we have previously found to be sufficient.

Valve Type VR65

On the surplus market at the present time, there are a number of items of equipment utilising valve type VR65. This is the Mazda high slope RF pentode type SP61, which is similar to the Mazda SP41, but having a 6·3 volt heater instead of 4 volts as in the SP41. It has a mutual conductance or slope (gm) of 8·5 mA per volt, and is ideal for use as the AF power output valve in a communication receiver.

ove

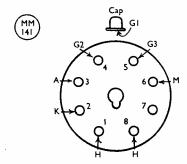


Fig. 1. Base connections of the VR65 (SP61).

Television Sound

In a television receiver being built recently the writer used a VR65 as sound output valve, and was pleased to note that the audio available was more than adequate; this was achieved for a total anode and screen DC input of only 12 mA at 240 volts. This input represents but 3 watts, enough to produce an audio output of as much as 1 watt with very little distortion.

High Slope

It is necessary to stress that for service as an AF power output valve the RF pentode must be of the high-slope class, and that American valves like the 6SK7 (having a slope of only 2 mA/V) are completely useless for the purpose. The reason for this is that the total anode and screen DC power input is not high enough to be converted to useful audio frequency power output.

It can be confidently stated that for use as the AF power output valve in equipment such as communication receivers and the sound channel of television receivers, the choice of the VR65 will leave little to be desired, and a worth-while reduction in DC power will result.

Operating Data

The constants of the VR65 Mazda SP61 high-slope RF pentode are as given in the table.

| E _h I _h E _a E _s | 6·3v 0·6a 200v 200v | G m Ra C gk Cak | 8·5 mA/v 0·7 megohm 10·75 μμF 5·25 μμF |
|--|------------------------------|--------------------------|---|
| Eg Ia Is | 1 ·5v 10·9 mA 2·7 mA | Cga | 0 005 μμF Mazda octal. |

It will be noted that the base is "Mazda octal"-not International Octal. This should cause little inconvenience because there is a plentiful supply of suitable holders on the surplus market, and in any case valves using this base are in current Mazda production.

Apart from other changes in the pin connections it will also be noted that in the Mazda octal the heater pins are Nos. 1 and 8 instead of 2 and 7, as in the international octal. This is a real advantage as it enables the heater wiring twist to be maintained very close to the pins instead of having to be splayed out as in the international octal. Thus, better neutralising of the AC field is achieved with consequent reduction in the possibility of induced hum in other parts of the wiring.

Circuit Details

Fig. 2 shows the circuit of the VR65 used in this manner, and also the values of the components. It is operated as a pentode and the stage gain is considerable. With the circuit

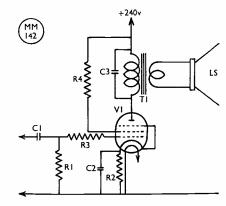


Fig. 2. The circuit suggested by G200 as summer the VR65 (SP61) as an audio output amplifier. The circuit suggested by G2JU as suitable for explained in the text, it will give about one watt of audio, which is ample for normal operating conditions.

Table of Values

Fig. 2. Suitable AF Output Circuit for VR65.

 $C1 = 0.01 \mu F 450 \text{ volt working, mica}$

 $C2 = 25 \mu F$ 12 volt working, electrolytic $C3 = 0.002 \mu F$ 350 volt working, paper

 $R1 = 0.5 \text{ megohm } \frac{1}{2} \text{ watt}$ $R2 = 270 \text{ ohms } \frac{1}{2} \text{ watt}$

 $R3 = 25,000 \text{ ohms } \frac{1}{2} \text{ watt }$ $R4 = 27,000 \text{ ohms } \frac{1}{2} \text{ watt }$

= see text = VR65.

and values as shown, the plate current was 11 mA and screen 3 mA.

Output Transformer

In a triode, the load into which the valve works, called the "Optimum load", is usually several times greater than the internal resistance of the valve. This multiplier can easily be achieved because the internal resistance of the valve is very low.

In a pentode, however, this is not possible because the valve resistance is very high and pentodes usually work into a load which is considerably lower than the internal resistance.

The internal resistance (R_a) of the VR65 is 0.7 megohm and the load into which it works (R₁) can be several thousand ohms only. Much latitude can, therefore, be taken with the output transformer ratio.

Using a speech coil with an impedance of 5 ohms at 1,000 cycles (3 ohms DC resistance), transformers with ratios as far apart as 33-to-1 and 100-to-1 have given excellent results.

The load reflected back to the anode is obtained by multiplying the impedance of the speech coil by the square of the transformer ratio. In the two examples discussed the values are, therefore:

Ratio 33-to-1

 $R_1 = 5 \times 33 \times 33 = 6,000$ ohms approx.

Ratio 100-to-1

 $R_1 = 5 \times 100 \times 100 = 50,000$ ohms.

There was little to choose between the two ratios in output and quality, the only difference appearing to be the need for different values of correction. C3 must, therefore, be chosen to suit the particular transformer in use, although the value shown in Fig. 2 is in

general good enough for the purpose.

Output Level

With values as shown and using the 33-to-1 ratio transformer, the measured output before audible distortion took place was 2 volts across the 5 ohm speech coil. This represents a power output of close on 1 watt.

From remarks in the first part of this article we can see that this is still in excess of the normal amateur requirement, and the considerable saving of DC power which results has been achieved without loss of quality.

FLEA POWER ON FORTY

Practical QRP Rig

By J. D. HEYS (G3BDO)

A LTHOUGH the writer usually operates on the DX bands with inputs up to 150 watts, he has made occasional appearances with QRP gear. During these sessions, the receiving end has been looked after either by the HRO or the standby R.1155 receiver, and the transmitter was normally a single 6V6 or 6L6 as CO on 7 or 14 mc. It was felt, however, that for real QRP work the receiver too should be in this category, and some thought was directed towards the construction of a complete, mobile, battery operated station.

Just before last Christmas, action was taken! A trip to the local surplus stores, and a hunt through the junk box, was followed up by two week-ends of work on the kitchen table (between meals) and the rig was ready for its debut on 7 mc. It was decided to air-test away from home, and on a ten-day holiday near Cardiff, GW3BDQ/A was active with one watt to the Tx and under half a watt to the receiver.

Design

Important considerations in the design of portable QRP gear are size, weight, simplicity, and stability. The complete station had to be carried easily by the writer in addition to the usual personal impedimenta accompanying one on a ten-day vacation.

The use of 1.4 volt midget valves did away with the need for bulky, and often troublesome accumulators, and a 1.5 volt bell battery,

This excellent description of simplified portable gear for both transmission and reception will be of great interest to those many readers now turning their attention to the design of miniature stations. The equipment discussed here gives results with a total power consumption of less than two watts.—Editor.

together with a 90-volt layer type HT battery, supplied all the power needs. Adoption of midget valves also greatly reduced the physical dimensions of both transmitter and receiver.

On the transmitting side, a single valve CO was decided upon; the erratic behaviour of shock excited oscillators when miles from shack and frequency meter being thus avoided. The choice of 7 mc was largely due to the fact that operation would be in daylight hours, and also that a 66-ft. aerial system has many advantages over a half-wave on 3.5 mc when portable or fixed-portable.

Believing in the adage "If you can't hear 'em you can't work 'em," receiver design was most important, and stunt circuits were avoided. A simple 1-V-0 was finally chosen. This arrangement gives less audio output than the conventional 0-V-1, but the stability and selectivity afforded by a tuned RF amplifier more than compensated for the audio loss. Memories of swinging aerials and heavy "pulling" in detector stages without RF amplifiers helped in this decision. Omitting the audio stage also reduces battery drain—no small item with portable equipment.

Circuit Details

The transmitter valve is a 3S4 output pentode, a type often used in what are now-adays known as personal receivers. This valve operates as a pentode CO. Many values of grid resistor (R4) were tried before 100,000 ohms was adopted. This value gives good output, low anode current and clean keying characteristics. Lower resistance values in

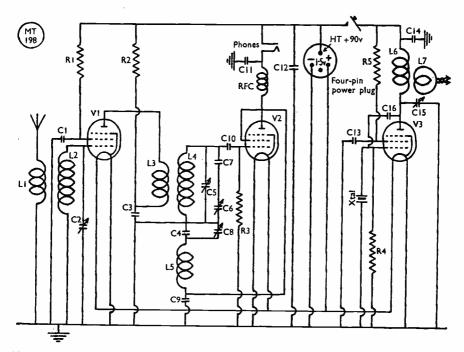


Fig. 1. Circuit of QRP portable receiver/transmitter assembly described by G3BDQ in the accompanying article. Using midget 1.4-volt valves and a 90-volt HT block, contacts can be made on 7 mc with a total power drain of under two watts,

this position increased output but also introduced an objectionable chirp.

The grid/anode capacity of the 3S4 was found insufficient to sustain oscillation, and this was implemented by the inclusion of C16 which is merely a couple of 2-in. insulated wires twisted together. Cut-and-try methods should be used to reduce this capacity to the smallest workable value.

The anode circuit is tuned by C15, and it is possible to earth the spindle of this condenser by the introduction of a good quality mica condenser between the cold side of the coil and earth. This simplifies construction and obviates insulated couplings and stand-off mountings. Transmitter output is brought to two Eddystone midget stand-off insulators via a three-turn link winding on the tank coil. A dipole can be connected directly to these stand-offs. If a long wire or Windom type aerial is used, it is advisable to make up a separate tuning unit for link coupling to the transmitter.

The Receiver.

Both the valves in the receiver are 1S5's; one functioning as an RF pentode and the


Table of Values

Fig. 1. Circuit of Flea-Power Station for 7 mc

```
C1, C11, C12 = .001 \muF midget paper C2, C5, C8 = 60 \muMF variable C3, C13, C14 = .002 \muF mica C6 = 10 \muMF variable C7 = 10 \muMF variable C7 = 10 \muMF silvered mica C9, C10 = 100 \muMF silvered mica C15 = 100 \muMF silvered mica C15 = 100 \muMF variable C16 = see text R1 = 50.000 ohms \frac{1}{2} watt R2 = 1,500 ohms \frac{1}{2} watt R3 = 5 megohms \frac{1}{2} watt R5 = 5,000 ohms \frac{1}{2} watt RFC = 2.5 mH HF choke V1, V2 = 185
```

other as a triode regenerative detector (with anode and screen grid strapped). Inductive coupling has been used in the grid circuits of both stages, the advantage being better selectivity. Gain and selectivity are further improved by having high inductance and low capacity in these grid circuits.

The detector is of conventional design, although care was taken to achieve smooth



The portable station complete, with haversack containing power supplies, as described by G3BDQ.

regeneration with freedom from backlash. A 60 $\mu\mu$ F variable condenser is suitable for the reaction circuit when shunted by a 150 $\mu\mu$ F silvered mica condenser (C4). If a small 200 $\mu\mu$ F variable condenser is available it could be used in this part of the circuit instead of the former arrangement.

Good bandspread is possible by putting a 10 $\mu\mu$ F ceramic cup type condenser in series with the 10 $\mu\mu$ F bandspread variable (C6). With this arrangement, 7,000 to 7,050 kc is spread over 100 degrees on the bandspread dial. The bandset condenser (another 60 $\mu\mu$ F variable) is located under the chassis and is pre-set with a screwdriver. When the correct setting has been found, a few drops of nail varnish or Dencofix between spindle and bush of this condenser will prevent vane movement. An epicyclic or other miniature reduction gear should be used on the bandspread condenser. Some excellent midget drives for this

purpose can be bought quite cheaply on the surplus market.

C11 and C12 are both \cdot 001 $\mu\mu$ F midget by-pass condensers soldered directly to each terminal of the phone jack. These condensers removed all traces of hand capacity from the receiver.

In the 1S5 valve the suppressor grid is connected internally to one side of the filament. In the detector circuit it was arranged that this side of the filament went to LT positive. Reaction was found smoother under this condition.

Construction

Both chassis were built from scrap aluminium sheet. All the metal work was done on a kitchen table without a vice. Bending was accomplished by cutting shallow grooves along both sides of the metal with a knife and steel rule and gently easing the bends with two large pairs of pliers.

In the receiver, rigidity is essential; and everything possible should be done to achieve this. A small sub-panel $1\frac{1}{2}$ in behind the front panel supports the bandspread condenser and also acts as a screen for the RF amplifier, which is mounted horizontally. The chassis layout is best described by the photographs. Holes for the B7G type valve holders were easily made with a hand drill and a rat-tail file.

All the coils are wound on ½ in. formers, and details are given in the separate table. The receiver detector stage coils are held rigidly in place by short lengths of 14 SWG copper wire, but L1 and L2 are wound on a small "P" type coil former which is bolted on top of the chassis close to C2. In the transmitter the only components above-deck are the valve, crystal, and grid leak!

The complete station is carried in a small ex-Govt. haversack measuring 9 in. \times 8 in. \times 3½ in. and the batteries occupy the bottom of this permanently. Feed leads are taken to a four-pin socket fixed to the side of the haver-

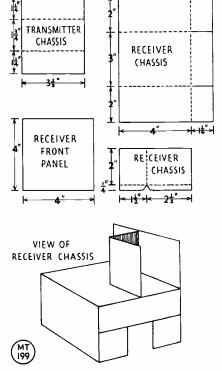


Fig. 2. Drawing detail for chassis and screen for the ORP receiver and transmitter.

sack and power leads from both transmitter and receiver terminate in a single four-pin plug. (The base of a faulty four-pin rectifier valve was used for this). Plug and socket connections save time and trouble when setting up the station.

Operation

The complete rig was operated under far from ideal conditions in South Wales in early January, and a number of QSO's with British stations were made. Signal strength reports were rather low and averaged S4/5, but the indifferent and very make-shift aerial system probably had much to do with this. The half wave dipole for the transmitter used ordinary plastic lighting flex for feeder, and the whole system was under 20 ft. high. To avoid aerial switching, a separate 33-ft. receiver aerial was slung over the roof.

A disadvantage to the operator of simple equipment of this type is the inability to "listen through" to one's transmissions. The RF breakthrough causes receiver blocking, and only key thumps can be heard. There seems to be no way of overcoming this snag with a straight receiver, unless a separate monitor stage is incorporated.

No metering is provided on the equipment, although a small 0-25 mA meter is a useful adjunct when setting up the station. With 90 volts HT the CO anode current could be brought up to 12 mA when fully loaded, although slight chirp was experienced under these conditions. Cleaner signals resulted when the loading was lighter and the anode current was brought down to 10 mA. A ½-watt flash lamp bulb across the transmitter output terminals is useful for tuning up and can be lit to full brilliancy. Long LT life is assured by the fact that the total filament consumption for both units is only 200 mA.

Modification for 3.5 mc

For 3.5 mc operation the transmitter

Coil Table.

L1 = 15 turns No. 34 g. enamelled over cold end of L2.

L2 = 40 turns No. 30 g. enamelled scramble wound on $\frac{1}{2}$ in, diameter paxolin former.

L3 = 12 turns No. 34 g. enamelled over cold end of L4.

L4 = 45 turns No. 30 g. enamelled close wound on ½ in. diameter paxolin former.

L5=15 turns No. 30 g. enamelled close wound $\frac{1}{4}$ in. from cold end of L4.

L6 = 40 turns No. 30 g. enamelled close wound on ½ in, polystyrene former.

L7 = 3 turns thin flexible insulated wire over cold end of L6.


(Fix all windings with "Dencofix" or nail varnish)

requires the appropriate crystal and a larger anode coil. On this band however, the writer would prefer a long wire tuned against ground rather than attempt to work a dipole. A 132-ft. dipole involves a far greater effort in erection than its 7 mc counterpart, and has longer feeders, which result in greater losses—a point also to be considered.

The receiver as it stands will cover the 3.5 mc band if a 50 $\mu\mu\text{F}$ silvered mica condenser is shunted across the bandset condenser. If bandspreading on this band is found to be too great, the $10 \mu\mu\text{F}$ fixed condenser (C7) can be shorted out.

Conclusion

Although no great claims are made for this type of QRP gear, a reasonably good aerial system and a judicious choice of operating times can give the operator many interesting QSO's. Working a GM when rock-bound with one watt input provides a refreshing change from routine "rubber stamping" on Ten or Twenty! A word of warning. Don't call CQ at, say, 1500 hrs. on a Sunday afternoon!



Rear view of the straight receiver used with G3BDQ's portable outfit.

BALLOON AERIALS

The Practical Considerations

By J. W. SWINNERTON (G2YS)

IN an endeavour to obtain a good DX signal on the LF bands, especially 1.7 mc during the recent winter, the writer decided to experiment with a balloon-borne aerial. The purpose of this article is to describe, not the theory of the aerial itself (which can be found in any standard textbook) but the practical problems that were encountered.

Permission to Fly

The first step was to obtain permission from the Ministry of Civil Aviation, R.L.3, Ariel House, Strand, W.C.2. This took about three weeks, and in fact did not arrive until after the first date that it was intended to operate. The following details had to be supplied:

- (a) Description of the balloon and approximate cubic capacity.
- (b) Reason for wishing to fly it.
- (c) Dates and times of elevation.
- (d) Proposed maximum height of elevation. (In this case only a proportion of the desired height was permissible).
- (e) Method of mooring.
- (f) Location of mooring by Ordnance Survey map or with reference to two prominent local landmarks.

After reading this, you may feel "I t'ink we better don't"—but nevertheless experiments with balloon-borne aerials on the LF bands can be very interesting, and results quite surprising.

—Editor.

Equipment

The equipment for the test consisted of a balloon-type M278A, a hydrogen generator, connecting tube, and lightweight aerial. The latter is actually a tubular copper braid about 300 ft. long enclosing a nylon strand and wound on a reel, all of which can be carried easily in the palm of the hand. A glance through the advertisements of surplus gear in the Magazine will reveal a number of sources of supply of these items.

Watch The Garden!

To inflate the balloon, the connector is screwed into the generator and the other end inserted into the balloon valve. The generator is then plunged completely into a tub of water and held upright, so that it vibrates with the generation of hydrogen. At the same time the chemical reaction produces a caustic solution. This must be kept away from the body and clothing, and especially from the lawn, as it has a "delayed action" effect lethal to the garden greenery. A large tub is essential, and this must be cleaned thoroughly after use. If the solution is poured off on to the ground, care must be taken that the natural drainage

does not carry it to a cultivated plot. Surplus liquid must also be drained from the used generator before it is consigned to the dustbin!

Choose a Calm Day

Unless one is looking for trouble the balloon is only manageable in really calm weather, because it has no stabilising devices, and once in the air will "buck" in even a slight breeze. When not in use it can be close-hauled to a post or pegged down with a simple network of cord. On one occasion the writer's balloon was buffeted about on top of a pole in a 12-hour gale without apparent ill-effects. A careful watch on weather forecasts will save much wasted effort, and if one can obtain a really local one so much the better.

Control is Essential

Once the balloon is in the air one must be able to return to the shack without a compelling desire to dash out to look at it every few minutes! The anchoring point must be sited to allow the balloon to swing round in a wide arc without encountering the cherished

four-element beam or the neighbour's chimney pots. It must be remembered that a "balloon vertical" very seldom is vertical—the prevailing wind may cause the aerial to incline as much as 45 degrees, with disastrous effects on the desired angle of radiation.

The best anchorage is by means of a wheel or pulley with wide flanges through which the aerial runs. This will take considerable strain and vibration off the winder. The aerial cable will not break unless the wind is too high—in that event one pays the price of imprudence!

Storage

If desired the balloon may be stored in a shed, and given a "refresher" dose when required—a hydrogen cylinder might be a cheaper source for this purpose than a generator. Don't forget to anchor it, even in a shed, or it will get out if the door is left open! Still, the balloon-borne aerial opens a field of interesting experiments, and one can always get a kick out of imagining the other chap's face when one says in QSO "Hr 300 ft. vertical, OM!"

MORE ABOUT HARMONIC SUPPRESSION

Using the Faraday Screen

By W. L. VINICOMBE (GM8RV)

THE QTH of GM8RV is a small town, and there are—or were—several amateur stations, each striving to obtain contacts with the outer world on the 20-metre band. It was felt that the second harmonic of the GM8RV transmissions on the "Roaring Forties" might interfere with their reception, particularly when working DX.

Considerable thought was given to the subject and eventually an adaptation of the Faraday screen was tried. Here it should be said that with the screen in position and a 145-watt transmitter in operation on Forty, a communication receiver situated at a short distance was unable to resolve any carrier on its 20-metre range.

In normal circumstances the coupling from the PA to the aerial was by links, joined by co-axial cable, earthed at both ends. The link itself was a length of 12 SWG copper wire, sheathed in systoflex, wound to a suitable diameter, sewn, varnished and supported round the actual PA coil.

Fitting the Screen

The screening here described was added without further preparation, except that the link was removed to make winding easier. This screening consists essentially of copper tape, one quarter of an inch wide and as thick as stout brown paper, wound toroidal fashion on to the link coil. The winding was commenced at the bottom centre, both ends ascending the sides with the edges just lapping. Arriving at top centre, one end was cut short and held in position with a few turns of empire tape. The second end was wound over this tape and the covered screening. ensured that the link was totally covered with the copper. To the bottom centre was soldered a short length of copper wire taken to earth. As this earthed copper tape was in close proximity to the live anode coil, the whole was protected with one layer of empire tape. (It perhaps appears a little bulky but this is offset by its efficiency).

It has since been found that if the screening is applied to the link at the aerial end instead of at PA end there is no screening effect at all. It would appear therefore that the screening must be introduced at the coil where the harmonics originate.

Whilst originality is being claimed for this method of screening, the writer offers it for general use, particularly to those less fortunately situated. Those stations causing, or likely to cause, interference to TV may perhaps be able to base some experiments on this simple idea.

BASS CUTTING

To Improve Readability

By R. C. RAY, B.Sc., A.R.C.S., Assoc.Brit.I.R.E., (G2TA)

THE old adage "you can't work 'em if you can't hear 'em" is no doubt very true, but more properly it ought to run "you can't work 'em if you can't read 'em." That this is generally realised today is evidenced by the various designs for O5'ers which have appeared in the literature. The idea that improved readability can be obtained by restricting the audio bandwidth has also received some attention, and there are few of us today whose receivers do not employ at least a simple "top cut" tone control. In modulator design too, more people are making use of restricted range amplifiers; they are of course essential if any form of speech clipping is used. It seems, however, that few operators realise the advantages to be obtained by cutting out the bass notes, and it is proposed to mention these briefly at this point.

The Factors

Extensive tests carried out during the war have shown that the normal bass tones (up to about 300 cycles) contribute relatively little to readability under weak-signal conditions. However these same bass tones comprise quite a large proportion of the power in normal speech. So it can be seen that if modulation is restricted to 100 per cent on peaks, then the lower frequencies will be the ones which set a limit to the modulation depth when using "high fidelity" equipment. Restriction of the bass therefore enables the carrier to be modulated more deeply by the intelligencecarrying tones before 100 per cent. modulation is reached. This simple fact is of course the origin of the idea that you "want plenty of top to work DX"-though admittedly there are two schools of thought on the subject.

From the receiving point of view, too, restriction of the bass offers several advantages. For example, a signal read through a crystal filter will show an apparent increase in low tone due to attenuation of the higher frequency sidebands. This often makes the speech boomy, and in the presence of noise and splatter the readability can be very poor. But if the incoming signal starts by lacking in bass tones this effect practically disappears, and readability is not impaired. So, to the transmitting amateur, bass cutting gives improved readability owing to the greater useful modu-

Our contributor argues the case for bass attenuation to gain the advantages of more intelligible speech under QRM conditions, deeper average modulation and more efficient operating conditions on both receiving and transmitting sides. He suggests some simple circuitry, worth trying to establish the facts.—

Filior

lation depth which can be employed and to the greater readability obtained under QRM conditions.

Receiver Side

To those requiring the utmost in receiver performance, the inclusion of a simple bass reducer will also be found very beneficial. In addition to improving the readability of normal signals through the crystal filter, bass cutting makes an even greater improvement where the signal is frequency-modulated at power frequencies, as is often the case with some of the mid-European and Latin-American stations. Here the crystal converts the unintentional FM to AM with the result that the speech is drowned out by hum on bringing in the crystal. This is normally of such a low frequency (25-50 cycles) that it disappears completely when the bass cut is employed. Low frequency heterodynes are correspond-ingly reduced (especially the "zero beat" type) while rapid flutter is also reduced to some extent. In addition, ignition noise is surprising-

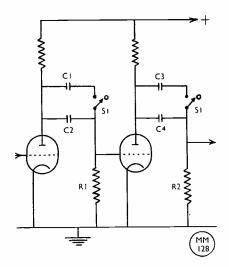


Fig. 1. Applying bass attenuation to a receiver or speech amplifier having two stages suitable for modification (see text). Values are: C1, C3, 0·1 to ·01 μ F; C2, C4, ·01 to ·001 μ F; R1, R2, 500,000 ohms.

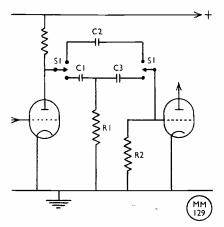


Fig. 2. Where only one inter-stage AF coupling unit can be opened, a suitable circuit is as shown here. C1, C3, ·01 to ·001 μ F; C2, 0·1 to ·01 μ F; R1, R2, 500,000 ohms.

ly reduced when the circuit follows a not too effective noise limiter. The limiter removes the high frequency components, but leaves a low pitched buzz which the bass attenuation takes out completely. Finally, a useful check on incoming "quality" is provided by switching in the attenuator—if it makes practically no difference to the voice quality then the signal may be reported as having very little bass component.

The above arguments show that the in-

The above arguments show that the inclusion of a bass attenuator is very desirable in both receiver and modulator, and once installed, the average operator would never be without it. The circuit changes are fortunately very simple, and both receiver and modulator can be modified in about an hour.

Circuite

Generally speaking, interstage coupling condensers are of the order of ·01 to $0.1~\mu F$ and at least two such couplings usually exist. These should be replaced by condensers of one-tenth the original value and arrangements made to return the original condensers into circuit by means of a switch (Fig. 1). If only one stage of capacity coupling can be changed, then the circuit of Fig. 2 should be used, since a better cut-off characteristic is obtained by several small steps than is possible in one large one. A simple DPST toggle switch will handle two stages satisfactorily and no trouble due to AF instability should be experienced.

FORMATION, No. 3700 R.R.U.

The Air Ministry announces that a Radar Unit of the Royal Auxiliary Air Force is to be raised in Central London, with its HQ at 77 Hallam Street, W. Formation of No. 3700 R.R.U., which is to function as part of the R.A.F. Control and Reporting System and will thus be similar to existing Fighter Control Units, originates from discussion between the Air Ministry and the Radar Association. The idea is to give members of that Association. as well as those interested in radar, an opportunity to serve as auxiliaries in a specialised The C.O. of No. 3700 R.R.U. is to be Gp.Capt. E. Fennessy, O.B.E., who will be well remembered by those of our readers who served in and about 60 Group during the last war.



SUMMER CALL BOOK

The latest issue of the Radio Amateur Call Book (Summer 1950) contains over 50 columns of G callsign/addresses, the lists being complete up to and including those appearing in our "New QTH" feature in the May issue. A useful new feature of the format is a bold heading reference showing the callsign coverage for each two-page opening.

RUNBAKEN TV TESTOSCOPE

This is a device designed to effect circuit, component and polarity tests on all equipment and wiring, operating at potentials between 350 and 12,000 volts. Though described as for TV testing, such an instrument—it is a glow discharge tube with the necessary resistors, all contained in a suitable housing of the test prod type—obviously has many useful applications in the radio field. Write Runbaken Electrical Products, 71-73 Oxford Road, Manchester, 1.

CARDS IN THE BOX

We hold card(s) for the operators listed below, in respect of whom we have no postal address on file. Please send a large S.A.E., with name and callsign, to BCM/QSL, London, W.C.1. The callsign can also appear in our "New QTH" feature, and in the *Radio Amateur Call Book*, if a request to that effect is made at the same time.

G2FOD, 3CRA, 3DMQ, 3EYV, 3FUM, 3FZN, 3GFS, 3GJQ, 3GKC, 3MW, 3OD, 5CJ, 6LW, GW3CPU.

FIRST CLASS OPERATORS' CLUB

President : GERALD MARCUSE, G2NM

Hon. Secretary: Capt. A. M. H. FERGUS, G2ZC

Asst. Hon. Secretary:
J. E. CATT. G5PS

With close on 300 members on the current roll, and many important matters to be brought to the attention of everyone in the FOC, it has been decided that during August Circular Letter No. 37 will be sent to every individual member of the Club.

Marathon Contest

For some time now, the FOC has held its own annual marathon event—in previous years, it tended rather to be that the entrant who could keep awake longest won, though this is no reflection on the efforts of the distinguished operators who succeeded in completing the course first. However, acting on the suggestions of members, the Committee has decided that this year's contest—to be held in October—will be run over a defined period for a given number of operating hours, the winner to be the station working most FOC members during that period. Full details will be given in C/L 37.

FOC DX Contest

There is general support for the idea of a members' DX contest, and the month of November has been selected by the Committee as the best time for it. Dates and rules will appear in C/L 37.

The Club Dinner

Dated for Saturday, November 25, with G2NM again in the chair, this should be another good evening as many members have already "signified willingness." As it is essential to have a reasonably accurate idea of the eventual total, members are particularly asked to let either of the Honorary Secretaries know as soon as possible if they wish (or think they can) be there. Provisional bookings can be accepted, but must be confirmed within a week of the actual date.

The new Club membership list is in preparation, and will include rules in full, with blank pages for amendments and other information given about members in the Circular Letters.

DX Highlights

The FOC distinguished itself in the recent ARRL DX Contest. Three members were top scorers for their respective countries:

GW3ZV, KV4AA and ON4QF. Only two scores were higher than the staggering total of 377,187 points amassed by GW3ZV—one was KV4AA himself with the astronomical figure of 691,782 and the other a W3. The DX listings in the Short Wave Magazine continue to show that FOC members generally are holding their own in this field of amateur achievement.

Election Notice

In accordance with the Rules of the Club, the following new members are declared elected to the active membership list of the First Class Operators' Club:

P. W. F. Jones, G3ESY (Hereford); G. Schiere, PAØGS (Amsterdam); F. Ward, G3BGD (Eastwood, Notts); H. Grist, GD3FBS (Douglas, I.o.M.); R. C. Bennison, G3BRV (Brighton); I. Morris, E16U (Co. Dublin); F. A. Grant, G3FTV (Wakefield); E. H. Trowell, G2HKU (Sheerness).

All communications respecting the First Class Operators' Club should be addressed direct to Capt. A. M. H. Fergus, G2ZC, 89 West Street, Farnham, Surrey. (Tel.: Farnham Surrey 6067).

XTAL XCHANGE

Here are the current offerings—for the few simple rules in respect of insertions in this space, please see p. 351, July.

G3ARX, 4 Marian Avenue, Mablethorpe, Lincs. Has QCC P5 1770 kc crystal, certificated. Wants 1000 kc bar

G3EDG, 4 Devonsbire Street, Brighton, 7, Sussex. Has QCC Type P5 7028 kc crystal, certificated, Wants similar crystal 3700-3800 kc.

G3FSW, 57 Longley Lane, Northenden, Manchester. Has 1000 kc bar, \(\frac{3}{4}\)-in. pin spacing, no certificate. Wants frequency 7161 kc or near, \(\frac{3}{4}\)-in. mounting.

G3FTU, Jesmond, Hartley Park View, Pontefract,

Has FT243 crystals for 7100, 7300, 7450 kc, no certificates. Wants 1.7 mc crystals.

SWL, 1 Grantock Road, London, E.17.

Has Brookes Type C 1750.5 and 3575.5 kc crystals, 3-in. holders. Wants similarly mounted frequencies 3510-3530 or 7020-7050 kc.





COMMENTARY

CALLS HEARD, WORKED & QSL'd

UITE a pretty month, on the whole, with nice DX about on 14 mc. But not so obvious or enticing that the whole of the world has been chasing it—with the exception of FP8AC! It's a remarkable thing, but our own announcement regarding FP8AC, last month, appears to have been the only advance news published; QST and CQ maintained complete silence on the subject. And yet, the first time he showed his face, there was a readymade queue of about 200 bodies all practically formed up. But more of that later.

Starting at the Top

We will start with 1-7 mc and work downwards this month. Top Band activities have fallen off somewhat, but they are due for a substantial lift from now on. By August 1, we shall be pleased to be able to decide on the winner of our Top Band Marathon for the year. At present it seems that G6AB and G2YS are running neck and neck with scores of 61 and 16. Will one of them spirit up an extra county by August 1? There will be holiday portables in action from various parts of Scotland, and who knows?

Note the announcement in the large Box, relating to our Top Band Transatlantic Tests next January and February. This should be quite an event and not in any way comparable with its forerunners, because there has never at any time been such a high level of Top Band activity in this country. This means, of course, that the "select few" (if they still exist) will not find things so easy on account of QRM,

By L. H. THOMAS, M.B.E. (G6QB)

but that all and sundry should compete on more or less equal terms, the spoils going to the best operators. There will be very solid support from across the Pond, our old and valued friend W1BB being at least as keen on the whole thing as anyone is at this end. The ARRL will be publicising it in detail and everyone who matters will know all about it with heaps of time to spare. All we can add now is "Watch This Space".

Top Band News

G2YS (Chester), putting in his new score of 61 Counties, tells us that OZ2NU has WAEC and a total of 73 British Counties worked, though not all, of course, on the Top Band. G3ALE/A (Co. Durham) also enters a new score—considerably higher than before—but he has not had much time on the air. He thinks the band has been poorly populated of late, probably because of QRN. G3BOC (Cheshire) finds it very hard to work anything new at present, but he has hopes of operating portable from Brora, Sutherland, for the first two weeks in August.

G3FZW (Lichfield) is making a portable sortie into Wales (from Llanbedr, Merioneth), and expects a fair demand for QSO's if he can pump some RF back over those hills. His active dates as GW3FZW/P will be July 27 to August 5, so you're too late by now unless you read this quickly!

GI6YW (Belfast) is an Old Timer who has come back fairly recently and has a great liking for the Top Band. In fact he uses six watts up there and 20 watts on 28 mcotherwise nothing else. With the said six watts he has worked 60 counties this year and has 50 of them confirmed. He needs Hereford for WAEC. 'YW remarks "There are a few cranks and odd bods on the band, but the general average of operating is really good, the manners much better than on some other bands, and I find it a delightful band for a It is good to read his last paragraph: "I am most definitely as interested as ever I was, and very glad to renew old friendships over the air, or by letter as I am doing now". Yes, Top Band work is especially good for this sort of thing.

G2CZU (Bath) is also closing up towards his WAEC, but does find that he is "scraping the barrel" at present. He wonders, by the way, how many other amateurs have at some time visited the underground factory at Corsham, Wilts, where he works. GM3FBA (Helensburgh) says Dumbarton is going to be a difficult county again, because he is liable to be a bit spasmodic in his operation. Weekends only, among other things. 'FBA reports, though, that GM2BUD, near Prestwick, is putting Ayrshire on the map. He works phone on 1750 and 1872 kc. A nice QSO for GM3FBA took him right down to G6GM in Devon—368 miles in broad daylight.

Eighty Metres

One short paragraph on this band, based merely on our own spasmodic activity, since no one else has anything to say about it. We have heard VK5KO several times—he must have a freehold right to a bit of the band by now. We have also heard two or three ZL's, both in the early mornings and early evenings. W's and VE's, both on phone and CW, complete the picture, although we have a feeling that the odd PY or LU must be about sometimes. Eighty is so extensively used in the summer for local ragchewing that the DX is pretty hard to find, and no one ever seems to call it—but it is there, in case you're interested.

The Forty-Metre Picture

Now here we are on a different kind of wicket altogether. Either you like 7 mc DX or you don't. Those who do, stick to Forty through thick and thin, and find something of interest all the year round. G3ABG (Cannock) worked VQ4AR at 1930 GMT—signals 569—and he heard later that a VQ2 and an ST2 were up at the same time. G3ATU (Roker) heard OA4BG at 578, working Yanks around 0300 GMT. G5FA (London, N.11) went one better and heard the

OA at 0700—a much more comfortable hour. He has also heard a ZL3. G6QB (Bexhill) put out a hopeful CQ at 0600 one day and collected a ZL4, a KZ5 and two W's on the one call.

DL1FV (Rendsburg) writes to say that he very much doubts whether W6SAI is correct when he talks about the W6 signals reaching Europe the long way round in the winter (at 1500 GMT). As '1FV says, most of the short path is dark (via the North Pole) at that time of day. Those who use a Solariscope will be able to confirm this at once. Only unidirectional beams or D-F equipment will give us a definite answer on this one. We are inclined to agree with DL1FV.

G8VG (Dartford) managed to work VP4TAB on 7 mc, but he doesn't say when. G3BDQ (St' Leonards) has notched up UA9WC, EA9BB, KZ5RG, W3 and W4, and tells us that ZS3K will be on the band at 2300 on Saturdays and 0530 on Sundays.

DX on 14 mc

In spite of what you may think when you survey this band at odd times (and we have chosen some pretty "odd" ones lately) it cannot be denied that it is bearing the brunt of all our DX communication still. There is just as much DX on the band as there ever was



General view of the station of PAØDR. Middelstum, who has a rack of his own design carrying transmitting and receiving equipment for the Two, Ten and Eighty Metre bands,

-trouble is that it's much more difficult to dig out.

G3ATU has been one of the lucky ones he has worked FP8AC, and at 1800 GMT, of all times. He heard the queue in the small hours, with 190 stations "listed" and organised by KV4AA, who was trying to prevent what he called a Rat-Race. Two other new ones

FOUR BAND DX

| | Countries Worked | | | | | |
|--------------|------------------|-----------|----------|----------|-------|--------------|
| Station | 7 mc | 3·5 mc | 28 mc | 14 mc | Total | Power |
| G6BS | 112 | 28 | 4 | 182 | 191 | 150 |
| G5FA | 95 | 19 | 68 | 131 | 146 | 35/150 |
| G6QB | 76 | 41 | 133 | 182 | 204 | 150 |
| G3ATU | 70 | 26 | 100 | 187 | 193 | 150 |
| W2QHH | 69 | 71 | 100 | 188 | 193 | 35 |
| G3AKU | 66 | 31 | 58 | 137 | 153 | 100 |
| G2VD | 60 | 29 | 98 | 161 | 168 | 150 |
| G8PW | 60 | 15 | 58 | 108 | 122 | 25/100 |
| G6BB | 60 | 25 | 52 | 118 | 131 | 10/85 |
| G8VG | 56 | 24 | 26 | 108 | 124 | 60/75 |
| G2WW | 52 | 21 | 105 | 170 | 181 | 150 |
| G3ABG | 52 | 22 | 6 | 120 | 121 | 150 |
| G5WC | 50 | 1 | 12 | 120 | 122 | 45 |
| G3FXB | 48 | 21 | 30 | 81 | 94 | 25 |
| G6AT | 46 | 21 | 1 | 88 | 94 | 100 |
| G8KU | 45 | 9 | 70 | 132 | 148 | 50/120 |
| ZB1AR | 45 | 31 | 44 | 113 | 120 | 150 |
| G6TC | 43 | 11 | 18 | 98 | 107 | 20/75 |
| G8IP | 42 | 13 | 66 | 115 | 132 | 3/150 |
| G2HKU | 38 | 1 | 13 | 106 | 116 | 4/25 |
| G3FGT | 37 | · 32 | 47 | 90 | 112 | 60/100 |
| G2YS | 32 | 24 | 34 | 113 | 127 | 150 |
| G2FYT | 31 | 5 | 31 | 124 | 131 | 150 |
| G6QX | 29 | 16 | 46 | 106 | 120 | 30/150 |
| G3BOC | 25 | 17 | 72 | 34 | 83 | 15/60 |
| G2BJY | 24 | 4 | 105 | 100 | 141 | 25 |
| GM3EST | 23 | 20 | 2 | 102 | 106 | 150 |
| G2DHV | 20 | 22 | 7 | 89 | 93 | 25/60 |
| G3ACC | 13 | 21 | 6 | 105 | 114 | 150 |
| G2VJ | 13 | 4 | 56 | 87 | 104 | 150 Phone |

for 'ATU were PK6LN and CR5AD. Also heard: FO8AC, BM7KA and VQ8AU. Now several chasers question the latter, but 'ATU says that he said "QTH Box 13, Gagos" and kept that up for three days, after which he switched to the call ZL2AU, "QTH New Zealand"! He was T3 or T4. Others please note—and we will not count him for Zone 39—he smells!

G3ABG has raised CX4CZ, MI3IM, MS4FM and VP6SJ. G2VJ (London, S.E.22) using Phone only, worked SPICM, VQ3BVT, VP6AL, YN4CB, OA4DE, CE1AM, VP3MCB and HE1JJ, the last six all on one crystal when the VFO went haywire. G6TC (Wolverhampton) added two to his total with the elusive EA9 and TA.

G5FA has been on a Phone orgy, filling up some gaps in the log with DX like ZB2A, LX1DC, TF5TP, SP5AC, VQ4RF, VP4TI and the like. On CW he worked VS2CP, MS4FM, TA3FAS, MP4BAO and "the usual W6, W7, VK and LU". G8VG mentions a contact with VQ4SGC, who was using only 10 watts.


G3COJ (Hull) did nicely for himself with a couple of phone contacts with U18KAA and UA9KSB; he also raised EQ3FM (phone) who told him that the only stations in Iran are EQ2L, EP5B and himself. The T3 fellow signing EQ3B didn't come back when he was asked which part of Europe he was in.

G2HKU (Sheerness) seems to have been having a good time, and his list includes TA3FAS and 3GVU, MD2PJ, MF2AB, CE3AG, YV4AX, KS4AC, TI2PZ, ZD2LMF and many more. On the QRP theme, he says that W7AOL was using 30 watts, VP1AA 25 watts. He adds that he once worked G2SO on the Top Band, when his input was 0.006 watt!

G3FTQ (Thornton Heath) reports for the first time, having just migrated from 40 to 20. The introduction of a VFO brought along the DX and the TVI almost simultaneously! The former included EA8LP, PJ1UF, KV4AQ, UA9KCC, PY, VK and VE. 'FTQ says he wonders whether some of the chaps who grumble about bad conditions realise how good they really are. At one given time, as he says, you can hear only a very small proportion of the stations on the air, and it is fairly easy to work them without too much QRM. But if they all came in at once.....

News From YI

YI3ECU, ex-G3ECU, has been on the air, with official sanction, since July 1. The CSO at Habbaniya has received permission from the Iraqi Government for amateurs on RAF Stations to operate in the amateur bands. 'ECU says conditions have not been



This is "Smitty" of VP2GG, Grenada, who runs 25 watts into a pair of 6L6's on Ten, with an Eddystone 640 receiver.
Until recently the only VP2 active on 28 mc phone, VP2GG has worked 76 countries in 24 zones. He asks us to apologise
for the QSL's outstanding, but the matter will be rectified as soon as he gets his new printing.

good, so far, but he has worked quite a number of G's and will be only too pleased to work many more. Activity is on 14 mc only; QSL 100 per cent., as soon as printed.

G3CTM (Southampton) was thrilled to raise Y13ECU, as they used to work regularly on the Top Band when 'ECU was a G. G3DIJ (Gateshead) also mentions a QSO with him. DX from 'DIJ includes CM, VE 6 and 7, CE, VS1, AP, CR7, ZS and all the usual. An interesting QSO was with W3OVV, who came back with "GE OM Tnx for call—Ur RST 579—Name here is Jane—I am 11 years old"! G3DIJ has a 150-watter on the way, but he says he will use it for replying to the DX calls from Europeans who insist on calling CQ DX on top of AP's, PK's, ZL's and the like. (Hope he doesn't mean that—it's bad enough already).

G3BDQ found the FP8AC party in full swing on 14400 kc. Having called fruitlessly while thousands of W's worked him, 'BDQ worked some DX up there—mostly, as he says, "Other nail-biters and tooth-gnashers bent on FP8". Among them was CM2CT, who wants it known that he would like skeds with Grimsby or Cleethorpes. Other QSO's by G3BDQ were MS4FM, CX4CZ, VU2CP, VQ2AB and 2JN, VQ3SS and 4SC, VS6AC

and 7KR. Funny ones which need not count were ER3Z and the ubiquitous BM7KA.

Do We Count VO?

Last month we replied somewhat definitely to G6AT on the subject of counting VO as a country. We have asked all contestants in our lists to delete it, following the example of CQ, whose DX Committee state, this month, that they are gradually subtracting it from all Now up comes G2BBI (Westcliff) scores. with a copy of a letter from ARRL Headquarters, in which they state that all VO contacts made after April, 1949, will count as Canada. In other words, they are still admitting earlier claims, in spite of a statement to the contrary some time back. We will side with CQ for the present, as we share the WAZ scheme, and ask you all to disregard VO as a country, WHENEVER you worked it.

'BBI has not been very active, but reports a phone contact with TF5TP, and another with TA3FAS/Airborne, flying in from Rome to Marseilles. Some personal QSO's in CN8, FA and possibly ZB1, are likely to result from a cruise that G2BBI is doing in the course of his business. (Does anyone know of a job giving personal QSO's with FO8, ZK1 and ZK2? If so, here's an applicant!) (over)

TOP BAND TRANSATLANTIC TESTS, 1951

With the full co-operation of the East Coast U.S.A. stations, we are proposing to run a series of Transatlantic Tests on the 1.7 mc band during next winter.

Peak conditions should prevail during January and February, and the following dates and times have been fixed for the main tests:—

Jan. 14 and 28, 1951: 0500-0800 GMT Feb. 11 and 25, 1951: 0500-0800 GMT Mar. 11, 1951: 0500-0800 GMT

It has been suggested, chiefly by stations in VE1, that schedules should also be arranged round about midnight GMT. Without interfering in any way with the main tests, therefore, it has been decided to run two special trial periods as follows:—

Jan. 20-21, 1951: 2200-0200 GMT Feb. 17-18, 1951: 2200-0200 GMT

Full details of times and frequencies will be published later. It is proposed that W and VE stations should call DX at the hour and each succeeding ten minutes, with the DX stations calling W and VE at five minutes past and each succeeding ten minutes.

Frequencies will also be tied fairly tightly, to obviate the useless jamming of distant transmissions by locals on their frequency. Further details will appear next month and each month thereafter until the tests begin. Start planning NOW.

GW2CLP (Swansea) has been doing some nice early morning work, including some really solid phone contacts with YN4CB. Others have been HEIJJ, YS1MS, TI2OE, XE1AC, TG9AI and CM9AA. G2GM (Torquay) weighs in with PK1TM, KG4AD, YS1O, VS7NX, KG6GD and yes, FP8AC! He also heard XE1VA at 0430—someone was enquiring after XE on CW.

GM3EST (Motherwell) asks whether MP4-AMO and CR5AD are genuine. So far as we know, they are as good as gold. See list for QTH of CR5AD, and note, of course, that he still gives you a new country even if you've worked CR5UP.

Apologies to G2BJY (Wolverhampton) for quoting his new country last month as UQ2AB, when it should have been VQ2AB. New ones this time are CX6AD and EA9AQ, plus YV5EH, EK1WX (all CW) and sundry West Coast Americans on phone.

New Slant on Aerials

G8IP (Hampton) has, more or less acci-

dentally, been working with his folded dipole considerably tilted—pending the erection of a new 68-ft. aerial. He has found that the sloping aerial has brought in a considerable quantity of DX, considering that he is rock-bound on one frequency and has only worked to any extent between the hours of 1800 and 1900 GMT. He finds it surprisingly easy to raise DX on CQ calls, but, as he says, the chief disadvantage of being rock-bound is that if one does raise a choice piece, the frequency goes bad on one at the end of the QSO, and it's impossible to get out of the way. But he is so pleased with the tilted aerial that he would like to make it a rotary!

G3AIM (Liverpool) explains the query about HP1LL, whose card has arrived. The QTH is in Panama City, but mail is forwarded through a Box No. in the Canal Zone. He also gives YS1O's QTH. Some new ones for G3AIM on CW have been EA9BB, YI3DYN, PK6LN, PK1RI, VU2CP —and YV5AB on phone. 'AIM asks for particulars on applying for DXCC. Simply sendyour 100 cards to ARRL Headquarters; and you need not be a member of ARRL. They will grant the certificate on the first hundred cards; this means, if you have a bigger score, that you can keep back the valuable ones and send them by registered post later, for an endorsement sticker.

G3FXB (Hove) bagged CM6AH, HE1JJ, MS4FM, YS1O, ZD2LO and TA3FAS. The latter, by the way, is going to operate on the Top Band during the coming winter; he is hoping to handle his USA traffic by that means "without QRM". Let us see to it that he has plenty—but in the nicest sort of way! 'FXB adds to the month's list of suspicious characters with SU2AF, CT2AG, ZLISS, SU1SS and K6TTT—all probably the same person and possibly in Brighton. G2FYT (Bristol) has added EA6, UF6 and DU to his score, and has sent off "104 lovely cards" for DXCC, hoping to see them back safely.

News From Overseas

Here is the gen. on VP7, straight from VP7NM himself. On CW you will find VP7NM and 7NU—no others are genuine. On phone, however, the following are active: VP7NG, 7NH, 7NJ, 7NK, 7NL, 7NM, 7NN, 7NP, 7NR and 7NU. VP7NM (QTH in list) is QSL Manager, and he says he finds it a very unpleasant task to "advise honest men that they heard a phoney".

F3HK (Louvéciennes) suggests that if G3CJV (see June issue) wants a call to make it clear that he is in the mood for chatting, he should join the RCC and sign "RCC" at the end of his transmissions. F3HK mentions "a BM7KA type", who came back to him with an RST 599 report in perfect French. He

doubts whether BM7KA is even as far as Hungary, which is the latter's story at present.

'HK has some amusing comments to make on bad sending. He quotes "An exponent of the famed French doctrine of equality . . Dashes = Dots = Spaces "! and adds "Of course, you may have a fist like an intermittent short-circuit and still be a fine and courteous operator . . . lots of same everywhere (G's, too), but the point is that nobody ever tells them". F3HK awards a large Black Mark to a G working phone on 14030 kc; when called on CW (for a tickingoff) he complained about a strong French CW signal causing QRM!! And a special moan about the Russian commercial RDLA, smack on 14065 or thereabouts. works at the Frequency Control Centre and says that letters go off every time commercials are found in the amateur bands; they usually move pretty quickly, except for the Russians, who "never even OSL".

ZB1AR (Malta) was delighted to work KX6BA (14005 kc) and quite a lot of more usual DX. He heard AR8AB calling CQ on 28 mc (band dead) wound a coil and a link for his aerial coupler, got on the band using the PA as a doubler, called 8AB and made a QSO of it! As Mike says, it's quite something to wind a coil practically during a QSO.



"....Always cut a notch in the VFO for all the rea DX, old boy "

ZONES WORKED LISTING POST WAR

| POSI WAR | | | | | | |
|----------------|----------|--------------|------------|----|-------|--|
| Station | z | С | Station | z | С | |
| Phone and CW | | Phone and CW | | | | |
| G6ZO | WAZ I | 222 | G2FYT | 36 | 128 | |
| G6RH | WAZ | 222 | G2YS | 36 | 127 | |
| G6OB | WAZ | 204 | G3ABG | 36 | 118 | |
| G2FSR | WAZ | 196 | | 1 | | |
| G4CP | WAZ | 195 | G2AKR | 35 | 123 | |
| G3ATU | WAZ | 193 | G6QX | 35 | 120 | |
| G3DO | WAZ | 191 | G2HKU | 35 | 116 | |
| G8IG | WAZ | 175 | 4X4CJ | 35 | 114 | |
| G5YV | WAZ | 172 | GM3EST | 35 | 110 | |
| G2VD | WAZ | 168 | G6TC | 35 | 107 | |
| G3BI | WAZ | 162 | | | | |
| G3AAM | WAZ | 154 | GW3AHN | 34 | 129 | |
| G3YF | WAZ | 152 | G3ACC | 34 | 114 | |
| G3AZ | WAZ | 133 | G3FDV | 34 | 100 | |
| G8IP | WAZ | 132 | G6AT | 34 | 94 | |
| G5BJ | WAZ | 126 | G2DHV | 34 | 93 | |
| G5VU | WAZ | 124 | | | | |
| | | | G3FGT | 33 | 112 | |
| G2WW | 40 | 181 | | | | |
| G3TK | 40 | 162 | GM3CVZ | 32 | 97 | |
| G3AKU | 40 | 152 | | | | |
| G6BB | 40 | 131 | G2BBI | 30 | 98 | |
| G3BNE | 40 | 128 | | | 1 | |
| G5MR | 40 | 125 | i | | | |
| | | | | | | |
| ON4AZ | 39 | 156 | | | | |
| G3DCU | 39 | 148 | | | | |
| G8KU | 39 | 148 | | | | |
| GM3CSM | 39 39 | 147 | | | | |
| G5FA | 39 | 146 135 | Phone only | | | |
| G3BDQ | 39 | 133 | G3DO | 37 | 154 | |
| CICOI | 20 | 142 | G6WX | 37 | 128 | |
| G3COJ G2BJY | 38 | 142 | GOWA | 3/ | 120 | |
| G3AIM | 38 | 130 | G2WW | 36 | 130 | |
| G3CVG | 38 | 124 | 32 17 17 | 30 | 130 | |
| GSPW | 38 | 122 | G3COJ | 35 | 115 | |
| GOT 11 | 36 | 122 | 33003 | 33 | 113 | |
| G3WH | 37 | 138 | G2VJ | 33 | 104 | |
| G3AWP | 37 | 138 | | | 1 -0. | |
| G5WC | 37 | 122 | G2HIF | 32 | 111 | |
| ZBIAR | 37 | 120 | | | | |
| G2GM | 37 | 109 | G2BBI | 30 | 95 | |
| | - | 1 | l l | | | |

Query, in passing, from ZB1AR—How does one go about getting a card from GD? One station worked on 80, 40, 20 and 10—but not a QSL. Sorry, we don't know the answer—unless it's a personal QSO.

4X4CJ (Tel-Aviv) applies for "membership" of the WAZ Listing, and reminds us that he is ex-ZC6AA. His score is 35 Z and 144 C.

Miscellany

There is so little 28 mc news this month that it can be squeezed into the "miscellany"—a bad sign for that band. Let us hope it will awaken in August or September, for the sake of the overcrowded 14 mc band. G2BJY says he just managed HK1CV for a new country before taking his beam down for an overheaul. G3FXB has worked a few Europeans and also ZP6CR, with 12 watts. He reports that poor conditions have brought up a little more CW on Ten, and less Phone.

(over)

| TOP BAND LISTING Starting August 1, 1949 | | | |
|---|----------|---------------|--|
| Station | Counties | Countries | |
| G6AB G2YS | 61 61 | 16 16 | |
| G4LX | 60 | 14 | |
| GM2HIK | 58 | 13 | |
| G2AJU | 57 | 13 | |
| G3AKU G3GDW | 56 56 | 10 8 | |
| G6ZN | 55 | 10 | |
| G3FZW G8NF | 54 54 | 8 14 | |
| G3AGQ G6VC | 52 52 | 10 7 | |
| G6HD | 51 | 11 | |
| G5XF | 50 | 8 | |
| G2AOL GW3CBY | 49 49 | 10 10 | |
| GM3FBA | 48 | 6 | |
| G3NT G3BOC | 47 47 | 8 7 | |
| G2CZU | 46 | 7 | |
| G3ALE/A G3EJF | 43 43 | 7 7 | |
| G3BTP | 42 | 11 | |
| G3FGT | 41 | 8 | |
| G2BON | 40 | 9 | |
| G3GGN | 38 | 11 | |
| G3ATU G3BEX | 37 37 | 8 7 | |
| G2ABT | 36 | 6 | |
| G3ABG | 34 | 10 | |
| G6OM | 21 | 5 | |
| ZB1AR | 13 | 4 | |

G6XS (Ashton-under-Lyne) quotes EQ3Q for a possible phoney, quite apart from BM7KA. He adds that VP8AD has recently sent out another batch of cards—'XS has just received his for a QSO two years ago, so keep on waiting patiently! G3FPS (East Molesey) would like to know more about H05MN, said to be a ship in the South Atlantic. He was on 14 mc CW at mid-day. Can anyone help!

Very sad news for quite a lot of people comes from G3TK (Leigh). He has had a letter from C8FP, whom a lot of DX-chasers worked

—or thought they worked—round about last Christmas. Well, this C8FP has sent 'TK a list of all the stations he QSO'd while in Zone 23 (he left there for Peiping, in C7, last October). The only G's were G2FSR, 3BQ, 4CP, 2VD, 2COP and 6ZO. (And, of course, G3TK himself). I seem to remember other stations who worked a C8FP on Christmas Day, or thereabouts, and had actually received cards from him, about which they were somewhat suspicious, the QTH being "High Street, China" or something similar. So this may be a nasty blow to a few who thought they had eliminated Zone 23.

G3TK has also worked, during the past month, VP1AA, KX6BA, VR1C, HC1CW, DU1FG, JA2CU and PK1RM—one of the nicest small collections we have seen.

G2WW (Penzance) is off the air for a major rebuild, and also hopes to be spending some time in F, HB and even HE. He would love to take a portable to the latter place but finds it is not practicable.

GC2CNC (Jersey) has a considerable moan about the manners of some of the leading DX exponents. He says that several people who wrote him effusive letters when they needed a GC QSL have since "cut him dead" on every occasion. The same thing, he says, has happened to other GC's. Further, 'CNC says that hospitality offered to amateurs visiting GC has by no means been reciprocated on sundry occasions when he has visited England But he does go out of his way to compliment a few particular people on their true amateur spirit.

GC2CNC, by the way, is well placed for catching pirates, as he also owns the call

| | DX QTH's |
|----------------|---|
| CR5AD CS3AA | Box 206, Bissao, Portuguese Guinea. APO 406, c/o PM, New York (Stn. in Azores). |
| HC1SA | Maj. S. A. Stricklen, U.S. Embassy, Quito, Ecuador. |
| HS1SS | American Air Attache, Bangkok, Siam. |
| VP3MCB | H. McCombe, Mackenzie City, Rio Demerara, Brit. Guiana. |
| VP6HM | Box 252, Barbados, British West Indies. |
| VP7NM | C. N. Albury, Box 362, Nassau Bahamas. |
| QSL Burea | ux: |
| HK1/2 | Box 134, Barranquilla, Colombia. |
| НК3 | Box 584, Bogota. |
| HK4 | Box 1173, Medellin. |
| HK5/6 | Radio Club de Valle, Cali. |
| HK7/8 | Box 584, Bogota. |

GC3DVC. So when he heard a GC2CNC calling CQ one evening, he went after him with the other call, hoping for a QSO with himself—but no luck.

Other Pirates

G8LZ (Gravesend) works on crystal frequencies 1764, 1868, 3528 and 3585, but has evidence of misuse of his call on four bands, both phone and CW.

G3GBS (Birmingham) says that his call is being used by someone calling himself

"Phil", and is getting tired of receiving cards addressed to this character, especially as he has to reply to them all explaining why no return QSL is forthcoming.

And there we must leave you for this month. Deadline for the September issue will be first post on August 15; and, for the benefit of overseas correspondents, the October deadline will be September 12. Address everything to "DX Commentary", Short Wave Magazine, 53 Victoria Street, S.W.1. Good Hunting, 73 and BCNU.

Portrait Gallery

G2PC

A. G. DAVIES of G2PC owes his interest in Amateur Radio to the 1914-18 war, in which he was just old enough to become a "Sparks." Having successfully carried out one return trip to the U.S.A. he got back to Liverpool to find that it was all over. His enthusiasm for radio remained, and he was licensed as G2PC (in his father's name) in 1920.

G2PC was one of the first to hear the Americans; he was associated with G2KW in the 1921 Transatlantic Tests and jointly they managed to get first prize for hearing seven of them.

After a little DX work and the usual phase of collecting wall-paper, 'PC found that his interest began to wane. But the virus was only lying dormant, and it broke out in a more severe form after he had acquired a new home, an XYL and a junior op. An extra piece of land behind the bungalow, a couple of 62-ft. masts and some breadboard layouts confirmed that the disease was virtually incurable.

Before the last war to end all wars G2PC was in the RAF/CWR as MQC; he was with the RAF from August 29, 1939, until 1944, and then it took three more years before the



bug broke out again. So he was back on the air once more in January 1948, and has been ever since.

G2PC himself says he is not a "100 per cent. Ham," because he is much interested in mechanical things and rather prides himself on working to the odd half-thou. in his well-equipped workshop. He must also be one of the very few amateurs who print their own QSL cards! At present he is rebuilding an ancient M.S.S. Disc Recorder to his own ideas and getting a great kick out of it.

Rabid DX-chasers take heed! There are more things in Amateur Radio than new prefixes, and some of these Old Timers know how to get the best out of their hobby.

KNOWING ABOUT DX

If you are interested in the theory and practice of DX, and want an authoritative guide to the subject, you should have our DX Operating Manual. There are those of the old hands who affect to know it all (but confess to finding some particular chapter "useful" or "interesting"). Those who are not so experienced will assuredly agree that the DX

Operating Manual is practically a standard work of reference—it is certainly the first and, so far as we know, the only attempt yet made to cover the subject in manual form. Price is but 2s. 8d. post free, of the Circulation Manager, Short Wave Magazine, Ltd., 53 Victoria Street, London, S.W.1, and delivery is immediate on ordering.

REDUCING THE QRM

By Cutting the Cackle

By THE OLD TIMER

N all sides we hear the mystic phrase "QRM" being bandied about by all and sundry. It always has been, and it always will be. It is, unfortunately, something that is always increasing and never diminishing. The growth of Amateur Radio has been the growth of QRM, caused simply by the everincreasing numbers of stations pouring into our all-too-narrow bands.

It has been splendidly coped with, in the five years preceding the war and in the postwar years, by the improved quality of transmissions and, even more, by the development of more and more selective receivers. If you want to know what it could be like, use a 0-V-1 receiver on the CW part of the 3.5 mc band any evening after about 2230. (And then reflect that there may be anything up to another 300 or 400 "G 3-plus-3" stations using the band when the next batch of licences is issued!).

The almost universal adoption of good VFO's giving T9 or T9x notes has improved the state of the CW bands; the general increase in the use of speech-clipping, or, at any rate, modulation monitoring, has reduced the "splash" trouble considerably. But still we suffer from worse QRM than we used to in the days when most notes were T6 and most receivers were 0-V-1, simply on account of the population.

What is the obvious thing to do to reduce it further? I suggest that the matter is largely in our own hands. It could be reduced to pre-war level to-morrow if we all cleaned up our operating procedures, both phone and CW.

Cut the Cackle

The proverbial Sussex farmer who said "Cut the cackle and come to the 'osses' must have had a vision of Amateur Radio. Had he seen it more clearly, he would have added "And after the 'osses. cut the cackle again!" Our chief cause of suffering, believe me, is the trait of not knowing when to stop.

Listen to the average QSO (on either phone or CW—I don't hold a brief for either method). The long-drawn-out good-byes, the afterthoughts, the multiple signing-off. Several times I have heard QSO's drag on for twice the length they should have been if the participants had only collected their thoughts. You all know the stuff: "Well, old man, I can't really think of any more to say...oh,

Not everyone will agree with the views so forcibly expressed by our aged mentor, steeped in many years of practical experience—but he does at least offer some useful suggestions on a topic of pressing importance.—Editor.

by the way, did I tell you that I had tried out that so-and-so . . ." and then we're off again.

But even then it isn't over. "Well, I may as well sign off now, if you haven't anything further. So I'll come over for your final and then I must QRT. Just tell me whether you've heard anything of so-and-so..." And so the other chap's "final" leads on to another lengthy discussion, for at least another two "overs" from each end, after which the same thing happens in reverse.

Recently I heard two phone stations give four "finals" each, and then, as they were signing off, a third station called them both and the whole thing turned into a three-way which went on for another half-hour. What was so striking was the fact that at least fifteen minutes of this half-hour was spent in saying "Well, I really shouldn't stop on any longer ... we were just going to QRT ... I really intended that one to be my final ... This time it really must be my final ... (But was it? You bet your life it wasn't.).

For goodness sake let us cut out this sort of senseless prattle. It wouldn't take place over the landline, where people have to pay for time; but on the air, where everyone else has to pay for it, there is no limit to it.

Keep to the Point

In the "good old days"—and they really were good in many ways—we were licensed as experimental stations and the subjects of conversation had to have a pretty close bearing on technical matters. Nowadays they seem to be invented as the QSO goes on, so that many contacts bear a close resemblance to a languid conversation alongside a bar or a weekly Sewing Circle.

Why should our narrow slices of the spectrum be used for time-wasting conversations that wouldn't even take place in the street if two people met face to face? If we all used needle-sharp beams and conversed with one another only, it might not be so bad, but all at large have to put up with the pointless chatter. Furthermore, some operators sound suspiciously as if they know this and therefore show off their "knowledge" all the more.

For the love of Pete, talk to some effect and stick to the point; if you happen to know what it is!

Detail Improvements

Consider these 100 per cent. time-wasters: Long strings of "dah-de-dah-de-dah" on CW

before calling CQ or another station; Long calls of "Hello, hello, hello, G6ABC, G6ABC, G6ABC, G6 Able Baker Charlie in Hogsnorton, this is G6 Charlie Baker Able, G6CBA, G6 Canada Baltimore America located in the village of Much-Prattling-on-the-Air, five miles South-East of Little Twaddleton in the County of Bunkshire" before getting to the subject matter. I am not referring to first calls but to calls in the course of a QSO.

Not done? Don't you believe it—just listen for yourself. You will hear them every day in many languages. On CW you will hear a man who has just been given an RST 889 report go back and tell the other chap that he is "RST 589, 589, 589, RST RST 589, 589"; five minutes later you will hear him repeating his QTH and name three times.

I have heard a G and a W6 get through an entire fast ragchew, exchanging quite a lot of news on either side, in the time it has taken another G to tell a *local* his name, QTH and the fact that he is using 150 watts and a dipole.

Slow Morse is all very well for those who have just passed the Morse test; but why don't some of them ever improve? I'll tell you—because the man at the other end sends doubles, slowly, and because a slow CQ is usually answered by another slow station. It's time we had more fast operators on the air, considering the time that some of them have been using CW. Remember that fast operating is not just a matter of showing off: it gets through the QSO in a shorter time and does more to reduce the QRM than any other single factor.

Fast operating on phone can also be learnt and put into practice. It doesn't sound abrupt or rude; it merely gives the impression that the operator knows his business, knows what he wants to say and is keen on finishing a QSO when it really is finished, instead of letting it die painfully for ten minutes.

Time-Wasting on Nets

"Nets" are a prime cause of wasted time, largely because all those who are dragged into them have to be "genned-up" with everything that has gone before, and also because everyone seems to feel that it is incumbent upon him to add tone to the conversation and to wax humorous over something or other. Remember, please, when you're in a net that you are a radio operator and not a star in the Bob Hope Programme.

By now a lot of people reading this will be ready to form the impression that all the friendly side of Amateur Radio would be killed if these suggestions were adopted. I refuse to believe a word of it. Personally I feel a far more friendly glow towards the man at the other end who has given me a slick, well-operated QSO than I ever do towards

someone who has kept me chained to one frequency listening to a string of platitudes and a description of a by-no-means clever rig which at the moment is not working very well. If there is one thing that does not strike me as funny it is being told that "My PA seems to be full of parasitics (Hi); this 807 doesn't like 700 volts (Hi); and I don't know what's happened to the modulation but the monitor isn't working (Hi); I really ought to take time off for a rebuild (Hi)." Without the "Hi" part of it I might feel a small amount of sympathy for a struggling sufferer whose gear really is playing him up; but the "Hi's" put such an air of self-satisfaction into the whole thing that I feel like advising him to carry out future QSO's on a postcard (Hi).

The reason why I have dwelt on all these points (which to many may seem trivial) at some length is this: That by cleaning up our procedure along the lines as suggested we can at once reduce the QRM by an amount which would not be possible by any technical means in less than ten years. No number of Q5'ers, Rotary Beams, audio filters or even reductions in power could possibly effect such an instantaneous clean-up as this simple domestic reform among ourselves. And don't argue that the other countries won't do it—someone has to start it. We once used to have a reputation for starting things, and that isn't a bad reputation to have; let's do it again.

First, do it yourself—and then don't hesitate to suggest to the other half of your contact that he should do likewise. You may even work someone who suggests that you should cut down the verbiage a bit—and that will be the first sign that things are moving.



".... Goodnight, everybody, goodnight. Dud-duddud-dah-dee-dah...."



By E. J. WILLIAMS, B.Sc. (G2XC)

G5BY/DL3FM Make New Record— South Gets DX Conditions— VHF DX Contest Results— News, Views and the Tables

NCE again new VHF records have been set up and one begins to wonder what the ultimate on these frequencies is to be. On this side of the Atlantic G5BY (Bolt Tail) and DL3FM (Mulheim-Ruhr) worked on 2 metres over a 470-mile path, on June 28, at 2225 BST, while in the U.S.A. the record for that band has been raised to something over 1,180 miles by a contact between W5VY (San Antonio, Texas) and W8WXV (Shiloh, Ohio).

According to W2PAU of CQ, this new American record—an outstanding achievement—was effected at about 1100 EST on June 24. W8WXV, listening on 6 metres, heard W5VY announcing he was changing over to 2 metres. W8WXV tuned to two metres, and immediately heard W5VY's signal, fading somewhat, but speaking to S7. Three calls were necessary to raise W5VY (who thought he was the victim of a hoax!) Conditions were far from stable and the QSO was completed on CW.

W8WXV was heard by other W5's, and W5VY was also receiving FM broadcasts as high as 108 mc. These DX paths appear to have been due to sporadic-E, rather than to temperature effects.

The new G5BY/DL3FM European record, made on June 28, came in the middle of a spell of good tropospheric conditions in the final week of June. G5BY was called by DL3FM after signing off on phone with ON4IF. The German had been receiving G5BY's phone at S9, but by the time of the contact it had dropped to S5, although still 100 per cent. readable. Contact, which lasted 15 minutes, was absolutely solid. Others who worked DL3FM included G2CPL, G2NH, G2XC, G3BLP, G3DIV/A, G3FOD, G5MA

and G6VX. G2NH and G8VR are known to have worked DL3NQ, while G2CIW, G3EHY and G4AU were among the many who heard the German signals but were not lucky enough to raise them.

Excellent two-metre transmissions were also received in the South of England from numerous French, Dutch and Belgian stations, particularly on June 28 and 29, and July 2. On the last-named evening, DL3FM was heard again at G2XC. These openings serve as compensation to the southern stations for their omission from the previous European session, as this time little or nothing of the DX was heard in the Midlands or North! On June 28, in fact, the opening appeared to be very restricted. At G2XC, for instance, all the Continental signals heard lay almost due East, and nothing was logged from the Paris area or from Holland; only Frenchmen in the Lille area, Belgians and the German were audible. Others have commented on this, and it would appear that the duct which produced the condition was confined to the English Channel and the Straits of Dover.

The DX Contest

This contest, laid on at rather short notice, was primarily intended to ensure good activity on 2 metres during the Dutch VHF event. In that purpose it succeeded beyond all doubt. However, with about 90 per cent. of the VHF stations in this country operating from the South, there was a limit to the number of over-100-mile contacts which could be achieved by stations in and around London. and many thought their score too small to warrant an entry. Your conductor, personally, heard 63 fixed stations active during the Contest and at times the band was reminiscent of 40 metres. It is therefore somewhat disappointing to receive so few entries.

Conditions were good, although after the amazing Continental openings a few days previously, they could hardly be called excellent. Once again G5BY has led everyone by a wide margin. That he was going to occupy first place was obvious soon after the

Contest started—though it is hoped that this did not discourage some from sending in entries. At any rate, there can be no doubt about the consistently good signal which G5BY puts down at 200 miles or more; to have added the winning of this Contest to his achievement of gaining both the 2-metre and 70-cm DX records, all within a few weeks, is indeed fine work and a tribute not only to the station and its operator, but also the time G5BY puts in on the VHF bands.

Most successful station from the point of view of working PA was G2CPL (Lowestoft), who raised no less than 11 of them. G5BY heard PAØPN, but was unable to hook him. G8IP worked two, G2NH two, and G2XC one. Dutch station PE1PL was called many times by G2XC. Inter-G working during the period produced a 275-mile contact between G2CPL and G5BY.

PAØPN worked the DL stations, and at 1945 GMT was called by an HB, possibly HBIIV, but the call was too weak for certainty, and a QRZ? produced nothing further. In all, PAØPN knocked off 12 G's, two F's, three DL's, and 27 PA stations during the Contest.

Operating Note

This month's mail has brought a large number of complaints about operating procedure and general behaviour on Two. Many of them your conductor can endorse, and here they are. No callsigns this time, but if the cap seems to fit, please give the matter some thought—and action accordingly!

Long CQ calls with infrequent signing are still prevalent. The signal does not go any further if you send CQ 50 times and sign once! All that happens is that the other fellow gets fed up with listening to you and tunes to someone else. (At least G2XC does!)

It is usually the same type of operator who calls CQ for five minutes, then searches the band (or part of it) for 30 seconds, and then starts another five-minute CQ. This is not exaggeration for, believe it or not, the other evening, after three calls to a rare piece of GDX had only brought forth further CQ's from him, we timed him. He called for $4\frac{1}{4}$ minutes, and searched for exactly 52 seconds before he started on his next CQ.

Thirdly, there is the station who, according to correspondents, calls CQ every night at the same time and always goes back to the same station! Hardly fair, as some nights this particular CQ raises at least a dozen replies!

Lastly, a word to those who have a liking for MCW. Personally, we see no point in it, but if you *must* use it, please do not *over* modulate.

The Zone Plan

The many letters this month in support of the Plan are very encouraging, and confirm us in the belief that this piece of band-planning has the backing of the majority—and we are quite prepared to drop it if the majority want it that way! We derive no advantage whatever by advocating the Plan for its own sake!

Among the comments received are the following: "Stations not conforming to the Band Plan are an absolute nuisance" (G4NB). "I heartily approve of the Plan and the good it does for everyone. I never hear serious QRM within this zone, and what little there is is due to DX stations squatting in the London zone" (G3GBO). "A number of stations in the London area are springing up on frequencies far removed from their zone and in many cases slap on top of weak DX. There are clear spaces in the London zone, but the selectivity of some receivers is inferior" (G3BLP). This selectivity problem may be much of the cause of the trouble. With 5 kc selectivity there is room for 80 stations in the London zone with no QRM at all except possibly a little cross-modulation, and that should not be serious on another local signal. As for DX, well, if a DX operator persists in operating in Zone J, then he must expect QRM on his signals. (By DX, is meant here DX to London, of course.)

G3ABA and G3CXD are others who express support, while G3COJ is critical of those Yorkshire stations who operate on incorrect zone frequencies. Up in the North East, in Northumberland and Durham, your conductor is told that everyone is in the correct zone. The same is very nearly true of the south-coast stations. GW5SA is also in his

| TWO METRE DX CONTEST July 1 and 2, 1950 | | | |
|--|----------|--------|----------|
| Position | Callsign | Points | Best DX |
| 1 | G5BY | 258 | 275 mls. |
| 2 | G2CPL | 105 | 275 mls. |
| 3 | G2NH | 61 | 260 mls. |
| 4 | G2OI | 57 | 234 mls |
| 5 | G2XC | 45 | 200 mls |
| 6 | G8IP | 41 | 205 mls |
| 7 | GW5SA | 12 | 176 mls |
| 8 | G3FIJ | 7 | 142 mls |
| 9 | G4LX | 1 | 103 mls |

correct zone, but some operators seem to think the band finishes at 145.5 mc.

The Best Twenty

The change in the rules for this contest has brought only one protest; namely, G3EHY, who certainly makes a point when he says "The table would seem to be named to purport to be a record of the best twenty contacts made by any station over a period of one month, but evidently this is not so, since a contact is to be called not a contact if it happens to be too close in time to another contact over the same path." That there can be two points of view on what constitutes a contact is made evident by the very next letter off the pile. In it G4HT says, "I can't help thinking that as a measure of the all-round working of a station it would also mean something if the table contained exactly what it said, that is, the twenty best contacts-all different!"

So what is your earnest and anxious conductor to do? A compromise seemed the only answer—hence the ruling, re-introduced last month, that for the purpose of the "Best Twenty" contest a given station may be worked again only after a lapse of 7 days.

Too severe a rule would make it impossible for stations in outlying districts to enter at all, as 20 different contacts in one month might well be beyond all hopes. On the other hand, 20 different stations worked does seem to be more meritorious than 20 QSO's with the same station! As well as that, it assists in promoting more activity.

This is *not* any argument against schedules. During periods of low activity, in particular, the well-known schedule between GW2ADZ and G3EHY has (as an instance) provided a welcome check on conditions for many operators in the North and the South-West; it has, in fact, been invaluable. But there are many operators who are deeply interested in VHF work, and who are not just "opportunists" to use a word quoted by one correspondent. Due to force of circumstances, they are unable to appear on the band at a regular time every day. Even on the radio side, there is often much constructional work to be done, and the experience at G2XC has been that schedule-keeping means little bench work.

A point on much the same lines is made by G8IP (Hampton), who regrets the apparent lack of new recruits to the band outside the

TWO-METRE ACTIVITY REPORT

G3FAN, Ryde, Isle of Wight. G3GSE, Kings

WORKED: F8GH, G2ANT, 2CIW, 2CPL, 2DSW, 2FMF, 2HCG, 2HDZ, 2XC, 3ABH, 3AHB, 3ARL, 3BHS, 3BNC, 3BOB, 3CGF, 3DEP, 3DLG/A, 3ELL, 3GOP, 3SM, 3VM, 3VW, 4CI/P, 4HT, 4KD, 4NB, 5MA/P, 5TP, 6LK, 6XM, 6XM/P, 8KZ, 8LY.

HEARD: F3LQ, 8JR, G2AVF/P, 2FNW, 20I, 2WJ, 2XV, 3AGA/P, 3BLP, 3CGQ, 3DAH, 3DUP, 3ESS, 3FD, 3FYR, 4MW, 4RK, 5BC, 5BY, 5LK, 5UD, 6JK/P, 6UH, 6VX, 6WT, 8SB, 8DM/A, PAØAJA, ØPN. (June 1 to July 10.)

G4NB, Coventry, Warwickshire.

WORKED: G2AOK/A, 2ATK, 2BFT, 2FWW, 3ABA, 3APY/P, 3BLP, 3BPW, 3FAN, 4CI, 4DC, 4HT, 5ML, 5SK, 5TP, 6CI, 6LK, 6XM.

HEARD: G2IQ, 20I, 2RI, 2UJ, 3CQC, 3EHY, 3ENS, 5BY, 6NB, 6VX. (June 24 to July 12.)

G3BOB, Hayes, Kent.

WORKED. G2XC, 2XS, 2XV, 3ANB, 3BK, 3COJ, 3CXD, 3DIV/A.

HEARD: G2AOL, 2CPL, 2IQ, 2OI, 3CGQ, 3DMU, 3EHY, 4MW, 4RX, 5UF, 8KG, GW2ADZ. July 4 to 10.)

G3GSE, Kingsway, Middlesex.

WORKED: G2BMZ, 2HCG, 2XC, 2XV, 3ABH, 3BHS, 3BNC, 3CFB, 3CZY, 3DGN, 3DIV/A, 3EBW, 3EIW, 3SU, 3WW, 4CI, 4MW, 5DS, 5LK, 5UF, 5UD, 6LO/A, 6OT, 6PA, 6VC, 6WT, 8IL, 8KZ/P, 0N4IF, PAØPN.

HEARD: G2AOK/A, 2FNW, 3AUS, 3EHY, 5JU. (May 18 to July 4.)

G3DIV/A, Eastbourne, Sussex.

WORKED: DL3FM, 3FM/P, F3DC, 3LQ, 8GH, 8LO, 80B, 80L, 9AE, 9DI, 9MX, G2AOL, 2UJ, 2XC, 3AFV, 3AXL, 3BOB, 3EBW, 3GHI, 4HT, 5LK, 6LX/P, 8KG, 8TB, ON4BZ, 4HN, 4XB, 4YV, PAØAJA, ØCB, ØHRL, ØPN, ØUN,

HEARD: DL3NQ, 4XS/3KE, F8JR, 8NW, 8KI, G5BY, PAØIK, ØLDG, ØOD, PEIPL. (June 12 to July 11.)

G3COJ, Hull, Yorks.

WORKED: G2CPL, 3BOB, 3CGQ 3FIJ, 3FUM, 4DC, 4LX, 4MW, 5MA, 6JK/P, 6NB, 8AO, 8IP, GM3EGW, GW2ADZ, 3ATZ/P.

HEARD: G2AJ, 2BUJ, 2HCG/P, 2NH 2XC, 2XV, 3CU/P, 3DA, 3EBW, 3EHY, 3FD/P, 4CI, 5BY, 5DS, 51U, 5RP/P, 5UF, 5WP, 6LK, 6LX/P, 6VX, 6XM/P, 8JO, GM3ENJ, GW4OS/P. (All over 100 miles. July 1 to 9.)

G3VM, Norwich, Norfolk. NGR 63/182101

WORKED: G2BUJ, 2CPL, 2NH, 2XC, 2YU, 3ABH, 3CFK, 3COJ, 3EBW, 3EHY, 3FAN, 4HT, 8IP, 8QR, 8SM, 8VR, GW2ADZ, PAØHM, PEIPL.

HEARD: G2AJ, 2CIW, 2HCG, 2IQ, 3AFV, 3APY/P, 3FII, 3ASE, 2XV, 4DC, 4MW, 5MA, 5UD, 6LL, 6WL, 6WU, 6XM, DL3FM, PAØJW, ØPN, ØXN. (June 11 to July 9.)

G4HT, Ealing, Middlesex.

WORKED: F3LQ, G2AOK/A, 2FJD/A, 2FNW, 2IQ, 2OI, 2UJ, 2XC, 2XV, 3ABA/P, 3AHT, 3CFK, 3CXD, 3DIV/A, 3DUP, 3EJL, 3FAN, 3FMI, 3MY/P, 3VM, 3WW, 4LU, 4MW, 4NB, 4RX, 5BY, 5LK, 5MA/P, 5UD, 6LX/P, 8KZ/P, 8QY, 8SY, GW2ADZ.

HEARD: G3ABH, 3AGA/P, 3APY, GW3ATZ/P. (June 12 to July 10).

G4RX, Ashcott, Somerset.

WORKED: G2AJ, 2BMZ, 2CIW, 3AHT, 3AUS, 3AVF/P, 3BLP, 3GGE, 3CQC, 3FIH, 3FUM, 4DC, 4HT, 4MW, 5BM/P, 5QA, 5UF, 6LX/P, 6NB, 6WT, 6ZQ, 8IP, GW2DUR.

HEARD: G2BUJ, 2NH, 2OI, 3AHB, 3BOB, 3CGQ, 3DAH, 3EDN/A, 3FMO, 3MY/P, 3WW, 4KD, 5BC, 5BY, 5MA, 5TP, 6LK, 6XM, 8SB, 8UZ/P, GW2ADZ, 5SA.

TWO-METRE ACTIVITY BY ZONES AND COUNTIES

Zone A (144 to 144 2 mc)

Avr: GM3DDE, GM3DIO Dumbarton: GM3FOW Dumfries: GM2OL

Fife: GM3EGW, GM3ENJ, GM3FYB Lanark: GM3BDA, GM3EHI, GM5VG

Midlothian: GM3BBW, GM6SR Stirling: GM4QV, GM6XW

Zone C (144 · 2 to 144 · 4 mc)

Cumberland · G3RW

Durham: G2FO, G3EHZ, G4WB, G8AO, G8JO Northumberland: G2BDQ, G3CYY, G4LX

Lancasbire: G2DCI, G2OI, G3AOO, G3CSC, G3DA, G5TH, G5VN, G6LC, G8SB

Yorkshire: G2HQ, G2IQ, G3CC, G3COJ, G3DMK, G5QU, G5XT, G6TF, G6YQ, G8GL, G8SJ

Zone D (145.8 to 146 mc) Co. Down: GI2FHN, GI3GQB

Zone E (144.4 to 144.65 mc)

Cheshire: G2CYN, G3ATZ, G3AYT, G3FMI, G3GMX, G4OS, G5CP, G6TL

Derbyshire: G2DLJ, G2FZU, G3EMJ, G5RW Leicestershire: G2ANL, G2FNW, G2RI, G3ENS

Lincolnshire: G3DMU

Nottinghamshire: G3APY, G3CZV, G8UZ

Staffordshire: G3CXD

Warwichshire: G2ATK, G3ABA, G4NB, G5JU, G5SK, G5ML, G6CI, G8QY

Zone F (145.65 to 145.8 mc)

Glamorgan: GW2DUR, GW3EJM, GW5SA

Monmouth: G4GR

Montgomeryshire: GW2ADZ

Shropshire: G4LU

Zone G (144.65 to 144.85 mc

Bedfordshire: G3CGO

Buckinghamshire: G3AHB, G3CVO, G3FSO, G3GBO, G3MI, G6JK, G6NB, G8QC

Cambridgeshire: G2AIQ, G2XV, G3BK, G3WW,

G4MW, G5JO, G8SY

Hertfordshire: G3FD, G5UM, G6LL

Huntingdonshire: G2FQP, G3AKU, G3AVQ/A Norfolk: G2XS, G3CFK, G3VM, G5UD

Suffolk: G2CPL

Zone H (145:25 to 145:5 mc)

Berkshire: G8DM/A Dorset: G3ABH, G5UF

Gloucestershire: G2AOK/A, G3MA, G5BM,

Hampshire: G2DSW, G2NS, G2XC, G3ARL, G3BHS, G3BNC, G3CFR, G3CGE, G3DEP, G3DLG/A, G3EJL, G3FAN, G3GOP, G3RI, G6XM, G8LY

Oxfordshire: G5TP Wiltshire: G8IL

Zone I (145.5 to 145.65 mc)

Devonshire: G2BMZ, G3AVF, G5BY, G6WT

Somerset: G3EHY, G4RX

Zone J (144.85 to 145.25 mc)

Essex: G2CIW, G2WJ, G3ANB, G3FIJ

Kent: G2AJ, G2AOL, G2KF, G2UJ, G3AFV, G3BOB, G3CAZ, G3FOD, G5MR, G6VC, G6VX, G8KG

London: G3BPM, G3EYV, G3FXG, G4AU, G4DC, G5DT, G5LI, G8KZ, G8VR

Middlesex: G2AMP, G2DD, G2FMF, G2HDZ, G3CWW, G3FYR, G3GSE, G4HT, G5BC, G6UH, G8IP, G8SK

Surrey: G2ANT, G2BN, G2MR, G2NH, G2YL, G3BLP, G4CG, G5DS, G5LK, G5MA, G5NF, G5US, G5WP, G6CB, G5LK, G8SM

issex : G2AVR, G2JU, G2MC, G2NM, G3DIV/A, G3EBW

Note: The frequencies given above are those recommended by the Two-Metre Zone Plan, but a few stations are not conforming.

London area. He suggests that when new stations do start up, the old-timers are so busy working amongst themselves that the newcomer is not noticed, and, accordingly, loses enthusiasm and leaves two metres. He quotes examples of this, and it is felt that the new "Best Twenty" ruling may serve to overcome this state of affairs, at least in some measure.

It is regretted that it is impossible to satisfy everyone on this matter of rules; it can only be hoped that everyone interested will appreciate our dilemma and give their support to the Table, in spite of varying opinions.

Seventveems

There are no new records to report this month, although the W's are making serious attempts to overtake us. W1PBB and W2QED worked over 156 miles on June 13. It is believed the former had a CC Tx with an 832A PA driven by an 832 tripler, while W2QED had an SEO. Full details are not yet to hand, so they must wait until next month. The news may serve as a spur to the London group to make a serious effort to work down to G5BY and so put the British and world record at a still higher figure!

G2CIW (Romford) is now active on 435.6 mc, with an 832 tripler and a 90 degree corner reflector. The receiver line-up is a G3EJL mixer with a 9002 oscillator giving third harmonic injection. So far, only local contacts have been made, but tests have been carried out with G2XC, G3ABH and G5BY; although these have not produced results, it is hoped that further attempts under better propagation conditions will bring success. If so, the 200-mile mark may well be passed.

At G2XC, a two-way contact has been made on 70 cm, with G8LY (Lee-on-Solent), and although the distance is only about 7 miles, the path goes either through or over 350 ft. of Portsdown Hill. Signals are S7 both ways. This contact was made on July 14, only 30 minutes before the ammunition barges blew up in Portsmouth Harbour, the point of the explosion being on the path from G2XC to G8LY. What effect this would have had on the 70-cm. signals is not known, but it would have been interesting had the contact been just that little bit later. G8LY has 15 watts to an 832 tripler for transmitter, and a G3EJL type converter. The beam is a multielement Yagi. G2ANT (Godalming) has also been heard at G2XC over a 30-mile path at RST559. There is much high ground up to 800 ft. or so, in between.

G5BY, who is now using a Mullard QQV06-40 as a straight amplifier on 70 cm., installed up alongside the 24-ele. beam to eliminate feeder losses, has been heard by G8DM/A in Shrivenham, Berks, the distance being about 150 miles, while G6LK has logged G5BY on several occasions.

In the Oswestry area, GW2ADZ, G3AHX and G4LU are all active on Seventycems. GW2ADZ is on 432.84 mc and G4LU 431.55 mc. G4LU has a separate Tx for 70 cm., so that he can, if necessary, work simultaneously on 2 and 70. His Rx is a G3MY/G5BY type, with modifications by G4LU! He finds car QRM to be slightly less than on two metres. (That agrees well with G4LU's QSO with experience at G2XC.) GW2ADZ is, one imagines, the first G/GW 70-cm. contact. On the night of July 8, a weak, unidentified signal was heard from the South-East, and G4LU pleads for signing on CW. He also asks that some stations build a Tx as well as an Rx for the band, as everyone in the North appears to be waiting to hear a signal before they start transmitting! Apparently there are some doubts about risking an 832 on 70 cm. Experience shows that if the HT is kept under 300 volts, the plate current can be run at up to 90 mA for quite long periods without any signs of deterioration in the 832. To reduce the plate current, without too great a drop in RF output, increase the screen resistor, and do not leave the drive on with HT off as it may increase to much too high a value for an 832. For CW, key the previous stage

G3DA (Liverpool) has a converter similar to that of G5BY but with home-made lines. The oscillator is a 955 tripling and the first IF an EF54. A 30-element beam is up and a 832 power-tripler about ready. He will be listening most nights at 2200 BST; his frequencies are 432.72 and 432.9 mc. G2OI (Eccles) is also ready for operation on 70 cm. and looking for QSO's, so a Liverpool-Eccles contact should be a fact by next month.

GM3DIQ (Saltcoats) is putting a 16-ele. 70-cm. beam above his two-metre array; a converter on the lines of the G3EJL circuit is under construction. GM3DDE also is preparing for activities. GM3FYB and GM3ENJ, both of Dunfermline, work on 70 cm. occasionally.

G3GBO (Denham) has made a beginning with his converter. He proposes using a 6J6 as oscillator and doubler and an EA50 as diode mixer. G3COJ (Hull) has his 832 tripler ready and is now building the G3EJL converter. He will be on 432.6 or 435.7 mc.

G3CXD (Newcastle, Staffs) wants information on using a CV53 as PA on 70 cm., while G2ATK and G2BFT (Birmingham) have been working with SEO's. Crystal control is envisaged for the near future.

G3AHB (Slough) has a 4-element stack with wire netting reflector up at 36 ft. The Rx side is taken care of with ASB8 and 1294 receivers. Probable frequency for the transmitter is 436.86 mc.

G6TF (Sheffield) has produced a modified version of the G3EJL converter and has heard G3APY and G5RW. G3EHY (Banwell) has succumbed to the temptation to commence operations on 430 mc and has a 16-ele. beam; his receiver is a lumped butterfly oscillator circuit coupled to a similar mixer circuit using crystal diode, with 25 mc IF. A weak phone signal was heard from the South on June 26, and this might have been G5BY. GW5SA is also preparing for action.

PAØLU (Voorburg) would be interested to hear from East Coast G stations willing to co-operate in 70-cm. tests. G3FZL is known to be interested. PAØZQ is mass producing co-axial lines for the G3MY converter in order to get other stations on the air!

Two Metres

G3ANB (Rochester) is using 60 watts to an 815 and has a 150-watt PA with 826 triodes under way; he hopes soon to try out the "cascode" circuit in his receiver. G3BOB (Bromley) has a 12-ele. stack up, and finds it much better than his old 4-ele. Yagi. G3DIV/A (Eastbourne) tried a 4-over-4 but

was not satisfied with it. He has worked G5BY and G2XC "through" the Sussex Downs; numerous Continentals have also been raised, as usual.

General activity continues high in the Portsmouth, Southampton and Isle of Wight areas, and some of the Continental DX is recorded.

G5BY (Bolt Tail), in addition to Continental QSO's, worked G8GL (Northallerton) on July 8 for an excellent overland contact. G3EHY (Banwell) found conditions generally good and heard much of the DL, ON and PA stations. His signals have been received frequently by GM3BDA. GW5SA (Neath) logs plenty of activity, but thinks stations don't tune the HF end of the band.

G3ABA, G4NB and G5SK (Coventry) and G6CI (Kenilworth) have all been active. Some of these calls were omitted from last month's Activity List. The reason was just that neither the operators themselves, nor anybody else, told G2XC that they were on! The Activity List is kept up-to-date and alone takes a good two hours or more to compile each month. All calls not reported are dropped so that the list shall present a true picture of who is on where; so while we are sorry that there were omissions of stations who were actually operating, it must be emphasised that the list is not compiled by guesswork.

The Continentals reported earlier in this space were not heard in Coventry. All the group in that area are keen supporters of the

| TWO METRES BEST TWENTY June 1950 | | | | |
|----------------------------------|----------------|-----------|---------------|--|
| Station | Total Miles | Best Cont | act Miles" | |
| G3EHY | 3766 | G3BW | 232 | |
| G2XC | 3640 | DL3FM | 340 | |
| G2OI | 3377 | G2XC | 190 | |
| G5MR | 3298 | GW2ADZ | 216 | |
| G2CPL | 3113 | DL3FM | 230 | |
| G4HT | 2863 | F3LQ | 230 | |
| G3F1J | 1386 | F3LQ | 135 | |
| G2FNW | 1222 | G6XM | 115 | |

For this table send details of date, Mileage and callsigns of best twenty contacts made during previous calendar month. No station to be counted more than once in any sevenday period.

TWO METRES COUNTIES WORKED SINCE SEPTEMBER 1, 1949 Starting Figure, 14

| Worked | Station | | |
|--------|--------------------------------|--|--|
| 43 | G3BLP, G6NB | | |
| 40 | G6NB | | |
| 39 | G2OI, G6XM | | |
| 38 | G3EHY | | |
| 35 | G3CGQ | | |
| 34 | G3ABA, G4HT | | |
| 33 | G2XC | | |
| 31 | G2AJ | | |
| 29 | G2XS, G3VM, G8SB, GW2ADZ | | |
| 28 | G2CIW, G2CPL, G8IP | | |
| 27 | G8IL | | |
| 26 | G2FNW, G5UD, G8QC | | |
| 24 | G3FXG, G6VC | | |
| 22 | G3FIJ, G6CI | | |
| 21 | G2NH, G3AVO/A, G3COJ, G3GSE | | |
| 20 | G3GBO | | |
| 19 | G3BHS, G3EJL | | |
| 18 | G3BK, G6CB | | |
| 16 | G8VR, GW5SA | | |
| 15 | G2AOL, G4RX, G5MR, G5SK | | |
| 14 | G3CAZ, G3CWW, G3DCC, G4LX | | |

NOTE: This table is cumulative and it will run for one year to August 31, 1950.

Zone Plan and G4NB has done good work regrinding crystals. G3ABA has been proving the necessity of correct matching to aerials. G5SK and G6CI are active every day. G4NB has an 8-ele. stack.

G2ATK (Birmingham) is also on the band, and has been throughout the past winter. In Derby there are two stations: G2DLJ and G3EMJ. The latter is running a 3-ele. Yagi and the former a 4-ele. job; both would appreciate contacts and no doubt there will be much friendly rivalry. G3DMU (Scunthorpe) emerged from his winter hibernation, but was unfortunately too late for the PA opening last month.

G3COJ (Hull) puts in 150 watts and reports

TWO METRES ALL TIME COUNTIES WORKED LIST Starting Figure, 14 From Fixed QTH only

| Worked | Station |
|--------|------------------------------------|
| 46 | G2OI, G3BLP (300) |
| 43 | G5WP, G6NB |
| 41 | G2NH (283), G3EHY, G5MA |
| 40 | G2AJ (225) |
| 39 | G3ABA, G6XM (208) |
| 38 | G2IQ, G4HT (251), G5BY |
| 36 | G3CGQ, G3CXD |
| 35 | G2XC, G3COJ, G3WW, G4LU, GW2ADZ |
| 34 | G4AU (165), G4DC, G5BM |
| 33 | G3DMU (115), G3VM |
| 32 | G8WV |
| 31 | G2CPL (168), G2XS (136) |
| 30 | G6LK, G8SM (172) |
| 29 | G2CIW (209), G8SB, G8IP (207) |
| 28 | G2HDY, G6VC |
| 27 | G3DAH, G5JU, G8IL (103), G8QY |
| 26 | G2ADR, G2FNW, G3BW, G8QC (126) |
| 25 | G6UH (184), G6WT |
| 24 | G3FXG (100), G8KL |
| 23 | G2NM, G3BOB, G3EJL |
| 22 | G3FIJ, G4RK, G6CI |
| 21 | G2FMF, G3AVO/A, G3GSE (140) |
| 20 | G3FD, G3GBO (139), G8KZ |
| 19 | G3BHS, G5SK |
| 18 | G3BK, G6CB, GM3OL |
| 17 | GM3BDA |
| 16 | G5MR, G5PY, GW5SA |
| 15 | G2ANT, G3CWW, G4LX, G4RX, G8VR |
| 14 | G3CAZ |

NOTE: Figures in brackets after call are number of different stations worked; starting figure, 100.

some DX heard, including GM3EGW and GM3ENJ and G2XC. G4LU (Oswestry) is also active on Two working DX, which includes GW5SA. G4LX (Newcastle) hears and works GM stations, but asks the West Coast GM's to look his way. The same request is made to G3ENS, who is often logged in QSO with Yorkshire stations.

GM3DIQ has a cascode converter under construction. GM3EGW (Dunfermline) sends a list of active stations in and around Fife. GM3ENJ raised G2FO for his first QSO on a new beam. Later, he found the beam was pointing North! GM3EGW runs 55 watts to a 3E29, and has a G2IQ converter.

G2CPL (Lowestoft) is running a daily schedule with PE1PL, a Dutch experimental Schedules are also being worked temporarily with G8AO in South Shields at 0700 and 1800 daily. G2CPL has now got his 100 cards for VHF CC. G3VM (Norwich) hopes to have a new 3-over-3 up soon. G2FMF (Hillingdon) uses two fixed arrays, each with 6 elements, and arranged at rightangles. The Tx runs 75 watts to a 3E29. G4HT (Ealing) ended his first year on Two by notching up several new counties. (He remarks on the pleasure he gets in working G5LK (Reigate) who, as most readers probably know, is blind.) G3GBO (Denham) says that with him G3EHY is the signal from the west country. G3FSO (Slough) is a newcomer to the band.

G3GSE (Kingsbury) worked the Continental DX in the early hours of June 29. G4AU (Grove Park) has returned to VHF after "a few months on the long waves." G8VR (Upper Abbey Wood) using only 18 watts to an 832 and a 4-ele. Yagi, did well during the June 28/29 period. He has called G3EHY 50 times and G5BY 27 times, so far without success!

Having got an 829 cracking with 50 watts input, G4RX (Bridgwater) reports a few new contacts over the 100-mile mark, which, he says, is DX for him! He put in a checklog for the July DX Contest, which shows some excellent work with the South-East stations. G3MI (Chesham, Bucks) has come up on 144.7 mc with 18 watts to an 832 and, though in what seems a bad location, is looking for contacts most evenings.

G8QY (Birmingham) went /P at Hay in Breconshire on July 2, but had a lot of Rx trouble—the HRO-converter combination was being run from a motor generator, hash from which built up a high background noise; however, some 14 contacts were logged, including G6LX/P, also portable not far away.

News from PAØLU mentions DL1DA (Stuttgart) and DL1FV (Elbe) as active. The latter has heard OZ2FR. PE1PL has a 16-ele.

broadside colinear beam while his transmitter is a QQE06/40 with 100 watts input.

From the May 1950 issue of ZL's *Break-In* we get it that ZL3AR has put his 144-mc signals over the 154-mile path to ZL4BN—they are still licensed for 50 mc in those parts, so can use six metres for cross-band working.

In Conclusion

G2XC will be away from home during the period August 11 to 25 (when there is certain to be a big DX break!) so that any mail addressed to the home QTH at Portsmouth and arriving between those dates will remain

on the door mat until August 26! This will be too late for the September issue. The moral is—please send all material for "VHF Bands" direct to the London office. While on the subject of correspondence, your conductor would like to apologise for such delays as sometimes occur in answering correspondence; unfortunately, only limited time is available each day for dealing with letters, and if detailed information is wanted, there is bound to be a delay. Next month's mail should be sent to E. J. Williams, G2XC, Short Wave Magazine, 53 Victoria Street, London, S.W.1, to reach there by August 17 at latest. Good luck with the DX.

G1BF HERE

More Good Ideas

THOUGH July issue hardly out, stream of two letters asking full technical details rig at OMØTO (this of course is me G1BF). Stream includes one signed PANSY but do not recognise phoney callsigns used by operators unknown to me. Have kept sked on Forty for years with station signing well-known call SUSIE, but no QSL yet. (Susie, Pse QSL).

Most readers now anxious for gen what ant in use at OMØTO. How does famous station OMØTO knock off super-DX like ZQ2PU and PS3LI with only 700 watts to T20? Have always advised beginners (only beginners ask what ant you using) that secret my success lies in generating max urge at Tx end, aerial consisting any convenient piece wire hung out of shack window. This of course strictly in accordance with classic dictum "Higher the DC input to PA, better DX must be"always respect classic dicta at G1BF. For example "Short CQ never raised real DX", "Always swing VFO with power full on", "Never listen before calling", "Competitive DX only worked by eliminating competition' "Always promise full QTH with QSL", and "Never use PDC with DX call."

Above principles absolutely guaranteed produce FB contacts with eager DX operators in Zone 16. And if good enough for them should be all right for the others too.

So pse do not waste time asking what ant I use. Am more interested really technical problems like how to get max mills through T20, obtaining sharp T3 note from VFO, design auto CQ sender with pre-selection rare DX calls, and similar fundamental new ideas.

Station OMØTO (this-of-course-is-me-GIBF) naturally equipped full BK working. No trouble about this as keying relay (note I use relay) in HT feed to Tx. Thus whole bag of tricks follows keying to produce signal characteristic for which GIBF now world famous. Agreed slight difficulty listening-through due hash from rectifiers and pronounced arcing across relay contacts. But this easily cured by hefty parallel condenser on relay thus improving note by introduction effect of keying lag. Hence my CW always slow dashes only.

Do not accept contention jealous locals SI5EH and UU3UU that Popoff did it better with spark discharger and couple of pint-size Leyden jars. This suspiciously like attempt to drag in politics and therefore laughed off with some crack like Have you worked an F3 lately.

Beginners strongly advised keep sharp eye this space for further authetic gen on How to Work The Stuff.

(If only three readers asked us to stop this, we would'nt.—Editor).



"SURPLUS 45 mc IF UNIT MODIFIED FOR TV"

This is the title of a useful and interesting article in the August issue of our Short Wave Listener & Television Review and describes the conversion for TV of the IF strip associated with the R.3531, R.3547, R.3553 and R.3583 range of surplus receivers. The concluding part of the detailed treatment of the BC-348 also appears in the same issue, together with much else of interest to the general reader. The inexorable law of the penny bun has compelled us to increase the price of Short Wave Listener & Television Review slightly—it now costs 1s. 6d., or 1s. 7d. post free, from the Circulation Manager, Short Wave Magazine, Ltd., 53 Victoria Street, London, S.W.1.

NEW QTH's

This space is available for the publication of the addresses of all holders of new U.K. callsigns, as issued, or changes of address of transmitters already licensed. All addresses published here are reprinted in the quarterly issue of the Radio Amateur Call Book in preparation. QTH's are inserted as they are received, up to the limit of the space allowance each month. Please write clearly and address on a separate slip to QTH Section.

| DL2QD | 22126344 Sign. Ratcliffe, D., Royal Signals, att. 1st Royal Tank Regt., B.A.O.R., 15. | G3GQC | Mansfield District Radio Society, West- field Folkhouse, Westfield Lane, Mansfield Notts |
|----------------|--|---------|--|
| DL2DY | Capt. W. S. Robinson (GW2BJL), R.E.M.E., M.E., Directorate H.Q. | G3GQF | Mansfield, Notts, W. Bartle, 78 Dolcoath Road, Camborne, Cornwall. |
| EI7A | British Army of the Rhine, B.A.O.R., 1. T. J. McCrossan, Newtowncunningham, | GI3GQI | D. Watson, 438 Merville Garden Village, Whitehouse, Belfast. |
| G2BDD | Co. Donegal, Eire. H. Jessop, Kingston, Hillway, Tranmere | G3GQK | J. Wall, 30 Shad Thames, Bermondsey, London, S.E.1. |
| G2DDD | Park, Guiseley, nr. Leeds. E. C. Cosh, 27 Beach Road, Little- | G3GQM . | R. A. Stevens, B.Sc., 15 Northfield Grove Merry Hill, Wolverhampton. |
| G2FWI | hampton, Sussex. | G3GQP | A. G. Higby 162 Abbs Cross Lane, Hornchurch, Essex. (Tel.: Hornchurch |
| G3AS | C. F. Scott, Miners Arms, Eyam, nr. Sheffield, Yorkshire.F. C. H. Hinton, Lutterworth, Clarence | G3GQV | 4792). F. Wilson, 284 Verdant Lane, Catford |
| G3AYS | Road, Dorchester, Dorset. R. A. Watson, 147 Fitzwilliam Road, | G3GQZ | London, S.E.6. W. H. A. Burnet, 45 Station Road, |
| G3CIV | Rotherham, Yorkshire. J. M. F. Sweet (ex-MB9AF), 147 | GI3GRD | Harpenden, Herts. F/O W. J. C. Curtis, R.A.F. V.R.(T), 21 London Road, Belfast. |
| | Chapman Street, Manchester, 18. | | 21 London Road, Belfast. D. R. Rollo, B.Sc., 44 Woodhead Avenue, |
| G3CKC | Chapman Street, Manchester, 18. S. L. McAteer, 28 Rockcliffe Road, Middlesbrough, Yorkshire. | GM3GRG | Kirkintilloch, Glasgow. |
| G3COV/A | G. B. Woffinden, Electrical Wing, R.E.M.E Training Centre, Arborfield, | G3GRO | D. Atter, 43 Breck Lane, Dinnington, nr. Sheffield, Yorkshire. |
| GW3DNN | Berks. G. H. Saville, 22 Delyn Road, Greenfield, | G3GRP | B. R. Plant, 66 Ferguson Road, West Derby, Liverpool, XI. |
| G3EAY | Holywell, Flints. | G3GRV | G. L. Halse, 26 Monmouth Road, Hayes. Middlesex. |
| G3ECX/A | D. M. T. Wood, 192 Colchester Road, Leyton, London, E.10. Catford Central School Radio Club, | G3GRX | E. L. Simpson (ex-D2IB), 4 Gray Street, Workington, Cumberland. |
| G3EFB | Brownhill Road, London, S.E.6. Dr. A. H. Walker, 38 Woodhall Drive, | G3GRX/A | E. L. Simpson, c/o Mellfell, Newlands Place, Penrith, Cumberland. |
| 00222 | Pinner, Middlesex. (Tel.: Hatch End 1880). | G3GSA | T. V. Livesey, 11 Higher Shady Lane, Bromley Cross, nr. Bolton, Lanes |
| G3EPG/A | M. N. Fletcher, Electrical Wing, R.E.M.E. Training Centre, Arborfield, Berks. | G3HWM | J. F. Cowling, 46 Queens Road, Rayleigh, Essex. |
| G3EUB | J. N. A. Hudson, 53 Rudolph Road, Bushey, Herts. (Tel.: Bushey Heath | G6LO | E. H. Leamon, 30 Chesham Road, Penge, |
| CAEVII | 2700). | G6LO/A | London, S.E.20. (Tel.: SYD 5984). E. H. Leamon, c/o E. W. Yeomanson, 9 Trewsbury Road, Sydenham, London |
| G3EYH G3FCL | M. T. Pullen, 11 Mortimer Road, Hereford. D. Ratcliffe, 98 Gantshill Crescent, | | S.E.26. (Tel.: SYD 7373). |
| | Ilford, Essex. | | CHANGE OF ADDRESS |
| G3FIL | L. T. Robinson, 24 Central Avenue, Whitehills, Northampton. | EI5R | P. F. Colbert, 141 Cork Road, Waterford, |
| G3FNF | R. Hargreaves, c/o 5 Leon Avenue, Bletchley, Bucks. | GC2AGP | Eire. W. H. Nuttall, c/o The Crabpot, Grande |
| G3FNX | Flt./Lt. A. E. White, 9 West Street, Ilchester, Yeovil, Somerset. | G2FCC | Havres Bay, St. Sampson's, Guernsey. W. Warburton, 38 Railway View, Great Harwood, nr. Blackburn, Lancs. |
| G3FZG | A. Treanor, Ward 5, Mill Lane Sanatorium, Wallasey, Cheshire. S. A. Money, 52 Hollam Road, Milton, | G2SX | J. D. Ordish, 23 St. Georges Road, Petts |
| G3FZX | Southsea, Hants. | G3AGQ | Wood, Kent. R. Eldridge, Fair View, Gomeldon, Wilts. |
| G3GFH | S/L. M. E. Pulvermacher, Rosemary, Orchard Road, Old Windsor, Berks. | G3AGZ | S/Ldr. R. A. Evenett, A.M.Brit.I.R.E. (ex-ZE2JI), Grasmere, Burntwood |
| G3GGF | C. Atkinson, 8 Bain Street, Swinton, nr. Manchester, Lancs. | G3AJK | Road, Sevenoaks, Kent. R. J. A. Earland, 1 Southlands Avenue, |
| G3GHP | C. F. Marjoram, 231 Spring Road Ipswich, Suffolk. | G3ATI | Orpington, Kent, R. W. Pinfold, 6 Station Road, Upper |
| G3GLJ | F/Sgt. S. L. H. Jones, Amateur Radio Club, R.A.F. Swanton Morley, | СЗВЈВ | Poppleton, York. |
| GM3GME | Dereham, Norfolk. R. B. S. Braid, Vaila, Sheriffbrae, Forres, | G3BRW | E. Dandy, 213 Pickersleigh Road,Malvern, Worcs.R. G. Wyatt, 34 Boley Drive, Clacton- |
| | Morayshire. | G3BUF | on-Sea, Essex. B. J. Fost, 99 The Avenue, West |
| G3GMM | Audenshaw, nr. Manchester, Lancs. | | Wickham, Kent. |
| GM3GOF | T. A. Macaulay, 55 Park Avenue, Elderslie, Renfrewshire. | G3CJB | C. A. Limbrick, Field Aircraft Services, Bovingdon Airport, Herts, (Tel.: |
| GM3GPN | R. Jardine, Achtercairn, Gairloch, Ross-shire | G3FP | Bovingdon 2145). B. R. Arnold, 26 Windsor Road, |
| G3GPP | R. G. Hitchcock (ex-VS6BK), 45 High Street, Burbage, Wilts. B. J. Killick, 75 Willoughby Road, | G3FPR | Thornton Heath, Surrey. K. A. Eaton, 48 Southwood Road, |
| G3GPQ | Boston, Lines. | G3GEN | Ramsgate, Kent. C. F. Cole, 113 Stroud Road, Gloucester. |
| G3GPV | J. Chown, 16 Cheap Street, Newbury, Berks. | G3RF | D. W. Harries, 33 Hertford Place, Coventry. |
| GI3GQA | W. P. Hewitt, 77 Benmore Drive, Finaghy, Belfast. | GM3XO | J. R. Macpherson, 7 George Street, Dunfermline, Fife. |
| | | | |

Here and There

Big Time TVI

For some time now, TV viewers buttoned to Sutton Coldfield have been afflicted by a particular type of vision interference, most noticeable in the southern part of the SC fringe area. This was finally traced as being due to the fourth harmonic of the BBC's own high power 15 mc transmitter at Daventry, operating on one of the overseas services! The interference was promptly named the "Daventry Pattern", and the matter was taken up on behalf of their viewer-constituents (and the dealers) by the local Members of Parliament. The PMG's reply admits the interference, but explains that because of the technical difficulties involved in "great suppressing harmonic radiation in high-power transmitters" it will be at least three months before any cure can be effected! In the meantime, the transmissions from Daventry are to continue, owing to their pressing importance presumably in the field of politics and propaganda.

So for any amateur in the Midlands area who finds himself being pursued on the subject of TVI, the quick first answer can be "Daventry Pattern"! And this is only the beginning of all the trouble which is going to be caused to TV by QRO transmitters operated not only by the BBC itself, but by the Services and many other authorities active on the HF bands.

Belling-Lee Catalogue

The latest issue is a big 90-page general guide to the very wide range of small components manufactured by them for radio, TV and electronic purposes, and also contains an extremely interesting 25-page section on interference suppression and suitable devices for use in this field, daily becoming more urgent and pressing. The catalogue is fully detailed and excellently produced. Belling & Lee, Ltd., Cambridge Arterial Road, Enfield, Middlesex.

"Errors Crep' In"

In G3CCD's very useful article on Speech Clipping (Short Wave Magazine, May 1950), some essential component values were unaccountably dropped from the table appearing on p. 187; what is even more unaccountable is that they were not corrected in June. However, here they are: C19, C20, \cdot 001 μ F;

R9, 30,000 ohms; R22, 250,000 ohms; R27, R28, 50,000 ohms.

And in the circuit diagram on p. 335 of the July issue (the GM6LS Two-Metre Transmitter) the HT feed to the screens of the triplers V3/V4 is neatly shorted to earth by that quite unnecessary junction between the top end of R9 and the earth return for C17!

Verily, we cannot all be humming birds, no matter how hard we may try.

Our Office Address

No. 53 is a large building which accommodates the offices of some 60-70 different business concerns, as well as being the editorial or publishing address of several periodicals totally unconnected with our own activities. Hence, a letter addressed simply "The Editor, 53 Victoria Street", is almost certain to go into the wrong box. So when writing to us, it is most essential to direct your letter not only to the department or section for which it is intended within our own organisation, but also to put in our name as well. For instance, Circulation Manager (or The Editor, or DX Commentary, or QTH Section, as the case may be), Short Wave Magazine, 53 Victoria Street, London, S.W.1. No more, but no less!

Popov or Marconi

Periodically, there is a revival of this barren controversy, the basis of which is "Who was first?" There are those, and they are many, who would say it hardly matters, because about the only thing now certain is that many people had a hand in "inventing wireless"though it is generally accepted that what the world owes to the creative genius of Marconi is the practical application of wireless as a method of communicating human intelligence. If Popov was, in fact, first with a system of wireless signalling, nobody else knew about it at the time, because even in those days everything that went on in Russia was shrouded in secrecy behind a hedge of distrust and suspicion. Hence, Popov made no contribution of any practical value to other workers of his day, whereas their results were freely published. There is an interesting article discussing this and related problems of first claims to scientific discoveries in the June issue of the American Proceedings of the Institute of Radio Engineers.



The other man's station G3FXL

THE photograph illustrates the outfit operated as G3FXL by S. H. Scragg, 212 Trafalgar Street, Ashton-under-Lyne, Lancs. He is holder of a Class "A" licence issued in October 1949, so that G3FXL can be regarded as representative of the G3-plus-3's active at the present time.

On the transmitting side, the main Tx is CO 6L6-807 PA run at the 25 watts and capable of being operated either CC or VFO on all communication bands. The VFO actually consists of a series of unmodified TU units—TU5B, TU6B and TU8B—selected to provide drive on the band required, either on the fundamental or harmonically. These TU units can also be operated on their own as QRP transmitters, and have been used successfully in this way on the Top Band, Eighty and Forty.

Against the day when a Class "B" licence is obtained, about October 6, 1950, a speech amplifier-modulator has been installed which runs 6J7-6SF5-6C5 from the microphone end

to drive a pair of 6L6's for anode-and-screen modulation of the 807 PA. It is expected that it will be possible to modulate a 40-50 watt carrier under these conditions.

The receivers in use are a Sky Champion and an R.1155, and for frequency control G3FXL is equipped with a BC-221 and a BC-906D, the latter modified to operate as a monitor. Also provided is a band-edge marker with a modulation indicator under construction.

Operated with an 84-ft. end-fed aerial, this equipment is giving very satisfactory results and G3FXL is able to enjoy himself on all bands from Twenty to the Top Band. Clearly, the station has been designed and equipped on sound principles, with an eye to future development. Many G3-plus-3's, themselves the new generation in Amateur Radio and its backbone for the future, will read this brief description of G3FXL with the greatest interest.

The Month with the Clubs

FROM REPORTS RECEIVED

This month sees the smallest number of reports received for some time, only 26 Clubs having written in. This doubtless indicates a spate of outdoor activity—at least on the part of the Secretaries and Scribes! In addition to the Reports we have received the following News Sheets:

CQ CF from Cardiff; The Bull Sheet from Plumstead, Woolwich and Abbey Wood; The Brighton Link; and News Letters from Chester, Midland and West Somerset.

Secretaries who have enquired about this year's MCC will find preliminary details in the accompanying box; they will be receiving the Rules and Entry Forms in due course, provided that their Club has been reporting to us some time during the last six months.

Deadline for next month's reports will be first post on August 15. And for the October issue, please get them in by September 12. The address is "Club Secretary," Short Wave Magazine, 53 Victoria Street, London, S.W.1.

Worthing and District Amateur Radio Club.-The big event down at Worthing is to be the "Bucket and Spade" Party on August 27. This will be held on the beach in front of Beach House, and its purpose is solely to ensure an enjoyable day for the families of amateurs in the South-Eastern area. It is not even suggested that the amateurs themselves will enjoy the day out or even talk shop! Anyone can turn up and there is no charge. From September 4 to 9 the Club is running a stand for 12 hours a day, Monday to Saturday, at the Worthing Model Engineers' Exhibition in the Assembly Hall. Contacts with G3DRC/A (7 mc and 1.7 mc) will be appreciated during the period.

West Kent Radio Society.—Fortnightly meetings continue at Culverden House, Tunbridge Wells. During July a visit is being paid to the London-BirminghamTVRadio Link and to the Museum Auto Exchange. During August it is proposed to visit the EMI

factory at Hayes. An exhibition will also be staged in the local museum, and another D-F Contest is being organised. Membership is around the 35 mark. A new Radio Quiz programme was recently tried out successfully, and there is a Junk Sale on July 19.

Stourbridge and District Amateur Radio Society.—At the July meeting G6WF gave a very instructive talk, with demonstration, on Directional Antenna Systems. Meetings continue on the first Tuesday and third Friday of the month.

Slough Radio Group.—In July the members of the local Group got together with the Slough and District Radio Society and set up 1.7 mc and 146 mc. stations at Langley Sports Fete, many visitors being attracted by the display and operation of the equipment. The Mayor of Slough had a cross-town QSO and showed great interest in the stand. The complete 1.7 mc station seems to have been finally removed from the site in ap erambulator, due to lack of more suitable transport.

Slade Radio Society.—July meetings included a lecture on Police Radio and a Film Show. On August 18 there is to be a visit to Elmdon Airport, for which early application should be made to the Programme Secretary. On August 20 there is a D-F Test, and on September 1 a lecture on Constructing the Viewmaster Televisor.

Midland Amateur Radio Society.—Further instructions on the building of the "MARS" receiver were given at the last meeting by Mr. A. W. Rhodes, the Hon. Sec. and designer.

M.C.C., 1950


The Fifth Annual 1.7 mc Club Transmitting Contest will be held this year between the dates November 11 and November 19, beginning at 1700 hrs each day.

Some changes have been made in the rules, and the full set of rules will be circulated, in due course, to all Clubs which appear in our list as "active."

Chief among the changes is the alteration of the times of transmission so that each day's work will finish at 2300 GMT instead of midnight.

The scoring system has also been amended, although not altered in principle. This year each contact with a non-entrant in the contestant's own prefix area will count three points; a contact with a non-entrant in another area will count four points. All contacts with other contestants will count six points.

We hope that an even larger number of Clubs will take the field this year. Even at this date it is not too early to start preparing and planning—so Do It Now.



When the Rugby Group went out with G4KK/P and G3GG/P, not only did they have a "mascot and tea-boy" (marked Rugby in this photograph) but they also utilised the services of an archer from the local Toxophilite Society to shoot the hoisting cords for the aerials over the trees. There is nothing we admire more than enterprise!

Lincoln Short Wave Club.—Recent items have included a debate on Crystal-versus-VFO and a visit to the Post Office, for which there was a very good turn-out of members. On September 10 it is hoped to visit GKZ, but there will be no meetings during August. Membership stands at 18.

Radio Society of Harrow.—Activities continue, in spite of the holiday season, and some overseas visitors have been welcomed to meetings. On August 10 there is to be a VHF talk by G2TA and G2DD; on August 24 the subject is Frequency Changing (G2TA). The Club Tx will be on the air on the 3rd, 17th and 31st. A Field Day is being arranged for the first week-end in September. The Club will be glad to extend hospitality to anyone on holiday in the Harrow area.

Eastbourne and District Radio Society. — Two stations, G3DIV/A and G4FV/A, operated from Beachy Head on NFD, with the assistance of fellow-amateurs from the Bexhill and Hastings areas. The second op. of G2FTS created a local record by hitch-hiking 110 miles to be present for the event! At the next meeting (on July 7) it is

hoped to have news of a new Headquarters.

Coventry Amateur Radio Society.—A very Old Timer has assumed the Presidency in place of G6WX, now retiring; the new President is "Freddy" Miles, G5ML, a founder member and one who has played a prominent part in the Club. Future meetings will be held at the BTH Social Club, Holyhead Road, at 7.45 p.m. On July 31 there will be a Ladies' Night; August 14, Preparation for RAE (Theory); August 28, Five-Minute Lecturettes. A MARS/CARS Team Contest has been arranged again this year, the date fixed being October 15.

Clifton Amateur Radio Society (S.E. London). — Clifton's second Field Day was won by a team consisting of G3GQK and Mr. W. Wooller. Lectures are being run on Antennas; a one is scheduled for Radio in the Merchant Navy. Weekly meetings are well attended and G3GHN is on the air every Friday, also in the Club CW Net, Sundays mornings on 3.5 mc. Membership totals 34, average attendance being about 22.

Brighton and District Radio Club.—This Club remains active, although holidays and outdoor activities have caused attendances to drop somewhat. Several visitors from other Clubs have looked in while on holiday. The Club Tx has been on the air, with good results. Future items include a talk on the Q Meter and an exhibition of QSL cards. Membership total is 84, with an average attendance of about 28.

Warrington and District Radio Society. — Meetings continue at the Sea Cadet HQ, off Wilderspool Causeway, on the first and third Mondays at 7.30 p.m. On August 27 there will be a Field Day, run in conjunction with a regional event.

Wanstead and Woodford Radio Society.—This Club is appealing for more SWL members, who will be specially welcome to the Tuesday meetings; apparently the transmitting members prefer their own transmitters to the Club Tx, since only four turn up at meetings out of some fifteen who "signed on." The Gear Building Contest is still open—until October 3. There is a guinea prize waiting for the best item.

Thames Valley Amateur Radio Transmitters' Society.—
Members at the July meeting heard an interesting lecture by Dr. Aughtie, G6AT, of the NPL. He spoke on Electronic Computers and gave a lucid explanation of a complicated subject. Some members of the Sutton and Cheam Club were present as guests. At the September meeting there will be a demonstration of VHF Transmission and Reception, given by the Marconi W/T Co.

Sutton and Cheam Radio Society.—The July programme included a Junk Sale and a talk on The Cable Systems of the World (Cable and Wireless, Ltd.). No meeting will be held in August, the next being on September 5.

Sheffield Amateur Radio Club.
—"Nothing to report" is the news from here, but the meetings are continuing right through the summer months. Present paid-up membership is 52.

Kingston and District Amateur Radio Society.—At a recent meeting members saw a demonstration of the radio control of Model Aircraft and Boats, oy Electronic Developments, Ltd. Future lectures are on "My Station" (G8HY), and The RF 27 as a Converter, by Mr. Frank Lee. Attendances have been good, and membership totals 40, increasing weekly.



The central figure in this group is G2YS, now chairman of the Chester and District Amateur Radio Society. He will be well remembered as the energetic and very successful secretary of C.A.R.S. Chester is heir to a great tradition in the Amateur Radio Club world—see the note on p. 300 of our issue for June last.

Grimsby Amateur Radio Society.—A recent event was a talk on the Theory and Operation of the Oscilloscope. The AGM was also held, fresh officers elected and new rules formulated. The Club Tx, G3CNX, is active on 3.5 and 7 mc. Meetings are held every Wednesday, 7.30 p.m. at 50 Welholme Road, Grimsby. See panel for new Secretary's OTH.

Grafton Radio Society. — Having held three meetings a week for a very successful year, Grafton are now closed for a well-earned rest. The new season opens with the Fifth AGM on September 18 and meetings resume thereafter, on every Monday, Wednesday and Friday, as before.

Gateshead and District Amateur Radio Club.—This Club has just been formed and has about 20 members. Club night is Thursday, 7 p.m., when Morse practice is given.

NAMES AND ADDRESSES OF CLUB SECRETARIES:

BOURNEMOUTH: P. R. Lockwood, G3EMX, 1149a Christchurch Road, Boscombe East, Bournemouth. BRIGHTON: L. Hobden, 17 Hartington Road, Brighton. CAMBRIDGE: T. A. T. Davies, G2ALL, Meadow Side, Comberton, Cambridge. CHESTER: R. Windsor, 17 Hough Green, Chester. CLIFTON (S.E. LONDON): W. A. Martin, G3FVG, 21 Brixton Hill, S.W.2. COVENTRY: K. Lines, G3FOH, 142 Shorncliffe Road, Coventry. EASTBOURNE: R. Nugent, G2FTS, Field House, Windmill Hill, Hailsham, Sussex. ECCLES: H. Rayson, 11 Hartington Road, Winton, Lancs. GATESHEAD: L. Blackie, G3DIJ, 109 Brighton Road, Gateshead 8. GRAFTON (N. LONDON): W. H. C. Jennings, G2AHB, Grafton L.C.C. School, Eburne Road, London, N.7. GRIMSBY: W. Atkinson, 43 Sidney Road, Grimsby. HARROW: S. C. J. Phillips, 131 Belmont Road, Harrow Weald. KINGSTON: R. Babbs, 28 Grove Lane, Kingston, Surrey. LINCOLN: G. C. Newby, G3EBH, The Vicarage. Nettleham, Lincoln. MIDLAND: A. W. Rhodes, 135 Woolmore Road, Birmingham 23. RICHMOND: W. Crossland, 1 Spring Grove, Richmond, Surrey. SHEFFIELD: E. Walker, G2LT, 11a Welwyn Close, Intake, Sheffield. SLADE: C. N. Smart, 110 Woolmore Road, Birmingham, 23. SLOUGH: R. Young, G3BTP, 16 Elmhurst Road, Langley, Bucks. STOURBRIDGE: W. A. Higgins, G8GF, 28 Kingsley Road, Kingswinford, Brierley Hill, Staffs. SUTTON AND CHEAM: R. I. Clews, 1 Hurstcourt Road, Sutton. THAMES VALLEY: K. A. H. Rogers, G3AIU. 21 Links Road, Epsom, Surrey. WANSTEAD: R. J. C. Broadbent, G3AAJ, Wanstead House, The Green, E.11. WARRINGTON: J. Speakman, Davyhulme Cottage, Dark Lane, Whitley. WEST KENT: A. C. Pollard, 28 Greentrees Avenue, Tonbridge. WORTHING: R. Forge, G3FRG, 2 The Plantation, Worthing.

The Club owns an S.640 and a stand-by Rx, and enough gear to start building a Tx in the near future. New members will be heartily welcomed.

Eccles and District Radio Society.—At a recent meeting a new committee was formed, and officers elected. The new HQ is The Eccles House Club, Half Edge Lane, Eccles. Meetings are held every Monday at 7.30 p.m.

Chester and District Amateur Radio Society.-On July 4 there was a talk on Amateur Operating Procedure; July 11 and 18 saw the members working on G3GIZ; on July 25 Mr. Myatt discussed "Some Unusual War-Time Circuits." As a result of a recent talk on

"My Station" by one of the members, several licensed members have arranged "Open Nights" at their individual stations. Membership is 41 and still increasing.

Cambridge and District Amateur Radio Club.—Next meeting will be held at the Jolly Waterman on August 18 at 8 p.m. No special programme has been fixed, but there will be a general ragchew and a report on the committee's work since the Club was formed.

Bournemouth Radio and Television Society.—This Club now owns two transmitters, thanks to G3CPB, who has made an indefinite loan of a complete 150-watt outfit. G2ZB is undertaking the construction of an all-band aerial system. Next meetings are on August 4 and 17.

Richmond and District Radio Society .- Members and friends attended the last function of the present session at the National Physical Laboratory, by kind permission of the Director of the N.P.L., on July 8. They were extremely fortunate in having many of the activities explained and demonstrated to them-surely, this must be one of the Club visits of the year. The programme for the 1950/51 session is now being planned, and those who would care to consider joining Richmond are invited to get into touch with the Secretary - address in panel.

RADIO TRIMMER KIT

The Newman Master Set Trimmer Kit consists of a very complete supply of small tools, in a pocket-size case, designed for the easy and accurate adjusting of trimmers, switch contacts and fixing screws of the type

found in receivers; it also includes a set of feeler gauges and two sets of small box spanners. The price is 25s. 6d., of J. & S. Newman, Ltd., 100 Hampstead Road, London, N.W.1.

Benson's Better Bargains

BC453 IFTS, 10/- set (3). Coils, 5/- set (3). Tuners, 3/6. Dynamotors 28v, 7/6. Chassis, less former items, 6/6. Set of 6 valves, 20/-. BC454/5; Coilpacks, 3/6. TRANSFORMERS: 230v input. 13v CT 2a, 8/-. Parmeko, shrouded. 620-0-620v tapped 550, 375; 250 ma 2 × 5v 3a, New, 39/6. 300-0-300 200 ma, 6v 5a, 5v 3a, 70v 100 ma, 20v \$\frac{1}{2}a\$, tapped 550, 375; 250 ma 2 × 5v 3a, New, 39/6. 300-0-300 200 ma, 6v 5a, 5v 3a, 70v 100 ma, 20v \(^1\)a, 28/6. RCA. Fully shrouded. Input 190/250v. 50c. Output 400-350-0-350-400 200 ma, 6·3v 6a, 5v 3a, 37/6. PP 6L6 to TZ40's RCA. New, 8/6. VIBRATOR PACKS. DC 6v to 190v 80 ma and 6v, 22/6. YAXLEYS: 3P3W3B, 3/6. 2P11W, 2P5W2B, 2/6, 4P2W, 1/-. MUIRHEAD SM DRIVE, 5/-. CO-AX: PYE—Plugs/Sockets, 9d. pr., Double-ended skts, 1/-; "T" skts, 1/3; "T" skt/plugs, 1/-; Plugs (2) on 1 vd. co-ax, 1/6; Plugs (2) on 20 ft. \(^1\) in. co-ax (80\(^1\)b), 3/6. 3-way Junction boxes, small co-ax, 1/3. SLYDLOCK FUSES 5a, 1/-, 15a, 2/-. POTENTIOMETERS. www. 50 ohm, \(^1\)k, 1/3. 8 ohm 50w, 3/6. Carbon \(^1\)m 100k, 10k, 250k, 5m, 1/3. Ohmite 20 ohms 1\(^1\)a, 4/6. VITREOUS RESISTORS. 35k, 35w, 30k, 25w, 400 ohms 20w, 2-5k 15w, 3k 12w, 30 ohms 30w, 3k 30w, each, 1/-. METAL RECTIFIERS: FW. 48v 2\(^1\)a, a, 15/6; 12v 6a, 22/6; HW 240v 80 ma, 5/-; 600v 30 ma, 4/-; 120v 30 ma, 3/6. CHOKES: Bulgin RF 4 pie, 1/-; FUSEHOLDERS panel, 1/-; Ruby indicators, 1/3; Toggles SP, 1/-; DP, 1/-; DPDT, 2/-; SPDT (one intermittent), 2/-; Mains (chassis), plug and socket, 2-pin 5a, 1/3, VAR. CONDENSERS. Spindled, ceramic miniatures, 25 pf, 1/3; 75 pf D.E., 1/6; 75 pf Twin, 2/6; 30 pf preset, 1/- SPINDLE COUPLERS, STD, \(^1\) in, 8/6; 600v 34 in, 12/6; 0/24a, 7/6; 0/16. 9d. Epicyclic drives SM, 1/3. METERS MC 150v 3\frac{1}{2} in., 8\frac{1}{6}; 600v 3\frac{1}{2} in., 12\frac{1}{6}. 0\frac{1}{2}\frac{1}{2}a, 7\frac{1}{6}; 0\frac{1}{3}a, 5\frac{1}{6}; 0\frac{1}{3}0a, 7\frac{1}{6}; 0\frac{1}{3}0ma 2 in. sq., 5\frac{5}{6}; 0\frac{5}{3}00 \mu A.

5/-: 0/500 ma Thermo, 3/6. B7G Cans 3 for 1/-.
VALVES—5R4GY, 6SN7, 6SL7, ARP12, AR8,
VU120, 524G, 2C26, 6AC7, 6B8M, KTW63,
EF36, EBC33, ML6, 2X2, VU111, 6C4, 6J5M,
VR91, 12SK7, 12SR7, 12SG7, 12AH7, 9003, at 5/-.
6SG7, 6SH7, SP61, SP41, 9006, 3B24, P61, at 3/6:
VR21, VT90, 6H6, EA50, EB34, 7193, CV6, at 2/6:
5U4G, 5Z4M, 6X5, 12A6, 6J7, 6F6M, 6AG5, 7V7,
EF54, 5Z3, Pen46, 6N7M, MU14, 2050, IT4, IS4,
IR5, 6K7, 6AG7, 6V6, 6P21, 171A, 721A, VR105,
AC6Pen, 6L6GA, at 6/6; PT15, 6V6, 6L7M,
6K8M, 6F7, 807, EC52, 305, CV66, at 7/6:
6AK5, 6J6, 1S5, CV53, 6L6M (1622) at 8/6.
XTAL DIODES IN 22, 3/-. ANTENNA RELAYS.
12V DP/CO, 2/6. XTALS. Miniatures. 20 mes to
38-7 me in 10 kc steps, each 15/-. Octal based:
4-6, 5-5, 6-2 mc, 3/6, 2-5, 3-5, 8-0 mc, 5/- 100 kc,
3-pin, 12/6, 455 kc, 7/6, 8-0 9 mc, 7/6. Various
2/8 mc (inc. BC610 types), 5/- (State freqs. reqd.).
BLOWERS. 1/135 h.p., 2½ in. × 1½ in. 28v AC/
DC (Convertible), 7/6.
AERIAL INSULATORS. 3 in. ribbed, Pyrex, 1/Tuneons, 1/3, CONDENSERS. Block 4 mfd,
750vw. 2/6: -011 kvw. 3/6 doz. -1 350we

AERIAL INSCLATORS. 3 III. RIDGE. Pyrex, 1/5. Tuneons, 1/3. CONDENSERS. Block 4 mfd, 750vw, 2/6; 01 1 kvw, 3/6 doz., 1 350vw Micamold, 6d., 2 × 1 400vw Sprague, 9d.; 4 mfd. 600vw oil, 2/6. PLUG/SKTS.—Big. Lee Octal, Jones, "W" types, 0d., ceb. (State 6tts).

PLUG/SKTS.—Big.-Lee Octal, Jones, "W" types, 9d, each (State fitting).

144 Mc CONVERTORS. Valves: 2/EF54, CV66, EC52. I.F. 16·5 me with circ. mods., 22/6.

TX/RX. NEW. Black crackle, with 11 B7G v/hldrs., packed with miniature components. Size 15 in. × 7 in. × 6 in. T.U. type case, but practically plain front panel, 12/6. RX25 Canadian model. Grey crackle. Valves: 2/EF39 2/EF36, EX32, EBC33, plus 3×¾" xtals. Unused, 30/-.

Terms: C.W.O. CARR. PAID OVER 5/-. S.A.E. enquiries please.

W. A. BENSON, 308 RATHBONE ROAD, LIVERPOOL, 13 STONEYCROFT

RADIO CLEARANCE LTD.

27 TOTTENHAM COURT ROAD, W.I MUS 9188

COMMUNICATION RECEIVERS B.21B

Made by Marconi Wireless Telegraph Co., these receivers cover 1-20 Mc/s (300-15 metres) in 4 Bands, 1-2, 2-4-4, 4-4-10, 10-20 Mc/s, turret switched. 10½ Roller Dial, calibrated all bands. A 9-valve super with the following line up 2-R.F. stages (KTW 61's) Mixer (X65), 3-I.F. stages (2-KTW63's, 1-X65), Det. and A.V.C. (DH63), B.F.O. (KTW63), Output KT63. Incroporates 2½ meter, switched, to read H.T. volts, all valve voltages, and use as tuning meter. Intended for 230v 50 c/s operation, a 6'3' 4A Transformer is fitted, but H.T. is required. Precision jobs throughout, these receivers are supplied Brand New, complete with circuit diagram (inc. values), individual test reports, but less valves. Size 22½ "× 15" × 14". Price, 80/10/4 Substitute of the stage of the stag £9/19/6, plus 10/- carr, and packing.

50 WATT MODULATORS

Ex Wireless Sets 36, these instruments are complete with Power Supplies, but mod. transformer is not included. Line up, 6C5, into 6C5's push-pull, into 807's push-pull, Boch couplings by P/P Trans. Jacks provided for Key, Mike, and Line. Switching for CW, MCW, and R.T. Calibrated mod. gain control. Powered from 50 c/s mains, Transformer primaries are tapped 0-110-200/250v. Separate Bias Pack, Rectifier AUI. Main Pack has two 500-0-500v windings, Rectifiers AUI's. Both these outputs are fully smoothed, one is used for the mod., the other gives 500v 200 mA, spare, for use in Tx. 6-3 5A L.T. is also available. Paper condensers used throughout smoothing. 21" Rack mounting. Supplied with valves (8) and circuit diagram, in solid oak case, with carrying handles, £12/10/-, carr. paid.

SUPER MAINS TRANSFORMERS

Enclosed job by "Parmeko," Primary 230v 50 c/s, sec :-620-550-375-0-375-550-620

Two 5v 3A windings. The wattage rating of 278 v.a., allows for simultaneous use of outputs. Size, base, $6\frac{1}{2}$ × $6\frac{1}{2}$, height, $5\frac{1}{2}$. Weight, 24 lb. 39/6, carr, paid.

6H, 200mA, 100 Ω ... 6/-

SMOOTHING CHOKES

5H, 200mA, 100 Ω ... 5/6

LOUDSPEAKERS, P.M. 5", less trans., 9/6; 64", less trans., 11/-; 10", with trans, 21/-. All brand new boxed, with ali. speech coils. Post extra.

THE AMATEUR RADIO **SERVICE**

MOORSIDE MILLS, LOMAX STREET, BURY.

Phone: Bury 1778.

VALVE bargains of the month. Brand new and boxed Westinghouse valves, type 813, 15/-; 807, 3/-; Valves type VR150/30, 4/-; 6X5, 4/-; 6J5, 2/-; 6J7 (EF36), 1/6; 866, 9/-; 5U4G, 4/6.

C.R.T. type 3BPI Electrostatic brand new and boxed only a few left at 7/6 plus 1/- postage.

C.R.T. INDICATOR UNITS. Comprising steel case $6\frac{1}{2}$ " wide, $8\frac{1}{2}$ " high and 12" deep, with hinged glass window, removable bottom cover, containing various components including 12-pin base ready wired, 2/6 and 1/6 post.

PUSH-PULL P.A. Unit type 1131 with split stator grid plate and aerial coupling tuning. Link input, swinging link output. Built in phone monitor. Meter switching for cathode and grid currents. Ready for connecting to supplies, £2, carriage extra. The above not modified and less meters only 10/- plus carriage. Drivers Units for the above less meter, 10/-.

NEW EDDYSTONE COMPONENTS. TX chokes type 1022, 2.5 mH, 9d; Lab built split stator condensers 100+100 pf, 3d; Type 50 Flexible Couplers for $\frac{1}{2}$ " shaft, 3d.

CONDENSERS. 4MFD 800v, 1/-; 4MFD 400v, 6d; 0.01MFD 2.5kV, 3d; 0.1 + 0.1MFD 350v in metal can, 2d.

METERS. 2" sq. 0-5ma, 2/6; $2\frac{1}{2}$ " round, 0-30ma, 2/6; $2\frac{1}{4}$ " sq. or round, 5 and 2.5a RF, 2/-.

CARBON DESK MICROPHONES. P.O. type 12" high weighted base with 3 yds. screened lead fitted with phone plug. Only 1/6, plus 1/6 postage.

MOTOR GENERATORS. 12v input, 300v 100ma output suitable for conversion to AC mains motor, only 3/6, plus 1/6 carriage.

MUIRHEAD Slow Motion drive with illuminated escutcheon 50-1 reduction, only, 2/-.

MALLORY 12v vibrator pack brand new output 270v 60ma unsmoothed, 7/6. Jefferson Travers 12v vibrator pack same output as above but with smoothing and 150v bias supply and filtered LT, only 9/-plus 1/6 postage.

VALVE HOLDERS used IO in good condition, only 2/- per doz.

SIGNAL GENERATOR TYPE 3 containing 3 HL23 valves and other useful components, housed in strong Teak case, 7"×7"×24" with hinged lid and leather carrying handle, only 5/- plus 3/6 carriage. AERIAL COUPLING UNIT TYPE A. Containing 0-200ma RF meter and variometer housed in discast aluminium case, 5"×5"×7" with hinged lid only 5/- and 1/6 postage.

Please include sufficient to cover postage and packing when ordering.

OPPORTUNITIES IN RADIO



Get this FREE Book!

"ENGINEERING OPPORTUNITIES" reveals how you can become technically qualified at home for a highly paid key appointment in the vast Radio and Television industry. In 176 pages of intensely interesting matter it includes full details of our up-to-the-minute home study courses in all branches of RADIO AND TELEVISION, A.M.Brit.I.R.E. City and Guilds, Special Television, Servicing, Sound-film Projection, Short Wave, High Frequency and General Wireless

We definitely guarantee

"NO PASS-NO FEE"

If you're earning less than £10 a week this enlightening book is for you. Write for your copy to-day. It will be sent FREE and without obligation.

BRITISH INSTITUTE OF ENGINEERING TECHNOLOGY

149 Shakespeare House.
17-19 Stratford Place, London, W.1

KLYSTRON TUBES, 723A/B, 70/-.

NEW BOXED VALVES. 6F12, 21/4; 6BE6, 17/1; 6BA6, 6BA6, 15/10; XFG1, 17/6; 813, 829, 931A, 715B, TZ40, 8920, 393A, 27/6; 803, 805, 811, 832, 866A, 884, 15/-; 801, 1622 (61eM), 8/6; 72, 73, 807, 1616, 1642, 9002, 6/6; 721A, 724B, 5/-; 1BA, 174, 185, 584, 7/6; Q4 (3V4), 10/-; 184, 6/6; 1C5, 8/6; 6K8M, 6K7GT, 6Q7GT, 6V6GT, 5Z4M, 6X5GT, 6/6; ECH33, EF39, EBC33, 6/6; EL33, 10/-; EL85, 7/6; CL4, EM34, 8/6; X65, 4THA, TP22, 10/-; VP4, VP133, HL133DD, 11D3, U18, 7/6; 15D2, KTW61, DL63, MU12/14, 5U4, 6ACTM, 6F6G, 6J7M, 6SJ7GT, 68N7GT, 6Y6G, 80, 6/6; 6SG7M, 6B8G, 6K7G, 6UJG, VU111, VU133, VU120 (SU2150A), 5/-, UNBOXED BUT GUARANTEED, EA56, 2/6; EF36, EL32, TT11, ML6, 8D2, VP23, 6ACTM, 6SH7M, 12A6M, 128C7M, ATP7, 4/-; KT44, AC6PEN, 42MPT, HL23DD, 5R4GY, 5U4, 9001, 9003, 5/-; 6AK5, FT15, 7/6.

ELECTROLYTIC CONDENSERS. $8+8 \, \mathrm{mfd}$, $450 \, \mathrm{v} \, \mathrm{wkg}$, **2/6**; $8+16 \, \mathrm{mfd}$. $350 \, \mathrm{v} \, \mathrm{wkg}$, **2/3**; $50 \, \mathrm{mfd}$. $50 \, \mathrm{v} \, \mathrm{wkg}$, **1/3**.

MAINS DROPPERS. $\cdot 2$ amp, 750 ohm, 6 fixed tappings (each 50 ohms) and 1 slider, 3/-; $\cdot 3$ amp 750 ohm, 2 sliders, good quality, 4/-.

METERS. 0-100 micro-amp, 2½" scale, 21."; 0-500 micro-amp, 2" scale, 6/8 and 7/8; 0-1 ma, 2" scale, 7/6; 0-1 ma, 2½" scale, 10/6; 0-5 ma, 2" scale, 6/-; thermocouples, 0-250 ma, 0-1 amp, 3/-.

Satisfaction or money back. Most items previously advertised still available; also many other lines; free list on application.

Please add postage on orders under \$1.

ELECTRAD RADIO 64 Gt. Victoria Street, Belfast, N.I.

Study these Prices . . .

Type 98 Rotary Power Units. Input 24v. Output 250v 65ma., 6.5v 2.5a. D.C. P.M. rotary on chassis with cover. 5/- each. Post paid.

Television Pre-Amplifier. Fitted with EF50. L.4", W. 3½", D. 1½". Requires 250v H.T. 6:3v L.T. Makes a vast improvement. 15/- each post paid. (State London or Birmingham.)

Type 78 Receiver Chassis. 2:4-13 mcs. New, less valves. 7/6 each, post 1/-.

BC458A Command Transmitters. No valves. Cases soiled. Innards perfect. Various frequencies available. Price 5/*, post 1/4.

Command Receiver. Triple controllers. 3-vol. Controls, 6 switches, etc. Cartoned. 8/6 post paid. Command Receiver Plug on A.C. power pack fitted with 6X5 valve. New improved type. 50/-

complete, post paid.

T.U.6B. (for Driver Unit, see S.W. Mag., July). Brand new less outer case. 10/- each, post paid.

Type 25 Receiver (Receiver Section T/R1196). 4-3-6 mcs., makes an ideal basis for all-wave set. Complete with EF36 (2), EF39 (2), EK32, EBC33. Brand new. 19/6 each, post 1/4.

1155 A.C. Power Pack. Complete with output stage and L.S. Neat black crackle case. £5/19/6. Carr. 3/6 (not surplus).

Waxed Tubular Condensers, 50 for 10/-, post paid. 25 l mfd 1,000v, 25 25 mfd 500v. Brand new high quality condensers.

Prompt despatch per return. Satisfaction guaranteed.

H.P. RADIO SERVICES LTD.,

Britain's Leading Radio Mail Order House, 55 County Road, Walton, Liverpool, 4

Estab.: 1935. Tel.: Aintree 1445 Staff Call Signs:—G3DLV, G3GDL



High Fidelity Reproduction

The S. G. Brown Type "K" Moving Coil head-phones, with the following outstanding characteristics, supply that High Fidelity Reproduction demanded for DX work, monitoring and laboratory purposes, etc.



CHARACTERISTICS

D.C. RESISTANCE, 47 Ohms.

IMPEDANCE 52 Ohms at 1,000 c.p.s.

SENSITIVITY, 1.2 x 10-12 Watts at 1kc.= 0002 Dyne/cm2.

Describtive Literature on request

Price £5.5.0 per pair

Your Local Dealer can supply

For details of other S. G. Brown Headphones (prices from 30/- to 77/6) write for illustrated Brochure "S."



SHAKESPEARE STREET, WATFORD, HERTS Telephone: Watford 7241

SOUTHERN RADIO'S WIRELESS BARGAINS R.3515 TELEVISION UNITS. 21 valves with 6-stage 14 m.c. I.F. strip, recommended for ideal T.V. conversion by all experts. Brand new in original wooden cases. £3/10/R.1355 RECEIVERS. Brand new and unused, as specified for Inexpensive Television. £3/5/-.
TR.1196. Avalve superher receivers. Perfert and

specified for Inexpensive Television. £3/5/-.
T.R.1196. 6-Valve superhet receivers. Perfect and guaranteed. With circuit. 22/6, plus 1/4.
BENDIX COMMAND RECEIVERS. B.C.454
(49-100 metres), B.C.455 (39-49 metres), Complete with 6 valves. Perfect condition, 35/- each, plus 1/4.
CONTROL BOXES for B.C.453/4/5 Command Receivers. 13/6.

CONTROL CABLES, 14 ft., with adaptors or B.C.453/4/5. 9/6 each.

R.A.F. BOMBSIGHT COMPUTERS. Complete, R.A.F. BOMBSIGHT COMPUTERS. Complete, brand new, with motors, gyro gears, blowers, etc., etc. Ideal for model makers, etc. The best component value ever offered. 55/- each, plus 5/-. LUFBRA HOLE CUTTERS. Adjustable from 8" to 3\frac{100}{2"} for use on wood, metal, plastics, etc. 5/6. CONTACTOR TIME SWITCHES. By Smith or

Venner. 10-hour movement with thermostatic control.

Venner. 10-nour movement with the missage of the 2 impulses per second. Complete in sound-proof case.

10/-, plus 1/4.

HAND GENERATORS. 6 volts at 5 amps. Complete with crank. 20/-.

LUCAS GENERATORS. 12 volts input, 480 volts

LUCAS GENERATORS. 12 volts input, 480 volts output at 40 m.a. 10/-.

RADIO COMPASS INDICATORS, with internal Selsyn motor. 3" dial, 13/6; 5" dial, 15/6.

RESISTANCES. 100 assorted capacities. All useful sizes from ± to 3 watts. 9/- per 100.

CONDENSERS. 100 Assorted. All useful sizes up to 2 microfarad. Tubular and mica. 15/- per 100.

ALL GOODS PREVIOUSLY ADVERTISED STILL AVAILABLE. Full list of Radio Publications. 2½d. Please note new address :-

SOUTHERN RADIO SUPPLY LTD.

11 Little Newport St., London, W.C.2. Gerrard 6653

Come to SMITH'S of EDGWARE ROAD

THE FRIENDLY SHOP

FOR ALL RADIO COMPONENTS

We stock everything the constructor needs—our 25 years' experience of handling radio parts and accessories enables us to select the best of the regular lines and the more useful items from the surplus market in:

Loudspeakers and Phones Transformers and Chokes Meters and Test Equipment Pickups and Turntables Switches and Dials Metalwork and Bakelite Books and Tools Valve Holders and Cans Metal Rectifiers

Valves and CR Tubes Cabinets and Cases Capicators and Resistors Coils and Formers Plugs and Sockets Aerials and Insulators Motors and Generators Wires and Cables Panel Lights and Fuses

Sleeving, Nuts and Bolts, Tags, Clips, Grommets and all other and pieces.

NOTHING TOO LARGE-NOTHING TOO SMALL

Everything you need under one roof-Including all the parts specified for the popular "Viewmaster" Home-built Televisor both London and Birmingham models.

Send for list of our " Electro-Voice" range of Transformers and Chokes-" As good as the best, yet cost little more than the cheapest !" (No general catalogue available).

H. L. SMITH & Co. Ltd. 287/9 Edgware Rd., London, W.2

Telephone: Paddington 5891. Hours 9 till 6 (Thursday, 1 o'clock) Near Edgware Road Stations, Metropolitan and Bakerloo

MAINS TEANSFORMERS, SCREENED, FULLY INTERLEAVED AND IMPREGNATED Half Shrouded-

Input 200/250v. Output 250/0/250v. 60 m/s.

| | 6 3v 3 amps. 5v. 2 amps | 19/6 |
|------------|--|------|
| H.S.40. | | 15/6 |
| H.S.2. | | 17/6 |
| H.8.30. | | 17/6 |
| H.S.3. | | 17/6 |
| H.S.2X. | | 19/6 |
| H.S.30X. | | 19/6 |
| H.S.3X. | Input 200/250v. Output 350/0/350v. 100 m/a | 19/6 |
| Fully Shro | uded— | |
| F.S.2. | Input 200/250v. Output 250/0/250v. 80 m/a | 19/6 |
| F.S.30. | Input 200/250v. Output 300/0/300v. 80 m/a | 19/6 |
| F.S.3. | Input 200/250v. Output 350/0/350v. 80 m/a | 19/6 |
| F.S.2.X. | Input 200/250v. Output 250/0/250v. 100 m/s | 21/6 |
| F.S.30X. | Input 200/250v. Output 300/0/300v. 100 m/a | 21/6 |
| F.S.3X. | | 21/6 |
| All ah | ove have 6-3-4-0v at 4 amps. 5-4-0v, at 2 amps. | ,- |
| F.8.43. | Input 200/250v. Output 425/0/425v. 200 m/a | |
| 1.5.40. | 6.3v 4 amps C.T. 6.3v 4 amps C.T. 5v 3 amps | 42/6 |
| H.S.6. | Input 200/250v. Output 250/0/250v. 80 m/a | ,- |
| 11,6.0. | 6-3v. 6 apms C.T. 5v 3 amps. Half-shrouded | 24/6 |
| | For Receiver R1355 | ,0 |
| Bromed E | lying Leads— | |
| F.30X. | Input 200/250v. Output 300/0/300v. 80 m/a | |
| F.30A. | | 26/6 |
| TTOLEO | 6.3v 7 amps. 5v 2 amps Input 200/250v. Output 350/0/350v. 150 m/a | 20,0 |
| HS150. | 6.3v 3 amps C.T. 5v 3 amps. Half-shrouded | 25/9 |
| 720100 | Input 200/250v. Output 350/0/350v. 120 m/a, | 2010 |
| FS120. | 6.3v 2 amps C.T. 6.3v2 amps C.T. 5v 3 amps | |
| | | 27/6 |
| T0120 | Fully shrouded Input 200/250v. Output 350/0/350v 150 m/a, | #11u |
| FS150. | input 200/2007. Output 500/0/5007 150 m/a, | |
| | 6-3v 2 amps C.T. 6-3v 2 amps C.T. 5v3 amps | 28/9 |
| | | 20/9 |
| | FILAMENT TRANSFORMERS | |
| F.5. | Input 200/250v. 6.3v at 10 amp. 5v at 10 | |
| | amp. 10v at 5 amp. 12 6v at 5 amp. | 01/0 |
| | | 31/6 |
| F.U.6. | Input 200/250v. 0-2-4-5-6-3v at) | |
| | 2 amps 9/) Clamped | |
| F.29. | Input 200/250v. 0-2-4-5-6-3v at Flying Lea | CLS |
| | 4 amps 15/) | 77.0 |
| F.6. | Input 200/250v. 6·3v 2 amps | 7/6 |
| F.12. | Input 200/250v. 12.6v. Tapped at 6.3v 3 amps | 15/6 |
| F.24 | Input 200/250v. 24v tapped at 12v 3 amps | 21/6 |
| C.W.O. (ad | ld 1/- in the for carriage). All orders over \$2 carr. | paid |
| | H. ASHWORTH (Dept. S.W.) | |
| | 676 Great Horton Road, Bradford, Yorks. | |
| | | |

MOVING COIL HEADPHONES AND MICROPHONE. Brand new. Low imp., 7/6. MALLORY VIBRATORS. 6 and 12 volts. Brand new, 5/6 each.

WAVE FORM GENERATOR TYPE 34. Complete with 13 valves, 22/6.

MAINS TRANSFORMER. 270/270, 5v 2a, 6v 3a, 15/6. 80m, 1/-.

MIDGET 00037 TWIN GANG CONDENSER.

MAINS DROPPER. 2a, 717 ohms tapped at 100 ohms, new, 1/3.

WAVE CHANGE SWITCHES. 6 pole, 4 way, 1/9. 4 pole, 4 way, 1/6. New.

TAG STRIPS with two ·I condensers, 350v. 33K & 82K resistors, 6d. Not ex-govt.

3515 IF STRIP. 29/6.

WALKIE-TALKIE TYPE 38. Complete with 4 ARPI2 valves. Less switch. Brand new, 15/-. Used, 10/6.

VOLUME CONTROLS. Brand new, I, $\frac{1}{2}$, $\frac{1}{4}$ meg. With Switch, 3/6. Less switch, 1/6.

TERMS C.W.O. Postage Extra under £3. Please print name and address.

RADIO EXCHANGE & SERVICE

22 Summer Row, Birmingham, 3

Telephone: CENtral 3417

P.C.A. RADIO

HALLICRAFTERS. BC.610 (or HT.4B) operating over 2 Mc to 18 Mc and modified speech amplifier, antenna tuning unit, exciter units and coils for all bands, set of x-tals specially made for BC.610 and new valves.

60W. TRANSCEIVERS, very compact, weight 13 lb., 829 output. 2 Mc to 8 Mc or 4 Mc to 16 Mc. 'Phone and key. High class superhet receivers. Complete with power pack for 110/220v A.C., and two rotary convertors for 12v battery operation, two sets of aerials (dipole and counterpoise aerial), microphone, spare valves.

AR.88 D's, S.27's, AR.77's, HRO's with 5 or 9 coils.

All above items in excellent working condition with new valves, working demonstration on

TX VALVES: 803, 805, 807, 813, 814, 829, 861, 866A, 6L6M and many others.

Large stock of transmitting condensers, crystals and other components. Alignment and repair of communication receivers and all other amateur equipment undertaken.

P.C.A. RADIO

Transmitter Div.: Cambridge Grove, The Arches, Hammersmith, W.6. Tel. RIV 3279. Receiver Div.: 170 Goldhawk Road, Shepherds Bush, W.12. Tel. SHE 4946.

100 kcs. Quartz Crystal for secondary frequency standard. Complete with holder. 10/- post paid. Receiver Type 161. For 144 mcs and higher frequencies, uses CV66 grounded grid R.F. stage, VR136 mixer, VR137 oscillator and VR136 l.F. at 16.5 mcs. Complete in new condition. 22/6 post paid. Indicator Units Type ID-6B/APN4 (Loran). Less tube and valves. Contain 26 octal valveholders, 22 potentiometers, 72 condensers, 110 resistors, transformers, switches, etc. In metal case, size potentionnetis, 72 condensers, 110 resistors, transformers, switches, etc. In metal case, size $12'' \times 9' \times 18''$, ideal for oscilloscope, etc. 17/6 carr. pd. Parmeko Mains Transformer:—620-550-375-0-375-550-620 volts,

- 250 ma - 1 -200 ma

5 volts 3 amps and 5 volts 3 amps. Primary 230v 50c. 39/6 carriage paid.

Parmeko Heavy Duty Choke. 10H. 650 m.a. £1 carriage paid.

Receiver/Recorder Type R34/APR2. Used for recording the frequency and time intervals of enemy radar stations. Covers 90 mcs. to 1,000 mcs. Using cording the frequency and time intervais of enemy radar stations. Covers 90 mcs. to 1,000 mcs. Using two tuning units with crystal detectors and the following valves: 7 type 6517, 2 type 6V6GT/G, 3 type 6SN7, 2 type VR150/30, 1 type 884, 1 type 6B4 and 1 type 5U4G. The power supply is 115v 400c. Brand new £5/19/6. Carriage paid.

The Popular Receiver Type 25. New with the following valves: 2 type VR53, 1 type VR57, 2 type VR56 and 1 type VR55. £1 carriage paid.

Transmitter Type 22 (1196), less valves, but complete with coil formers, R.F. chokes, resistors, condensers and modulation choke. 5/3 carriage paid.

Valves. 616, 7/9; VR136, 7/6; VR137, 7/6; CV66, 7/6; VR91, 7/6; VR53, 5/-; VR55, 5/-; VR55, 5/-; VR55, 5/-; B07, 5/6 ea. 4 for £1. All post paid.

Quartz Crystals. 20 mcs. to 27.9 mcs. in 100 kcs. steps. FT24 holders. 15/- each post paid.

A. FANTHORPE,

6/8 HEPWORTH'S ARCADE, HULL

Phone: 35694

ELECTRADIX FOR BARGAINS

ELECTRADIX FOR BARGAINS
RECEIVERS 1132 A and 1526. V.H.F., II valves,
superhet receivers 2 models, identical, 100/126 Mc/s.
or 65/85 Mc/s., grey cabinet (19"×11"×10"). Price
with valves, 65/-. Carriage and packing 7/6 extra.
PRECISION Temperature Control Ovens for
quartz crystals, etc. 230v 50 cycles will give a stability
with suitable crystals of better than two parts in a
million. Fitted precision thermostat and thermometer.
Temp. adjustable 40/60 degrees. £4/17/6.
CATHODE-RAY TUBES, new and crated, VCR97,
35/-.

RESISTANCES, wire wound, 152 ohms 2 amps.

RÉSISTANCES, wire wound, 152 ohms 2 amps. double tube, new geared movement, 30/-; 4-6 ohms 16 amps., twin slider with geared movement, 35/-; 20 ohms 2-5 amps., single slider, 15/-; 300 ohms 2-5 amps., single slider, 15/-; 300 ohms 2 amp., 15/-; 5 ohms 10 amps., 21/-.

MICROPHONES, Tannoy Multi-carbon hand mike in metal case, with switch in handle, 5/-, post 1/-; special transformer, 10/6 extra. G.P.O. hand mike in bakelite case, 3/6; transformer, 2/6, post 6d.

HAND MAGNETO GENERATORS, new condition, ex-G.P.O. 4 Horseshoe magnet type, wound armature driven by gearing in handle, output approx. 75v 25 m.a. A.C.. in hardwood box with external terminals, 10/6. Postage 2/- extra.
G.P.O. magneto bell in polished wood box with

G.P.O. magneto bell in polished wood box with switch hook and contacts, condenser, transformer and connection strip, 5/-. Post 1/-.

TRANSFORMERS. Foster double wound 230/50v 2 amps. 100 watts, 15/-. Post 2/-.

Constant Pressure Transformers, input 190-260v

Constant rressure fransformers, input 190-260v output 230v, plus and minus 19%, 150 watt, £6/10/-60 watts, £4/10/-. Carriage extra.

PARCELS.—10lb. useful oddments for the junk box. All clean, dismantled from Government and other surplus apparatus, 7/6 post free. (For home buyers only.)

ELECTRADIX RADIOS 214 Queenstown Road, London, S.W.8 Telephone: MACaulay 2159

BARNES RAD.-ELEC. & WHOLESALE CO.

12 Pipers Row, Wolverhampton (Central) Offer the following summer bargains:-Microswitches, dual purpose, normally open or normally closed, 4/-; instrument rectifiers, full wave 5 m/a, 5/-: crystal set or Tx variometers, 1/6 only; S.C.R.-522/BC624 receivers, with new 11 valves, 32/-, del'd.; rotary convertors, D.C. 24v to 200v at 50 m/a, 5/6 only; rectifiers to run the same off 230v a/c, 5/-; 6H6 valves, only 2/9; V.U. 120A for television, 10/-; R1355 receivers (not quite new), with all valves and transit case (for inexpensive televisor), 55/-; M.C. 2" meters, switches, setting controls, yaxleys, sockets, resis., etc., 5 m/a and 40v, all fitted in neat case for building universal test meter (new) 12/6, special bargain.

SMALL ADVERTISEMENTS

9d. per word, minimum charge 12/-. No series discount: all charges payable with order, Insertions of radio interest only accepted. Add 25% for Bold Face (Heavy Type). No responsibility accepted for errors.

SITUATIONS VACANT

INTERNATIONAL Company require Radio Mechanic for ground duties overseas. Single candidates preferred, with City & Guilds certificates and experience airfield installations. Inclusive salary approximately £475 to £630. Free quarters. Pensions Fund.-Write Box 788.

QSL's and LOGS by MINERVA. The best there rare. Samples from Minerva Press, Elm Park, Essex.

Essex.

A MERICAN MAGAZINES. One year post free.

A MERICAN Science, 28/6.

Stamp for list from WILLEN LTD. (Dept. 62), 101 Fleet Street, London, E.C.4.

OSL CARDS AND LOG BOOKS, APPROVED BROS., PRINTERS, ELLAND, YORKS.

WANTED: Valve Types 723A/B, 829B, 813, 616, 464K5, 931A. Any quantity.—Box 766.

LARGE stock of transmitters, communication receivers, condensers, valves, crystals, insulators MERICAN MAGAZINES. One year post free.

Lreceivers, condensers, valves, crystals, insulators and other components. Alignment and repair of all amateur equipment. Receivers and amplifiers built to amateur equipment. Receivers and amplifiers built to specification. Prompt service.—PCA Radio, The Arches, Cambridge Grove, W.6. (Tel. : RIV. 3279.)

WANTED.—AR88's, SX28's, HRO's, antenna BC729.—PCA Radio, Cambridge Grove, London, W.6. (Tel. : RIV. 3279.)

WIRELESS TELEGRAPHY. Attendance and postal courses.—Dept. F, Wireless School, Manor

WIRLLESS IELLEURAPHY. Attendance and postal courses.—Dept. F. Wireless School, Manor Gardens, Holloway, N.7. (ARC. 3694.)

EDDYSTONE 750 from stock. also 640 recond. as new, £25. Eddystone, Raymart, Hamrad, components.—Park Electric Co., 3 New Park Road, S.W.2. (TUL. 4663.)

TRANSFORMERS are our business. Lowest prices, highest quality. Write for complete price lists. Rewinds a speciality.—W.D.T., 77 Gt, Western Street,

Manchester, 16.

VALVES wanted for cash.—Types VU39, 6K8, 6L6, 723A/B, 829B, 832, 616, 6AK5, IR5, IS5, IT4.—Details to Box 786.

WANTED.—AR77E Instruction Book.—P.C.A. Radio, Cambridge Grove, The Arches, London, W.6. (RIV. 3279.)

WANTED.—JR70A Junction Book.—P.C.A.

WANTED.—JB70A Junction Boxes. P.C.A. Radio, Cambridge Grove, The Arches, London, W.6.

PURLIC OPINIONS!

Read these extracts from letters requesting a copy of the Candler "Book of Facts."

"Kindly send me details of your Scientific Code Course for I know enough of your system and its merits not to Beginners. require any testimonials.

"I am just a beginner of Morse and I would like to improve. I have heard glowing reports of your system and am very interested."

"I have heard such lavish praise from members of the R.S.G.B. and personal friends regarding your methods of teaching Morse that I write for your 'Book of Facts.'"

The following extracts are from letters sent us by Candler

"I have successfully passed the P.M.G. amateur's licence test and have been allotted my callsign. I took it with ease, after completing lesson 3." REF. 3301 V.H.T.

"Have passed out on the final Morse exam. here with a plain language speed of 30 w.p.m. and code/letter groups mixed at 28 w.p.m. Sending at 30 w.p.m. REF. 3601. E.L.

"I passed the code test to obtain my Amateur licence with flying colours. The Telegraph Inspector wanted to know where I had learnt to do Morse with such precision and co-ordination. I could do nothing but give all the honours to the Candler System. REF. 2566. P.J.L.

"I would like to take this opportunity of thanking you, not only for the Course, which I consider to be unbelievable 'value for money,' but also for your kindness and personal attention."

REF, 3120. N.H.

There are Candler Morse Code Courses for Beginners and Operators. Write for the Candler "Book of Facts." Free on request.

THE CANDLER SYSTEM CO.

(Room 55SW)-121 Kingsway, London, W.C.2

Candler System Co., Denver, Colorado, U.S.A.

************************ IS YOUR HOBBY RADIO?

.. Silverstone's Cater for That

Perhaps your other hobbies or your work come under the headings of :

PHOTOGRAPHY, DRAWING-OFFICE. ELECTRICAL ENGINEERING, ETC?

Then you will find Silverstone's cater for them all. In fact, we claim to have the largest range of Government Surplus Goods in the country.

You will realise this if you send 2½d. stamp for our beautifully produced, illustrated Catalogue, full of Government Surplus Bargains, all carrying the famous Silverstone guarantee of absolute satisfaction or money unconditionally refunded.

UNIVERSITIES, MUNICIPAL AUTHORITIES, **DEPARTMENTS** AND GOVERNMENT EMINENT INDUSTRIAL FIRMS ALL OVER THE WORLD HAVE BOUGHT, AND CONTINUE TO BUY FROM SILVERSTONE'S.

WE SHOULD WELCOME THE OPPORTU-NITY OF BEING OF SERVICE TO YOU.

H. SILVERSTONE

OXFORD ROAD, MANCHESTER Tel: CENtral 2001

RADIO HARDWARE-I/- Packets

3-pt. Tag strips; mounting boards; fuse holders; spindle couplings; eye bolts; 2, 4 or 6 BA bolts; shakeproof nuts; 2, 4, or 6 BA studding; grommets; solder tags; pin tags; spade tags; tinned copper wire 16, 18, 20 or 22 s.w.g.; sleeving 1, 11 or 2 mm; resin cored solder; 14/36 single flex (6 colours); single or twin screened flex; Ac/E socket panels; voltage panels*; indicator lamps*; jack plugs*; jack sockets; flex connectors; flexible couplers; grid caps, octal or standard; insulated tape; insulated staples; 4" co-ax. wiring cleats; kalon screws; condenser clips; pilot lamp holders; croc clips; etc., etc.

ALL PACKED in Generous I/- Packets. (* These items 1/- each)

12 packets, 10/6 inc. post. 25 packets, £1 post free.

Any type, or assorted, as you wish!

See our lists, free on request. for many other items.

SATISFACTION **GUARANTEED** AR CACH REFUNDED INSTANTLY



RADIO G200 Announces

RF25 UNITS for London T.V. New, boxed, 15/*, post 1/4.

RF27 UNITS. 25/*, post 1/4.

ENAMELLED COPPER WIRE. 16-20 SWG, 1/4: 22-24 SWG, 1/9; 26-28 SWG, 2/-; 36-32 SWG, 2/2; 34-36 SWG, 2/6; 38-40 SWG, 3/- por † lb. Reels.

VALVES. Sylvania EF50, VR91, 6/9; 6V6, 717A, 68N7gt
574, 807, 232, high Voltage Rectifier, 6/6. VR92, VR78, TV, diodes, 2/6. 6AM6 (8D3), high slope button base pentode, 10/6.

MORGANITE VOLUME CONTROLS WITH SWITCH. 2 meg., 1 meg., † meg., † meg., 100k, limited quantity only at 4/6 each DRY BATTERIES, 90v + 180v, HT, 21v GB, 14v LT, ex 58 set, 5/6 plus 1/4 post. 150v HT, 3v LT, ex 38 set, Layer built. 5/6 post 1/4.

TRADE AND OVERSEAS ENQUIRIES INVITED

ARTHUR HOILE STAUNION STREET,

Phone: 3155

G4GZ's BARGAINS

ANTENNA RELAYS!! DPDT Struthers Dunn in small black crackle case. 6 amp on struthers Dunn in small black crackle case. 6 amp contacts. 12v 1·24 amp operating current. These are a gift at only 5/9 each. CERAMIC 807 V/HI drs. 6 for 4/9, 8/6 doz. SCR522 Mod. xfmrs. (used). 4/3 each. MIDGET 100Pf. variables, 1" spindle, ceramic ins. 3 for 4/6 1/4.

MIDGET 100Pf. variables, 1" spindle, ceramic ins. 3 for 4/6, 16/- doz. 10K. 10W. W/W Pots. 1" spindle, 3/- each. 10' lengths \(\frac{1}{2}\) (20xx, plug ea. end, 4 for 5/-. SPECIAL VALVE OFFER! 807's, maker's cartons, 4 for 21/-. 615M's, maker's cartons, 3 for 13/-, 46/- doz. 174, 185, 154, 1 of ea. for 15/6. 866A, 803, 804, 805, 12/6. 813, 25/6. 6AKS, 1622, 9/-. 2A3, 8/6. 354, 35Z5GT, 25L6GT, 25Z6GT, VU39, 6L7M, 7/6. 5U4G, VR150/30, 6SQ7M, 6AGS, 6SG7M, 6FG, 6N7M, 7/-. 174, 1R5, 1S4, 5Z4M, 6X5GT, 6F7, 6/6. ALL GOODS DESPATCHED BY RETURN, POST PAID J. T. ANGLIN. G4GZ.

J. T. ANGLIN, G4GZ, 106 Cleethorpe Road, Grimsby, Lincs.

SMALL ADVERTISEMENTS

TRADE—continued

CRYSTAL microphone inserts (Cosmocord Mic-6).
Guaranteed Brand New. 15/6. Post Free.—
Radio-Aid Ltd., 29 Market Street Watford. (Phone,

READERS' ADVERTISEMENTS

3d. per word, min. charge 5/-, payable with order. Box numbers 1/6 extra.

REQUIRE TVO5-12 VHF Triode and EL53 pentode. Have excellent Canadian components for exchange, REQUIRE IVOS-12 VHF ITIODE and EL.35 pentode. Have excellent Canadian components for exchange, or will purchase.—C. L. Skelding, VE2ABZ, c/o Rodney Hotel, Devere Gardens, London, W.8.

WHAT offers Taylor T55 boxed? Also (2) T55's slightly used, guaranteed, 17/6 each, not excovernment. (2) boxed 304TL's, 22/6 each. (2) 100TH's, boxed, offers? (2) boxed 832's, 12/6 each. (2) 100TH's, boxed, offers? (2) boxed 832's, 12/6 each. (2) Rodrester 22/6. D104 mike, £2. (2) Advance Micalex INSD aerial relays DPDT, 10/-. (1) Price Bros. Aerial relay 2 kW RF, 10/- boxed, listed in this country at 35/-. New AR88LF booklet, 6/-. HRO booklet, 6/-. Sky Champion booklet, 4/-. SX17 booklet, 4/-. (2) Service Booklets on RME69 and DB20, 7/6 pair. Electronic TV Sound Rx, with limiter 35/-. 900-0-900 at 300 mA Trans, 30/- and carriage.—G3HZ, 14 Styal Road, Gatley, Cheshire.

AR88D speaker, instruction book. Spotless condition, £50. 1131 Tx, 150-watt. complete, 813 final, 28 mc, offers? All letters answered.—King, 36 Lyndhurst Gardens, Pinner, Middlesex.

SALE.—BC221 frequency meter, £12. BC375E

SALE.—BC221 frequency meter, £12. BC375E transmitter, £5. Dinghy transmitter, £3.—Wilkinson, 2 West End, Guisborough, Yorks.

BC610E, new condition, modified 10 metres, two mikes, tuning units, PA coils, cables, manual. Best offer over £100.—Box No. 782.

OMMANDER Double Superhet, sacrificed for £45.

OMMANDER Double Supernet, sacrinical for £43.
Brand new, need cash.—McElroy Senior Bug, 45/-.
—G8VH, Fairlawn, West Horsley, Surrey.

FOR sale.—Webb's MX50 Tx complete. 50 watts
CW/Phone, 3-5, 7, 14, 28 mc. First-class condition,
£30 or offer? Delivered 40 miles free. D103 microphone, 25/-. Universal Avominor, £2/10/-. Giving up

phone, 25/-. Universal Avominor, £2/10/-. Giving up ham licence.—P. Davie, Falkeners, Liphook, Hants, MCR1 Receiver, all coils 20-3000 metres, power pack 97-250 volts AC/DC £5/10/-. Carriage paid.—Box No. 783.

SALE or exchange.—R1116, R1082 (all coils) T11/54, with AC power pack, 1-valve oscillator (ideal VFO), Auto-record changer, de-luxe Vibratool kit, Viceroy Dry Shaver, all perfect. Offers?—G3FGY, 73 Stanley Avenue, Ripley, Derbyshire.

BC348 R speaker, 230 AC, as new, £14/10/-. No reasonable offer refused,—GI3EDE. 4 Neills Hill Park, Belfast.

IGNAL Generator, Cossor 5 50 mc, Internal 230v SIGNAL Generator, Cossol 5 or 100 ohms. Used once, p. P.P., charts. Impedance 70 or 100 ohms. Used once, internal power supply. 230v, internal power supply. 230v, £12. Eddystone 358X, internal power supply, 230v, 100 kc-30 mc. £15. BC221 Frequency Meter, Charts, £13. Suitable P/P for 221, new in case, £1/2/6. Q-Fiver, £2.—Box 784.

FOR sale.—HRO, nine coils, speaker, power pack, super model, £45. 3-element beam, 10 metres, and motor, £3. Various oddments, cheap.—Phone Ruislip 3513

BC348, power pack, phones, speaker and 100 kc, 2 mc, 7010, 7050, 7150, 50 valves, including four 807's, 2 in. CRT and many more components,

\$20/10/-, or best offer for the lot.—M. Faulkner 7 Cedars Way, Newport Pagnell, Bucks.

RECEIVERS for sale.—Hammarlund Super-Pro. Ex. condition, power pack two pairs Brown's phones and odd speaker.—Offers to: Else, Heorot, Laleham Reach, Chertsey, Surrey.

SMALL ADVERTISEMENTS READERS'-continued

OLLINS TCS12 transmitter covering 1.7 to 7 mc, Phone/CW, VFO, etc. Complete with power pack, £12. 15-watt commercial speech amplifier, £6. Premier Radio television receiver (Birmingham), completely built-in console cabinet, mirror lens, etc. Cost £25

built-in console cabinet, mirror lens, etc. Cost £25 exclusive of building, owner removed to non-television area, accept £20. Further particulars on request.— Newton, 17 Beresford Terrace, Plymouth.

FOR Sale.—American, brand new, "Monkey" electronic CW keyer, with combined loudspeaker and monitor, spare valves, manual. Speeds 15-45 w.p.m., 115-240 volts AC/DC. Offers around £15, or exchange complete B2.—D. Wilde, G3EBA, 21 Great Croft, Cromer Street, King's Cross, London, W.C.1

W.C.1.

HALLICRAFTER SX24. 540 kc-45 mc, condition Hexcellent. Recently re-aligned, fitted stabiliser, complete with speaker £30. Seen evenings. G4QF, 50 Addington Road, West Wickham, Kent.

BC348 internal P/P (6/3v fils.). Neon stabilised. Seneter. Best offer secures.—G2ART, 113 Waterloo Road, Southport, Lancashire.

Road, Southport, Lancashire.

1131 Tx complete, less valves, exchange for good communications Rx. Two Bendix TA12 Tx for sale. Offers?—Frazer, G3BTG, 12 Fore Street, Bampton, Devon.

Street, Bampton, Devon.

FOR Sale.—85-watt CW Transmitter, includes two 500v power packs—£30 or offer?—Details from Gregory, 8 Vernon Road, London, N.8.

ARMY 19 Tx/Rx 15-8, 240 mc, 15 valves. Phone/
ACW, less power pack, good operating order, £4.

Box 785.

S.640 late model, manual, two minor adjust-order. Carefully kept. Nearest £15. Letters answered.—Moses, 65 Railton Avenue, Crewe,

144^{MC} 144MC Converter, three 6J6's, £5. P.58
TH 420 mc receiver, plus lighthouse RF
stage, BFO, £8. VHF gear, send wants.—G2IQ,
44 Taptonhill Road, Sheffield, 10.

G3ESG has for sale Q-Max B50 Transmitter, Q-Max B5/10 receiver, part completed TV from Ex-Govt, surplus, all parts and tube. Want Marconi CNY1 Transceiver complete for AC, Wavemeter W191A or Class D, with cash adjustment. Bought, sold, exchanged separately, if desired.—Moss,

BC453. 6-volt valves, £2/5/-. 6-volt vibrator pair.—G3EJR, 54 M.Q., Berryfields, Melksham, Wilts.

BC312M, with separate mains power pack and speaker, £19/10/-. Canadian R103 staff car receiver with case of spares, £17/10/-. Both items in new condition and little used.—Box 787. SELLING 30 ft. steel tower, BC348, BC221 Radiovision 5-10 metre converter.—Apply G3COI 59 Darlington Street, Wolverhampton. (Phone 35332).

DENCO DCR19—Hardly used, 5 months' maker's guarantee still to run, £35.—G2AMV, 26 Coombe Road, Irby, Heswall, Cheshire.

SNIPS.—BC-1147-A (see July Magazine advert), £20. Smith's electric wall clock, £3. Pencil bit iron, 10/-, and other gear. S.A.E.—Broadbent, 385 High Street North, London, E.12.

ANADIAN 103 Mk. 1 Receiver; BFO, AF-RF gain, all spares, new condition, £14. Two 58 Mk. 1 Γx/Rx sets, all spares, £19 pair.—Box 791.

SELL BC596 50-watt Tx/VFO. with BC456 modulator, 3-4 mc, £4. Modified T1154, £2/10/. W1191, £3. Valves, components, cheap.—Cain, c/o 28 Gordon Street Amble, Northumberland.

BC348 for sale. New condition, £14, or camera or signal generator. -Box 790.

WANTED.—Top Band Xtals—for sale R107. Offers?—Box No. 789.

BRAND NEW EX-GOVT. VALVES!

The following valves are brand new and in their original cartons: 6H6GT/G, 2/-; 9006, 3/-; 2C26, 6C5, 6I5GT/G, 6N7GT/G, 2X2, 4/9; 6AC7, 5/-; 6I5, 6SK7, 5/3; 6K7, 6K7GT, 5/9; 6B8, 6/-; 6F6G, 5Z4, 5U4G, 807, 6/3; 6Q7GT, 6/6; 6I6, 12/6. 6F6G, 5Z4, 5U4G, 807, 6/3; 6Q7GT, 6/6; 6J6, 12/6. The following are brand new but in plain cartons or unboxed:—2X2, 2C26, 2C26A, 4/3; 6SK7, 4/9; 6B8, 5/-; 6F6G, 5Z4, 5U4G, 5R4GY, 6SL7GT, VR105, 5/9; 6J7, 6K8, 6V6GT,* 6Q7GT,* 6/j; 6Y6G, 6/3; 6C4, 6SN7GT, 6/6; 6L6G, 7/9; 6AK5, 9/-. *Denotes manufacturers' surplus. Orders over 15/- post free. C.O.D. charges extra. Indicator unit ID-11/APS4 and amplifier unit AM-5A/APS4 containing 3 6J6, 2 6V6GT, 6SL7GT and 3FP7 C.R.T. in original sealed cartons and packing cases. 44/-, plus 5/- carriage.

J. E. FORD,

278 Portland Street, Southport

ADCOLA (Regd. Trade Mark) SOLDERING INSTRUMENTS



Reg. Design No. 860302

Patented in England and abroad

Supplied for all volt ranges from 6/7v-230/250v. Meets every requirement for radio assembly, maintenance, telecommunications, etc. High Temperature, Quick Heating, Low Consumption, Light Weight

3/16" Dia. Bit Standard Model 1/4" Dia, Bit Standard Model 3/16" Dia. Detachable Bit Type

Sole Manufacturers: ADCOLA PRODUCTS LTD. Alliance House, Caxton St., S.W.I. MACaulay 4272

DELIVERY FROM STOCK

No Waiting—By Return Post

NEW RADIOCRAFT "DX-2" RX

Superb new kit, price only 78/6. A.C. operated 2v, using EF50's and latest miniatu. a Eddystone Coils.

NEW "GLOBE-KING" 0-V-0 RX

Acclaimed one of the finest single valve receivers yet! Ideal for beginner or miniature enthusiast. A precision kit, complete with valve, coils, etc., for only 49/6. 2½d. stamp brings illustrated

JOHNSONS (RADIO) MACCLESFIELD

BRASS, COPPER, DURAL, **ALUMINIUM, BRONZE**

ROD, BAR, SHEET, TUBE, STRIP, WIRE

3,000 Standard Stock Sizes NO QUANTITY TOO SMALL

List on Application

H. ROLLET & CO. LTD.

London, Liverpool. Kirkby Estate 6 Chesham Place, S.W.1. Simonswood 3271 **SLOane** 3463

ROCK RADIO (G3LN)

VALVES. 832, 13/6; 2A3, 7/6; 807, 6/-; 5U4, 6/9; EF50, EF54, RL18, 4/6; EL32, EF36, 3/9; 5Z4, 5/9; 6X5, 5/3; 615, 3/3; EA50, 2/9. All new, ex-gov. PYE 45mcs STRIP with 6 EF50, EA50, £2/11/6; less valves, 26/6. New and silver plated.

valves, 26/6. New and silver plated.

1154 Tx 3 band, new in crate, £5/10/-. One only.

FEEDER. 300 ohm, HD; 70 ohm, 50wt, 5d. yd.;

70 ohm co-ax, \$\frac{3}{2}\$ dia., best quality, 7d. yd. carr. extra.

COPPER WIRE. Enam. \$\frac{1}{2}\$ 10.14-16, \$1/4\$; 21-22,

1/7; 23-24, \$1/10; 25-26, \$2/-\$; 27-28, \$2/1\$; 29-30, \$2/2\$;

31-32, \$2/3\$; 33-34, \$2/6\$; 35-36, \$2/8\$; 37-38, \$3/-\$; 2 ozs.

40, \$1/1\$; 42, \$2/3\$; 44, \$3/6\$; Dsc. \$\frac{1}{2}\$1b, \$16, \$1/6\$; \$18, \$1/10\$;

20, \$2/3\$; \$22, \$2/6\$; 24, \$2/6\$; 36, \$2/7\$; 28, \$3/4\$; 2 ozs.

30, \$1/10\$; 32, \$2/2\$; 34, \$2/6\$; 36, \$2/7\$; 38, \$3/-\$; 40, \$3/6\$.

42, \$4/-\$; special, \$18 Dsc, \$5/6\$; 21 Dsc, \$7/-\$lb.; post 3d. \$1/8\$; Enquire for Lewmex and Litz wire. ib. Enquire for Lewmex and Litz wire.
We stock Eddystone, Denco, components.

1801 Pershore Road, Birmingham, 30. KIN 2797.

H.A.C.

Short-Wave Equipment

Noted for over 15 years for . . . Short Wave Receivers and Kits of quality

One Valve Kit, Model "C" Price 20/-Two "E" , 43/-Two ,,

These kits are complete with all components, accessories and full instructions.

Before ordering send stamped addressed envelope for descriptive Catalogue.

"H.A.C." SHORT-WAVE PRODUCTS (Dept. VIC.) 66 New Bond St., London, W.1

---EASIBINDERS-

for THE "SHORT WAVE MAGAZINE" Bind your issues in the Easibinder. By a simple

operation the journals are inserted with a steel wire, and at once become a neatly bound volume for the Bookshelf.

The Easibinder is bound in green cloth, and gold-blocked with title and year on the spine. It will hold 12 issues. (One volume.)

PRICE 11/3 (Post Free)

A Binder can be sent on approval if requested.

ordering please state the years to be blocked.

EASIBIND LTD

PILOT HOUSE, MALLOW STREET, LONDON, E.C.I

Transmitters, 230v 50 cycles. 250 watts, phone or CW. Cove Rack type, Covers hambands. Less exciter. £25. Chokes, 20 Hy 80Ma, Standard, 6/-. 10 Hy 60Ma Shrouded, 2/6. 10 Hy 30Ma, Midget, 2/-.

Post 6d. each ext PRE-AMPLIFIERS. 10 Metres, London or Sutton television with EF54, dust core wide band tuning, co-ax input and output sockets, size $3\frac{1}{4}$ " $\times 4^{\prime\prime} \times 4\frac{1}{4}$ ". (Any number can be linked together.) 14/- ea., plus 1/- post. Please state gether.) frequency.

Money Back Guarantee.

FIELD'S

435-437 Stratford Road, Birmingham, II and 68 Hurst Street, Birmingham 5, Mid. 3619

SMALL ADVERTISEMENTS

READERS'-continued.

144MC G2IQ 6J6 PP convertor, stabilised, Eddystone cabinet, £5/10/-. 420 mc Lecher Lines, G3EJL convertor, plated with xtal, £1.—0 Southfield Park, N. Harrow.

TELEVISION.—Flectronic Engineering vision

TELEVISION.—Electronic Engineering, 13/15/-. Synchronous separator and time bases, complete with valves, less line transformer, £7/10/-. Power chassis, less EHT transformer and condenser, £6. Control panel,

etc. All as specified, or £16 the lot.—9 Southfield Park, N. Harrow.

BC221 son AC/DC/Bty Portable 6-valve superhet. All excellent condition. Offers?—3 Wordsworth August Developed the condition.

superhet. All excellent condition. Offers?—3 Wordsworth Avenue, Droylsden, Manchester.

RF26 supply working on sound. D104 crystal mike on stand. Avo Signal Generator, less batts. Offers? Wanted Communication Receiver and modulator.—2 Cliff Road Gardens, Leeds, 6.

150 fessionally built at a cost of £250, in enclosed standard rack. Black crackle finish. Independent

standard rack. Black crackle finish. Independent power supplies 1600v, 1000v and two 500 volt. Interlock switching fully fused: Clapp oscillator VFO and Doublers to TZ40 push-pull final. 200 watt TZ40 modulator. Suitable all bands. Mounted on castors.

modulator. Suitable all bands. Mounted on castors. Each chassis an independent unit. Would grace any living room, only external wires AC mains and mike leads. Ready for use with coils for 10 and 20 metres and Dynamic mike, £75. Terms to genuine buyer if these are required.—Box No. 792.

SUPER-PRO, 1250 kc to 40 mc. Table model with cabinet, power pack and instruction book. The Rx for the DX man. £65. (Details supplied.) HRO Senior with power pack, less coils, as new, £17. Transformers: 1200-0-1200v 200 mA, husky job, 35/-Collins 500v, CT, 130 mA, 15/-. Woden 7.5v 5A, 15/-, 7.5v, 3A, 12/6. Two Labgear A100 100 mmF transmitting condensers, 10/- each. Box No. 793.

POR Sale.—Type 19 Mk. II Tx/Rx, 2-8 mc, requires power pack, £5.—Ford, Tregoney. Overstone Northants.

Northants.

Northants.

1 1 5 5, working, needs tidying up, £4. 18 set, 10/1 1 5 5, working, needs tidying up, £4. 18 set, 10/1 5 5, working, needs tidying up, £4. 18 set, 10/1 5 5, working, needs tidying up, £4. 18 set, 10/1 5 5, working, needs tidying up, £4. 18 set, 10/1 5 6, set, 10/1 7, 14, 28 mc, offers to:
1 6, Edwards, Wymondham Modern Secondary School
1 6, working, 10/1 7, 14, 28 mc, offers to:
1 6, Edwards, Wymondham Modern Secondary School
1 6, working, 10/1 7, 14, 28 mc, offers to:
1 7, 14, 28 mc, offers to:
1 8, working, 10/1 8,

SALE: Double wound transformers, 110-230v, S2kVA, Foster. In shrouded case. Rotary converter 230 DC-230 AC. 200 watt, with starter, E.D.C. filtered. 8 MQ.—Hilltop Mount Hill, Carmarthen.

FOR Sale.—1155 receiver, 6V6 output stage, excellent performance, £5/10/-.—L. Grout, 68 The Drive, West Worthing, Sussex.

AMMARLUND HQ120-X receiver, 110v, good condition, seven new spare valves. Offers? Condition, seven new spare valves. Possibly consider part exchange cheaper receiver and/or Phone/CW transmitter.—Pratt, Hoyland Vicarage Barnsley, 11.

FOR Sale.—Eddystone 358X receiver, coverage ↑ 1-30 mc, crystal filter, less power pack unit. Price £12, or offer? Carriage paid.—34 Pound Avenue Stevenage, Herts.

Hallicrafter SX28A, with panoramic adaptor, in cabinet, hardly used, 230 or 110v, A.C., complete instruction books.—Offers near £60.—Box 794.

MARCONI Std. Sig. Gen. TF 144G, £30. Mullard GM3152 'scope, £30. Hickock valve voltohmeter £8. BFO £8. Weston Circuit Analyser, £10. All VG condition with handbooks. Quantity valves, transformers, components, worth £25. Near offers conformers, components, worth £25. Near offers consequently of £90. Per secheange good Leica. sidered, but prefer sell lot £80-or exchange good Leica camera !-Box 795.

LAWRENCES

A guarantee of satisfaction with everything we sell

NEW VALVES. At 2/9, 6H6, 7193, EA50, LD210, LP220, SP41. At 4/-, 6J5GT, 6SH7, PM2, EB34, VU120. At 5/-, 2X2, 2C26A, 6SL7, 7V7, 12A6, 12C8, 12AH7, 12J5, 12SH7, 12SK7, 12SG7, 12SR7, 28D7, 37, 713A, 865, 956, 9006, ARP12, AR8, P61, SP61, 8D2, V872, VT52. At 6/6, 305GT, 5R4, 5U4G, 384, 5Y3G, 523, 5Z4M, 6C5, 6C8, 615, 6K6, 6K7GT, 607GT, 6SK7, 6Si7, 6SN7, 6B8, 6S07, 6V6GT, 6V6G, 6X5GT, 6Y6G, 807, 957, 9001, 9002, 9003, EBC33, EF36, EF50, EC52, EL35, AU5, NR77, KTZ41, RL37, VS70, VT60A, VU111, VR91, VR137. At 7/6, 1A5, 1R5, 1S4, 1S5, 1T4, 3B26, 6AC7, 6AG5, 6AG7, 6B4, 6C4, 6F6, 6F7, 6J7, 6K7, 6L7, 6N7, 6SA7, 6SF5, 6SG7, 6V6M, 12K8, 9D6, PEN46, 72, 73, 83V, 2050, 2051, VR136, EF39, EF54, CV66, ECH35, PENA4, 1625, VR136, VU39, MU12/14. At 10/-, 6AK5, 6L6, 717A, 6J6, 1616, P27/500, PX25. At 15/-, 832, 866A, 721A, 724A, 1B24, 3FP7. At 17/6, XFG1. At 25/-, 446, 811, 8025. At 27/6, 813, 931A (photo cell), 8013A. At 35/-, 715B, 805, VCR97. At 45/-, 829B, 5CP1. At 50/-, 2J22, 725A (complete with magnets). At 75/-, 723A/B. All guaranteed. Two or more valves post free, otherwise add 6d, postage.

MAINS INTERFERENCE FILTERS, 5C/870. Six screened sections, each containing specially designed dust-cored choke and condenser. $4'' \times 4'' \times 2''$, 7/6.

F.M. DOUBLE SUPERHET RECEIVERS, Type BC923A. Freq. range 26-40 mcs., 16 valves. Built-in stabilised power pack. Built-in crystal calibrator and speaker. Operate on 12v D.C. and ideal for mobile work. Also suitable as an accurate frequency meter. Limited stock, only £9/17/6.

COMMUNICATION RECEIVERS, TYPE BC348. Very limited number of this famous instrument, all modified for use on standard voltages. Bargain prices. Details on request.

NEW COMMAND RECEIVERS BC454 and BC455 (ARC5 Series). Tune 3-6 mcs. and 6-9 mcs, respectively. These powerful six-valve superhets for only 42/6 ea., in maker's cartons. Also suitable conversion components: Medium wave coils BC453-4-5, easily fitted. With full instructions, 10/6. Dynamotors, genuine plug-on type, 28v in, 250v 60mA out, 12/6. A.C. power packs, 230v, specially designed to plug on to rear of set. Eliminates wiring mods. With valve rectifier, complete, 45/-. Also many command set spares.

NEW PHOTO MULTIPLIER CELLS, TYPE 931A. High vacuum type, with high response in visible region. Great sensitivity, low noise level, freedom from distortion, low dark current and small size, ideal for numerous applications. Film scanning, colorimetric measurement, spectography, astronomical measurements, Alpha particle counting, facsimile transmission, etc. Directly equivalent to Type 27MI, listed at £15 ea. Complete with special 11-pin holder and circuit, 27/6.

NEW TRANSFORMERS, R.C.A. Type 9?1142, Primary 0-190-210-230-250v 50-60cs, Secs.: 5-0-5v 5A, 5-0-5v 5A. Potted, 4° cube, terminal panel. In maker's cartons, 13/6. Also R.C.A. power transformers. Primary as above. Secs.: 400-350-0-350-400v 150mA, 6·3v 6A CT, 5v 3A. Screened, fully shrouded. A superb product. New in maker's cartons, 35/-.

AMERICAN I.F.F. SETS, TYPE ABK1/BC966. Contain ten valuable valves, precision dynamotor with multi-ratio gearbox attached. Combined U.H.F. transmit-receive circuit employs countless useful components. In excellent condition, complete with handbook. 23/6, plus 4/- carr.

NEW R.C.A. STANDARD CRYSTALS, 100kcs. The heart of a frequency meter, or can be incorporated into a communication receiver with little modification to furnish a calibration check. With holder, 22/6 ea,

V.H.F. TUNING ASSEMBLY. Consists of one 2-gang, and one 3-gang split-stator condenser, mounted on sub-chassis with 4 B7G button valveholders and 2 meter coils atop. Suitable for pre-amps, convertors, etc. 7/6.

NEW METAL STORAGE CABINETS. Of improved design, fitted with twelve sliding drawers, overall size $10\frac{1}{2}$ " $\times 7\frac{1}{2}$ " $\times 6$ ". Extremely useful for segregation and neat storage of small parts. Only 17/6 ea.

NEW FIFTEEN-INCH JENSEN AUDITORIUM SPEAKERS. Energised type A-15, ortho-dynamic, Exceptional freq. response. Flux density 12,980 gauss. Gap energy 7.5 million ergs. Listed at \$89. A bargain at £7/10/-.

A Dargain at 2/10/-.

MISCELLANEOUS CLEARANCE BARGAINS. New goods unless stated. C.R. tubes for 'scopes, Type SNP1, 45/-. Potentiometers, complete range from 10k to 10 megs, standard shafts, 2/9 ea. or 24/- doz. Hammarlund ceramic stud switches, various types, 7/6. Holders, VCR 97, 2/6 ea, 22/- doz. Whip aerials, 9 ft., 3/-; ditto, auto type, with base insulator, 6/6; antenna tuning units, with relay and meter, 8/6; air blowers, 24v, 4/9; thyratrons, type 2050, gasfilled, octal, 7/6; G.E. chokes, potted 8H 100mA, 7/6; condensers, 03mfd 5kV, can, 2/6, 1mfd 3kV can 3/6, 4mfd 2kV can 3/6, sprague 30 mfd 450v miniature can 3/-, 1,000mfd 25v can 1/9. Control boxes No. 19 set, 2/6; iduto SCR274N, 7/6; ditto IFF BC966/ABK1, 3/6. Dynamotors, Type 33, 6-12-200v, 4/9. Headsets DLR, 5/-. Headsets moving coil, with M.C. mike, 8/6. U.S.A. inertia switches, 5/-. Dummy load lamps for TX, 3/6. Motors, A.C. sync. U.S.A. type KC22, 115v 8-5w, with gearbox, final 2rpm, torque 100 in/ozs, very small, 12/6. Plugs, aerial, 78 set, 1/9. Jones plugs and sockets, various, 1/6 pr. Receivers R1125, 7/6; Receivers BC923A, 27; Command Receivers R26/ARC5 and R27/ARC5, 42/6. IFF sets, Type ABK1, 25/-, Rheostats 1,100 hm 4A, panel mounting, 12/6.

Experienced export shippers. All prices include U.K. carriage. Terms C.W.O. Satisfaction guaranteed or money immediately refunded.

LAWRENCES, 61 BYROM STREET, LIVERPOOL, 3. CENtral 4430

CLYDESDALE

Bargains in Ex-Services Radio and Electronic Equipment



THAT "SHARP CHANNEL" Q5'ER
46129 (equivalent BC453) Command Receiver is quite effective and justifiably popular as a sharp channel I.F. system to follow any conventional communication receiver having an I.F. of 190 to 550 kc/s. The receiver operates with an I.F. of 85 kc/s. Except for rewiring the hearer circuit (24 volt as is) to conform with the supply available, no further major modifications need to be done.

The BC-453 makes an excellent car radio for M.W. reception, and can be readily modified by installing the MW COIL UNIT, price 10-, from us, and correcting the valve heater circuit to conform with supply available, and installing a speaker and H.T. Vibropack.

Clydesdale's 63/-Price only Circuit diagram supplied with each unit.

paid

BRAND NEW HYBRID UNIT MI-7182. Cat. No. H.100, by R.C.A.

A Hybrid unit is electrically similar to an A.C. Bridge, consisting of four arms, three of the arms are composed of 600 ohns fixed resistance and the fourth arm variable. When the bridge is balanced, no signals are transferred from one time to the other.

Frequency range 300-3,000 cycles. Size 11" x 10\frac{1}" x 6\frac{1}{2}", there is a removeable cover which allows access to

the controls. Finished dove grey. Complete with Instruction Book and circuit. Carriage Clydesdale's 45/-

Price only Brand New

R.F. 27 UNITS


These 1st Class converter units cover a frequency of 65 to 80 Mc/s with variable tuning over the entire This converter has an range. This converter has an oscillator tuned to an output of approx. 7 Mc/s which can be fed into practically any receiver which tunes the "40" metre band.

Clydesdale's Price only

35/- Carriage paid

In original wood case QRO POWER UNIT FOR TRANS. AND MODULATOR Ex-Cdn. Army Supply Unit Rectifier for No. 43 Tx.

This Unit is 3 complete power supply, HT, LT and Bias supply with an input of 110v A.C. 50/60 cy. 1.7 KVA. All smoothing is doublechoke, condenser input circuits, HT starters, and stabilizers, power-transformers, 2,100-500-0-500-2,100v-400 m/a, 450-0-450v, 13v ct., 6-3v, 6-3v. Fil. trans. 2-5v ct. twice and 6-3v thermal starter transformer.



Outputs: -2,100v HT. 375 m/a., 500 HT. 400 m/a., 385v regulated, 450v HT. line, 415v neg. bias, 250v neg. bias, 150v neg. bias, 80v neg. bias.

The complete unit is mounted in a metal case with lid 2' 6" × 1' 6" × 1', finished in olive-drab crackle, and fitted with shock absorbing feet. Weight 420 lbs.

Clydesdales Price only

£16

Carriage paid

In Cartons

OSCILLOSCOPE TYPE II 200-250v A.C. operated 24" 200-250v A.C. operated $2\frac{1}{2}$ cathode-ray (VCR139A) oscilloscope with a one-valve "Y" scope with a one-valve "Y" amplifier (VR65) and a 3-valve timer base (2/VR65 VGT 121).

Controls:—Brilliance, focus, amp. gain, Y shift, tone base (fine), X shift, amplitude, synchronisng and time base (course). 12"×8\(\frac{1}{8}\)" ×

Finished grey with leather carrying handles.

Clydesdale's £13 Price only

AVAILABLE NOW

New consignment of the famous R1224 Communications Receiver. Enquire.

EX-U.S.A.A.F. PACKARD-BELL PRE-AMPLIFIER

This unit is a compact 2 valve preamp, for I/C-boosting in aircraft, circuits, 1/6SL7, 1/28D7—useful for conversion into an inter-room phone service.

Requires only 28v LT and HT. Complete with 2 spare valves. In metal case 4" × 5" × 34".

Clydesdale's 21/= each Post Price only

AVAILABLE NOW Illustrated List No. 7. Send 6d. to cover cost. Print Name and Address.

AVAILABLE NOW

Ex-Service Equipment and View-master Television Circuits: Enquire.

Order direct from :-

CO LTD

'Phone: SOUTH 2706/9

2 BRIDGE STREET GLASGOW

VISIT OUR BRANCHES IN SCOTLAND, ENGLAND AND NORTHERN IRELAND

Printed in Great Britain by Lochend Printing Co., Ltd., London, S.W.9, for the Proprietors and Publishers The Short Wave Magazine, Ltd., 53 Victoria Street, London, S.W.1. The Short Wave Magazine is obtainable abroad through the following: Continental Publishers & Distributors, Ltd.; William Dawson & Son, Ltd.; CANADA—Imperial News Co., of Canada; Australia and New Zealand—Gordon & Gotch, Ltd.; America—International News Company, 131 Varick Street, New York. Registered for transmission to Canada and Newfoundland by Magazine Post. August, 1950.