SHORT-WAYE Magazine

EXCLUSIVELY FOR THE RADIO EXPERIMENTER & TRANSMITTING AMATEUR

VOL. VII No. 3 MAY 1949

WEBB'S RADIO



AVO SIGNAL GENERATOR

The new oscillator giving high standard performance at a reasonable price combined with AVO's renowned workmanship and reliability (50 kc/s to 80 mc/s in 6 bands).

Cash Price £25 (or Deposit £5 and 12 monthly payments of £1/16/8).

AVO ELECTRONIC TESTMETER

A valve-operated multi-range measuring device which covers in the one instrument almost every measurement needed in the professional or amateur Radio Laboratory. Cash Price£35 (or Deposit £7 and 12 monthly payments of £2/11/4).

TAYLOR SIGNAL GENERATOR 65C Just released and a very worthy addition to Taylor's famous range of test apparatus.

mento oj 21/0/1/.

TAYLOR VALVE TESTER 47A/P

A comprehensive valve tester, combined with multi-range test meter.

Cash Price£29/10/(or Deposit £5/18/- and 12 monthly payments of £2/3/4).

WEBB'S "MX50" TRANSMITTER

Professionally built 50-watt transmitter

Our aim in life is to give service, so creating good-will and making satisfied customers. We now further our object by offering reasonable Hire Purchase terms on a flexible but dignified basis, under which you deal directly and solely with Webb's Radio and not through a third party Finance Corporation. If you find it inconvenient to lay out a lump sum, Webb's scheme will assist you—the integrity of the best known name in radio ensures your satisfaction.

A few examples are shown below. If there is anything you require in connection with RADIO we invite your enquiries.

for c.w. and telephony. Self-contained mains supply, 200/230/250 volts A.C. with internal bias supply. Covers 7, 14, 28 and 3.5 mc/s amateur bands. Built in $31\frac{1}{2}$ in. standard rack form.

(or Deposit £17/14/- and 18 monthly payments of £4/10/6).

A complete transmitting and receiving station comprising the 'MX50' and Eddystone '640' Communications Receiver. Total Cash Price £116 (or Deposit £23/4/- and 12 monthly payments of £8/10/2).

(or Deposit £23/4/- and 18 monthly payments of £5/18/7).

WAYNE KERR COMPONENT BRIDGE B101

Gives accurate measurement of resistance, capacity and inductance. Direct indication of power factor and "Q".

Cash Price £27/6|(or Deposit £5/9/3 and 12 monthly payments of £2/-/1).

WAYNE KERR INDUCTANCE METER

Primarily for accurate measurement of inductances between 1 microhenry to 100 millihenries in 5 decades. Also capacity 1-25 and 25-1000 pF.

Cash Price \$\$38/5/\$(or Deposit \$7/13/\$- and 12 monthly payments of \$2/16/2).

Webb's Radio * 14,50HO ST., OXFORD ST., LONDON, W.1.





BRITISH MADE

PRICE £35

Fully descriptive pamphlet available on application.

Sole Proprietors and Manufacturers:

The "AVO"
ELECTRONIC TESTMETER

This instrument, which is an up-to-date example of current instrument practice, has been developed to meet the growing demand for an instrument of laboratory sensitivity built in a robust and portable form, for use in conjunction with electronic and other apparatus where it is imperative that the instrument should present a negligible loading factor upon the circuit under test.

The instrument consists basically of a balanced bridge voltmeter. It incorporates many unique features and a wide set of ranges so that in operation it is as simple to use as a normal multi-range testmeter.

The instrument gives 49 ranges of readings as follows:—

D.C. VOLTS: 2.5 mV to 10,000 V. (Input Resistance 111.1 megohms).

D.C. CURRENT: $0.25 \mu A$ to 1 Amp. (150 mV drop on all ranges).

A.C. VOLTS: 0.1 V to 2,500 V R.M.S. up to 1 Mc/s. With external diode probe 0.1 V to 250 V up to 200 Mc/s.

A.C. OUTPUT POWER: 5 mW to 5 W in 6 different load resistances from 5 to 5,000 ohms.

DECIBELS: -10 db to +20 db.

CAPACITANCE: $.0001 \mu F$ to $.0001 \mu F$. RESISTANCE: $.0000 \mu F$.

INSULATION: 0.1 megohm to 1,000 megohms

The thermionic circuit gives delicate galvanometer sensitivity to a robust moving coil movement. It is almost impossible to damage by overload. The instrument is quickly set up for any of the various tests to be undertaken, a single circuit selector switch automatically removing from the circuit any voltages and controls which are not required for the test in question.

The AUTOMATIC COIL WINDER & ELECTRICAL EQUIPMENT CO.LTD. WINDER HOUSE DOUGLAS STREET LONDON S.W.1 Telephone: VICTORIA 3404/5

E.T.M. 3

R1224A. 5 VALVE BATTERY SUPERHET. A superb ex-R.A.F. receiver covering 1-10 mcs in 3 switched bands. Circuit employs RF stage. Has Muirhead precision slow motion dial, aerial trimmer, sensitivity control, reaction control, etc., etc. Operating voltages 120v HT, 9v GB, 2v LT. Complete with valves, and BRAND NEW IN ORIGINAL MAKERS PACKING. ONLY 99/6 (carriage 7/6).

RAND NEW IN ORIGINAL FIARCES FACRING. GIVE 17/6 (callings / jo).

R3084 RECEIVER. An ideal unit for conversion to a vision receiver, and to assist intending constructors we supply with each unit full details showing how this can be done. Contains valves as follows: 2 EF54, I EC52, 7EF50, I VU39A, I HVR2, I EA50, and 30 mcs IF strip. BRAND NEW IN MAKERS PACKING. ONLY 75/-

76F50, I VU39A, I HYRZ, I EA30, and 30 mcs if strip. DRAIND NEW IN FIGURE FOUNDS. Green Sylvariant (carriage 10/-).

INDICATOR UNIT 62A. The cheapest way of buying EF50's and a VCR 97 tube. Besides the tube it contains 12 EF50's, 2 EB34's, 4 SP61's, and 3 EA50's, in addition, of course, to shoals of condensers, resistors, etc. Ideal for a TV constructor. ONLY 89/6 (carriage 10/-, plus 10/- deposit on transit case).

ADMIRALTY TRANSMITTER 7AD PATTERN W4832. First come, first served, with this "snip".

ADMIRALTY TRANSMITTER 7AD PATTERN W4832. First come, first served, with this "snip". Contains valves types 6V6G, VUIII, CV73, transformers, small components, transmitting gear, etc. BRAND NEW. ONLY 19/6 (carriage 5/-).

EX-R.A.F. BATTERY AMPLIFIERS. A very fine little amplifier used by the R.A.F. for intercom. on air-craft. Makes an ideal pre-amplification stage for operating a gramo, pick-up, home intercommunication unit, etc., etc. Complete with valves OP21 and 210LF in wood transit case. Operating voltages, 2v LT, and 120V HT. BRAND NEW. ONLY 25/- (carriage, etc., 2/6).

AMERICAN FREQUENCY METERS BC.221. These are known to be supreme in their class. Coverage is 125 kcs-20,000 kcs with better than '01% accuracy on all ranges, each instrument being individually calibrated. They are battery operated, but there is ample room in the battery compartment for a mains power pack if required. Each instrument is complete with crystal, valves, calibration charts, instruction book, etc. A necessity for amateur transmitters, laboratories, factories, and anyone requiring extreme accuracy. An pack it requires. Each instrument is complete with crystal, valves, cambration charts, instruction book, etc.

A necessity for amateur transmitters, laboratories, factories, and anyone requiring extreme accuracy. An illustrated leaflet will be sent on request. ONLY £15/-/-.

IF YOU ARE INTERESTED IN BUILDING A TV you should send for a copy of the data showing how you can build a complete sound and vision receiver from EX-GOVT. RADAR GEAR. This consists of 26 large

you can build a complete sound and vision receiver from EX-GOVT. RADAR GEAR. This consists of 26 large pages of circuits, instructions, and actual photographs of the units specified, and costs 7/6. The two radar units cost £6/10/-, the data being supplied gratis, but to intending constructors who wish to read through the data first we will credit the cost if the two units are purchased within 14 days. The power supplies are derived from a combined HT and EHT transformer costing £5/10/-, but if this is purchased with the radar units the total cost is £11/10/-, showing a saving or 10/-. Other small components not in the radar units are conveniently listed to enable constructors to see what they have available from their own stocks, but we can supply everything. As a guide, the cost of these additional components is £6/7/4, including speaker and control knobs, therefore bringing the total cost to under £18. When ordering by post please add 12/6 carriage, plus 10/2 deposition packing case. 10/- deposit on packing case. C.W.O. Please.

S.A.E. FOR LISTS The Radio Corner, 138 Gray's Inn Road, London, W.C.I

(Phone: TERminus 7937)

Open until I p.m. Saturdays, we are two mins. from High Holborn, five mins. from King's Cross.



Model B

THE "COMMANDER" DOUBLE SUPERHET COMMUNICATIONS RECEIVER PRICE £48-10-0

Has already established itself as the leading communications receiver available to the amateurs all over the world.

We take pleasure in quoting from a recent unsolicited testimonial from a real old timer, George Connor, G5FY: "Please allow me to congratulate you on the production of a The appearance of the receiver is very pleasing, very fine communications receiver. the position of the controls is well balanced. The large open tuning scale is undoubtedly the finest of its kind in the world of communications receivers. The accuracy of its calibration is of a very high standard.

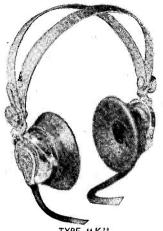
"The Commander's performance equals and in most cases surpasses with considerable ease the performance of other receivers under observation. You are to be highly commended for designing a receiver of this nature."

Complete operating and servicing manual available. Price 5/-.

Send 2½d stamp for illustrated leaflet and hire purchase terms.

RADIOVISION (LEICESTER) LTD., 58/60 RUTLAND ST., LEICESTER Phone 20167

HEADPHONES WHICH UPHOLD BRITISH PRESTIGE



TYPE "K"

Your local dealer can supply Descriptive Literature on request

Phone: WATFORD 7241

The S. G. Brown Type "K" Moving Coil headphones supply that High Fidelity Reproduction demanded for DX work, monitoring and laboratory purposes, etc.

OUTSTANDING CHARACTERISTICS

D.C. RESISTANCE, 47 Ohms. IMPEDANCE, 52 Ohms at 1,000 c.p.s. SENSITIVITY, 1 2×10-12 watts at 1 kc. = 0002 Dyne/cm².

Price £5:5:0 Per Pair

FOR DETAILS OF OTHER S. G. BROWN HEADPHONES (PRICES FROM 30/- TO 77/6) WRITE FOR ILLUSTRATED BROCHURE "S.W."

S.G.Brown, Lt

SHAKESPEARE STREET, WATFORD, HERTS.

Lyons Radio SHEPHERDS BUSH, LONDON, W.12

3 GOLDHAWK ROAD,

Telephone: Shepherds Bush 1729

Modulation Indicators (ex-R.A.F.)

These instruments are designed to measure percentage modulation depth over a frequency range of 2.4 to 6.25 mcs. They are fitted with a $2\frac{1}{2}$ -in. 0-500 micro-ammeter specially calibrated. Operao-portinicro-aimmeter specially calibrated. Operation is from a 2v battery (approx. 0·2a). A standard type of 2v triode is used and can be supplied if required (5/-). Condition as new but outside of cases marked. Overall size, $10\frac{1}{2}" \times 6\frac{1}{2}" \times 7"$ deep. Accessories for coupling included. Price 57/6 (carriage 2/6).

Receiver Type R1355

Very useful unit for television construction containing 7.7 mcs IF strip. Includes 10 valves (8 VR65's, 1 5U4, 1 VU120). Price (new condition) 45/-, or used, 30/- (carriage 5/-).

Steel Deed Chests or Safes

For the safe keeping of documents and valuables, size $17\frac{1}{8}$ × $12\frac{1}{8}$. Fitted with strong lock (two keys supplied) and folding handles on sides. Price 30/- (carriage 3/6).

Frequentite Ceramic Coil Formers

5'' long \times $2\frac{1}{2}''$ dia. 8 grooved ribs for winding 26 turns of up to 12 SWG. 14 holes provided for taps, etc. Suitable for transmitter coils for 3 mcs and above. Price 2/9 each or 3 for 8/- (postage 9d.)

Receiver Type R1132A

Still available, see last month's Short Wave Magazine for full particulars.

Power Unit Type 4A

These units were designed for use with the R1132A and 1481 to enable these receivers to be operated entirely from a 6v accumulator. Utilising a rotary converter, the output is 220v at 60 ma and is fully smoothed and filtered. Made for bench or rack mounting. In good condition and perfect working order. Price 45/- (carriage 11/- with 5/- refundable on transit case).

Crystal Monitor Type 4

High-grade instrument for providing modulated RF over 100 to 130 mcs from the 18th harmonic of a crystal. (Crystals are not provided except for one we supply free.) This instrument was designed for checking the R1132A. Operates on AC mains (200-250V). As brand new-and in proper working order. Price £5/10/- (carriage 6/-).

M.C.R.I Power Units

A neat little power unit especially useful to the experimenter. Size 8"×2½"×3½". Input AC or DC 90 to 250v. Output 90v at 15 ma and 7.5v at 150 ma. In perfect working order. Price 35/-

RADIO CLEARANCE LTD.

27 TOTTENHAM COURT ROAD. W.I MUS 9188

U.H.F. RECEIVERS R.1481

To clear space in our warehouse prior to rebuilding, we are offering the remainder of our stock of these well-known receivers at clearance price. Freq. range, 65-86 Mc/s, 6° S.M. Dial, 10 6·3v Valves, 2 VR65s, 4 VR53, 1 VR66, 1 VR54, 1 VR57, 1 VR67. I.F. Freq. 12 Mc/s. B.F.O. These receivers are 19" rack mounting, brand new in transit cases, with circuit diagram. £4/19/6, carriage paid.

RECEIVERS R.U. 19

6-valve straight receiver with 3 R.F. stages, using plug-in coil packs, H.R.O. type. Valves: 3 78's, 2 77's, I 1642. Black crackle case, 15" x 8" x 8". Provision for remote or local control. Dial cal. 0-100. Supplied new, complete with valves and 6 coil packs covering: 0, 187-305; P. 281-455; Q, 524-844; E, 1285-2155; G, 2960-4620; H, 3865-6265; M, 5075-7780; K, 8750-1395 kc/s. £4/10/-, carriage paid.

PERSONAL RECEIVERS B.C.728C
7-valve receiver with 1-4v valves, R.F. VT173, mixer VT171, osc, VT173, 1.F. VT173, det. and audio VT172, output VT174, bias rect. VT174; covers 2-6 Mc/s, with 4 push buttons adjustable 2-2-6, 2-6-3-5, 3-5-4-5, 4-5-6-0 Mc/s respectively. Operates from 2v acc by 2v vib., with 12v vib. for charging 2v acc. Carried slung on shoulder. Supplied brand new with valves, telescopic aerial, 2v acc., 2 vib., mounting accessories and instruction book. Built-in loudspeaker. £9/9/--

MASTER OSCILLATORS

V.F.O. by Wilcox Gay. Type M.I. 19467A. Uses 807 electron-coupled osc., very stable, well screened. Employs 2 circuits: (a) Using cath. grid, screen, tuning 1-5 Mc/s in 6 bands. (b) Plate circuit as multiplier; tuning 2-10 Mc/s in 3 bands. Incorporates grid choke, grid leak, grid current meter (0-10mA) for intermediate amplifier. Supplied brand new in original cartons, with installation accessories and instruction hold. and instruction book. £5, carriage 5/-.

CRYSTAL MULTIPLIERS

Wilcox Gay, Type M.I. 19468. This is a xtal osc. using 807. Freq. range 2-7 Mc/s. Also incorporates 0-10mA grid current meter, etc. Supplied brand new in original cartons, with accessories, book, etc., 40/, carriage paid.

MAINS TRANSFORMERS

Primary, 0-110-200/250v 50 c/s. Secondaries, 230-0-230v, 100mA, 5v 2A, 6·3v 2A, C.T. 15/6. Primary 200/250v 50 c/s. Secondaries, 275-0-275v, 120mA, 4v 2A, 4v 3A, 13/6. Primary, 200/250v 50 c/s. Secondaries, 460v 200mA, 210v 15mA, 6·3v 5A. 18/-. Primary, 200/250v 50 c/s. Secondary, 110v, Rating, 60w. Enclosed. 19/6.

SMOOTHING CHOKES

| 15H, 200mA 150 Ω, | size 6½ | ′×4 ₂ ″: | ×3½″., | | 7/6 | 6H, 200mA, 100 Ω | | *** | 0/- |
|--------------------|---------|---------------------|--------|--------|-----------|------------------|-----|-----|-----|
| 20H, 300mA, 150 Ω, | Weigh | t [3]b | size | 7" × 5 | × 5" 20/- | 5H, 200mA, 90 Ω | | | 7/6 |
| 20H, 40mA, 220 Ω, | | | | | 3/11 | 5H, 120mA, 140 Ω | ••• | ••• | 5/- |
| | | | | | | | | | |

ELECTROLYTICS

8mF 170v, 1/3; 8mF 350v, 2/-; 8mF 450v, 2/3; 16mF 350v, 2/6; 16mF 50v, 3/-; 8+8 450v, 4/-; 16+16 500v, 4/6; 8+32 450v, 4/6; 16+32 450v, 4/6; 16+24+8mF 450v, 5/-; 100mF 3v, 3d.; 100mF 6v, 6d.; 25mF 25v, 1/3; 25mF 50v, 1/3; 50mF 50v, 1/3; 16-24 350v can, 2/-; 8+24mF 350v can, 2/6; 16+8 350v can, 3/-; 16+24 350v card, 3/-; 60+100 mF 350v can, 3/-;

LOUDSPEAKERS, P.M.

5", less trans., 10/11; 5", with trans., 12/11; 6½", less trans., 13/11; 10", with trans., 21/-. All brand new,

5., less trans, 10/11; 5., with trains, 12/11; 62, less trains, 13/11; 10, with trains, 12/12. An orange less, boxed, with ali, speech coils. Post extra. METERS, MOVING COIL

Metal cased, 2" circular, 0-500 micro/amp., 7/6; 0-15/600v (requires ext. res.), 6/6. 0-20 or 0-40 amp. (with shunts), 5/-. Bakelite cased, 2" square, 0-500 micro/amp., 9/6; 0-1mA, 7/6; 0-5mA, 6/-; 0-50mA, 7/-; 0-150mA, 6/-; 0-30mA, 0/-; 0-50m micro/amp., 16/6; 0-30mA, 7/-; 0-50m micro/amp., 16/6; 0-30mA, 7/-; 0-50mA, 8/6; 0-100mA, 9/6; 0-200mA, 9/6; 0-1mA, desk type, 15/-; 0-15v, 7/-; 100-0-100v, centre zero, 1 mA F.S.D, 7/-.

MODULATORS B.C.456B

3 Valves, 1-1625, 1-1235, 1 VR 150/30. Brand new, 13/6.

R.F. UNITS

Type 24, with valves, used, good condition ...
Type 25, with valves, used, good condition 8/6 plus 1/6 post ... 10/6 plus 1/6 post 8/6 plus 1/6 post

CONTROL UNITS

With 2 2" square moving coil meters, flush mounting, 0-5mA and 0-40v, toggle SW, 5- and 7-pin sockets. 8/6. Post 1/-.

F.M. RECEIVERS, B.C.603

10-valve receivers covering 20-28 Mc/s. Tuneable or 10 channels available by push buttons. I.F. 2-65 Mc/s. Bandwidth 80 kc/s. Power output, 2 watts to built-in 5" speaker. Provision for phones. Line up: R.F. 6AC7, Mod. 6AC7, osc. 615, 2 IF's 12SG7, limiter 6AC7, det. 6H6, A.F. and B.F.O. 6SL7, A.V.C. S6L7, output 6V6. Brand new. £6/19/6.

U.H.F. MUSHROOM VALVES, Type 717A, new, 12/6.

CERAMIC SWITCHES 2P 3W | Bank ... 2P 6W 4 Bank ... 3P 3W 1 Bank 3P 3W 2 Bank ... 2/-4/6 2/6 3/-42.00 740 ...

VIBRATOR PACKS Input, 12v. Output, 250v 65mA, with 12v vibrator and OZ4 rectifier. Mounted on chassis 5½"×3½"×1½",

with 8 ft. screened cable, on output. Brand New, boxed, 17/6. Vibrator Packs, 6y Input 250v 60mA Output, with Sync. vib., and 10+10mF Elect. Size $8'' \times 2\frac{1}{2}'' \times 4\frac{1}{2}''$. On/Off Switch, 14/6. S.M. DIALS, as used on R.F.26, etc., less Curser, 4/11.

INSTRUMENT CO.

244 HARROW ROAD, LONDON, W.2.

INEXPENSIVE TELEVISION

R1355 in good condition, com-plete with RF25. Needs only minor modifications to give the perfect vision receiver. 42/6 plus 5/- carriage

TYPE 6 INDICATOR containing VCR97, Pot/Meters, and a host of useful components including valves, etc. £3/19/6 Plus 15/- carriage, 7/6 refunded £3/19/6 on return of packing case.
EHT TRANSFORMER giving

2,500 volts; two 4v tappings. 47 CONDENSERS. 8 Mfds., 450 volt working. Post free; 1/9 each EHT RECTIFIER H.V.U.I.

Post free, 8/-.
"INEXPENSIVE TELEVISION" BOOKLET at 1/8. Post free.

Shows how to make your Tele-vision from Ex-Govt. Units listed above.

ADJUSTABLE THERMO-STATIC SWITCHES. Suitable Operates for mains voltages. for mains voltages. Operates between 30 to 90° Fahr. Post free. each 8/6

Ex-R.A.F. AMPLIFIER 1134 Ideal for use with a microphone, or can be used as an amplifier without modification. Complete with wooden transit case. Post free 6/9

MAINS TRANS. Stand-up type. Primary 200-250 volts. Secondary 350-0-350 100 milliamps, 5 volts, 4 amps, 6.3 volts, 3 amps. Post paid


12 ASSORTED RELAYS for experimental purposes. 12/9

INFRA-RED TUBE 14/6 24" FLUSH MOVING IRON AMMETER 0-25 Post free

Write for full list of bargains to Dept. "M"

INSTRUMENT CO., 244 Harrow Road, London, W.2

Telephone: CUN 0508



SUPERHET

Receiving Unit of the well-known TR1196 which covers 4-3 to 6-7 mc/s. Among the many useful components are:—1 pr. standard IF transformers (460 kc/s), iron dust cores, 2, 1 MFD, 500v working condensers; 4, 1 metal tubular condensers, 1. MIC transformer; condensers, 1 MIC transformer; 1 phone output transformer, 2 pot l phone output transformer, 2 pot meters, 10 fixed condensers of standard values; more than 2 doz. resistors from 200 ohms to 1 megohm; 6 International octal valve holders; 2 tag boards; 1 Yaxley switch; 4 pre-set 0001 condensers and tuning coll. In fact a 6-valve superhet mounted on steel chassis, size 8! "% 6" × 2!". Lees valves, post free, 10!-. With welve, 2008, June 208 pte. With valves, 29/6, plus 2/6 pkg. and ins.

Can be easily modified for All Wave Broadcast Receiver by addition of coil pack. Circuits and modification details, 2/3.

LAWRENCE'S RADIO BARGAINS

90/-. New Everett Moving Iron Meters, 7". 0-250v,

19/4.

Genemotors Type 33. Ideal for Car Radio. Input 12v-6v. Output 200v. Fully suppressed, 11/4. New Bendix Receivers BC433G, commercially modified for 230v AC operation, push-pull 6L6 output. Wonderful fidelity. Complete with front to the interpretation of the complete with front co panel, which incorporates tuning dial, illuminated tuning meter and all controls. Ready to fit into

cabinet, £14.
Special IF Transformers, 560 kcs, for your 78 or 76 Receiver conversion. Dust cored, 3/6.
Filter Units Type 5. Incorporate Mains Noise Filter and quantity valuable parts. A genuine

Filter and quantity valuable pares. A genuine bargain at only 10/-.
Field Telephone Sets Type F. Feature Magneto and Bell ringing circuit, buzzer call, 60/-.
New Control Panels for RUI9 Receivers, 7/6.
Ditto, 78 sets, 7/6. Ditto, BC966, 3/6. Ditto, SCR274N, 8/6.

New Star Identification Instruments. American. In leather case, with instructions, 3/-.
Receivers Type R1125. Two valves. Freq.
30 mcs. Ceramic insulation. With circuits, 8/-.

Receivers R4/ARR2. Freq. approx. 148 mcs. PNew American Box Kites M357A.

Miniature valves: 3 6AK5, 7 9001, 1 12A6. Employed for elevating antenna, 15/6

Similar in size BC453. 65/-. Control cables, 7/6.

Above sets ideal for mobile operation.

Bendix Compass Receivers MN26. Valves:

1 6L7, 2 6N7, 1 6B8, 2 6J5, 5 6K7, 1 6F6. Freq.:

1 50-695 kcs, 3-4-7 mcs. Complete with circuits, 90%.

Midate 976 valve Exponential Properties of the propert Employed for elevating antenna, 15/6.

Aerial Tuning Units, Type 126. Rotatable inductance. RF Ammeter. Tune 2-5-13 mcs, 7/-.

New Headphones DLR No. I. With jackplug and long lead. In maker's cartons, 5/-.


New Interphone Amplifiers, Type Midget 9D6 valve. Exceptional value at 15/-.
New Automatic Enlarger Timing Units,
Type 35. With full instructions, in case, 24/-.
New Bomb Release Switch Panels. 16 toggle New Bomb Release Switch Fanels. 10 toggle switches. Terminal strip. Rotary switch, 6/-. Transmitter Receivers RDF No. I. Valves: 15Z4, 2 P61, 5 SP61, 1 EC52, 1 EB34, 1 E13Z3, 3 EA50. Freq. approx. 145 mcs. Tuning dial, 37/6. New Marconi VHF Dipole Assemblies, Type New Marconi VHF Dipole Assemblies, Type 171. Freq. approx. 420 mcs. Chrome fittings. Moulded streamlined element support. With Feeder and 10 ft. oak mast. Maker's cartons, 30/-. New Valves. At 37/6, 715B, 100TH, 211. At 20/-, 703A doorknob, 10, 205D, PTIS. At 10/-, 6AK5. At 7/6, 5Z4 metal, 6AG5, 6F7, 617, 6G6, 6K7, 6SQ7, 6V6, 7C5, 7F7, 7Y4, 9D6, 12K8, VR150, 713A, 717A, 807, 865, EF36, EF54, Pen46, HVR2. At 6/6, 2X2, 3Q5, 6B8, 615, 6K7G, 6Q7GT, 6S17, 1625, EF50, MU14, VR105, 5U4, RL7/ECS2. At 5/-, 6AC7, 6SA7, 6SL7, 6SN7, 7V7, 12A6, 12S17, 12SK7, 12SR7, SP61, V960, 956, 9001. At 4/6, 6SH7, 8D2, 12C8, 1215. At 2/9, 6H6, 7193, EA50, D1, SP41. CR Tubes, with mumetal screens and holders at 30/-, 2AP1, 3EP1. All guaranteed. Two or more valves post free, otherwise add 6d.

Two or more valves post free, otherwise add 6d.

Terms C.W.O. Prices include carriage. No lists.

LAWRENCE'S, 61 Byrom Street, Liverpool, 3. CENtral 4430

RADIO EXCHANGE Co. for Buyann!

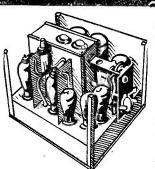


AMPLIFIER UNIT 165

A small chassis measuring 4½" × 8" × 7½", with 5 (6·3v) valves. Consists of two audio amplifiers—1, EF36 driving EL32's in push-pull 2, EF36 driving EBC33. Three inputs to unit, which easily converts for public address or modulator. Complete with circuit diagram. RADIO EXCHANGE PRICE

T.R.9 RECEIVERS

A 6 valve battery set covering 6 mc/s to 9 mc/s. Easily converts for other frequencies. Will operate a loudspeaker. SACRIFICED AT 19/6.



RADIO EXCHANGE BARGAIN PARCEL


Contains; I American IFF Transmitter/Receiver, with 13 6-3v valves, 9v dynamotor (and our mains motor conversion data); converts for 144 mc/s, or strips for a huge number of parts. 2, two metal rectifiers. 3, six plugs and sockets. 4, pair U.S.A.A.F. headphones. 5, dozen assorted wander plugs. 6, two moving coil meters (slightly chipped cases). ALL FOR 30/-.

RECEIVER UNIT 184

Chassis measures 16" × 8" × 8½", with 4 EF50's, 7 SP61's, 2 EA50's, 1 VUIII, 3 neon stabilisers, and a klystron, Electrolytics, condensers, resistors, etc., and a 45 mc/s strip! BRAND NEW IN MAKERS' CARTONS for 36/-.

FRACTIONAL H.P. MOTORS

Small mains driven motors measuring $4\frac{t''}{2} \times 3\frac{t''}{2}$, with spindle and toothed cog. A fast turning machine that can be used for many purposes. OUR PRICE, 15/-



SCR 291A

Fully described last month is a 13 valve communications receiver, covering 30 mc/s to 1-5 mc/s. With 2 R.F.'s, separate oscillator, 2 l.F.'s, amplified AVC, and built-in speaker, it has a performance comparable to that of the AR88! It is housed in a grey crackle finish, rack type cabinet, together with a large additional power supply, and a field telephone. In SEALED MAKERS' TRANSIT CASE. OUR PRICE, £39/10/plus £2 carriage. Your existing Rx taken in part exchange.

DISPLAY UNIT 198

6" × 12" × 17", with a 3" CRT (VCR138A), 4 SP61's, 1 VR54 and 3 EA50's; hundreds of resistors, condensers, etc. Ideal for building an oscilloscope. BRAND NEW, IN MAKERS' CARTONS, 35/-

MOVING COIL METERS

| 0/3.5A thermocouples | 3/6 |
|---------------------------|-----|
| 0/100mA D.C. (scaled 300) | 3/6 |
| 0/300v D.C. (new) | 5/- |

HEADPHONES

| Balanced armature | ••• | 2/6 2/6 |
|-------------------|-----|------------|
| Diaphragm type | | 2/6 |

CARBON MIKES

with long leads ... 3/6 MOVING COIL MIKES 2/6

12/24v A.C/D.C. MOTORS

Small high speed motors, with detachable fans and housings. BRAND NEW, TO CLEAR 10/-

Goods sold as used unless otherwise stated. carriage.

RADIO EXCHANGE CO.

RF 25 UNITS

No need to describe these 40/50 mc/s units, sufficient to remind you that they are ideal for London Television. In MAKERS' CARTONS. 18/6.

SHROUDED KEYS

A super job, with solid movement and heavy contacts. To CLEAR, 1/6 each.

BC221

The finest frequency meter ever made; better than 01% accuracy! Covers 125 kc/s to 20 mc/s, but can be calibrated for higher frequencies. Every set is tested prior to despatch against W.W.V. (Washington) standard transmission. With valves, book, and crystal. ONLY £9/9/Stabilised mains power pack for fitting internally available for £2 extra.



Please include sufficient for

9 CAULDWELL STREET, BEDFORD. Phone: 5568

G6YA

WESTERN GATEWAY HEADQUARTERS FOR RADIO AND TELEVISION EQUIPMENT

G2BAR

ARTHUR H. RADFORD, A.M.I.E.E., A.M.Brit.I.R.E.

Will continue to advertise his Best Bargains to you with a New Business name. See below. Your help and business in making this expansion possible has been very much appreciated.

GENUINE R.C.A. EQUIPMENT
RCA PLATE TRANSFORMER. Input 190/250v
50cps. Sec.: 2,000-1,500-0-1,500-2,000v at 800 m/a.
Weight 97 lbs. net. Size 9" × 9" × 7\frac{1}{2}". 6\frac{1}{2}(6\frac{1}{2})(0 - \frac{1}{2})
R.C.A. MODULATION TRANSFORMER.
Primary 10-400 ohms, suitable 805, TZ40, 813 in class
Sec 4300 ohms, suitable 805, TZ40, 813 in class
Sec 4300 ohms, suitable 805, TZ40, 813 in class 8. Sec. 4,300 ohms, suit any P.A. up to IkW. Weight 671 lbs. net. Size 9"×9"×7". £4'15/- each.

SPECIAL OFFER. Plate transformer and modulation

transformer as above in one case available at £10 the

two transformers CONDENSERS, OIL IMPREGNATED

Capacity Working Voltage Size Price 4+4 mfd. 3,000 9" x7" x5" 25'-4 mfd. 2,000 5" x5" x2½" 15'-4 mfd. 1,500 5" x5" x2½" 12/6 BC610 EXCITER TUNING UNITS. Brand-New, TU 61, 1-5-2-0 Mc/s, 8/6 ea. TU 62, 1-0-1-5 Mcs., 6/6 ea., plus 1/3 postage. TANK COILS. BC 610 Top Band, 5-pin on ceramic strip, swinging link, made by Barker & Williamson, 7/6 ea., 1/- postage. Sockets for above coils, 2/6 set of five. Working Voltage 3,000 2,000 1,500

CHANGE OVER RELAYS. 6-pole 2-way, as used in the 1154 transmitter, operates on 6/9v, will switch complete transmitter and receiver station, including aerials. 7/6 ea. 2-pole 2-way c/o relay. Made by Leach, U.S.A., large positive contacts, 24v D.C. coil. Size $2\frac{3}{4} \times 1\frac{1}{2}$.

10/- each, including post.

TELEVISION LEAD-IN CABLE.

TELEVISION LEAD-IN CABLE. 80 Ohms twin co-ax cable. Any length cut. New. 9d. per yard, postage 1/- per 10 yds.

5-PIN PLUG AND SOCKETS. Centre locating key, excellent insulation, with plated connecting pins. 2/- pair, 20/- per dozen pair.

5-WAY RUBBER INSULATED CABLE. Cotton

covered for use with the above connectors. 9d. per

yard.
IO-PIN PLUG AND SOCKETS. With centre locating key and 6 ft. of connecting cable. Plug fitted with sockets. Brand new.

A.C. METER. 0-1 m/a with 4" open scale, beautiful instrument, 25/- ea., 1/6 postage, 1/6 TANSMITTER RECEIVER. Operates phone and M.C.W. from 4:3-6-7 Mc/s. Easily modified for other frequencies. 45/= each. Transit case, 2/6. Type 12, push-button controller with trans. rec. switch, 5/= ea. Crystals 5100, 5980, 6180, 6720 kc. 4/6 each. Carriage, add 5/= goods, 7/6 passenger train in England and Wales. 45/- each.

RADIO INTERFERENCE MAINS SUPPRES-SORS. Neat aluminium case, two wires in and out. 7/6 each, postage 9d.
EIMAC & JENNINGS. High voltage vacuum condensers. 50 pf. and 100 pf. 7/6 each.

We guarantee satisfaction with all our equipment.

Write to us for all your requirements.

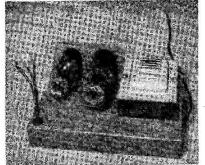
28 Bedminster Parade, Bristol, 3 CABOT RADIO CO., LTD. Phone: 64314 Open Saturdays: 9-5.30 p.m



ENGINEERS ELECTRONIC **FAVERSHAM** KENT 76 PRESTON STREET

2004 Faversham Telephone:

We apologise to the many customers who are awaiting our illustrated list of U.H.F. bonents. A further supply is expected within a few days and will be despatched immediately.



Instructions and template included

PRICE **£3** . 18 . 6 Inc. packing and postage within Great Britain

Now Ready—New Production STABILISED POWER PACK


for BC221 frequency meter or similar application. Input 0-110-200/250v 50 c/s. Output 150v 5-40 ma. Regulation 5/30 ma 2v-5/40 ma 4v. Type P22/A fits the battery compartment of the BC221 and is manufactured by us using new high grade components on stove enamelled aluminium chassis.

Size $8'' \times 6\frac{3}{8}'' \times 4''$.

THE FAMOUS TU5R TUNING UNIT

American Made precision temperature compensated coils and condensers. This can be turned into a v.i.o. which is really stable. The A.R.R.L. gave details of the alterations and we will supply a copy of the details with every unit. Alternatively the TUBs can easily become a transmitter and this Magazine has given details of at least three other units.

Price for this month only is 19/6 plus 3/6 carriage.



STATION RIISS

A DUAL PURPOSE RECEIVER

This is the way we might well describe the R1155 Communication receiver, for with this you can relax and listen to the B.B.C or you can search out the weakest station on your favourite band. Frequency range 75 ke/s to 18 mc/s, 10 valves. Black canchie case. Ex.R.A.F. Not new so we have graded them into three classes according to external condition. Class A at £12/10-being as new, class B at £10/10-kightly soiled, and class C at £8/10/b being rather well used. Even the class C ones, however, are in thoroughly good working order for all classes have been checked, adjusted and serviced in our workshops. You can't go wrong by buying one of these for it will give you years of useful service. We shall be glad to dispatch a receiver to you if you can't collect, but please and 15/e extra to cover carriage charges, and collect, but please add 15/ extra to cover carriage charges, and wooden transit case. If you wish you may return the case, when 7/6 will be refunded.

To save you having to make any fiddling alteration to your R1155 we have developed a unit which is a combined mains power pack, loudspacker 6V6 output stage and set switching unit. This is enclosed in a very fine cabinet and stands on top of the set as illustrated. It is fitted with two leads, one plugs into the mains, the other plugs into the receiver. Your R1155 is then mains of the receiver of this unit is £7 carriage paid.

PRESS.—A few "N" model R1156 receivers have just The price is £15 (plus carriage). STOP PRESS.

H.P. terms if desired

CONSTRUCTORS' COLUMN

Here is a list of high-grade goods which are available at very keen PLEASE NOTE.—That unless otherwise stated all goods are new and unused, and of recent manufacture and not Government Surplus.

ELECTROLYTIC CONDENSERS. (Only new stock from best manufacturers.)

| 2 mfd. 450 v. | 1/2 | 8 mid. 350 v. | 1/6 |
|-----------------------------|-------|--------------------|--------|
| 4 mfd. 450 v. | 1/3 | 16 mfd. 350 v. | 1/11 |
| 8 mfd. 450 v. 🦽 | 1/11 | 32 mfd, 350 v. | 1/11 |
| 16 mfd. 450 v. | 2/8 | 25 x 25 mfd. 200 v | 3/11 |
| 8×8 mfd. 450 v. | 3/4 | 8 mfd. 150 v. | 1/3 |
| 8×16 mfd. 450 v. | 3/4 | 25 mfd. 25 v. | . 1/- |
| 16 × 16 mfd. 450 v. | 3/9 | 25 mfd. 50 v. | 1/6 |
| 16×8×24 mfd. 450 | v 4/9 | 50 mfd, 12 v. | 10d. |
| | | 10 mfd. 25 v. | . 10d. |

PHILLIPS wet electrolytics, standard type, can size 3in. high1 lin. dia., complete with locking screw for single hole fixing with
bottom plate, 32 mtd. 320 v., 3/6; 14 mtd. 450 v., 2/9.

MIDGET TUNING CONDENSERS. 2 gang .00035, fitted with
trimmers, and complete with perspex dust cover. These condensers made by "PLEWING PLANTING CONDENSERS. 0005 each section—fitted
trimmers—ceramic insulation. These are complete in a very
useful chassis, and are fitted with a drive. Government Surplus
equipment but new and perfect. Price 2/9, plus 1/3 postage.
Case of six units, 17/6, carriage paid.
2-GANG .0005 CONDENSER. Standard size—ocramic insulation.
Price 4/9, plus 94. post.

Case of six units, 17/6, carriage paid.

2-6ANG,0005 CONDENSER. Standard size—oeramic insulation. Price 4/8, plus 8d Book.

Price 120 ma., 6/10 ma., 4/6; 80 ma., 3/9.

EHT. CONDENSERS (Surplus). 1 mrd. 5,000 v., 3/9; .02 mrd. 8,000 v., 18, per mid. 5,000 v.

want one of these instruments—why now may have a price of 85°, post paid;

TELESCOPIC DURAL RODS—when extended these measure 91t, but they can be out quite easily, and as they are §in. dia. (at the thick end) they make ideal television aerials. Price 7/8

TELEVISION AERIAL. Indoor type—designed for erecting in loft or could be fixed behind the door in a bedroom, attic, etc. Price complete with fixings and instructions, 157—WHITE PLASTIC MASK. Of correct design for of bit, tube. Will make your finished televisor look much more professional. TELEVISION AERIAL.

Price 7/6 each.

MAGNIFIER. Best quality, guaranteed not to discolour. ce 39/8

MAINS TRANSFORMERS. Usual 6.3 and 5 v. heaters 300-0-300 h.t. 60 m.a., 13/9; 80 m.a., 16/6; 150 m.a., 27/6; 200 m.s

VALVES BARGAIN PRICES

| 0 Z 4 | 13/3 | 6B4 | 9/6 | 6L7 | 9/6 | 128Q7 | 8/6 |
|----------------|------|--------------|------|-------|------|-----------------|------|
| 1R5 | 10/6 | 6B7 | 10/2 | 6N7 | 10/- | 12SR7 | 6/6 |
| IS4 | 9/- | 6 B 8 | 6/ | 6Q7 | 6/6 | 14F6 | 9/6 |
| · IS5 | 5/- | 6C6 | 9/6 | 6SH7 | 6/- | 25L6GT | 7/6 |
| IT4 | 6/ | 6D6 | 6/6 | 68K7 | 6/6 | 25Y5 | 10/- |
| 2A7 | 10/2 | 6F5 · | 6/6 | 6SL7 | 13/3 | 25Z6GT | 7/6 |
| 5T4 | 6/- | 6G6G | 6/6 | 68N7 | 6/- | 80 | 10/- |
| 5 U 4 | 7/6 | 6 H 6 | 3/6 | 6V6 | 7/6 | 83 | 8/- |
| 5V4 | 13/6 | 6J6 | 12/6 | 6X5 | 6/6 | 89 | 8/~ |
| $5\mathbf{Z}3$ | 13/6 | 6J7 | 7/6 | 707 | 7/6 | 807 | 7/6 |
| 5Z4 | 7/6 | 6K7G | 7/6 | 12A6 | 6/- | 84/6 Z 4 | 8/- |
| 6A3 | 10/6 | 6K7GT | 9/6 | 12K7 | 8/6 | 866A | 15/- |
| 6A07 | 6/- | 6K7 MET | 7/6 | 12K8 | 8/6 | 1299A | 9/4 |
| 6AG5 | 6/- | 6K2 MET | 7/6 | 128H7 | 7/- | 9001 | 8/- |
| 6AG7 | 6/- | 6L6G | 10/- | 128K7 | 8/- | 9002 | 8/- |

D. SALES

3 Electron House, Windmill Hill, Ruislip Manor, Middx.



Introduce AN IMPROVED PATTERN TYPE P5 CRYSTAL UNIT

The type P5 Quartz Crystal Unit is now fitted with a low temperature co-efficient crystal, having a co-efficient of two cycles per Mc. per degree Coempeture change.

It is available in an extended range of frequencies, and each crystal is acid etched finished

it is available in an extended range of frequencies, and each crystal is acid excised inside and artificially aged for permanence of performance and calibration.

When used in the Colpitts oscillator-multiplier circuit, with a 6AG7 valve at an anode voltage of 300v, sufficient output is available on the fundamental frequency, and 2nd, 3rd and 4th harmonics to drive any of the usual tetrode valves as a further frequency multiplier or power amplifier. Details of this circuit, and an official certificate of calibrations of the statement of the sta bration are included with each crystal.

The P5 unit is available in the following ranges:-



PRICES

* Ground to your own specified frequency.

our own or your dealer's stock.

Telephone: MALDEN 0334.

† Ground to a frequency from

7,000 to 7,425 kc/s, for use on the fundamental frequency (7,000-7,150 kc/s) and with multiplier stages in the 14, 21 and 28 Mc/s bands. 8,000 to 8,111 kc/s, for use with multiplier stages (×18) in the 144 Mc/s 8,987 to 9,093 kc/s, for use with a tripler stage in the 27 Mc/s model control band 12,000 to 12,166 kc/s, for use with a quadupler stage in the 144 Mc/s band. 14,000 to 15,000 Kc/s, for use on the fundamental frequency (14,000-14,400), and with a doubler stage in the 28 Mc/s band.

*12 and 14 Mc/s ranges, £1/15/-. All other ranges, £1/17/6.

i,750 to 2,000 kc/s, for use on the fundamental frequency (1,800-2,000 kc/s) and with frequency multipliers in the 3·5, 7, 14, 21 and 28 Mc/s bands. 3,500 to 3,800 kc/s, for use on the fundamental frequency (3,500-3,800 kc/s) and with frequency multipliers in the 7, 14, 21 and 28 Mc/s bands. 6,000 to 6,083 kc/s, for use with multipliers stages (×24) in the 144 Mc/s

6,740 to 6,820 kc/s, for use with multipliers in the 27 Mc/s model control

THE QUARTZ CRYSTAL CO., LTD. QUARTZCO, NEW MALDEN, 63-71 KINGSTON ROAD, NEW MALDEN, SURREY

SAMSONS SURPLUS STORES

BRAND NEW SWITCHBOARDS. Comprising $2\frac{1}{2}''$ 0-300v AC. Three distribution sockets, 2 15a porcelain fuses. Mains input plug. 22/6, plus postage.

CROMPTON PARKINSON F.G. 41" 0-60 AC AMMETER.

Brand new. 25/-, postage 1/3.

F.G. MASTER VOLTMETER. 0-20v AC. Brand new. 17/6, postage 9d.

R.C.A. 6y VIBRATOR POWER PACKS.

Output 275v 80 mA. Complete with vibrator, OZ4 rectifiers, 11-ft. long cable with power switch fuses and instructions. 32/6, plus postage.

SPECIAL OFFER! VARLEY LT TRANS-FORMERS

Brand new. Prim. 0-250v. Sec. 8v. 12v 3·3a, 6v ½a. 17/6, plus postage.

UNI-SELECTOR LINE SWITCHES. 6-way, 35/-; 7-way, 37/6; 8-way 42/6.

A.M. TANNOY LOUD HAILERS. 74" dia. in wooden case with carrying handle. As new, 22/6, carriage 3/-. CO-AXIAL CABLE.

30-ft. length of cable, 80 ohm. A Pye male connector each end. Brand new. 8/6, postage 6d.

BRAND NEW RECEIVERS TYPE 184.

Containing 14 valves and 45 mcs IF strip suitable for use as television receiver. 45/-, plus postage.

MINE DETECTOR UNIT.

Wonderful component value comprising 3 IT4 vyongeriui component value comprising 3 IT4 valves and bases, 9 condensers, volume control, resistors, etc. Brand new, 19/6, post 8d. IT4 valves sold separately, 6/6 each.


R.C.A. MASTER OSCILLATORS.
Frequency range 0-10 mcs. Output sufficient to
drive any PA. Uses 807 valve in extremely stable
circuit. Very accurate dial calibrations with
unique dial mechanism. Meeting of doubler or buffer stages, grid current included. Housed in solid cast case with shock absorber mountings. Supplied brand new with accessories, including valve and operating manual. All in carton as from makers. Our price, £5/10/-, carriage 5/-. No C.O.D.

169/17! EDGWARE ROAD, LONDON, W.2 Tel: PAD 7851

125 TOTTENHAM CT. RD., LONDON, W.I

All orders and enquiries to our Edgware Road branch, please.

BC221's



JUST A FEW WITH MARKED CASES AT £10.10.0

SENT ON APPROVAL AGAINST CASH, SATISFACTION GUARANTEED

XTALS. Why not try the fixed osc, type of receiver using the main receiver as a variable 1.F. amp? Xtals, of 8118 kc doubled will operate on the 21 mc band (receiver 4764kc) and with the Xtal. frequency trabled for 28 mc band (receiver 3646 kc); 8118-46 kcs and 8146-15 at 7/6, post free. Also 5 to 7 mcs for regrinding, 3/6. For 144 mc 6000-6083 and 8000-8110, 12/6. R.C.A., 100 kcs, 25/-, also a few at 15/-

T.V.I. Do you have trouble? Why not use the very latest methods which cure this? See Dec. 'QST' and put some W.E.50 pf vacuum capacitors rated at 5 kVA in the rig. Suppress those unwanted harmonics and make friends with your neighbours again! Only 7/6 each. We have had hundreds of delighted customers. XTAL MULTIPLIERS. By the famous Wilcox-Gay Co. with 2 807's and beautiful 0-10 mil. grid meter, ideal for converting to a Clapp oscillator. Brand new and crated, 42/6. Please send for lists . . . we have thousands of new items at bargain prices, viz. — VALVES. Special, 832's, new and boxed, 22/6. METERS. Special, 6 in. A.C. Master Voltmeter by Metro-Vicks, with knife edge pointer and antiparallex mirror, 0-20v. New. 27/6. All types new and

boxed. CHOKES. 9H 220 ohms, 4/6; 2OH 80 mil, 350 ohms, 5/6.

CONDENSERS. All types, large and small, all new-BLEEDERS and RESISTORS. All types and sizes. new.

MIKES. No. 13 m.c., with switch. New and boxed, 7/6, LET US HAVE YOUR ENQUIRIES. WE WILL GUARANTEE COMPLETE SATISFACTION IN EVERY WAY or your MONEY RETURNED at ONCE! We do NOT deal with JUNK or second-hand stuff.

SPECIAL!! 100 micro-amp movements for field strength meters (oil thermometers), only 7/6.

IT, S WIE MA


THE "DX PANDA" BEAM!

EXPAND YOUR DX. When the wind blows this cradle WON'T rock!! You put it up and forget it... BUILT like a BATTLESHIP... to punch holes through QRM with BROADSIDES of RF!

10 m 3 el., as shown, £12/10/-, carriage paid. Also dual 10 and 15, 15 and 20 and a Triple Array, now being tested.

WRITE NOW for

ILLUSTRATED BROCHURE



THIS FB TOWER, 32 ft. high, delivered complete and ready to assemble. £18/10/-, carriage paid. ORDER NOW! Delivery in STRICT rotation.

WE SPECIALISE IN EXPORT ENQUIRIES and arrange freightage to ANY part of the world.

G 6 Q A

82 MOLYNEUX STREET, ROCHDALE, LANCS

PERSONAL SERVICE BY POST

Tel.: 3549

CLYDESDALE Selection Roet Bargains and Electronic Equipment Radio and Er-Service

Brand New (U.S.A. made) Transformers

Thermador Potted Type E536 Modulation Transformer

With ceramic stand of terminals. Pri. 6,700 ohms. C.T. Sec. 4,500, 5,000 and 5,500 ohms, max. op. 470db. freq. 10db. 400-4,000 cs. Test 5,000v, suits TZ40, T35, 813, etc., size $7'' \times 64'' \times 54''$, wgt. 22 lbs.

Clydesdale's 57/6 each Carriage

E533 Filament Transformer

Pri. 0-210-230-250v 50cs. 6-3v C.T., 6A, 5v, C.T. 6A. 2,000v, size 44"×4"×5½", Sec. Test wgt. 8 lbs.

Clydesdale's 27/6 each paid

E534 Filament Transformer

Pri. 0-210 230-250v 50cs. Sec. 2-5v C.T., 10A, 2-5v C.T., 10A. Test 7,500v, ceramic S.O. terminals, size 4½" × 4" × 52", wgt. 8 lbs.

Clydesdale's 21/- each paid

E535 Power Transformer

Pri, 0-2(10-230-250v 50cs. Sec. 1,360v C.T., 225ma. Test 2,500v, size 48" × 44" × 64", wgt. 16 lbs. Carriage Clydesdale's 35/= each

Brand New

E537 Filter Reactor Choke

Thermador potted type (U.S.A. made), 10 henries 225 ma. Res. 84 ohms. Test voltage 2,500v, size $4\frac{1}{4}$ " \times 4" \times $5\frac{1}{2}$ ", wgt. $10\frac{1}{4}$ lbs. Clydesdale's 21/- each Post paid

Brand New

Rack Mtg. VHF R/T Rcvr Units

R1481 frequency, 65-86 mcs. RII32 frequency, 100-124 mcs. Each a 10-valve (plus stabilizer) superhet with precision S.M. tun-ing, "S" meter, etc., etc., ening, "S" meter, etc., etc., enclosed chassis, $19'' \times 10\frac{1}{2}'' \times 11''$, with circuit less power pack. Tested before despatch.

Clydesdale's £4/19/6 (either) Carriage paid

Ex-R.A.F.

Aircraft Units XMTR-RCVR



T.1154 Transmitter

For 'phone C.W. and M.C.W. complete with valves, etc., circuit and available plugs, in metal case available plugs, in metal case $14'' \times 16\frac{1}{2}'' \times 8\frac{1}{2}''$, less power pack.

4-Range Model Clydesdale's £10/10/- each

3-Range Model Clydesdales £7/18/6 each Carriage and packing paid. Full details on request.

R1155 Receiver



A 10-valve communication and D.F. receiver for 18-3 Mc/s, 1,500-600 kc/s, 500-75 kc/s, in 5 W.B., complete with valves, etc., circuit and available plugs, in metal case $16\frac{1}{2}$ \times 9" \times 9", less power pack. "Airtested" before despatch.

Clydesdale's £12/12/- each Carriage and packing paid. Full details on request.

Power Units for T.1154-R.1155

High voltage H.T. unit, output 1,200v 200 ma. Types 32 or 32A. Input 12v, 32 amps. Type 33 or 33A. Input 23v 16 amps. 13 amps, H.T. 225v 110 ma. Types 34 or 34A. Input 9:3v, 23 amps.

Types 35 or 35A. Input 18v, 12 amps. Allat: Clydesdale's 26/11 each paid

38 A.F.V. Xmtre/Rcvr.



Frequency 7.3-9 mcs, with 6 valves, 4/ARP12's (VP23), 2/ATP4's (V248A), metal rectifiers, vibrapack for 12v, in two sections, R.F. 10½'x 4"x 4"x 6". Power and I.F. 1½"x 4"x 6½", with 12-way connecting link (no spares, aerial or instruction, book). instruction book). Unused con-



Clydesdale's 59/6 per set

Circuit of 38 A.F.V. available at 1/6 each.

Ex-R.A.F. R1155

As a 9-valve communications receiver for 200/250v A.C. mains. Receiver Unit with 7 valves, VR99 (X65), 3/VR100 (KTW61), 2/VR101 (DH63), VR103 (Y63ME) switched bands : 18-7.5 mcs. (17-40 metres) 7.5-3 mcs. (40-100 metres) 1,500-600 kcs. (200-500 metres) 500-200 kcs. (600-1,500 metres) 200-75 kcs. (1,500-4,000 metres) S.M. drive, BFO, AVC, MVC, etc., metal case 6½"×9"×9". Power/Output Pack with 2 valves EL35, U50, 8" mains energized speaker, mains trans. output trans. Tone control and ON/OFF switch, metal case 14" x 14" x 7". Complete with circuits and linking cables, plugs, etc.

Clydesdale's £18/10/- Carr.

paid (both units)

All goods advertised or in our list can be ordered from any of our branches in England, Scotland and Northern Ireland, or direct from-All goods carriage or post and packing paid.

SUPPLY CO LTD Send now for new Illustrated List No. 5. Please print Name and Address.

2 BRIDGE STREET GLASGOW G.5

'Phone: SOUTH 2706/9



RECEIVER No. B.C.357. Less valves. Excellent chassis containing host of spares, including extra sensitive relay, valve holders, miniature chokes, condensers, etc., built on miniature chassis. Size 5½" × 5½" × 3½". Circuit diagram inside case, 4/6.

HEADPHONES. S. G. Brown's, 4,000 ohms per pair. Bakelite earpieces with steel headbands. Brand new. Only 5/- per pair. Great Bargain.

A. C. MOTORS. Input standard 230v, 50 cycle, complete with shaft and flex. Approx. 4,000 r.p.m., 1/40th h.p. Size $4\frac{1}{2}'' \times 2\frac{3}{4}''$ diam., 15/-. 1/25th h.p. Size $7\frac{1}{2}'' \times 3\frac{3}{4}''$ diam., 20/-. Suitable for small workshop application, e.g. grinders, models, fans, etc.

ELECTROLYTIC CANS. 32 mfd, 350v D.C. w., 1/9. 16 mfd, 450v D.C. w., 2/6. 16 × 8 mfd, 450v D.C. w., 3/-. 25 mfd, 25v D.C. w., 1/3. All brand new.

MODULATOR UNIT, B.C. 456. This three-valve speech amplifier contains one each 1625, V.R.150/30 and 1215. Also splendid line-up of relays, chokes, transformers, etc.; Converts to excellent amplifier. Brand new. Only 15/6.

MAINS TRANSFORMER.
110v A.C. 50 cycles input. Output
250-0-250v at 200 mA, 5v 3A, 6·3v
4·5A. Brand New. Made by
R.C.A. Use two in series with
voltage doubler circuit and get
2,000v for E.H.T. Price 30/- per
pair. Worth £5.

I2-VOLT VIBRATOR AMP-LIFIER. Output 200v 60 mA. Incorporates full smoothing, volume control, input and output transformers, etc. Output valve 6K6 and OZ4 rectifier with I2v vibrator. Ideal conversion for mobile amplifier or inter-comm. unit, etc.; 100 only left. In good condition, 20/-.

METEOROLOGICAL BAL-LOONS. Expand to 5 ft. diam. when filled. Each in sealed tin. Snip, 4/-.

HEADSET ADAPTOR. From high to low impedance or reverse. Special offer, 3 for 2/6. Brand new.

SIGNAL GENERATOR. Type 1/196/B. High grade U.H.F. Signal Generator for battery operation. 135 v and 1-5 v. Coverage 160/220 M/cs. Well-made chassis enclosed in ebonoid case with circuit diagram. Excellent condition. Few only. 25/-.

AIRCRAFT COMPASS. Headmounting type with reversing mirror on ball and socket joint. Compass is float-in-alcohol type, with luminous scale. The excellent mirror is worth more than we are asking for the entire assembly. In wooden box. Brand new. 10/-.

TUNING UNIT. Type 126. For 26v operation. Coverage 2-4 to 13 M/cs. This apparatus contains, among other spares, the following: I R.F. 3A meter, I rev. counter 9999, silver-plated inductance, etc.; In damaged condition, without cover, but wonderful value, 4/-.

CARBON THROAT MICRO-PHONE with lead and two-pin plug. Three for 4/-. Wonderful value.

FLEXIBLE DRIVES. For use on Command Receivers B.C. 453/4/5, 7/6 each. For use on Radio Compass Receiver B.C.433G, 8/6 each.

CORK MATS. $5\frac{1}{2}''$ diam., $\frac{1}{4}''$ thick. 12 for 4/-. Cork sheets, $24'' \times 36'' \times \frac{1}{4}''$, 6/- each. $24'' \times 36'' \times \frac{1}{16}''$, 3/- each.

WESTON PRODUCTS (Liverpool) LTD.

71 Great George Street · Liverpool • Telephone Royal 5754/5

STUPENDOUS OFFER BROMIDE PHOTOGRAPHIC PAPER.

Glossy, grade I. Soft. Ex-Air Ministry. Size $8\frac{1}{2}'' \times 6\frac{1}{2}''$. Each packet contains 144 sheets. In perfect condition. 1,000 packets only, 11/- per packet. Never again will we be able to offer such value. Rush order to avoid disappointment.

SPECIAL
VALVES
12A6GT 3 for 9/6
6SH7GT 3 for 12/6AC7GT 3 for 12/7193GTG 3 for 18/6
ALL NEW AND
CARTONED

R.F. UNIT. Type 24. This famous unit needs no explanation. Brand new in makers' cartons. Only 250 left, 12/6 each.

TWIN P.V.C. For extension speakers or bell wiring. Brand new ex makers, Stupendous offer. Per 100-yard roll, 9/6!! State colour, Pink or Blue.

L.F. CHOKES. 6H 200 mA 100 ohms. D.C. Parmeko. New, 3/6. Swinging type, 3·6/4·2H 250mA 75 ohms D.C. New. Slightly soiled, 5/6. Worth treble.

DOT THE EYE FASTENER. This famous fastener is in four parts and is used for clipping together stout materials of all kinds. The normal retail price is 6d. each but, owing to a huge purchase, we can offer these at 2/- per dozen. Brand new. Many valuable uses.

TWIN RUBBER CABLE.
Owing to many demands, we have secured a further quantity of this useful twin nine-strand, -012 tinned copper, rubber-covered cable in cab tyre type. List price IId. per yard. Again we offer twelve yards or upwards at 3/6 per dozen yards.

OUTPUT TRANSFORMERS Output 6L6 P.P.Class A. 250-300v Anode C.T. Match 2/3 ohms or 15 ohms Secondary. 12 watts. Brand new, 12/6. VALVES. 1629, 2051, 6AB7, 712A, 6Y6G, 77, 78, 6K8, 8/- each. VR150/30, 6X5, 6G6, 6L5, 6SL7, 6AG5, 6AG7, 6K7, 617, 6N7, 7V7, 3Q5, 713A, OZ4, 71A, 6SQ7, 6Q7, 6SA7, 6/- each. 6K7, 6SS7, 955, 76, 12SG7. 12SH7, 5/- each. VS70, 3/- each.

METERS

| Scale | | | Size | M/Coil |
|------------------|---------|------|--------------------------|--------|
| 5 m/a | (+ K)P | | *24" | 5/- |
| 15 | | · | †3½″ | 10/- |
| 100 | • • • | 945 | $\dagger 2\frac{1}{2}''$ | 6/- |
| 200 | *** | (44) | †3″ | 6/- |
| 300 | | | $\dagger 3\frac{1}{2}''$ | 10/- |
| 2·5KV | with sl | nunt | †3½″ | 20/- |
| •5A R. | F | | *24″ | 3/6 |
| IA R.F | | ç., | *24" | 3/6 |
| 4A R.F | | ••• | *2‡″ | 3/6 |
| 15 vol (Movin | | | *3½″ | 10/- |

STEEL TOOL CHEST. Magnificent, new condition. Size 24" × 15" × 15". Three compartments. Carrying handles fitted at ends and hasp for padlocking. Finished Olive Drab, 25/-. Worth £4 as Deed Chests.

† Round

* Square

ULTRA VIOLET LAMPS. 6" long. 3" diameter. These lamps have Neon starter incorporated and are marvellous value. Work across 230v A.C. mains with choke and condenser in series, 3 for J0/-. All orders in strict rotation.

POWER RESISTORS. 20 watts, 5K, 1K and 950 ohms. 60 watts, 1K, 2K, 1-95K, 2-5K, 3K, 10K, 15K, 18K and 350 ohms, 400 ohms and 900 ohms. 200 watts, 10K. These resistors are precision made vitreous type with solid contact ends, and are brand new. All made by International Resistance Co., Philadelphia.

20 watts, 1/6 each. 60 watts, 2/6 each. 200 watts, 3/6 each.

SPEAKERS. At smash hit prices! Manufacturers' surplus stock, Brand new. 5" Plessy with super magnet and pentode matching transformer. 4 ohms speech coil to 7,000 ohms matching, 12/9. 3½" Goodmans 3:2 ohms speech coil less transformer, 17/6. 8" Truvox Monobolt, 3 ohms speech coil less matching transformer. We are able to offer these superb speakers at the special price of 14/6. Order at once as stocks are limited. 10" Truvox Monobolt, 3 ohms speech coil less matching transformer. Another fine offer at 21/- each. 12" Truvox C.P.N. Limited offer of this excellent line, 3 ohms speech coil without transformer. Rush your order at 42/- each.

ROTHERMEL CRYSTAL MICROPHONES. Torpedo shaped with chromium grille. Complete with plug and socket with screen lead. List price, 18 gns. Brand new and boxed. Note our price, £3/15/-. Astounding Value.

HIGH GRADE BRAIDED COPPER ABERIAL WIRE. 200 ft. length on reels. Very suitable for use with our meteorological balloons or for standard aerial, 2/9 per reel. Worth treble.

WESTON PRODUCTS (Liverpool) LTD.

71 Great George Street · Liverpool • Telephone Royal 1650.

PREMIER RADIO

MORRIS AND CO. (RADIO) LTD.,

All Post Orders To: JUBILEE WORKS, 167 LOWER CLAPTON RD.
LONDON, E.S. (Amherst 4723, 2763, 3111)

NOW OPEN. LARGE NEW PREMISES AT 152 & 153 FLEET STREET (Central 2833)

NOW OPEN. NEW BRANCH AT
207 EDGWARE ROAD, W.2 (Ambassador 4033)
(OPEN UNTIL 6 P.M. SATURDAYS)

MINE DETECTOR PANELS, include three IT4 valves, 12-1 Midget Trans., three ceramic valveholders, 18 condensers and resistors, etc., 20/-. Without valves, 5/-.

WIRE WOUND RESISTORS. 50K 200 watt, 4/-. 20K 200 watt, 4/-. 2K + 12K 150 watt, 4/-. 75K 100 watt, 4/-. 350 0hm 75 watt, 2/-. All vircous enamelled.

TELEVISION MAGNIFYING LENS. Sult any 5", 6", or 7" tube. Increase picture size considerably, 29/6.

UNIT TYPE A3562A. Brand new, contain two ceramic base 807, one 5U4G, one EF50, one EA50. A large quantity of condensers, chokes, resistors, ctc., 30/-.

BATTERY CHARGER KITS. 6v 1a (tapped at 2v), 22/6. 12v 1a, 27/6. These incorporate Metal Rectifies and Transformers. For 200-250v. A.C. mains.

C.R. TUBES, VCR97, 6" diameter, green screen, 4v 1a. Heater, 2,500v max. H.T. Complete with socket, in makers' original cartons, 35/-.

| ALUMINIUM | CHAS | SIS | |
|--|--------|--------|--------|
| Substantially | made | of | bright |
| Aluminium with | h four | sides. | Price |
| $7'' \times 3\frac{1}{2}'' \times 2''$ | | • •. | 4/6 |
| $91" \times 41 \times "2"$ | | • 40 | 5/6 |
| 10"×8" ×2+" | 8.4 | | 7/- |
| 12"×9" ×21" | | • • | 7/9 |
| 14 × 9" × 2+" | • • • | • • | 8/3 |
| 16"×8" ×21" | | g/ • | 8/6 |
| 20"×8" ×21" | | 3 • | 10/6 |
| $22" \times 10" \times 2\frac{1}{2}"$ | | | 13/6 |

CONRAD ELECTRIC GRAMO-PHONE MOTOR, 9" turntable, 200/250v A.C. 57/6. All above motors include purchase tax.

NEW 2-VALVE ALL WAVE KIT. 16 to 2,000 metres. Switched Coli Pack ready wired and tested. 2 Mazda HL23 Valves. Phones, H.T. and L.T. Batterles, Condenser, resistors, diagrams and steel case, all ready to assemble, £3/10/-, including P.T.

THE FAMOUS R1155 RECEIVER Frequency range, 18.5 mcs-75 kcs. in 5 wavebands. 10 Valves including magic eye, completely enclosed in black metal case, 16"×9"×9", £8/8/-. All tested and in perfect order.

R1155 POWER SUPPLY UNIT (incorporating output stage). A robust unit contained in a black enamelled case, 10°×8°×6°, which matches the receiver. There are two models for 100-250v 50 cycles mains. Each supplies an output of 250v at 80 m/a, which is ample for the R1155 with the output stage. With output stage, 70/-, Power pack only, 50/-.

SPEAKERS FOR R1155 Special offer of loudspeakers for R1155 Receivers. A 10" Rola p.m. m/c speaker, mounted in a steel case to match the R1155, 45/-.

P.M. LOUDSPEARERS by famous makers. 5" W.B. or Truevox, 2-3 ohms, 10/-; 5" Celestion, 2-3 ohms, 12/6; 5" Rola, 2-3 ohms, 16/6; 3\frac{1}{2}" Magnavox, 2-3 ohms, 17/6; 6" Rola, 2-3 ohms, 16/6: 8" Rola, 2-3 ohms, 17/-; 10" Rola, 2-3 ohms, 23/6; 12" Rola, G12, 15 ohms, 85/-: Output transformers if required for above 2/11 extra (excent G12).

METERS

Bakelite cased, moving coil, flush mounting, 2° diameter, 500 microamps, 7/6. 5 M/A, 5/-; 50 M/A, 8/6; 150 M/A, 6/-.

H.T. ELIMINATOR AND TRICKLE CHARGER KIT

Consists of a complete kit of parts to construct an H.T. Eliminator with an output of 120v at 20 mA, and provision for trickle charging a 2v accumulator. Two metal rectifiers are employed. With circuit, 35/-.

MOVING COIL EARPIECES

Comprise a 1½ moving coil loudspeaker. Fitted with noise-excluding rubber caps. These make excellent mikes, headphones or loudspeakers. They are excellent for deaf-aids. 2/- each. 18/- doz.

OSCILLOGRAPH POWER UNITS

Input 230v. Consists of kit of parts incorporating mains transformer, metal rectifier, voltage-doubling condensers.

| Type | |
|------------------------------|------|
| 408 Output 800v | |
| 409 Output 1,800v | |
| 25 Output 2,500v at 3 mA and | |
| 4v 2a C.T. For use with 2 | 2 |
| or 4v C.R. Tubes | 49/6 |
| 55 Output 5,500v at 3mA and | 1 |
| 4v 2a C.T. For use with | 2 . |
| on Av. C. P. Tubes | 81/- |

SPECIAL OFFER OF ELECTROLYTIC CONDENSERS

METAL RECTIFIERS
230v 30m/A 2/6
260v 30m/A 3/300v 75m/A 4/-

C.R. TUBES EMI $3\frac{1}{2}$, 4v with socket .. 17/6 VCR 138, $3\frac{1}{2}$, 4v with socket 19/6

MULLARD MW 18-2 Magnetic Tubes, 7" 2v, 5kV max. HT. 79/6

MASKS for VCR97 Tubes 3/6 each.

NEW VALVES

6SN7, 1T4, 6V6, 5Z4, 5V4, 6X5, 6J5, 6F8, 6C5, all 6/6, 717A, 8/6; 931A, 60/-; 6Q7, 6K7, 6K8, 6J7, ILD5 all 7/6; ILN5, 8/6; ILC6, 10/-

We still have a few Radio Gram Cabinets to clear at half-price to callers only.

RADAR TRANSMITTERS

Type T9/APO2. Brand new in original packing. Contains two 388A Tubes, two 6AC7, one 6AC7, two 807 and one 931A, includes a quantity of centimetric tuning gear and two Veeder Type Counters, £8

HAZELTINE E.H.T. units 5.5 kV complete, 75/-.

FERRANTI Push-Pull DriverTransformers with two separate secondaries, 10/-.

ALL WAVE TUNING PACK for Detector and LF Receiver, 12-2,000 metres, without gaps, 25/-.

9-WAY PUSH BUTTON UNITS, without knobs, 3/6.

LOW FREQUENCY CHOKES

| LOW PARQUE | 71 10 I OI | | |
|--------------|------------|--------|---|
| 125 mA, 13H. | | 10/6 | |
| 50 mA, 40H | | . 10/6 | |
| 100 mA, 6H. | | 5/- | |
| 200 mA, 20H. | | 17/6 | |
| 500 mA, 20H. | | 25/- | • |

NEW APRIL CATALOGUE NOW READY

INDEX TO ADVERTISERS

| | Page |
|---|------------|
| A.C.S. Radio | 234 |
| Automane Coll Winger. | 161 |
| Barnes Radio | 235 |
| B.I.E.T. Brighton Trade Services | 235 |
| Brighton Trade Services | 239 |
| Brookes Crystals Ltd | 220 |
| Proves C. C. | 1.60 |
| Brown, S. G | 163 |
| Butler Radio | 167 |
| Butler Radio | 167 |
| | |
| Carlton Coil Winding Clydesdale Supply Co. Ltd | 240 |
| Clydesdale Supply Co. Ltd | 171 |
| | |
| Craddocks Radio Service | 230 |
| Dale International | 239 230 |
| Davis, Alec, Ltd | 226 |
| Davis, Alec, Liu | 220 |
| Electradix Radios | 234 |
| E.M.I | 239 |
| Fanthorpe | 236 |
| Fon Radio | 238 |
| Fanthorpe | 229 |
| G.E.C | 176 |
| G.L.G. Radio | 238 |
| G.S.V. Co. | 230 |
| HAC Short-Wove Products | 220 |
| G.E.C. G.L.G. Radio G.S.V. Co. H.A.C. Short-Wave Products Havnes. A G | 230 |
| | 232 |
| Hazlehurst, D | 236 |
| Henry's | 227 |
| Hoile, A. C. | 240 |
| H.P. Radio Services Ltd | 234 |
| Instrument Co | 165 |
| Johnsons | 232 |
| JohnsonsLabgear | 231 |
| Lawrence, G | 165 |
| I asky'e | 231 |
| Lasky's | |
| Lyons Radio | 163 |
| M.O.SCove | r ili |
| Mullard | 225 |
| Odeon Radio | 228 |
| P.C.A. Radio | 239 |
| Pill & Partners | 229 |
| Pratts Radio | 228 |
| Premier Dadio | 174 |
| Pullin (M.I.P.) | 225 |
| O.C.C. Quartz Crystals | 169 |
| | 233 |
| Padio Classones | 164 |
| Padio Cicarance | |
| Radio Exchange | 166 |
| Radio Supply Co | 230 |
| | 233 |
| Radiomart | 237 |
| Radiovision (Leicester) Ltd. | 162 |
| Rock Radio Salford Elec. | 238 |
| Salford Elec | 229 |
| Short wave (Hull) Radio. | 234 |
| Samsons, S. S | 160 |
| Small Advertisements 235 | 240 |
| Smith H I | 225 |
| Smith M E | 233 |
| Smith, H. L. Smith, M. F. Southern Radio | 240 |
| Southern Radio | 231 |
| | |
| U.E.I. Corp | 162 |
| University Radio | 240 |
| U.E.I. Corp | 224 |
| W.D. Sales | 168 |
| Webb's RadioCove | r ii |
| Weston Products 172 | 173 |
| Whiteley, T. A | 70 |
| Whitaker, H. | |
| Woden | 17 |
| ., 2 | -21 |
| Young 2 | 32 |
| | |

SHORT WAVE MAGAZINE

FOR THE RADIO AMATEUR & AMATEUR RADIO

Vol. VII MAY 1949 No. 70

CONTENTS

| CONTENTS | |
|---|------|
| | Page |
| Editorial | 177 |
| BC-614 Speech Amplifier by F. E. Wingfield (G2AO) | 178 |
| Standing Waves and Loading by W. J. Crawley (G2IQ) | 182 |
| Another Broad-Band Exciter by J. B. Roscoe, M.A. (Oxon.) | |
| G4QK | |
| Your Signal Report—A Brass-Pounder's Plea | |
| Ten-Metre Beam by L. J. J. Morgan (G2HNO) | 188 |
| More About Scatterbacks by R. L. Castle (G6CB) | 190 |
| DX Commentary by L. H. Thomas, M.B.E. (G6QB) | 192 |
| First Class Operators' Club | |
| Building a Fifty-Footer by W. R. Joss (G2AJ) | 199 |
| Checking His Modulation by H. F. Burtoft (G8LO) | 200 |
| VHF Mixer Circuits—Precis by E. J. Williams, B.Sc. (G2XC) | |
| Frequency Areas on Two Metres by I. Paul (G3CYY) | |
| VHF Bands by E. J. Williams, B.Sc. (G2XC) | 207 |
| QRP Oscillator-Transmitter by W. Oliver (G3XT) | 212 |
| New QTH's | 215 |
| Here and There | 217 |
| Other Man's Station-G4KG | |
| Month with the Clubs-From Reports | |
| | |


Editor: AUSTIN FORSYTH, O.B.E. (G6FO)
Advertisement Manager: P. H. FALKNER
Assistant Editor: L. H. THOMAS, M.B.E. (G6OB)

Published the first Wednesday each month at 49 Victoria Street, London S. W.1. Telephone: Abbey 2384. Annual Subcriptions: Inland 20s. Abroad 22s. post paid Copyright Reserved throughout the World

AUTHORS' MSS.

Articles submitted for editorial consideration must be typed double-spaced with wide margins, on one side only of quarto sheets, with diagrams shown separately. Photographs should be clearly identified on the back. Payment is made for all material used, and a figure quoted in the letter of acceptance. It is condition of acceptance that copyright of all material used passes to the Short Wave Magazine, Ltd., on publication.

THE SHORT WAVE LISTENER ASSOCIATED WITH THIS MAGAZINE IS SPECIALLY FOR THE RECEIVING ENTHUSIAST



supplied the fullest possible technical data on OSRAM VALVES to assist designers and service engineers using the wide range of electronic devices marketed by the Company.

Copies of data sheets embodying all details on Ratings, Dimensions, Operating Conditions, and Characteristic Curves may be had on specification of type required to the

OSRAM VALVE TECHNICAL DEPT. Magnet House, Kingsway, W.C.2



PHOTO CELLS CATHODE RAY TUBES



THE GENERAL ELECTRIC CO., LTD., MAGNET HOUSE, KINGSWAY, W.C.2

EDITORIAL

Tolerance

Listening round the bands and dealing, as we do, with a large correspondence covering every facet and angle of Amateur Radio, a certain spirit of intolerance towards the activities of others is beginning to show itself.

By the very nature of Amateur Radio, and no less by the number of stations active on the bands to-day, it is almost impossible to avoid upsetting somebody, somewhere, every time a transmission is made on our communication frequencies during the normal activity periods—that is, when most people can get on.

Listening on the frequency first to see whether it is occupied is all very well—in practically every instance it is, and will continue to be for as long as one is able to go on listening Hence, the operator who is waiting has two courses open to him: Either to go ahead regardless (as many do) or wait till a crack appears somewhere else and then jump into it, in the hope that

it is clear. For instan

For instance, consider 14 mc when the skip is short. It is not the fault of the Europeans that their signals are coming down at S9 when the DX is only S4. It is just the luck of the game. They are being annoyed to just the same extent by the G's who are S9 with them! Then take the 80-metre phone band on a busy evening when conditions are good. There may be a five-way roundtable which has been going on for an hour; the participants may feel that thereby they have booked the frequency. But by so doing they may have shut out an operator anxious to transmit who has only one crystal, on that frequency. The result is that one or other of the two parties must feel aggrieved—the round-tablers if the other man comes up, or the operator compelled to keep off because the frequency is occupied.

These are two simple examples, everyday occurrences, which illustrate the need for patience and a good-humoured tolerance of the activities of others.

Andri Forsik

BC-614 Speech Amplifier

Modifications for Amateur Use

By F. E. WINGFIELD (G2AO)

HIS is an extremely versatile unit as it has incorporated in it a modulation limiter and CW monitor. Thus, in addition to its normal function as a speech amplifier the BC-614 can be used in almost any station installation.

Circuit

The first AF stage is a 6SQ7 running Class-A to amplify the output from a dynamic microphone (Service type T.50) or a remote telephone (Service type EE-8). So as to match the impedance of either of these inputs correctly, there is a network in the grid, consisting of resistors R101, R102, R103, R104 and R105. Microphone T-50 requires a high impedance and the remote telephone a low impedance input connection. In addition to matching, the network also provides the correct attenuation of the input audio frequency voltages, which differ considerably. In the case of the T-50, the attenuation is approximately 15 dB and for the telephone about 20 dB. The equivalent circuits are shown in Fig. 1.

The second AF amplifier is a 6J5, again operated in Class-A. In addition to this it is the input stage for the carbon microphone. The voltage from this type of microphone is developed across the secondary of transformer T101 and applied to the grid through volume control R123; the volume control for the dynamic microphone is R111. This stage is also partially biased by the modu-

lation limiter.

The next stage is a 6SN7 connected in a self-balancing phase inverter circuit. section works as a conventional resistance coupled amplifier, the other side giving the 180-degree phase reversal required to excite the grids of the fourth stage, which is operated in push-pull, using another 6SN7 as a Class-A amplifier, matching into a 500-ohm line which normally terminates in the BC-610 trans-

Excitation voltage is taken from this stage for the modulation limiter, a 6SR7. The purpose of this valve is to produce a DC control voltage proportional to the peak amplitude of the speech amplifier output voltage, this DC being used to bias the 6J5 as already mentioned. The triode section acts as an audio amplifier and the two diodes

In our issue for March last, the author dealt very fully with the BC-610 Exciter Unit. Here are his suggestions for the associated BC-614 Speech Amplifier, a fine piece of equipment incorporating some interesting design features .-- Ed.

as a full-wave rectifier circuit. The limiter control is R134.

The sidetone oscillator uses a 6SN7 connected in a multivibrator circuit; the cathode of this valve is keyed with the transmitter keying relay. The sidetone amplifier is a 6J5 connected as a cathode follower to isolate

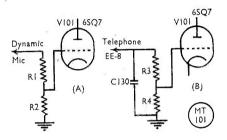


Fig. 1. Equivalent input circuits of the microphone matching system in the BC-614. The resistor values are: R1, 536,000 ohms; R2, 9,000 ohms; R3, 1,000 ohms and R4, 100 ohms

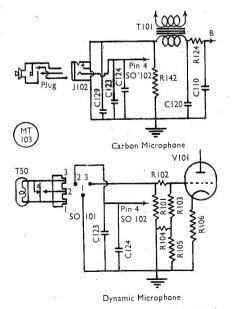


Fig. 3. The microphone circuits discussed by G2AO.

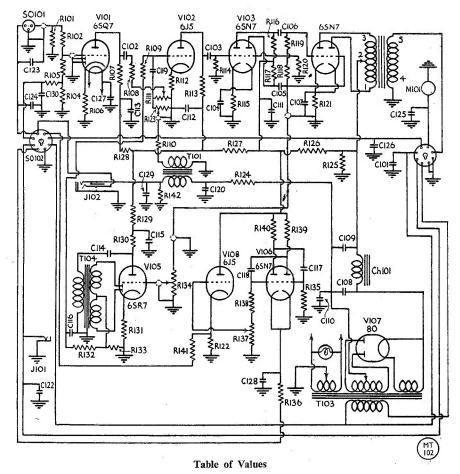


Fig. 2. Circuit diagram of the BC-614 Speech Amplifier, which can be modified quite easily for amateur operation, as described in the text.

```
R125 = 75,000 \text{ ohms } 10\% 2 \text{ watt}
C101, C102, C103, C105,
C106, C114, C119, C121,
                    C125, C126 = 0.01 \mu F paper, 600v DC
C104, C107, C110, C120 = 2 \times 10 \,\mu\text{F}, 25v DC, 2 × 30 \mu\text{F}, 25v DC, 4 section
                                             unit
                    C108, C109 = 8 \muF elect., 475v DC
                                                                                                                                          variable
                                             dual unit
                                                                                                                           R136 = 500 ohm 10\% \frac{1}{2} watt R137 = 100,000 ohms 20\%
C111, C112, C113, C115 = As above, in pairs
C116, C124 = 0.35 µF paper, 400 v DC
C117, C118, C122, C123 = 0.002 µF paper, 600 v DC
C127 = 0.002 µF mica, 500 v DC
C128 = 0.005 µF mica, 300 v DC
                                                                                                                                          variable
                                                                                                                           R138 == 150,000 ohms 10% ½ watt
                                                                                                                           R142 = 200 ohms 10% 1 watt
Ch101 29 H., 25 mA
C128 = 0.005 µF mica, 300v DC

R101, R102 = 1 mesohm 20% ½ watt
R103, R108 = 200,000 ohms 10% ½ watt
R105, R139, R140, R141 = 5,000 ohms 10% ½ watt
R106, R112, R131 = 1,000 ohms 10% ½ watt
R107, R113, R116, R117 = 100,000 ohms 10% ½ watt
R109, R132 = 500,000 ohms 10% ½ watt
                                                                                                                           T101 = 1:1 turns ratio, 200 ohm
                                                                                                                                          to Class-A grid
                                                                                                                           T102
                                                                                                                                          20,000 ohm push-pull to
                                                                                                                                          500-ohm line
                                                                                                                           T103 = Mains transformer: Primary 117v AC. Secondary (1) 500v CT at 25 mA.
                                                                                                                                          (2) 6.3v CT at 2A. (3)
R110, R114, R118, R119,
R120, R135 = 250,000 ohms 10% ½watt
R111, R123 = 1 megohm variable 20 %
                                                                                                                           5v at 2A
T104 = Primary 10,000 ohms;
                    R115, R121 = 500 ohms 10% 1 watt
R122 = 2,000 ohms 10% ½ watt
R124 = 300 ohms 10% ½ watt
                                                                                                                                          secondary 80,000 ohms
                                                                                                                            J101 = Closed circuit
J102 = 3 circuit iack
```

the headphones from the oscillator and also to provide a low impedance source to which the headphones are connected.

The complete circuit of the BC-614 is

shown in Fig. 2.

The potentiometer and jack socket marked "Carbon Mic 1" (located on the top lefthand side of the front panel) are for use with a carbon microphone fitted with a pushto-talk switch (Type T17) and three-circuit iack. Another potentiometer and a 3-pin socket immediately below, marked "Dynamic Mic 2," are for use with a dynamic microphone (Electro-Voice 600C or the T-50) which is again fitted with a push-to-talk switch. The circuits of these two microphones are shown in Fig. 3.

The modulation limiter control is fitted behind the front panel and is covered by a small plate, which, when removed, gives access to the slotted shaft of the potentiometer R134. The sidetone volume control is located

on the rear of the chassis.

The 0-300 mA meter reads the anode current of the Class-B modulators in the BC610 transmitter and is not directly associated with the Speech Amplifier itself.

Conversion

It is proposed to outline two methods of

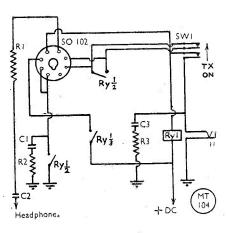


Fig. 4A. The BC-614 control circuit.

Table of Values

Fig. 4. Output and control circuit arrangement.

R1 = 5,000 ohms 20% ½ watt R2, R3 = 100 ohms, 20% ½ watt C1, C3 = 0.01 μF mica, 300v DC C2 = 0.1 μF paper, 350v DC J1 = Open circuit jack

= 2 make P.O. lever switch. Ry1 = Relay, 3 make contacts, coil resistance according to DC voltage using this unit. (a) As a plain speech amplifier. (b) As a speech amplifier/control unit.

Before dealing with these, however, there is one important modification which is common to both. This is to the modulation limiter. Looking at the circuit diagram, it will be seen that the voltage for the limiter is obtained from one grid of the output valve, which has been found to give rise to an unbalanced drive voltage to the final valve. The screened lead should be taken off this grid and transferred to the high end of the output transformer: with this connection, excellent results have been obtained.

If it is intended to use the unit as a speech. amplifier only, a large amount of circuitry can be eliminated.

As will be seen from the photograph, a new front panel was constructed and the connections made to sockets on the back of the chassis. As the unit shown is a BC614-(C) (an older version of the speech amplifier) the meter is an output voltmeter calibrated for a 500-ohm line and not the plate meter for the modulator valves in the transmitter. M101 is not required, it is suggested that either an output meter or a modulation meter be put in its place.

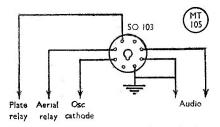
Valves V106 (6SN7) and V108 (6J5), respectively sidetone oscillator and amplifier, should be removed together with their associated components; this will lighten the

load on the internal power pack.


First Operations

On SO 102. Remove wire from pin 2 together with J101 and C122, then the wire from pin 3 and earth. Remove both wires from pin 4. If push-to-talk is required, bring them out to a connector on the back of the chassis; if not, take the wire from J102 to +DC volts for carbon microphone supply. Remove wire from pins 6, 7, and 8.

SO 103 is treated in a similar manner, pins 1 and 3 being replaced by socket on the back of the chassis for 115 volt AC input. The wire from pin 6 can be brought out to a jack on the front panel or on the back of the



The BC-614 output circuit-see text for Fig. 4B. details.



General view of the BC-614 as fitted with a new panel—see text for details of the modifications suggested by G2AO

chassis. A switch should be included in the AC line.

After these changes only the speech amplifier section remains operative.

Use of the unit as a speech amplifier/control unit may be approached from two view points; (i) With an external box, or, (ii) Including the control circuitry in the speech amplifier itself. The wiring diagram is shown in Fig. 4A.

Again, it makes a neater job if the 8-pin octal connectors are transferred to the back and a new panel made, but this does not of course affect the operation of the unit.

The modifications which have to be made are as follows:

SO 102. Remove lead from pin 3 and take to earth.

SO 103. Remove leads from pins 1 and 3 and rejoin to separate 115 volt AC socket on the back of the chassis. Remove lead from

pin 5 together with meter. Join screened lead to pin 3 and take direct to pin 3 on SO 102.

After these alterations have been made, the control circuit from SO103 will be as Fig. 4B.

The other modification which has to be made is the one to the modulation limiter already described.

If the control circuit is to be placed inside the speech amplifier, SO 102 is not required and the connections are made direct to the components shown in the drawing; an output for sidetone will have to be provided, if this is required.

The quality of speech is very good for modulation purposes, as it is well balanced around the voice frequencies.

One final word. Adjustment of the modulation limiter should be carried out with an oscilloscope; if this is not available, get assistance over the air, remembering to keep modulation low until the tests are complete.

MULLARD ULTRASONIC GENERATOR

The possible applications of ultrasonics are now coming under close investigation in many branches of industry. The first commercial ultrasonic generator to be produced in this country has recently been marketed by Mullard Electronic Products, Ltd. Essentially, it is an LF oscillator producing one kilowatt of RF at nominal frequencies of 250, 500, 1000 and 2000 kc; the output is fed to a crystal vibrator which, when immersed in a tank of liquid, produces the ultrasonic power by pulsation. Of course, there is a good deal

more in it than that, and the trick is to get the maximum ultrasonic output without over heating of the crystal unit.

UNUSUAL!

In the minutes of the Sunderland Radio Society's third annual general meeting, it is noted that their new Hon. Treasurer, Miss Judy Bolton, has been allocated callsign G3EYO. As the report gracefully puts it, Sunderland feel that a transmitting YL as one of their officials confers great distinction on the Club.

Standing Waves and Loading

Getting Power into the Aerial

By W. J. Crawley (G2IQ)

ANY amateurs seem to have the impres-VI sion that it is possible to judge whether or not an aerial is resonant, or the line flat, by the amount of load it takes when coupled to the transmitter. It is generally assumed that if the aerial draws well then the standing-wave ratio is low and the aerial resonant. (One refers to the untuned transmission line coupled to the plate tank by a swinging link, no auxiliary tuning apparatus being used.) Such is not often the case, however, and in fact the opposite often applies. Recent experiments with a standing-wave ratio meter have led the writer to the conclusion that the higher the standing-wave ratio, the looser the coupling needed to obtain the required "draw"!

Some Practical Results

Tests were carried out on 28 mc with two dipoles, both fed with 70-ohm line. One was almost resonant at the frequency used, the other was purposely made slightly longer than a resonant length. The resonant dipole required a two-turn link fairly tightly coupled to the final stage in order to load the transmitter to the required input.

The non-resonant aerial, however, loaded the final nicely with but a one turn link loosely

coupled to the plate tank.

Measurements indicated that the feeder of the resonant aerial had a standing wave ratio of only 1.7-to-1, whilst the other showed 5-to-1. The reason for this difference in loading is that a flat line looks like a pure resistance to the transmitter. This resistance may be anywhere between 50 and 700 ohms, and it is difficult to transfer power to resistances of such wide range with just a loosely coupled link coil! To obtain good "draw" with a loosely coupled link requires that both circuits have high Q, but in this case the Q of the secondary is very low and what transference there is comes about by transformer action. Therefore, to get appreciable loading the coupling has to be very tight and the ratio between primary and secondary has to be low. Just the opposite to what many of us believe.

Testing with Artificial Load

It is quite easy to prove this contention by reducing power and coupling the transmitter through a link to an artificial load—a pure Are you loading up your feeder line, in which the RF is being wasted, or the aerial, where the power is wanted if the correct radiating characteristics are to be obtained? This is a useful practical discussion on the importance of a truly resonant aerial if standing waves on the feeder are to be avoided.—Ed.

resistance equal to the impedance of the transmission line in use. If a non-inductive resistor of high wattage cannot be found, the test can be made with low power and a threeor five-watt carbon resistor, provided that the same ratio of plate voltage to plate current s maintained. It will be found that the transmitter can be made to draw the required plate current on ten and twenty metres, with 72 ohms and even 300 ohms if the coupling is made very tight, but that on the lower frequency bands even the tightest coupling will not provide sufficient transfer. In most cases it will be found that the artificial load draws very much less than the transmission line. Now if the tranmission line were flat, its influence on the transmitter should correspond to that exerted by the artificial load. The fact that the transmission line feeding the aerial draws very much more than the artificial load proves, not that the aerial is "drawing well," but that standing waves are present. Generally speaking the more the line loads the transmitter, the higher the standing wave ratio.

Detecting Standing Waves

In the absence of suitable measuring apparatus, how do we find if we have standing waves? The simplest method is to add an eighth of a wavelength of coaxial cable or ribbon to that already in use and note what effect this has upon the loading of the final. If the addition does not appreciably alter the "draw," add another eighth of a wavelength and test again. If the further addition does not alter the final plate current and the tank circuit requires no retuning, it can safely be assumed that the line is flat. If, however, the addition of the extra piece of transmission line causes a change in the final plate current, or if the tank circuit needs retuning each time the extra piece is inserted, then the line is definitely not flat, even though the final "loads up beautifully."

Moral

The next time we are tempted to keep cutting pieces off our "flat" [sic] line until we obtain the required "draw" from the final, let us pause and remember that we are, in effect, confessing that our so-called flat line is not at all flat. It is more satisfying to have a lower final plate current knowing that the RF is really getting into the aerial!

Another Broad-Band Exciter

Switched Driver Stage Using EF50's

By J. B. ROSCOE, M.A. (Oxon.) (G4QK)

RECENT article in the Short Wave ("Broad Band Exciter". Magazine February, 1949) tabulated some of the failings of Exciter Units. It is not proposed to repeat the list here, although it is felt that item (6), "Inaccessibility", could have been amplified somewhat. Moreover, it is considered that the Exciter described failed on item (2), "Unnecessarily large valves used for doubling". The unit discussed in the following paragraphs will probably be considered to fall short of the stipulated requirements in many respects, but it does score heavily in one way which was not mentioned in G3AAG's listexpense. This exciter was built entirely from

Table of Values

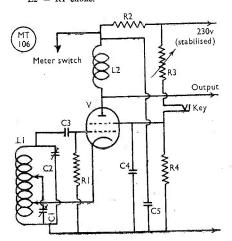
Fig. 1. ECO Circuit in the G4QK Exciter

C1 = 60 $\mu\mu$ F ceramic

C1 = 60 $\mu\mu$ F ceramic C2 = 500 $\mu\mu$ F air variable C3 = 100 $\mu\mu$ F, mica C5 = 001 μ F, mica R1 = 50,000 ohms, 1 watt R2 = 1,000 ohms, $\frac{1}{2}$ watt R3 = 100,000 ohms, 1 watt variable R4 = 100,000 ohms, $\frac{1}{2}$ watt V = EF50

== EF50 30 turns 20 SWG, 11-in. diam., 13 in. long, tapped at 8 and 17 turns from bottom

end. L2 = RF choke.



This article describes an efficient broad-band exciter, the design of which is of particular interest. The oscillator-doubler stages use the popular EF50, with an 807 as final buffer-doubler, making altogether a flexible unit which is cheap, easy to build and capable of excellent results.-Ed.

the junkbox (albeit a well-stocked one) with the exception of the metal work.

Design

The circuit consists of an EF50 VFO, EF50 buffer, EF50 doubler and 807 buffer/doubler. Output is available at 3.5, 7 and 14 mc; provision has also been made for the inclusion of a second EF50 doubler, but this is not in use at present. The built-in power supply, consisting of an old 4-volt type receiver transformer and a 6X5G rectifier, supplies the 807 screen in addition to all the earlier stages. Two S.130 stabilisers are included, though they are probably not necessary with the existing VFO circuit.

Capacitative coupling is used between the stages, the grids being switched as required. In addition, the band-change switch cuts off the screen supply to the stages not in use, in

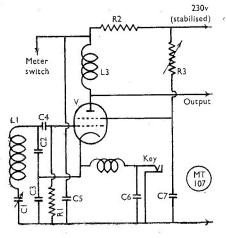
Table of Values

Fig. 2. The Clapp Oscillator

C2, C3, C5, C6, C7 = $\frac{160 \mu F}{\mu F}$, ceramic C2, C3, C5, C6, C7 = $\frac{160 \mu F}{\mu F}$, mica C4 = $\frac{100 \mu F}{\mu F}$, mica $R1 = 50,000 \text{ ohms. } \frac{1}{2} \text{ watt}$ $R2 = 10,000 \text{ ohms, } \frac{1}{2} \text{ watt}$

R3 100,000 ohms, I watt variable = EF50 80 turns 24 SWG enam., 14-in. diam., 2 in. long,

close-wound RFC = Dissimilar RF choke at L3 and in keying circuit.



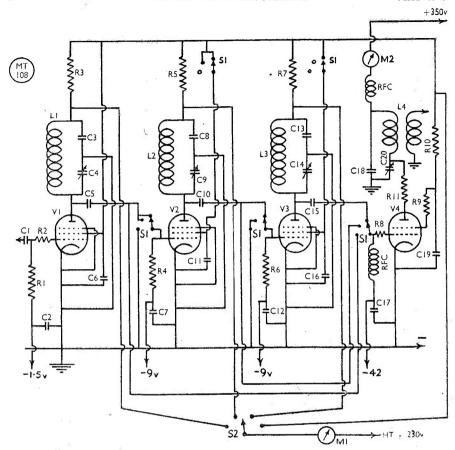


Fig. 3. Circuit of the G4QK Exciter complete. EF50's are used in the oscillator-doubler stages, with an 807 as output driver; the circuits are arranged to give level excitation, without re-tuning, over each band.

accordance with B.V.A. recommendations. To simplify mechanical construction (and since the 807 is required to give output at five frequencies for input at only three) a separate band-switch is used in the 807 tank.

All the tuning is done on a 0-150 mA meter in the 807 anode circuit; a 0-15 mA meter is also fitted, which can be switched across 1,000-ohm resistors in the anode and screen leads, but this fitting really comes under the heading of "accessibility", since it is only used to check the performance of the circuits. A spare pair of contacts on the meter switch is connected across the key, for telephony use and testing.

Since the EF50's require but a few volts bias, this is derived from a battery. A bias pack is already in use in the station for the PA stage (push-pull 807's), and bias for the 807

Table of Values

Fig. 3. Circuit complete of the G4QK Exciter

```
C1, C5, C10 = 100 \mu\muF, mica C2, C3, C6, C7, C8, C11
C12, C13, C16, C17, C19 =
                                  All \cdot 001~\mu F, mica 50 \mu \mu F, mica \cdot 002~\mu F, mica, high-
                         C15
                         C18
                                   voltage
                         C20 =
                                   40 μμF, variable
               R1, R4, R6
                                   50,000 ohms, ½ watt
                                  50 ohms, ½ watt
1,000 ohms, ½ watt.
               R2, R8, R9
         R3, R5, R7, R10 =
                                  100 ohms 1 watt.
  L1/C4, L2/C9, L3/C14 =
                                  See text.
                                   5-pole 3-way.
                          S2
                                  1-pole 6-way 1-pole on-
                                     off.
                         M1 = 0-15 \text{ mA} (0-5 \text{ mA})
                                     shunted).
                         M2 = 0-150 \text{ mA}.
                V1, V2, V3 = EF50.

V4 = 807.
```

is obtained from this. A combination of battery (18v.) and grid leak bias has also been tried for the 807, but is not considered so convenient. The 807 anode supply is taken from the PA stage screen supply, so the voltage normally used is 350; however, the components are adequately rated for using the full 750 volts, so that the exciter unit can be operated as a complete transmitter if desired.

Construction

It is built on a standard rack-mounting 2-in. deep chassis, with an $8\frac{1}{2}$ -in. panel. The construction is from left to right, more or less as set out in the circuit diagram. The band-change switch is located near the 807, so that the longer leads are confined to the lower frequencies. The wiring is straightforward, and no screening has been used anywhere. The 807 tank circuit is mounted above the chassis, and no feed-back is experienced.

Oscillator

Two types of oscillator, the ECO and the Clapp, have been tried, and the difference in performance is not remarkable. The original ECO, which accounts for the presence of the S.130's, was fitted with bandspread and calibrated. It was found, however, that in practice this calibration was never used. The Clapp oscillator, therefore, was fitted with the minimum amount of slow-motion required to tune to a given frequency in comfort, thus obviating a lot of "knob-twiddling" when going from one end of the band to the other. The oscillator output can be varied by means of a variable resistor in the screen lead; this produces a slight frequency shift, but over the range of control used the effect is not noticeable. The author is not quite sure whether this particular variant of the Clapp deserves that name or not: it is a pity that the B.B.C. did not see fit to release this circuit to the amateur world ten years ago!

Buffer Stage

The circuit of the buffer stage is perfectly straightforward; the exact value of the bias is not important, as it seems to make little difference to the output if the valve is operated Class-A or Class-C. The choice of valve has been discussed elsewhere; the EF50 performs well in this circuit, and has been chosen for the sake of standardisation, but there are better valves.

Frequency Doublers

These, again, are straightforward. No component values are given for the tuned circuits, since these are not all, in fact, known! The tuning condensers came out of the receiver of a TR1196, and the coils were made on

the "cut and try" method. They are wound on $1\frac{\pi}{8}$ in. $\times \frac{1}{2}$ in, formers mounted under the chassis; the wire used is 24 gauge DCC, and the windings are bunched to prevent the Q getting too high! When changing bands it is necessary to retune these stages slightly to compensate for changes in capacity, but it is not necessary to retune within one band. The tuning condensers are, therefore, mounted on the front panel—which will distress some people.

Output Stage

Small stopping resistors are fitted in the grid and anode circuits of the 807: these may not be necessary but do no harm. The switch in the tank circuit consists of a 6-pole 3-way ceramic switch, with the poles connected in two groups of three. Even with this precaution the loss in the link switch can easily be detected by connecting a bulb straight across the link winding and through the switch in turn.

Operation

In operation all tuning is done on the 807 anode current meter. With the grid switch set to 3.5 mc the buffer is first tuned. Then, with the switch in the 7 mc position the buffer is only slightly detuned, so that the doubler stage can be brought in, followed by any correction that may be required in the buffer stage. The unit is normally set up for the centre of the band in use and left there; a slight touch on the oscillator "throttle" control (R3) will bring up the output at the band-edge, if required. The unit is normally used in the 14 mc CW band, admittedly only 150 kc wide, and all the tuning is done on the

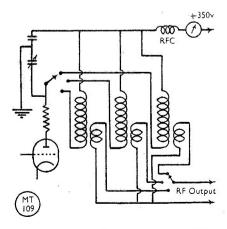


Fig. 4. Switching at the output end of the G4QK Exciter.

oscillator control, unless the utmost is required, when the aerial tuning is altered.

Performance Figures

Those who use 6L6 doublers may be a little doubtful about the capabilities of the EF50 in this capacity: Accordingly, the following figures have been measured carefully, in order to leave no room for doubt. Two sets of figures are given, the normal operating condition, for driving the PA stage to 150 watts, and the maximum obtainable. For comparison purposes the maximum ratings of the EF50 are also included.

Conclusions

Since the 807 is being driven harder at 7 mc than at 3.5, it is apparent that the EF50 is quite large enough for general use as a frequency-doubler, with a consequent saving in

| | Normal | Maximum |
|------------------------------|--------|---------|
| | | |
| Line voltage | 230 | 230 |
| Oscillator screen, volts | 30 | 230 |
| Oscillator anode current | ≥1 | 9 mA |
| Oscillator cathode current | 0.8 | 14 mA |
| Oscillator anode input | | 2·1 W |
| Oscillator screen input | | 1·15 W |
| Buffer anode current- | | |
| key up | >1 | 4 mA |
| Buffer anode current- | | |
| key down | ≥1 | 12.5 mA |
| Doubler anode current | ≥1 | 9.5 mA |
| 807 grid current, 3.5 & 7 mc | | > 5 mA |
| 807 screen current, 3.5 & | | |
| 7 mc | 2.5 | '>15 mA |
| 807 anode current, 3.5 mc | | 112 mA |
| 807 anode current, 7 mc | 39 | 126 mA |
| (807 operating at Vg2 230v. | | |
| Vg1 —42v) | | |
| EF50: Wa max | | 3.0 W |
| | | 1.7 W |
| Wg2 max | | |
| Ik max | | 15 mA |

power and reduction in harmonic radiation compared with other types frequently employed.

Your Signal Report

CW Operating Standards

A Brass-Pounder's Plea

EVEN a short listen round on the amateur CW bands will raise doubts in the minds of Old Timers (and certainly in those of the authorities concerned with amateur interests) as to the technical standards tolerated and accepted by the present-day amateur.

Be he addicted to 'phone, CW or both, the amateur is very largely judged by the quality of the noises he emits. If he modulates his carrier by speech—the quality and character of the spoken word may to some sensitive ears be an irritant for which many amateurs find the only panacea to be the key. Of this aspect, however, more anon. It is the CW noise with which we are presently concerned.

Now to a critical ear a CW signal is judged by the following characteristics, in this order:

(a) Stability and tolerance.

(b) Morse characteristics.

(c) Ancillaries, e.g. clicks, rambling phraseology, and so on.

Of these (a) reflects the technical knowledge and experience of the operator and (b) his operating experience and personal character. Deficiencies in the one or the other are immediately apparent, and—except when the transmitter is sited in some far-away land much coveted by the seekers of rare countries

The author of this article is a well-known DX operator of long experience, who has special reasons for wishing to remain anonymous. His comments and criticisms will be read with great interest by all, New Timers and Old alike, who are willing to help raise the general standard of British amateur CW operating, at one time the best in the world.—Ed.

—result in that station being politely shunned by the brotherhood of hams.

Signal Standards and-

In the majority of cases, unfortunately, the wretched operator so cold-shouldered is ignorant of the cause. He is uninformed because his fellows have become less critical and tend to accept this lowered standard. So he continues on his perplexed and lonely way.

Now as regards stability and tolerance: In the "good old days" the amateur worth his salt, aided by his allies high-C, stolid construction, and modest demands on his power packs, battled greatly against opponents Chirp, Drift and Yoop. In most cases he won, for he was striving after a much-valued prize, the report "PDC very stable OM". Furthermore, he had to continue to strive, for the prize once gained would often slip away.

Then along came the friendly piece of quartz to ease his burden and to help his worries. As has been the way through all history with empires and civilisations which cease to strive because of ease and plenty, the grip is lost. Now, faced with a problem similar to that which the amateur of twenty years back overcame successfully with nothing like the

components and literature available in 1949, the present-day amateur is lacking. In defence, he now uses the term VFO and not Colpitts, Hartley or TPTG. But the resultant noise is still the criterion.

If, therefore, you work a station whose signal is *not absolutely perfect*, tell him so in plain words and remember that stability and tolerance are the main target for criticism—there *are* a few T7 and T8 signals on the bands which are a delight to listen to.

-Keying Standards

As regards the second point, the character of the Morse, the cure is more difficult, for here we are faced with a condition in which the operator at the key may have been long at the game and criticism of his Morse (unless one is confident) may reflect on one's own copying ability! There are two points, however, which should be appreciated. First, no good operator ever objects to being asked to send more slowly. Secondly, there is an alarming number of experienced amateurs whose Morse is quite appalling and, in the vast majority of cases, inflicted on our ears by that insidious instrument, the bug key-though good Morse can be sent on a bug. Acceptance of these two points is a necessity if we are to clean up the standard of British amateur Morse and CW operation generally.

The International Code specifies a certain relationship between the lengths of the dot, the dash, and, more importantly, the space between those characters when sent successively to form an alphabetical symbol.



". . . One or two of the locals came round for the evening . . . "

These space-and-time relationships apply equally at 5 through 90 words per minute and in the writer's opinion, failure to observe these spacings is the primary cause of the scrambled nonsense which otherwise extremely likeable operators would have us believe is the Morse code. The cure lies with each one of us. First, let us all be introspectionists and then, if we find and have it confirmed that all is as it should be, for goodness' sake let us not be ashamed of saying "I can't copy your Morse, OM". If he is a good ham, the recipient of this crack will take no offence—but if the cap fits then let it be worn, and worn closely.

OLD TIMERS' DINNER

This is the last opportunity we shall have to remind you, once again, that we must have your reservation for the Dinner on May 20 next before May 14. All B.O.T.C. members have had a notice giving the details—so fill up that tear-off slip and send it in right away, with your 10s.

TAYLOR PRICE REDUCTIONS

Five instruments in the Taylor range of radio test equipment have been reduced in price with effect from April 1, varying from £1-1s. on the 70A (now £10-10s.) to £1-9s. on the 85A/P (now £18-10s.). Write Taylor Electrical Instruments, Ltd., 419-424 Montrose Avenue, Slough, Bucks.

CALL BOOK-SPRING 1949

The latest (Spring 1949), issue of the Radio Amateur Call Book runs to 348 pages, and lists well over 5,000 current British callsigns. All that have appeared in "New QTH's" up to and including our issue for February last

are in this edition of the Call Book, which is obtainable as advertised regularly in the Short Wave Magazine.

CARDS IN THE BOX

If your call is here, it is because we have not got your full postal address for sending on cards held for you. Please forward a large stamped addressed envelope, with name and callsign, to BCM/QSL, London, W.C.1. If you would like your call to appear in "New QTH's", and subsequently in the Radio Amateur Call Book, mention that at the same time.

G2ANL, 2BAT, 2COC, 2HJQ, 2HM, 3BDK, 3BKX, 3CDM, 3CXY, 3DBD, 3DBP, 3DKB, 3DPD, 3DVE, 3DWI, 3DZR, 3EEL, 3EFT, 3EGL, 3EHK, 3ETU, 3ETW, 3EXG, 3FCY, 3FGU, 8RA, 8WP, GM3CSQ, GW2UN.

Ten-Metre Beam

Design and Construction of a Simple 28 mc Rotary Array

By L. J. J. MORGAN (G2HNO)

MOST 28 mc operators recognise the very great advantages of using a rotary beam aerial, but there are no doubt many who are deterred from erecting such a system by the apparent expense and complexity of its construction. Some of the constructional articles appear very forbidding and seem to demand resources beyond the reach of the average amateur. This article will, it is hoped, show that a rotary beam is no longer a luxury, but an inexpensive item of equipment simply and quickly built.

The writer claims no originality for the type of array here described and the mechanical details are capable of much interesting variation, depending on the peculiarities of any particular OTH.

peculiarities of any particular QTH.

The idea for this beam was born from the purchase of a surplus R.A.F. rotary

loop aerial gearbox and a reversible fractional horse-power AC motor of the induction type. Both these items are available cheaply from Magazine advertisers. It was at once obvious that the motor and gearbox would make the foundation of a fine rotary array. The gearbox carries at the top a socket ideal for the fitting of a pipe mast and it was decided to mount the array on a rotatable mast of relatively short length.

General Layout

At the writer's QTH the gearbox and motor assembly were bolted to the side wall of a one-storey kitchen and the rotating mast is held further up the wall by two radial bearings fastened by clamps to the wall. This assembly is under cover of a glass-house through the roof of which the pipe mast is carried. If no such shelter is available the gearbox and motor may easily be housed in a waterproof cover.


The mast itself consists of

On the higher frequencies beams are easily possible and very desirable. Not only do they increase signal strength in the desired direction on both transmission and reception, but a beam also helps to some extent in reducing interference in other directions. This article gives all the necessary information for a practical system.—Ed.


two short lengths of galvanised water pipe. The lower section, which fits into the socket on top of the gearbox, is 1-in. in diameter, and the upper section (which likewise fits into the lower) is $\frac{3}{4}$ -in. in diameter. Each section of pipe is about 6 ft. long, the idea being to have the beam array about 16 ft. up, or one-half wavelength above ground.

Some readers will object that such an array is too low, but the lower it is the easier the system is to erect, and we are told in the books that a beam one-half wavelength above ground will give the required low angle of radiation. The writer has certainly had fine results with the array described, even though it does not tower above the house.

The top of the 3-in. length of pipe carries a standard flat circular flange about 4 in. in diameter and to this flange the boom holding the beam array is securely fastened with two U-bolts.



Gearbox and motor assembly for rotating the beam at G2HNO. The box has slip rings for use with a coaxial feeder taken up inside the supporting mast.



Top view of the G2fINO 28-mc beam; the light and easy construction is well suggested in this view.

The mast may be guyed near the top with a slip ring to which conventional guys are fastened, and this will be found essential in exposed locations.

The Beam

The beam aerial itself is a conventional three-element close-spaced array consisting of a director spaced 0.15 wavelength in front of the driven element and a reflector spaced 0.1 wavelength behind it. The elements are of \(^3_4\)-in. dural electrician's conduit piping which is light and strong and easily obtainable. These elements are supported entirely by a boom of good knot-free 2-in. × 2-in. deal or pine approximately 9 ft. in length.

As the centre of each element is at earth potential and is supported by the boom at that point, no insulation of any kind is needed. A hole is drilled through the boom at the appropriate point (ascertained by measurement) and the element is securely fastened there at its centre point by two grub screws.

For optimum results on 28.300 mc the director is placed 62½ in. in front of the driven element and the reflector is 42 in. behind it. None of the three elements is interconnected in any way, and it is, of course, only the centre, or driven, element which is coupled to the transmitter.

The length of the elements in feet is calculated from the usual formulæ:

Director =
$$\frac{444}{\text{Frequency in megacycles}}$$

Radiator = $\frac{462}{\text{f mc}}$

Reflector = $\frac{495}{\text{f mc}}$

The writer's array is intended for optimum performance on 28300 kc and the lengths of the elements are therefore: Director, 15 ft. 8 in.; Radiator, 16 ft. 4 in.; Reflector, 17 ft. 6 in. For best results the length of director and reflector should be capable of adjustment, but it has been found that an array constructed to these dimensions gives both excellent forward gain and a high front-to-back ratio.

It should be mentioned that as dural conduit is not obtainable in lengths greater than 10 ft., each element must be made by joining two pieces with a strong galvanised coupler at the centre point.

Matching and Feeding

The final problem is to decide the method of matching the radiator to the feeder line in use. The centre impedance of the half-wave radiator in a three element array of this type is of the order of 5 ohms, and it cannot therefore be matched to any standard feeder line unless it is multiplied many times by some transformer device. The reader may make his choice between delta matching, T-matching or a folded

dipole, and each of the popular handbooks contains a wealth of detail from which the appropriate radiator may easily be built.

The writer decided to construct the radiator as a folded dipole, the second element of which is \(\frac{1}{2}\)-in. copper rod fastened 1 in. (centre to centre) below the \(\frac{3}{2}\)-in. dural top. The upper and lower elements are electrically and mechanically connected at the outer ends and the inner ends of the lower rod are connected to the 80-ohm feeder line. This arrangement steps up the centre impedance of the radiator by about 15 to 1 and makes a satisfactory match for standard 80-ohm coaxial cable. The \(\frac{1}{2}\)-in. rod is of course 2 in. shorter than the length of the upper conductor as calculated above. The inner

ends of the lower conductor are bolted to terminals on a paxolin strip fastened across the underside of the boom, and the coaxial feeder is soldered to these terminals.

The ends of the dural elements should be sealed with corks and the whole array given several coats of good white lead

paint before erection.

The beam is controlled from the operating desk by two push-button switches and it is planned to add a direction indicator shortly. By relay switching the array is used also for receiving.

The total cost, including motor and gearbox, is less than £10 and the array has been giving most successful results.

More About Scatterbacks

Checking the G2CDI Theory

By R. L. CASTLE (G6CB)

EVER since the article introducing "The Scatterbacks" by G2CDI (now VP6CDI) in the July 1947 issue of the Short Wave Magazine, the writer has taken an active interest in this particular phenomenon.

It so happened that the appearance of the article mentioned coincided with the erection of a ten-metre three-element close-spaced beam at a height of 35 ft., which was motorised and controlled from the operating position with an indicator giving the major points of the compass, thus permitting a fairly rapid 360-deg check on any signals heard.

The first step seemed to be to agree (or otherwise) on the observations made by G2CDI, namely that the signals produced by this phenomenon were of three types, *i.e.*

- (A) Those with marked horizontal directivity (by far the most common).
- (B) Those with little or no horizontal directivity but otherwise sounding very like those of Case A.
- (C) The genuine all-the-way-round signal having a noticeably delayed echo (comparatively infrequent).

This was ultimately accomplished and the results obtained showed them to be as defined.

Beams

It must, of course, be realised that the

The original article on what he called "The Scatterbacks," by F. J. North, VP6CDI (ex-G2CDI), aroused a good deal of interest—his investigations were made before he left Buckinghamshire for Barbados. Here are some notes on independent observations made since which support G2CDI's theories—Ed.

receiving aerial heights were markedly different —G2CDI having been, it is believed, some 600 ft. a.s.l. and that at G6CB only 60 ft. (usually when rare DX is about felt to be at a somewhat lower level than the Thames mud!).

The aerial also varied in so far as G2CDI apparently concentrated on a good back-to-front ratio, whereas the writer endeavoured to steer a middle course so as to be able to hear reasonably loud DX signals off the back.

There was one seemingly important common aspect and that was that the forward lobes of both aerials were approximately the same at 40-deg, width (not the spearhead sharpness that many owners seem to think their beams possess!).

This similarity proved useful in the actual results obtained, the dissimilarity in height a.s.l. and front-to-back ratio not apparently affecting the issue.

First Tests

The first definite transmitting check was obtained when during regular signal strength observations with ZD2KC, G6DL (120 miles distant NW) was heard R5S5, and as it had till then proved futile calling G stations at such distances—they either did not hear or possibly said, "What is that chump calling me for when DX is around?"—ZD2KC was asked to call him; G6DL went back and a three-way QSO resulted.

This not too satisfactory contact (due to

G6CB being only R3-4 S4-0) proved to be in the nature of Case B above, since rotation of the beam had very little effect on the S5 signal of G6DL—it was fairly evidently not Case C, since G6DL reported not the slightest trace of echo, he being in a much better position to judge, not having South London QRM with which to contend!

This incidentally gave G6CB his best inter-G contact up to then, and made him restore one or two "stripes" to the Tx and aerial, since at least it was now known that signals from G6CB were capable of being heard by G stations outside a 30-mile radius.

The next real chance of a check came when a complete QSO between GM3COE and a VK was heard, but despite desperate efforts to raise either or both stations after the contact nothing came of it.

That same evening produced a crop of signals from Coventry to Liverpool at up to S7, all being perfectly readable (beam firing NW), but breath might just as well have been saved since there were far too many S9+20dB W2's coming through.

Further Results

At last patience was rewarded and good use made of the "Might-Come-Back" layer.

While in QSO with AP2R, interference from GM3COE was reported; AP2R was promptly asked to give the GM a call and ask for his co-operation in a series of checks.

Once again the trick worked and a three-way QSO followed. This seemed to indicate the existence of a fairly extensive ionised mass, since it took a full 45-deg. rotation of the beams at both GM3COE and G6CB away from the ENE direction in which both beams had been firing before any appreciable difference was noticed in the signal strengths, GM3COE being S6 and the writer S5.

This contact with GM3COE finally petered out due to a comparatively local G continually coming up in the middle of the transmissions when there were at least 25 kc either side quite clear.

Just after the aforementioned contact G2XK (Defford, approximately 100 miles distant) was heard at R5, S5 and called. He came back to the call with an R5, S4 report and co-operated for a period of 15 minutes in a series of checks which once again showed it to be a Case A contact, communication only being possible when both beams were firing in the same direction.

The next day, after these most interesting tests, G6TD (Coventry, 100 miles NW) was heard R5, S6 when the beam was again pointing ENE. A short call brought him back with an R5, S5 report and resulted in a QSO lasting about 45 minutes in which G5PP at

R5, S7 (also Coventry) joined for the last 30 minutes.

Once again it was found that the area of reflection was apparently quite large and that the signals were horizontally directive, in other words they came under the Case A heading. All three stations were using three-element rotatable beams with indicators and approximately the same power inputs.

There remains Case C—something rare and difficult to check for 'Scatterback," but it was particularly interesting that on the day the above tests were made AP2R called attention to a certain D4 station who had a pronounced echo, who, unfortunately, it was not possible to contact.

The Cause

While at present the writer is inclined to agree with the theories of ex-G2CDI, he cannot help wondering why it has usually been during times of unsettled weather—that is, mild with considerable rain cloud areas extending across England and the European continent as a whole—that the phenomenon appears. Can the same form of temperature inversion which has such considerable effect on VHF reception also cause "Might-Come-Back" conditions on 28 mc?

Conclusion

The whole-hearted co-operation of the stations mentioned (all of whom can and do work all the DX that may be going) was greatly appreciated, particularly as DX was about; they certainly helped to fortify the author's belief that all "CQ DX" operators are not necessarily thinking purely in terms of DX.

G6CB offers no apologies for endeavouring to effect G-GM contacts when the band is open for DX, since the requisite conditions seem to exist only when the 28 mc band is open—apart from his belief that such contacts are often more interesting and quite as hard to achieve as those with R9YL on Rainbow Island.

Unlike G2CDI, the writer does not object to these "Scatterback" conditions prevailing, for apart from making interesting QSO's possible, they also can be very useful in showing if one's intended frequency of operation is clear; under certain conditions it could save quite a lot of QRM.

WANTED FOR WAS

We hear that the Mayor of Coventry, active on 28 mc, requires only Arizona and Wyoming for his post-war Worked All States—his callsign is G6WX, and we hope this note may help to bring them in.

DX COMMENTARY

CALLS HEARD, WORKED & OSL'd

By L. H. THOMAS, M.B.E. (G6QB)

At last we seem to be slipping off the peak of DX conditions. Judging by what everyone says, as well as by our own findings, the latter part of March and most of April have been rather poor for consistent DX working. The 14 mc band has been far too unreliable to count on, day by day, and short skip has been a considerable nuisance. True, many particular days have been very good, with VK and ZL in the early mornings, Asia in the early afternoons, South Africa in the evenings and thousands of W's late at night. But the real stuff has been either down in the third layer or completely missing.

On 28 mc, conditions have been surprisingly good, but, again, unreliable. One has never known whether the band, in the mornings, would yield masses of Pacific DX or very little at all. Later in the day, it has been impossible to predict whether the USA phone band would be the usual howling cacophony or just a wide expanse populated by a few KP4's, W4's and West Indies stations.

In other words, all very interesting still, but hardly thrilling. And just what we should be expecting by now. We are going down the slope, which means, in all probability, that next winter will be terrific for 7 and 3.5 mc, but not exactly colossal for 14 and possibly quite poor for 28 mc.

DX on 3.5 mc

No one expected Eighty to yield quite so much DX this spring, but it continues to be very lively. G8VB (Ealing) remains the uncrowned king of the band, and, of course, handsomely heads the Four-Band DX Table this month. He says that there has been no rush to claim his 813 (see p. 112, April), and is now prepared to double the offer. He will present a pair of 813's (new!) to any amateur, anywhere, who can produce proof of contacts with more than fifty countries, post-war, on 3.5 mc. We shall be glad to see a claim, with cards!

'VB's new one this month was VP2KM, phone on 3845 kc. The VP2 was systematically jammed out by a Spiv with a T4 carrier, and for this reason the other stations standing

by were not able to work VP2KM. All those who rushed to work VP2KR (S9 plus on 3755) caught a crab, as G8VB says that there definitely is no "VP2KR" on 3.5 mc. One of the high-spots of the month's activity on the band was a Round Table with four continents involved! The "members" were MT2E, GD3UB, G3AUO, GW3CYB, VO2BL, W1IIM and PY4BR, with G8VB in the chair. As a tailpiece, G8VB has now received his WAS Certificate for Eighty-Metre Phone, surely one of the outstanding achievements of post-war Amateur Radio.


G3EIZ (Liverpool) is a 3.5 mc specialist, too—witness his score for a few months on the air. His best lately have been VP2AJ (3557 kc at 0515), KP4DJ (3550 at 2330) and VE3AGX (0605). A pirate was heard, using the calls EA4ZR, IIKRM and EA4RS in quick succession—but it seems hardly worth while!

W2QHH ("The QRP W") tells us that he has now worked 51 countries on 3.5 mc with his 17 watts to a 6L6. When he gets all the cards through he'll have a pair of 813's! No less an achievement on his part, though, is to have worked 164 countries post-war, of which 153 are confirmed. He says it is the lack of response from UC, UG, UI, UP and UR that "drags his percentage down." And ZD9AA is patiently awaited, too. Seems to us that W2QHH is nearer to 100 per cent. confirmations than anyone else we know.

14 mc DX

Nothing frightfully sleep-losing has turned up this month. G3ATU (Roker) heard HS1SS, W8QOH/HS and W6YNK/HS all on the same afternoon, but the latter two are both MM's and won't do for country-counting. Other new ones for 'ATU were HB1EO/HE, HH2G and EA8MC.

G5FA (London, N.11) unearthed VU7BU, MD7RGS, VS7PH and ST2PP. G3BMM (Burton-on-Trent) found a funny one in the person of "CB1A," who gave his QTH as "Bouvet in the Atlantic Ocean." He was RST588 with a slight flutter but nothing further was extracted from him. Can anyone help on this?



GW3ALV, Whitchurch, Cardiff, has a completely rebuilt T.1154 as Tx, with the usual PT15's driven in push-pull on 14 and 28 mc by two switched 6L6 doublers; suppressor modulation is used with a 6SN7-6F6 arrangement. Other gear at this station (located in a corner of his garage) comprises a CO and VFO driver, to the left of the transmitter on the top shelf, and a BC-312 as receiver, modified for AC operation.

G2VD (Watford) explored the HF end of Twenty and had a W back to him at once. This W said that AC4YN had been known to show up there occasionally to escape from the QRM. As 'VD remarks, before the war the DX congregated round both ends of 14 mc, and the fact that it is now all at the low end is only a matter of custom. But as a reasonable Band Planning scheme, with some chance of success, appears to be coming into action at last, and by this it is suggested that 14000-14150 be kept for CW only (for the present) we cannot possibly expect freedom from phone up the other end. No reason why we shouldn't explore a little on CW, though!

New ones for G3BNE (London, N.W.3) were KZ5IP, XE2FG and CT3AA. A funny one was W2HPJ/AC, giving his QTH as 600 miles N. of Hong Kong. Prefix slipped, surely? G2ALN (Manchester), who is a newcomer to these columns, has raised YSIGM, VP7NU, OX3MC and CT3MN (all 14 mc phone). He uses a 3-element close-spaced beam.

G8PL (London, N.W.3) worked CR10AC, giving QTH as Koepang (but QSL Box 400, Rotterdam). This was on 14 mc at 1645, the signals being 578 with QSB. Let us hope, with 'PL, that he is genuine.

G2WW (Penzance) divides his time between working 14 mc phone and persuading his XYL-cum-2nd Op that Amateur Radio is a Good Thing. 'WW suggests that a British section of the YLRL should be inaugurated; let's hear from all the YL's and XYL's on this subject! G2WW managed a couple of very snappy WAC's on 14 mc phone, one in 90 minutes and one in 115 on two successive evenings. He also gave VE8MA (Ellesmere Island) his first phone QSO with Europe.

G8KP (Wakefield) figures more prominently in the 28 mc section, but in four nights on 14 mc CW he collected four new ones—VP8AI (2210), VP8AK (2210), ZD9AA (1820) and MD4BPC (2120). G2AVP (now at Mildenhall) has installed himself nicely with a 348-ft. long wire N/S and a 418-ft. wire E/W; from these he contributes a very fine list of DX which includes C3HF (1430), HP1PL (2320), VP9CC (2040), CE7AA (2315), VP8AI (0110), F08AC (0820)—all on CW.

G3ETI (Wirral) asks how one gets out on 14 mc, his efforts up to date being rather unsuccessful. However, being a mere 18 years of age, he adds philosophically that he has another 60 years to play with aerials, and doubtless one of them will work! While working ZB2A, he noted a prowling tom-cat

FOUR BAND DX

| Station | Countries Worked | | | | | | | Countries Worked | | | | | |
|---------|------------------|---------|----------|----------|-------|--------|---------|------------------|---------|----------|----------|-------|------------|
| | 3 5 mc | 7 mc | 14 mc | 28 mc | Total | Power | Station | 3·5 mc | 7 mc | 14 mc | 28 mc | Tetal | Power |
| G8VB | 48 | 42 | 117 | 57 | 137 | 150 | G5FA | 17 | 82 | 115 | 28 | 129 | 100 |
| G6QB | 32 | 67 | 159 | 115 | 182 | 150 | G6XL | 15 | . 41 | 105 | 35 | 127 | 35/100 |
| G3EIZ | 32 | 23 | 28 | 14 | 44 | 25 | G8IH | 14 | 57 | 171 | 30 | 178 | 7/150 |
| G6HL | 29 | 80 | 141 | 124 | 170 | 150 | GC2CNC | 14 | 55 | 134 | 61 | 163 | 10/50 |
| G3AKU | 29 | 44 | 126 | 13 | 134 | 30/60 | G8IP | 13 | 34 | 110 | 62 | 127 | 3/150 |
| G2AO | 29 | 34 | 111 | 32 | 120 | 150 | G8QX | 12 | 18 | 101 | 67 | 124 | 150 Phone |
| ZBIAR | 29 | 37 | 70 | 31 | 86 | 25 | G3CBN | 12 | 44 | 97 | 24 | 108 | 50/150 |
| G6BS | 28 | 93 | 150 | 4 | 164 | 150 | G2DHV | 12 | 19 | 63 | 2 | 68 | 25/60 |
| G2AVP | 28 | 55 | 151 | 32 | 158 | 25/120 | G5GK | 11 | 88 | 116 | 26 | 183 | 150 |
| G3ATU | 26 | 60 | 154 | 63 | 160 | 10/150 | GW3CBY | 11 | 19 | 33 | 3 | 43 | 15/30 |
| ON4JW | 24 | 68 | 190 | 4 | 191 | 35/75 | G8PG | 11 | 28 | 28 | 1 | 40 | 11/14 |
| G2VD | 24 | 41 | 157 | 75 | 163 | 150 | G8LO | -10 | 29. | 110 | 14 | 111 | 140 |
| G2WW | 21 | 31 | 155 | 76 | 165 | 60/150 | GW3ECH | 10 | 9 | 37 | 13 | 46 | 25 |
| G3DO | 19 | 37 | 145 | 96 | 175 | 150 | G2HIF | 6 | 9 | 42 | 34 | 66 | 150 Phone |
| G8VG | 19 | 51 | 101 | 24 | 117 | 60/75 | G2BJY | 4 | 24 | 61 | 85 | 112 | 25 |
| G3ACC | 19 | 5 | 102 | 2 | 102 | 150 | G2VJ | 4 | 12 | 66 | 41 | 85 | 25/150 Ph. |
| G3FNJ | 19 | 24 | 85 | 36 | 100 | 150 | G4CP | 3 | 45 | 178 | 64 | 178 | 150 |
| G4QK | 19 | 26 | 77 | 3 | 81 | 150 | G3DOG | 3 | 24 | 33 | 1 | 42 | 25 |
| G3BDQ | 18 | 26 | 107 | 9 | 109 | 25/150 | G8KU | 1 | 23 | 116 | 36 | 123 | . ? |
| G6BB | 18 | 34 | 89 | 28 | 017 | 10/70 | G6CB | 1 | 5 | 21 | 80 | 88 | ? |

sniffing at the end of the transmitting aerial; when he pressed the key a long scream was heard and the cat has not been seen since; evidence that he has some RF up there!

G6AT (Hampton) has now got going on 14 mc and is piling up such DX as ZD4AB, MI3GH, JA4AF and SU2CR, who was much sought after by all and sundry.

From Overseas

A nice strong overseas contingent, as usual, with some very interesting news. To start with, VK9NR (Norfolk Island) says he is impatiently awaiting the arrival of an ex-ZL amateur out there, so that he can work Norfolk Island! Noel says there are so many FOC members in the Pacific area now (including himself, of course) that they want to arrange a get-together over the air, probably on 7 mc.


Harold Owen of ZD4AM (Tafo) has found conditions none too good, but has worked his first XE and has managed to hear ZD9AA for

the first time. VK2AKV (ex-G3PO) hopes to be active very shortly and will of course be looking for G's. His QTH is in the list.

Waldmar F. Kehler (Husum/Nordsee), who used to write us as an SWL, is now DLIIX and hopes to be active at once. G3DJD (formerly of Brighton) is off to VE6 very shortly and is another who will be chasing G's vigorously.

The state of married bliss has not interfered with Jules Elias of ON4JW, who still heads our Zones Worked list with his phenomenal score of 191 (190 of them on 14 mc!). On 28 mc he has worked only four countries with his 5-watt bantam, but one of the four is VR2 (VR2AQ on CW). Other new ones (on other bands) have been SP5BA, AC4RF, MD4BPC, EA8MC and VK9NR.

ZC1CL (Amman) is past history by now and will soon be "just another G." He managed to squeeze in all 40 Zones during his sojourn in ZC1, with XE1A and AC4RF recently filling



G3AST, Luton, Beds., is operated on 7 and 14 mc. The Rx with an HRO dial is a 16-valve home-built communications superhet with plug-in coils, and a BC-348 is also available. The Tx is 807-35T, with an RC-coupled speech amplifier-modulator running a pair of 845's in Class A.

the two remaining gaps. He adds that the DX world has been rippled recently by VS7AD/VS9 in the Maldive Islands; unfortunately he was operating from a Sunderland flying boat and was not on dry land. ZC1 activity will be upheld by ZC1AZ, a club station with three operators.

Then there's our old friend VQ4CUR (Mackinnon Road, Kenya Colony), enquiring "What is this DX that is waffed so much about in your columns?" Harry continues that it certainly is no longer a matter of distance, because W6 is about as far as you can get from Kenya, and he's worked more than 500 of them with less than 50 watts. Then every time he works G he is told it's good DX, but he's worked more than a thousand of them. On the other hand, relatively next door to him is VQ9, and he has never worked one yet—so that is DX! (What have we always said? "D for Diffculty.")

G3ESG (S.S. Ashantian) did some listening on 3.5 mc CW and 7 mc phone when he was between Gibraltar and the Canary Islands. Thirteen G's were heard on Eighty, and two on Forty-Metre phone. He had a lot of trouble with QRM from Spain and Portugal, but points out that too many G's call CQ' about a dozen times, and by the time they arrive at their call they are lost in QRM.

From Earl Roberts (an SWL in Indianapolis) come one or two interesting points. First, he says TI9BR is a gold-hunting expedition to Cocos Island—28400 phone. Next, VP2SS (St. Vincent) is reported to be on 7110 phone. Thirdly, XEICQ was heard working ZC2AA. The rest of his DX is too numerous to mention and includes practically everything we ever hear on this side!

The DX on Ten

G2XK (Defford) reports for the first time. He uses 28 mc phone only, and has the very excellent score of 3&Z and 126C therewith. Some of his better ones recently have been VP2GE (1900), PK4KS (1400-1600), ZS&A (1700), VU7AF (1300), AC4RF (1100), ZP9FA (1830), DU1AK (1500). Very nice work, too, we should say.

And the same remark applies to G8KP, who lists VP2KM (1730), VP9DD (1400), YN1HB (1450), KH6QV (1850), HC1KV (1440), XE2W (2030), OA4DI (2359), ZS8A (1740) and plenty more. All 28 mc phone.

G2AKR (Manchester) reopens the subject of this mysterious Pietermaritzburg DX Club. If you work five members you are presented with a certificate and some mystic gift. All very intriguing, but we can't yet find anyone who has worked five members!

From G2ALN (Manchester) comes the remark that 28 mc has been very interesting, with VK and ZL coming in the long way round between 2200 and midnight. New contacts for him have been FF8FP, W3CHH/Iwo, ZD2S, HP2RO, ZS3O, ZP5BL and plenty more interesting stuff.

G2VD thinks he picked himself a really nice piece of DX on 28 when he worked his first GW. The latter was a watery S7 in Watford, with 'VD's beam due East, and hardly audible with the beam looking West. 'VD hopes that the CW men will spread out more on 28, and use all frequencies up to 28200. This is precisely what is recommended in the Band Planning scheme already referred to, so let's see some upward creep, please.

G5FA has been trying a vertical folded dipole on 28 and quite likes it. New ones it has brought in are FE8AB, VS9AL, LU8NA, UA9CC, PY4TI, VP2AJ—and 'FA is well off towards his WAS on the band.

DX QTH'S CE3IO Maj. H. L. Hart, Corps of Engineers, US Army, Santiago. Gutierrez, Santa Cruz, CP6FB Adam Bolivia. P.O. Box 176, Funchal, Madeira. CT3MN CR7IZ Rutilio Graca, Box 579, Beira, Portuguese E. Africa. HH2W Box 117, Port-au-Prince, Haiti. HP2RO Box 481, Colon, Panama. APO 328, c/o PM, San Francisco, JA2AF California. LZ3SD Box 49, Sofia, Bulgaria (?), ST2WB John Birch, Juba, Anglo-Egyptian Sudan. VK2AKV A. Kelsall, Corner Page and Collins Streets, Botany, N.S.W. VK9FD c/o Dept. of Civil Aviation, Norfolk VK9GM VK9YT Island. VP3MCB H. McCombe, Mackenzie City, Rio Demerara, British Guiana. VP3TR APO 857, c/o PM, Miami, Fla. VP6PC Box 116, Barbados, B.W.I. VP6SD Box 252, Barbados. VS9AH J. B. Halton, No. 8, Bungalow, Ras Morbut, Aden. VU4CN Sgt. Forsyth, Nicobar Det., via RAF Changi, Singapore. W3CHH/Iwo APO 264, Unit No. 1, c/o PM, San Francisco. W4AXC/C6 R. E. McLarney, 3961 Illinois Street, San Diego, California. YS1A J. E. Alcaineh, Calle Arce 136, San Salvador. YU5RP Post Box 180, Ljubljana, Jugo-Slavia. ZD2S Radio Officer Sherwood, c/o West African Airways, Lagos, Nigeria.

G3ATU remains mostly faithful to 14 mc, but on 28 he raised HR1MB on phone and three HC's on CW.

What about 7 mc?

Very few notes about 7 mc this month, and mainly moans at that. First, from G2FXA (Stockton-on-Tees): A station on 7131 kc calling "CQ, CQ, CQ, Test, Test, Test." Long pause. Then more of same. Pause. Then still more. 'FXA says this continued from 1102 until 1150 without a break! He just sat there listening, hypnotised by the performance, and wondering who was mad—the fellow transmitting, or himself for listening.

Another moan from G2FXA—these nets and the behaviour of some of their members. They seem to regard the frequency (which they have appropriated and made unusable by anyone else) as their sacred territory. So if, during a gap, another station innocently wanders on to or near the frequency, such a chorus of imprecations greets him that he is probably scared off the band for weeks. As 'FXA says, it's a bit hard on a fellow with one crystal, who can't wait for hours because some senseless multi-way natter happens to be on the same frequency.

Now to quote from G6XY (Bigbury-on-Sea): "At the HF end is a round table of over-modulated phone stations carrying on a contact which features several giggling females and consists mainly of comments in very bad taste. The subject of radio is not mentioned. Tuning down the band I hear one or two stations trying to carry on a contact in the face of suchlike opposition, and to crown it all I have just heard some fool announce, after ten minutes' whistling, singing, chimes, hooters and so on, that he is going to call 'Canada Quebec'." We agree with G6XY that this is a moan that one simply has to air.

Our old enemy "Phone-Phoolery" has crawled out of the mud and is raising its ugly head in no mean fashion once more. It is one of the worst and most insidious enemies of the true spirit of Amateur Radio; all sorts of people hear it going on, and their idea of amateurs is conditioned by what they hear—not by all the useful stuff that they don't hear. For Heaven's sake, some of you sensible types get cracking and lam in to these lids—on the spot, on the air—and tell them what you think of them. It's the only way of producing any effect.

The only other news of 7 mc is from G5FA, who worked MP4BAD and YIIFC one evening, and managed to find W6PUZ and W6BVM between 0645 and 0700 one morning.

Miscellany

G2PL (Wallington) is to be congratulated

on his terrific achievement of 200 Post-war Countries Confirmed, which he reached with the arrival of cards from VU7AF and KH6VP/VR4. Peter says he hopes this is the first in Europe; so far as we know, no one else is anywhere near it.

The previous holder of G6KQ writes a sarcastic little note saying that pirates will no doubt be interested to learn that the call is now "vacant"—so we may even hear a G6KQ working a G6KQ with other G6KQ's lined up!

G3BEX (Southwick) writes to say that after G3PU's Transatlantic on 1.7 mc he hopes that the DX aspirants will keep some sort of order up there. On the same subject, we hear from W2QHH (Hamilton, N.Y.) that he intends to work some of us next season with 10 watts at his end (same old 6L6!) and that he has his 270-ft. wire ready for the fray. Likewise W1BB, of pre-war Top-Band fame, has his rig all tuned and tested and ready to start up again; but not with 10 watts in his case!

GW3CBY (Swansea) hopes we will turn the Four Band Table into a Five Band affair, to encourage more use of the Top Band. This is really a two-edged sword, you know—lots of happy users of the Top Band have a dread of finding it suddenly invaded by DX-hunting spivs. We'll see what happens when the winter DX season starts. If W's and VE's are workable we shall just have to include it.

A long letter from G5LH (Horbury),

ZONES WORKED LISTING POST WAR

| Station | z. | C. | Station | z. | C. |
|---------|---------|--------------|---------|------|-----|
| Phone a | Phone a | Phone and CW | | | |
| ON4JW | 40 | 191 | G2B.IY | 35 | 112 |
| G6OB | 40 | 182 | G3FNJ | 35 | 100 |
| G4CP | 40 | 178 | , , , | | |
| G8IH | 40 | 178 | G8PL | 34 | 109 |
| G3DO | 40 | 175 | G3BNE | 34 | 92 |
| G2WW | 40 | 165 | ZB1AR | 34 | 86 |
| G3ATU | 40 | 160 | | - / | |
| G2AVP | 40 | 158 | G2FYT | 33 | 100 |
| ZC1CL | 40 | 136 | | | |
| G8IP | 40 | 127 | G3CVG | 31 | 106 |
| | | | G3ACC | 31 | 102 |
| G2VD | 39 | 163 | | | |
| VS2CH | 39 | 153 | Phone | only | 1 |
| G3AKU | 39 | 134 | Thone | Omy | - 1 |
| G2AO | 39 | 120 | G2ZB | 39 | 160 |
| G5MR | 39 | 116 | G2XK | 38 | 126 |
| GoPJ | 39 | 87 | | | |
| G5FA | 38 | 129 | G3DO | 37 | 141 |
| G8KU | 38 | 123 | | | |
| | , , | | G8OX | 35 | 124 |
| G6FB | 37 | 102 | G2ALN | 35 | 120 |
| GC2CNC | 36 | 163 | G6CB | 32 | 88 |
| G6BB | 36 | 107 | | _ | |
| GM3CSM | 36 | 107 | G2VJ | 31 | 85 |
| | | | 1 | | |

chiefly on the subject of 3.5 mc, of which he is very fond, laments the promiscuous spreading of foreign phones on the band. Only about the first 50 kc seems to be immune, as he says. 'LH has received his cards from VK5KO, ZCSPM and ZB1AR, and his country total on Eighty is now 34.

G8QX (Malvern) takes us up on the numbers of VK's and ZL's worked; on phone only he claims 201 VK's and 50 ZL's. 'QX was lucky enough to winkle out VU7AF on 28 mc, also ZS8A, VK9GW, PK4KS and other nice ones.

G3BMM (Burton-on-Trent), commenting on the fact that Newfoundland is no longer a separate country, asks whether contacts made prior to the "fusion" are still counted. We just don't know the answer to that one yet, and it's not a thing we can settle with a masterly stroke of the pen—so wait a bit. The ZC6/ZC8/4X4 business also wants sorting out.

GM3CSM (Rutherglen) has managed a 28 mc WAC on NBFM phone, but is building a new transmitter for next season with 150 watts AM, complete with 2500-cycle filter, clipping and all that. His two chief moans are (a) lack of CW activity on 28 mc and (b) "key-sitters" on 14 mc.

Ode to a Pirate

Heart-cry from G3ELO (Droitwich):

OM, your sigs are quite FB,
I've heard you 579,
But, most disturbing fact of all,
The call you used was mine!

Good Old Days

A very interesting letter from C. A. Wood (Preston Brook) invokes memories of the early days. He has kept a pile of old periodicals, and has dug out from them all sorts of reports of early first contacts and other historical events. For instance November, 1924: G2OD heard working Australian A-3BQ (90-metre CW). A listener, F. Walker, reported receiving A-3BQ and A-3ME, in addition to 200 US amateurs, his best being U-7FR in Medford, Oregon.

April, 1925: U-1XAM and U-1ANA announcing high-frequency tests on 21 metres to test a new theory of high-angle radiation. October, 1925: G2NM reporting first UK-India contact, on 90 metres. December, 1925: G2OD reporting first UK-China contact, on 44·5 metres, both phone and CW. July, 1926: Report of a "three-continent talk" by G2LZ, U-1AAO and Z-4AM (New Zealand) at 0500 GMT—probably on 45 metres. March, 1927: Announcement that a station in Tristan da Cunha had been licensed with the call GO-9ZZ.

And so on, and so on.... Happy Days! In a recent chat with G2KF (Edenbridge), he reminded us that one used to think nothing of listening all night without hearing a single signal of any kind, on the off chance that one wee sound would suddenly appear, and might turn out to be an Australian or something equally exciting. We would rather care for a Time Machine—provided we could take our

present-day Rx and Tx back with us! So that's about the size of it for this month. Please note that the deadline for the June issue is rather early; to be precise it is first post on May 11. So please have those letters, claims and everything in by then, addressed DX Commentary. Short Wave Magazine, London, S.W.I. Good Luck, Good Hunting—and may you hear all that you work! 73 and BCNU.

FIRST CLASS OPERATORS' CLUB

Reference in "DX Commentary" in the Magazine to some of the achievements of members of the Club shows that FOC activity is by no means confined to the 3.5 mc band, as some would suppose. And now comes news that the first two DXCC awards made by the A.R.R.L. to G3's go to G3AAE and G3ATU, both FOC members, who hold the only two such certificates yet issued to G3's.

FOC Emblem

The Club's own emblem, as appearing on this page, has been in use for some two years and the design has been registered. It can now be obtained in three forms—as a rubber stamp, as a block for printing QSL cards, and as a lapel brooch. Members wishing to obtain the emblem for any of these purposes are referred to Circular Letter No. 22 and the Club by-rules, which should be in the hands of all members.

There has been some unavoidable and much regretted delay in getting out the new full list of members with their QTH's, but it will be distributed as soon as it is received from the printers.



President : GERALD MARCUSE, G2NM

Hon. Secretary: Capt. A. M. H. FERGUS, G2ZC

DX Membership

This is increasing steadily, and there is talk of a Pacific Net on 7 mc for FOC members in those parts. VK9NR, on Norfolk Island, is particularly anxious to work G's, but his task is to penetrate the screen of W's all busily engaged in trying to work him—these "lucky" rare DX stations!

Club Dinner-1949

Provisional arrangements are now in hand for the second annual FOC Dinner in the autumn of this year; it will be held on the Saturday of the Amateur Radio Exhibition, in London. From the volume of support already promised, it is beginning to look as if a

venue with more accommodation will have to be sought. So that the necessary he made enquiries can members are asked to notify the Honorary Secretary they think they have a reasonable chance of being there on Saturday, November 26, in order that a rough estimate can be obtained well in advance. Last year, accommodation was stretched to the limit.

Election Notice

In accordance with the Rules of the Club, the following are declared elected to the active membership list of the FOC:

- G. Haylock, G2DHV (London) P. Sawyer, G3BYF (Croydon) G. Openshaw, G2BTO (Bolton) F. Aughtie, G6AT (Hampton Hill)
- H. Sear, G3CSH (Chipping Norton)
 J. C. Egerton, G8MU (Ipswich)
 H. T. S. Jeal. G8HH (Reigate)
 E. Orchard, G3PU (Weymouth)
- T. Arnold, G3AW (Oldham)
 E. Karlsen-Klevfoss, LA5B (Sarps-
- borg)
 P. B. T. Cutler, G3DAO (Beaconsfield)

All correspondence regarding the First Class Operators' Club should be addressed direct to the Honorary Secretary, Capt. A. M. H. Fergus, G2ZC, 89 West Street, Farnham, Surrey.

The Short Wave Magazine covers the whole field of Amateur Radio

Building a Fifty-Footer

And Raising It!

By W. R. JOSS (G2AJ)

WHEN the great awakening took place in 1946, the writer decided that, although only being in possession of an average suburban garden, something a little more ambitious than the usual 30-35 ft. pole was required to support the various aerials which were bound to be needed.

A steel sectional mast will give 50 ft. and more, but this requires guying; as the space available from the house to the bottom of the garden was only 75 ft. and all this would be wanted for roof-length, the possibility of having a number of guys was out of the question.

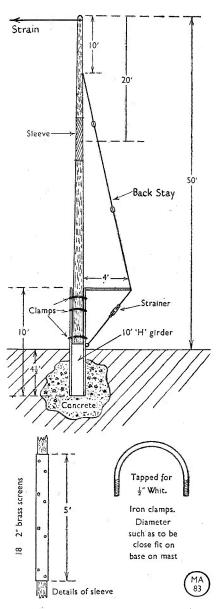
Two other schemes appeared to be practicable: Either to find a suitable 50-ft. pine which with adequate base fixing might be self-supporting (hence no guys); or to construct a lattice tower. The latter would undoubtedly be the ideal solution, but with only 75 ft × 35 ft. of space available, a 50-ft. tower appeared rather unwieldy. Apart from the probability of arousing comment by the neighbours it tends to be rather expensive, even if the necessary material is available (this being 1946, it was not); so this idea was forgotten.

Efforts were next made to find a suitable 50 ft. pine, but even this proved difficult and the only ones discovered were scaffold poles belonging to a local builder who, in spite of much persuasion, would not part! Thoughts were now turned to other possibilities, and eventually it was decided that it should be possible to get the extra height required with an extension on top of, say, a 30- or 35-ft. pole, the question being in what way a secure joint could be made. After much thought the following method was evolved, and as the mast is still standing after three years the writer feels that it can now be recommended to readers whose circumstances are similar.

Construction

The accompanying sketch shows the final arrangement and little description is necessary. Two separate pine poles were obtained, one 30 and the other 20 ft. long. The base of the larger was about 7 in. in diameter, whilst the top of the shorter one was about $3\frac{1}{2}$ to 4 in. Junk yards were searched and a 5-ft. piece of $4\frac{1}{2}$ in. diameter steel sleeving was unearthed. This was used to effect the join. This sleeve was found to be a tight fit over the top end of the 30-ft. section and it was forced on to a

depth of $2\frac{1}{2}$ ft. Next the bottom end of the 20-ft. section was planed down so that it also was a tight fit in the sleeve. Prior to assembly



Illustrating G2AJ's ideas about building a 50-ft. mast to be capable of standing without an extensive guying system.

the sleeve had 18 ¼-in. holes drilled in it, spaced equally in spiral fashion throughout its length, and after connecting the sections together 18 2-in. brass screws were inserted to complete the joint.

Mounting and Erection

As no guys were to be used it was essential to have a really secure foundation for the base and with this in view another junk-yard search was undertaken. This eventually produced a 10-ft. length of "H" girder which appeared to weigh some tons and required a lorry to move it to the writer's QTH. However, it was just the thing for the job. A five-foot hole was dug, the end of the girder inserted and the hole completely filled with concrete, the girder being steadied and checked with a spirit level before the concrete hardened. Prior to this the girder had been drilled to carry the U-shaped clamps which were to secure the mast after erection.

Having allowed plenty of time for the concrete to set (a week in the writer's case) everything was ready for erection of the mast itself. It may be recorded here that this task took place one very cold Sunday afternoon in January, 1946, with snow on the ground! Furthermore, apart from the anxious author of this note, none of the eight people who assisted were the least bit interested in Amateur Radio! The erection was not an easy job, especially in a small garden, and eight helpers were certainly not too many. Five of them remained in the writer's garden, while three went into the garden behind and controlled

two ropes attached to the mast ten feet from the top; these were to prevent any tendency on the part of the mast to sway sideways whilst it was being raised. The raising was carried out by the five operators with the aid of an extendable ladder and two clothes' props lashed together in the form of scissors. The "scissors" were inserted under the mast first, and then as they were progressively moved along towards its base the ladder followed in a similar manner. As the mast approached the vertical position the three helpers on the back ropes were able to play a more effective part in the proceedings and finally supplied the last amount of effort to get it vertical. As soon as this happened, the U-clamps were quickly inserted and made secure.

Some time later a back guy was added to counteract the pull of the aerial and the final set-up is shown in the sketch, a piece of angle girder being attached to the top of the "H" girder to provide an anchor point for the guy. This guy is just sufficient to prevent the top of the mast tending to bend when an aerial is pulled fairly tight.

Conclusion

The mast has now stood for 3 years to all the weather that a location 200 ft. up can provide, although the writer will not deny that the sway observed at the top during some of the early gales did give rise to certain misgivings! However, it continues to stand and weather well, no doubt partly due to the many coats of creosote which it received before erection.

Checking His Modulation

Receiver CRT Connection the Easy Way

By H. F. BURTOFT (G8LO)

NE of the most fascinating things to have in the station is a cathode-ray tube connected to the receiver, so that the modulation percentage and general characteristics of incoming telephony transmissions may be observed. This is easily done if one has available am oscilloscope complete with a suitable amplifier. Note the term "suitable amplifier." It must be one capable of handling frequencies of the order of 455 kc with negligible phase shift. This requirement is met by a number of commercial instruments, (though by no means all!) and suitable amplifiers can be constructed. The writer,

however, thought it would be a good thing to dispense with the amplifier altogether, and after a number of experiments the arrangement shown in the diagram was evolved.

Receiver Connection

The tube used is a G.E.C. E/4103-B-4 with a 1½-in. screen, though of course other tubes may be used quite satisfactorily. With an HT supply of 400 volts the Y-plate sensitivity of this tube is 4.5 v/mm, so that for adequate deflection an IF voltage of the order of 30 or more is required. The voltage available across the secondary of the last IF transformer of receivers of the kind normally used is only a few volts, and when applied directly to the Y-plates does not give enough deflection to form a trapezoid of reasonable size. The additional tuned circuit LI/CI overcomes the difficulty, and a deflection of up to 1 cm. can be obtained, depending on the efficiency of this circuit. One winding of a standard IF transformer, with the normal trimmer or iron-dust core, is used and the output is fed

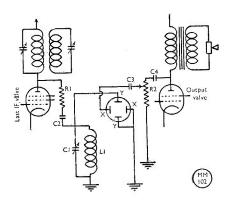
to the 'scope by means of coaxial cable, though standard screened lead is also quite effective. In the writer's case, a Pye socket was fitted to the side of the receiver (an HRO), and the additional components fitted in the receiver itself, so that a neat arrangement resulted. The last IF transformer should, of course, be retrimmed.

A trapezoidal figure is obtained, but it is not proposed to discuss the interpretation of the pattern which will be observed, as this subject has been adequately dealt with in the Magazine (December, 1948).

In addition to the HRO, this system has also been tried and found completely satisfactory on a CR100, an SX28, an AR88D and AR88LF (but remember that the IF of the latter receiver is 735 kc).

Precaution !

One word of warning! You are unlikely to meet with any snags in connecting a 'scope to your receiver using this system, and when giving a report to another station, be very honest—but very tactful. Far better to be a station which others like to work for an accurate report from your 'scope, than one which they avoid for the same reason!



Connecting a cathode-ray tube into the receiver for observing the characteristics of an incoming signal; G8LO explains this circuit in the accompanying text.

Table of Values CR Tube Connection to the Receiver

C1/L1 = See text C2 = 300 $\mu\mu$ F C3, C4 = 0·1 μ F R1 = 50,000 ohms R2 = 500,000 ohms

EDDYSTONE SPEED KEY

Magazine Report

THE semi-automatic or "bug" key has long been accepted by the keen CW man as more of a necessity than a luxury. Even hardened brass-pounders may be heard sending Morse which, while it cannot be criticised from the point of view of sending, has that slight trade-mark which characterises the "bug."

For this reason we welcome the fact that a very good one—the Eddystone Speed Key—is available on the home market, and competes extremely well in quality with the best that have hitherto found their way into this country from America. It possesses, in fact, certain features which are absent from the American keys, notably its smart stream-lined case with a chromium-and-crackle finish. It is the only enclosed semi-automatic key that we have come across.

Contacts are of the heavy-duty type; the parts of the movement are all of good heavy brass (brass-pounders please note!); and the paddle or handle has an unusual but very comfortable feeling about it. It is so designed that either left-handers or right-handers may feel comfortable on it.

We experimented with the weights, of which

there are one large and one small, and found that with the small weight only we could obtain a speed range of 12 to 28 w.p.m. With the large weight added there is hardly any limit to the slowness of sending; and with the two weights removed the upward limit must be well past the ability of even a competent wielder of bugs. Thus, from the speed point of view, the flexibility leaves nothing to be desired.

The shorting switch, incorporated in the side of the key, is a great convenience, and the whole instrument weighs enough to stand firm on its rubber feet without being screwed down to the bench or table. Altogether a worthy addition to the well-equipped modern station.

SALFORD CRYSTALS

The latest list of G.E.C. Quartz Crystal Units, issued by Salford Electrical Instruments, Ltd., Peel Works, Silk Street, Salford, 3, Lancs., shows a wide range in eleven different types for frequencies between 800 cycles and 15 megacycles, in mountings ensuring permanence and a high order of accuracy. Of particular interest to amateurs are types BA, DA and EA for the range 5-15 mc, which can be obtained in six different mountings, including international octal and B7G, B8G style bases.

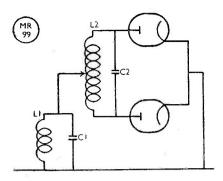


Fig. 1. Two diodes connected to an asymmetric circuit L1/C1 and a push-pull circuit L2/C2.

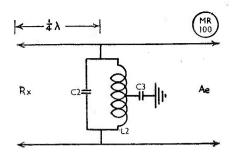


Fig. 2. Using part of the aerial feeder line as a blocking filter for the unwanted asymmetric voltage.

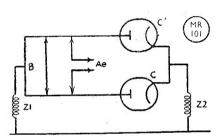


Fig. 3. A variation on Fig. 2., where the aerial feeder connection is taken to points on the input circuit having minimum asymmetric voltage.

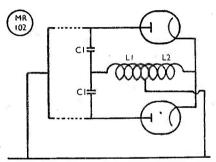


Fig. 4. A basic converter circuit with Lecher wire input, free of asymmetric voltage.

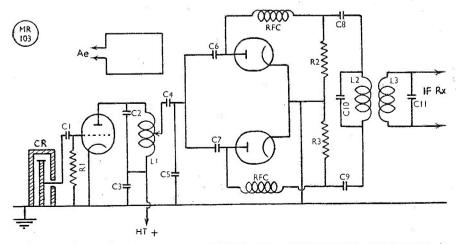


Fig. 5. Complete practical circuit for a diode converter stage, using a cavity resonator (CR in the diagram) in the grid of the oscillator, an arrangement very suitable for frequencies around 300 mc.

An excellent article in a recent issue of "Philips Research Reports" discusses, with a full mathematical analysis, some VHF converter circuits which will be new to amateurs. A precis of this article appears below, with due acknowledgements to the source and the original author, A. Van Weel, of Philips, Eindhoven, Holland.—Ed.

VHF Mixer Circuits

Diode and Triode Push-Pull Converters

Précis by E. J. WILLIAMS, B.Sc. (G2XC) from Philips Research Reports, Vol. III, No. 3

▲ MONG the advantages of push-pull mixer stages at VHF are smaller input capacity, higher input resistance due to shorter interelectrode leads, and easy coupling to a symmetric aerial system. Three frequencies are involved in any mixer stage-signal, local oscillator and intermediate-and for push-pull mixing two of these must be applied in pushpull and the other asymmetrically, i.e. in parallel. In diode and triode mixing valves both signal and oscillator voltages must be fed to the same electrodes, and for good efficiency it is desirable to tune the input to both these frequencies. This can be done by applying the signal voltage in push-pull and the oscillator voltage in parallel (Fig. 1).

DIODE MIXERS

In the case of diodes three circuits tuned to different frequencies must be connected to the same electrodes, but as the IF circuit does not affect the signal-frequency circuit it will be omitted in the initial considerations.

Aerial Coupling

Coupling the aerial to the signal-frequency circuit presents a problem as unless precautions are taken the aerial will become part of the local oscillator circuit and, besides radiating the oscillator frequency, can cause instability of this frequency. If symmetry is sufficiently maintained, inductive coupling of the aerial will prevent this, but in practice this may be difficult to achieve and other means have to be employed.

A filter to pass the signal frequency, but block the oscillator frequency can be included in the feeder. This can consist of coils and condensers, but more neatly, part of the feeder may be used as a $\frac{1}{4}\lambda$ system ending in a virtual short-circuit. This is shown in Fig. 2, where L2C2 is tuned to signal frequency and C3 tunes the leakage inductance of L2 to oscillator

frequency. The filter can be repeated for better effect.

Another method is to connect the feeder to points of the input circuit which carry no local oscillator voltage to earth. Thus in Fig. 3, which uses a Lecher wire tuning circuit at signal frequency, the impedance Z1 must

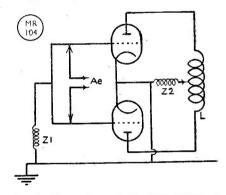


Fig. 6. Circuit for a push-pull triode converter, as discussed in the text.

tune so that the circuit to the left of AA' is series resonant at oscillator frequency. Z2 is then required to tune the whole asymmetric circuit to oscillator frequency. This means that the circuit to the right of AA' is also series resonant. Z1 will be capacitative but Z2 will depend on the inductance between AA' and C, and the capacity of the diodes.

Yet another method is to free the whole input circuit of local-oscillator voltage by making the input electrodes of the mixer valves free of this voltage. A suitable circuit is shown in Fig. 4, where the ratio C1 to Cd (diode capacity) equals the ratio L2/L1. This

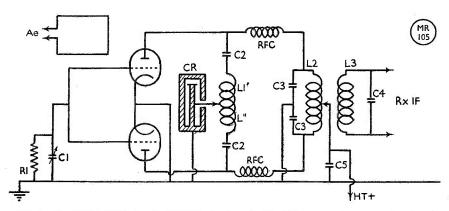


Fig. 7. Complete circuit diagram for a triode converter, using a cavity resonator for frequency stability

method has the advantage of being independent of frequency.

Coupling Oscillator and Mixer

Although either inductive or capacitative coupling may be used between local oscillator and mixer, with the former it may be difficult to prevent undesired coupling between the oscillator and the push-pull input. This results in the oscillator voltage being applied symmetrically to the diodes and a consequent reduction in efficiency. With capacitative coupling screening is simple and adjustment easy. A complete circuit for such a mixing stage is given in Fig. 5. The coupling condenser C4 is tapped well down the oscillator circuit, as only a small amount of coupling is

required. The oscillator is stabilised by using a cavity resonator CR in the grid circuit. The signal frequency circuit is a parallel wire type and is connected to the diodes via C6 and C7 which block the IF. The chokes RFC pass IF but block VHF. L2C10 is the IF circuit, C8 and C9 being DC blocking condensers. C5 tunes the asymmetric circuit to oscillator frequency. To avoid any appreciable symmetric voltage input at this frequency, the IF should be not less than $\frac{1}{20}$ of signal frequency.

TRIODE MIXERS

Much of the foregoing applies equally well to triodes, but triodes present several additional possibilities. Positive feedback at signal frequency may be introduced to improve

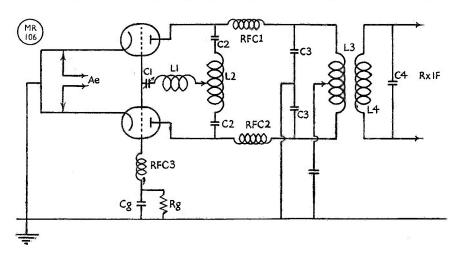


Fig. 8. A grounded-grid triode converter stage, some points regarding which are covered in the article.

signal-to-noise ratio in the output. This can be achieved by inserting a suitable inductance in the anode circuit. Such feedback must not be sufficient to cause oscillation at the signal frequency. If, however, feedback is arranged for the asymmetric circuit then the mixing stage can become its own local oscillator. Fig. 6 shows feedback in both circuits, L being that for the signal frequency, and Z2 for the oscillator frequency. The same idea may be employed using grounded-grid triodes.

In Fig. 7 is given a complete circuit for selfoscillating grounded cathode triodes. tunes the oscillator frequency, while C2 blocks the IF and L1 provides feedback at signal frequency. The chokes RFC block the VHF and the split condenser C3 acts as VHF by-pass. Fig. 8 is a grounded-grid circuit in which the chokes RFC1 and RFC2 are of such values that their ratio equals the ratio Cak/ 2Cgk of the triodes. This results in no oscillator voltage appearing between cathode and earth, and hence none in the aerial.

Noise Level

Local oscillators may cause an increase in the noise level of a mixer stage due to the generation of noise voltages over a wide range of frequencies. These will obviously be greatest at frequencies near the oscillator frequency and will be impressed on the mixing valves together with the desired oscillator voltage. Components of noise voltage in the signal, image and intermediate frequency bands will all add to the noise level in the output of the mixer. The effect will be more pronounced when signal and oscillator frequencies are close. In the self-oscillating mixer stages there is no separate oscillator valve, so this additional source of noise does not exist.

Frequency Areas on Two Metres

Plan for Easier **Band Searching**

By I. PAUL (G3CYY)

OST operators working on 144 mc will agree that it is difficult to tune carefully through the 2 mc width of the band after a CQ call. Finding stations is also made more difficult by the fact that the uni-directional beam aerials in use at most stations make it necessary to point the beam in one direction, search the band for signals, then move it about 30 or 40 degrees and search the band again. All this, of course, takes time, mainly due to the fact that there is two megacycles to be covered. Consider how much easier it would be if the station operator knew the part of the band in which to look for stations from a given direction. That then is the basis of the suggestion made here.

The Plan

It is that the British Isles be divided into ten zones, each zone having an allocation of 200 kc within the two-metre band limits. An operator would thus be able to beam in a certain direction and know in what part of the band to look for stations in the zones at which his beam was pointing, e.g. a station in zone I desires to contact stations to the north in Our contributor puts forward an ingenious and carefully thought out band-planning suggestion to solve the present difficulty-likely to become more acute in the future-of searching the 145 mc band quickly enough and sufficiently well to ensure that no call is lost due to the time factor. His plan has several obvious advantages and provided the co-operation of the majority can be secured, should be workable to mutual benefit. VHF operators are invited to express an opinion to G2XC of "VHF Bands," saying whether they would fall in with this arbitrary division of the band if the plan is generally accepted .- Ed.

zones G and E. He would aim his beam in that direction and call CQ G/E, searching for replies in the band 144.6 to 145.0 mc. Similarly, a station in Devon would call CQ H/J when looking for contacts from the East and would search from 145.0 to 145.4 mc. A glance at the map will make this clear.

Supposing you hear G3—— calling a DX station; provided you know the location of the station being called, instead of searching the whole band you have only 200 kc to cover in order to find the distant station.

A list of the proposed zones and the counties they include is given herewith.

Isle of Man.

Ireland.

Zone A: 144.0 to 144.2 mc

Zone B: 144.2 to 144.4 mc

Zone C: 144.4 to 144.6 mc Inverness, Aberdeen, Angus and all counties farther North. Argyll, Perth, Fife and all

counties South to the Border. Cumberland, Northumberland Durham, Westmorland, Lancashire, Yorkshire and the

Zone D: 145.8 to 146.0 mc

Zone E: 144.6

to 144.8 mc

Cheshire, Derby, Notts, Lincolnshire, Rutland, Leicester, Warwick and Stafford.

| Zone F: 145.6 to 145.8 mc | Flint, Denbigh, Shropshire, Worcester, Hereford, Mon- mouth and all counties to the West. |
|------------------------------|--|
| Zone G: 144.8 to 145 0 mc | Northampton, Bucks, Hertford, Bedford, Hunts, Cambridge, Norfolk and Suffolk. |
| Zone H: 145.2 to 145.4 mc | Dorset, Wilts, Gloucester, Oxford, Berks and Hants. |
| Zone 1: 145.4 to 145.6 mc | Cornwall, Devon and Somerset, |
| Zone J: 145.0 to 145.2 mc | Essex, Middlesex, London, Surrey, Kent and Sussex. |

In drawing up the plan several points had to be taken into account: It was necessary to provide adequate frequency space to accommodate all the stations in one zone without causing mutual interference locally. cordingly, the zones in Southern England are smaller than those in the North. It was also desirable that all zones in a certain direction should fall in a straight frequency run to avoid having to hop from one part of the band to another when searching for stations in that direction. The geography of the British Isles helped this to some extent, but obviously it is not possible to provide a straight frequency run in every direction from any point in the British Isles. However, the plan is a fair compromise and necessitates a minimum of frequency hopping. The zone boundaries have been decided on a county basis in order that there will be no confusion about the zone in which a station is located.

The Snag

Obviously the big difficulty will be in acquiring a crystal for use in one's particular zone. The answer is to grind the present crystal if possible, or to exchange crystals through the "Xtal Xchange" column of the Magazine. A further alternative may be the use of the G.P.O. "rubber crystal" circuit,



G3CYY's proposal is shown in this sketch map, giving the geographical areas by frequencies. As explained in the text, county boundaries are taken for each area.

with which it is possible to change the fundamental by some tens of kc.

Conclusion

That is the plan. It may not be perfect but at any rate it offers a much more workable system than the present one. Any ideas you may have, whether for or against, will be welcome, but please don't read this and say "Oh well, let's wait and see what the others do about it." Make your views known to the Magazine because any plan, if adopted, will have to be agreed upon by the majority of VHF operators in these Islands.

THE COMMANDER MANUAL

For those interested in the Radiovision Commander, an excellent booklet (of course supplied to purchasers with the receiver itself) is being made available to prospective customers who may wish to have full details of the Commander before ordering one. This booklet is offered at 5s. and can be obtained on request, with remittance, to Radiovision (Leicester), Ltd., 58-60 Rutland Street, Leicester, who also inform us that they are getting excellent reports on the Commander from readers who already own one.

BRITISH INDUSTRIES FAIR

This great Exhibition of British manufacturing resource and scientific achievement, which has become the world's leading trade

fair, is being staged in London and Birmingham during May. It will attract buyers from every part of the globe, and big business will be done in many languages. As usual, there will be a large radio section, with most of the leading firms in the industry represented.

ULTRASONIC RESEARCH

In an interesting note on ultrasonics as an aid to science and industry, Mullards outline the several ways in which an ultrasonic generator can be employed. Under the heading of chemical change, it has been found that the normal 10-year period for maturing whisky can be "considerably reduced." It is much to be hoped that the practical application of this important development will be pressed forward with the utmost vigour.

VHF BANDS

By E. J. WILLIAMS, B.Sc. (G2XC)

Improved Conditions—
Increased Activity—
New Distances Covered—
Two-Meire Achievement Tables

/ITH the general improvement in propagation conditions for 2-metre working, more and more reports of its peculiarities are coming in. For instance, GM3OL (Dumfries) remarks that during the good spell at the end of March, he found fading much more prevalent and deeper on stations at 100 to 150 miles than on the Cheltenham stations at 230 miles. In the same circuit, G2OI (Manchester) says that in spite of beaming on GM3OL he was unable to hear him, even though at the same time he could read signals from G5BM, G5JU and other southerners off the back of his beam, while these stations were working GM3OL. G3BY (Ashton-under-Lyne) reports the same. G2OI wonders whether the Cumberland Hills are responsible, the atmospheric bending being insufficient to bring the signals down into the Manchester area, although capable of getting them to Cheltenham. In support of this he mentions that G3DA, in Liverpool, who has a run to G3BW and GM3OL clear of the hills, is able to receive them.

Farther south, G2NH (New Malden) overheard G3DEP (Ryde, Isle of Wight) working G2IQ (Sheffield) and giving the latter an S8 report; but in spite of turning his new 8-element stacked array, which is 60 ft. up, on to G2IQ, the latter's signals were inaudible in New Malden! It might also be added that they were inaudible at G2XC. While not being too familiar with the topography around New Malden, so far as our own location is concerned we are becoming more convinced every day that the South Downs are doing for us just what the Cumberland hills are doing for G2OI and the Manchester group. And in fairness to G2NH's new array we must record that he hears G2CPL (Lowestoft) at S5 when G6VX (Hayes) cannot hear the slightest sign of the East Anglian—so there is nothing wrong with that beam!

As will be gathered from the foregoing, some very interesting new GDX contacts have been made on Two. GM3OL reports that the first sign of the improved conditions came when G5BM (Cheltenham) replied to his CQ on the evening of March 28. The path remained open until April 1, on which date GM3OL also worked G2MA (Sheffield) and G5JU (Birmingham). On March 30, the contact with G5BM was made on 'phone at S6. G4LX has also heard GM3OL in Newcastle.

G3EHY (Banwell) provided a muchneeded Somerset contact for many during the same good period, and a series of tests with G2NH showed that the path to London was open at all hours of the day, and, in fact, was sometimes better during the day than at night.

G5BM found the London path so good that on one occasion he counted no less than five stations calling him after a QRZ? So the two-metre band is well away again.

Station News

DL2CH (ex-G2HIL) writes from Buckeburg, where he has a good VHF location. He is hoping to put a signal into this country before long. Two transmitters are available;

TWO METRES COUNTIES WORKED LIST Starting figure, 14 From Fixed QTH only

| Worked | Station |
|--------|---|
| 26 | G3BLP, G5MA |
| 25 | G2AJ (101), G2AXG |
| 23 | G2ADZ, G2IQ, G2MR (110), G2NH (122), G3APY, G4LU |
| 22 | G5MI (108) |
| 21 | G2CIW, G5BM, G6NB |
| 20 | G2NM, G5NF |
| 19 | G5RP |
| 18 | G5BY, G6PG |
| 17 | G2XC |
| 16 | G8SM |
| 15 | G2FLC, G8QX |
| 14 | G3DMU, G6LK |

Note: Figures in brackets are number of stations worked, starting figure, 100.

one a modified TR1143 with an extra 832A output stage, and secondly, an SCR522. On the receiver side he has an S36, slightly modified, and a modified R1132A. He is listening daily from 1630 to 2000 GMT. We are glad to welcome him as the first DL2 in the Fiveband Club.

G3LK, who has been EP3H, and G3LK/VS1 in the past, has now shifted OTH to Rome. and hopes to be active there on the VHF bands

in a few months' time. GM3BDA (Airdrie) has noted the following stations as active in the West of Scotland, GM2DI, GM3EDQ, GM3OL, GM5VG and GM6KH. GM2DI, using a CV53 (GGT) in front of an Eddystone convertor, has worked G3BW, while GM3EDQ has worked GM3OL with a 1,800-ft. hill in between. GM5VG is experimenting on 420 mc. GM3BDA, himself, has contacted G3BW (Whitehaven) as well as having some good 'phone QSO's with GM3OL; 'BDA fails to hear the DX which GM3OL has been pulling in and suspects his convertor as being the trouble. He is hard at work on a new one using 6J6 RF stage (neutralised) and a 6J6 push-push mixer. The aerial is two 4-element wide-spaced beams stacked 0.6 wavelength and fed in phase from a point midway between them; the Tx is of the miniature variety, 6V6 CO, 6V6 tripler, QV-04/7 tripler, QV-04/7 doubler, 829 final. GM3BDA's location is 500 ft. a.s.l. and his beam is 60 ft. up, with an excellent view to the South. However, the Southern Uplands, rising to 2,000 ft. are 25 miles to the south of him.

G2ATK (Birmingham) is active most nights from 1900 onwards. He has a modified P38 (1392A) with two EF54 RF's, EF50 mixer, and three EF39 IF's on 9.7 mc. He can accept FM on this Rx and asks for anyone using such modulation to give him a call. We must point out here, however, that for some reason unknown to us, only amplitude modulation is permitted on the 144 mc band. (The word "only" is underlined by the GPO!) beam at G2ATK is a five element close-spaced type at but 20 ft. while the Tx is a modified 1133.

G3EHY (Banwell) has been finding all his 2-metre DX reports about 2 points better than he got on five metres. He puts this down to increased efficiency of both Rx and Tx gear, resulting from the experience he gained on Five. He, and others, are also using rather more elaborate beams-six elements against three, for instance. However, a 3-element beam is in use at G3EHY for the Rx and a 6-ele for Tx, thus saving any possible losses from change-over relays. G3EHY's experiences confirm our remarks of last month that most of us are radiating quite a bit off sides and backs of beams, and that the front-to-back

TWO-METRE ACTIVITY

BY COUNTIES The South

Rerks

G5DF, G5RP, G6OH

Bucks

G3AHB, G8WV

Cambs.

G2FLC, G2PU, G2XV

G2BMZ, G3AUS, G5BY, G5QA, G6WT

G2CIW, G2KG, G2WJ, G6DH

Glamorgan

GW5SA

G3YH, G5BM, G6ZO

G2XC, G3DEP, G3EJL, G3LV, G3RI, G4QL, G5PB, G6DT, G8BD, G8JB

G3FD, G5UM

G2AVR, G2UJ, G2WS, G3BWS, G3DAH, G4DC, G4IG, G6VX

G5DT, G6OT, G8KZ

G3CWW, G3QK, G5LQ, G6SB, G2FMF. G6UH, G8GX

Monmouth

G4GR

Norfolk

G2XS, G5UD

Northants

G2HCG, G3BBA, G3DUP

Oxon.

G5TP Suffolk

G2CPL

Surrey

G2MV, G2MR, G2NH, G3BLP, G4CG, G5MA, G5MI, G5US, G6NB, G6VA, G6SM, G8TS

G2JU, G2NM, G5MR

Somerset

G3EHY, G6LO

Northern Counties next Month

ratios are not, in general, as great as may be thought. The frequencies in use at Banwell are 145.216 and 145.3. The beam points south-east from 1930 to 2030 and 2230 onwards.

G5BM (Cheltenham) gives us GM3OL's frequency as 145.29 mc, and says the band was open for DX on 14 days out of the 19 he was able to be on. G5BM still wants Hampshire for a new county. Well, G2XC is on 144.9 at present, and has called you times without number, OM! There are also plenty of others active in and around Portsmouth. (See Activity List.)

G8KL reporting from Wolverhampton, gives news of G3TF and G6FK, two new stations active. The former has SCR522 (modified) and a 4-ele, c.s. beam, while G6FK has an 815 PD. His Rx, which is ex-RAF, has 4 mc bandwidth which is hardly suited to amateur requirements, although it does save having to tune the Rx, and there's not much chance of losing the weak DX due to oscillator drift! However, that's five stations active in Wolverhampton. G3EEZ called G2OI many times without success. G8KL has a new 5-ele. beam up. Director spacing is $\frac{1}{8}\lambda$ and reflector $\frac{1}{5}\lambda$; he asks "Where are all those Coventry stations reported active last month?" G3EEZ and G8KL are on every evening from 1900 to 2330 with a supper break around 2200.

G3COJ (Hull) is active once again, after a spell on the DX bands. He has 829B PA on 145.22 for Tx, although inadequately driven, and probably running Class-B. The Rx is the G6VX convertor (Short Wave Magazine, February, 1949), using an old 5-metre crystal (14.7 mc) into an AR88 tuning 26 to 26 mc. The aerial is 4-ele. w.s., 33 ft. up, and G3DEP has been heard at over 200 miles-so everything is working all right. G3COJ will be away in Cambridge from mid-April to mid-June, after which he will be on Two again from Hull.

G5MR (Felpham) will shortly be moving QTH to Hythe, Kent. He says he agrees with our remarks of two months ago regarding crystal-controlled convertors, but at the same time suggests that a "permanent" crystal oscillator is a most useful basis for experiments with other stages. From some comments heard over the air it appears that one or two people misconstrued our remarks as meaning that we disapproved of CC convertors. This was not intended. What it was intended to stress was the need for efficient RF and

| Two-Metre | $\mathbf{D}\mathbf{X}$ | Working |
|-----------|------------------------|---------|
| | | |

| Two-M | Ietre DX Working |
|------------------|--|
| Worked | Station |
| Over 350 miles | G2IQ, G5BY |
| 300 to 350 miles | G2ADZ, G2BMZ, G2MA, G3DMU, G4LU, G6WT |
| 250 to 300 miles | G2XC, G6OS, G8DM |
| 200 to 250 miles | G2AJ, G2CIW, G2OI, G3DEP, G5BM, G5MQ, G5RP, G5TZ, G6DH, G6PG, G6ZQ, GM3OL |

| TWO-METRE | FIRSTS |
|------------|--------------------|
| G6DH/PAØPN | September 14, 1948 |
| G6DH/ON4FG | September 25, 1948 |
| G6DH/F8OL | November 10, 1948 |
| G3BW/GM3OL | February 13, 1949 |
| | |

mixer stages whatever type of oscillator was in G5MR's present line-up is 6AK5 RF. 954 RF, 6J6 mixer. He uses the 6AK5 in the first stage to obtain good signal-noise ratio, but thinks the 954 gives him more gain in the second stage.

G5MI (Wimbledon) suggests the use of MCW as a help to identifying weak carriers. He would like reports on his low-power transmissions on 144.72 mc. When he is on frequencies above 145 mc the normal transmitter will be in use and reports are not required. He also hopes to be operating A in Ipswich.

G4LU (Oswestry) has been working the Wolverhampton group, and also a new station in Stoke, G3UD. G5RP (Abingdon) lost his 16-ele. beam in one of the gales, but hopes to have it up again soon. G2FLC (Cheveley) was another to suffer in the gale, but is on nightly 1900 to 2000. G2NM was yet another whose beam came to earth! G5OA (Exeter), badly screened to the East, has been heard in Southampton, but so far has only worked G3AUS and G6WT in Torquay.

G2ADZ (Oswestry) believes he heard a GC on phone on the evening of April 12, but the signal went down in QSB when the call was being given! He has found conditions good, but still has great difficulty in working the London stations; they are received quite well. G2ADZ has worked G2CPL (Lowestoft) at 215 miles and is another to remark on the extraordinary propagation conditions during the GM3OL-G5BM contacts; the former was not audible at Oswestry.

The Two Metre Tables

This month we are introducing a "Two Metre Activity List" so that you can see at a glance who is on the band. The panel is divided into two sections. North and South. and these will appear in alternate months. The tables will include only those stations known to have been active during the month preceding the date on which we compile the table. That is, stations known to have been on during May will appear in the June list, irrespective of whether the callsign has already been shown in an earlier list. The object is to make the table a record of present activity and Your call not "six-months-ago" working. may get into the list because someone else has reported hearing or working you during the

past month, but if you want to make sure of its appearance then either work G2XC or better still drop us a line. May we ask for your assistance in keeping the other tables up to date by staking your claims for them promptly? Further, if possible, please put such claims on a separate sheet of paper and not in the middle of a letter, nor on the same sheet as you claim your Zones Worked and Four Band DX for colleague L.H.T.'s column!

Seventy Centimetres

G3CU sends an account of recent activity in South London. On March 19, G2WS/P worked G2FKZ (10½ miles), G3CU (11 miles) and G3AHB/A (22 miles). This outstanding event actually produced QRM on the band, with as many as six stations all on the same frequency! Another occurrence of note has been an S8 contact between G6HD and G3CU through (or over) a 245-ft. hill. G6HD has his beam up at 50 ft.

The South London Group have been experiencing an increasing amount of interference due to harmonics from Alexandra Palace, police and BBC FM, and, as all these transmissions are vertically polarised, it has been decided to change to horizontal polarisation with effect from May 1. The position will be reviewed again at the end of the year. It is hoped that others will be able to fall in line.

The same group are also hoping to organise frequent portable expeditions in an endeavour

to link with the Birmingham and South Coast stations. Several new stations in the London area have become discouraged and consequently inactive due to lack of contacts, and G3CU suggests that any such should write to him and arrange schedules.

We should like to present a 70-cm Activity. Table each month, as we are doing for two metres, so will those of you who are busy on 420 mc send us your call for insertion next month?

No DL4 QSO Yet!

Nobody was more surprised than G2FMF (Hillingdon) to find himself credited—not in the Short Wave Magazine—with a two-metre QSO with DL4OK, a station which he had only been calling on schedule; it was earlier reported to us that G2FMF had been receiving DL4DD, but on checking with him, G2FMF said that this was the first he had heard of it! So that settles that one, too.

Six Metres

An interesting report comes from G6DH (Clacton) regarding reception of South African signals on 50 mc during the past few weeks. ZS1P received the French and British television transmissions well on many occasions during February and March, and it is possible that the MUF may have been as high as 50 mc, but unfortunately no regular tests were made on that frequency. On March 29, ZS1P heard signals right up to 50 mc, 0920 to 1130 GMT. On March 30, G6DH

TWO-METRE ACTIVITY REPORT

G2CIW, Brentwood, Essex.

WORKED: G2HCG, 2XC, 2XV, 3BBA, 3DEP, 3EHY, 4LU, 5BM, 5HN, 5RP.

HEARD: G2CPL, 2IQ, 3ABA, 3APY, 3CGQ, 3DUP, 5JU, 6YO.

G2FLC, Cheveley, Cambs.

WORKED: G2XS, 3APY, 3BWS, 4DC, 5BD, 5IG, 5UD, 6PG, 6YP. HEARD: G2CPL, 2NH, 2XV, 3DMU, 5MA, 5DB, 6YT.

G2NH, New Malden, Surrey.

WORKED: G2CPL, 2FJD, 2UJ, 2XV, 3DJQ, 3DUP, 3EHY, 3GW, 3LV, 4LU, 5UD, 6YO, 8QY.

G2OI, Eccles, Lancs.

WORKED: G2ADZ, 2JT, 2MA, 3AOO, 3AYT, 3BLP, 3BY, 3DA, 3DH, 3ELT, 4LU, 4OS, 5BM, 5CP, 5JU, 5MB, 6DP, 6LC, 6TL, 6ZQ, GW3ELM, 5UO.

HEARD: G3EEZ, GM3OL.

G3BLP, Selsdon, Surrey.

WORKED G2ADZ, 2ATK, 2BMZ, 2CPL, 2OI, 2XS, 3ABA, 3DA, 3DJQ, 3DUP, 3EHY, 4LU, 5JU, 5LJ, 5UD, 6BX, 6CW, 6YO, GWSSA.

G3COJ, Hull, Yorks.

WORKED: G2IQ, 2MA, 2TK, 3APY, 3CUJ, 3DMU, 5BD, 5UD, 6BX, 6DP, 6YO, 8SJ.

HEARD: G2XS, 3DA, 3DEP, 3DMK, 4JB.

G2ADZ, Oswestry, Salop.

WORKED: G2ATK, 2CPL (215 m.), 2MR (165 m.), 2NH (165 m.), 2NH (165 m.), 2NH (165 m.), 43EX (170 m.), 3ASC, 3BLP (165 m.), 3DA, 3DJQ, 3EEZ, 3EHY (120 m.), 4FD (160 m.), 4DC (160 m.), 4LU, 4OS, 5BM, 5DF (140 m.), 5JU, 5MA (165 m.), 5MI (160 m.), 6DP, 6NB (160 m.), 6VA (170 m.), 6ZQ, 8KL, 8QY, 8SM (170 m.), 8WV (130 m.),

HEARD: G2JT, 2KG (175 m.).

G3EHY, Banwell, Somerset.

WORKED: G2ADZ, 2CIW, 2MR, 2NH, 3AHB, 3BLP, 3YH, 4DC, 4LU, 5BM, 5BY, 5MA, 5MI, 5RP, 5XA, 6LQ, 6NB, 6UH, 6YP, 6ZQ, 8SM, GW5SA.

HEARD: G3APY, 4GR, 4OS, 5DF, 5JU, 8UZ, 8WV.

G4LU, Pant, Salop.

WORKED: G2ATK, 2JT, 2NH, 2OI, 3AHX, 3ASC, 3BLP, 3BY, 3DJQ, 3DUP, 3EEZ, 3EHY, 3TF, 3UD, 4OS, 5BM, 5JU, 5LJ, 5MI, 6DP, 6ZQ, 8KL, 8QY.

HEARD: G2MR, 2MV, 4DC, 5MA.

G6NB, Chertsey, Surrey.

WORKED: G2ADZ, 2CPL, 2IQ, 2XS, 3APY, 3DJQ, 3EHY, 5JU, 5LJ, 5UD, ON4FG.

GM3OL, Dumfries, Scotland.

WORKED: G2MA, 3ACY, 3BW, 5BM, 5JU, 6DP, 6ZQ, 8DP, GM2DI, 3BDA, 3EDQ, 5VG.

The above reports refer, in general, to the mouth ending April 10, 1949.

received ZS1P on 50.07 mc at 1240, strength being variable between S7 and S3. At 1309 ZSIAX was heard, but rather weaker than ZS1P. ZS1AX faded out at 1430, but the latter was audible until 1620; ZS1P was using 35 watts input with a 3-element beam, and a similar array was in use at G6DH. The same conditions prevailed the following day, ZS1P's signals appearing at 1209, fading out at 1332, but reappearing at 1437 and finally going out at 1545. ZSIAX was heard from 1310 to 1320 only. ZS1T, who was also transmitting on March 31, was inaudible in spite of use of higher power. This can only be attributed to a less suitable location, his station being at a lower altitude than ZS1P. No 50 mc signals were heard from April 1 to 4, although the London vision on 45 mc was received in Capetown each day, and ZSB3 on 44.6 mc was logged at G6DH on April 4 from 1235 to 1315. April 5 produced weak and intermittent signals from ZS1P, and on April 6 signals were heard for a few minutes only. ZS1P was again heard by G6DH on April 11.

An interesting point is that the South Africans frequently find the A.P. sound transmission noticeably stronger than the BBC's Overseas Service on lower frequencies! The vision transmission is often of real programme value. G6DH notes that the days when high southerly MUF's have occurred have also shown disturbed conditions to East and West with much lower MUF's in those directions. He suggests this may be due to absorption at a lower region than the F2. The evidence to support this is that under these conditions signals are sometimes received around 35 mc but nothing is audible on 30 mc. Absorption would, of course, be more effective at the lower frequency.

Oxford VHF Meeting

There was an attendance of 40 at the Fiveband Club meeting organised by G5RP, the area representative, held in Oxford on April 23. Several members made long journeys to be present, coming from as far as Wolverhampton, Cheltenham and the West, while there were also strong contingents from the South London and High Wycombe areas.

Altogether, it was another most successful affair, and there was much useful and stimulating discussion on matters of interest to VHF men at the Roebuck Hotel that Saturday evening. Several of those attending took the trouble to bring items of VHF equipment, all of which helped to add to the success of the second such meeting to be held under-the auspices of the Short Wave Magazine.

Several photographs were taken; those who would like prints are asked to send a

VHF CENTURY CLUB

NEW FULL MEMBERS

G2ADZ H. W. Parker (Oswestry)

G3TS N. W. White (Rugby)

G6UH H. E. Smith (Hayes)

G8WV N. H. Sedgwick (Henslope)

G2NM G. Marcuse (Bosham)

G5UM J. H. B. Hum (Knebworth)

G5MR V. G. Mellor (Felpham)

Total: 50 Full Members *

G5BD now has over 200 cards

NEW ASSOCIATE MEMBERS

G6CB, G8UR

card to G5RP (Old Goal House, Abingdon, Berks), who will pass their orders to the photographer.

In Conclusion

May we remind you that there is a Two-Metre Activity Week End on May 7/8. Full details were given last month, but in any case, be on the band as much as possible from Saturday evening until Sunday night. A Fiveband Club meeting in the Midlands is being arranged for July 9. We hope to give full details next month. In the meantime, any who can make it are asked to contact G3APY direct.

Latest date for next month's reports is May 13. This is rather earlier in the month than usual so don't forget it. Let'us have all your claims for the Tables in good time. Past experience has proved that claims given to us over the air during QSO's have a habit of getting lost, so please send them in writing! The address is E. J. Williams, G2XC, Short Wave Magazine, 49 Victoria Street, London, S.W.I. CU on June 1.

GIFT SUBSCRIPTIONS

If you have a contact abroad to whom you would like to make a useful present, why not buy him a year's subscription to the Short Wave Magazine or the Short Wave Listener? The cost is 22s. (Magazine) or 16s. (Short Wave Listener), post paid for twelve issues, despatched on publication day. Things like the DX Operating Manual (2s. 8d.) and our five-colour Zone Map (6s.) are also welcomed by overseas amateurs.

QRP Oscillator-Transmitter

High-Stability Single-Valve Unit with Good RF Output

By W. OLIVER (G3XT)

THIS little oscillator is simplicity itself to construct. Its stability compares very well with that of the Clapp oscillator, its output with that of the Hartley and its "tone" with that of a crystal.

The circuit is rather unconventional, based on the results of practical experiment rather than theory. In the process of evolving it, almost every possible variation of existing conventional oscillator circuits was tried, gradually eliminating the "frills" until the utmost simplicity combined with efficient performance was achieved.

Let the results speak for themselves: With an input of 18 mA at about 300 volts (5.4 watts QRP), reports received from distances up to 800 miles average S6, and three-quarters of the total reports show a readability of R5.

Tone reports are mainly T9, a small proportion being T9x, and a negligible percentage T8. The latter were chiefly during the gale which blew the *Queen Mary* aground off Cherbourg, tossed a double-decker bus into the river at Shoreham—and swayed G3XT's agrial!

A few reports have mentioned a very slight chirp, and in this respect the G3XT oscillator does appear to be slightly inferior to the Clapp. Its RF output, however, is enormously superior to that of the Clapp; and on the 80-metre band the G3XT unit is ideal for local "cross-town" chat, as it gives an S9 plus signal at all times of the day and night on that band up to a distance of three or four miles across fairly flat country.

At greater distances, the signal varies from S3 to S9, the latter strength being reported at a distance of 140 miles. Reports of 559 to 579 have been received from a number of European countries, such as F, ON, PA, D, OZ and so on.

Choice of Valves

In the original model at G3XT, a 12J5 is used as the oscillator valve; but several other triodes with similar characteristics can be substituted if desired, so the transmitter is easy in this respect.

Our contributor is a well-known exponent of the art of QRP, which has many adherents even in these days of high-power working. He describes here an ingenious oscillator unit of unconventional design, for which he claims exceptional performance. In the three weeks to mid-January, the transmitter as illustrated had produced contacts with some 90 different stations in nine countries.—Ed.

If the oscillator is to be used as a driver rather than as a complete transmitter, it could be run at a much lower HT than the 300 volts actually put on it. In fact, about 150 volts would be plenty, and the supply should preferably be stabilised.

Of course, even batteries can be used if desired, and the extreme compactness of the unit makes it exceptionally handy as an ultra-low-power portable transmitter. It has not yet been tried for working portable, but there is no doubt it would give good results if one slung up a fairly efficient aerial!

A glance at the circuit diagram, Fig. 1, shows the extreme simplicity of the circuit. The only components needed are a home-made coil, a split-stator variable condenser, two silver mica condensers (.001 µF each) and a third one of the same capacity, which can be ordinary mica type but should be of a high working voltage as, in the event of the tuningcondenser shorting, this fixed capacity would have to withstand the full HT voltage; a grid resistor: two RF chokes, which must be of suitable type and good quality; a keying jack; octal valveholder (preferably ceramic); and chassis or screening box. A panel and slowmotion dial are not essential but are very desirable.

In fact, the high stability of the oscillator justifies the cost of a good, precision-type slow-motion dial, as it can then be calibrated accurately, and if suitable precautions are taken to ensure rigidity, the calibration should hold good for long periods; though it should be checked regularly against an approved type of wavemeter, to comply with the regulations.

For the original model shown in the photographs, an aluminium screening box was used, with tight-fitting lid, removed from an ex-Government surplus airborne transceiver. This box was very nicely made, and just the right size. The layout of the various components will be evident from the photographs, and it will be seen that wiring is reduced to a minimum.


Making the Coil

The coil seems to be the most critical item of the whole transmitter. Let it be said at the outset that all you know about the number of

turns normally specified for the tank circuit in an oscillator must be forgotten! With the G3XT unit, a coil that one would normally consider correct for the 7 mc band will bring your signal into the 3.5 mc band—so if you tried a normal 160-metre coil in this oscillator, you would find yourself competing with the BBC's Home Service!

The best advice to give is to find the exact number of turns and spacing required to cover the desired frequencies, with the actual condensers to be used. With this oscillator half a turn too much or too little may throw the signal right outside the band, so no attempt is made to give any exact data. It is far better to adjust the winding by "cut and try" methods, checking carefully with an absorption wavemeter and a fairly accurately-calibrated receiver to make sure that the finished coil will tune to the desired band of frequencies with the individual condensers in the particular model made up to this design.

The coil *must* be rigid, low-loss and should not be too small in diameter. If it is required to work on one waveband only, the winding can be connected direct to the stators of the variable condenser, through suitable feed-through insulators (since the coil is outside the screening box and the condenser inside). But if more than one band is to be covered, the addition of either a wavechange switch or of a simple plug-in coilholder, with interchangeable coils, will be needed. At G3XT, a suitable holder was made simply by mounting two small sockets on a strip of polystyrene,



The G3XT oscillator-transmitter, on which good results have been obtained in the 7 mc band.

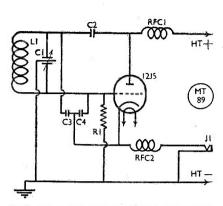


Fig. 1. Circuit of the oscillator unit suggested by G3XT.

The essential feature is a high-C tank circuit to ensure

maximum stability.

Table of Values

Fig. 1. Circuit of the G3XT Oscillator

 $C1 = 80 \mu\mu$ F per section, split-stator

variable $C2 = .001 \,\mu\text{F mica or silver mica}$

C2 = .001 µF mica or silver mica C3, C4 = .001 µF silver mica R1 = 20,000-100,000 ohms 1 watt

RFC1, RFC2 = RF chokes (see text)

J1 = Keying jack

V1 = 12J5 or similar (see text)

raised above the surface of the screening-box on a small metal bracket.

Unlike the ECO and Hartley circuits, the G3XT oscillator is free from the complication of an adjustably-tapped coil. If the oscillator is to be used as a transmitter without driving any following stages, link-coupling will be needed to feed the output to a tuned aerial circuit. If, on the other hand, the unit is to be used as a driver, the type of coupling—link or capacity from cathode—will depend on the design of the next stage.

A grid resistor of about 20,000 ohms seemed

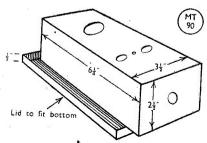



Fig. 2. Dimensions of the chassis-screening box, as actually used; they can be varied to suit individual requirements.



Inside the G3XT oscillator—construction could hardly be simpler!

to give best RF output, but increasing the resistance to 100,000 ohms seemed to improve the quality of the note and remove any slight tendency to chirp; so there is scope for experiment here. A grid condenser of 50 to $100~\mu\mu$ F can be inserted in the usual position in the grid lead, but the circuit seemed to oscillate better without this capacity, and loop lamp held near the coil glowed even more brilliantly when the grid condenser was shorted out, so it was eliminated.

Incidentally, the whole cost of the original model, using ex-Government surplus components, was less than ten shillings (including the valve); but even if all the components were purchased otherwise the cost would be very low—less than that of a single condenser or transformer in a QRO transmitter. So this is one of the most economical transmitters one could possibly devise—apart, of course, from the power pack, which would cost another pound or so from ex-Government surplus sources.

Operating the Transmitter

Adjusting and operating this unit is as simple as the circuit itself. A little experimenting with the link coupling, and careful tuning of the aerial circuit, should give optimum results.

If desired, the transmitter could be fitted into a small wooden cabinet. At this station, it was found more convenient to leave it out of a cabinet, to facilitate rapid coil-changing, the valve being covered with a small cylindrical screening-can (made out of the case of an old aqueous electrolytic condenser) with ventilation holes drilled in it. This metal can protects the glass "envelope" of the valve from possible breakage, and also helps to dissipate heat, as it is in contact with the cold metal chassis.

The transmitting aerial used for the tests was an end-on type, full-wave for 7 mc, about 35 ft. high, running North and South. This QTH is only 50 ft. above sea level, and at a higher elevation it is probable that even better results would be obtained.

PUBLICATIONS OF THE SHORT WAVE MAGAZINE, LTD.

Short Wave Magazine, published first Wednesday each month, 20s. a year, post free.

Short Wave Listener, published third Thursday each month, 16s. a year, post free.

DX Operating Manual,* 36 pp., seven chapters, art production, price 2s. 8d., post free.

Principles of Short Wave Reception,* 32 pp., reprint articles from early issues of the Magazine, price 1s. 8d., post free.

The Zone Map,* great circle map of the world, size 21 in. by 35 in. for wallmounting, in five colours on heavy linen-backed paper, giving Zone areas, Zone prefix lists, GMT time scale, exact bearing and rough distances for all parts of the world relative to London: price 6s., post free.

Calls Heard Report Forms, for sending lists in to us for publication or checking, free on application with stamped addressed envelope.

* Trade Supplies Available

THE CIRCULATION MANAGER, SHORT WAVE MAGAZINE, LTD., 49 VICTORIA STREET, LONDON, S.W.1

NEW QTH's

This space is available for the publication of the addresses of all holders of new callsigns, or changes of address of transmitters already licensed. All addresses published here are automatically included in the quarterly issue of the Call Book in preparation. QTH's are inserted as they are received, up to the limit of the space allowance. Please write clearly and address on a separate slip to QTH Section.

| EI3Y | Clarke, O'Rahilly Street, Ballina, Mayo, Eire. | G3DUB | T. L. Teague, Peverell, Uplands Crescent, Truro, Cornwall. |
|----------------|--|---------|--|
| EI7W | J. O'Connor, Vicar Street, Tuam, Co. Galway, Eire. | G3ECS | K. J. Ottrey, 12 Grove Park Avenue, Brislington, Bristol, 4. |
| G2AGP | W. H. Nuttall, 42 Victoria Terrace, Bickershaw, Near Wigan, Lancs. | G3EDJ | J. W. Swan, 6 Promenade Square, Harrogate, Yorks. |
| G2AWF | Maj.W. A. Maddocks, T.D., Assoc.I.E.E., 24 Elgin Drive, Wallasey, Cheshire. | G3EDJ/A | The Harrogate Radio Society, 31 Park Parade, Harrogate, Yorks. |
| G2BFG | C. R. Carter, 29 South Esk Road, Forest Gate, London, E.7. | GW3EFZ | O. Postle, Canal Cottage, Trevor, Near Wrexham. |
| GM2CQI | J. McNab, 166 Kingswood Drive, Kings Park, Glasgow, S.4. | G3EGX | L. Roberts, 61 Pasture Avenue, Moreton, Cheshire. |
| G2CUJ | J. B. Jones, 91 Eland Road, London, S.W.11. | G3EHF | P. C. King, 348 Blackfen Road, Sidcup, Kent. |
| G2FCP | F. L. Varley, 285 Scout Hill, Huddersfield Road, Dewsbury, Yorks. | G3EHQ | H. E. Bone, 104 Montagu Road, Walton, Peterborough, Northants. |
| G2FFG G2FKY | R. D. Cox. 5 Elm Road, Shefford, Beds. | G3EHZ | A. H. Wreford, High Newham, Durham Road, Stockton-on-Tees, Co. Durham. |
| G2FRX | V. R. Ledger, Latch Farm House, Fairmile Road, Christchurch, Hants. G. Wakeham, 7 Queens Road, Lipson, | G3ELV | O/C. The SDU Amateur Transmitting Society, R.A.F. Station, Henlow, Beds. |
| G2FTG | Plymouth. (Tel.: Plymouth 61379.) R. Johnson, 22 Wellington Street, | G3EMA | A. Stephenson, The Fox Inn, Patching, Sussex. |
| G2FXV | Gravesend, Kent. M. Middleton, 1 Riverbank Road, | G3ENL | S. May, 30 Bird Hall Lane, Cheadle Heath, Stockport, Cheshire. |
| GM2HBR | Alnmouth, Northumberland. J. C. B. Carr, 44 Windmill Road, | G3EOQ | M. Flinn, Field Side, Stanley Hill Avenue, Amersham, Bucks. |
| G2HMB | Kirkcaldy, Fife, Scotland. N. F. Tomlinson, 18 Strathcona Road, | G3EOQ/A | The Catterick Amateur Radio Club, c/o 2 Squadron, 1 T.R., Royal Signals, |
| G2KZ | Wallasey, Cheshire. F. H. Jackson, 65a King Street, Knuts- | G3EPE | Catterick Camp, Yorks. J. R. Smith, 6 Ascot Road, Blackpool, |
| G3AKV | ford, Cheshire. F. Holding, 298 Bury Road, Bolton, | G3EPU | Lancs. K. M. Bailey, 93 Woodside, Wimbledon, London, S.W.19. |
| GM3BDA | Lancs. Rev. W. M. Ferrier, M.A., B.D., High Church Manse, Airdrle, Lanarkshire. | G3EQK | C. C. Bolland, 198 Sandyford Road, Jesmond, Newcastle-on-Tyne, 2 |
| G3BNC | P. D. Crisp, 22 Rochester Road, Portsmouth, Hants. | G3ESD | H. Miller, 72 Victoria Road, Runcorn, Cheshire. |
| G3CBO | E. H. Jones, Fairfield, Chestfield Road, Chestfield, Whitstable, Kent. | G3ESQ | D. L. Whelan, 15 St. Augustine's Road, Edgbaston, Birmingham, 16. |
| G3CFL | L. H. Hutchings, BM/Newfields, London, W.C.1. | G3EVE | Brighton & District Radio Club, St. Mary Magdalene Hall, Broad Street, |
| G3CIO | The Catterick Amateur Radio Club, c/o 2 Squadron, 1 T.R., Royal Signals, Catterick Camp, Yorks. | G3EVR | Brighton, I, Sussex. G. W. Gilbert, 56 Western Way, Barnet, Herts. |
| G3CXG | A. E. Thom, Chingford Community Centre Radio Club, Friday Hill House, | G3EVW | T. H. Lamble, Chequers, Bosham, Sussex. |
| | Simmons Lane, Chingford, London, | G3EWF | G. A. Harris, 655 Wells Road, Bristol, 4. (Tel.: Whitchurch 2276.) |
| G3CZX | E.4. B. Cannell, 57 Ventnor Road, Blackpool, Lancs. | GM3EXJ, | C. M. Burgess, 9 Millcraig Road, Dingwall, Ross-shire, Scotland. |
| G3DBR | D. J. Smith, 2 Acris Street, Wandsworth, London, S.W.18. | G3EYD | E. J. Green, 57 Norris Road, Sale, Manchester. |
| G3DIL. | S. T. Bridle, 63 Newfield Road, Sleaford, Lincs. | G3EYG | A. J. Price 24 Marlborough Road, Newport, Mon. |
| G3DJJ | E. Whetton, 167 Cranbourne Road, Kingstanding, Birmingham, 23. | G3EYI | W. R. Pearce, 84 Langley Way, West Wickham, Kent. |
| G3DMG | S. C. Johnson, Trelana, Bowling Green Road, Stourbridge, Worcs.G. H. Pearson and H. L. Homer, 57 | G3EZH | F. Wilson, 33 Kings Road, Rochdale, Lancs. |
| G3DNP | Hilderic Crescent, Holly Hall, Near | G3EZV | C. Vardy, 5 Dartmouth Park Road, London, N.W.5. |
| G3DPH | Dudley, Worcs. W. E. H. Harris, Bridge Cottage, Great | G3EZY | L. G. Yeates, The Causeway, Winterslow, Salisbury, Wilts. |
| G3DRP | Bealings, Woodbridge, Suffolk. W. Fletcher, 60 Edward Street, Staple- | G3FAR | R. A. Reynolds, 29 Park Road, Fenton, Stoke-on-Trent, Staffs. |
| G3DRR | ford, Notts. F. J. Barnett (ex-VS2AC/VS2AC), | GM3FAX | F. D. Christie, 7 Finhaven Street, Tollcross, Glasgow, E.2. |
| | A.M.I.E.E., 65 Woodstock Gardens, South Shore, Blackpool, Lancs. | GM3FBA | W. J. Green, Oxford Bank, Sinclair Street, Helensburgh, Dumbartonshire, |
| G3DRT | Lt. W. A. F. Maybourn, Sec.: Royal Naval Signal School Amateur Radio Club, Vicarage Road, St. Budeaux, Plymouth. | G3FBI | Scotland. (Tel.: Helensburgh 778.) C. Dunkerley, 37 Horsley Road, Chingford, London, E.4. (Tel.: SILverthorn 1128.) |
| G3DTM | R. W. Hosty, 67 Nightingale Road, Petts Wood, Kent. | G3FCG | R. Greenwood, Rosegarth, Lee Mill Road, Hebden Bridge, Yorks. |
| G3DTY | C. L. C. Chapman, 72 Morden Way, Sutton, Surrey. | G3FCJ | D. B. Fletcher (ex-J4LGB), 15 Railway Terrace, Craven Arms, Shropshire. |
| | and the second s | | |

| G3FCQ | L. J. Dumble, Righi, Pilmer Road, Crowborough, Sussex. | G3FGR | P. Wingrave, Rushbourne, London Road, Amesbury, Salisbury, Wilts. |
|--------|--|--------|---|
| G3FCT | S. J. Coe, 20 Makenade Avenue, Faver- sham, Kent. (Tel.: Faversham 2140.) | G3FLJ | H. McIntyre, 7 Brook Drive, Kennington, London, S.E.11. |
| G3FCW | G. Denby (ex-YI2KP), 7 Marshall Street, Yeadon, Leeds, Yorks. | G3FSR | J. Bounsall, 164 Cassland Road, Hackney, London, E.9. |
| G3FDA | E. D. Abrams, The Morley Radio Club, Butler Court, Wymondham Teachers' Training College, Morley, Wymond- | G4QU | F. C. Mason, Flat No. 6, Winchester House, Earls Avenue, Folkestone, Kent. |
| G3FDD | ham, Norfolk. J. A. Potts, 27 Fairshaw Crescent, Bellingham, Hexham, Northumber- | G4WA | F. A. Bird (ex-G2KP), 13 Henrietta Road, Bathwick, Bath, Somerset. (Tel.: Bath 2755.) |
| | land. | G6HX | H. C. Kenworthy, O.B.E., Withington, |
| G3FDE | S. F. May, G.I.Mech.E., A.Inst.E., 189 | | Chalmers Road, Banstead, Surrey, |
| G3FDG | Birchfield Road, Redditch, Worcs. R. G. Morris, 26 Victoria Avenue, | G8OU | J. A. Varey, 3 Barnett Wood Lane, Ashtead, Surrey. |
| G3FEN | Wellington, Shropshire. T. A. Sheeran, 12 Bell Street, Shaftesbury, | | CHANGE OF ADDRESS |
| G3FEV | Dorset. J. R. Platt, 3 French Barn Lane, Blackley, Manchester, 9. | G2AIQ | H. C. L. Barnett, M.Brit.I.R.E., 50 Carlyle Road, Cambridge. |
| G3FEW | E. A. Rule, 10 Westward Road, South Chingford, London, E.4. | G2DBF | J. F. Squires, M.B.E., 18 Wakefield Avenue, Northbourne, Bournemouth, |
| G3FEX | B. C. Oddy, Bonigen, Maudlyn Close, Bramber, Sussex. (Tel. Steyning 2218.) | G3BAB | Hants. F/Lt. A. S. D. Burke, R.A.F. Station, |
| GM3FFJ | H. H. Foulds, 150 Fergus Drive, Glasgow, N.W., Scotland. | G3BOT | Dishforth, Thirsk, Yorks. A. B. Reeder, 14 Station Road, Histon, |
| G3FFL | J. Oxby-Parker, Acomb Vicarage, York. (Tel.: 78106.) | GM3DXJ | Near Cambridge, Cambs. T. Holbert, 4 M. Qrs., Forthside, |
| G3FFM | H. Simpson, 80 Redesdale Gardens, Isleworth, Middlesex. | G3VB | Stirling, Scotland. P. W. J. Gammon, 15 West Avenue, |
| GM3FFQ | W. Donaldson, 38 Allan Park Road, Edinburgh, 11. | | Heath End, Farnham, Surrey. |
| G3FFV | J. S. Scott, 137 Fulford Road, York, | | CORRECTION |
| G3FGB | J. T. Winson, 12 Eversley Avenue, Wembley Park, Middlesex. | G2VJ | A. E. Wybrow, 54 Lordship Lane, East Dulwich, London, S.E.22. |
| GM3FGH | D. R. Leah, 14 Hillwood Terrace, Rosyth, Fife, Scotland. | GW3VL | P. R. Jenkins, Troedyrhiwgroes, Lower Groeswen, Near Toffswell, Glam. |
| G3FGI | A. Rigby, 264 Newton Road, Lowton, Warrington, Lancs. | G8VJ | D. J. Evans, 220 Station Road, Lower Stondon, Henlow, Beds. |
| | | | |

R.C.M.F. EXHIBITION

This year's Radio Component Manufacturers' Exhibition, the sixth of the series, was held early in March at Grosvenor House, Park Lane, and once again was an impressive and interesting show of a wide range of radio and electronic equipment and parts No less than 106 exhibitors took stands, covering between them every aspect of the industry, and there was much to be seen of interest in the Amateur Radio field. In this respect, we spent some time at the stands of Bulgin, Woden, T.C.C., Pullins, Sydney S. Bird, Avo, Belling & Lee, Erie, Mullards and the G.E.C.

FOUNT OF ALL KNOWLEDGE

A remarkable pronouncement which seems to have escaped general notice is the report that the Moscow Academy of Sciences has now decided to accept the teachings of Lenin and Stalin as the inspiration of modern science. If this report actually means what it appears to say, it is one of the most ludicrous examples of the paralysis of the human mind that the OGPU has yet been able to achieve.

NEW OTH's

With those appearing in this issue, once again we are almost abreast of the back-log. Certainly, any still in hand, or which may have been received before April 30, will be in the June issue. It should be noted that we only publish an address at the direct request of the owner of the callsign. All that do appear are automatically reprinted in the Radio Amateur Call Book, to the publishers of which we also supply lists of corrections to the G section on the appearance of each issue of the Call Book.

C & G TELEVISION SERVICING

The City & Guilds of London Institute has recently announced a new examination in the servicing of TV receivers; the first one will be held in 1950 and, like the Radio Servicing Certificate examination, will be conducted jointly with the Radio Trades Examination Board. Application for entry and other details should be made to the Secretary of the Radio Trades Examination Board, 9 Bedford Square, London, W.C.1.

Here and There

Public Schools Net

A number of schools and cadet organisations are running a regular net (Tuesday, Thursday, Saturday and Sunday, 1600-1830) on about 6000 kc, using callsigns in the sequence QEA-QEZ. These are not amateur stations, but are operated in connection with the Junior Training Corps, and as such are on a military basis.

Some of the units taking part are Rugby, Cheltenham, Glasgow Academy, Loretto, Repton, Sedbergh, Sherborne, Uppingham and Victoria College, Jersey. A different station assumes control of the Net for each period.

Mullard News Letter

The first of a series of regular news letters inaugurated by the Transmitting and Industrial Valve Department of Mullard Electronic Products, Ltd., has appeared, dated March, 1949. Issued by their Technical Publications Dept., the intention is to provide a service of advance information in tabloid form, enabling valve users to select what current. Mullard Technical Publications are of particular interest to them.

Issue No. 1 announces, among other items, application reports on various electronic developments resulting from Mullard research. Since these have a relatively restricted field of interest, limited editions only are printed, circulated to a selected mailing list. Titles of these papers will be announced in the Mullard News Letter, and copies sent free of charge in response to requests on business noteheadings.

German Licences

From March 24, licences were granted to 748 German nationals in the sequence DL1AA-DL1ZZ and DL3AA-DL3DU; of course, as time goes on, further calls will be issued beyond the DL3DU mark, through DL6AA to DLØZZ. Licences are in two categories: Class A, for 20 watts anode dissipation; and Class B, for 50 watts dissipation—which is a new way of rating power for amateur licensing purposes.

These arrangements apply at present only to the British and American Zones of Occupation in Germany. No licences are yet being granted to German nationals in the French Zone or in the Western Sectors of Berlin.

Error Crep' In

On p. 105, April, line 23 in the left-hand column should read "... wattage figures is the power loss," and not as given.

In the caption under the circuit diagram Fig. 1, on p. 109 of the same issue, for C9 read C29; it is the top section (in the drawing) of that switch which should be marked S1B.

Absorption Frequency Modulator

Truly, there is nothing new under the sun. A recent issue of one of our American contemporaries describes a system of obtaining FM which amounts to nothing more than applying absorption control to the drive oscillator of the transmitter! And, provided proper precautions are taken, a very simple and effective system it should be, too.

Until about 1925-26, absorption modulation was a favourite method of working phone with low power; all you did was to connect a carbon microphone in series with a few turns loosely coupled to the tank of the oscillator, adjusting the degree of coupling until reports of "BBC quality" were obtained! Another way of adjusting this was to set the coupling till a slight RF burn could be taken off the metal mouth-piece of the microphone. The depth of modulation was also controlled by varying the linkage between oscillator and modulator coils. And in case anyone is smiling at this, we worked all Europe on 45-metre phone with 10 watts to an LS5, using just such a system-with reports of "BBC quality," of course!

The O-Max B4/40

We are informed that the list price of the B4/40 Transmitter remains at £75, as advertised on the outside back cover of our January issue.

Not Radio but Wireless

Some very interesting correspondence in *The Sunday Times* for April 3, 10 and 24 draws attention to the claims of the Scot, J. B. Lindsay, of Dundee (1799-1862), who, as early as 1854, patented what is described as a "wireless system of transmission"—but Lindsay's method depended, fundamentally, on the use of the waters of the River Tay as a conductor! It is worth mentioning that Marconi's first results were not obtained till 1899, and that Hertz was only five years old when James Bowman Lindsay died.



The other man's station

G4KG

This is G. Spriggs, G4KG, at 28 Almorah Road, Heston, Middlesex, who was first licensed in May, 1938.

His gear is fitted in an alcove in the living room. The transmitter, which can be seen on the top shelf, is four-stage arrangement: A CO which can be switched to VFO, 807 buffer or frequency doubler, and a pair of T55's running at 140 watts input. On the second shelf are the power supplies for exciter unit and PA, and also the modulator. The latter consists of 6SJ7-L63 into a pair of 6B4's in push-pull driving the TZ40 modulator unit; a moving coil microphone is used. The large dial in the central panel is the S-meter, above which can be seen the rotary beam indicator. On the desk are the VFO unit (a Type 145 oscillator), the AR88 receiver, and the power supplies for the speech amplifier and modulator.

Associated equipment includes a Class-D wavemeter, a phone monitor and a field strength meter.

On the aerial side, G4KG has for 10 metres a three-element close-spaced beam, which is remotely rotated electrically, with a 136-ft. long-wire aerial for operation on 20 and 40 metres. Both CW and phone are used, but G4KG's preference is for telephony. remarks that the nature of his work enables him to be on the bands more than a lot of people, so that he can pick up the odd DX during those quiet periods when many of us can only wish we could be on! At any rate, G4KG has an excellent record of 126 countries worked, with 104 confirmed—and apart from that his outfit is a good example of a modern amateur station designed for comfort and operating convenience.

THE MONTH WITH THE CLUBS

FROM REPORTS

The level of activity appears to be higher than ever before. At all events a long-standing record has been broken this month, with reports from no fewer than 41 Clubs appearing herewith. Most active organisations seem to be planning something interesting in the way of outdoor events this coming summer season, and we suggest that those who are running Field Days and QRP Contests should notify us in plenty of time, so that we can give them advance publicity and so make it possible for other Clubs to co-operate by listening or by making contacts.

Next month's deadline for reports is rather earlier than usual, being first post on May 11. This is on account of the fact that the June issue appears on the 1st of that month. Please note this early date and get your story in on time, addressed to Club Secretary, Short Wave Magazine, 49 Victoria Street, London, S.W.1. And now for this month's

reports.

Worcester & District Amateur Radio Club.—At the April meeting, attended by 15 members, the Chairman gave the first of his talks on Aerials, using a QRP transmitter to demonstrate the different types. Members are asked to note that future meetings will be held on Thursdays, 7 p.m., in the basement of the Public Library, and that the date of the Droitwich visit has been altered to May 29.

Worthing & District Amateur Radio Club.—At the April meeting two members gave a talk and demonstration on 420 mc gear; the May meeting will consist of an exhibition of members' own handiwork. The Club's library of technical good attendance for the weekly Morse classes is reported. These are held at the Adult Education Centre, Union Place, at 9 p.m. A Club journal, called Rag-Chew, is in regular circulation.

Morley Radio Club (Wymondham).—This Club has been very active on the air, over G3ABG/A and G3FDA. Members have built a Clapp VFO, a frequency meter and an 813 PA. Talks on the various aspects of radio are given to the College Youth Club, and plans have been made for a considerable amount of outdoor activity this summer.

Reading Radio Society.—On March 12 the President described the circuitry for Pulse Transmission. The AGM was held on the 26th, and when the normal business was completed, he followed up the former talk with a demonstration of Pulse Transmission. G2FZI was elected Hon. Sec. at He AGM—note new QTH in panel.

East Surrey Radio Club.—In connection with a local Hobbies Exhibition the Club staged a three-day demonstration of Amateur Radio, in which great interest was shown by the public. Those in attendance included G5LK, G6KD, G8HH, G8MP and G3CDG.

Slade Radio Society.—The April programme included a lecture on FM, a Short Range DF Test, a Film Show, and a talk and demonstration on 145 mc gear by two well-known members. On May 13, Mr. F. J. Hyde will talk on Wave Interaction ("Luxembourg Effect"), and on May 27, the President, Dr. W. Wilson, will lecture on Electronic Music. The June meetings are booked for the 10th and 24th.

Stoke-on-Trent Radio Society.

—The AGM was held at the end of March, and two Film Shows in April were a great success. There is a "solid"

membership of 35, but new-comers will always be wel-comed. The new Head-quarters are at The Cottage, Oakhill, Stoke, and the Club is usually open on Tuesday, Thursday and Sunday. A licence is hoped for very shortly. Secretary's QTH in panel.

South Manchester Radio Club.—Membership is still increasing—it is now more than 50—although the attendance at meetings represents only about fifty per cent, probably on account of the long distances which some members have to travel. Plans are going ahead for the building of a Club station and the acquisition of a permanent call instead of G2BLA/P, used at present. A visit was recently paid to Kemsley Newspapers, and another to the Manchester Fire Station to inspect the radio gear and see the workings of the service.

West Cornwall Radio Club.-From The Radio Link, this Club's journal, we read that a fortnight of April was occupied by a DX Contest, arranged by the Falmouth Group but open all Cornish amateurs. Some interesting features of the rules were that two bands were to be selected from the five available; that multi-pliers of 2 were awarded to stations using (a) under 25 watts or (b) crystal control only; and that "dividers" were applied to operators who did not work most of the local stations also taking part. It seems a very interesting form of contest and one which might profitably be adopted by many other clubs.

Pontefract & District Amateur Radio Club.—At the March meeting G3ADH gave a talk on The Valve Oscillator, and the April meeting took the form of a Junk Sale. A Club magazine (editor G3ADH) is now published, and Club notepaper is available to members. Meetings are on alternate Thursdays, 7 p.m.,

at The Travellers' Rest,

Wirral Amateur Radio Society.
—A talk was given recently by G3CDW on the Radio Amateurs' Examination, and successful visits were organised to Lancaster House, Liverpool (GPO Telephones) and the Seacombe Ferry Radar Station. May meetings are on the 11th and 25th, 7.30 at YMCA, Whetstone Lane, Birkenhead.

Radio Society of Guernsey.—Welcome to this recently-formed newcomer—which extends a hearty invitation to all amateurs visiting the Island during the Summer. Meetings take place on the first Wednesday, and the April gathering, held in St. John's Schoolroom, St. Peter Port, heard a lecture entitled "Negative Look Back" by GC80K. This was illustrated by slides and proved very popular.

Brighton & District Radio Club.
—The April programme comprised four meetings, at which G3DEU's 50-watt DC mains gear was on show; G3YY talked on the use of various supply mains in the area; G3HP spoke on the Berne Convention; and hints on receivers were given at an "SWL Night." Note new Secretary's QTH, in panel.

Sutton & Cheam Radio Society.
—Activities have included a visit to the Thames Valley Club, a discussion on NFD arrangements, and a lecture on Television by a representative of E.M.I., Ltd. The Monday evening Top Band Net is still active, and a lively news sheet is produced by the Hon. Sec.

Leek & District Amateur Radio Society.—Formed a year ago, this Club has had a very successful season. Weekly meetings have been held throughout, and membership is now about 35. The Club HQ comprises a meeting room with an equipped workshop, and members are busy building the Club Transmitter. A group of members interested in television is collecting gear in readiness for the opening of the Midland station.

Cray Valley Radio Transmitting Club.—At the meeting on May 19 (7.45 at the Station Hotel, Sidcup). Mr. Morgan of the GEC will present a film lecture on VHF Valve Technique. Preparations are in hand for NFD and for a local Exhibition to be held in September. In spite of the fact that this club is limited to holders of transmitting licences, membership now numbers 40.

Wolverhampton Amateur Radio Society.—Recent activities have been lectures on Loud Speakers, and Television. Forthcoming talks will be on Magnetic Recorders and Carrier Telephony. The programme also includes the Annual Dinner (May 9) and a Social Outing (June 22). Meetings are on alternate Mondays and new members are welcomed.

Association of Midland Radio Committees.—A general "Get-Together" is planned for Sunday, May 22 at Wellington, Shropshire. Intending visitors and Affiliated Societies are asked to contact the Association Secretary, Mr. H. Porter, G2YM, 221 Park Lane, Fallings Park, Wolverhampton The tentative programme for the summer includes a Field

Day and Jamboree, and probably a Top-Band contest.

Blackpool & Fylde Amateur Radio Society.—Club meetings still take place on the third Tuesday, at the Chamber of Trade, 53 Queen Street, Blackpool. The Top-Band transmitter for NFD, using a Clapp oscillator, is already on the air; the meeting on May 17 will take the form of a Film Show, with films of general radio interest including two on Radar. Note new Secretary's QTH, in panel.

Lothians Radio Society.— Meetings continue regularly on the last Thursday of the month at the Chamber of Commerce Rooms, 25 Charlotte Square, Edinburgh, and prospective members will be heartily welcomed, either at these meetings or by the Secretary.

R.A.E. & Farnborough District Amateur Radio Society.—
Recent meetings have included talks and demonstrations on Frequency Measurement, The Oscilloscope, A Two-Metre Transmitter, Audio Equipment, and Reminiscences of Amateur Radio, together with a popular series of talks on Receiver Design.



At a recent exhibition locally, Oxford & District Amateur Radio Society put on a show of mainly home-built equipment, with GSPX/A in operation over the air as one of the other attractions.



On March 18, Cray Valley held a social evening attended by 50 members and friends, including 20 holders of transmitting licences.

On May 9 there is a talk and demonstration on Servicing Radio Equipment, by the Hon. Sec. A monthly news letter is being prepared; meetings are on alternate Mondays at 7.30 p.m., in the Common Room, R.A.E. Assembly Hall, Farnborough.

Edgware & District Radio Society.—Sixteen members said "farewell" to the 5-metre band in a DF Contest on March 27. All the contestants eventually located the hidden transmitter. During April members of the Wanstead Society were welcomed, and ZL1LD (a blind amateur) was among the visitors. On May 4 there is to be a lecture by a member of the Air Ministry Ionosphere Research Group, and on May 7 there is a Top-Band QRP Contest.

Romford & District Amateur Radio Society.—Thoughts are turning to outdoor events and two NFD stations are being organised. A very interesting talk on Sweden was given recently by G3CXU, just returned from that country. A VHF Transmitter was demonstrated, and a gramophone

amplifier demonstration turned out successfully despite the opposition from the YMCA Orchestra next door! The Club is still awaiting the arrival of some really good "junk" on the "Junk Nights."

Solihull Amateur Radio Society.—Members joined in a discussion on Oscilloscopes during April, and a homemade 'Scope was demonstrated by a member. The Club is now about 50 strong, and is getting ready for the outdoor season with DF receivers and portable work.

Oxford & District Amateur Radio Society.—The first Oxford Hamfest was held at the end of March, and was a highly successful event with an attendance of about 140. G51U gave a talk on Two-Metre Equipment, and an interesting demonstration of very low temperatures and their effects was given by Mr. Olsen (Clarendon Laboratories)—what time the ladies were shown round Oxford by G4QK. Forthcoming items include talks on Stabilised Power Supplies, Panoramic Receivers and Oscilloscopes.

Hyde, Glossop & District Radio Society.—This Club, formerly styling itself "Glossop and District," has now acquired headquarters at the CWS Reading Room, Market Street, Mottram-in-Longdendale. A transmitter and receiver have been installed. A contest is in progress for home-built apparatus, and some members are to sit for the forthcoming amateur examination. Television gear is also in course of construction.

Enfield Radio Society.—This Club continues to make good progress, and on May 10, there is a talk on Transmitter Design by G2BCA; on May 24, the subject is "From Coal to Power Pack," by W. J. Willmott.

Kingston & District Amateur Radio Society.—Meetings have been well attended, and an interesting lecture on Superhet Receivers was given by Mr. C. Cox. In future the society will meet on Wednesdays. Next meeting, at the Kingston Hotel, May 11, at 7.30 p.m.

Gravesend Amateur Radio Society.—The Club is taking a stall at an Exhibition arranged by Combined Gravesend Societies, at the Town Hall from May 14 to 21. A transmitter and receiver will be in operation. NFD plans are under way, and many interesting talks and lectures are being laid on.

Barnsley & District Amateur Radio Club.—Two recent lectures have covered a Five-Band-Switched Exciter Unit (G5KM) and "Taming a Palvis-Pull 807 PA" (G4JJ). In anticipation of an increased membership, negotiations have been opened for a larger Clubroom. Amateur Radio was given a good write-up in the local press, thanks to one of the Club members, G5IV.

Birmingham & District Short Wave Society.—At the April meeting G3CXT gave a talk on Loud Speakers. At the May meeting (on the 9th) G2BON will talk on equipment for HF working. A Field Day is arranged for May 8. Barnet & District Radio Club.—This Club now holds the call G3FFA and will soon be active with 25 watts of CW. The NFD transmitter is also under construction. Morse classes continue and RAE lectures are going ahead. Recent talks have covered Radar, D/F, CRT's, and future items are on AF Filters, Transformer Building and other subjects of general interest.

Grafton Radio Society.—Fifteen members of the Barnet Club visited Grafton during March; the visitors showed great interest in Grafton's gear, and then acquired four of the seven prizes in a raffle! Any other Club interested in a visit should get in touch with the Hon. Sec. at the Club, any Monday, Wednesday or Friday evening.

Southport Radio Society.— Meetings are now held on the third Monday in each month at 38a Forest Road, 8 p.m., but the headquarters are also open every Monday and Wednesday for Morse classes and talks. The Club Tx is ready for operation and the call-sign is eagerly awaited.

West Somerset Radio Society.—This Club has been very busy during April with its part in the Festival of the Minehead Arts and Crafts Guild. Club premises and workshops are available at the Hon. Sec.'s new house, and it is hoped to make an early start in getting them ready for use.

Thames Valley Amateur Radio Transmitters' Society.
—At the April meeting a large gathering heard a lecture by the Mullard Radio Valve Co., on Ultrasonics, and their use in many branches of commerce and industry.

Radio Society of Harrow.—
Recent doings have included a
two-metre demonstration,
with a fixed station working a
walkie-talkie. The Club transmitter is being rebuilt, and
Morse classes have restarted.
Future events include a
demonstration of a television
receiver built from surplus



View of the Exeter Society's stand at a recent exhibition locally, with G6JN/A in action.

gear, a talk on Time Bases. and a Bring-and-Buy Sale. Membership continues increase.

Haves, Middlesex Group.-Forthcoming events include a Hamfest at the Regal Cinema. Uxbridge, on May 22. Talks will be given by G6OT on TVI, and by G6CJ on Aerial Apertures. Other attractions will probably include a Morse competition (ocreceiving members' casioned by "trumpet blowing"!) and an exhibition of members' equip-There is a Thursday ment. There is a Thursday night Top-Band Net in action from 8.30 p.m. onwards, into which other local amateurs will be welcomed.

Warrington & District Radio Society.-Meetings continue to be held fortnightly, 7.30 p.m. at the Crown and Sceptre

Hotel. On April 21, the subject was Television Receivers from Government Surplus. Other recent activities included talks on Audio Amplifiers and Power Packs, and a Junk Sale. The search for more commodious premises continues.

Coventry Amateur Radio Society.-Events scheduled for May include a talk on Control and Frequency G3FAB Measurement, by (May 9), and a Discussion on NFD (May 23). An extremely successful Dinner took place on March 25, at which a presentation was made to G2YS, Swinnerton, Ĵohn whose efforts as Hon. Sec. have been so valuable to the Club during the post-war period. He has now departed for Cheshire, taking with him

the good wishes of all C.A.R.S. members.

Teignmouth Radio Club .--This Club, a newcomer to our columns, co-operated with the Teignmouth Model Club at a recent exhibition by running a stand with a complete Radio station (G3HW) in operation. The station performed on 14 and 3.5 mc with 150 watts of phone and CW. Amateur

Lincoln Short Wave Club.recent talk, by a local GPO engineer, was entitled "A Child's Guide to Aerials." As there is plenty of equipment available in the Technical College, where the Club meets, a contest has been arranged, and it is hoped to form a library.

NAMES AND ADDRESSES OF CLUB SECRETARIES:

NAMES AND ADDRESSES OF CLUB SECRETARIES:

BARNET: C. J. Spencer, 31 Byng Road, Barnet.

BARNSLEY: J. A. Ward, G4JJ, 44 Northgate, Barnsley.

BIRMINGHAM: N. Shirley, 14 Manor Road, Stechford, Birmingham.

BLACKPOOL AND FYLDE: R. G. Jack, G3BKE, 40 Angers Hill Road, Blackpool.

BRIGHTON: L. Hobden, 17 Hartington Road, Brighton.

COVENTRY: K. Lines, 70 Stepping Stones Road, Coventry.

CRAY VALLEY: G. Miles, G2CXO, 33 Silverdale Road, Petts Wood, Kent.

EAST SURREY: L. Knight, G5LK, Radiohme, Madieira Walk, Reigate.

EDGWARE: R. H. Newland, G3VW, 2 Albany Court, Montrose Avenue, Edgware, Middx.

ENFIELD: F. Tickell, 10 Cowdrey Close, Enfield, Middx.

FARNBOROUGH: R. J. Corps, B.Sc., Armament Dept., R.A.E., Farnborough, Hants.

GRAYESEND: R. E. Appleton, 23 Laurel Avenue, Gravesend, Kent.

GUERNSEY: W. E. Butt, GC2FZC. Meo Voto, Green Lanes, St. Peter Port, Guernsey.

HARROW: S. C. J. Phillips, 131 Belmont Road, Harrow Weald.

HAYES, MIDDX: A. W. Watkins, G3CRK, 2 Cranleigh Gardens, Southall.

HYDE AND GLOSSOP: H. Buxton, G2AIP, 11 Walker Street, Hadfield, near Manchester.

KINGSTON: R. K. Sheargold, G6RS, The Avenue, Sunbury-on-Thames.

LEEK: W. L. Woodcraft, 35 The Crescent, Leek, Staffs.

LINCOLN: G. C. Newby, G3EBH, 35 Chaucer Drive, St. Giles, Lincoln.

LOTHIANS: I. Mackenzie, 41 Easter Drylaw Drive, Edinburgh 4.

OXFORD: R. H. Clifton, G3CGU, 86 Victoria Road, Summertown, Oxford.

PONTEFRACT: C. H. Gould, G2FGH, 51 Pontefract Road, Ferrybridge, Yorks.

READING: F. Hill, G2PZI, 997 Oxford Road, Reading.

ROMFORD: D. L. K. Coppendale, G3BNI, 9 Morden Road, Chadwell Heath, Essex.

SLADE: C. N. Smart, 110 Woolmore Road, Erdington, Birmingham 23.

SOLIHULL: G. Haring, 121 Bradbury Road, Olton, Birmingham.

SOUTH MANCHESTER: M. I. Wilks, 57 Longley Lane, Northenden, Manchester, SOLIHULL: G. Haring, 121 Bradbury Road, Erdington, Birmingham 23.
SOUTH MANCHESTER: M. I. Wilks, 57 Longley Lane, Northenden, Manchester,
SOUTH PORT: F. H. P. Cawson, G2ART, 113 Waterloo Road, Southport. STOKE ON-TRENT: K. H. Parkes, G3EHM, 159 Belgrave Road, Longton, Staffs. SUTTON AND CHEAM: L. Seaton, 8 Croft Road, Sutton, Surrey. SUTTON AND CHEAM: L. Seaton, 8 Croft Road, Sutton, Surrey.

TEIGNMOUTH: A. R. Drake, Powderham House, The Den, Teignmouth.

THAMES VALLEY: Maj. A. Eden, 31 Chatsworth Crescent, Hounslow.

WARRINGTON: W. R. Murray, G3CUB, 56 Crow Wood Lane, Widnes.

WEST CORNWALL: R. V. A. Allbright, G2IL, Greenacre, Lidden, Penzance.

WEST SOMERSET: T. C. Bryant, G3SB, 16 The Parks, Minchead.

WIRRAL: R. A. Browning, 24 Norbury Avenue, Bebington, Cheshire.

WOLVERHAMPTON: H. Porter, G2YM, 221 Park Lane, Fallings Park, Wolverhampton.

WORCESTER: J. Morris-Casey, c/o Brookhill Farm, Ladywood, Droitwich.

WORTHING: F. J. Tooley, 62 Becket Road, Worthing, Sussex.

WYMONDHAM: Morley Radio Club, Wymondham Teachers' Training College for Men, Morley St. Botolph, Wymondham, Norfolk.

/ALLANCE'S BARGAINS and VALUES

DENCO COILS. A complete range of coils for T.R.F., superhet and communications. Superhet receivers, covering from 175 k/cs to 78 m/cs in seven bands, using a 300 p.f. condenser.

BAND: 1. 175 to 525 k/cs. 4. 5 to 15 m/cs. 2. 515 to 1,545 k/cs. 5. 10-5 to 31-5 m/cs. 3. 1-67 to 5-0 m/cs. 6. 30 to 52 m/cs. 7. 45 to 78 m/cs.

All coils are wound on low-loss polystyrene formers and all coils except those in Ranges 6 and 7 are fitted and all coils except those in Ranges 6 and 7 are littled with adjustable dust core slugs. Coils in each range except 6 and 7 are available for the following applications. Blue, aerial coupling coil. Yellow, detector or mixer grid coil with coupling winding for the anode of an R.F. stage. Red, oscillator coil for 465 k/cs. White, oscillator coil for 1-6 m/cs. Green, similar to yellow, but fitted with reaction winding. Any coil is available for chassis mounting of for blueging in to an available for chassis mounting or for plugging in to an octal valveholder.

| Chassis M Ranges 1-5. | _ | Plug In Ranges 1-5. | |
|---------------------------------|------------------------------|---------------------------------------|------------|
| Blue-Yellow-I White Green | Red- 3⋅9 each 4⋅9 each | Blue-Yellow-Red and White Green | 4·0 5·0 |
| Ranges 6 and Yellow-Red | 7, Blue- 3 · 3 each | Ranges 6 and 7, Blue- Yellow-Red | 3.6 |

AERIAL WIRE. CADMIUM HARD DRAWN COPPER. 80 ft. coils, 14 S.W.G., Belling Lee. 10/-10/coil, post free.

Q-MAX V.H.F. CONVERTER. Brand new, complete with valves and coils for 5 and 10 metres. £10/-/-, post free.

ZONE MAPS. Printed in colours on cloth. 6/- post

TWO-VALVE MODULATORS. Containing 230v 50 cps. mains transformer, giving 350v at 20 m.a., and 4v at 2 amps twice, 1, 4 mfd 1,000 v.w. condensers. 1, 8 mfd oil immersed condenser. 7—2 watts resistors. I Modulator input transformer. Complete less valves in grey cellulose case, 12"×9"×10". TWO ONLY. £1/5/-. Carriage paid.

MINIATURE MAINS TRANSFORMER. TYPE MT/M1. Compact, efficient, versatile in application. Upright mounting. Dimensions, 3° high x2½° x3°. Primary. 200/230/250v. 50-100 c.p.s. (screened). Secondary. 250-0-250v 50 ma. 5v 2 amps, tapped 4v 2 amps, 6-3v 1-5 amps. Rectifier. Price 24/-, post

P.A. OUTPUT TRANSFORMERS
Type MR/7. Rating 7-10 watts. Heavy duty. Fitted with terminal panel. Ratios available as follows: 100/1, 100/1 C.T., 66/1, 66/1 C.T., 44/1, 44/1 C.T., 33/1, 33/1 C.T., 36/1, 36/1 C.T., 26/1, 26/1 C.T., 25/1, 22/1, 19/1, 18/1, 14/1. Price 20/-, post free.

PIR/15. Rating 15 watts. Max. 18 watts. Ratios available, single-ended or push pull: 13, 16, 18, 20, 22, 27, 33, 40, 52, 66 and 80/l. Primary loading: 2,000 to 16,000 ohms. Secondary impedance, I to 30 ohms. Maximum primary current for single-ended stage, 90 m/a. For push-pull stage, 100 m/a, in each half of primary. Full instructions with each transformer. Price 43/-, post free.

MR/30. Rating 30 watts. Ratios available, single-ended or push pull: 13, 16, 18, 20, 22, 27, 33, 40, 52, 66 and 80/1. Primary loading, 2,000 to 16,000 ohms. Secondary impedance, 1 to 30 ohms. Maximum primary current for single-ended stage, 170 m/a. For push-pull stage, 170 m/a, each half of primary. Full instructions with each transformer. Price 51/-, post tree.

ONE ONLY COMPASS RECEIVER R5/APN7. Similar to BC-433-G but with four wavebands. Complete with valves. £4/17/6. Carriage paid.

VALVE CANS. 3-piece. Octal type, 2/-, post free.

VALVEHOLDER. Ceramic and screen with retaining spring for button base (IT4) series valves, 4/-, post free.

RETAINING RINGS. EF50 type, 1/3, post free.

TEST PRODS. Erinoid, red and black complete with leads and plugs, 4,-, post free.

A.F. CHOKES. Varley, 3 henry, tapped. Ideal for tone controls, and needle scratch and whistle filters. 14/6, post free.

PAPER CONDENSERS. New 4 mfd 500v.w. 4/3 post free.

OIL IMMERSED CONDENSERS. 1 mfd 750v.w. Complete with clip, 2/6, post free.

HEATER AUTO TRANSFORMER. 0-2-5-4-0-5-0 6-3v. Enables any combination of valves to be used in any set and obsolete American 2-5v valves to be replaced with current types. 8/6, post free.

RESISTORS. ± 20% | watt, 8d. ½ watt, 4d. All values.

ELECTROLYTIC CONDENSERS. B.I. block. 4 mfd 500v.w., 4/-; 8 mfd 500v.w., 4/3; 8-8 mfd. 500v.w. (common meg), 5/6; 16-8 mfd 500 v.w. (common meg), 7/-. All prices post free,

Speedy Postal Service C.W.O. or C.O.D.

When sending C.W.O. please include sufficient extra for post and packing except in the case of goods marked post free.

Vallance & Davison Ltd

Dept. S.W.M.

144 BRIGGATE, LEEDS I

Tel: 29428/9



PRINCIPAL CHARACTERISTICS

Heater Voltage
Heater Current
Max. Anode Voltage
Max. Anode Dissipation
Max. Anode Current
Max. Peak Anode Current
Power output (at 3000 Me/s)
Power output (at 500 Me/s)
Mutual Conductance 0.4A. 350V. 10W. 6mA Amplification Factor

THE ME1001 is the first of a series of Mullard Disc Seal Triodes specially designed for U.H.F. applications. It may be used equally well as oscillator or amplifier in C.W. or pulse transmitting systems. Adequate cooling and low inductance are combined in the design of the anode and grid discs to give an anode dissipation of 10 watts and an upper frequency limit (as an oscillator) of 3750-3500 Mc/s (8-8.6 cm.). When used in a co-axial line circuit with an anode input of 10 watts, the output power is approximately 0.5 watt at 10 cm. (3000 Mc/s.).

Please write to Transmitting and Industrial Valve Department for full technical details.

thermionic valves & electron tubes

MULLARD ELECTRONIC PRODUCTS LTD. CENTURY HOUSE, SHAFTESBURY AVENUE, W.C.2

MVT51B



Address all enquiries to:

PULLIN SERIES 100 TEST SET

SENSITIVITY 10,000 OHMS/VOLT

A.C./D.C. Voltage Multiplier for 2,500 V. and 5,000 V.

Volts A.C. and D.C. Range: 10, 25, 100, 250, 500, 1,000.

Milliamps D.C. only:

2.5, 10, 25, 100, 500. Ohms: 0-10,000 and 0-1 megohm.

A.C. Current Transformer

Range: 0.025, 0.01, 0.5, 1.0, 5.0, 25.0 Amps.



MEASURING INSTRUMENTS (PULLIN

Mullard

DEPT. T, ELECTRIN WORKS, WINCHESTER ST., LONDON, W.3

Telephone: ACOrn 4651/3 & 4995



18 TOTTENHAM COURT RD., LONDON, W.I. Phone: MUSeum 2453, 4539

SHOP HOURS: MONDAYS—FRIDAYS 9-5-30. SATURDAYS 9-1

Our television, short wave and miscellaneous components catalogue is now available price 6d, post free. This includes an itemised price list for the "Electronic Engineering" and "Wireless World" Televisors.

VALVE S: ALL FULLY TESTED ON AVO VALVE TESTER. Postage 8d. and 2d. for each additional valve.

| Det 20 | VHF triode | 464 | 3/- | EC52 | 6v H.F triode | | 5/- |
|-------------|-----------------|--------|-----|----------|--------------------|---------|-----|
| 6SK7 | 6v vari mu pen. | 90.406 | 6/6 | EF54 | 6v Tel pen | • • • | 7/6 |
| 5Z4 (Metal) | Boxed rectifier | | 7/6 | PM256 | 6v Output triode | | 3/6 |
| 6K8 (Metal) | Boxed F/C | | 8/6 | 2IOLF | 2v Gen. triode | | 2/6 |
| 6H6 ` ´ | 6v D.D | · | 2/6 | TTII | 6v VHF pen | • 81 ml | 6/6 |
| VUIII | 4v 2·5kV 30ma | | 7/6 | DI | 4v Diode | | 3/6 |
| EK32 | 6v Octode F/C | 4.60 | 6/6 | 2X2 | 4 KV 2.5ma rect. | | 7/6 |
| EF36 | 6v RF pen | ••• | 4/6 | PT25H | D.H. pen | | 5/6 |
| EF39 | | | | VR105/30 | Stabilizer | *** | 7/6 |
| | 6v Vari mu pen. | • • • | 5/6 | 6SN7 | 6v Double triode | | 9/6 |
| SP61 | 6v Tele. Pen | *** | 3/- | 6SL7 | 6v Double triode | | 9/6 |
| P61 | 6v Triode | * *** | 3/- | 6AC7 | Tel. pen | | 6/- |
| SP4I | 4v Tele. Pen | n. | 3/- | 6SH7 | 6v Pen | | 4/6 |
| EF50 | 6v Tel pen | *** | 6/- | EC54 | 6v Ground grid tri | ode | 6/- |
| | | | | | _ | | |

SPEAKERS:

| 3" R.A. with 7,000 ohms transformer | • • • | €(%). ● | 21/ |
|--------------------------------------|----------------------------|---------|-------|
| 3" Truvox, no transformer | Packet | | 14/6 |
| 6½" Goodmans, no transformer | | , | 15/6 |
| 5" Truvox, no transformer | | | i 2/6 |
| 3½" Johnson Phillips, no transformer | • • • | | 12/6 |

COULPHONE RADIO PRODUCTS

MAINS TRANSFORMERS



PRICE 16/6 (post paid)

Why buy surplus transformers when you can have a brand new, fully guaranteed job at the right price? Standard size. Drop-through type with top shroud. Interleaved and impregnated windings. Screened primaries, tapped 200, 230, 250 v. (a) 250-0-250 v 60mA, 6-3 v 3A, 5 v 2A ... 16/6 (b) 250-0-250 v 60mA, 4 v 4A, 4 v 2A ... 16/6 Following types have universal L.T. windings enabling 4, 5 or 6-3 v valves to be used:

(c) 250-0-250 v 80 mA, 0-4-6-3 v 4A, 0-4-5 v 2A 19/-(d) 300-0-300 v 80 mA, L.T.'s as (c)... 19/-(f) 250-0-250 v 100 mA, L.T.'s as (c)... 21/-(f) 250-0-350 v 100 mA, L.T.'s as (c) ... 22/-(f) 350-0-350 v 100 mA, L.T.'s as (c) ... 22/-(f) 350-0-350 v 100 mA, L.T.'s as (c) ... 22/-

SELECTED EX-GOVT. RADIO SURPLUS

5½" P.M. Speakers with transformer, 13/6-Bendix Compass Rx. MN26C. 12 valves £4/15/Tx. Condensers. 3 mfd 6,000v wkg. 19/6
Receiver Type S.L.C. 19 valves, a gift at £3/15/-.

Packard Bell Preamplifiers less valves 4/6.

Rothermel Torpedo Crystal Mikes. Make a D104 sound like a carbon. Makers' current list price £18/18/-. Note well—and there is no mistake—my price is £3/18/6.

Ex-Air Ministry H.T. Eliminators. Voltage stabilised, 120v 30mA in grey enamelled cases. £1/17/6.

T1154 Tuning Panels, with one 2-gang and two single-gang tuning condensers with reduction drives and three coloured knobs. 4/6.

Send 5d. in stamps for 64 page illustrated catalogue All goods post-free. Terms: C.W.O. or C.O.D.

COULPHONE RADIO

"The Return of Post Mail Order Service."
58 DERBY STREET, ORMSKIRK, LANCS.

Phone 987.



SPECIAL OFFER

We have available for immediate delivery the following Transformers which are not included in our normal listed lines.



DE LUXE TYPE DL 1600

Specification:

Pri 10-0-200-230-240v Sec. 1600-0-1600v 300ma Size. L. 8‡, W. 5‡, H. 63 Price £5/0/0 each



POTTED TYPE T.V.R.

Specification:

Pri. 110-200-230-250v Sec. 300-0-300v 150 ma

5v 3a 6·3v 6a Size. L.5‡, W.4‡, H.5‡

Price 46/3 each

All new and fully guaranteed. Stocks are limited and are subject unsold. Available through WODEN Dealers, or if any difficulty send direct.

WODEN TRANSFORMER CO. LTD.

MOXLEY ROAD, BILSTON STAFFORDSHIRE

TELEPHONE: BILSTON 41959/0



EX-GOVT. VALVES. The following brand new and guaranteed Valves are in stock.

VUILI, VUIS3, UIS, 5T4, 5R4GY, RLIS, 6F7, 6AG5, all 10/- ea. 5Z4, 5Y3, MUI4, EF50, EF54, EF55, RLI37, 6K7GT, 617GT, 6K8GT, MLI4, 128R7, 128Y7, 128K7, 6SL7GT, 6SG7GT, 6G6, 6V6G or GT, 7G7, 7HT, 7Y4, 7S7, 7B6, 7C5, 1299A, 9D2, 8D2, 16D2, EF36, EF59, EFG35, EK32, EL32, 6X5GT, 2X2, all at 7/6 ea. 9003, IN5GF7, 6J5GT, 6G5, all at 6/6 ea. Also ILN5GT, 8/6, S07, 7/-4D1, 5/-, EA50, SP61, EB34 at 3/6 ea. DI Diode at 2/6 only

And the midge trange of 1.4v. battery valves. IT4 and IS5 at 5/- ea. IR5 at 7/8. IS4 and SS4 at 9/- ea. Most of these valves are boxed. Please note for current popular circuits, we also have in stock IDSG7, at 15/3 and HIVAC XH at 10/6. Both these latter are new and boxed. In addition we have over 10,000 new boxed BVA valves in stock at current Board of Trade prices. Let us have your enquiries.

R.1355 RECEIVER. Complete with 8 valves VR65, 1 5U40, 1 VU120, condensers, resistors, etc., etc., 30/-, (Carriage and packing, 5/-), OR Brand new in manufacturer's packing case, 45/-. (Pins 5/- carriage.)

TYPE 25RF UNIT. Complete ready for use in R.1355 Receiver, 12/6. (Carrlage and packing, 1/6.)

R.F. UNIT TYPE 24. For 26-30 mc/s. Preset, switched tuning, incorporating 3 valves SP61. Brand new in original carton, 12/6.

R.F. UNIT TYPE 26. Ideal for Ex-Govt. Television, Birmingham Station, 50-65 mc/s., with condenser tuning, illuminated Muirhead Drive, utilising 2 valves EF54, and 1 EC52. Brand new in original carton, 35/s.

R.F. UNIT TYPE 27. As for R.F.26, but 65-85 me/s., 25/-. Not new.

POCKET VOLTMETER. Ex-Govt. Two-range, 0-15 v., 0-250 v. D.C. Brand new and complete in Web carrying case, only 10/6.

SPECIAL OFFER. P.M. SPEAKERS. By leading manufacturers, 5in., less Transformer, 10/: 5in., with Trans. 12/6; 6jin., less Trans, 12/6; 6jin., with Trans, 15/6in., less Trans, 15/-; 6in., with Trans, 21/-; 10in., with Trans, 25/-, etc., etc., and the new Truvox 6jin. Wafer Speaker at 25/-, less Trans.

METER DISTRIBUTION BOARDS. Comprising 0-300v M.I. Meter, 34in. AC/DC Input Plug and Socket, 3 Output Sockets, 2 porcelate fuses. Total size 12in. × 6in. Brand new and individually boxed, 22/6 complete.

R.3084 RECEIVER. Incorporating 7 EF50, 2 EF54, 1 EC02, 1 VUS9A, 1 HVE2, 1 EA50, plus 30 mc/s. I.F. Skrip, Guaranteed absolutely brand new in maker's original packing case, 75/-. (Plus 10/- carriage and packing.) This receiver is ideal for conversion to vision receiver.

L.T. TRANSFORMERS. Input 200/250 v., Output 6 v. and 12 v., 3 a., only 15/-. Input 200/250 v., Output 6 s. v., 12 a.; only 37/6. Input 200/250 v., Output 12 v. and 24 v., 6 a., only 42/-. N.B.—Above voltages are when "on load."

SUPERHET RECEIVERS TYPE 25 and 73. Ex-Govt. The receiver portion of the TR1196. Containing 1 pr. 466 kc/s., ITT's plus 2 valves EFS4, 2 EFS4, one EKS2 and 1 BBG33. Complete with necessary details for conversion to home use, Outstanding value. Only 25% each. Plus carriage 1.

In addition to the above, we can supply necessaries for all popular \mathbf{T}/\mathbf{V} circuits.

DEFINITELY IN STOCK. CRM 121, 92, etc., etc.

Send stamp for current Component List. Probably the most comprehensive in the trade.

5 HARROW ROAD, LONDON, W.2

FREQUENCY CONTROL

IN ANY OF THESE RANGES

which may be multiplied for VHF KCS.

1750-2000 ; 3500-3800 ; 6000-6083;

6150-6192 : 7000-7425 : 8000-8111:

8207-8526: 9333-9900: 10500-10725,

for 32/6 (or 40/- if freq. is specified)

ALSO

12 mcs and 14 mcs UNITS

Operating on fundamental mode, to nearest 10 kcs. From stock at 35/-

direct from

BROOKES CRYSTALS LTD.

10 STOCKWELL STREET. GREENWICH, LONDON, S.E.10 **GRE 1828**

ODEON RADIO

(G4HV)

Everything for the Amateur

AVAILABLE FROM STOCK :

Complete range of components by Denco, including the DCR 19 Receiver £49/10/-C.T.7 Coil Turret £8/12/6 C.T.6 Coil Turret £6/0/9 C.T.4 as used in the DCR 19 £9/6/-

Denco Catalogue 9d.

Complete range Eddystone components, including \$640 Receiver £27/10/-H.P. Terms on request. Eddystone Catalogue 6d.

Also available from stock, all components, including Haynes, required for the construction of the "Electronic" Home-built Television

ODEON RADIO

for Competent & Courteous Service 56 COLLEGE ROAD, HARROW, MIDDX.

Harrow 5778

PRATTS RADIO

HARROW ROAD, LONDON, N.W.10 1070

(Nr. Scrubbs Lane)

NEW UNUSED GOODS ONLY

Tel.: LAD 1734

AMPLIFIERS. RS. College general Model ACIOE. 10 was eneral purpose 10 watt 4-valve amplifiers. Model ACIOE. 10 watt 4-valve amplifiers. Feedback. Separate mike stage and separate mike and gram. inputs. 2 faders and tone control. £8/18/6. Model ACISE. 6-Valve I5 watt P.P. output with feedback over 2 stages. Separate mike and gram, inputs. P.P. output with feedback over 2 stages. Separate mike stage and separate mike and gram, inputs. 2 faders and tone control. £13/19/6. Model U10E. 6-Valve 10-watt amplifier for AC/DC mains. Particulars as AC15E. £11/11/-. All above are complete with case and chrome handle. Outputs match 3, 8 or 15 ohm speakers. Model AC4C. A.C. or U4C, DC/AC amplifiers. 3-valve record/radio reproducer. Output matches 3 ohm speaker. £5/9/6.

SPEAKERS. P.M. L/Trans. 3½" Celestion, 11/6, Truvox, 5' 10/-, 8" 14/6, 10" 23/9, 12" 45/-; Goodmans, 3½" 22/6; 5" 14/9, 10" 28/6, 12" 130/-. P.M. W/Tr, Rola, 5" 13/6. M. Energised. Rola 8" 2,000 ohm. Field; 27/VARIABLE CONDENSERS. Small 2-gang

2,000 onm. Field, 21/VARIABLE CONDENSERS. Small 2-gang
0005, 5/6; 3-gang 0005 (small), with feet, 6/11
dielectric, 0003 or 0005, 3/- each,
I.F. TRANSFORMERS AND COILS. 465 k/cs.

1.F.'s Atkins, 9/6 pr.; Phileo, 7/6 pr.; Wearite, 10/- ea. or Midget M400, 10/6. Wearite "P" coils, all ranges, 3/- ea. L. and M.W. with reaction, Dual range coil with reaction, 4/6.

TRANSFORMERS. Mains. Porthminster. Shrouded, 350-0-350v, 6v, 5v, 80 m/a, 23/9; 100 m/a (also in 4v, 4v), 26/6; 120 m/a, 0-2-4-6v

4a, 0-4-5v 3a, 35/- (unshrouded); filament transfer, 6.3v 2a, 7/- each. TRANSFORMERS. Output. 30 watt multi-ratio, 23/9. Ratios 20, 28, 32, 35, 40, 46, 54, 70, 80 and 140 to I, all C.T. Pri. cur., 80 m/a. Each half, with shields and feet. 5 watt 6 ratio, 7/6. Both by Porthminster. Standard midget Pow/Pen,

Both by Porthminster. Standard Hindget 1 20, 10, 14/6.

CONDENSERS. Plessey midget metal. 25 mfd 25y, 1/-; 4 mfd 350v, 1/6; 8.88 450v, 3/6; 8.816 450v, 4/; T.C.C., 25 mfd 25y Met., 1/6 T.M.C. Met. Tub., 8mfd 450v, 2/3; 8.8.8, 3/11; 16 x450v, 3/11. T.C.C., 8x350v, C.B.D., 2/6 each. B.I., 8x550, 3/3; 8x88x550v, 4/9; 01 mfd 1,000v, 05 500v, 1 mfd 500v, 6d. each. ELECTRONIC ENGINEERING TELEVISOR Rooklet. 2/6. post 2/9. Scanco Deflect.

ELECTRONIC ENGINEERING TELEVISOR. Booklet, 2/6, post 2/9. Scanco Deflection Assembly, 25/-. Focus coils, 29/6. EHT
transfer, 4kV, 63/-; 5kV, 75/-. Coil formers,
10d. each. Complete set of resistances, 35/6.
Imfd con., 6,000v, 11/6. Mains transfr., 2x 350v
240m/a, 6:3v at 6a, 4v at 8a, 4v at 3a, 2v at 2a,
6:3v at 2a, £3/15/-. T4l valves, 12/10. Pen 46,
18/3. Pen 45, 12/10. Chassis, etc., available.
MISCELLANEOUS. Volume controls: L/Sw,
3/-; W/Sw, 5/-. Chokes, 60m/a 20hv, 6/3; 90m/a
200 ohm, 9/6; 150m/a 180 ohm 10hy, 14/3; 250 m/a
5 hy 50 ohm (Varley), 18/6. Octal bases, 4/6 doz.
VALVES. Practically any valve available ex-stock.
Stamp for List or enquiry. C.W.O. or C.O.D.
Post paid over £1.

Post paid over £1.



The type ICF/200 unit illustrated above is representative of the wide range of vacuum type unit available for low and medium frequencies.

FOR FREQUENCY SUB-STANDARDS

Type JCF/200, 100 KC/S

Available from stock adjusted to ± 0.01%. Higher accuracies supplied to special order.

FEATURES

Low temperature co-efficient — less than 2 in 10^4 per $^{\circ}$ C.

Patented nodal suspension.

Mounted in vacuum; performance independent of climatic conditions.

Exceptionally high Q value.

High stability.

Small size, 3" × 1" overall excluding pins.

Fits standard miniature deaf aid valve socket.

Price £2-15-0

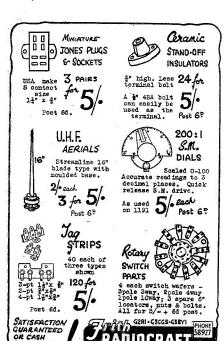
SALFORD ELECTRICAL INSTRUMENTS LTD.

PEEL WORKS, SALFORD 3, LANCS.

Telephone BLAckfriors 6688 (6 lines)

Telegrams and Cables SPARKLESS Manchester

Proprietors: THE GENERAL ELECTRIC Co., Ltd., of England



69-71 CHURCH GATE-LEICESTER

REFUNDED INSTANTLY





DELIVERY FROM STOCK

CASH £27-10-0 or
£5-15-0 down. 6/- per week.

G. N. PILL & PARTNERS
49 COBOURG STREET, PLYMOUTH

Telephone: 2239

CALIBRATION SERVICE

Send us that VFO or Freq. Meter that needs calibrating and be strate of your frequency. Quick service, you pay carriage both ways, and our charge is reasonable. We can also calibrate that crystal which you have been grinding or which you have doubts as to frequency. May we quote you?

We have the following second-hand equipment to offer: Hallicrafters SX25 Super Defiant Receiver, 550 kcs to 42 mcs, at £28/10/-. R.C.A. AR77E Receiver,

550 kcs to 31 mcs, at £35.

The following is a list of some of the items available at the present time:—Chassis, steel, size $17'' \times 10'' \times 3''$, finished grey crackle, at 15/6 each. Chassis, steel, size $11'' \times 64'' \times 24''$, finished black crackle at 9/- each. New and improved 300 ohm ribbon feeder, at 10d. per yard. Hard drawn enamelled copper aerial wire, 14 s.w.g., in lengths of 75' at 5/6, 100' at 7/9, and 140' at 10/6.

Model 31 Franklin VFO, 3·5-4 mcs, in cabinet, but less power pack, two only, to clear at £8/15/- each. Transmitters, Types 44 and 44P, details given in our

List M/9. Modulator Type 21M, 6SJ7-6J5-PP 6V6's, less power supply at £9/10/-.

More items listed in TR3, which we will be pleased to send you on request.

Please add carriage to above prices when ordering

25 Beardell Street, Westow Upper Norwood, London, S.E.19 G.S.V. ROTARY BEAM INDICATORS, black crackle finish, 8" dial graduated 0-360 deg., great circle map and luminous pointer, combining extreme accuracy with handsome appearance, together with driving unit, 6"×3". 50v AC working (low current, obtainable from normal mains transformer primary). The matched pair, £4/10/-

NON-CORRODIBLE BEAMS (the lightest obtainable)

BT328 28 Mc 3-element T-match £3/15/6 B13/8 28 Mc 3-element 1-match
BD328 28 Mc 3-element Delta-match
BFD328 28 Mc 3-element Folded Dipole
£3/10/
BD214 14 Mc 2-element 8JK Delta-match
£8/17/6 BFD344 145 Mc 3-element folded Dipole £2/5/BFD444 145 Mc 4-element folded Dipole £2/15/All the above complete with 3' I" dia. rotating-

All the above complete with 3' 1" dia. rotating-stub for mounting.

BAIRD TELEVISION RECEIVERS, consisting of three chassis: (1) Television sound receiver, three waveband superhet radio and power supplies, (2) Time-base, 12" CRT support and scan coils, (3) Video receiver.

With matching energised loudspeaker, less valves, focus coil and CR Tube, the set £15 Walnut Console cabinets for the above, each £10

BLACK CRACKLE PANELS, 18-gauge steel,

DUMMY AERIALS, complete with four lamps

80-OHM CARBON LOAD-RESISTORS

each 2/-CALL-SIGN PLATES, 6½"×2", die-cast in white bronze; raised polished letters on black ground

G.S.V. CO.,

142 WESTMOUNT ROAD, LONDON, S.E.9

ELT. 6050

AMERICAN **PUBLICATIONS**

| Ma | ga | zine | 28 | On | e Year | Books | |
|---------------------|-------|--------|-------|-------|--------|--|------|
| AUDIO ENGINEERI | NG | ••• | ••• | | 20/- | RADIO HANDBOOK, 11TH EDITION | 17/6 |
| RADIO NEWS | ••• | 44. | • • • | | 25/- | 1949 A.R.R.L. HANDBOOK (4 weeks delay) | 12/6 |
| O.S.T | • • • | ••• | *** | | 25/- | ANTENNA MANUAL | 18/6 |
| | ••• | ••• | ••• | | 20/- | CONVERSION MANUAL, PART I | 14/6 |
| RADIO-ELECTRON | ics – | ••• | ••• | | 23/6 | CONVERSION MANUAL, PART 2 | 14/6 |
| AMATEUR CALL BO | OOK : | (4 No: | s.) | | 35/- | RADIO AMATEUR NEWCOMER | 5/- |
| F.M. & TELEVISION | | | ••• | ••• | 21/6 | CALL BOOK (SINGLE COPY) | 10/9 |
| ELECTRONICS | ••• | | | • • • | 100/- | POST-WAR COMMUNICATION RCVRS. | 16/6 |
| TELE TECH (2 years) |) | | *** | | 45/- | VACUUM TUBE VOLTMETERS | 15/- |
| FI YING | | ••• | | | 22/- | OSCILLATOR AT WORK | 15/- |
| POPULAR PHOTO | GRAP | HΥ | 44.5 | ••• | 22/- | CATHODE RAY TUBE AT WORK | 22/6 |
| NATIONAL GEOGI | RAPH | IC - | • • • | | 33/6 | ELECTRONICS (COYNE) | 15/- |
| AQUARIUM | | | | | 15/6 | RIDERS F.M. (LATEST EDITION) | 18/6 |
| CHEMISTRY | | ••• | 200 | | 17/6 | MODERN RADIO SERVICING | 30/- |
| POPULAR MECHAI | VICS | | | | 22/6 | INTRODUCTION TO MICROWAVES | 12/6 |
| POPULAR SCIENCE | - | | 187 | | 20/- | PRINCIPLES OF RADIO (HENNEY) | 22/6 |
| SCIENTIFIC AMERIC | CAN | | ••• | | 40/6 | T.V.I | 3/6 |
| HOME MOVIES | | | | ••• | 23/6 | TELEVISION ENGINEERING (FINK) | 30/- |
| MODEL RAILROAD | ER | | | | 22/6 | | , |
| RADIO SERVICE | • • • | | 22.0 | | 18/6 | Also well-known publications by : | |
| TRAINS | ••• | ••• | | | 22/6 | RIDER FINK | |
| SCIENCE DIGEST | | | *** | | 17/6 | TERMAN M.I.T. | |
| U.S. CAMERA | ••• | ••• | *** | +43 | 20/- | HENNEY COYNE | |
| FIELD AND STREAM | | | | | 20/- | MCGRAW-HILL GHARADI | |
| HOBBIES | | ••• | | | 27/- | EDITORS AND ENGINEERS, | |

We list above a short selection from the leading publications that we handle. We are always are sent direct to our customers from the U.S. Text books are nearly always in stock, but on occasions supplies may be temporarily sold out. We do, however, try to give the fastest deliveries possible. ORDER TO-DAY.

DALE INTERNATIONAL Publications 105 BOLSOVER STREET, LONDON, W.1

LASKY' RADIO

EX A.M. RECEIVER UNIT TYPE 7I
Contains 9 valves: 4 EF50; 1 EL32; 1 EA50; 2 EF39; 1 EBC33. This is a superher unit with an R.F. stage and 3 I.F. stages. Overall dimensions: 10½" wide, 7¼" deep, 5½" high.

IDEAL FOR CONVERSION TO AN ORDINARY RECEIVER. The breaking up value is well over £3.

LASKY'S PRICE 25/- Carriage 3/6 extra

BRAND NEW AND UNUSED IN MAKER'S ORIGINAL CARTONS. EX R.A.F. UNITS TYPE W.F.G.34 Containing 13 brand new valves: 7 SP61; 2 EB34; 3 VR56; 1 VR55. Hundreds of components, resistances, condensers, 2 relays, pot/meters, Pye plugs, etc. Built on strong chassis, size: 11½" wide, 10" long, 3" high. Totally enclosed in metal case, size: 11½" wide, 10" long, 7½" high. Weight when packed 35 lb.

LASKY'S PRICE 29/6 Carriage 4/6 extra

AS ABOVE BUT USED,

LASKY'S PRICE 19/6 Carriage 4/6 extra.

AMERICAN RADAR RECEIVER TYPE APN/4

APN/4 Contains 16 valves: 16SN7; 16SL7; 16H6; 1 6SA7; 16SJ7; 22X2; 1VR105; 15U4G; 4 6SK7; 36E4 (large output triode). Totally enclosed in black crackle finished metal case, size: 19" × 8½" × 7". Weight 30 lb.

LASKY'S PRICE 69/6 Carriage 5/- extra AMAZING VALUE FOR THE VALVES ALONE

ANSFORMER SPECIALS All 200/250v 50 c.p.s., input.

New goods and fully guaranteed.

TYPE P/Z. Output 325-0-325v, 80 m/a. Also
6-3v, 3 amps; Semi shrouded, drop
through chassis fixing.

LASKY'S PRICE 18/- Post 1/6 extra E.H.T. TRANSFORMERS FOR THE VCR97 CATHODE RAY TUBE. Secondary: 2,500v, 4 m/a.; 4v, 1·1 amps; and

4v (C.T.) 1.5 amps.

LASKY'S PRICE 35/= Post 1/6 extra
SPECIAL MAINS TRANSFORMER FOR
THE 1355 RECEIVER.

(As specified in the Inexpensive Televisor data book No. 2). Output 250-0-250v, 80 m/a. Filament windings: 6.3v, 6 amps; and 5v, 3 amps.

LASKY'S PRICE 27/6 Post 1/6 extra

TYPE P/12
Output 350-0-350v 80 m/a. Also 6.3 v, 3 amps;
5v, 2 amps. This transformer is fully shrouded with fixing feet.

LASKY'S PRICE 23/6 Post 1/6 extra

Send 2½d. stamp with your name and address (in block letters please) for a copy of our current monthly list of Ex. Government bargains, The Lasky's Radio Bulletin, by return.

LASKY'S RADIO, 370 Harrow

Rd., Paddington, London, W.9
(Opposite Paddington Hospital)
Telephone, CUNningham 1979.
Hours: Mon. to Fri. 9,30 to 6, Thurs. half day.

COMMUNICATIONS RECEIVERS

COMMANDER 10-valve Double Superhet with neon voltage regulator. 1.7 to 31 Mcs with bandspread on 3.5, 7, 14, 21 and 28 Mcs Bands. Wonderful selectivity. £48 10 0. HAMBANDER. 7 valves. 1.7 to 32 Mcs with bandspread on 6 amateur bands, £17 10 0.

Limited quantity.
RADIOVISION PRESELECTOR. Two high RADIOVISION PRESELECTOR. Two high gain EF50 stages with built-in power supply. Five switched bands, 3-3 to 34 Mcs (90-9 metres). Average gain 30 dB over all bands. Size only 9" × 9" × 11" deep. £13 13 0.

DENCO DCR19. 12 valves with switched 5-position selectivity. Six ranges (including medium and long wave broadcast bands) 0-175 to 36 Mcs. Calibrated bandspread of 5 amateur bands. Caveral culbrator, checks, calibration, every 500.

Catiorated bandspread of 3 amateur bands. Crystal calibrator checks calibration every 500 Kcs. £49 10 0. EDDYSTONE "640." 9 valves. Order now whilst stocks remain at this low price. £27/10/or on H.P.

Bands only. Overhauled and in good order. £18.

NATIONAL H.R.O. 9 valves (excluding rectifier). With general coverage coils 1.7-4 Mcs, 3-5-73 Mcs, 7-14-4 Mcs, 14-30 Mcs. With A.C. Power Supply. Overhauled and in good condition. £26. NATIONAL 81X. 10 valves, A.C. mains, Amateur

Further particulars upon request. Southern Radio & Electrical Supplies
85 FISHERTON STREET SALISBURY WILTS 85 FISHERTON STREET · SALISBURY · Telephone : Salisbury 2108

NOTICE

ARE YOU USING

WIDE BAND COUPLING?

If not you should fit this highly efficient latest development as soon as possible.

WIDE BAND COUPLERS

are totally screened, interchangeable, can be plugged in. They save a coil and variable condenser in each stage. They save money and space and can be installed rapidly in any equipment.

Now recognised as the finest method of coupling doublers, buffer and amplifier stages.

LARGEA WIDE BAND COUPLERS

give you every advantage and only cost 17/6.

Full circuit and specification, etc., on receipt of stamped addressed envelope.

WILLOW PLACE Labgear Ltd. CAMBRIDGE

G. HAYNES & SONS

NEW BC 221 FREQUENCY METERS. Complete with spare valves. calibration book, manual and canvas case. £12/10/-. Stabilised A.C. mains unit, fits inside battery compartment, £2.
NOISE SUPPRESSOR KITS. Made

for SCR-522-A but suitable for most circuits. Complete with 12H6 and instruction booklet. In original sealed

cartons. Only 5/-.
12-VOLT VIBRATOR PACK. Complete with vibrator. Used 10/-. Spare vibrators, 3/-.

HAND GENERATORS (American). 28v L.T., 300v H.T. Good condition. Only 12/6.

0-300v M/C meters with shunt. boxed, 5/-.

WANDER PLUGS, split pin, assorted.

I/- per doz. VARLEY P. PULL INTERVALVE TRANSFORMERS. Heavy Duty, 5/-.

SATISFACTION GUARANTEED Please include sufficient for carriage

14 ST. MARY'S ST., BEDFORD

Tel : 5568

MAGNIFICENT OFFER 15,000 U.S.A. VALVES!

Brand new valves, in maker's packing, at real bargain prices! All the popular types from 2/6 each. Here's the chance to refit your equipment and obtain spares at a fraction of usual cost. Many rare types listed.



DON'T MISS YOUR COPY-

A 2½d. stamp, with your name and address, brings a copy of our latest Bulletin together with the Special Valve Lists—new remarkable offers in receivers, etc. Full details of the new Eddystone " 680" are described and other interesting news items. Immediate delivery from stock of the popular Eddystone "640," the Hambander, etc.—real DX at low cost. Terms as usual. Write to Johnsons, today!

BARGAIN SPECIALS FOR MAY *

New VHF RF Amplifiers including CV53 valve, 7/6 Further consignment BC221's Fq. Mtr. from £8 15s. od. RCA-807 the finest yet. Maker's Cartons only, 7/- each. Ken-Rad-813's. Again Maker's Cartons only 50/- each. Just four examples of the numerous bargains in our latest lists and Bulletin.

Don't miss a copy.

(RADIO SPECIALISTS) MACCLESFIELD. CHES.

The Month's Bargains G2AK G2AK

New.

Transformers. Input 200/250v in 10v steps. Secondaries, 500/500v 120ma, 4v 3-5A c.t., 4v 4a c.t., 4v 4A c.t. and 10v 1A. 4v can be connected to give 6v if required. Beautiful job, not pitched-in lunk. Our price 30/-, packing and carriage 1/6. Some of the above have broken terminal strips,

but are guaranteed perfect otherwise.
Rothermel Torpedo Xtal Mikes. List 18 Gns.

Our price £3/10/-. Few only.

Brand New Power Packs by RCA. 115 v input, fully smoothed with F.W. metal rectifiers. Output 200v 80/100ma. Price only 22/6, carriage 2/6. We can supply a small 80-watt auto for use with the above at 10/-.

the above at 10/-.

Bargains in New Valves. 250TH, 45/-; 100TH, 35/-; 813, 55/-; 832 and 83ZA, 25;-; 807, 7/6; GUS0, 15/-; 5R4GY, 7/6; metal 6N7, 11/-; 616, 15/-; 6C4, 11/-; 6A6S, 12/6; 6F6G, 6V6 and 6V6gt, 9/-; U52, 10/-; DH63, 8/6; KTZ63, 8/6; 6S17, metal, 9/-; 6SG7, 9/-; Special additions to our valve list: 174, 7/6; 1622 (picked metal 61.6), 10/-; 282/3129, 30/-; 6AG7, 10/-; 074, 8/-; 5U4G, 10/-; VR150/30, 3/-; 836, 17/6; 1616, 10/-; 5Z4, 7/6; 6X5, 7/6; 87ZA, 25/-; 15E, 10/-; 316A (TX Doorknob), 17/6; VCR97 (crated), 37/6; 717A, 10/-; 931A (Photocell/Electron multiplier), 35/-; 6AG7, 10/-; 802, 18/6; 805, 35/-; EF55, 10/-10/-; 8012, 18/6; 805, 35/-; EF55, 10/-.

8 mc XTALS, wide range of frequencies available for 144mc octal pins. Price 12/6 each.

R.C.A. Power Transformers. 2000/2000v 500ma. Tapped at 1500v, input 230v 50c. Brand new in crates, Carriage paid. £4/10/-. Small Filament Trans. Input 210/250v 50c. Output 12v 2A. 20/-. Ditto, 25v 1A (for Q Fiver), 20/-. post and packing 1/-.

201-, post and packing 1/-.
Dummy Aerials. Brand new in metal case, complete with 5, 10, 20 ohm vacuum type 100-watt non-inductive load resistor. A rare bargain at only 7/6 each, postage and packing 1/-,
Special. Best U.S.A. makes of 2 mfd 3.000v oil-

filled condensers. Our special price only 5/- each.

filled condensers. Our special price only 5/- each. Specials for AR88 Users. Brand new spare 455kc sealed Xtal units, 15/-; genuine RCA replacement Mains Trans., 117/240v 25/100c. Price 55/-, post and packing, 2/6. 1.F. Trans, 7/6; Dials, 15/-. Turner 'S' Meters, 65/-. Coils, 4/-. Switches, etc. Write for full list of spares.
HRO Spares. I.F. Trans., BFO'S, Dials, etc. Collins Coupler Coils, 2' dia., H.F. Former 4½ long wound 80t of 20G wire tapped every 7t. Made for Pi Network, ideal also for tapped tank coil or B.C.I. filter, etc. We are giving these away at only 2/6 per pair, post and packing 6d. WESTOCK A FULL RANGE OF RAYMART AND WODEN PRODUCTS

FOR ALL YOUR HAM REQUIREMENTS

The Red House, Phillips Street, Aston, CHAS. H. YOUNG Birmingham, 6 Phone: ASTON Cross 3381

PLEASE PRINT YOUR NAME AND ADDRESS ON YOUR ORDER

THE RADIO & ELECTRICAL MART (G3BSW) of 253-B PORTOBELLO ROAD, LONDON, W.II

Phone: Park 6026

Take pleasure in offering the following : R.A.F. Type 22 Transmitter-Receivers. 2-8 mcs. Crystal controlled. The superb |2-valve set complete with 12-v vibrator power pack, mike and m/c headphone set, comes to you tested and ready for use in green canvas holdall carrying case as new for bargain price of £15. Add 10/- for wood

crate (returnable)
U.S. Signal Corps 15-watt Amplifiers. Complete in handsome green finished duralumin cases.
Complete except for power pack. Contains complete except for power pack. Contains tapped input and output transformers, etc. Two 1619 tubes (better than 6L6's). Price 50/-. 717 Carbon Microphone, as used with these sets, 10/-

FL8 AUDIO FILTER, as described in March

issue, 10/6 each. Plus I/- postage.
Type BC347 U.S. Signals Mike Amplifiers.
Small and compact. Case measures $5\frac{1}{2}'' \times 2\frac{1}{2}'' \times 4''$. Price 10/-.

Test Set Type 46. We still have a few of these excellent battery-operated frequency meters covering 2 to 23.5 mcs. Made by Marconi Instru-

ments. Can be adapted to all wave by inclusion of LW and MW Coils. Circuit supplied. 40/- each. Aluminium Rod Aerials for use with same, 3/6

Type TG10-F. This beautifully made 25-watt Amplifier in black crackle finished cabinet, 21"×14"×11", also contains a variable-speed motor photo-electric cell, and exciter lamp.

Ideal for conversion to sound unit of cine projector or for dance hall amplifier. New. £15, Add 10/for crate (returnable).

Mains Transformers, Input 110/250v. Output 400-0-400-150 mils. 6.3v at 4 amps., 6.3v at 2 amps., 5v at 4 amps. Price 35/-, plus 2/6 carriage.

Khaki Canvas Parachute Cases. New. Ideal for school satchels, tool holdalls, shopping bags,

brief cases, etc. Price 2 for 5/-.
TR 1196 These 6-v Superhets are the best buy of the day. Just fit a 2-gang variable condenser and all-wave coil pack. Requires only five conand all-wave coil pack. Requires only in a con-nections to frequency changer valve and slight modifications. Price 27/6 with circuit. Mains Power Supply Unit. This neat and handy unit in black enamelled case, 9"x6"x6",

contains heavy-duty transformer, rectifier valve, smoothing choke, condensers, panel light switch and fuses. Input 200/260v AC. Output 6:3v at 3:5 amps. H.T. 350v at 80 mA. Larger output available by changing rectifier valve. Price £3/5/-. 250-watt Double-Wound Transformers. 230y/ 110v, Made by G.E.C. With steel shroud, New.

Fig. 132A. This grand 10-valve superhet, covering from 100 to 126 mcs, is easily adapted to 144 mcs band by simply moving connections on tuning coils. Large slow-motion dials, S meter, etc. Case measures $20'' \times 12'' \times 12''$. Price £4/19/6. Plus 10/- carriage and packing

We thank all who have written for our lists-these will be sent out shortly. They contain hundreds of items in short supply. Remember, money-back guarantee.

COMPONENT BARGAINS

COMPONENT BARGAINS

Chassis (Receiver). Undrilled, 16 s.w.g. aluminum, 10-51-2", 3/3; 11-6-2\frac{1}{2}", 3/11; 12-8-2\frac{1}{2}", 4/6; 16-8-2\frac{1}{2}", 5/6; 20-8-2\frac{1}{2}", 6/9.

Speakers, P.M. Plessey 5", with trans., 11/9; Truvox 8", L/T 2-3 ohms, 12/11; 12", 5 ohms, 47/6.

Electrolytics, Cans, 8-16 mfd, 450v, 3/11; 16-32 mfd, 350v, 3/11 ea., 36/- doz.; 32 mfd, 350v, 2/6 ea., 18/9 doz.; 32 mfd, 275v, Midget, 1/9 ea.; 250 mfd, 12v, 1/6 ea.

Mains Transformers, Philco, drop-through chassis type, half shrouded, input 220-250v 50 c/cs, Output 350-0-350v 80 m.a., 6-3v 3a, 5v 2a, 15/9. Heater trans., 200-240v input, 6-3v 2a output, 7/6 ea.

output, 7/6 ea.

Ex-Gov. Valves, unused and guaranteed, SP41, 2/6 ea., 24/- doz.; EF36, 5/6 ea., 45/- doz.; 8D2, 2/9 ea., 24/- doz.; 6SH7, 2/11 ea.; KTW61, 5/3 ea.; 617G, 6/9 ea.; 6C5G, 5/3 ea.; 5U4G, 5/9 ea.; 807 (Ceramic Base), 9/6 ea.; VP4B, 6/11 ea.; KTZ, 4/6 ea.; VP2, 5/3 ea. Selenium Rectifiers, small size, 600v 40 m.a. 3/6 ea., 33/- doz.; 250v 65 m.a., 3/6 ea., 36/- doz.; 500v 80 m.a., 4/11 ea., 48/- doz.; 120-0-120v F.W. 40 m.a., 2/11 ea., 27/- doz.; 120-0-120v F.W. 100 m.a., 3/3 ea., 30/- doz.; 12v ½a H.W. C.T., 1/6 ea., 12/6 doz. Multi ratio output trans., 5/- ea., 48/- doz. output, 7/6 ea. Ex-Gov. Valves,

Misc. Multi ratio output trans., 5/- ea., 48/- doz.; midget pentode, 40:1, 3/- ea., 24/- doz.; ex-Gov. block electrolytics, 32 mfd., 450v, 1/9 ea., 16/9 doz.; ex-Gov. morse keys, super quality, boxed, 1/3 ea., 9/- doz.

All goods unused and guaranteed. Trade enquiries An goods unused and guaranteed. I rade enquiries invited. Send 2½d. stamp for full list. Prompt attention to all orders.
C.W.O. or C.O.D. over £1. Postage extra under

RADIO SUPPLY CO. 15 Queen Square, Leeds, 2

Southern Radio's Wireless Bargains

INVERTORS TYPE 16AP. Input 28v. Output 115v at 400 c.p.s. Black crackle finish. In maker's sealed crates with circuit diagram. 80/-, carriage 7/6. RECEIVERS R28/ARC-5. Ideal for two metre converter. 100-156 meg. V.H.F. super-het. 10 valves. 717 (4), 125H/GT (3), 12SL/GT (2), and 12A6GT (1) and 1/60th h.p. tuning motor. Complete with circuit. In maker's sealed cases, 65/-, carriage 2/6.

BC 454 (3-6 megs) and BC 455 (6-9-1 megs) RE-CEIVERS. 6 valves. I2SK7 (3), I2SR7 (1), I2A6 (1), I2K8 (1). Ideal for converters, AC/DC receivers, and car radios. In maker's sealed cartons. Either set, 35/-, post 1/6.

DRIVE ADAPTOR AND KNOB FOR BC 453/4/5. Gives slow motion drive from existing spindle, 2/6 each, post 3d.

CONTROL BOXES FOR BC 453/4/5. Three slow motion dials and drives. Three 50,000 ohm volume controls and six rotary switches. In maker's sealed cartons. 12/6 each, post 1/-.

DRIVE CABLE FOR BC 453/4/5, 14ft long. Adaptors at both ends, 8/6 each, post 1/-.

COPPER ROD AERIALS, 14ft., in seven interlocking sections 4/6 each, post 6d.

MOULDED RUBBER BASES FOR 14ft.

AERIALS 2,6, post 6d, INDICATOR UNITS, BC 929A. 7 valves. 2X2 (1), 6X5GT (1), 6H6 (2). 6G6 (1) and 6SN7 (2). 2½" dia. 3BPI tube and switching motor. In black and crackle case, 44/-, carriage 5/-.

RECEIVER UNIT TYPE 25 from TR 1196. 4-3-6-7 megs, 6 valve super-het. EF39 (2), EBC33 (1), EF36 (2), EK32 (1), 2×460 kcs l/f coils. Suitable for conversion to AC/DC or car radio. 25/-, post 2/6.

SOUTHERN RADIO SUPPLY LIMITED 46 Lisle Street, London, W.C.2. GERrard 6653

More useful Bargains!!!

VALVES. American multi-pin type 2A. 7-48-49-56-57-58-79. Limited number only, 2/6 each, plus 9d. postage. A.T.40 transmitting triodes, 6-5v fil. 1,000v 40 watts, 3/6, post 9d. VARIABLE SLIDER RESISTANCES. Wire wound

VARIABLE SLIDER RESISTANCES. Wire wound on former with laminated brush gear and knob, 6 ohms 6 amps, 17/6; 10 ohms 3 amps, 17/6; 12 ohms 15 amps, 12/6. Resistances for dimming for stage lighting, etc. 100-5,000 watts enclosed, for dimming from full bright to blackout. Send us your enquiries. HEADPHONES for all purposes. Single L.R. phone with comfortable double headband and cord, 2/-, 2014 Double headband sensitive to crystal repost 6d. Double headphone sensitive to crystal reception with metal headband and cord, 5/-, post 9d. MOVING COIL single unit in bakelite case, ½" coil 45 ohms resistance and powerful alni disc magnet, 5/- each or 9/- pair. Can also be used as miniature mike or speaker with matching transformer. Size $1\frac{1}{2}$ " overall with 3" front flange. Write for special leaflet. THE DEM. CONTINUITY TESTER. A selfcontained portable circuit tester for all electrical circuits; almost pocket size, $6\frac{1}{2}'' \times 3\frac{3}{4}'' \times 21''$, a beautifully made Government instrument, new, totally enclosed Polish wood case with carrying strap and

contact switch. The experimenter's best friend. Worth 2 guineas. A limited number are offered at 12/6 post free. LAMPS. 4 watt Neon lamps, 230v, miniature type, with small bayonet cap, 3/6, postage 9d. extra; 5-watt Standard Neons, bayonet cap, 4/-, postage 9d.; letter plate Neons with E.S. cap, 2/6, postage 9d. PARCELS. 10lb. Parcel of useful oddments for your

PARCELS. 10lb. Parcel of useful oddments for your junk box, all clean and dismantled from Government and other apparatus, 7/6 post free. (Not for Overseas

Flease include postage for mail oders

ELECTRADIX RADIOS

214 Queenstown Road, London, S.W.8
Telephone: MACaulay 2159.

SHORT WAVE (HULL) RADIO **G5GX**

PANADAPTORS (Limited quantity only)

Ex-Govt. Type RBW2. For use with Hallicrafter S27 or any receiver having 5 mc IF. Sweep width 0 to I mc. 3" Tube. Circuit and component values on bottom plate. Housed in black crackle cabinet. Price including carriage... ... £20/-/-

TRANSMITTER (One only)

R.C.A. Tx covering 2,000 to 20,000 K.Cs using pair of 813's in PA modulated by pair of 805's. Separate speech amplifier for operating desk from which the Tx is remote controlled if required. Meters are in recessed sub-panel and include voltmeter for main HT, which is 2,000v or 1,500 as desired. High and low power at the flick of a switch. 2" jewel lights to remind you to keep your fingers out and interlock switches. The Tx s housed in a streamline cabinet finished in rawn, dark brown and chrome and speech amplifier in fawn desk cabinet. Even the XYL wouldn't mind it in the sitting-room. Price carriage forward. £120/-/-

RECEIVERS

Our stock of receivers changes so rapidly that often it is not possible to state what we will have when this advertisement appears-so please drop a line and enquire.

SHORT WAVE (HULL) RADIO, 30/32 Princes Avenue, Hull

Telephone: 7168

VALVES OUTSTANDING OFFER OF BRAND NEW VALVES IN MAKERS' CARTONS

| Not | removed | from | Surplus | Equipmen | nt) |
|------|-----------|---------|----------------------|-----------|-----|
| 6K7 | | 6D6 | 6 SS 7 | | |
| 6F7 | | 6B8 | 6G6 | ALL | |
| 6C | 7GT | 6J5 | 1215 | 6/- | |
| 65. | 17 | IN5 | 6F8 | each | |
| 6AC7 | | 4DI | | Post Free | |
| | Doz. Lo | ts Asso | rted less | 10% | |

Very Limited Supply

INEXPENSIVE TELEVISION The following specified items available from stock :-

"Television for the Home Constructor," 1/6 R1355 Receiver, complete with Valves. Brand New in original crates. 49/6 carr, paid RF Units for use in R1355 Receiver. Brand New in original sealed cartons. RF24 units, 19/6. RF25 units, 19/6. RF26 units, 30/-. Post I/-.

H.P. RADIO SERVICES, LTD.,

Britain's Leading Radio Mail Order House

55 County Road, Walton, Liverpool, 4 35 Tel.: Aintree 1445 Staff Call Signs: G3DGL, G3DLV Estab. 1935

Here is a further selection of components from our stock

AERIAL INSULATORS, hard glass, ribbed,

R.F. CHOKES, 4-section on ceramic former,

POLYSTYRENE COIL FORMERS, with adjustable core, 8d. each

VARIABLE CONDENSERS, 500 pF single section, 3/6; 500 pF 2-gang and 3-gang, 7,6.
LINE CORD, 60 ohms per foot, 2-way and 3-way,

2/6 yard.
WEARITE "P" Coils, all types, 3/- each.
RESISTORS, 10 k 10 watt vitreous, 2/- each.
RAYMART Variable Condensers: VC100X, 5/6;
VC4OX, 4/-; MC6OX, 5/-.
RAYMART Coil Formers, 4-pin plain, 2/-;
threaded, 2/3.
AERIAL WIRE 7/22 copper, 50 ft., 3/3.
LENNOX I.F. Transformers, 465 kcs, 16/- pair.
SOLON Soldering Irons, 200/220, 230/250v, 19/6.

Mfd 2 0000 Condensers. 2/-: 2 Mfd 6000 Con-

1 Mfd 2,000v Condensers, 2/-; 2 Mfd 600v Condensers, 1/6. FILAMENT TRANSFORMERS, 6.3v 3A 230v

AC, 12/-.
OUTPUT TRANSFORMERS, 30 watt, multiratio, 25/-.

SEND FOR FULLY DETAILED CATALOGUE "S.W.,"
ALSO PARTICULARS OF RADIOCRAFT TRANSMITTERS AND EDDYSTONE RECEIVERS.

A.C.S. RADIO

44 WIDMORE R? BROMLEY, KENT Phone RAVensbourne 0156

SMALL ADVERTISEMENTS

9d. per word, minimum charge 12/-. No series discount: all charges payable with order. Insertions of radio interest only accepted. Add 25% for Bold Face (Heavy Type). No responsibility accepted for errors.

APPOINTMENTS

CROWN AGENTS FOR THE COLONIES. Applications from qualified candidates are invited for the Catons from quanties candidates are invited to the following posts:—WIRELESS STATION SUPER-INTENDENTS required by Nigeria Government Posts and Telegraphs Department (for aeronautical wireless stations) for 18-24 months with prospect of permanency. Outfit allowance £60. Free passages. Salary according to age and war service in scale £600-£850 a year (including expatriation pay). Candidates must hold first-class radio-telegraph operator's certificate, have had recent experience in wireless operating direction finding apparatus, have thorough knowledge of transmitters and receivers and be capable of maintaining (under an Engineer's instructions) diesel engine sets driving small generators. Apply at once by letter, stating age, whether married or single, and full particulars of qualifications and experience, and mentioning this paper to the Crown Agents for the Colonies, 4 Millbank, London, S.W.1, quoting M/N/24044 (3B) on both letter and envelope.

TROPICAL RADIO CO., LTD., have openings for good men for transmitter assembly, test, development; staff bungalow available, 5-day week; full details to Senior Works, Staines. Tel. 3999 until 2000,

and week-ends.

TRADE

THE full range of Eddystone components can be seen on the Stand of W.B. Radio at the Liverpool Amateur Radio Exhibition, May 2-7 (inc.), Cranes' Buildings, Hanover Street.

Buildings, Hanover Street.

ELECTRIC Bulbs, any voltage, any amperage, any type, promptly available.—Suplex Lamps, Ltd., 239 High Holborn, London, W.C.I. HOLborn 0225, 4543.

MASON'S, Wivenhoe, nr. Colchester. The Denois production. We have full details. We can always supply the latest Denco and Eddystone goods. Send 9d. now for our 54-page illustrated catalogue.

OSL CARDS AND LOG BOOKS, APPROVED BROS., PRINTERS, ELLAND, YORKS.

OPPER Wires: Enamelled, tinned, Litz, cotton/silk covered. All gauges. BA screws, nuts, washers, soldering tags, cyclets. Ebonite and laminated bakelite

soldering tags, cyclets. Ebonite and laminated bakelite panels, tubes. Paxolin coil formers. Tufnol rod, permanent detectors, etc. List S.A.E. Trade supplied. —Post Radio Supplies, 33 Bourne Gardens, London,

WANTED: Surplus Relays, with platinum contacts, in any condition, large or small quantities. Highest prices paid.—Box No. 491.

OSI 'S and LOGS by MINERVA. The best there

QSL's and LOGS by MINERVA. THE DEST CHOICE Park, Samples from Minerva Press, Elm Park, Essex.

MAINS and filament transformers built to your dispecification. First-class work at reasonable charges. Enquiries to: Hirst (Transformer Dept.), New Bank St., Morley, Yorks.

ADIO/ELECTRICAL, d/f corner shop, 20 years' lease. Rent £39 p.a. Turnover £3,000, audited. 12-h.p. van. HAM SPECIALIST. £1,000 s.a.v.—

Box No. 515.

A.M.Brit.I.R.E., R.T.E.B. Cert., CITY & GUILDS, A.M.I.E.E., etc., on "NO PASS—NO FEE" terms. Over 95 per cent. successes. For details of Exams and Courses in all branches of Radio, Television, Telecommunication, Electronics, etc., write for 108-age Handbook—FREE.—B.I.E.T. (Dept. 718), 17 Stratford

Place, London, W.1.
WANTED: MODULATORS, AMERICAN NAVY
PATTERN MD-7/ARC-5 (R.A.F. Ref. 100D/800) in good order: prefer without valves.-Box No. 529.

BARNES RAD.-ELEC. CO.

12 PIPERS ROW, WOLVERHAMPTON

Condensers, 4 mfd 12v Tub. Plessey, 6/- doz., 7d. each; Dubilier small insulated cans, 2 mfd 150v, 9/- doz., 10d. each; balanced armature new phones, 7/6; interference suppressors, 3/6; chokes, 60 m.a. 20 Hy, 5/6; 200 m.a. 5 Hy, 8/6; special line of switched and variable tubular coil with indicator, loop, coupling condenser, heavy switch contacts, well insulated covers, 160, 80, 40, 20 m. for T.X. or R.X., 11/6 each complete; hydrometers (3 floats), 2/-; set of 3 amphenol sockets for many service units, 2, 4, 6-pin, 3/6; S.130 stabiliser valves, 6/-; a few R.1116 all-wave battery sets left (leaflet 3d.)

NO SHOP KEEPS ALL YOU WANT—WE KEEP MORE THAN MOST. THAT'S WHY PEOPLE SAY—

"You'll probably get it at SMITH'S, Edgware Road"

Pay us a visit and see for yourself.

H. L. SMITH & CO. LTD. 287-9 Edgware Road, London, W.2

Near Edgware Road Met. and Bakerloo 'Phone: PAD 5891. Hours: 9-6 (Thurs. ,1 o'clock)



Get this FREE Book!

"ENGINEERING OPPOR-TUNITIES" reveals how you can become technically qual fied at home for a highly paid key appointment in the vast Radio and Television industry. In 108 pages of intensely interesting matter it includes full details of our up-toincludes tull details of our up-to-the-minute home study courses in all branches of RADIO AND TELEVISION, A.M.Brit,I.R.E., A.M.I.E.E., City and Guilds, Special Television, Servicing, Sound-film Projection, Frequency Wave, High and General Wireless Courses.

We definitely guarantee

"NO PASS—NO FEE"

If you're earning less than £10 a week this enlightening book is for you. Write for your copy to-day, It will be sent FREE and without obligation.

BRITISH INSTITUTE OF ENGINEERING TECHNOLOGY

149 Shakespeare House,

17-19 Stratford Place, London, W.1

SOME OUTSTANDING ADVANTAGES OF THE RF E.H.T. SYSTEM

- (1) Low Cost. 5-5KV E.H.T. unit at £3/15/-complete. 8 KV E.H.T. for 15" tubes, at £5/5/-. No Purchase Tax.
- (2) AC/DC Technique. Can be used for providing E.H.T. where no mains transformer is utilised.
- (3) Weight. Total weight of 5.5KV unit, 14 ozs. This means lighter chassis and cabinet (E.H.T. units ready for mounting anywhere on chassis or in cabinet).
- (4) Picture Quality. Excellent regulation and no line linearity distortion. Both these troubles are frequently encountered with flyback E.H.T.
- (5) Independent Operation. Adjustment of Line Time Base controls do not affect the E.H.T. as with line flyback method, thus facilitating adjustments.
- (6) No Burnt-Out Transformers. An accidental or permanent short of the E.H.T. to ground An acciwill not harm circuit.
- (7) Non-Lethal. Due to the high source impedance of these supplies they are very much safer than a conventional 50 c/s unit.

Consider these technical and economic advantages and change to RF E.H.T. now. economic

From all principal component stockists. In case of difficulty write to :-

HAZLEHURST DESIGNS LIMITED

186 Brompton Road, Knightsbridge, S.W.3

MAINS TRANSFORMERS

Primary 230v 50c, secondary 620-550-375-0-375-550-620v. The 375-0-375v winding is at 250 m/a and the 550-0-550 or 620-0-620v at 200 m/a. Two 5v 3a windings for the rectifiers are also Iwo 3y 3a windings for the rectifiers are also provided. One of these transformers will drive both exciter and p.a. of a 100-watt transmitter or speech amp. and class B stage of modulator. Made by Parmeko, Ltd., and fully shrouded, these transformers weigh 24 lbs., and dimensions are $6\frac{1}{2}^{w} \times 7 \times 5\frac{1}{2}^{w}$. A real snip at 52/6.

DOUBLE WOUND CHOKES. 10H 150 m.a. each section. New and boxed. 41"×6"×4". 12/6.

R78-APS-15A INDICATOR UNITS, contain 43 valves, including 7 type 6L6G, 3 type 5U4G, 8 type 6SN7, II type 6AC7, 2 type 894, and others. 2 C.R.T. meters, etc. ... £10

AUTO TRANSFORMERS, 230, 207, 184, 161, 138, 115 and 69v, all at 12 amps. Weight 112 lbs. New and crated

PP/51/APQ9 POWER UNITS, with 5R4G rectifiers, transformers, resistors, etc. ... 37/6

VIBRA-PACKS, 6v input, 275v 85 m.a. output, designed for AR77 and complete with leads for same. New and boxed ... 52/6

All prices include packing and carriage.

2½d. stamp for list.

FANTHORPE 6-8 HEPWORTH ARCADE, HULL

Tel.: Hull 35694

SMALL ADVERTISEMENTS

TRADE-continued.

HASSIS, panels, racks and metal cabinets. Stock sizes, or made to specification in steel or aluminium; wrinkle finishes available.—Reosound Engineering & Electrical Company, Coleshill Road, Sutton Coldfield,

WANTED: DM28 Dynamotors removed from BC348 receivers; must be new and complete with base box: racks and mountings (one, two and three bank) for Command type equipment: Selsyn motors (in pairs) and Selsyn indicators: R1155 Receiver, "N" type, new and unmodified: pluge and acciert "N" type, new and unmodified: plus and sockets, all types British and U.S.A.: surplus equipment, U.S.A. Navy and Army. Send priced lists.—Box No. 529.

TR9 sold at £6 each; the remaining few to be cleared at 25/-, carriage paid.—The Stamford Radio Geard at 257-, carriage paid.—Ine Stamford Radio Co., 199 Stamford Street, Ashton-under-Lyne, Lancs. G2O O's 6C4's, 9/6; 6AG5's, 12/-; 12- or 6-v 4-pin Vibrators, 5/-. Biliey or RCA 100 kc xtals, 17/6. Metal rectifiers (bridge) 500v AC input, 600v 150 mA DC out, 10/- each. Battery Charger, 36v at 50 amps, £36.—A. C. Hoile, 55 Union St.

BRITISH SHORT WAVE LEAGUE (founded 1935).

Over 20 departments (QSL Bureau; DX Certificates Technical; Translations, etc.) and monthly Short Wave Review. For membership details send S.A.E.—HQ(M), 145 Uxendon Hill, Wembley Park, Middlesex

Middlesex.

BENSON'S BETTER BARGAINS: Most items as Page 146 April issue still available, less R28/ARC5, 6SJ7. Yaxleys 2P6W. ADDITIONS:—BC348 TRIMMER KITS 3/6" MODULATION/DRIVER TRANSFORMERS (RCA). Primary CT, Twin secondaries, Ratio 1-1-74 each. Impedance 500P-3000Ss., Insulation 2kv., 12/6 each. IFT's 575 kc, 4/6. 3-Gange Variables, 160 mmf, 5/6. ALL SPARES FOR BC453/4/5.—308 Rathbone Road, Liverpool 13 Liverpool 13.

ALUMINIUM chassis and panels. Any size manufactured quickly. Holes punched for valve-holders, etc., Crackle and cellulose finishing.—E.A.D.,

holders, etc., Crackle and cellulose finishing.—E.A.D., 18 Broad Road, Willingdon, Sussex.

PROTECT Your Gear! Thermostatic Circuit Breakers, opens when load exceeds 10 amps., AC/DC up to 300v., Panel Mounting, totally enclosed, Push-button Reset, 5/6. Boxed RCA 813's, 41/-866A's, 16/6. Hytron TZ40's, 23/6. V761 (RKA), 6J5M's, 6K6GT's, 6SA7M's, 6/-, 6V6G's, 6SF5M's, 6/6. 6J7M's, 6K8M's, 5Z4M's, VR150/30's, 7/-, Jackpluss 4/6 doz. Ceramic switches, 1/10. M/C meters, 3 mA FSD, right-hand zero, OK for S-Meters, 4/9. Prices include postage.—J. T. Anglin, 64GZ. 4/9. Prices include postage.—J. T. Anglin, G4GZ, 233 Welholme Road, Grimsby.

"HAM-AID" (SL's are the best obtainable.—Samples (No BRS) from: G6XT, 47 Watson

Street, Morley, Leeds.

A MERICAN manuals, instruction books and Catalogues.—Harris, Strouds, Pangbourne, Berks.

READERS' ADVERTISEMENTS

3d, per word, min. charge 5/-, payable with order. Box numbers 1/6 extra.

SELLING up. What offers? Hambander and Presclector, RF26, B2. Two Tx, home-built, 150w, 25w, power packs, valves and spares. Call, write or ring,-Bower packs, valves and spares. Can, while of ring.—Garner, The Croft, Hillside Road, St. Albans. Tel. 235.

B 2 Tx/Rx/p.p., in perfect working order and condition, complete set coils, xtal 7100 kc. £16 lot.— Box No. 516.

EXCHANGE or sell. 28 mc Beam, 28 mc converter, IF/AF amplifier (both to Short Wave Magazine design, factory built). Most 6v U.S. metal and glass valves. WANTED: B2, Power Pack, instruction handbook, 3.5, 7 mc crystals, 7Q7, 7R7, 1622, D104 mike, UNI Transformer. All letters answered.—G3AIZ, 56 Hampton Road, Forest Gate.

SMALL ADVERTISEMENTS

READERS'--continued.

OR Sale. 1155 with separate bakelite-housed power P pack and speaker, 6V6 output, £11/10/-. T1154 modified, no power pack, £7.—G3AVZ, 10 Maple Grove, Bellfields, Guildford.

WANTED. Loan or buy, gen on Type 78 Receiver.

Dope on T1154 available.—G4LC, Russell House,

FOR Sale. FOR Sale. Hallicrafter Sky Champion S20R. 8 valves, 550 kc-44 mc, £15 or offer.—Pearce, 118 Chiswick Village, W.4.

Chiswick Village, W.4.

HALLICRAFTERS SX28, good working order but IS-meter slightly damaged internally. Complete with new Eddystone VHF converter for 25-70 mc, and "05'er" unit with their own power pack. Handsome outfit, £36. 25/30-watt rack-built 'Phone/CW transmitter 80/20/40/10 metres, separate commercial VFO unit, four crystals, modulator in cabinet, table microphone, key. Commercial appearance, perfect order. Gift, £36. Genuine bargains, must go transportable here.—Abbott (G3JU), 139 Melbourne Avenue, Newington, Ramsgate.

TMIGRATING, must regretfully sacrifice perfect

Avenue, Newington, Ramsgate.

Avenue, Newington, Ramsgate.

BMIGRATING, must regretfully sacrifice perfect
BBC348, break-in working, vernier tuning, super
noise limiter, separate AVC, accurate illuminated
S-meter, complete with two Q-fivers in series at 915
and 239 kc for variable selectivity: red-hot bandspread
converter switched 28 and 21 mc; speaker. All 230v
AC, separate power packs included. Performance
much superior to AR88. Delivered complete, nearest
£44.—Box No. 514.

832'S still available for 144 mc. Double-beam power
tetrodes. 24 watts at 200 mc. Brand new,
boxed, 22/6, post free.—Kean, 46 Castletown Road,
London, W.14.

TX for Ten: 6L6-6L6-pp807 for VFO or 40-m.

London, W.14.

TX for Ten: 6L6-6L6-pp807 for VFO or 40-m.

driver. Grld, PA meters, £7. Admiralty wavemeter with charts, £3. Television 10v Rx, 45 mc, 6-in. tube, time bases, etc., £7. 80-40-20 m. Tx, 6V6-6L6-807, Power Pack, crackle panels, £10. Eddystone 10-m. converter, £6.—68 Middle Park Road, Selly Oak, Birmingham,

WIRE recorder taking wide range of speech and music frequencies, in very nice portable case, complete with 12 fifty-minute reels, wire, de luxe microphone, power pack in separate carrying case, 100/240v AC. Has provision for mike or gram. input

and external speaker.—Offers to Box No. 517.

HALLICRAFTERS S27C, covering 130-210 mc, brand new in original carton, complete with valves and instruction book. Last list price in States quoted as 591 dollars. Offers? Also have BC639A receiver covering 100-156 mc on calibrated dial, for 19-in. rack mounting. S-meter, RF and AF gain controls, attenuator, BFO. Complete with all valves and condition as new. Offers? Also have brand new receiver, ex-SCR\$22, 100-156 mc, complete with valves.—Box No. 518.

BRAND new transmitter BC604, complete with valves, sixty crystals, in 100 kc steps to cover 20 to 27-9 mc, instruction book, and in original carton. American Type I.130A Signal Generator, covering 100-156 mc in black crackle case, practically new. American Type 1.96A Signal Generator 100/150 mc, with separate generator for 12 mc IF's, dummy aerial meter, receiver tuning meter, mains power pack, the whole in one case measuring 25×19×7, and as new. Offers or further particulars to Box No. 519.

YPE 53 Tx for sale, complete and modified for 10

Type 53 Tx for sale, complete and modified for 10 and 20 metres, a super job. What offers?—G3VO, 39 Glen View Road, Burnley. Tel. 3354.

Object of the super Petworth, Sussex.

A MATEUR has for disposal equipment surplus to A MATEUR has for disposal equipment surplus to requirements at throw-away prices. 31½-in. rack frames; Eddystone 5 and 10 converter (Webb's built); CR Tube Xfmr; HV Xfmrs; HV Condensers, Meters, etc. What do you need? Or write for list (S.A.B. please).—Box No. 521.

MORSE CODE TRAINING

The Candler System of Morse Code Training has been demonstrating its value for the past 35 years.

Each CANDLER SYSTEM Course (JUNIOR for Beginners—ADVANCED for Operators) is arranged in a series of 10 progressive lessons which are fascinating, instructive and practical. They teach you the most vital principles of telegraphing technique, the fundamentals of successful, efficient, accurate and speedy Receiving and Sending of the Morse Code.

RADIO AMATEURS AND W/T OPERATORS

are invited to send for the

CANDLER "BOOK OF FACTS" It gives full details of all courses. Sent free No obligation.

Courses supplied on Cash or Monthly payment terms.

THE CANDLER SYSTEM CO.

(55 S.W.) 121 KINGSWAY, London, W.C.2 Candler System Co., Denver, Colorado, U.S.A.

Splendid value offered by RADIOMART

TYPE RF26 UHF CONVERTER UNIT. TYPE RF26 UHF CONVERTER UNIT.

Needs no modification, covers 50-60 mcs. Can
be used with any superhet covering 7-5 mcs (40
metres). Supply required: 6-3v I amp heaters,
250-300v 30 mA H.T. 3 stages, RF, Mixer, Osc., all
tuned. All parts and chassis silver plated. Muirhead
S.M. Drive. Connections external. Details given.
Ideal for 5-metre band or Birmingham television.

Rrand new in original carrons. PRICE 35/e-Ptt. 1/4 Brand new in original cartons. PRICE 35/-. Pstg. 1/4 PORCELAIN RIBBED INSULATORS. 1\frac{1}{2}" \times 1\frac{1}{2}" rokelain RIBBED INSULATORS. $1_{2}^{+} \times 1_{2}^{+} \times 1_{3}^{+}$ (dia, fitted heavy terminal and nuts. Brass base $1_{2}^{+} \times 1_{2}^{+}$ (detachable). Just the thing for rotary beam aerials or stand-off wall brackets, etc. Price 1/9. HIGH-VOLTAGE TRANSFORMERS. Pri. 115v 50 c/s. Sec. 1250-0-1250v 200 mA. Connect two in series for 230v wkg. (Secs. in parallel 1250-0-1250v 400 mA; Secs. in series 2500-0-2500v 200 mA tapped 1250-0-1250v) or use an auto Transformer (Wt. 21 lb.). Price 30/b. carriage 5/c. Price 30/-, carriage 5/-.
HEAVY-DUTY TRANSFORMERS. 230v 50 c/s

input. Centre-tapped secondary (HT) 500-0-500v I70 mA output). Price 45/-. AERIALS. R.A.F. Dipole 27" (approx. 215 mcs) with 3 ft. co-ax and Pye plug. Built-in matching transformer, Ideal for making into any frequency dipole or television aerial. Price 5/-. CONCENTRIC CABLE for transmission line.

dipole antennas and television equipment. Average impedance 72 ohm. ½ 1/6, ½ 1/2 per yard. RIBBON FEEDER. 300-ohm heavy-duty low loss

twin lead for folded dipoles. Price 21d per ft.
Postage paid on orders over £1 except where stated

Send 3d. in stamps for No. 8 Special Offers List and Raymart Standard List

48 HOLLOWAY HEAD, BIRMINGHAM, I. MIDland 3254

ROCK RADIO (G3LN)

Prop. Pitch Motors. American, new and unused. A.C. 5/30v, £2/10/-. D.C. 12/30v, £2/2/6. English type, D.C. 12/24v, used condition, £1/17/6. All carriage paid.

Feeder. Co-ax 52 ohms H.D., ribbon 300 ohms H.D. Ribbon 72 ohms for up to 50 watts. All good quality. S.A.E. Sample. All 6d. yd., carr. extra. Beam Indicators. D.R. Compass repeaters, with 3" dial 360 degrees, with special potentiometer, 6/9. Repeater motors with potentiometer, 4/6. Carriage 1/-.

Eddystone 640. Cash price £27/10/-, or £5/15/-down and 6/- for 78 weeks. Forms available. Agent for Eddystone, Denco, Raymart.

Pershore Road, Birmingham, (Kin 2797) **Everything Guaranteed**

SLOUGH, BUCKS

SLOUGH, BUCKS

We have an excellent selection of specialised components for short wave and television construction. Eddystone 640, £27/10/- cash. H.P. £5/15/- down, '6/- per week for 78 weeks. Write to-day for full details.

THE FOLLOWING PRICES MUST INTEREST YOU

Strobe Units, comprising 6 EF50, 5 EA50, 50/-. Indicator Unit. Type 198, comprising 1 3½° CRT, 4 VR65, 1 VR54, 3 EA50, 45/-. Receiver, Type 184, comprising 7 VR65, 4 EF50, 1 VHF power oscillator, 52/6.

I VHF power oscillator, 52/6. Moving Coil Headphones, with M/C Mike,

10/- set.

All Brand New.

C.W.O. Please add postage
FON RADO CO. (G3XC)

7 Station Approach, Slough. SLOUGH 22526

H.A.C.

Short-Wave Equipment

Noted for over 15 years for Short-Wave Receivers and Kits of quality

One Valve Kit, Model "C" Price 20/-Two ,, ,, "E" 43/-" These kits are complete with all components.

accessories and full instructions. Before ordering send stamped addressed envelope for descriptive Catalogue.

Note new sole address:-

"H.A.C." SHORT-WAVE PRODUCTS (Dept. VIC.) 66 New Bond St., London, W.1

G.L.G. METALWORK OF DISTINCTION
Appearance, Accuracy, Fine Finish
Chassis, precision made, four sided, 16-gauge aluminium, Stock sizes include:—

| 24" Deep | | | 3" Deep | | |
|-------------------|-----|------|---------|-----|------|
| 9×4+ | | 4/6 | 8½×5‡ | | 5/- |
| 10×8 [^] | | 6/9 | 12×9 | ••• | 8/6 |
| 16×8 | ••• | 8/9 | 14×8 | ••• | 9/- |
| 17×10 | ••• | 11/6 | 18×10 | ••• | 12/6 |

18×10 ... 12/6
Reinforced, riveted corners, add 2/- per chassis.
PANELS, stoved, black, wrinkle. 14-Gauge.
19×10½, 8/9. 19×8½, 7/9. 19×7, 6/9. 19×3½, 4/-.
LOOK I Very few only. C.R.100 Communication
RXs. 11 Valves, Xtl., etc. 30 Mcs. to 60 Kc/s. Ready
for A.C. mains. £20 ONLY. Carriage, 15/-.
4 MFD, 750v paper condensers, 2/9 each. Post 6d.,
three or more Post Free.

G.L.G. RADIO, 15 Halcyon Road Newton Abbot

SMALL ADVERTISEMENTS

READERS'-continued.

NATIONAL FBXA, Xtal, bandspread, general coverage coils 9-550 metres, power pack, speaker, £12/10/-. Peto-Scott Preselector, £10. Both unscratched. Complete year's QST, 12/-.—Geekay, 106

Warbro Road, Torquay.

National 8ix Rx. 1.75-30 mc, 10 valves, Xtal, BFO, £23. 45-watt Tx 3-9 mc, 815 PA, 815 Mod,

LYBIO, £25. 45-watt Tx 3-9 mc, 815 PA, 815 Mod, two channels, only needs power supply, £10. 144 mc. Tx/Rx, 17 valves, 829 PA, 12v generator, complete, £10. 1355 Rx with unit RF27, £3. Pair B.T.H. Selsyns, 250v 50 cv., £6. Or offers to Box No. 520. SEVERAL first prade meters by Turner, Weston, Everett, etc., 2½ to 3½ in., 100 microamps upwards, etc., etc., all new and unused. 3½ in. wirewound potentiometers, 10K, 100watt. S.A.E. particulars.—Rox No. 487 Box No. 487.

QUPER-PRO with valves, new condition, less Power Unit. Exchange for Hallicrafters SX28 or AR88, or

SUnif. Exchange for Hallicrafters SX28 or AR88, or sell, Fullest details.—Box No. 522.

SALE. CNY1—Transmitter and Receiver, 'phone and CW. 160, 80, 40 metres. £14/10/-, carriage paid.—G3AQX, 23 King Street, Alfreton, Derbyshire.

R. 1155. modified. 6V6, separate power pack, Conslow Village, Guildford. Tel. Guildford 2101.

R. 1155. 75 ke.18 mc, new! Internal P.P. 6V6. 150 ke.16 mc, with P.P. 6cv. 177 to 235 weight ACC.

150 kc-16 mc, with P.P., for 127 to 235v mains, AC or DC, £7.—McCann, 20 Acregate Lane, South Preston, Lancs.

HALLICRAFTERS Sky Champion, S20. Re-aligned, Hplus negative feedback. Demonstration. Offers around £15.—G2HR, 25 Clivedon Road, London, E.4. (Larkswood 2933.)

WANTED urgently: Collins TCS/12 (Tx only), less WANTED urgently: Collins TCS/12 (Tx only), less Power Pack. Top price paid for unit in good condition. All replies acknowledged. Details to Richardson, 73 Eastfield Avenue, Weston, Bath.

TU6B, TU8B, TU9B, TU2B, 14/- each, any three for 40/-. TU5B, 20/-. All carriage paid.—Knight, 82 Fairfield Road, Widnes.

WHAT offers for 30 watt Tx, complete, new, unused.
Beam Motor with bevel gears. Bargain, must clear.—Box No. 523.

COLLINS 32 RA, table top transmitter; 80, 40, 20, 10 metres; crystal/VFO; bandswitching; 100 watts 'Phone, 150 watts CW. Self contained, matches AR88 for size and colour. Desk mike and key and pamphlet supplied. 110/230v AC, £35. This is not modified surplus. Also B2 transmitter and receiver, without power pack, £6/10/-. Ideal for field day or car. Mains power pack fully smoothed, 6-3v AC 250v DC, ^{20/-}—Box No. 524.

30/-—Box No. 524.

R 208 Communication Receiver, headphones, new Communication Receiver, headphones, new April 208 Co-ax, £10 or offers.—139 Leggatts Way, Watford, Herts.

CANADIAN 58 waikie-talkie complete; aerials, accumulators, spares, telephones. £8; R103A Receiver, 1.5-7.5 mc, 100-250 mains, £4; CBY-46181 Aircraft or car set, 12v 0.52-1.5 mc, with leads and controls, less speaker, £4. £12 lot.—Galloway, Marlborough Gardens, Carlisle.

SALE. Hallicrafters Sky Champion S20, perfect Condition, £10 and carriage. CRT unused, EMI 4/1 type, 15/-. Transformers, chokes, xtals, valves, variables, resistors, condensers all values. Dence coils. ANADIAN 58 walkie-talkie complete;

type, 15/-. Transformers, chokes, xtals, valves, variables, resistors, condensers all values. Denco coils. Variables, resides, contented any items new unused.

Owner going abroad. S.A.E. list.—Box No. 528.

SALE. Valves HK54 (1) 25/-, EC52's 3/- each. RK34

(1) 7/6, EL32 (3) 5/-, 14004 kc Xtal, 25/-.—Box

No. 527.

DOUBLE-DECCA 46 three-wave radio, AC, DC or batteries, portable or fixed, perfect, £10, plus carriage.—Waters, 11 Church Road, Pendeen, Penzance.

WANTED. Eddystone 358X coil packs, B, C, D, E and H, singly or complete set. Also 358X Manual. -Box No. 526.

AS new and for 230 AC HRO P.P., 9 coils BS Ham Abands, £45. CR100/3, Noise Limiter, £40. Super-Pro for 20, 40, 80 and CW, £50. AR88D and tools, £50. R1116, £11. BC221, AC, £14. RME-69 and DB-20, £50.—Box No. 525.

SMALL ADVERTISEMENTS READERS'-continued.

'AM selling up. Genuine bargains in valves, meters, HAM selling up. Genuine bargains in valves, meters, etc. Examples: 813, 805, HY40's, 15/-; AR88LF, £25. Send stamp for list.—56 Bury Street, Ruislip, Middlesex.

A PPROX. ½ ton of ex-R.A.F. radio gear. First £20 secures.—Martin, Gables, Yoxford, Suffolk.

1155 for sale, converted AC-DC mains, RF gain, S meter, self contained, perfect working order. £7/15/- or offers.—Wilson, 5 Taubman Terrace, Douglas, Isle of Man.

Douglas, Isle of Man.

HRO Colls—urgent: 50-100, 100-200, 175-400,
500-1000, 900-2050 kc. Singly or complete
ot. Lowest price.—E19N, 19 St. Aidan's Park, Dublin.

SALE. Unused Eddystone 640 and speaker, £24.
40-wait turret switched Tx. pack, valves, xtal, £5.
Hallicrafter Xtal Calibrator HT7, with instructions, £5.
B2 Receiver, £3. Commercial miniature 7-valve battery
communication receiver, 5-18 mc. instructions and B2 Receiver, £3. Commercial miniature 7-valve battery communication receiver, 5-18 mc, instructions and 1-4v valves, £5. HRO dial and gearbox, 30/-, MRC1 pack, 30/-, 3 (new) 815, 30/- each; 4 (new) 954, 6/-each; 3 (new) 6U50, 6/-.—97 Sandhurst Road, Catford, S.E.6.

NATIONAL NC.100 Receiver for sale, with auto transformer and speaker, perfect condition, £25 or nearest offer.—G2BKZ, 41 Alcester Road, Studley, Warwickshire

Warwickshire

Warwickshire

ECEIVERS—R1116/A, £5; 68R, 30/-; 4-valve
mains TRF, 50/-; 8 valve s/het., £6. Amplion
convette, £5; 6-in. V.C.R.517, 10/-; Key, 2/6;
Phones, 2/6; Hand Mic., 2/6; £15 Televisor, any
reasonable offers accepted.—Details from Warwick,
19 Church Road, Roffev, Nr. Horsham, Sussex.

TRANSMITTER, 100-watt in 5-ft. rack, containing switched exciter unit, 80/40/20/10, fully metered. PA 2 807's, bandswitched; RCA modulator; 4 6SJ7's, P/P 6L6, with microphone, UM3 mod. trans., mains bias pack for all stages; Two 500-500 250 mA Power Packs, £40. Also AR88D, rack mounting, S-meter, Phones, as new £39. Or the two for £70.— Neale, 38 Lea Crescent, Longlevens, Gloucester.

RCA AR77E, re-valved, very nice on Ten, good condition, with manual, £26 or offer? Buyer collects.-Batey, 6 Wakefield Road, Tottenham.

London, N.15.

London, N.15.

HRO Senior. Modified, new hotted up RF stages, improved S/N Ratio. Very sensitive. No S-meter or xtal gate. One IF stage removed. With 4 coils, 1.7 to 30 mc. No power unit. Bargain. £19/10/-.—Box No. 530.

SALE. BC221-AJ Power Pack, mint condition, £12/10/-. 500v 150 mA pack, £3/10/-. 175v pack, £2. BA/DBLR and PA (807) chassis, 2 meters, coils 40/20, £3/10/-. Various small components. S.A.E. please.- G3CPM, 49 Lime Tree Avenue, Broadway, Worcestershire.

WANTED for AR88—single sideband selector; small knobs. Also require information on Panoranic Indicator ID-60/APA-10. Sell—Ribbon

Panoranic indicator ID-50/AFA-10. Scii—Riddon pick-up, Axiom Twelve speaker, Gram motor. All new.—6 Maple Ave., Beeston, Notts.

IIAMMARLUND HQ120X, professionally modified to latest HQ129X specification and fitted with air dielectric oscillator trimmers and 9003 RF stage, £30. Woden transformers, 1250-1000-0-1000-1250, 300 mA, £6. 1000-0-1000, 250 mA, £5. 800-400-0-400-800, 300 A, £4. Modulation transformer, Class-B TZ40's to 10,000 ohm load, £2/10/-. Driver transformers, 6A3's to TZ40's, £1. Filament transformer, 6-3v. £1. Woden Chokes, 50/250 mA swinging, £1/10/- each. 20 Hy. 150 mA, £1. Intervalve transformers, U.T.C., Stancer, Thordaren, single angle to P/R griden. Stancor, Thordarson, single anode to P/P grids and P/P anodes to P/P grids, £1 each. Valves: pair 814's £1/10; each; 803, £2. Microphones, RCA ribbon with stand and transformers, £5. Standard Electric ball type, £3/10/-. Marconi-Reiss T/C, £1. Carriage extra on heavy gear.—Webb, 26 Waverley Road, Kenilworth

HALLICRAFTER S19R.—Electrical bandspread, BFO, Pitch control, switched AVC, speaker, perfect, £12, carriage 10/-. Eddystone AW2, cabinet, valves, coils, £3.—Gully, 42 Brean Down Avenue,

Bristol

Obtain the P.M.G.

CERTIFICATE with the personal

assistance of E.M.I. scientists-

A special correspondence course for those wishing to take the P.M.G. certificate has been planned by E.M.I. Institutes. It brings you tuition under the personal supervisi n of E.M.I. scientists, several of wh m hold the transmitting licence. COLLI GE and other COR-RESPOND NCE courses, covering radio television, are also available

Write for FREE BOOKLET giving full details of

E.M.I. INSTITUTES Dept. 14 43 Grove Park Road, Chiswick, London, W.4 Telephone: CHiswick 4417/8

E.M.I. Institutes—backed by the Electronic Organisation which includes "H.M.V.", Marconiphone, Columbia, etc.

B.T.S.

THE Radio firm of the South. 63 London Road, Brighton, I, Sussex, 'Phone: Brighton 1555

SPEAKERS BRAND NEW

Goodman's, Truvox, Rola (as available). 5 inch 13/-; 6 inch 14/-; 8 inch 16/-including packing and postage.

EDDYSTONE RECEIVERS

Full range of components.

All C.O.D. orders promptly executed.

Send for Catalogue, 1/- post free.

HRO's 5 coils loudspeaker power excellent condition, 100 per cent, efficiency. £31 each.

HALLICRAFTERS. B.C.610 with speech amplifiers and aerial tuning units, new sets of valves, excellent working condition. Offers.

Large stock of transmitting condensers, valves and other components. Alignment and repairs of communication receivers and all other amateur equipment.

P.C.A. RADIO

THE ARCHES.

CAMBRIDGE GROVE, LONDON, W.6

Brierley Hill, Dudley, Kingswinford, Kinver, Lye, Cradley, Old Hill, Halesowen, Kidderminster, Bromsgrove, Stourport, Bewdley and Stourbridge

THE FAMOUS "EDDYSTONE 640" COM-MUNICATIONS RECEIVER, £27/10/- Cash or £5/15/- Deposit—78 weekly payments of 6/-.

"Eddystone" and "Raymart" Stockists Ex-Gov. Surplus

Send Stamp for Latest Lists

C.W.O. or C.O.D.

CRADDOCKS' RADIO SERVICE (Stourbridge) Ltd.

59/61 Market Street, Stourbridge, Worcs. Phone: 5428

CARLTON COILWINDING CO. "A NAME TO NOTE AND REMEMBER"

SHROUDED MAINS TRANSFORMERS, tapped primary, 250-0-250v 80 m.a., 0-4-6-3v 4a, 0-4-5v 2a, 30/-.

Drop through, half shroud, specification as above, 29/6. As above, but 350-0-350v 80 m.a., shrouded 30/-,

As above, but 350-0-350v 80 m.a., shrouded 30/-, drop through 29/6. Auto, 230/115v 50 watt, 18/-; t00 watt, 22/6. L.T. Transformer, tapped primary, 0-4-6-3v 4a, 0-4-5v

Special for R1355. Tapped primary, 250-0-250v 80 m.a., 6-3v 6a, 5v 2a, 31/6. E.H.T. Transformer for VCR97 CRT, 2,500v 5 m.a.,

4v 1-2a, 4v 2a, 52/6. BC453, BC455, medium wave coil units, 10/-. R.F. choke, 2-8 m.h. 350 m.a., 5/-.

Carco Works, Church Road, Birkenhead. Phone: 3585

Radio 6200 Announces

TYPE 22. 13 Valve Transmitter and Receiver. Complete with power supply. A bargain at only 8 Gns. 12V. Vibrator units. No. 4, ex-No. 22 Set. Contain 4 metal rectifiers connected in bridge, vibrator transformer, two-stage smoothing filter, etc., etc. A superbargain at only 19/6 each.

ALSO-Type No. 1. Power supply and L.F. amplifier, 12v D.C. input, vibrator, 2 C.T. metal rectifiers in bridge, I valve L.F. amplifier, 150v D.C. output. bridge, I valve L.F. a G200's Price, 24/6 only.

SPECIAL OFFER

Brand New unused Truvox Power Mikes, 2/- each, and callers only, 1T4 miniature button base H.F. pentodes at only 3/11. G200's price.

A. C. HOILE, 55 UNION ST., MAIDSTONE, KENT LOOSE 83579

SMITH for all Radio Components

EDDYSTONE, RAYMART, WEARITE, etc.

Quick Service Send for Lists Eddystone "640" £27/10/-, Cat. 6d. Guide, 1/6.

Everything for Rx or Tx supplied. Coils, Transformers, Condensers, Valves, etc.

SMITH

98 West End Road, Morecambe, Lancs.

Telephone: Morecambe 436.

WE OFFER

A large range of used and new Test Equipment, Converters, Recorders, Amplifiers, Motors, Transformers, etc. All guaranteed and at very attractive Converters, Recorders, prices.

We buy good modern used equipment of all types for spot cash.

UNIVERSITY RADIO LTD.

22 LISLE STREET, LONDON, W.C.2.

Tel.: GER 4447 and GER 8582.

SMALL ADVERTISEMENTS

READERS'-continued.

OR Sale.—Eddystone 640 with S-meter. Cost £39/10/-. Sell for £23/10/-.—R. Grain, 15 Waverley

Gardens, Grays, Essex.

GALE.—10w, CW, Single Valve Transmitter, complete Xtal, coil, power pack, commercially built 230v, AC mains, nearest £7.—G5UJ, 80 East Bawtry

Road, Rotherham. Road, Rotherham.

WANTED.—Power Pack for Hammarlund Super
WANTED.—Power Pack for Hammarlund Super
Pro, 230/250v. Also instruction manual for above
receiver BC.779A. State price and condition.—
GM3AVA, Kirkland, Denny, Stirlingshire.
CALE:—HRO Coils 9-2, 3-5-7, 7-14 mc, 25/- each.
D1.7-4 mc Bandspread, 35/-, MCR1, P/P, Modified
Bandspread, Phones, £7.—G8IH, 9 Hanger Lane,
Lordon W5

London, W.5.

London, W.5.

SALE.—BRAND NEW AND UNUSED CANADIAN

MARCONI CNY2 TRANSMITTER/RECEIVER.

COMPLETE AND READY FOR USE ON STAN
DARD MAINS OR 12/24v. NOTHING EXTERNAL

A REALLY BEAUTIFUL OUTFIT. £15 PLUS 16/6

CARRIAGE.—GM3EDQ, THE NEUK, WISHAW. LANARKS.

OR Sale.—Modified R107 with S-meter, also converter for 10 metres for same. New condition, spare set of valves and manual; a bargain, £20; Buyer collects. Also T1154 Transmitter complete with valves and rotary power supply; spare set valves included. £12. Buyer collects,—Fowler, G3FR, included, Windsor, Cowpasture Lane, Sutton-in-Ashfield, Notts. ('Phone: 291).

(Phone: 291).

CONAR. Narrow band FM exciter, new, £15.
1948 SHURE Dynamic mike, unused, £5. Type
37 Tx, 10 metres 6U6 mod., £10. VORTEXION 60
watt mod., PP807's, £15. TELEVISION SET, Homemade, VCR97 screen enlarger, cabinet, £20. Type
145 VFO power pack, £10. BC.221 frequency meter,
less case, £5. 1154 Tx, new, repair needed, 50/COLLARD gram. motor, PU, £5. Two VCR97,
25/- each. 1355 and RF25 unit converted TU with
VCR97 EHT supply, £3/10/-. 120 watt PA, single
PT15, 40, 20, 10 metres, cois, valve, £3. 6L6-6L6
doubler, complete, £2/10/-. Two-hour recis magnetic
recorder wire.—G3AME, Rowley Farm, Lowfiel
Heath, Nr. Crawley, Sx. Tel. 875 Crawley.

LIALLICRAFTERS SX16, Super Skyrider, Crystal
LGate, S-Meter, Bandspread, Revalved, Transformer for 230v., Handbook, £20.—G3ELZ, 58
Peaksfield Avenue, Grimsby.

MyANTED:—AR88, perfect elec. and mech. con-

WANTED:—AR88, perfect elec. and mech. condition: 250mA chokes, 750v. 250 mA transformer. Nat.1/10.-9 Sawley Avenue, Bolton.

FOR Sale:—BC342 (with auto transformer and recently overhauled) and R208. Offers? Require portable typewriter and would consider exchange for above. State make and condition.—Box 532.

R107 in immaculate condition. Famous Ex-army communications receiver. Price £14 carriage paid.-Box No. 531.

WANTED:—Coils and manual for Eddystone 358 receiver.—G2DGY, 11 Penrhyn Road, Kingstonon-Thames. Phone 1361.

COSSOR. D.B. Oscilloscope complete with mask and handbook, as new £30. CR100, S-Meter noise limiter fitted, used 3 months only, as new, £25 COSSOR 447 U.S.N. Sig. Gen. 6.5 to 95 mc. First Class instrument att. and pads, Handbook copy, 230v., £15. SAVOI. VHF Wavemeter 114-500 mc, battery model, portable F.S. meter, handbook, standard LT ? HT replacements-NEW, £7/10/-.-Box No. 533

R1116 Perfect working order, as new range kc-20 mc, Best offer.—Ray, 15 Durlston Road, Clapton, E.5.

Duriston Road, Clapton, E.5.

SALE:—DELUXE 100-500 WATT TRANSMITTER
BY CANADIAN MARCONI. SWITCHED 3-19
MC, BUILT-IN AERIAL TUNER, SUPER VFO,
AUTOMATIC SAFETY PROTECTION, SUPERPOWER PACK, EVERYTHING VERY SUBSTANTIALLY RATED, NOT SURPLUS JUNK.
NO REASONABLE OFFER REFUSED. COMPLETE AND READY FOR 115/250 AC.—
GM3EDQ, 13 THE NEUK, WISHAW, LANARKS.

VOLT-OHM MILLIAMMETERS

A huge purchase of BRAND NEW portable testing instruments enables us to offer these very useful general purpose meters at a very low price. Ranges 0-500, 0-5000 ohms; 0-6, 0-60 m/a; 0-1-5 v; 0-3 v; includes also unique "ON-LOAD" primary cell tester. In black plastic case, size $3\frac{3}{4}$ \times $3\frac{1}{4}$ \times $2\frac{1}{2}$." Instructions included. May also be used as Foundation Meter. 2½" dial. Scale length 3". Fitted with shoulder straps.

CALLERS ONLY at our new showrooms. TUSB. TU9B, TU10B, TU26B, All as new,

Come a... one NOW! Come and get

14' COPPER TUBE AERIALS in 7 interlocking sections, folding down to 2 ft. Complete with aerial base fitted with terminal and fixing base.

10/- POST FREE

MAKE THINGS GO-WITH M.O.S. MOTORS

Purchasers of our Electric Motors have constantly requested us to supply them with a pulley fitted for immediate use, so we now present to you a superb A.C. Mains Motor, approximately 1: h.p., to work on 220-250 volts, 50 cycles A.C. It has a speed of approximately 2,500 r.p.m. and with sufficient power to drive grindstones, lathes, sewing machines, etc., etc.

These Motors are fitted with a 2in, pulley ready for use with a small belt drive. The pulley is permanently fixed to the spindle of the Motor and needs NO ADAPTATION whatever. In addition the Motor is fitted with a 3 ft. 3-way mains lead. The Motor is far superior to those we have offered previously as it has been modified for A.C. mains only. Price 37/6, carriage paid.

Another motor as above but fitted with 4 in. grindstone and polishing mop, at either end of motor, instead of pulley. Also fitted with 3ft. mains lead. Price 52/6 (plus 5/- carriage and packing).

2v. 20 AH. R.A.F. ACCUMULATORS Brand new and unused. Only 7/6. (Post and packing 2/6).

SPRAGUE -01 mfd. 1,000v. TUBULAR CAN CONDENSERS. 25/- per 100.

75 pf. AIR TRIMMERS. Single hole fixing with 2in. spindle. 3 for 3/- Post free.

MALLORY 12v. VIBRAPACKS, 15/- (Carriage and packing 3/6), NEW.

60 m/a 100 · OHM L.F. CHOKES. 2/6, Post 6d.

TWIN 24v. VOLTAGE REGULATORS, including carbon piles, rectifiers, rheostats, etc. TYPE F. 10/-. Post free.

> CANADIAN WALKIE - TALKIE 2 VOLT VIBRATOR PACKS. Brand new. £2 / 12 / 6 (Carriage and packing 2/6). Outputs 90v. and 180v. 35 m/a; 1.5v. L.T.

BRAND NEW CONVERTERS

in original cartons 16/6 RF 24 (mod, to 27) 16/6 RF 26 100 30/-RF 27

Add postage according to requirements. Spare valves for RF26 and RF 27

5/6 each, plu≉ postage

RI224A 5 VALVE SUPERHETS. Coverage 1-10 mcs. Complete and Brand New. £4/19/6 (carriage and packing 7/6).

R1132A 10 VALVE U.H.F. COMMUNICATIONS RECEIVERS. 100-126 mcs. EASILY ADAPTED TO 144 mcs. BRAND NEW. £4 / 19 / 6. (Carriage and packing 10/-). Have you had a specimen copy of the M.O.S. Newsletter? Send 6d. NOW.

Mail Order Supply Co., Dept. SWM, The Radio Centre,
33 Tottenham Court Rd., London, W. I Mus. 6667-8-9

H. WHITAKER G3SJ

10 YORKSHIRE STREET, BURNLEY

Phone 4924

We have pleasure in offering the following Components by Thermador, Los Angeles, California. These goods represent the cream of American production, both in appearance and performance, and carry our full and unconditional guarantee.

MODULATION TRANS. 400 watt. Primary 6,700 ohms C.T. Secondary 4,500/5,000 or 5,500 ohms. Max. operating level \pm 47db. Freq., \pm 1db 400/4,000 cy. $7'' \times 6'' \times 5''$, core size $2\frac{1}{4}''$. Porcelain stand-off terminals. Completely screened. 50/-.

PLATE TRANS. Input 200/250v 50 cy. Output 680/0/680 at 225 mills. $6\frac{1}{2}$ " \times 5" \times 4". Completely screened. $2\frac{1}{8}$ " core size. Price **50**/-.

FILAMENT TRANS. Input 200/250v 50 cy. Output l0v C.T., 8 amp, l0v C.T., 10 amp. 2,000v test. Size $7'' \times 5'' \times 4_4'''$. $2\frac{1}{2}''$ core. 30/-.

FILAMENT TRANS. Input 200/250v 50 cy. Output 5v 6 amp C.T., 6-3v 6 amp. C.T., $6\% \times 4\% \times 4\frac{1}{2}\%$. **25**/-.

FILAMENT TRANS. For a pair of 866's. Input 200/250v 50 cy. Output $2\frac{1}{2}$ v C.T., 10 amp. $2\frac{1}{2}$ v C.T., 10 amp. Porcelain stand-off terminals. Sec. test volts 7,500. Size $6'' \times 4'' \times 4\frac{1}{2}''$. 30/-.

L.F. CHOKE. 10 hy at 225 mills. DC res. 84 ohms. $5'' \times 4'' \times 4\frac{1}{2}''$. 20/-.

All the above Thermador components are completely screened. Finish is beyond reproach in grey cellulose, and they represent exceptional value for money.

The following R.C.A. transformers are still available, all primaries 200/250v 50 cy input.

Plate, 2,000/I,500/0/I,500/2,000 at 800 mills, $9'' \times 9'' \times 8''$. Weight 112 lb. net. £4/10/-Plate, 950/0/950 at 400 mills, $8'' \times 8'' \times 7''$. Weight 70 lb. £3/15/-.

Filament. 10v C.T., 20 amp. 10v C.T., 20 amp. 10v C.T., 10 amp. $10'' \times 7'' \times 7''$. 60 lb. £3/10/-.

Filament. 10v 5 amp. Twice for a pair of 813's. Completely screened, 25/-.

AERIAL MASTS. Ex-U.S. Signals. Brand new and unused. Completely self-supporting, erected in half-an-hour, and will easily carry a beam. Height 30 ft. Can be extended if desired. Three-section telescopic mast, with adjustable tripod base; the base requires a minimum space equivalent to an II-ft. triangle. Construction is of fabricated wood throughout including the base. Diameter at base of mast 5", top 4". The whole is interlocking, and typical of American production. The tripod carries the mast which finishes about 5 ft. from the ground allowing feeder wires to be run straight down through the mast if desired. The cost of these must have been round the £50 or £60 mark. We offer these at £8 each, carriage forward.

A pair of these in a crate, weight 730 lb. We would prefer to send them in original crates of two complete aerials with all accessories. A crate measures 16 ft. by 4 by 4, and the crates alone are worth a fiver. They will weather the strongest gale. 60 only available. Visiting Hams can see these masts erected in twenty minutes when in the district.