SHORTWAYE Magazine


EXCLUSIVELY FOR THE RADIO EXPERIMENTER & TRANSMITTING AMATEUR

VOL. VI No. 8 OCTOBER 1948

OCTOBER 1948

Webb's NEW RADIO GLOBE

1948 EDITION



DIAMETER $13^{1"}_{\bar{z}}$

PRICE **47/6** acking & carriag

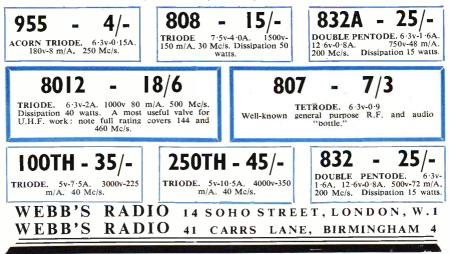
Packing & carriage 2/6 extra

An improved version of our pre-war globe with new call-signs and continental boundaries. A really handsome and useful addition to any operating "shack." The larger diameter, now $13\frac{1}{2}$ in., gives a considerable increase in area and the compass fitted in the base provides for true orientation.

★ VALVES ! VALVES ! VALVES !

We offer well-known transmitting and experimental types at rockbottom prices.—YOU WILL NEVER BUY THEM CHEAPER

Webb's are not "surplus dealers," but this offer is too good to miss. All the valves are in makers' boxes, tested and brand new. They are not unboxed valves, culled from broken-down equipment. (Please add 1/- for all post orders).





In response to popular request, we are now pleased to announce the availability of the following accessories, which provide an inexpensive means of bringing the "Avo" Valve Tester completely up-to-date. Possession of these accessories will, furthermore, render it a simple matter to maintain the "Avo" Valve Tester in a condition capable of testing any new types of valves that may be produced in the future.

ACCESSORIES for the 'AVO' VALVE TESTER FILAMENT VOLTAGE EXTENSION UNIT

For providing filament voltages of 1.4 to 117 volts for tasting valves recently introduced into general use and which are not covered by the original ' Avo '' Valve Tester.

This unit is plugged in between the Meter panel and the S.S. panel, where it may be left permanently in position regardless of whether the original or the additional heater voltages are being used.

VALVE BASE ADAPTORS



These Adaptors have been specially designed for plugging into the international octal socket of any "Avo" Valve Tester Panel which is fitted with a rotary selector switch. The following types, covering recently introduced valve bases not provided for on the existing Valve Panel, are now available:--

Price : £5 nett

Type No. 1 B7G and B8A.
Type No. 2 B9G (EF50, etc.).
Type No. 3 B8B (American Loctal)
Type No. 4 Hivac Midget 4- and 5-pin and Midget Diode
Type No. 5 Blank.


Other types will be made available as required, and Adaptors can also be supplied for any special value base.


Price : 12/6 nett.

Sole Proprietors and Manufacturers : **AUTOMATIC COIL WINDER & ELECTRICAL EQUIPMENT CO., LTD.** WINDER HOUSE, DOUGLAS STREET, LONDON, S.W.I. Telephone : ViCtoria 3404-9

VTE. I

521





A DEFINITE ADVANCE IN TUNING UNITS for High Grade COMMUNICATION RECEIVERS

DENCO

CT4 COIL TURRET

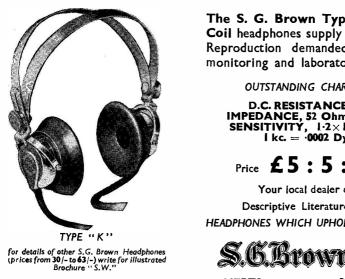
175 Kc/s—36 Mc/s in 6 ranges. Constant Gain. I u V Sensitivity.

> Too many good features to enumerate here! Ask your Stockist or write direct.

DENCO (CLACTON) LTD, OLD ROAD, CLACTON, ESSEX Tel. : Clacton 807-8

G4HV

HEADPHONES WHICH UPHOLD BRITISH PRESTIGE



The S. G. Brown Type "K" Moving **Coil** headphones supply that High Fidelity Reproduction demanded for DX work, monitoring and laboratory purposes, etc.

OUTSTANDING CHARACTERISTICS

D.C. RESISTANCE, 47 Ohms. IMPEDANCE, 52 Ohms at 1,000 c.p.s. SENSITIVITY, 1.2×10-13 watts at I kc. = .0002 Dyne/cm³.



Your local dealer can supply Descriptive Literature on request HEADPHONES WHICH UPHOLD BRITISH PRESTIGE

hrown.

SHAKESPEARE STREET, WATFORD, HERTS.

Phone: WATFORD 7241

DEON RADIO

THE NEW EDDYSTONE '640'



G4H\

Reduced Price

£27.10.0 Free of Purchase Tax

SPECIALLY DESIGNED FOR THE AMATEUR

A British Made Communications **Receiver with Outstanding Per**formance on Amateur Bands

The Eddystone "640" Receiver has been designed in close collaboration with leading British Amateurs to ensure that it possesses the special requirements expected by Amateur Operators. An outstanding feature of the "640" is its unusually high signal-to-noise ratio, an attribute which enables the

receiver to bring in, under adverse conditions, long distance weak signals with a high degree of intelligibility. This fact can be proved by actual demonstration alongside other receivers of similar characteristics.

tact can be proved by actual demonstration alongside other receivers of similar difficult. Air dielectric trimmer condensers and permeability-tuned coils contribute materially to the high sensitivity which is well maintained over each and every wave band. The crystal filter is of very modern design, and is most efficient. Mechanically the construction is very robust, and the receiver is thoroughly reliable in service. All materials used are of best quality and the practically all-metal construction, combined with tropicalised components, makes the "640" suitable for use in any climate. The finish is a fine ripple black of pleasing appearance.

IMMEDIATE DELIVERY FOR CASH WITH ORDER

EDDYSTONE "640" RECEIVER

for operation from 110 to 240 volt AC mains, £27-10-0 Illustrated brochure and details of hire-purchase terms on request

ODEON RADIO 56 COLLEGE RD., HARROW, MIDDX **Telephone : HARrow 5778**

OCTOBER 1948

RADIO CLEARANCE LTD. 27 TOTTENHAM COURT ROAD, W.I. MUS 9188

PERSONAL RECEIVERS, B.C.728C

7-Valve receiver with 1-4v valves, RF VT173, mixer VT171, osc. VT173, IF, VT173, det. and audio VT172 output VT174, bias rect. VT174. Covers 2-6 Mc/s with 4 push buttons, adjustable 2-2-6, 2-6-3-5, 3-5-4-5 4-5-6-0 Mc/s respectively. Operates from 2v acc. by 2v VIB, with 12v VIB for charging 2v acc. Carried slung on shoulder. Supplied brand new, with valves, telescopic aerial, 2v acc., 2-VIB, mounting accessories and instruction book. This set has built-in loudspeaker, and buttons A and B are easily adjustable by means of an additional condenser, to operate on M.W. **£9/9/-**. Available, sets of spare valves, 21/-, spare vibrators, 2 or 12v. With rec. only.

BENDIX RADIO COMPASS B.C.433G

IS-Valve unit, incorporating D.F. section, and an 8-valve receiver, covering 171-1,500 metres in 3 bands. Line up, ANT 6K7, RFI 6K7, RF2 6L7, mixer 6K8, IF 6K7, det. and AVC 6B8, output 6F6, rect. 5Z4. D.F. section, loop amp. 6K7, osc. 6N7, mod. 6SC7, loop AVC 6B8, 2-2051, 6F6 cath foll. Rec. JF 142 Kc/s. Power used, 28V D.C., 115v 400 c/s. Supplied with remote control box, flexible drive cable and official instruc-tion book. These receivers are brand new. £5/19/6. Carriage 10/-. Available separately. Con. boxes 15/-, flex, drives 8/6, inst. books 5/-.

R.F. UNITS

... 28/-... 22/6 ... 10/6 Type 26. Brand New and Boxed ... Type 27. In good condition Type 25. In good condition

Type 24. New and Boxed 12/6 Type 24. In good condition ... 8/6 All supplied complete with valves and guaranteed.

Postage 1/6.

RECEIVERS RI481

10 Valves, coverage 65-86 Mc/s. I.F. 12 Mc/s. RF VR65, mixer VR65, osc. VR66, 3 IFS, VR53, det. AVC VR54, AF VR57, output VR67. B.F.O. VR65. We offer the remainder of our stock of these 19" rack mounting receivers, which are brand new in transit cases, at £6/10/-. Power pack for same, also 19" rack, £2/19/6. POWER PACKS, TYPE 46

In perforated metal cases, size $11\frac{2^n}{2} \times 19\frac{2^n}{4} \times 16\frac{4^n}{2}$. Input 200-250v 50 c/s. Outputs, 220v 110 mA D.C. 6.3v 13A D.C. Metal rectifiers. **£4**, carriage paid.

WAVEMETERS W.1191

We have a limited number of these excellent meters, freq. coverage 125 Kcs-20 Mc/s, in 8 ranges, with 1M Xtal. Brand new in transit cases, with spare valves, 45/10/-. Carriage 5/-.

The Month's Bargains G2AK G2AK

The First Time Offered for Sale in this Country

The TYPE LM7 Frequency Meter, the U.S. Navy Super BC221

Coverage 195 kc to 20 Mc, Xtal checked and fitted with Audio Modulation. Built-in stabilizers. Will take 6, 12 or 24v L.T. and 180 to 470v H.T. Brand new and with all charts. Complete with kit of spares including 3 Valves, 1,000 Kc Xtal, Output transformer, Neon Stabilizers, Resistors, Condensers, etc. Separate L.T. and H.T. Switches. Very limited quantity available, first come first served. This month's bargain price, £12/10/-. Few of the above available as detailed but minus spares, £10.

A Few More Snips for the Early Birds

Genuine R.C.A. AR88 Mains Transformers. 110/240v 25/60 cycles input. These are the standard transformer fitted to the AR88D and AR88LF. Only one each, please, price 55/- each.

Genuine National H.R.O. 4 Gang Tuning condenser units complete with gear box. Brand New in Original Wrapping. Our price only 50/- each.

Precision Absorption Frequency Meters, with frequency calibrated scale, by America's finest maker of laboratory equipment, General Radio, Type No. 758A. Coverage 55 to 400 Mc. Completely enclosed. Our price 35/-.

See our last month's ad, for another pageful of bargains, there are still a few of most of these lines still on hand, except the RA10 Bendix receivers, which are now all sold.

PLEASE SEND S.A.E. FOR OUR NEW BARGAIN LIST WHICH IS NOW READY. POST. PHONE OR WIRE YOUR REQUIREMENTS TO :

CHAS. H. YOUNG, G2AK,

880 Washwood Heath Rd., Birmingham, 8. Phone : Stechford 2809

Callers may also collect our lines from :---

THE RED HOUSE

Phillips Street, Aston, Birmingham. Aston Cross 3381 reduire.



Write for full list of , INSTRUMENT CO., 244 Harrow Road, London, W.2 500

SAMSONS SURPLUS STORES

SPECIAL OFFER

3170A RADAR RECEIVERS. Complete with valves; 8 EF50, 2 RL37, 1 RL16, 1 HVR2, 1 R3, I EA50, I CV188, absolutely brand new, packed in maker's transit case, £4/2/6, plus 5/- carriage.

A.M. RECEIVERS, TYPE R1355. Complete with 8 VR65, 1 5U4G, 1 VU120. Ideal for television construction. 45/-, carriage 5/-. No C.O.D.

R.F. UNITS, TYPE 25 & 27, for use with above receiver, complete with valves, 16/6 each, post 1/6.

MASTER OSCILLATORS BY R.C.A. Frequency range 0-10 mc/s. Output sufficient to drive any P.A. Uses 807 valve in extremely stable circuit. Very accurate dial calibrations with unique dial mechanism. Metering of doubler or buffer stages, grid current included. Housed in solid cast case with shock absorber mountings. Supplied brand new with accessories, including valve and operating manual. As from makers, £6/10/-. Carriage 5/-. No C.O.D.

CANADIAN MARCONI POWER UNITS, TYPE Z12, Brand new, Input 12v D.C. or 100/ 250v A.C. Output 240v 65 m.a. With rectifier and vibrator. Completely smoothed and rectified. £3/5/-. Carriage 2/6. No C.O.D.

STILL IN STOCK, a few M.C.R.I. miniature receivers. Frequency range 20-3,000 metres. Complete in every respect with power pack to operate on 90-250v AC or DC, 2 batteries, earphones, aerial, earth, valves 4 1T4's, 1 1R5. Brand new and sealed in maker's cartons, £11/10/-. Post 2/6. No C.O.D.

METERS. 0-500 m.a. 2½ in., ·0-100 m.a. 2½ in., 0-30 m.a. 21/2 in., 0-20v moving iron, 21/2 in., All above 10/6 each. 0-70 amps 21 in. moving coil meters, 12/6 each, post 6d.

169-171 EDGWARE ROAD, LONDON, W.2 Tel.: PAD 7851

125 TOTTENHAM CT. RD., LONDON, W.I Tel. : EUS 4982

All orders and correspondence to our Edgware Road branch, please.

CLOCK-

8/-

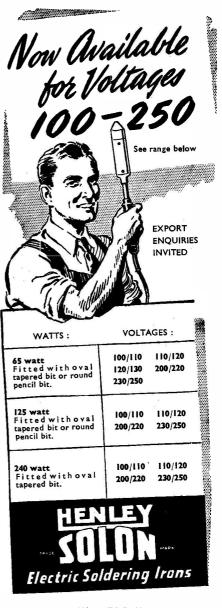
DINGHY

OCTOBER 1948



VOLUME VI





Write TO-DAY for Folder Y.10

W. T. Henley's Telegraph Works Co. Ltd.,

Engineering Department,

51/53 Hatton Garden, London, E.C.I

BC342 DE LUXE £25 Phone : ELT 6050 Receivers From 1.5 Mc/s to 18 Mc/s in 6 ranges. Noise limiter and "S" Meter. Complete for A.C. mains. Receivers 348N in new condition built in 200/250v power supplies, noise limiter, "S" meter. Single-ended valves, recommended at $\pm 27/10/-$. 342. Rebuilt into steel black crackle cabinet, 21°×15′×10°. Modified high gain RF, xtal filter, noise limiter, "S" meter, power pack built in 200/2500 A.C. 1,000kc Marker oscillator, I.F. output for attachment of BC453 or Q5-er. Almost an AR88 V.F.O. £9 2 6 160 and 80 Metre Output. Complete with Power Unit, Stabiliser, etc., in case. an AR88. £30 ••• ... R.M.E. 69 in good condition, overhauled and re-aligned, xtal filter, "S" meter, electrical band-W1321 WAVEMETER National 156. The HRO with switched band-change xtal filter, "S" meter, etc. 110v opera-437/10/spread . £35 29 to 34 Mc/s. 100 Kc/s, Xstal. Complete for 230v A.C. mains. £37/10/tion RAM Converter for 5 and 10 with all coils. Button £5 5 0 base valves and built-in power supply... ... £9 Transmitters. A selection of M.W. transmitters convertible to amateur frequencies, from £5. Easily converted to 21 and 28 Mc/s. Details on request. Power supplies. 200/240 50c input. 1,450v 400Ma out with 7.5 A.C., in steel cabinet, Also RI09's, Type 45, P.S.U. $2' \times 1' \times 1'$ £IÓ Ditco, but 600v 250Ma output, just right for the Class B807 modulator described in "S.W.M." for February and March, 1948, also suitable for the 90-watt modulator described below ... £8 BC610. etc. METROPOLITAN RADIO AND Modulator. 90 watt in steel cabinet, $2' \times 1' 6'' \times 1'$ Produlator: 90 watt in steel cabinet, $I \times |I \circ X|$; complete with |I valves and three meters **£12** DET12 valves (2 in push-pull give 30-watts OUT-PUT at 200 Mcs)... **£1** each (List price **£7**) Porcelain spreaders for 600-ohm line **3/6** doz. TELEVISION RENTALS LTD.. Large quantities of other interesting lines too numerous to list. Send your requirements for **67 LAVENDER HILL.** BATT 4761 LONDON, S.W.II attention by return post.

Bargains in new and slightly soiled **GOVERNMENT SURPLUS**

BC 348. De luxe communications receiver. 6 v bands. Complete with built-in mains pack. In excellent condition. £17/10/-

G.S.V. CO., 142 WESTMOUNT ROAD, S.E.9

BC 433. Bendix Radio Compass, complete with 15 (6.3v.) valves and our instructions for B.C. conversion. Unused--only £4.

TUNING UNITS, TN16. 38-95 mc/s built-in motor to sweep whole or any part of band, in black transit case, with 3 button valves. In original wooden crates, 55/-.

0/300v. M.C. METERS. Complete with wire wound multiplier (external) new, boxed, 7/6. Slightly soiled, 5/-. TU9 ; TU10 ; TU26, in new condition, only, 7/6.

NOISE SUPPRESSOR KITS. Completely as-sembled sub-chassis, with 12 page manual-double diode, etc.-new in sealed box, 5/-.

BC 221. Xtal checked frequency meters—125/ 20,000 kc/s, lab type instrument—with built-in mains pack, instructions, calibration charts, spare valves, canvas case—in excellent condition, only £10/15/-.

MOVING COIL HEADPHONES. Brand new. only 5/- pair.

MOVING COIL MIKES. New, 2/6 each.

6F8 (double triode) valve, to clear, 5/-.

REMOTE CONTROL UNITS. Containing bell, hand generator, condensers, switches, relay and morse key. New, 7/6.

2 VALVE AMPLIFIERS. With 2 6C5 valves,

output and mike transformers-new-in sealed boxes.

I VALVE AMPLIFIERS. Similar to above, but use

1125 BEACON RECEIVERS. 2 valve, 38 mc/s Rx

TESTERS. Rubber mounted moving coil test instrument, with 2 voltage, I current, and 2 resistance ranges. Black plastic case approx., 4 in. \times 4 in. \times coil test 21 in. Nice job, only 19/6.

STAMP for lists.

Please include sufficient for carriage.

Phone 5568

RADIO EXCHANGE CO.

Our price, 9/6.

A few left at 5/-.

9 CAULDWELL STREET, BEDFORD

VALLANCE'S SPECIAL OFFER

B2 RECEIVERS AND TRANSMITTE

We have been fortunate in obtaining a small quantity of the above equipment, which we can supply from stock against early order.

SPECIFICATIONS

- I. Combination Power Pack for A.C. and battery operation.
 - (a) Mains supply-A.C. only. 97-140v, 190-250v, 40-60 cps.
 - (b) Battery supply, 6v accumulator. Ma drain, 10 amps. A spare Vibrator, 6v, non-synch, is supplied. Maximum

2. Transmitter

Circuit: Oscillator. Doubler driving Class C amplifier, crystal controlled. Provision for fre-quency doubling. Plug-in tank coils to cover 3:0 to 16 mc/s. "Tune-Send-Receive" switch. Multirange meter to read voltages and currents on trans-mitter and receiver. Plug-in transmitting key.

- Power Output : on A.C. Mains. (a) Average fundamental and second harmonic power, 20 watts. (b) 3rd harmonic power is 16 to 20 watts.
- **Batteries** :
- (a) Average fundamental and second harmonic power is 18-20 watts.
 (b) 3rd harmonic power is 15-18 watts.

Receiver :

Circuit : Four-valve seven-stage superheterodyne receiver, essentially designed for C.W. reception. 3 Waveband switch selector, 3.1 to 15.5 mc/s, total coverage 50-1, slow motion vernier dial, B.F.O. pitch control incorporating on/off switch. Volume control and phone socket.

Valves :--Frequency changer 7Q7, Loctal Penta-grid. I.F. amplifier. 7R7 Loctal double diode pentode. 2nd I.F. amplifier and B.F.O. 7Q7. 2nd Detector and A.F. amplifier 7R7, I.F. frequency 470 kc/s, sensitivity I-3 microvolts for 10 millivolts output at 1,000 cps. Selectivity-Bandwidth. 1 k/c 3db down from peak. 9 k/cs 20 db down from peak. Maximum output 50 milliwatts into 120 ohms telephones, (Impedance 500 ohms at 800 cps.)

Packed in two watertight containers as follows :--Packing A, containing (a) Transmitter. (b) Receiver.

- **Packing B**, containing (a) Combination power pack for A.C. mains and 6-volt battery operation. (b) Spares box, containing-

 - 2. 10ft of earth wire.
 - 3. Transmitting key.

 - Telephone headset (L.R.).
 12 Fuses 5, 10 amps 2, 1 amp 5, 500 m/a.
 4 Spare valves, 7Q7, 7R7, EL32, 6L6.

 - 7. Screwdriver.

 - ScrewGriver.
 Two brass pins to convert mains plug to continental fitting.
 E.S./BC adaptor.
 BC/2 Pin adaptor.
 Four tank coils : L1, 3:0-5:5 mc/s ; L2, 4:5-2:5 mc/s ; L3, 6:5-10:0 mc/s ; L4, 9-16:0 mc/s.

Crystals are supplied separately at 32/6 each. Price : £15/10/-, carriage paid. A very limited quantity only available.

TYPE "A" MK III Transreceiver. Frequency coverage 3.2-5.2 mc/s, 5-9 mc/s.

Circuit. Pierce oscillator (7H7). Impedance coupled to Class C beam tetrode amplifier (7C5), doubling in anode circuit of amplifier.

Power Output. (a) Average fundamental power, 5 watts. (b) 2nd Harmonic power, 3.25 watts.

Receiver. Fre quency coverage 3.2-5.25 mc/s, 5.2 8.55 mc/s.

Circuit. Superheterodyne (7Q7) pentagrid mixeroscillator-band-pass transformer coupled to vari-mu pentode (7H7), coupled by tuned anode circuit to grid-leak regenerative detector.

Note .--The oscillator valve of the transmitter is used as an L.F. amplifier in the receiver. I.F. frequency, 1,200 kc/s.

Selectivity. For 2-4 kc/s, 6 db's down from peak. For 20-40 kc/s, 40 db's down from peak, at critical reaction.

Sensitivity. Less than 10 microvolts C.W. for 1 milli watt into 600 ohm load.

Modulation. 40 % at 400 cps.

Signal/Noise Ratio, 10 db.

Maximum Output, 100 milliwatts.

A.C. Power Unit. Mains supply A.C. only 100-130v, 200-250v.

Battery Power Pack. Supply 6v accumulator automobile type of the largest ampere-hour capacity. This battery is not supplied.

PACKED IN TWO WATERTIGHT CONTAINERS.

Container "C" contains :---(A) Combined trans-mitter, receiver and mains power unit. (B) Headband for telephones.

Container "D" contains :---(A) 6-volt Battery convertor pack. (B) Spare vibrator. (C) Box of spares containing :---

- Morse key assembly with lead.
 Twin 18' battery lead assembly.
 Universal lamp socket adaptor (B.C. E.S., or CONT.S. 2-pin).

- 4. Bulldog clip battery connectors.
 5. Aerial 60ft. Earth lead, 10ft.
 6. Valves type 7Q7, 7H7, 7C5 (one of each).
 7. Fuses. 4-10 amp, 4-1 amp.
 8. Button tune-on indicator.
 7. The set of th

- 9. Three continental pins for mains lead.
- 10. Three 15 amp universal pins for mains lead.
- 11. One 5-amp universal pin for mains lead. Three screwdrivers.
- 12. 13. One valve extracting tool.

Price £12/12/-, carriage paid. Limited quantity available.

Crystals are supplied separately, at 32/6 each.

Speedy Postal Service C.W.O. or C.O.D.

When sending C.W.O. please include sufficient extra for post and packing.





A complete receiving station for only **£22.10.0.** Don't delay, send today 2¹/₂d. stamp for Illustrated Brochure. **RADIOVISION** (Leicester) LTD. **58-60** RUTLAND STREET LEICESTER Phone: 20167

The leading makers of amateur communications receivers in the British Isles.

H. WHITAKER G3SI **10 YORKSHIRE STREET, BURNLEY. PHONE: 4924** WAVEMETERS. B.C. 221. Brand New. With-out a blemish, £12. AJ, AK Modulated, £14. U.S. POWER SUPPLY TYPE 34. Brand New. With-Price £18, which isn't the price of the 3 variacs. Cost of these units must have exceeded $\pounds 100$. XTLS. We give below complete classification of U.S. POWER SUPPLY TYPE 34. Brand New. We consider this the finest item we have ever offered. Output 1,200v D.C. at 450 mills, up to 13v A.C. at 14 amps. Both outputs are variac con-trolled by 3 variacs, 2 for H.T. one for L.T. H.T. has rough and smooth controls 100v steps and 10v steps, and can be controlled down to 150v. Two M/c meters show at a glance 0.15v A.C. 0-1,250v D.C. There is a further 12v D.C. supply metal rectified for relays available. This relays are incorporated in the unit. Three circuit breakers. and I minute delay wirch with a further A I LS. We give below complete classification of an extremely fine purchase of over 12,000 ex-U.S. Sigs. XTLS. These are by all the leading U.S. manufacturers, R.C.A., VALPEY, BLILEY, STAND, M.P., WESTON, etc. All except the 3-5 Ko Band are the new U.S. standardised $\frac{1}{2}^{w}$ pin spacing in FT4 type holder, with raised edge air gap plates. Drift is less than 2 cycles per Mc. per degree centigrade, all up to 8,750 Kc are fundamental Sc. Suifable for new or tribet or 29 Mc. centigrade, all up to 8,750 Kc are fundamental osc., suitable for pen or tritet osc. 28 Mc up are harmonic cuts, metallised types, mounted in air, in sealed holders, and osc. readily in Bliley's circuit, Sept. 1947 QST. **PRICES.** 3.5 Mc to 3.8 Mc, BC610 fitting, 15/-, **7 Mc 7,300 Kc.** Plus or Minus 1Kc, 12/6. 21 Mc Band. We offer choice 7,000/7,133 or 5,250/5,350 Kc, Plus or Minus 1Kc, 12/6. breakers, and I minute delay switch, with a further main switch which operates on door, killing every-thing when opened. The whole is push-button thing when opened. The whole is push-button controlled. On switch on the Fil. volts are applied to the pair of 866 rectifiers and A.C. volts are available for outside source (say Tx final), after I min. delay the plate circuit of the 866 are automatically switched in, after a further delay. 28 Mc. 28,000/30,000 Kc. Weston Met. 30/- in 100 Kc steps. 100 NC steps. 144-148 Mc. 6,000/6,083, 12/6. 8,000/8,220, 15/-. 9,000/9,250, 15/-. 36 Mc to 37 Mc, 30/-, and a few only 70 Mc to 74 Mc, 30/-. 420 Mc-460 Mc. 70 Mc 76.6 Mc and 35 Mc to push-button control of high voltage output is now available, which when operated changes a green pilot lamp to red. The whole is absolutely fool-proof, putting H.T. to ground for instance simply trips plate circuit breaker, and releases push-button starter. The push-button starter will not make until the fault is cleared, ensuring valve safety. A very big factor, the whole is fan cooled thermotrically creating to prove the safety of the sa 38-3 Mc at 30/-. 1,000 Kc Octal. For BC 221. Few left only, 30/-. Many other combinations will readily suggest 38.3 Mc at 30/themselves for multiplying to UHF Bands. Your enquiries welcomed, a large range available, be-tween 70 Mc and 99.9 Mc. To commercial users thermostatically, according to temperature. The appearance is beyond reproach, and a pleasure to the eye. Will enhance appearance of any station. Size $18'' \times 15'' \times 16''$ deep. Black crackle, weight 250 lb. unpacked. Input 230v/110v 50 cycles. and others we have large stocks available, between 2.7 Mc and 99.9 Mc. Also all spares for the above. Plates, Springs, Pins, etc.



PULLIN 'S' METER

The Pullin S Meter has been designed for use on amateur band communication receivers. The meter is mounted in a bench stand with terminals on top. Two scales are printed on the dial, thus serving as a dual purpose meter. An instructional leaflet is supplied with each meter. This gives the user full instructions for wiring up and explains in detail the value of the resistors and potentiometer to be used in the circuit. Price, £3.6.0.

Address all Enquiries to We can give early deliveries — write for full details — **MEASURING INSTRUMENTS (PULLIN) LTD.** Dept. K. Electrin Works, Winchester St., London, W.3. Phone ACOrn 4651/4

84 X X X

PULLIN

4.

THE A.C.R.II55 COMMUNICATIONS RECEIVER. This superb R.A.F. 10-valve superhet receiver, covering 75 kcs-18.0 mcs in 5 wavebands, is now available for use on A.C. mains, and complete with speaker, at ONLY $\pounds 18/10/$ -. An illustrated, fully descriptive leaflet, is available on request.

R.1132. A COMMUNICATIONS RECEIVER. A superb U.H.F. receiver covering 100-124 mcs. Incorporates large 180 degree dial with slow motion tuning, and 0--5 mA tuning meter. Chassis tropically treated. Complete with calibration chart, circuit diagram, parts list, and valves. ONLY 99/6 (carriage, etc., 10/-).


R.109 COMMUNICATIONS RECEIVER. An ex-Army superhet covering 1 8-8.5 mcs in two bands. Circuit consists of R.F. amp, mixer, with separate local oscillator, 2 stages of combined signal detector, I.F. and A.V.C., and first A.F. followed by an output stage. B.F.O. can be switched in for the reception of C.W. Has built-in 3'' speaker, or can be used with phones. Power supply from 6v D.C. source to vibrator power unit, which can be removed, and set then operated from 2v L.T. and H.T. batteries. Complete in every way, with spare valves and vibrator, and instruction book. ONLY f6/15/-(carriage, etc., 10/-).

SHORT WAVE CONVERTERS. Ex-R.A.F. RF units operating from 6.3v and 240v. IF output 7 mcs. Types 24 and 25 operate on 5 pre-set frequencies, and cover 15-30 mcs and 40-50 mcs respectively. Easily adaptable to tunable units by replacing ceramic switch with 3 ganging type 15 pf condensers. ONLY 16/6 (postage 1/6). or BRAND NEW IN CARTONS, 25/-. Types 26 and 27 are tunable units covering 50-65 mcs and 65-85 mcs respectively. They are fitted with an illuminated slow motion dial, and are ONLY 27/6 each (postage 1/6), or BRAND NEW IN CARTONS 35/-.

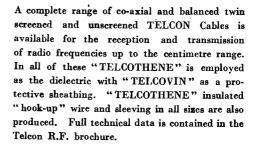
C.W.O. please S.A.E. FOR LISTS U.E.I. CORP, The Radio Corner, 138 Gray's Inn Road, London, W.C.I ('Phone : TERminus 7937) Open until I p.m. Saturdays. We are 2 mins. from High Holborn, 5 mins. from King's Cross



TELCON PRODUCTS that contribute to the efficiency of MODERN RADIO TECHNIQUE



★*Metals*



TELCON METALS are widely used in modern designs of radio components. The advantages of high permeability and low loss are utilised by the employment of MUMETAL, RADIOMETAL and RHOMETAL for transformers, chokes and magnetic shields. TELCUMAN, with its low temperature coefficient, is suitable for precision resistors and PYROMIC and CALOMIC can be employed where rise of temperature is likely. The age hardening high tensile 'Cu.Be.250' BERYLLIUM COPPER alloy, with its high fatigue resistance, is particularly suitable for springs and electrical contacts. TELCOSEAL glass sealing alloys are available for practically all types of glass employed in radio and television, and TELCON BIMETALS are ideal for delay switches and components involving thermostatic action.

Manufactured by

THE TELEGRAPH CONSTRUCTION & MAINTENANCE CO. LTD. Head Office : 22 OLD BROAD STREET, LONDON, E.C.2. Tel : LONdon Wall 3141 Enquiries to TELCON WORKS, GREENWICH, S.E.10. Tel : GREenwich 1040

INDEX TO ADVERTISERS

A	υ	۷	Ę	к	T	T	S	E	к	
	~ ~	ъ.							P	ige
Ar	C.S.	nr.	Rad	dia	Ser	vic		•••		96 93
										01
Ba	rnes	F	ladi	io		••		•••	. 5	96
Be	rnes lling rry's	å	Le	е.	• • •	••	•••		. 5	85
Br	ITY's	5 L	ta. Tre	de.	·	e de la		Co	er.	iv
Br	itair	ι Œ	lad	io)	Ltd			•••	: 5	88
Br	ook	CS !	Cry	stai	ls I	.td			. 5	89
Br	own	, S	. G			•••			. 5	23
Bu	lls, .	J			•••	•••	•••	• • •	. 5	99
Ce	ndle lesti	0								97 85
Ci	vdes ulpi	Ē	lec						. 5	98
C1	vđes	dal	e S	lup	ply	C	ο.	Ltd	. 5	90
Co	ulpi	101	ne F	lad	io.		••		. 5	99
100	le I vis,	пц	сгна	шо	паг				. 5	22 92
De	nco				u	•••	•••	•••	. 5	22
Ele	nco ctra	di	R	adi	os.				5	89
Fie	lds	••			• • •	•••	••		. 5	99
Fo	lds n R nera	ad	io					·	. ĝ	00
H	A.C.	u a Si	hor	na i t_W	oc v ave	150 D	rod	CO		28 98
He	nley	s.							. 5	27
Ho	nley oile, P. R	Α.	C.						. 5	97
H .	P. R	ad	io S	erv	ices	۶L	td.		. 5	94
Ins	trur	ner	n c	.0.					. 5	25 95
La	inso skys	ns	•••	•••	•••	•••	••	•••	. 2	95 87
									5	20
Me	trop	ool	itan	R	adi	0			5	28
M.	trop O.S. eon	'n		•••	•••	.59	5,	Cov	er	iii
Pre	eon	r B	ladi	· · · ·	•••	•••	•••	••••	.). 5	23 86
ru	un	(M	.1.)						. 5.	31
Qu	artz dfor	C	yst	als.					5	37
Ra	dfor	d,	Art	hui	: H	• • •	•••	• • • •	. 5	91
Ra	dio		ara	inco	es	•••	•••	• • • •		24 37
Ra	dioc dia	Ex	cha	 nge	•••	•••	•••	••••	52	
Ra	dio diov	isid	n	(Le	ices	ster	5	Ltd	. 5	
Ro	ck R nsor	ad	io.			••		• • •	59	92
Sar	nsor	15	Sur	plu	s S	to	es.	• • •	52	25
500 Sm	ort v all	vav	ve (Hu	1) H	ad	10.	50	59 1-60	
Sm	ith.	Ĥ.	L.	1180	inci inci		•		59	
Sm	ort V all ith, ith,	M.	F.						60	00
201	ше	FT	ка	10	SUL	וסנ	νι	.0		
Tay Tel	/lor egra	El	ec.					•••	53 53	
Tel	• D /	ы	n (1	042	Δ	6 A			50)1
Tot	bay	E	lec.		·				59	94
Tra	ding	g P	ost	· · ·		••		•••	59	3
U.I	s.1. (Coi	p.	1	· · ·	••		•••	53	
Val	bay ding 3.1. ivers	нцу љ. Á	n v n	aul avi	0 07	÷.	ď	•••	60 52	
w.	D. S	ale	s						58	88
Wa	D.S.	M.				•••			59	2
we	00.8	- 19	adı	0				cov	er	ü
we Wh	Ston itak	. Pi	DO:	acts		•••	• • •	•••	52 53	
Wo	itak den	Ťr	ans	for	mer	s.			52	7
Yo	ing								52	

Mention the Magazine when writing to Advertisers— It Helps You, Helps Them and Helps Us

SHORT WAVE MAGAZINE

FOR THE RADIO AMATEUR & AMATEUR RADIO

Vol. V1

OCTOBER 1948 No. 63

CONTENTS

Page

536 540 543 545
540 543
543
545
546
547
548
550
557
559
561
565
567
57 1
574
576
578
579
580
581

Editor: AUSTIN FORSYTH, O.B.E. (G6FO) Advertisement Manager: P. H. FALKNER Assistant Editor: L. H. THOMAS, M.B.E. (G6OB)

Published the first Wednesday each month at 49 Victoria Street, London, S.W.1. Telephone: Abbey 2384, Annual Subscription: Inland 20s, Abroad 22s, post paid

Copyright Reserved throughout the World

AUTHORS' MSS.

Articles submitted for editorial consideration must be typed double-spaced with wide margins, on one side only of quarto sheets, with diagrams shown separately. Photographs should be clearly identified on the back. Payment is made for all material used, and a figure quoted in the letter of acceptance. It is a condition of acceptance that copyright of all material used passes to the Short Wave Magazine, Lid, on publication.

THE SHORT WAVE LISTENER ASSOCIATED WITH THIS MAGAZINE IS SPECIALLY FOR THE RECEIVING ENTHUSIAST

Extreme

534

Sensitivity.

20,000 ohms, per volt A.C. & D.C.



MODEL 75A

H.P. TERMS : £1.8.3 deposit and 11 monthly payments of £1.8.2

IMMEDIATE DELIVERY

TAYLOR PRODUCTS INCLUDE : MULTIRANGE A.C. D.C. TEST METERS SIGNAL GENERATORS VALVE TESTERS A.C. BRIDGES CIRCUIT ANALYSERS CATHODE RAY OSCILLOGRAPHS HIGH AND LOW RANGE OHMMETERS OUTPUT METERS INSULATION TESTERS MOVING COLI INSTRUMENTS

TAYLOR ELECTRICAL INSTRUMENTS LTD • 19 - 424 MONTROSE AVENUE. SLOUGH. SUCKS ENGLAND

Universal Taylormeter Model 75A

- 50 ranges up to 1,000 volts and 5 amps. A.C. and D.C.
- Robust Meter with 4-inch scale and knife-edge pointer.
- Built-in buzzer for continuity tests.
- Instantaneous automatic meter overload protection.
- Self-contained resistance measurements from 1 ohm to 10 megohms.
- Steel case and panel.

PRICE $\pounds 14.14.0$



Telephone SLOUGH 21381 (4 lin**es)** Grams & Cables "TAYLINS" SLOUGH Scientifi

EDITORIAL

Shadow

Once again mankind is troubled and, like millions of others, we ponder what the future may hold. It is neither our intention nor our function here to discuss the political events which are being watched so anxiously as the shadow from the East lengthens across the world.

But it is exactly ten years since it was our duty to comment, in this same space, on the situation as it affected Amateur Radio during that first period of extreme tension in our relations with Germany. History is repeating itself in much the same way, with only a slight change of focus but with a threat more evil, and many traitors within the gates.

To the newer generation of amateurs, discussion of this sort in the *Short Wave Magazine* may seem out of place, pompous and unnecessary. But we conceive it our duty to explain how Amateur Radio could be affected if an "extreme emergency" were to arise. All licences would be cancelled by proclamation, followed very quickly by the impounding of each operator's essential transmitting equipment. In 48 hours the curtain would fall, for the third time in living memory, on all amateur activity.

It is at a time like this that licensed operators—in their way the cream of the nation's reserve for the communications branches of the Services—ask themselves what their part could be. As the last war is so close behind us, a very large number of our readers (probably the majority) are themselves ex-Service and so liable to immediate or eventual recall. In a general way, the Service departments have outlined their plans for reserve formations ; and we are told that sufficient information is available to the authorities to ensure that individuals are employed on the work for which they are best fitted.

Though we pray that there will not be another, it is certain that if war does come, amateurs will again acquit themselves with honour and distinction.

Awtin Fordyth Goro.

Modifying the HRO

Improving HF Performance

By I. E. HILL (G6HL)

(There are many pre-war HRO's in service and this article shows how to set about bringing a popular receiver up to 1948 standards on our HF communication bands. Extensive modification of a commercial design is never easy; though the article contains all the information necessary for the experienced constructor, our contributor rightly warns readers who may be obtaining what they feel to be satisfactory results to Leave Well Alone ! His article is useful and instructive reading for those interested in receiver design generally.—Ed.)

NEW receiver, fresh from the **A**production line, gladdens the eye and can expect to take pride of place in any amateur station, but Father Time is remorseless and has already relegated the original HRO to the vintage class. However, in these difficult days the HRO is one of the few commercial receivers available at a reasonable price and even by 1948 standards it is still a useful job. Nevertheless, there are a few simple modifications which can readily be effected with a considerable improvement in performance or one can go the whole way and utilise HRO component parts to build a new receiver.

The writer put an early-model HRO into service again in mid-1946. The following chronicle of modifications effected and results obtained may be of general interest. Not all these modifications were original and acknowledgments are due to many un-named operators for suggestions made in the course of late evening discussions on the 28 mc band.

HRO Limitations

When considering modification of a commercial receiver it is advisable first to determine the objective and likely effect of the modification contemplated. By 1948 standards the old HRO design has several weaknesses, among which are :

(i) Lack of noise limiter.

- (ii) Lack of gain in the 28-30 mc band.
- (iii) S-meter readings not related to signal on the higher frequencies.
- (iv) Rather tricky routine for aligning coils.
- (v) Excessive first oscillator frequency creep during the warming-up process, particularly on the 28.30 mc band.

Apart from these points—and, possibly, the inconvenience of plug-in coils—the HRO is a good receiver and very pleasant to handle. The amateur who operates in the LF bands only and has no ignition noise trouble is in clover and is well advised to treat his receiver kindly by leaving well alone Butif HF performance -10 mc and above—is required and the use of a converter is rejected, then a few changes are profitable.


Some Modifications

First, the easy modifications which can be made with the minimum of effort and alteration from ex-works condition.

IF Gain can be increased by changing the cathode resistor of the second IF valve. The usual value is 1,000 to 2,000 ohms, but it can be reduced to 500 ohms with increased IF gain.

Noise Limiter. This is a necessity for operation on 28 mc (and 21 mc when we get it). Various limiters were tried at a main-road location in Hampshire. The standard HRO limiter is easy to install and provides fairly reasonable limiting effect but does not entirely remove the noise. Several other schemes were tested, including diodes, triodes and eventually a 6L7 substituted for the last IF valve and a "hole punching" circuit incorporated. Each scheme had disadvantages, mainly in the requirement of readjustment for individual signal-noise levels. Eventually the QTH was changed for one less frequented by traffic and a diode limiter (page 91, Tenth Edition, Jones Handbook) It limits but does not incorporated. remove the noise; as noise is only occa-sional this is acceptable—for the present. **RF Gain on 28 mc.** The HRO 28 mc

RF Gain on 28 mc. The HRO 28 mc bandspread coil is required also to tune 30 to 14 mc on general coverage. To accomplish this and give satisfactory tracking a tertiary winding has been incorporated in the coils by the manufacturers. For 28-30 mc working on 21-30 mc coverage only, this results in a considerable loss of gain so



The modified HRO with the new sub-chassis in position ; the 100 kc oscillator is behind the output valve, and tubular metal-cased by-pass condensers stand in front of the 6AK5 shields. New calibration charts have been made for each set of coils.

"tear 'em up" and rewind the coils. Retain the oscillator coil as at present but rewind the RF and mixer coils on the lines suggested later. If the original valves are retained then the number of turns may have to be reduced. Easiest routine is to get the mixer coil right first and then rewind the RF coils exactly the same.

Second Channel Interference can be troublesome on 28 mc if a low IF is in use (455 kc in the HRO) and even two RF stages will not entirely remove it from local or exceptionally strong signals. The remedy is, however, quite simple and the HRO coils readily lend themselves to the modification of tapping the grid down from the "hot" ends of the secondary RF and mixer coils.

This arrangement was found necessary also at 14 mc in the more complete modification described later.

Re-valving

So much for the easy modifications each of which will considerably improve the performance of the receiver—particularly at 28-30 mc. Looking at the valves in the standard HRO an obvious thought towards improved gain is to change them for their more modern counterparts. An initial effort was made with a 6AC7 in the first RF stage but the result was an uncontrollable audio hoot. Reference to the HRO circuit diagram indicated the trouble as lack of decoupling. This was remedied and results were then a little more encouraging and the second RF valve was also changed for a 6AC7. The overall gain certainly went up but so did second channel trouble. It was at this stage that the grids were tapped down from the hot ends of the coils. A further change was made in favour of EF50's in the two RF stages but little improvement in performance was noted.

The next development centred around acquisition of several 6AK5's, but by this time the HRO chassis had suffered somewhat and to put the miniature valves in the original chassis positions would have thrown away the advantages of short leads in the RF circuits. So the two RF, mixer and 1st oscillator valves were removed and a strip constructed containing four 6AK5's, suitably placed to shorten wiring and including associated by-pass condensers. The circuit used was almost identical with that of the standard HRO, component values being suitably altered and decoupling provided to operate the first RF stage at 180 volts on the plate and the remaining 6AK5's at 150 volts; the 1st oscillator

was also stabilised with a VR150-30. Screen injection was retained to the mixer. Results on 28-30 mc were exceptionally good but some difficulty was experienced owing to pulling between first oscillator and mixer.

Further Improvement

The receiver functioned in this form until Christmas, 1947, and gave very satisfactory results, but it did not look pretty and there was still the pulling at the mixer stage. So dismantling was started once again. By this time the under-chassis looked a bit rough so the whole lot was stripped off, components removed and the condenser support attended to with a $\frac{1}{2}$ -in. cold steel chisel and 8-oz. hammer ! A coat of light grey paint improved the chassis appearance. A sub-chassis was built up to take the condenser and the front end valves, together with associated resistors, condensers and so on. A new one-piece coil contact strip was made and bolted to the sub-chassis, which in turn could be bolted down to the main chassis. In this manner the "front end" could be selfcontained and treated as a complete unit.

To overcome pulling, a 6SA7 was put in as the mixer; it had been intended to use the miniature equivalent 6BE6, but one could not be located. With the 6SA7, conversion gain and signal-noise ratio was not so good as with the 6AK5, but the pulling effect on the oscillator had disappeared. The first oscillator was changed to a 6C4 and its plate supply stabilised with a VR150-30. The HRO coil connections were also changed round somewhat to obtain reduced length of connecting leads.

Performance this time was equal to the all-through 6AK5 line-up, but the undesirable pulling effect between mixer and oscillator had largely been obviated. The first RF valve still operated at 180 volts on the plate and with fixed cathode bias. The second RF stage had 150 volts on the plate and a variable cathode bias resistor —a useful adjunct to vary gain without upsetting the S-meter operation. Remaining details in the circuit diagram of Fig. 1 are self-explanatory and readily adaptable to any similar receiver.

The two RF stages gave considerable effective gain but with grids connected to the "hot" ends of the coils second channel

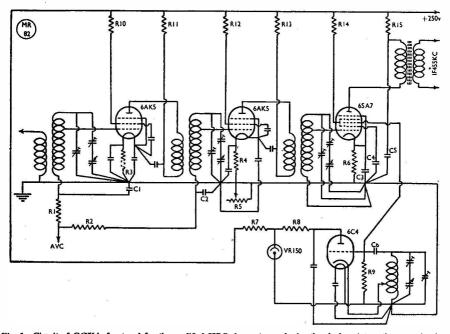


Fig. 1. Circuit of G6HL's front end for the modified HRO drawn to emphasise the single-point earth connection in each section. Pre-set trimmers are those already existing in the HRO coils; where not otherwise stated in the table of values alongside, all by-pass capacities are $005 \ \mu F$.

is troublesome at higher frequencies. However, this is easily overcome by tapping the grid one-third down the coils from the "hot" end. On 14 mc it was found that an untunable background noise was getting through to the IF stages and on removing the oscillator valve high-speed autosignals could be heard beating with amateur signals. The auto signal was a strong one just outside the band and was beating with signals in the band 455 kc away. This was also completely cured by tapping the grid down the coils.

Redesigned Coils

Having got the receiver working satisfactorily, further attention was given to the coils, which it was decided should provide band-spread only. The RF and mixer coils were rewound with a considerable increase in the number of turns. The 28-30 mc coils were increased from 5 turns, $\frac{1}{2}$ in. diameter, to 12 turns on a $\frac{1}{2}$ in. diameter former, with the grids tapped on at the ninth turns. The trimmers were rewired so that one provided band-set adjustment and the other in series with the main tuning condenser gave band-spread. In adjusting the coils, the main tuning condenser is set at 480 degrees and the HF edge of the band located using the band-set trimmer. The main condenser is then rotated to 40 degrees and the LF end of the band set up using the band-spread trimmer. Some readjustment of the band-set trimmer will now be necessary, the main condenser being returned to 480 degrees. Subsequently, a further small adjustment of the bandspread trimmer may be required. The result is to spread the band over most of the dial, but increasing the L/C ratio has also had the effect of opening the tuning scale out at the LF end of the band. If this is considered undesirable the L/C ratio (or alternatively the size of the main tuning condenser) must be reduced. Unfortunately the latter has the effect of spoiling the HRO coverage on MF. In

Table	of	Values

Fig. 1. HRO Front-End Stages as Modified
C1, C2, C4 = $01 \ \mu F$
$C_{3}, C_{5} = 0.1 \mu F$
$C6 = 100 \ \mu\mu F$
R1, R2 = 470,000 ohms
$R_{3}, R_{4} = 220 \text{ ohms}$
R5, R7, R15 = 5,000 ohms
R6 = 600 ohms
R8 = 20,000 ohms
R9 = 50.000 ohms
R10 = 25.000 ohms
R11 = 2.500 ohms
R12, R14 = 30,000 ohms
R13 = 3.000 ohms

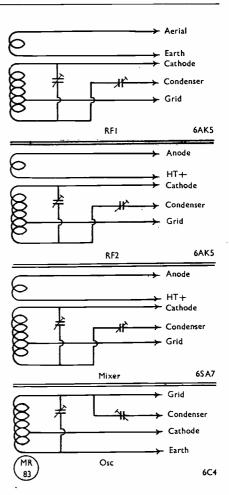


Fig. 2. Rearrangement of HRO coil connections, referring to one coil pack. For 14, 21 and 28 mc the grid tap is one-third the way down from the grid end, and on the grid end for frequencies below 14 mc; approximately double the original number of turns is used. The original oscillator, winding is retained for all bands.

any case, the open scale at the LF end of the band is advantageous for CW working.

A few other modifications have also been made to the receiver. A 100 kc oscillator has been installed which can be brought into operation by a panel switch and is used for locating band edges and checking calibration. The S-meter has been changed to a bridge in the plate feed of the IF strip and a front-panel zero setting control provided. AVC is taken from the input side of the last IF transformer and a separate diode used. Separate diodes (6H6) are employed for AVC second detector and noise limiter.

Further Improvement Possible

Results with the receiver are very satisfactory, but further changes are contemplated for the future and will be :

(*i*) Inclusion of 6AG5 in lieu of 6AK5 in the RF stages and increase of plate feed to 200 volts.

(*ii*) Change of 6SA7 to 6BE6 in the convertor stage.

(*iii*) Modification of the crystal filter to band pass 300 cycles and 3 kc.

The foregoing modifications have been applied to the HRO but are obviously adaptable to other pre-war commercially built receivers. However, before work is commenced the constructor (or should one say destructor) is well advised to refer back to an earlier paragraph. Consider carefully whether the modifications, when completed, are likely to give results in keeping with the requirements of the individual. In most cases, a 3 ·5 mc or 7 mc enthusiast will find little advantage in pulling an existing commercially built receiver to pieces—but for 28 mc, 21 mc or even 14 mc the story is very different and the labour involved well worth while.

Flexible Crystal-VF Oscillator

Describing a New Driver Circuit

By F. BUTLER, B.Sc., M.I.E.E.

In transmitter design, it is customary to employ quartz-crystal or variable-frequency oscillators as alternatives for the purpose of primary drive and frequency control. There are both technical and operational reasons for this functional separation, though in certain classes of equipment it is of advantage to be able to combine the two. It has been found possible to do this, using a circuit developed by the writer, a theoretical account of which has already been published. ("Series Resonant Crystal Oscillator," Wireless Engineer, June, 1946.)

It is the purpose of this article to give a simplified description of the new arrangement with sufficient practical detail to induce experimenters to give it a trial in comparison with more conventional circuits. The distinguishing feature of the new crystal oscillator is that it uses the series-resonant mode of vibration of the quartz plate, as against the more usual parallel-resonant mode. Before going into an explanation of the action of the oscillator, it is essential to understand the difference between these two modes.

It is possible to resolve into an equivalent electrical circuit and so to calculate the performance of most electro-mechanical apparatus, including telephones, loudspeakers, microphones, gramophone pickThe quest for new types of high-stability driver unit, capable of accurate calibration, goes on unendingly. Here are the details of an original arrangement, devised by the author, the application of which is of particular interest in the field of Amateur Radio.—Ed.

ups, sound-boxes and piezo-electric and magneto-striction devices. The vibration modes of a quartz plate are particularly simple to determine by this technique, and without going into unnecessary detail, it turns out that there are two principal modes, the characteristics of which are simulated respectively by the series and parallel resonances of a coil and condenser circuit of extremely high "Q." It transpires that the two oscillation modes occur at slightly different frequencies, the series resonance being a few parts in a thousand lower in frequency than the parallel mode. A further point emerges, in that the series-resonant frequency is not greatly affected by changes in the parallel capacity shunting the crystal, whereas, in the parallel case, there is an appreciable variation. For this reason, the series mode is almost always chosen for employment in oscillators of the highest precision. It is more usual for crystals to be operated in circuits of the Pierce or Miller type, or in some variation of them, so that crystals

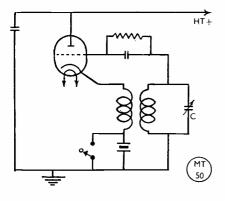


Fig. 1. Basic series-resonant crystal oscillator circuit as designed by the author.

are calibrated for the parallel-resonance operation which these employ. Though higher in absolute stability, the seriesresonant crystals will operate at lower values than the frequencies marked on the holders and they must be measured or recalibrated in the alternative circuits to be described. This operation is easily performed, using a heterodyne frequency meter.

Series-Resonant Oscillator Circuit

One of the commonest drive-circuits used in amateur practice is the electroncoupled oscillator. This is a version of the Hartley circuit in which the anode of the oscillator valve is earthed at RF, and the cathode is taken to a coupling coil or to a tap on the tuning coil, one end of which is earthed and the other taken to the valve grid, through a grid-leak and condenser auto-bias circuit. The tuning capacity normally shunts the whole of the main tuning coil. If a pentode or tetrode valve is used, a further parallel-tuned circuit may be connected in the anode circuit (the screen being earthed at RF) and used to select the fundamental or, more usually, some harmonic frequency, This circuit forms the variable-frequency oscillator to be described, and it is the basis of the series-resonant quartz oscillator, the circuit of which is given in Fig. 1.

It will be seen that this is a conventional cathode-coupled oscillator, with a quartz plate joined in series with the coupling coil. At series resonance, the impedance of a tuned LC circuit degenerates to a very low resistance, being practically that of the coil alone. The quartz plate, at its series resonance frequency, is almost a short

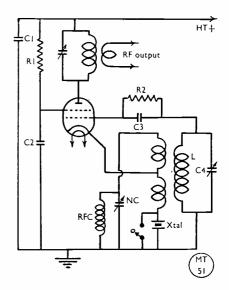


Fig. 2. Practical circuit derived from the original Butler oscillator, giving crystal or VFO operation at will.

Table of Values

Fig. 2. The Butler Oscillator

CI		$\cdot 002 \ \mu F$
C2		$\cdot 01 \ \mu F$
C 3		$100 \ \mu\mu F$
C4	=	500 $\mu\mu$ F
R1	=	50,000 ohms
R2	=	30,000 ohms

circuit and so permits sufficient feedback to sustain oscillation. The frequency is selected by the setting of the main tuning condenser C. Off resonance, the quartz plate simulates a high reactance, the feedback is altered in magnitude and phase, and oscillations stop. A milliammeter in the anode circuit shows a dip in current at the true resonant point, the rise on either side being almost symmetrical in form and quite different from the readings observed in the case of a Pierce or Miller circuit, where a markedly unsymmetrical characteristic is encountered. This tuning property is one very useful feature of the new circuit, and makes it extremely easy to set up on frequency.

To operate the system as a VFO it is sufficient to join a short-circuiting switch across the crystal.

The elementary arrangement in Fig. 1 suffers from one obvious and one more obscure disadvantage. In the first place, quartz is an insulator, and so the flow of anode current is prohibited. To avoid this an RF choke is connected across the crystal. The value of this choke is not at all critical.

There is another objection to the circuit as it stands. This is due to the capacity of the quartz holder, which may permit sufficient feed-back, at frequencies remote from the crystal resonance, to start selfoscillation. This defect is avoided by the use of a neutralising circuit, shown in Fig. 2. In this, the main tuned circuit LC is the same as in Fig. 1, the values being selected to cover the desired range of frequency. The coupling coil is centretapped, and a neutralising condenser, equal in maximum capacity to that of the crystal holder, is joined between one free end and earth. The other end of the coupling coil is connected to the quartz crystal. As before, the RF choke serves merely as a DC path for the valve anode current. A tetrode is shown, in the anode circuit of which is a second tuned circuit set to the fundamental, or preferably to some harmonic frequency.

Values and Tuning Procedure

In setting up an oscillator of this type, the first step is to choose a coil which will tune, with the main variable condenser, over the desired range. Each half of the coupled winding should include about one-fifth of the number of turns used on the main coil and should be well insulated from it. The neutralising condenser should normally be an air trimmer covering say 3-30 $\mu\mu F$.

To adjust the oscillator, first shortcircuit the anode coil, and with a meter in the HT lead, set the neutralising condenser about half-scale and tune the main variable condenser slowly through its range. A pronounced dip will be observed when the setting is correct. Note this reading, then search for spurious responses at other settings. These can be eliminated by trial adjustments of the neutralising condenser. If the tuned circuit covers an exceptionally wide range, it is possible that a harmonic response of the crystal will be excited. This must not be confused with some undesired feedback instability. Having adjusted the crystal circuit, remove the short-circuit on the anode coil and tune this circuit to resonance. Practically any tetrode valve and any type of crystal from 50 kc to 10 mc can be used in the circuit. With reasonable HT voltages, crystal current is low and the output and efficiency are both high. Grid leak and condenser values are normal, e.g., 30,000 ohms and 100 $\mu\mu$ F.

Multi-Crystal Operation

A remarkable property of the circuit is that a number of crystals can be employed simultaneously, all joined in parallel, without any form of switching. The desired frequency is selected merely by tuning the main condenser and watching for the separate dips in anode current. Naturally, the anode circuit will need re-tuning to each new frequency. Multicrystal operation requires only an increase in the setting of the neutralising condenser to allow for the increased total holder capacity. The crystal frequencies must not be very closely adjacent, or there will be some interaction. In any of the circuits described, VFO operation is secured by connecting a short-circuiting switch across the crystal, or bank of crystals. It is well to remember that VF oscillators of high stability should be operated with a large fixed padding capacity and a variable portion just large enough to sweep over the desired frequency range.

As a refinement, voltage-stabilised supplies can be used, but this is not normally required.

Frequency Measuring Applications

The form of oscillator described has its principal use as a driving source for an RF amplifier. In addition, it can be used in a signal generator or in a heterodyne frequency meter. For these applications, the tuned harmonic selection feature is not required, and a simple triode oscillator can be used. The possibility of working on one of a number of spot frequencies, with an easy change to variable-frequency control by the use of a single switch, makes the circuit extremely convenient in operation.

GERMAN LICENCES

Latest official information from Germany, dated September 20, is that no amateur licences have yet been issued to German nationals. The reason is that the German Economic Council has not yet presented to the Military Government the ordinance they were instructed to issue by September 1. Hence, there will be a further delay in licensing amateurs, and any German nationals to be heard on our bands are still pirates—more's the pity.

Compact Transmitting Aerial

The Beehive Twenty

By S. C. CLARK (G2FC)

POST-WAR Amateur Radio has found many operators using indoor aerial systems, possibly through the sheer necessity of living space. A dipole folded into a rectangle or square is sometimes employed, of which a good example was recently published in the *Short Wave Magazine* ("Indoor Aerials," p.112, April 1948).

Accordingly. experiments were carried out with an indoor half-wave aerial folded into a rectangle. It was then thought that a useful radiator could be designed by using only this portion and coiling the ends in such a way that the inductance and capacity would be sufficiently well distributed.

Practical Design

In practice a radiator 5 ft long was used, and the ends were coiled up in the form of a beehive with the last few inches left projecting horizontally (Fig. 1). Dural or aluminium tubing may be employed for the radiating portion and 12 or 14 SWG enamelled wire for the coils. The ideal conductor would be a thin hollow tube increasing in diameter towards the centre and tapering to a fine point at each end with a very low RF resistance. However, in practice the arrangement described seems to work quite well.

Resonating the System

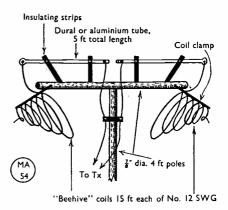
It will be understood that it is not easy to calculate the length of wire required for a given frequency. As a start the same length can be used as is normally required for a straight-wire aerial. A short stub may be temporarily connected to the centre, and a thermo-couple shorted across at different points for highest current will show whether more turns are needed on the coils. It was found that 15 ft of wire coiled in about 11 turns of ever decreasing diameter gave best results over the whole of the 14 mc band. The diameter of the first turn was 8 inches, making the total length of the aerial 35 ft. The problem of how to get out when facilities exist for an indoor aerial only bothers many operators, and deters some from coming on the air at all. That satisfactory results on our communication bands are possible with inside aerial systems has often been proved. Here is another suggestion in the same strain.—Ed,

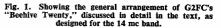
Matching

It will be found that it is not possible to feed the centre of the aerial with low impedance lines since owing to the short physical length of the radiator and the inductance and capacity distribution, quite a high RF voltage appears at the centre as well as high current values. Consequently, the end impedance is apparently much higher than the normal half-wave straight wire.

The simplest way of matching was found to be a single wire feed tapped at one end on the PA coil, the other tapped on to one of the "beehives." The tapping at the aerial end is very critical and a thermo-couple should be connected in the centre to show maximum current. A more balanced (and safer) system may be the usual twin-wire spaced 2 or 3 in apart feeding the centre, with a 3-turn coil coupled to the PA anode coil midway between the current and high voltage positions.

If it is essential to current feed, then the artificial tank circuit can be used (Fig. 2), though with some additional losses. It must be stressed that however the system is fed, an ammeter *must* be used to clicck the current actually obtained at the centre.





When a loose-coupled coil is employed, parallel or series tuning may be required depending on the length of feeder. The matching data given refer to relatively short feeder lengths, since the aerial was being used indoors near the transmitter.

Mechanical Mounting

The system was made entirely selfsupporting as shown in Fig. 1. Two 4-ft poles (broom handles from the local ironmonger) were screwed together, Tfashion, the radiator proper being mounted on strips of ebonite—alternatively, fairly long stand-off insulators may be used. The "beehive" coils are also clamped between two strips of insulating material and mounted at the ends of the T-piece. High grade insulation must be used owing to the high RF voltage that appears over the whole system.

Results

Under average Class-C amplifier conditions, the centre current will run .75 to 1.75 amps. for powers of 100 to 150 watts. There is considerable variation of current due to nearby capacity effects when the system is used indoors; and when set up in a very confined space, with the aerial turned to alter the directivity, retuning of the PA is necessary.

The aerial was tested out under very adverse conditions, being used in a small room and standing 4 ft from the floor near the operator, in a first-floor flat 22 ft above the ground and severely screened in all but one particular direction. Numerous 'phone and CW QSO's have been obtained under short- and mediumskip conditions ; it is unfortunate that it has not been possible to try the system out of doors, since it is believed that this aerial would give a good account of itself when erected under conditions similar to the more conventional types.

Further Experiments

It is not possible to use parasitic reflectors or directors, though two or more driven radiators may be used to obtain greater directivity, in and out of phase and in all the usual close-spaced driven element arrangements. Also, one or more elements may be used vertically where reasonable height can be obtained.

There is a great field for experiment with compact-aerials on other frequencies. It is thought that a 30 mc system might be scaled down even further. It is not intended to make any exaggerated claims for the arrangement described, but simply to suggest a system which may help those who have to operate in confined spaces for aerial erection.

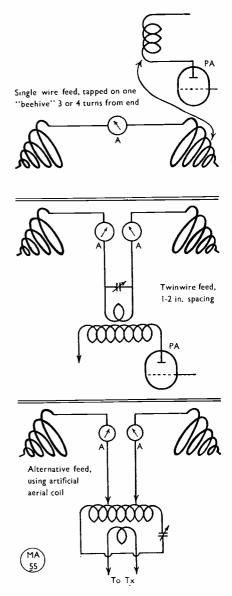


Fig. 2. Methods of feeding the "Beehive Twenty." If used with high power in the near vicinity of the operating position, G2FC remarks that RF burns are a danger.

Neutralising Tetrode Amplifiers

Cleaning Up the "Squiggers" in an RF Stage

By J. N. WALKER (G5JU)

THE subject of instability in beam tetrode RF power amplifiers has been ventilated to such an extent that one would think no more need be said about it. But one has only to listen on the amateur bands to realise that the importance of the point is not yet fully appreciated by many amateurs, who still unwittingly emit signals other than (and in addition to) the fundamental.

It is not the intention here to discuss parasitic oscillation of the VHF and low radio-frequency types. Suffice it to say that tests should always be made, when setting up a new transmitter, to ascertain if such parasitics are present and if any signs of them are found, steps be taken to eliminate them, using methods which are common knowledge.

Cause . .

To make our present point, let us assume a transmitter with a PA stage using an un-neutralised beam tetrode (or perhaps two in parallel or push-pull) of the 813, 807 or KT8 variety, with bias partly or wholly fixed so that, when not under drive, the anode current is zero.

Switch on the transmitter and adjust for normal excitation and load. Now, in all probability, a study of the emitted unmodulated signal on one's own receiver (with the RF gain backed off) and on the receivers of neighbouring stations, will indicate a single carrier, with clean edges and no spurious "squiggers." On the strength of this, the owner of the signal will probably be convinced (and not without reason) that he has succeeded in obtaining high stability and that, as the manufacturers usually state, "there is no necessity for neutralisation." All well and good. Or is it ?

To make quite sure, try this test: Without touching any tuning controls cut off the drive completely but leave normal voltages applied to the electrodes of the PA valve. Or rather, if high voltages are in use, it may be wiser to reduce at least the anode voltage to something like 60 per cent. of normal. It is popularly supposed that a beam tetrode, when operated in what appears to be a properly designed and laid out RF amplifying stage, does not require neutralising. If you think that, read these notes.—Ed.

Next, gradually reduce the bias voltage. Soon after a standing anode current is registered on the anode current meter, it is only too likely that the current will jump suddenly to a comparatively high value and grid current will also be indicated. The stage has, in fact, gone into selfoscillation.

Again look for the signal on your receiver. The books will tell you that, because of the altered operating conditions (particularly as regards phase) the tuned-plate tuned-grid circuit we are now considering will oscillate at a slightly different frequency when self-excited than when it is driven. Your receiver will confirm this fact. On the 14 mc band, for example, the difference may amount to 500 kc or even more, and the new frequency may lie *outside* the amateur band.

... and Effect

Now to the point. If the feedback is sufficient to allow self-oscillation to occur, the transmitter may be operating under what amounts to a "locked" condition. For a fraction of a second when the drive is applied, the PA self-oscillates but very rapidly comes into lock with the drive frequency.

There are two important effects when this happens. One is the interference caused by the actual sweep of 500 kc or so across the band (keeping to the 14 mc example). The other is that a transient of this nature in itself creates sub-harmonics over a wide frequency range and interference can be caused to receivers working on frequencies well removed from the transmitter fundamental—and that over a wide area if considerable power is employed.

Obviously, this effect will occur every time the key is pressed by a CW operator. Not so obviously, it will also occur if the carrier is heavily modulated, through the valve being inoperative for minute fractions of a second at negative peaks. So when you hear "funny noises" at one part of a band and find a local (or perhaps not so local) transmitter putting out a signal in another part of the band—or even another band—you will appreciate what is happening. It is then up to you to see that he knows about it—and also up to you to make quite sure that your *own* transmitter is not "playing up" in the same way.

If, when carrying out the foregoing test, self-oscillation does not take place before the anode current reaches a value such that the rated dissipation is not exceeded, do not be satisfied. Try rotating the anode and grid tuning condensers (the latter may, of course, be the anode tuning condenser of the preceding stage) to ensure that the stability is high *irrespective* of the settings of the tuning condensers. If self-oscillation is experienced, it will be just as necessary to eradicate it.

The Cure

The cure, obviously, is proper neutralisation, so that the stability is actually as well as apparently high.

Neutralisation is carried out exactly as with a triode amplifier, but by reason of the very much smaller capacity which has to be balanced out, the application is not so easy. A popular method with twin tetrode valves (of the QVO4/20 or 829 types) is to run well-insulated wires from the grids and permit them to lie near the opposing anodes, varying length and distance until neutralisation is correct. The writer approves (and uses) this method on the VHF's as it is desirable to keep the physical mass of metal to a minimum. At the same time, it must be admitted that it is something of a hit-or-miss arrangement and becomes more difficult to apply and adjust with valves of physically greater sizes.

Some means of making a definite adjustment is desirable and the writer has found the answer in the use of a modified

Another BC-453 Conversion

Operation with BC-348 or Eddystone 640

By L. A. LEAR

IN the September issue of the Short Wave Magazine, conversion of the BC-453 for use as a "Q5'er" was described in conjunction with a receiver having an IF within the range 190-550 kc. The purpose of these notes is to show how the BC-453 can be quite easily adapted for use with receivers such as the BC-348 or Eddystone Eddystone Cat. No. 481 neutralising condenser (two in a push-pull stage). The modification consists of the removal of the larger of the two cups and the reversal of the metal part which holds the screw plunger so that a wider-than-normal gap results.

The condenser must be mounted in such a way that the two connecting wires are screened from each other-otherwise the capacity between the wires is liable to be greater than that of the condenser! It is also desirable to keep the connecting wires short, particularly at the higher frequencies. There will usually be a metal screen separating the input and output circuits and it should not be difficult to fit the condenser in a position on this screen such that it is readily accessible for adjustment and fulfils the other conditions. The fixing screw should be of the countersunk type, when the possibility of flash-over is remote, even with a well-modulated 813. The circuit will take the normal form, with a split-stator tuning condenser in the anode circuit. The neutralising condenser should be adjusted in the direction which indicates a reduction of grid current under selfoscillatory conditions, and a quite definite setting will be found at which selfoscillation will not occur at any positions of the grid and anode tuning condensers.

On returning to the normal driven condition, with grid bias increased to its full value, it will probably be noticed that the grid current is a little less than it was in the unneutralised condition, which is accounted for by the removal of the positive feedback.

640, having IF's of 915 kc and 1600 kc respectively.

The Q5'er is first converted exactly as detailed by G2AO, and can be checked by tuning to 200 kc, the frequency of the Light Programme.

Now remove the screws at each end of the RF coil unit and pull the coil box off complete. The coils are of the plug-in type, each in a small aluminium can.

Commencing with the oscillator coil, marked with a blue spot, remove the four red-painted screws and withdraw the coil. Unsolder the outer end of the larger coil and carefully remove the requisite number of turns, as shown in Table 1 or 2 herewith.

The mixer coil, marked with a yellow spot, is treated in the same way, the turns being removed from the lower coil. The coupling coil is left as before. Next, take out the small moulded condenser C39 connected between pin 8 of V3 and the $3 \times .05 \,\mu\text{F}$ condenser on the side of the chassis.

Adjustment

Remove the outer top cover, after taking out all the plated screws on each side of the chassis, in order to obtain access to the trimmers. Connect HT and LT supplies and tune the set to an injected signal at the required IF. Next, peak the mixer by adjusting the trimmer nearest the aerial terminal. The aerial coil is peaked by means of the panel control marked "align input." If a signal generator is not available it is quite easy to align the unit on broadcast signals.

Band-spreading the Clapp

High-Stability Oscillator Modified

By R. T. REED (G2RX)

THE Clapp oscillator circuit described in QST for May, 1948, is quite outstanding for stability but rather unsuitable for band-spreading. Although it is suggested that this may be obtained by shunting a further capacity across the tuning condenser this will defeat the attempt to keep the tuning capacity small; it also upsets the stability and is difficult to adjust. However, with the modification shown herewith it is possible to arrange to spread the band as much as may be desired.

C1, the main tuning condenser, is about 0001 μ F; C2, the band-set condenser, is 100 $\mu\mu$ F and C3 about 50 $\mu\mu$ F, so that the circuit does not cease to oscillate when C2 is reduced to a low value. For the oscillator to function at 1.7 mc, L1 should be about 50 turns of 20-gauge wire spaced its own diameter on a 2-in. former of good quality. The tap for the tuning capacity C1 is

 Table 1

 APPROXIMATE FREQUENCY COVERAGE

 500-1200 kc

Coil	Number of turns removed
Oscillator	120
Mixer	145
Acrial	155

 Table 2

 APPROXIMATE FREQUENCY COVERAGE

 1000-1700 kc

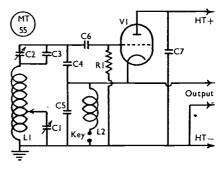
Coil	Number of turns removed
Oscillator	165
Mixer	193
Aerial	. 205

about 15 turns from the ground end and may easily be adjusted to give the amount of band-spread required.

Table of Values Modified Clapp Oscillator C4, C5 = 100 μμF, silver mica

 $C6 = \cdot 0001 \ \mu F$, mica

- $C7 = 01 \ \mu F$, mica R1 = 100,000 ohmas
- $L_2 = RFC$
- V1 = 6C5 or 6J5



Circuit devised by G2RX to obtain wider frequency coverage with the Clapp oscillator, which has exceptionally stable characteristics as a VFO driver.

To Ensure your Copy, Become a Direct Subscriber

Inexpensive Driver Unit

T9 VFO for the 25-Watter

By G. MOORFIELD (GW3DIX)

HAVING taken stock of the situation on initial licensing in February this large number of fellow amateurs—that although enthusiasm was available without limit, space and the "wherewithal" were not so plentiful ! A definite plan of attack had therefore to be formulated, and as far as a transmitter was concerned, a most satisfactory compromise was obtained in the construction and operation of the 25-watt rig described in the Short Wave Magazine for January 1947.

This transmitter achieved all that its designer claimed, besides being inexpensive and compact. But after an initial period during which as much as possible was done to attain a reasonable amount of practical experience in operation, a desire was felt for the ability to make use of those tantali ing "quiet spots" in the bands, which never seem to appear on the frequencies for which one's crystals are ground. Work was accordingly started on an 80-metre VFO unit in keeping with the requirements of the station, with the accent on economy, simplicity, and, most of all, stability and quality of note.

The result was the simple Hartleyconnected VFO, the circuit of which appears in Fig. 1. Its operation is so conventional as not to require further description. It might be noted, however, that the "high-C" tuned circuit does a very great deal towards producing a high quality note; indeed, in two months of constant operation on the 80-, 40-, and 20-metre bands, only two reports of T8 have been received, both on 20 metres from W's on nights when extremely bad conditions prevailed. All other reports have been consistently T9, including one very recently from a VK7.

Construction

One or two constructional details may be worth noting, and many will view with satisfaction the fact that one side of the tuned circuit is solidly earthed, thus making for ease of construction. But too This VFO driver was primarily designed for operation with the complete five-band 25-watt transmitter described in detail in our issue for January, 1947. GW3DIX's circuit is, of course, equally applicable to any transmitter capable of accepting VFO drive.—Ed.

much stress cannot be laid on the importance of taking all sub-chassis earth leads to one single earth tag, and attention to correct wiring layout and screening is essential. The only chassis deck components should be the valve, coil, and tuning condenser (which must have a good slow-motion drive) and a screening box should be constructed around these as well. The cathode tap should be taken to a spare pin on the former, which is as standard 4-pin plug-in type.

The capacity Cx consists of a silver mica condenser soldered across the pins of the coil holder; the value of this condenser will vary from rig to rig. Its function is to determine the limits of the band in which the VFO tunes, and in the prototype, with this capacity at 150 $\mu\mu F$, the unit tuned smoothly and accurately between 3.0 mc and 4.0 mc. Trial and error may be found necessary, however, before satisfactory coverage is obtained, but no undue difficulty should be experienced.

Keying

With the VFO driving the transmitter. keying may be arranged in any of the usual ways, but as the writer's particular interests devolve around break-in working. the oscillator itself is keyed, with eminently successful results. To do this, a separate and stabilised source of HT is necessary for the VFO, and the circuit employed is shown at Fig. 2. It should be noted that the value of R1 is very critical, and that shown has proved to give the best results. The voltage regulators S.130 (Cossor) have also been chosen as giving the most satisfactory regulation, and the key-up/ key-down currents are *identical* when the component types and values are as shown. The keying method at present in use is that commonly known as grid-blocking, by means of an old HT battery, but the solution to this problem is purely a matter of personal preference.

With the VFO in operation as described above, no drift, chirp, or ripple has ever been experienced on any of the bands, and ample drive is available at all times for the succeeding stages when the unit is substituted for the crystal oscillator circuit of the transmitter. An absorption wavemeter

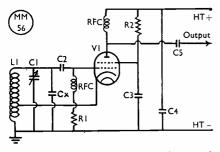


Fig. 1. The oscillator circuit for a VFO driver to work with the *Magazine* All-Band 25-Watt Transmitter. This oscillator design is by GW3DIX, who has been operating very successfully with the transmitter originally described by GW3ALE in our issue for January, 1947.

Table of Values

- Oscillator-Driver for 25-watt Transmitter Fig.1. $C1 = 100 \ \mu\mu F$
- C2, C5 = 100 $\mu\mu$ F, silver mica
 - $C3 = 0.1 \,\mu\text{F}, \text{mica}$ $C4 = 001 \,\mu\text{F}, \text{mica}$

 - Cx = See textR1 = 35,000 ohms R2 = 10,000 ohms

 - L1 = 16 turns 18 SWG enam., on standard 4-pin former : cathode tap 5 turns from earthy end
 - RFC = Transmitting type RF chokeV1 = 6V6GT

is of course an essential requirement, to ensure selection of the correct harmonic when tuning up.

The flexibility of operation possible with this unit makes its construction very much worth while, and other operators who have tried the circuit all agree that

CALL BOOK-SUMMER EDITION

This is another "monster production" of some 320 pages. The G's now listed total about 4,300 and include all those appearing in our "New QTH's" up to and including the June issue of the Magazine. This figure compares with 3,700 G's shown in the Summer 1939 edition ; of the latter total, however, about 1,000 were AA calls, i.e. holders of what were known before the war as non-radiating permits. On this basis, the increase in fully-licensed G's listed is about 1,600. But the Call Book is still over 2,000 behind with the British permits actually in issue at the present time. The Radio Amateur Call Book is obtainable on annual subscription only (four quarterly issues) through Dale International Publications, Ltd., 105 Bolsover Street, London, W.1, of whom all enquiries should be made.

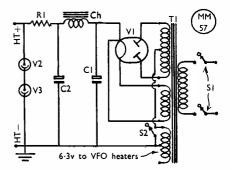


Fig. 2. A stabilised power supply unit suitable for running GW3DIX's VFO driver.

Table of Values

Fig. 2. Stabilised Power Unit

- C1 = 8µF, 600 v. wkng.
- $C2 = 16 \ \mu\text{F}, 600 \text{ v. wkng.}$ R1 = 3,000 ohms, 50-watt
- Ch = 10-henry 120 mA choke T1 = Transformer 350-0-350 volts, 80 mA, 5v.
 - and 6.3 v. c.t.
- S1 = Mains switchS2 = VFO on-off, HT
- V1 = U52
- V2, V3 = Cossor S130 voltage stabilizers

in practice it compares most favourably with that of some more complicated and expensive oscillators.

The writer would be interested to hear from anybody who is sufficiently interested to try out this VFO, and reports on resultant success (or otherwise) will be welcomed.

COLLECT YOUR CARDS !

Your call is here because we do not know your address for sending on the card(s). Please let us have a large stamped ad dressed envelope, with name and callsign; send to BCM/QSL, London, W.C.1; the cards will be forwarded on the next G clearance. And if you would like your address and call to appear in our "New QTH" section, please mention that at the same time.

G2BPF. 2COH, 2CNX, 2COC, 2FWM, 2HKR, 3AMD, 3AOJ, 3ASX, 3AZW, 3BMD, 3CLT, 3CWB, 3CZB, 3DBG, 3DEQ, 3DFE, 3DLF, 3DMM, 3DPE, 3DSZ, 3DTQ, 3DZR, 3EFR, 3EJN, 3FZ, 3OD, 4HM, 6AI, 6NJ, 8AU, 8BJ, 8DL, GC3EBU, GI2HUL, 2DAU 3BAH, GM3ASY, 3COQ, 3E 3DRX, GW2BLW, 3BJZ, 3CDP. 3DPL,

DX COMMENTARY ON CALLS HEARD, WORKED & QSL'd

It seems that the DX season is wide open once again, and all our DX bands are bearing a heavy load. Early Transatlantic contacts on 3.5 mc have already been made; 7 mc sees almost daily QSO's with W and VK; 14 mc covers the world, as usual; and as we write there are more ZL 'phones coming through on 28 mc than we have ever heard before. So take your choice—or for preference use all four of them.

With a view to awakening a little interest in this laudable object, the new DX table is being called "The Four-Band DX Club." Last month claims were requested of countries worked on the various bands, and quite a number of them have come in, as you will see. We propose to juggle with this little table each month; this month the contestants are listed merely in order of call-signs, but in future one of the bands, or the total, will be used to give the order of merit—and we shall not say which one.

Those of you who still show a "Zero" in one column had better hurry up and work something on this missing band, or you will no longer qualify for the "Four-Band DX Club."

No Grief, No Grievance

We really haven't the heart to expound any "Hot-Under-Collar" stuff this month, after reading a letter from G3AAE (Bournemouth). He writes "DX Commentary last month looked like war. Nothing but moans, groans, nasty remarks, distrust, envy and so on. If that is the 1948 spirit of Amateur Radio, I'll take up philately." Now, considering that the letters coming in for this feature are nearly always quite tolerant and friendly in tone, we have come to the conclusion that we must be the disillusioned and disgruntled ones. So we are going on a Course; we are going to forget DXchasing and just take what comes. We shall be pleasantly occupied by listening to the Parade of the Little Spivs every now and then, but we refuse to fight for our honour any longer. The 28 mc band is quite a pleasant spot to work in, even now, and we will make full use of it and leave 14 mc to the more aggressive types. And

By L. H. THOMAS, M.B.E. (G6QB)

we will not make things sound any worse than they are.

"More Detail, Less Blarney."

One of the regular correspondents weighs in with a remark containing a good deal of sense. He says, in effect, that he is no longer interested in reading that G9BF has worked KH6IJ KL7LE, ZD9AA and ZD2RGY. It merely makes him say "So what?" What he would like to know is when he worked them and on what frequency, so that he can get in there and work them himself. It is not proposed, on the strength of this one letter, to cut out all the gossipy stuff about what people have worked, but we would be glad if you

THE CQ DX CONTEST

We now have available the Rules and log-form for this Contest, reproduced by arrangement with CQ. If you are thinking of taking part, please send immediately a large stamped addressed envelope, with a card marked "CQ Contest Rules," to the Circulation Manager, Short Wave Magazine, Ltd., 49 Victoria Street, London, S.W.1. To prevent delay and confusion, it is essential to keep your request quite separate from any other correspondence—then we can let you have the rules by return; they are free of charge, of course.

would give more detail about *times* and *frequencies*. Neither is it intended that this Commentary shall gradually turn into a list of times and frequencies for catching DX stations, but those that are at all unusual will be welcomed and reproduced.

News From Overseas

ON4JW (Brussels) is awaiting his WAZ certificate, having worked his 40Z and 172C, of which 140 are confirmed—very nice work, too. He, with many others, has winkled out VU4AC (Laccadive Islands), of whom more details later.



G4HC, Colchester, runs a 25-watt outfit, CO 6V6-807, with an HRO receiver and 6,J7-6C5-P/P 6L6 modulator; the aerial is as described in our issue for February, 1939. G4HC is unusual in that AC is obtained from a 400-watt rotary converter run off the DC supply.

ON4JW adds that there are now about 210 ON's "officially" on the air.

G3CHN writes from Curacao to report on conditions in the Gulf of Mexico and the West Indies. On 7 mc, the only signal from Europe has been the BBC Overseas Service, but on 14 it is a full time job to keep track of all the CW. Regarding British 'phone, 'CHN comments on the "superlative" transmissions from G6BY and GM8MN; there are dozens more which can be recognised as English voices, but those two, he says, are always terrific. The 28 mc band has opened up since he wrote, so his comments on that are hardly worth quoting. 'CHN is bound for the U.K. and promises to listen on the LF bands from Bermuda onwards, so we may expect some interesting Calls Heard shortly.

ZC1CL (Amman) is increasing his score nicely and says that two more stations are now operating in T-J. They are ZC1FW and W2TEA/ZC1. 'CL says that he called "CQ Pacific" several times and had replies from all over the place, so he called "CQ Mars" and was pleased to get three replies. The Martian call-signs, he tells us, are allotted on a similar system to those on Earth, as G3xxx, UA3xx and I1xx came back! G3BRJ, formerly of Bath, has moved over to Singapore and hopes to be on the air from there shortly. His address is 120 Kings Avenue, H.M. Naval Base. G2CUR, in Kenya, has now officially collected the call VQ4CUR and operates nearly every day on 14, 28 and 58 mc, 'phone and CW.

ZB1AI went QRT some little time back and is now in the U.K. awaiting a G callsign. QTH is Sedbergh, Yorks. EP3H likewise went QRT for good on August 20, and hopes to be on again shortly "with an even more exotic call"—but he keeps the location dark. VS9AL (QTH given last month) is on the air but asks people *please* to refrain from calling him when he is in QSO with someone else (he adds that G's are pretty well behaved in this respect).

We recently mentioned the call-signs MD7QRQ, 7QRL and 7QRP and asked "could anyone allot worse calls?" In reference to this, a letter has arrived from the Middle East Services Radio Association, pointing out that such calls were not allotted, the stations quoted are operating illegally, and steps have been taken to trace them, close them down and confiscate their equipment. (So there should be some nice BC-610's going before long).

The MD2 series of call-signs has now gone into two letters—quite a long way in, in fact, as we have heard direct from MD2BU. He is not on the air yet, but asks us to advertise the call-sign and its legality.

ON4FT (Brussels) has had a letter from AR&AB, now on leave in France, saying that he has of course received heaps of QSL's for AC4AE, AC4AA and the other AC4 'phoneys who said "QSL via AR&AB". They are 'phoneys, and no return QSL will be forthcoming. But AR&AB is hanging on to the cards in case one of the said 'phoneys might possibly turn up to collect them !

G6NJ is now QRT in this country and will be on the air with a VQ4 call some time in the future.

VS1CR (Singapore) works under difficulties, having to pack his rig away every morning and bring it out again at night. The aerial, fortunately, remains up ! He says conditions have been very poor there, with static hitting the high spots.

VS2CJ (Johore) has been operating for nearly two months, and says that 14 mc now produces an S9 from the U.K. at about 2030 GMT. He runs 25 watts to an 807 and is looking for more G contacts in

ZONES WORKED LISTING POST-WAR

(Starting Figure : 30 Z)

Station	z.	с.	Station	z.	c.
'Ph ne and CW			'Phone and CW		
G8KP	40	179	G2YS	35 1	90
ON4JW	40	172			
G6OB	40	170	G5WC	34	110
G2ÅJ	40	167	G8PL	34	105
G2WW	40	163			
G3DO	40	159	G3DAH	33	103
G4CP	40	159	G5HH	33	92
G2AVP	40	142			
G3AAE	40	128	G3ACC	31	99
G8IP	40	119	G2BJY	31	96
	1				
D2KW	39	158	GM3CSM	30	78
G2VD	39	154	G3BNE	30	74
G3BI	39	131			
ON4MS	39	130	li i		
G4AR	39	128	'Phone	only	
G5CW	39	126	1 none	, on	y I
G3AAG	39	124		1	
G5MR	39	108	G2ZB	39	144
G6PJ	39	79			
			G3ZI	37	136
G3ATU	38	135	G3DO	37	123
G8KU	38	115			
G2AO	38	114	G6BW	36	130
		1	G2BXP	36	81
G3AKU	37	124	1		
G5FA	37	115	G8QX	34	113
G8LO	37	104	l.		
1			G3DAH	31	91
G6BB	36	99		1	
G2BXP	36	95	G2VJ	30	79
1			<u>n </u>	1	

spite of QRM from J2, J9, HL, KG6 and so on. VS2CJ's father is G6BW, who has a paragraph to himself farther on.

By a queer coincidence the next letter is from G3DBJ at Aden. *His* father is G6FS! 'DBJ sends quite a nice list of G's heard, but in view of the fact that they are on 14 and 28 mc we are not reprinting them. (Any heard on 7 or 3.5 however, would be more than welcome.)

D2KW (Berlin) is now restricted in power, but is working regularly on 3.5, 7 and 14 mc with QRP. Since he wrote official notification has been received of the licensing of the German (national) amateurs with the prefix DL; the power limitations are 50 and 25 watts and the licence conditions are based on our own. At the same time, we hear a rumour that the Russians are letting loose some stations in their Sector with the call-signs "US1, 2, 3" and so on, using unlimited power. Holders of the licences are said to be former members of the German Communist Party. Not having heard any of these US affairs up to the present, we refrain from comment.


Under-Cover de Luxe !

Direct from Germany comes information that the under-cover station DA7AA, which came on the air on October 24, 1947, has since achieved the following results : WAZ, WAS, WAC 90 times, and 132 Countries ! WAC was scored on 28, 14 and 7 mc, and very nearly on 3.5 as well. Once more, no comment.

Zonal Ambiguity

Last month we remarked that UAØPA was at Ulan, which, on our map, is in Zone 23. Since then we have been shown several of his QSL's, all clearly marked "Zone 18." This is bad news for G2VD (Watford) who was hoping that he might claim his 40th. 'VD, however, has been doing very well on 14 mc with FI8ZZ (1710), ZD9AA (2130). TG9JK (0550), EA8AO (2355) and many others. He also worked I1PL/M1, who was genuinely a portable in San Marino and does QSL his card is on our wall, and it is worded "Hello G6QB You have got a new country on 21/8/48...."

G2VD was not lucky with VU4AC but listened to several QSO's. QTH was given as Minikoi, Laccadive Islands, and VU4AC said he was unlicensed but would QSL. One little grouse from 'VD—the 28 mc band is 2000 kc wide, the CW operators use roughly one twentieth of it, but even *that* little bit is being encroached



The late Colonel Clair Foster, of Carmel, California, was one of America's most famous amateurs; here is a view of his station 6HM in 1925 (no official international prefix in those days !) with the 200-watt 45-metre transmitter often heard over here on an 0-V-1. The whole station was home-built, and batteries and heavy voltage regulators are much in evidence.

on by 'phones, who don't seem to think 95 per cent. of a band is sufficient for them. Why?

G3ATU (Sunderland) has been doing well, his high spot being the collection of

Station	z.	c.	Station	z.	c.
'Phone and CW			'Phone and CW		
G2EC	40	152	G2DFR	30	61
G3AAE	40	108	G5MR	30	43
G8KP	39	131	G2BJY	29	89
G4CP	39	136	G2AO	29	80
G8KP	39	131	G8LO	29	73
G3DO	39	118			
G2AVP	39	108	GM3CSM	28	69
G3BI	39	108	G3BNE	28	69
			G2BXP	28	66
G3ATU	38	114	0.000		
G2AJ	38	110	G6XX	25	52
G8IP	38	90	0.00		
			G5HH	25	62
G2VD	37	123	G3ACC	25	53
ZC1CL	36	109	'Phone	onl	.
G3AAG	36	103	FILOIR	; om	× ۱
			G3DO	35	98
G2WW	35	112	0.000		
G5FA	35	107	G3ZI	32	81
G2DC	35	92	G3DAH	31	86
G8KU	34	95	USDAN	51	
GSPL	34	95	G2BXP	28	65
	54	15	Gabril	~0	0.5
G3DAH	33	102	G2VJ	27	64
G4AR	31	88	G6CB	25	54
U T/ AAK		50		23	

1948 MARATHON (Starting Figure: 25 Z)

both VR5PL and VR2BD one morning. The latter, in particular, has been very consistent throughout the month—best time, 0800 GMT, frequency about 14050. Others from 'ATU were VP8AI (midnight, 14080) and XZ2TT (14100).

A 'Phone Record?

We have for a long time known that G2ZB (Boscombe) was doing great things on 28 mc 'phone, but we had not realised until his own note arrived that he only wants a UAØ in Zone 19 for WAZ ! On 28 mc 'phone G2ZB has worked 39Z and 144C (125 confirmed). He says this has been done without calling CQ DX on any occasion. Very fine work, we should say.

G3DAH (Herne Bay) was recently been on a trip which took in ZB1, ZB2, VS9, ZE2, VQ4, MD4, MD7, VU7 ST2, MD5 and SU ! He promises to let us hear more of this. (Has anyone "Visited All Zones" yet ?)

G5FA (London, N.11) has a hunch that he will be back on 7 mc ere long, judging by the state of the DX up there. All the same, he has acquired some nice new ones on 14. G3DO (Sutton Coldfield) now works with a 3-element rotary on 28 mc and a 2-element on 14. His grand total is up to 159 countries, and he reports that the QSL from ZC6LA (Israel) has arrived, also three cards from UAØKGA (all for the same contact !)

G2DFR (Newbury) breaks into the

	DX QTH's
C1BC	C. P. C. Wen, Box 409, Shanghai
EA8AN	J. R. S. Montero, Triana 76, Las Palmas, Canary Islands.
FO8A	Tahiti Radio Club, Papeete, Tahiti.
HC2KQ	Box 1453, Guayaquil, Ecuador.
HK1DZ	Box 59, Barranquilla, Colombia.
HP1BR	Bob Rowley, Box 1098, Panama, R.P.
HZ1A	c/o British Civil Air Mission, Taif, Saudi Arabia.
KG6CS	W. Roberts, VR-6, Navy 943, c/c FPO, San Francisco.
KH6LF	C. H. McInnis, Box 1377, Honolulu, T.H.
KW6AG	c/o C. A. A., Wake Island, Central Pacific.
KZ5MB	Staff-Sgt. V. H. Beaver, USAF, France Field, Canal Zone.
OA4AP	Cesar Benites, Box 538, Lima, Peru.
PJØX	H. J. Schrier, Naval Base, Parera, Curacao, N.W.I.
VP3ACS	Bill Garner, 184 AACS Sqdn., APO 857, c/o PM, Miami, Fla.
VQ4ALF	Box 3024, Mombasa, Kenya Colony.
VR2BD	RNZAF, Laucala Bay, Suva, Fiji.
VU2BF	N. Lane, R. Sigs., GHQ Sig., New Delhi.
XZ2TT	28 Windermere Road, Rangoon, Burma.
ZE2JK	Box 80, Umtali, Southern Rhodesia.

WAZ Lists and is probably unique in one respect. He works one band with one crystal only ! He sits permanently on 14090 with a full-wave aerial 33 feet high, and works the odd DX like KL7KV, KH6ES, UAØVB, YN1MH, CM2WD, ZD2RGY and PK4VD with 24 watts to an 807. Spivs, take note.

G3AKU (St. Ives) says he is sitting on 14050 waiting for VU4AC. He has collected ZP3AW and HP1BR, among others, with his 807 and 30 watts. 'AKU tells us that MP4BAB is VS9GT with his new call.

G3DCQ (London, E.4) describes himself as "one of those who plod quietly along and never do anything sensational. If DX comes my way I take it, but the aim of this station is to make every QSO 100 per cent. of intelligent conversation." (We can think of many worse aims than that.)

Funny one from G8OJ (Manchester) is EY1A, QTY given as "Malo." Other 14 mc DX included VS6AE, VS6BD, HL1BA, VS9AL, UN1AB and VR2BD.

Top Band DX?


G2YS (Coventry), sending in his score for the Four-Band DX Club, asks "Why

Voice From The Past

G2DC (Bulford) is a very old-timer who has just completed a year in England and seven months on the air after being away for ten years. (We worked him as "Y-DCR" in India 'way back about 1927-8!) In his seven months he has acquired 35Z and 92C, and he says that he *prefers* to be a G station. He finds it refreshing to have to get down to competitive work rather than just sit at the key and "send a CQ now and then to keep the QSO's going."

GW3ECH (Trecwn), having had histicket for one week, comes on parade with 18 countries including W, PY and YV, mostly with 25 watts on 14 mc. He hopes to hand in some "juicier" ones, as he says, next month.

G3AGQ (Benson) wishes WAZ, DXCC and so on had never been invented ! He says that every time he leaves the comparative calm of 7 mc for 14 he becomes disgusted and goes back. In any case, he has been working VK's and ZL's on 7 mc.



'AGQ suggests that when 21 mc is opened up and the inevitable marathon starts, 14 mc may become more matey again. We still think the only way is to use 'em all and take what comes. As regards the Competitive Stuff, it is intended to continue the WAZ Listing and the Four-Band DX Club, which we should like to see on the increase. After that, anyone can invent competitions, but we don't propose to join in. (We await, with interest, a competition for the First YL to WAZ on 1.7 mc.)

From G8PL (London, N.W.3) comes the remark that a very pleasant feature of early-morning DX on 14 mc has been the relative absence of W's. We have noticed that, too. One morning there was literally nothing on the band but VR2BD, VR5PL, and a few KL7's—but that was when "Aurora conditions" were in evidence. KH6IJ comes up every morning at about 0800 with a crash, and about one morning in two the VK's and ZL's are good. But W's (even 6's and 7's) are rare. Now and then, as 'PL says, TI, OA, and CM make a surprise appearance, as does the odd VE8.

G3BDQ (St. Leonards) is on the air with a 2-element fixed beam "in the backyard," the reflector-director ending just inside the shack with a shorting link to change its properties. On this strange

Station	Countries Worked						
	3.5	7	14	28	Total	Power	
G2VD	15	27	146	48	154	150	
G2VJ	4	6	48	36	79	25/150	
G2YS	18	21	89	12	90	150	
G3AGQ	18	33	18		44	50	
G3AKU	21	10	121		124	30	
G3ATU	21	27	125	32	125	10/150	
G3BDQ	9	12	101		101	25/150	
G3CSE	26	34	56	—	60	15	
G3DCQ	15	20	10	_	26	25	
G3DO	10	14	132	82	159	150	
G5WC	1	43	110	12	112	18/45	
G6QB	26	48	138	103	170	150	
G8LO	10	27	104	10	104	150	

FOUR-BAND DX CLUB

Note: Next month only those will be listed who can enter a figure in *all four* columns.

array he has collected VP5AS, ZD1LQ/ EL, EK1FP, PJ8XP, AP4A and other DX —so it does work—but in what direction?

Very small Hot-Under-Collar comment from G3AAG (Richmond). He had just suffered from 49 minutes of "tuning-up" on his frequency by an unidentified station, and was waiting to see if a call-sign emerged, when he wrote his letter. At the time his temperature was such that if the station was within reasonable distance of London he was assured of a personal QSO at very short notice. 'AAG was attempting to work FY8AD and FM8AD at the time this particular pest started up, and consequently his remarks about people who (a) tune-up on the air with DX coming in and (b) don't give a call-sign, and (c) don't listen on the frequency are somewhat pointed. And quite right, too. Anyone like that should be deprived of his ticket for a year, if not for good.

QRP Achievements

G6NB (Chertsey) went on holiday with a portable rig. The PA was an EF50 with less than 5 watts input, but it worked CN, EP, LU, KP4, CP, VE3, W2, W8 and VK. Some of them were on 'phone with cathode modulation ! ZS1T was worked on 28 mc 'phone, and the total bag was 36 countries in a week. 'NB is back home with 150 watts, but is quite certain that he won't do any better.

G5WC (London, S.E.19) asks what we are to do about Zone 26 "now that there are no XZ's on the air." Funnily enough, we worked XZ2EM on the day his letter arrived. And XZ2TT's QTH appears in the list. G5WC would very much like to know the whereabouts of Ken Vickery, ex-VS1AE—can anyone help?

Another Good Man Gone . . .

Ben Wallich of G6BW (Churchill, Som.) is on his way to New Zealand, and will be on the air with a ZL call as soon as he can, manage it. We hope to hear of his doings very soon. One of his last jobs was the removal of 8,300 QSL cards from the walls and ceiling of the shack ! But he will soon be putting some new ones up.

Pirates' Corner

G2FST (Oldham) is receiving cards for 7 and 14 mc 'phone, which he does not use G2FKS (London, S.E.6) is also getting them for 14 mc contacts, and he is not at present on the band.... Both suggest that the persons concerned might choose different calls or, better still, get some of their own.

G3AKO (Tiverton) makes an excellent

suggestion-a weekend of operating minus CQ calls. He reminds that ex-marine 115 operators well know the value of the International Three Minute Silence every halfhour, which used to show up the astounding DX possibilities of 600 metres. The CQless week-end might be very difficult to arrange but if we could guarantee, for instance, that everyone reading this Commentary would co-operate that would be quite something.

 $G2FT\bar{K}$ (Coventry) is still working the DX on 7 mc and says


that most of the trouble on the band lies with the operators. (Isn't that true of all the others too?) 'FTK has worked EK, OX, PY, ZL, SU, and many others to give a total of 37 countries on 7 mc.

CQ DX Contest

Copies of the rules for this Contest are now available from us. If you intend to enter, send a stamped addressed envelope right away to 49 Victoria Street, London, S.W.1, with a card marked "CQ Contest Forms" and please keep the application quite separate from any other correspondence. The dates are October 30, 0200 GMT to November 1, 0200 GMT for the 'Phone Contest, and November 6, 0200 GMT to November 8, 0200 GMT for the CW Contest. Note that CQ'Sown schedule erroneously refers to November 1 and November 8 as Sundays, but they are, of course, the two Mondays on which the Contest ceases at two in the morning !

Quickies

A listener in Durham reports an interesting phenomenon on 28 mc, whereby two G stations, one with a punk receiver and the other with a punk transmitter, assist one another to work DX.... G6BB (Streatham) worked VK3NC, who was using 6 watts to a rhombic and was the loudest VK on the band....G3DER (Compton Bassett) has winkled out RY5RI, UA1KEC (Franz Josef Land), OY3IGO, LX1FR and YU7RR—not DX, as he says, but all nice ones....



If you hear or work ZL1GW, Arapui, New Zealand, this is a view of the station and its operator. He is a 28 mc man with a 3-element beam and a 3-stage 100-watt transmitter using an HK54 final; the Rx is a 361A.

ZD4AM is again *en route* for the Gold Coast....

G3DCC (London, N.8) now uses a folded dipole with a 17-foot top and the rest hanging down, and has worked quite a good lot of DX on it ... G6QB (Bexhill) raised FO8A (T8, chirpy, 14100) at 0830 on the day of writing this. He sounded extremely phoney, but we worked ZL2BD just afterwards and he said the FO was perfectly genuine—he has his QSL. But why did no one else call the FO? QTH in panel.... "KC51" is YR51; "KD4AW" is D4AWK. But who, or what is YQ5E?

Deadline for next month's reports is first post, October 13, at Short Wave Magazine, 49 Victoria Street, London, S.W.I. Look at that Four-Band DX Club Table, and if you're not already in it, there's a vacancy for you next month. If everybody tries to use four bands there may be more room on all of them at any given time ! (That's not logical, but we don't mind). 73, BCNU, and Good Hunting.

GET IT REGULARLY !

And on time ! We can mail you your copy of the Short Wave Magazine direct by post on publication day—the first Wednesday of the month—for 20s. a year of twelve issues, post free. And for 22s. we can send it to any address overseas for twelve months. Write the Circulation Manager, Short Wave Magazine, Ltd., 49 Victoria Street, London, S.W.1. A direct subscription saves time, money and trouble.

More on the "AT" Code

A Reply to Criticisms

By W. OLIVER (G3XT)

A T long last, a worthwhile criticism on the AT Code! As you may have seen on p. 327 of the July issue of the Short Wave Magazine, it comes from G3ANQ. He is the first operator, among all those who have commented on the AT Code, to put forward an argument against it that will even bear consideration.

The questions involved go deeper than a mere discussion on the *pros* and *cons* of two different procedure codes; they involve points which are of importance to the continuance of amateur operating under the present-day conditions of everincreasing interference. That is why I feel justified in prolonging the discussion !

Moreover, G3ANQ's comments have brought to light several grounds for possible misunderstanding, which may have deterred other operators also from using the new AT Code. So I will start by clearing these up.

Using Both Codes

G3ANQ, in common with some other operators, seems to have missed the point of the AT Code. It was never designed to be a complete substitute for the Q Code; I never claimed that the meanings of all the AT signs were entirely new, original or not covered by any other code. Nor did I ever suggest that any operator had got to make a choice between total use of the AT Code and total use of the Q Code.

My intention was that both codes should be used side-by-side where necessary, but that the AT Code, being designed expressly for the needs of amateurs, gradually supersede the Q Code for purposes where the Q Code is more cumbersome, less effective, harder to remember, liable to misuse, less explicit and altogether less convenient than the short and snappy AT Code.

GJANQ says "there is no need to create a fresh code for this purpose, of which 13 items are direct duplicates of existing Q signals." But he overlooks the fact that the AT abbreviations are shorter and quicker to send in Morse than the corresponding Q code signs, thus eliminating The AT Code, devised by G3XT, was first discussed by him in our issue for February, 1948. We asked for a general opinion on it, and of those who commented about half—nearly all newly-licen: ed operators—were "for" the ATC. Here, G3XT argues some of the criticisms which have been received, in particular G3ANQ's article in our July issue. The whole matter having now been thoroughly ventilated, from this point we propose to let it rest, though recommending that the AT Code be given a fair trial. The full list of abbreviations and meanings appeared on p. 731 of the February Short Wave Magazine.—Ed,

superfluous signalling and consequent interference; and, unlike the Q abbreviations, the ATC meanings are "self-evident."

Misusing the Q Code

G3ANQ freely admits that modern amateurs "know little of the symbols or application of the Q Code." That is true. For every amateur who uses the Q Code properly, there are scores who misuse it. Take but one example : the sign "QRT" in its proper sense is a peremptory order to stop transmitting. One hears it used on the shipping bands when distress traffic is being passed and some operator, not realising that an SOS has gone out, unwittingly comes on and causes interference. A coastal station will tell him in effect, to "Shut up" by sending the sign "QRT SOS."

But the vast majority of amateur stations send QRT as an indication that *they* are about to close down. I have heard several first-class operators misusing it in this way.

The AT Code was not drawn up hurriedly or thoughtlessly. The idea was first conceived before the war, and the final form of the new code, published in the February 1948 issue of the Short Wave Magazine, was a carefully thought-out system for conveying, as concisely and clearly as possible, the whole of the information contained in normal amateur routine messages. To make the code so short and simple that every operator, beginners, absolute could including memorise it quickly and easily, I restricted myself to 26 abbreviations—one for each letter of the alphabet and made them all self-evident.

Advantages of AT Code

I claim—and no one has yet been able to disprove it—that the AT Code, intelligently used, meets ordinary amateur needs for routine messages and normal procedure. I claim also that no other code has yet been devised which does this with such ease, speed and simplicity. Moreover, I claim that the whole of the AT Code can be learnt as easily, and perhaps remembered m ore easily, than the 24 miscellaneous ab breviations in the list appended to G3ANQ's comment.

G3ANQ includes in his list a number of Q abbreviations which are hardly ever heard on the amateur bands, and when I have tried using any of them myself, I have immediately found that they have caused confusion, mainly due to the fact that so few amateurs know them.

"999" Redundant ?

A number of competent commercial operators have suggested to me that the complete and proper use of the Q Code by amateurs would fulfil all needs and render the AT Code redundant. To this I would reply that the complete and proper observance of the law by everyone in the country would render the police force redundant !

So if one disregards counsels of perfection and comes down to earth with a grasp of present reality—taking things as they are and not as they might be—it is perfectly evident that existing amateur procedure, including the use and misuse of the cumbersome Q Code (designed for cleared commercial channels and not on our overcrowded bands) leaves much to be desired.

As for the shortened (two-letter) Q Code advocated by G3ANQ, this would probably cause even greater confusion. The shortened form of QGE, for instance, could be mistaken for the amateur abbreviation "GE" ("Good evening !"); that of QTU could be mistaken for "Thank you" and so on. Moreover, some of the miscellaneous two-letter abbreviations appended in G3ANQ's list are identical with the shortened Q Code ones, but totally different in meaning—for example, TR and QTR. *What* a muddle !

G3ANQ claims that the versatile use of these abbreviations is one of the fine arts of operating. I would say that carrying six or eight men, standing on each other's shoulders, on one motor-cycle is one of the fine arts of travel, and is practised successfully by highly-trained despatch riders in the arena at a military tournament. But as a versatile accomplishment for the ordinary motorist who wants to take the XYL and small chirps out on the public roads, it is best left alone.

Another criticism of the AT Code put forward by G3ANQ is that it perpetuates the "oddities" which have become a tradition of Amateur Radio. For instance, he claims that "R" ("Received") is an *exact* equivalent of ATP. Oh, no ! it isn't—not by a long way ! The commercial operator is probably only concerned with whether his message has been received complete at the other end. He is not particularly interested in whether the receiving operator was able to copy it with perfect ease, or whether he had to stop the clock, hold his breath and kick the cat to prevent it purring while he was straining his ears to hear the signals.

"R" simply means that the message has been received intact and that no repetition is required. But "ATP" means that perfect copy has been obtained with ease. It is equivalent to "R OK SOLID FB" and much briefer !

No Valid Criticisms

In drawing up the AT Code, I tried to think of every possible drawback, difficulty and criticism that might arise. So far, the criticisms have been negligible and the really valid ones practically *nil*. Despite this, the fact remains that the AT Code has not yet proved popular with the majority of amateurs. About fifty per cent. seem to be against its adoption. If they can find no valid points of criticism, why won't they use it?

I think the main reasons are apathy and long-standing habit which makes them stick to the Q Code; and a shyness about trying anything "different" or unorthodox. I still believe that the vast majority who are not in favour of the code have rejected it without a fair trial, and possibly without any trial at all. Why not learn it, try it out on the air, and then form a sound practical judgment on whether to use it in future?

TAYLOR SECTOR INSTRUMENTS

Their new sector-shape instruments achieve small size with a long, clear scale; modern in design and in attractive moulded cases, they are well suited to set off any equipment for which good appearance is a factor. A wide choice in moving-coil, moving-iron and thermocouple types, in all ranges, is being made available in the new shape.

Not All Fun

Avoid That Nervous Breakdown !

By N. F. JOLY (G3FNJ) (ex-SV1RX)

ON many occasions during the last twelve years when I have operated a station from Greece—still a relatively "rare" country—I have had the fellow at the other end telling me something like this : "How lucky you are to have a rare call and just sit back and listen to the whole band calling you."

Many operators who have had the experience will agree that this is a very

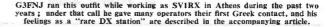
rash and thoughtless statement, and will nod their heads in sympathy with me. One or two examples will serve to illustrate my point, but before giving them I should like to sav that I doubt whether G6QB, in his June "DX Commentary," knew how near he was to the truth when he said : "Watch the others collecting their nervous breakdowns and duodenal ulcers, but take it easy vourself."


I have not had a nervousbreakdown but I have certainly developed a duodenal ulcer during the last six months which has been caused, I am sure (and so is my doctor). by high nervous tension arising from chasing DX, especially during meals frequently consisting of a hasty snack swallowed at the operating position with one hand on the key--and long sleepless nights after a full day's hard work at the office. And of course my "luck" in being a "rare DX station."

"It's nice to get up in

Read this, and think of all the rare DX stations you have ever tried to work. The writer of this article is a G3 himself now, and in twelve months' time will be able to give us his impressions from a different view-point ! -Ed.

the morning, but it's nicer to stay in bed," wrote a realistic song-writer many years ago. Yet the indescribable urge to work early-morning DX has often given me the energy and determination to throw off the bed-clothes, put my head under the cold water tap and then totter sleepily on to the air. Through the cobwebs of lingering sleep I listen on the band and hear some of that weak and watery stuff. For a moment I waver, playing with the idea of crawling back into my still warm bed. But there may be something interesting coming through, so I take another listen over the band.





 $\langle \rangle$

DX, Pse !

Suddenly I am wide awake ! There, as large as life, is VR6AA coming through at R9 plus (well, S6 on the meter). He's working W1FH so it's no good waiting to skip seems to be prevailing, and hush, there is no European QRM. The time in Athens is 04.45 (02.45 GMT) so who could be mad enough to be up at this unearthly hour? I have the band to myself! A few precious minutes are lost while I listen for some faint CQ which will make the blood in my veins QRQ. But I don't hear it, and as the Europeans can't hear me (or so I think) I start a two-minute CQ DX at about 8 w.p.m. signing my "rare" call frequently. The least I can hope for is to hook a VR5 or even a ZK1. Yes, two faint signals are there, calling SV1RX slowly—intolerably slowly. How stupid they are, why don't they sign before something happens and I am unable to get their call. I keep dodging from one to the other, while my hair turns visibly grey, wondering who will sign first. Fortunately one is sending a little faster than the other, so just as I hear him starting my call for what seems like the hundredth time, I listen to the slow one who signs after two minutes-G3 blank blank *blank. By a miracle I do not burst a blood vessel but tune hurriedly to my last hope, the fast one. He is already in the middle of his call and I listen with bated breath for him to repeat it so that I should get the prefix. Yes, you're right, it is an OK1.

Keeping Calm

But I must not lose my temper. Good amateurs don't lose their temper (?). I try another method. I QSY to a quiet spot on the band (ha ! ha !) and put out a snappy CQ DX on the bug at 20 w.p.m. concluding, not with my call, but with the very clear and definite request : "Not European stations pse DX only pse K," and land another G3-plus-three who thinks he's starting the day well by snagging his first SV while all the other G's are still in bed. And so it goes on. Right through the

And so it goes on. Right through the night, during the eight months of the year when they come through on 14 mc, the W's have frequently driven me crackers. If 1 heard a station. that several dozen W's were not calling smack on his frequency, and gave him a shout, the moment I went over to listen. they would start calling *me* on the DX station's frequency, without at least giving me the satisfaction of knowing that he did come back to me, even if they wouldn't let me work him. Yes, it's not all fun, I assure you.

XTAL XCHANGE

Following are this month's offerings. Negotiations should be conducted direct. Insertions for this space, which are free in respect of *exchanges of crystals only*, should be sent in on a separate slip set out as below, and headed "Xtal Xchange—Free Insertion."

- G2DDM. 34 Birch Avenue, Romiley, Cheshire. Has QCC Type P crystal, 7070 kc, mounted. Wants similar 3750 kc, or near.
- G2DUZ, 1 Munster Avenue, Bispham, Blackpool, Lancs.

Has 1882 kc Edison crystal in low-loss holder. Wants 7050-7150 kc crystal in holder.

GI3BVB, Cosy Lodge, Culmore Road, Londonderry, N.I.

Has 500 kc crystal, holdered. Wants similar 100 kc bar.

G3DJQ, 131 Church Lane, Birmingham, 20.

Has 1736, 3580, 7024 and 7059 kc crystals, all mounted, $\frac{3}{4}$ -in, pin spacing. Wants any frequencies 3500-3535 or 7312-7500 kc.

- G3DKR, 2 Chestnut Close, Southgate, London, N.14. Has QCC 3594 kc crystal, mounted. Wants any frequency in 1.7 mc band.
- GW3DOF, 29 Victoria Street, Cwmbran, Mon.. S. Wales.

Has dual frequency 7275-7290 kc crystal unit, thermostatic 6.3v. heater, octal base fitting. Wants two crystals, $\frac{3}{4}$ -in, pin spacing, in CW area 7 mc band.

GW3ECH. 28 Rectory Road, Trecwn, Pembs., W. Wales.

Has 7280, 7310, 7360, 8360, 8410 and 8610 kc crystals, $\frac{3}{4}$ -in, pin spacing: 1000 kc, $\frac{1}{4}$ -in, : and 1000 kc, octal mounting. Wants any frequency in 1.7 mc band, 3500-3530 kc, and near 7010 kc.

G8GG, 25 Abbey Road, Blackpool S.S., Lancs. Has 7040 kc crystal, mounted. Wants similar crystal 1750-1800 or 1860-1930 kc.

1

The Short Wave Magazine Covers the Whole Field of Amateur Radio

Crystallizing the Type 27 Converter

Obtaining High Stability and Improving Bandspread

By I. PAUL (G3CYY)

HAVING used a Type 27 converter on five metres for several months the writer came to the conclusion that it was a very sensitive receiver that suffered from drift and lack of band spread.

By using a high stability fixed oscillator and tuning the intermediate frequency (the main receiver) these disadvantages are overcome. There are, however, a few snags which these notes may help prospective constructors to avoid.

General Design

The big difficulty was the necessity to screen the main receiver (a BC-348) from direct pick up on the intermediate frequency. To overcome this it may be necessary in some receivers to insert RF chokes and by-pass condensers in the power supply leads if an external power pack is used, or in the mains lead if the pack is internal.

It is strongly advised that the oscillator unit be constructed on a separate completely screened chassis, since the writer's first unit (which was squeezed into the back of the Type 27) resulted in all harmonics of the crystal frequency being injected into the frequency changer, thus causing signals to be heard which were neither in the 58.5 mc band nor on the intermediate frequency !

The IF coil in the RF unit appears to have a band-width of about 2 mc and in the writer's version the centre of the band was on 7 mc. It was therefore decided to make 7 mc the IF for a signal on 59 mc. This indicated an oscillator frequency of 59 mc \pm 7 mc and since it was desired to make the HF end of the scale on the BC-348 the HF end of the 58.5 mc band the 52 mc frequency was chosen. If it is required to cover a wider range than 2 mc the IF coil should be replaced by a standard short wave choke.

As it was also desirable that the 59 mc point should correspond exactly with the 7 mc point on the BC-348 dial (in order that frequencies could be read directly) it followed that the crystal frequency had to be an exact division of 52 mc. A search in the crystal box brought forth a 5,730 kc crystal which was ground to 5,777 7 kc,

Here is yet another valuable modification for the now-famous Type 27 Converter, making it into a VHF receiver unit of high efficiency. G4LX adds a note on the application of G3CYY's method to the Type 25 equipment.—Ed,

the 9th harmonic of which is 52 mc. If it is not desired to read frequencies directly, there is no need to grind a crystal; for instance, the 5730 kc crystal could have been used, its 9th harmonic being 51-570 mc which would give an IF of 7430 kc for a signal frequency of 59 mc.

The crystal frequency should of course be chosen so that none of its own harmonics fall in the 58.5-60 mc region.

The Circuit

EF50's were the obvious choice for oscillator and frequency multiplier stages because of their efficiency and economy in HT current. Two of these valves are used in a trebling-tritet-into-trebler combination. All parts are standard receiving types, the tuning condensers being type ASP 30 $\mu\mu$ F air dielectric trimmers. All coils are wound on 4-in. diameter formers. and the whole unit is constructed on a chassis measuring $3\frac{1}{2}$ in. $\times 5$ in. $\times 2$ in. To ensure complete isolation of the 52 mc frequency from the other harmonics twotuned circuits are used, one inside the oscillator box and the other in the converter. These circuits are link coupled by means of light flexible co-axial cable, and a single turn loop around the earthy ends of both coils. The heater choke may be unnecessary in some cases, but was found to be an advantage in suppressing beat notes in the receiver; it is made of about 30 turns of 20 SWG wound round an iron-dust core. The supply and output leads from the oscillator were formed into a cable and connected to a four-pin valve base which plugs into the back of the Type 27.

Modifications to the Type 27

A 1¹/₅ in. diameter hole was cut in the back of the converter to take the holder

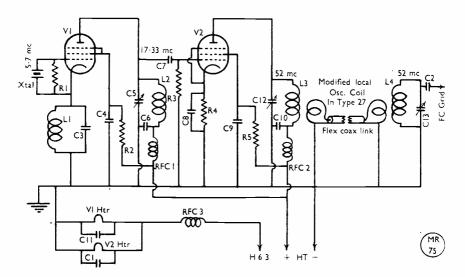


Fig. 1. G3CYY's circuit for a 52 mc local oscillator unit for the Type 27 converter. Such a unit can be used with any other kind of VHF converter with a 7 mc IF, or the IF of the converter itself can be changed.

for the four-pin base. Wires were run from this holder to the HT and heater connections on the back of the Jones plug and a thick earth wire to one of the bolts securing the metal screen above the chassis. The link circuit was extended from the four-pin valve holder through one of the holes in the chassis to the oscillator coil. If the coils have not been modified they should be rewound to the usual 64 turns on the oscillator and $7\frac{1}{4}$ turns on the RF and FC coils.

The 20 $\mu\mu$ F oscillator grid condenser and the connection from the bottom of the oscillator coil to the tuning condenser were removed. This latter coil ending was then connected to the earth tag beside the sub-chassis 4-21 $\mu\mu$ F trimmer. This left the oscillator coil tuned by this trimmer with one end earthed and the other connected to the FC grid via the 2 $\mu\mu$ F injection condenser. A one-turn link was then wound around the earthy end of the coil, and connected one side to earth and the other to the centre of the oscillator input cable.

Lining Up

The first step is to make sure that the crystal is oscillating; this can be done by tuning to the fundamental on the station receiver and listening for the beat note. Should there be no oscillation when the

Table of Values

Fig. 1.	Oscillator unit for the Type 27
C3 = C4, C11 = C5, C12 = C7 = C10 =	= $2 \mu \mu F$ (existing FC grid condenser) = $100 \mu \mu F$ = $001 \mu F$
R2 = R4 =	= 100,000 ohms ½ watt = 25,000 ohms ½ watt = 500 ohms ½ watt = 50,000 ohms ½ watt
RFC2 =	 Standard short wave choke VHF choke see text
L2 = L3 =	 26 turns 24g. enam. close wound 20 turns 22g. enam. close wound 6 turns 22 g. enam. spaced 1 wire dia.
	 see text (Note.—Coils L1, L2, L3 wound on 4-in. dia. formers.) = EF50's

crystal is known to be in working order it is probable that the cathode circuit is tuned to a frequency lower than that of the crystal. This can be remedied by either reducing C3 or taking a few turns off the coil.

The anode circuits can be lined up by two methods :

(a) By loosely coupling the coils L1 and L2 in turn to a receiver tuned to the




Fig. 2. Actual setting of trimmer C13 in the RF 27 Unit for operation on 52 mc, as discussed in the text.

desired harmonic and adjusting the condensers until the output peaks, or

(b) By inserting a milliammeter in the anode circuit of each valve in turn and tuning for a minimum current, checking the frequency by means of an absorption wavemeter.

Next the oscillator circuit (L4-C13) in the converter must be tuned to approximately 52 mc; this can be done by setting C13 to the position in-

C13 to the position indicated in Fig. 2. Should the RF and FC circuits have been previously aligned for the 58 mc band it is but necessary to set the Type 27 dial to this band, couple the converter to the main receiver tuned to the correct IF, adjust condensers C12 and C3 for maximum noise output and you are ready to go.

If, however, the 27 has not been lined up for 58 mc the following procedure should be adopted: Set the dial to 60 deg and the RF and FC sub-chassis trimmers to half-mesh and adjust the screen mounted trimmers to obtain maximum noise level. The two 52 mc circuit should then be readjusted to maximum noise level and the converter is ready.

Results

The converter has proved very satisfactory, stability and bandspread being so good that it is possible to hear a signal one night and return the next to find it in exactly the same spot—indeed, the writer's method of calling G4LX is to set the dial to his frequency, call him, then sit back and wait ! During the initial try-out a rock-steady 20 cps beat note was maintained with G4LX for half an hour. The sensitivity is every bit as good as that of a normal Type 27 and the signal-to-noise ratio seems slightly better. With 240 volts HT the oscillator draws 8 2 mA, which should impose a negligible extra drain on the Rx power supply.

FURTHER NOTE BY G4LX

The writer having tested the crystalcontrolled oscillator and modified Type 27 converter built by G3CYY, and being very enthusiastic about its performance, decided to adapt a Type 25 converter. A brief description of the necessary changes follows.

Alterations to the Type 25

Remove the local oscillator section completely, including the cathode injection circuit into the mixer stage. Remove also the five-position wave change switch, four of the five trimmers from the RF section,

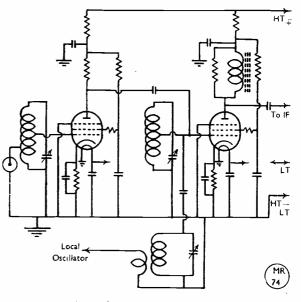


Fig. 3. G4LX applied the CO unit designed by G3CYY for the Type 27 to a Type 25, as described in the text. The suggested conversion of the Type 25 for CO injection is very easily done.

and four of the five trimmers from the mixer section. Remove one turn from the RF tuned inductance at the "hot" end, and move the grid tap to $2\frac{1}{2}$ turns from the "hot" end.

Rewind the mixer inductance to five turns and tap the grid lead at its centre. The trimmer is then wired across the whole of the inductance, one end being earthed and the other floating.

Wire the injection from the RF stage on to the centre tap of the mixer inductance.

Fit a five-turn coil and trimming condenser in the old oscillator section of the chassis in corresponding positions to those in the RF and mixer, sections. Couple the "hot" end of this circuit through a very small capacity of about $2 \mu\mu$ F to the grid of the mixer. Link couple this tuned circuit to the output of the crystal-controlled local oscillator.

Cut a hole in the back of the converter case and fit a suitable socket. Wire up this socket as in the modified Type 27 converter.

Operation

The alignment procedure and the method of operation are exactly the same as that described by G3CYY in his article on the modified Type 27 Converter. On test, the writer found the equipment every bit as efficient as the Type 27 and would not hesitate to recommend it to anybody wishing to explore the VHF bands for the first time.

In the accompanying circuit diagram, no values have been given as all components are as in the original Type 25 converter. The circuit shows the final changes adopted.

MEDWAY TOWNS RADIOLYMPIA

An enterprising event is being arranged for the period November 24-27, at the New Corn Exchange, Rochester, Kent. This looks like being the largest radio exhibition ever staged outside London itself, and good Trade support is promised. The Amateur Radio interest at this Exhibition will be covered in the January issue of the Short Wave Magazine. Write S. A. Howell, G5FN, Hon. Secretary, Medway Amateur Receiving and Transmitting Society, 39 Broadway, Gillingham, Kent, for further details.

DENCO CATALOGUE

In the trade for the supply of Amateur Radio equipment before the war, Denco became large manufacturers of RF components for the Services during the 1939-45 period. They are now in a position to supply a wide range of necessary parts, and have developed various specialities notably the products branded "Maxi-Q," covering coils, formers and IF transformers. Other items in the Denco range include coil turrets, variable condensers, RF chokes and stand-off and feed-through insulators.

Also available, at 3s., is a roneoed technical bulletin describing applications of Denco's Maxi-Q coils, with design and constructional data for a superhet receiver and VHF converter. Messrs. Denco (Clacton), Ltd., 355-9 Old Road, Clactonon-Sea, Essex.

\star

TVI IN AMERICA

In a very interesting letter, Peter Lovelock (ex-G2AIS of Loudwater, Bucks.) comments on the current situation in regard to television interference in New York and its vicinity. There are three separate TV stations serving this area, operating every day, with evening (and sometimes afternoon) programme periods lasting till 10 p.m. The New York roof tops are becoming a forest of TV receiving aerials, and due to the steel-frame buildings, reflected waves are a great problem, requiring the use of much more elaborate arrays than the ordinary two-element type seen in this country.

To a number of W2's in this congested area TVI has become a very real problem of the greatest magnitude, and one particular difficulty is the allocation, to WCBS-TV in New York, of a channel in harmonic relation with the 14 and 28 mc amateur bands ! Another difficulty is the fact that American television operates on the single-carrier system, with the video amplitude modulated and the sound frequency modulated, suitable separating circuits being used in the receiver. Hence, the band-width is considerable and the interference problem correspondingly more serious.

On the other hand, as ex-G2AIS says, TVI as a problem as yet exists only in a very restricted area compared with the country as a whole—but many American amateurs see it as a potential threat to the very existence of Amateur Radio.

THE VHF BANDS

By E. J. Williams, B.Sc. (G2XC)

W HO made the first 145 mc contact on September 1 will probably never be known. Truth to tell, the honour was shared by a large number of VHF operators and we are not going to attempt to list them here, if only because there would be further calls to add to the list next month !

Following the initial contacts came a lull, with complaints of inactivity, but this was in part due to the troposphere letting us down; the one or two days when the weather has been favourable proved that stations are there. In fact, keeping pace with the 2-metre DX record has been a hectic business.

On September 1 we think G2BMZ/ G6LK had it; on September 5 it went to G5MQ/G2AJ/P; then G2BMZ/G8GX seized it on September 9, and on September 14 it passed to G5BY/G5MQ. But within less than 45 minutes G3APY had worked G5BY to increase the distance by a few more miles, and since then G2IQ and G6OS have worked G5BY at still greater distances.

G5BY/G6OS (2103 on September 17) is 287 miles and that was certainly the 2-metre GDX record at the time of writing this.

That such distances should have been covered within three weeks only of the release of the band for amateur operation reflects the greatest credit on all concerned and the congratulations of all VHF operators will go to those who have held the record, even if only for a few minutes !

We must also mention the first G/PA contact, G6DH having worked PAØPN at about 120 miles on September 14; PAØPN was on 144.7 mc. ON4FG is active on 144.1 and I1AS is on 144 exactly.

As spor-E is an unlikely means of contact on the 146 mc band, any European QSO's made will almost certainly be by tropospheric propagation and it is therefore considered that the 2-metre DX record listing should be a general one in the sense that contacts with Continental stations will count provided the exact QTH of the 145 mc Activity Reports— Two-Metre DX Record; G5BY/ G6OS, 287 Miles, September 17— Channel Isles Worked on 58 mc— New 13-Centimetre Record— 420 mc Open October 1

station is beyond dispute. This will tend to make geographical location of less importance in the establishing of records. If other means of propagation occur, the DX distance listings will be divided into appropriate sections.

So far, our own impression of the 2metre band agrees fairly well with the forecasts. The normal ground-wave range is somewhat less than on 5 metres, while signals at horizon distance are of comparable strength. When tropospheric bending occurs the signals from 60 miles and beyond rise to strengths which may be as good as on 5 metres. Fading has, however, been very prevalent, though that may be because up to the present, no really

Two-Metre DX StationsWorkedStationOver 250 milesG5BY, G6OS200 to 250 milesG2IQ, G2OI, G3APY, G3BY150 to 200 milesG2AJ, G2BMZ, G5US, G6LK,
G6VX, G8GX100 to 150 milesG2XC, G6DH, G8DM, G8DV

settled period of "VHF weather" has been experienced.

It is good to be able to report that those pessimists who anticipated an outbreak of self-excited oscillators and generally unstable transmissions on the new band have been well astray in their forecasts and almost all the signals heard have been T9. Again, CW has presented no great difficulties on the reception side and converters working into the usual selective communication receivers have proved entirely satisfactory. Although some stations are using crystal-controlled converters, our own experience with the normal SE oscillator in the converter has shown that the CC job is a luxury rather than a necessity on the Rx side.

Activity and achievement summaries are given elsewhere in these pages and it is obvious from these that once activity rises to a high level some really big logs of calls heard and worked will be forthcoming. The best dates so far (*i.e.*, up to mid-September) have been September 5, 9, 14 and 16.

Individual "Two" Reports

G2BMZ (Torquay) using an 8-element beam (4 directors and 3 reflectors), and Rx consisting of push-pull 6AG5's, push-push 6J6 mixer, 6J6 osc. (72 mc and doubling) has had some good DX contacts. He finds most 145 mc signal reports, both in and out, about 2 S-points down compared with 5 metres. G5US (Camberley) has erected an 8-element beam at 40 ft, and has had good results. The Tx uses 815 final, while the Rx is only temporary. G2BMZ and G5US hope to resume on the 2-metre band the nightly schedule previously maintained on 5 metres.

G5BY (Bolt Tail, Devon), who shares the 2-metre DX title with G6OS, has a 5element beam about 40 ft. up, while the Rx uses two 954 RF stages, 954 mixer, and 955 osc. on 73.3 mc with 6C4 doubler, to feed into the 1.6 mc range of the main Rx. His Tx is surplus Admiralty gear. In all, G5BY has worked 6 stations at over 200 miles, which is is a clear indication of what can be done. G5MQ (Woolton, Lancs), who has held the DX title more than once so far, thinks he probably reached his practical limit when he worked G5BY; but with Continental activity this may not be so. G5MQ has an SCR-522 which he has noticeably improved by adding an RF choke in the plate feed to the 832 tripler. The Rx is 4 stages of wideband 954 RF, 954 mixer, 955 osc., with output on 30 to 32 mc into an AR88. A 4-element c.s. beam is 6-ins, above the 5-metre beam.

We need say little here of the Tx at G6VX (Hayes, Kent) for readers have had the opportunity of seeing a description of his fine two-metre gear in the Magazine during the past few months. G6VX's receiver employs 6AK5's in a CC converter; the beam is 4-element w.s. G6LK (Cranleigh) is using a 5-element w.s. beam and a 4-acorn converter; the Tx ends in P/P VT62's. He suspects there are some very poor receivers about and appeals for an increase in activity. Well, these are sill early days and although one or two who had promised to be on the band have not yet put in an appearance, compared with the first few months of 5-metre working in the post-war period, 145 mc has made a pretty auspicious start-and G6LK, himself, has worked 9 counties.



"... So, yesterday, I put up the rotary"

G2AJ (Hendon) provided some of the northern stations with their first DX by working them from the top of Dunstable Down while /P in early September. From the home QTH, some good contacts have been obtained after initial troubles with the Rx. A 5-element beam is in use, and the EC91-6J6 converter feeds into an SX28. G8GX (Northwood Hills) has an 832 PA running at 15 watts with a 3above-3 w.s. beam in the loft. His Rx has IF of 29-30 mc and is tuned. Occasional break-through is experienced from the 10-metre band, and on one occasion a weak two-metre CW signal was QRM'd by a W6 on ten !

G2IQ (Sheffield) has spent much time on Rx design and emphasises the superiority of triodes on 145 mc for RF and mixer positions. His latest circuit includes two GGT stages; he notices a pronounced build-up in 145 mc conditions around midnight. G3APY (Kirkby, Notts) has a 4-element beam mounted above his 3-element 5-metre beam in the roof-space. The Rx consists of CV66 RF, EF54 (triode connected) as mixer, and 9002 osc., wih IF on 13 mc to AR88. G6OS (Hull) is surprised at the strength of signals from

THE SHORT WAVE MAGAZINE

VHF Contest

RULES

- The periods of the Contest will be Friday, November 12, 1800-2359, clock time; Saturday, November 13, 1200-2359; Sunday, November 14, 0900-2359.
- (2) Points will be claimed for inter-British Isles working only from the home location, using the 58.5-60 mc and 145-146 mc bands.
- (3) Exchange of RST, reference number and QTH will constitute a contact.
- (4) Contacts may be made on either 'phone or CW, but no extra points will be allowed for 'phone QSO's as distinct from CW contacts.
- (5) Every contestant will allot himself or herself a three-figure reference number, different for each band, which will remain unchanged for that band during the period of the Contest. This reference number will be sent before the RST or QS report in the following manner : 342RST569, or 342QSS7 in the case of a 'phone of the Contest'. report. The reference number *must* be given with the report outwards in every counting QSO.
- (6) Scoring will be on the following basis :---
 - (a) For contacts with stations up to 25 miles (Zone A), one point.
 - 25-50 miles (Zone B), two points.
 - 50-75 miles (Zone C), three points. 75-100 miles (Zone D), five points.

 - 100-150 miles (Zone E), eight points.
 - 150-200 miles (Zone F), twelve points.

 - 200 miles and over (Zone G), twenty points, plus five points for each additional ten miles of distance; proportions of these additional 10-mile distances will not count for points in proportion.
 - (b) Stations in all Zones may be contacted once on each band for points.
 - (c) For each station in Zones A, B, C and D which is worked on both bands, five bonus points will be scored. For each station in Zones E, F and G which is worked on both bands, ten bonus points will be scored.
 - (d) No bonus or multiplier points will be scored on a county basis.
- (7) Point-to-point distances will be taken from the Ordnance Survey "Ten-Mile" Map of Great Britain, or calculated from the National Grid References when these are known.
- (8) No Contest QSO may be prearranged, nor may contacts be passed on from one station to another. These practices will be grounds for disqualification.
- (9) The exchange of reference numbers *prior* to the Contest is forbidden, and will be reason for disqualification.
- (10) Results should reach us, addressed E. J. Williams, G2XC, The Short Wave Magazine, 49 Victoria Street, London, S.W.1, by November 22, 1948, latest, set out as follows:—
 - (a) Separate running logs for each band covering the period of the Contest, showing only contacts claimed to count, with time of working, reference number in, RST in, RST out, QTH of station worked, distance, zone and points claimed. The contestant's own reference number for the band used should be clearly marked at the top of each log sheet, and the total score for the band at the end of each log.
 - (b) A list of stations worked on both 5 and 2 metres, with claim for bonus points.
 - (c) The final combined total of points claimed.
 - (d) National grid reference of contestant's station, if known.
 - (e) A short description of equipment used and notes on impressions and experiences of the Contest.

Results of the Contest in full will be reported in the January, 1949, issue of the Short Wave Magazine with a preliminary comment in the December issue.

G2IQ and G3APY at about 60 miles; both as good as on 5 m. G6OS is active daily on 145.5 from 2100 to 2200 BST. G3MY (Sheffield) is another with a CC converter. He has CV66 RF, and 6A K5 triode-connected mixer. His Tx runs a 829B final and he hopes to be /P in Derbyshire soon. A 16-element array is being planned.

In the Midlands G2ATK (Birmingham) has an 18-valve Rx, including 5 RF stages (two CV66 and three EF54). The first three stages are built as a separate preselector; series tuning enables coils of up to 7 turns to be used. A 5-element c.s. beam (directors $37\frac{1}{4}$ ins. reflector $30\frac{3}{4}$ ins. driven element 38 ins.) is soon going up to 35 ft.: this beam is very narrow in its angle of coverage and careful searching is necessary. G4LU (Oswestry) has heard G2AK and asks for CW signing after 'phone QSO's to enable identification of weak carriers-the old trouble again. His Rx is CV66, EF54, RL16, with osc. from 16.75/17 mc through doubler stages, and is very stable.

G5RP (Abingdon) has a converter (954, 6AK5, 6C4) into an HRO on 14 mc, but a CC converter with osc. output on 116-1 mc from a 7740 kc crystal is being considered. G8DM (Watchfield) is using MCW and 'phone, but is willing to work CW stations (!) His Rx converter is CV66 RF, 6J6 mixer and crystal osc. A 3-element beam is at 45 ft. G8DV (Farnham) is running 20 watts to an 832 and using a 4-element w.s. His Rx is two broadband 6AK5 RF, 6AK5 mixer, 6J5 osc. on 33 mc

VHF CENTURY CLUB					
	NEW FULL MEMBERS				
G3DA	A. B. Boswell (Handforth)				
G2OI	W. Lucas (Eccles)				
G5GX	M. Rix (Hull)				
G8TS	J. Ruddock (Farnham)				
G5JU	J. Walker (Birmingham)				
G8UZ	A. J. Marriott (Sutton-in- Ashfield)				
G3DCV	A. R. Watson (March)				
G4RO	A. E. Read (Welwyn)				
G6HD	T. L. Herdman				
(Beckenham) G2AJ has 200 and G5BD 170 cards,					
	NEW ASSOCIATE MEMBER				
G2HDY	J. Ballard (Roehampton)				
Total: 30 Full Members					

with 9002 quadrupler. He has recently moved his QTH from the top to some way down the northern slope of a ridge and finds results on two metres to the north superior to five when he was on top of the ridge.

Others active in the South include G8DL (Christchurch) 5 watts to 6AK6 on 145.9...G5TZ (Newport, I.o.W.) QVO7/40 and 6-element beam up a stepladder 5 ft. high; he hopes to be at G5TX soon...G6CB (Wimbledon) 3 watts to pair of VR135's quintupling from 29.1 mc ...G3BLP, G5BM and G6NF all preparing.

In Cambridgeshire, G2FLC (Cheveley) has SCR522 on 145.08 and 145.6 and a Type 27 converter. His beam is 4-element vertical which probably accounts for lack of signals so far.... G6MN (Worksop) and G5CP (Sale) also have the 522 Tx. ... G3CSC/A (Stockton) has 522 Tx and 6AK5, 6AK5, 6AK5, 9002 converter. He asks for information on modifying the 522 receiver side G2OI (Eccles), on 145.35, wants schedules G3ABA (Coventry) has 22 watts to an 832 and a 4-element beam with an acorn converter for Rx.

In Scotland, GM3EDQ made his Amateur Radio debut by coming on 145 mc at zero hour on September 1 ! Others active up there are GM2DI, GM5VG and GM6KH. Some queer beam directions, possibly due to reflections from nearby objects, have been encountered. GM2DI has a modified T1131 to an 8-element beam and an S27 Rx with GG pre-amp... GM3EDQ has the 522 Tx and Rx, to 3-element beam... GM6KH also has a 522 Tx and 3-element beam... GM2DI (Wishaw) is operating the following schedule (beam direction as shown):

Mon. and Tues. Wed.	2100 E, 2115 S, 2130 N, 2145 W. 2200 S, 2230 W.
	2130 E, 2145 S, 2200 N.
Fri.	On 3.5 mc 2200 to discuss
	145 mc.
Sat.	2100 to 2300.
Sun.	2030 onwards.

He calls for 5 minutes and listens for 10.

In Northern Ireland GI2HML has worked cross-band with other GI's on five metres. A 6-element w.s. beam is in use with a converted 522.

Five Metres

It is hoped that those who have remained faithful to five metres will forgive us for having used so much space this month for two-metre news. Five-metre activity appears to have been at a low ebb, except for the September 4/5 week-end. There have, however, been one or two spells of fairly good conditions. GC5OU (Jersey) and G3TN (Portland) were in QSO for the first Jersey /G contact on September 19; GC2AWT (Jersey) also heard

FIVE-METRE COUNTIES WORKED LIST Starting Figure, 14 From Fixed QTH only					
Worked	Station				
42	G3APY (210)				
41	G3BLP (245), G5WP				
40	G6CW				
39	G2AJ (317), G2ADZ, G2OI (186), G5BD (225)				
38	G3ABA (170)				
37	G3DCV (140), G5MA				
36	G8UZ				
35	G2CIW (214), G2MR, G5YV (179)				
34	G2RI (150), G5VB, G5BM, G6LK, G6OS (176), G6VX				
33	G5BY, G5GX (147), G6MN (147), G6XM				
32	G2XC (320), G3IS (141), G4LU, G5BJ (114), G6OH				
31	G3BXE (126), G5PP, G5RP, G8KL (145)				
30	G2NH (251), G3WW (113), G5PY (241)				
29	G2KI (165), G2IQ, G4AP, G5JU (144), G8WV				
28	G3PZ, G5MQ				
27	G3BBA (127), G4IG				
. 26	G3KX/A, G6HD (157), G6NF (170), G6YU (126), G8SM (157)				
25	G2AOK/A, G4RX, G5LC (111), G8UR				
24	G4RO, G6VC (137), G8GX				
23	G3BOB, G3DA (104), G5LQ (190)				
22	G2ATK, G2HLF (134), G3CGQ. G5IG				
21	G2KF (121), G2QY (124), G6KB (152), G8KZ, G8WC				
20	G2BMZ, G2YL, G3BW, G3CWW (168), G5CP, G6LC, G6SM (104), G6TF, G8AL, G8PX, G8VN				
19	G2NM, G6ZQ, G8LY				
18	G2ADR, G2AUA, G3BK, G2HDY, (135), G5HN, G5MR, G6UW				
17	G2HDJ, G3WS, G5UM (127)				
16	G2LC (123), G3COJ				
15	G3AEZ, G6CB, G6VD, G8TS (170)				
14 G8IC, G8JO					

Note : Figures in brackets after call are number of different stations worked. Starting figure, 100.

G3TN and was received by G3HW/A. GC5OU is on every Sunday at 1030-1100, for schedules. All this follows on the news of the first G/Guernsey contact between G2AVF and GC8OK.

Among the station reports is a welcome one from G8IC (Doncaster), who has just completed a new PA using LS50. He enters the Counties and Countries tables. G5GX (Hull) claims the first G/OE on five, with OE1CD at 1703 on July 2 somewhat earlier than G3KX/A, to whom we incorrectly awarded the honour last month. G6SM (Sanderstead) resumed 5-metre activity, after a 10-year break, on July 21, using 14 watts to an 807 PA and a Type 26 converter for Rx. G3BUR (Birmingham) is now active from his home QTH, in a poor location, although results appear to be fairly good. He thinks he may be working DX by landline as some telephone wires pass just a foot over his beam ! G3WW (Wimblington) has erected a 51-foot tower made from scrap metal and has his 5-metre beam on top of G3EEZ (Wolverhampton) is a newit. comer to the band. G4LX (Newcastle) heard G2BB on August 15, and also found September 4 good. He is willing to arrange 5m schedules for any time until December 31 ('phone Newcastle 54514).

G5QA (Exeter), to quote his own words, "a very old ham, but a newcomer to 58 mc," heard some of the Aurora DX and being active at week-ends (1800 to 2300), appeals for some DX calls from the old stagers. G2KI (Walton-on-Thames) has worked F8GH and has climbed up the tables with some excellent GDX. G3ABA (Coventry) brought in G3CXD in Newcastle to help him up the list, while

SUMMARY OF EUROPEAN ACTIVITY AND RESULTS

All times are GMT. All stations on 58.5-60 mc unless otherwise stated. August 12 to September 20

August 18

G2BB heard F3JB (2000). G2XC worked OK1AA (1800-1840). G5BM worked 11ANJ. OK3RR heard G2RI, 34VF, 3YH, 4LU, 6LK, 6RQ, 6UH, 6XM, 6XX, G16VU, PAØBU (1800-1900).

August 21

G2XC worked OK1FF and heard D. G5BM worked HB9AT. G4LX worked 11UE (1900). G3CYY worked 11ANJ. G5LC worked D4ADD, OK2HX, 2MV, and heard I.

August 25

G5LC and G6UH worked FA8BG.

September 11

G4LX heard commercial on 58.9 mc (2105). G2XC heard interference to TV sound (41.5) from Continental station (2000-2150).

G3KX/A (Banwell) found August 28 and September 5 outstanding days. G2LC (S. Ruislip) obtains contacts much more easily now he has his rotary beam up. G2AJ/P (Dunstable) had over 150 fivemetre QSO's during his recent portable session there. G3HW/P (Teignmouth) has been operating at 800 ft. a.s.l.; a w.s. 4-element has been used, fed from an 832 at 15 watts input. The Rx is a much modified R.1481 with 2-stage pre-selector (EF54's). He has a Saturday midnight schedule with G8UR (Wolverhampton) and is active daily, 0730 to 1000. On August 30 he worked GC8OK and on September 14, G5BD-both excellent Ex-D4ATO reports a whole contacts. flock of G's heard in Konstanz, S. on July 4 under spor-E Germany, conditions.

420 mc

The influx of 145 mc news this month prevents discussion of the possibilities of 420 mc working, but with the release of that band from October 1 we anticipate

TWO-METRE ACTIVITY REPORT

G2AJ, Hendon, Middlesex.

Heard or worked: G2AXG, 2AHC, 2CIW, 2MR, 2HDY, 2XC, 2FMF, 3BPM/A, 3CQ, 4CG, 4DD, 5BY (184), 51B, 5KH, 5MQ, 5PY, 5TP, 5US, 5XA, 6CB, 6LK, 6PG, 6VX, 8DV, 8GX, 8KZ, 8SK.

G2BMZ, Torquay, Devon.

Worked: G2XC (110), 5BY, 5US (136), 6LK (141), 6VX (167), 8DM (113), 8DV (129), 8GX (156).

Heard: G2AJ, 2MR, 5MQ, 5TP.

G2CIW, Brentwood, Essex.

Heard: G2AJ, 2MR, 3CQ, 5TZ, 6PG, 6VX.

G2OI, Eccles, Lancs.

Worked: G3AAB, 3BY, 3DA, 5BY (234), 5CP, 5MQ, 6DP.

G2XC, Portsmouth, Hants (N.G.R. 41/670069).

Worked: G2AJ, 2BMZ (110), 2MR, 5RP, 5TZ, 5US, 6DH (116), 6LK, 6PG, 6VX, 8DM, 8DV, 8GX. Heard: G5BY, 5MQ, 6ON.

G3APY, Kirkby-in-Ashfield, Notts, *Worked*: G2IQ, 3MY, 4DS[•] 5BY (22₀), 6OS, 6VX (133).

Heard: G2AJ/P, 3DYZ, 5GX, 6CW, 6DP, 6PG, 8DM.

G3CQ, Havering-atte-Bower, Essex. Worked: G2AXG, 2BRH, 5AA, 5IB, 6PG, 8GX, 8TL.

Heard: G2AJ, 2MR, 2WS, 3BPM/A, 4CG, 5VS, 6VK, 6VX.

G5CP, Sale, Lancs. Worked : G2OI, 3DA, 3BY, 5MQ, 6DP.

G5BY, Bolt Tail, Devon (N.G.R. 20/688388).

Worked: G2AJ (184), 21Q (226), 20I (234), 3APY (241), 3BY (238), 5MQ (221), 6LK (159), 6OS (287), 6VX (186), 8DM (185), 8DV (148). Heard: G2MR, 5US,

G5GX, Hull, Yorks.

Worked: G21Q, 3ZK, 6OS. Heard: G2CGL, 2CJO, 3ALD, 3APY, 6BX, 6DF.

G5MQ, Woolton, Liverpool, Lancs. Worked: G2AJ/P (144), 2JT, 2OI, 3BY, 3DA, 3AAB, 5BY (221), 5CP, 6DP, 6LK (186), 6VX (186).

G5RP, Abingdon, Berks. *Worked*: G2XC, 4AP, 5TP, 5US, 6LK, 6VX, 8DM, 8DV.

G5US, Camberley, Surrey. **Worked :** G2AJ, 2BMZ, 2XC, 3CQ, 5BY (155), 5RP, 5TP, 6LK, 8GX, 8DV.

Heard: G5PY, 5TZ, 8TS.

G6CB, Wimbledon, Surrey. *Heard*: G2AJ, 4CG, 5IB, 5PY, 6VX.

having a new set of DX records to publish next month ! As it is unlikely that G2XC will be able to get on 420 mc for some time yet, we must rely on your reports, so please send along the fullest details possible in good time. Amongst those preparing for the new band are G2HDJ (Thrapston) who hopes to have P/P 15E's as Tx.

New 2350 mc Record !

Just as this was being closed for press, news came in of a new record on our 13-centimetre band. On September 19, G3CBN and G8IH journeyed down to Brighton with their gear (see *ShortWave Magazine*, p. 335, July) and set up a fixed station at High Salvington. This worked to a mobile rig first at Lancing (5 miles) and then at Race Hill, Brighton (about 13 miles); good two-way communication was obtained, in the presence of some 16 members of the Brighton & Hove Group, though an attempt to increase the distance to 20 miles (High Salvington-Newhaven)

G6LK, Cranleigh, Surrey.

Worked: G2AJ, 2AXG, 2BMZ (141), 2MR, 4CG, 5BY (159), 5MQ (186), 5RP, 5TP, 5TZ, 5US, 6VX, 8DV, 8GX.

Heard : G2JU, 5XA, 6DH, 8DM.

G6PG, Dartford, Kent (N.G.R. 51/524736).

Worked: G2AJ, 2XC, 3CQ, 3AUA, 4CG, 5IB, 6DH, 6PA, 8GX, Heard: G2AXG, 2FMF, 2IQ, 2MR, 2WS, 3BBL, 3BPM/A, 5AA, 5GP, 6VX, 8TL, 8UJ.

G6SM, Sanderstead, Surrey.

Heard: G2AJ, 2AJ/P, 2AJG, 2AXG, 2BRH, 2FMF, 2MC, 2MR, 2MO, 2WS, 3CO, 4CG, 4DD, 5AA, 5IB, 5KH, 5PY, 5TP, 5XA, 6CB, 6PG, 68K, 6VX, 8GX, 8KZ, 8SK, 8TL.

G6VX, Haves, Kent. Heard in First Hour: G2AJ/P, 2BHR, 2MR, 2WS, 3BPM/A, 5AA, 5IB, 5RP, 5TP, 5XA, 6HD, 8DM, 8GX.

G8DV, Farnham, Surrey.

Worked: G2AJ, 2BMZ (129), 2FMF, 2XC, 5BY (148), 5RP, 5TP, 6LK, 6VX, 8DM, 8GX.

Heard : G2MC, 2MR, 4AP, 5TZ

G8GX, Northwood Hills, Middlesex.

Worked: G2AHC/P, 2AJ/P, 2AXG, 2BMZ (156), 2FMF, 2MR, 2XC, 3CQ, 4CG, 5AA, 5TP, 5TZ, 5US, 5XA, 6LK, 6PG, 6SB/A, 6VX, 8DV.

Heard: G2JU, 2MC, 3BPM/A, 5BY, 5KH, 5RP, 8DM, 8MG.

was unsuccessful. Anyway, it is another milestone passed, and a noteworthy contribution to progress on our highestfrequency band. We hope to hear of more results on 2350 mc.

The Clubs

A second circular will be sent to all members shortly, but we would like to record here that G3APY, G5RP and G5YV have been appointed members of the Fiveband Club Advisory Committee. A London area member will be named shortly. Members writing to these area representatives should enclose S.A.E. if a reply is desired.

The Fiveband Club Contest was won by G3BLP (most stations worked) and G2ADZ (highest score). Full details will be given in the next circular.

We should like to remind those interested

Transmitter for 420 mc

Adapting the Unit Type 105

Notes by G4LU

It seems from published information that the 420 mc transmitter may have to employ a self-oscillating circuit until such time as amplifying valves, with power and voltage ratings suitable for amateur purposes, become available. Although the self-oscillator is to be deplored there is no easy alternative at the moment and good frequency stability therefore becomes a matter of using high Q-factor circuits and a rigid mechanical construction.

The first of these requirements is met by employing concentric-line circuits which have zero radiation loss and also heavy silver plating on all conductors carrying RF currents to reduce ohmic losses. For those who do not feel inclined to carry out the necessary constructional work there are suitable British and American war surplus equipments which can be easily adapted for amateur purposes. These equipments were used either in altimeters or IFF gear and generated output powers between one and five watts. Some form of mechanicallyoperated device was usually employed for that the VHF Century Club is open *only* to members of the Fiveband Club. Certificates for both clubs are now in hand and will be issued shortly.

In Conclusion

Once again thanks for the big mail. Several last-minute arrivals have had, unfortunately, to be held over. Please try to send your reports in good time, otherwise the tables become a mass of alterations, which is a sore point with the Editor, who then has to pacify the printers. Latest date this coming month is October 14, and the address is E. J. Williams, G2XC, Short Wave Magazine, 49 Victoria Street, London, S.W.1. Really important late news—such as new 145 or 420 mc DX records—can be taken by 'phone (Abbey 2384) or telegram up to October 20. But all routine items by the 14th, please. CU on November 3.

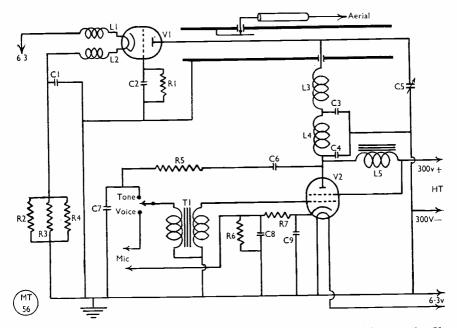
Even on 420 mc it is questionable whether self-excited oscillators are necessary. But some useful experimental work is possible with equipment of this type on our newly-opened 70 cm. band, and the article below shows how to get such an oscillator into operation for local working.— Ed.

sweeping a band of frequencies periodically and this can in most cases be modified to form the tuning control of the transmitter.

Type 105 Design

The R.A.F. RF Unit Type 105 is just such a piece of equipment. The unit consists of a silver-plated box, which contains the valve and the main portion of the concentric line tank circuit, and from which an extensible portion of the line protrudes. The line works in a half-wave mode, but is shorter than a physical halfwavelength because of the effect of the valve capacity at one end and the tuning capacity at the other. The latter capacity consists of an earthed flexible metal vane housed in a small compartment mounted on the end of the extensible portion of the line; the separation between the vane and the centre conductor can be varied by applying pressure to an insulated rod working in a bush fitted to the front face of the compartment.

It was evidently intended that the rod should be operated by a cam device but for amateur use a screw working in a saddle bracket mounted round the front



G4LU's circuit for speech-tone modulation, as applied to the Type 105 Oscillator adapted for 420 mc operation. If a carbon microphone is used, it can be energised by bleeding off a proportion of the modulator cathode current.

Table of Values

- Fig. 1. The 420 mc Transmitter C1, C2, C3, C4 = By-pass condensers, see text.
 - C5 = Vane tuning condenser, see text.
 - C6 = Blocking condenser, 1 μ F, 400 volt working
 - C7 = Audio tuning condenser, 1 μ F, 200 volt working.
 - C8 = Decoupling condenser, 20 μ F, 12 volt working. C9 = Cathode by-pass condenser, 5 μF
 - 12 volt working.
 - $R1 = Grid leak, 1500 \text{ ohms}, \frac{1}{4} \text{ watt.}$ R2, R3, R4 = Filament dropping resistors, 10 ohms, 1 watt.
 - R5 = Feedback resistor, 68,000 ohms, 2 watt.
- R6, R7 = Modulator Cathode resistors, 200

- T1 = Microphone transformer.
- V1 = CV82V2 = 6V6

of the compartment is suggested as a means for adjusting the capacity. The anode voltage is fed to the centre conductor through RF chokes somewhere in the vicinity of the current antinode and the aerial is coupled in at the same point by an adjustable loop. The valve em-ployed is a CV82 (ST & C 3A/147J) which is a grounded-grid triode with a disc seal.

Grid leak bias is employed on the oscillator and the grid is maintained at zero RF potential with a by-pass condenser formed by the disc seal, as one plate, separated from the box partition by a mica sheet.

Modification for 420 mc

To get the unit working through the band 420-460 mc all that is required is to extend the line as far as possible and to insert a sheet of mica between the tuning vane and the centre conductor of the line. The mica sheet as well as increasing the tuning capacity also prevents a short circuit of the anode supply when the vane is in its extreme low frequency position.

The circuit of the unit, with the modulator applied by the writer, is shown in Fig. 1. The tuning condenser is designated C5 and the grid by-pass condenser C2. The by-pass condensers C1, C3, C4 consist of small washers separated from the case by discs of mica or polystyrene. Although the valve is a grounded-grid triode, oscillation is possible because the CV82 is designed with a much larger anodecathode capacity than a similar type of valve used in amplifying applications. Feed-back coupling between the anode and cathode circuits is obtained by this


capacity, the excitation voltage being maintained in the cathode circuit by the impedance of the chokes L1 and L2. The constants of the CV82 are listed in Table 1.

Power Supply and Operation

For convenience, the oscillator and modulator are run from a common 6.3 volt filament supply, the voltage being dropped to 4 volts by R2, R3, R4 in parallel. The modulator is quite conventional, choke coupling to the oscillator in

the familiar Heising circuit being employed, although transformer coupling would give a more exact load resistance to the 6V6 valve. Self-bias is provided by resistors R6, R7, and a portion of the voltage is tapped off to provide excitation for a carbon microphone. The transmitter can be tone-modulated by converting the modulator valve into an audio oscillator. This is arranged for by throwing the SPDT switch which automatically connects the feed-back circuit and tuning condenser to the primary winding of the microphone transformer, T1. The note frequency will depend on the constants of the transformer and the value of the parallel condenser C7. (The secondary winding of the transformer must of course be connected round the right way to obtain audio oscillation.) The purity of the tone will depend on the quality of the transformer and the amount of feed-back employed, which can be varied by using different values for resistor, R5, but too much attention need not be paid to this since a modulated oscillator is not capable of good quality reproduction unless the percentage modulation is kept very low.

The provision of tone modulation should prove to be an advantage during initial testing on the new band, enabling a lower frequency QSO to be kept going while the distant station is tuning and searching for the VHF signal. It is a great help, too, in the local testing of receivers since this work can then be carried out by one operator. On the latter grounds alone the cost of the few extra components is justified.



General view of the Type 105 Oscillator unit and its modulator, with the top cover removed from the RF section.

Table 1

OPERATING DATA FOR CV82

Filament Voltage, 4V. Filament Current, 0·7A. Amplification Factor, 35 Mutual Conductance, 6 mA/V. Capacities, Cag 1·4 $\mu\mu$ F. Cac 0·4 $\mu\mu$ F. Cgc 4·2 $\mu\mu$ F. Maximum Anode Voltage, 350V. Maximum Anode Dissipation, 6W. Maximum Grid Dissipation, 0·5W.

Efficiency at 450 mc, 30 per cent. Spade terminal on filament lead is common with cathode and painted red.

Operation

In operation the unit is adjusted in the usual fashion of self oscillators, all the necessary precautions being observed. The frequency is set up initially using a wavemeter or Lecher wires. The coupling to the aerial can then be increased until a reasonable output consistent with good frequency stability and freedom from frequency jumping is obtained. The frequency can then be checked again so that any change due to the load circuit can be remedied. It should be remembered that the aerial is in effect *part of the oscillating circuit* and, to reduce the possibility of frequency instability, it should by constructed very rigidly.

With a 350-volt anode supply the unit delivers a power output of between two and three watts which, in conjunction with an aerial system of good gain (such as a dipole in a corner reflector) will provide an ample signal for local working up to a distance of about 10 miles over suitable terrain.

Q-Max B4/40

Self-Contained Transmitter for Five Bands

Magazine Test Report

FOR some time we have had in operation a Q-Max B4/40, which is essentially a five-band self-contained bandswitching CW/'Phone transmitter, running inputs of up to 40 watts CW and 30-35 watts on telephony.

The RF section consists of a three-stage TT11-EL32-KT8c arrangement, directcoupled throughout, but with link-coupled output on the RF side. The KT8c PA is modulated by a pair of 6L6's, and the speech amplifier is designed for crystal microphone input. The power pack provides HT for all stages, RF and modulator, and by means of a metal rectifier tapped off the main power transformer also a stabilised bias supply for the BA/Doubler and PA valves.

Switching


The mode of operation (any band 3.5.28 mc, CW or 'phone) can be quickly selected from the front panel, which carries all tuning controls and the band-selector switch. This operates both a Q-Max fourband coil turret and also on the coil assembly in the BA/Dblr plate, thus giving output on any desired band literally by "the flick of a switch".

Metering is provided in all essential stages—PA grid, FD plate, PA plate and modulator plate—by suitable selector switching.


Frequency Control

Primary frequency control can be either crystal or VFO—in the latter case the drive is applied direct to the grid side of the second (EL32) stage through a loop link coupling on the oscillator plate coil. A modified Pierce crystal oscillator circuit is employed and is "sure-fire" with all crystals having any life in them at all.

Keying is provided in the cathode of the first (CO-TT11) stage and under key-up conditions the static bias cuts off plate current to the succeeding stages.



Inside the B4/40, a completely self-contained five-band CW/'Phone transmitter.



The FD Stage of the B4/40, which allows quick changing from band to band. The Tx requires only a power point, key, microphone and aerial coupling unit to put it on the air.

Modulation

With any standard type of crystal microphone, the speech amplifier-modulator section gives ample control of the carrier with the PA loaded for optimum RF output on any band. Indeed, the degree of modulation obtainable and the general performance of the transmitter on 'phone is one of its outstanding characteristics.

The RF output can be taken off directly to a dipole fed through low-impedance line or, preferably, into a separate external link-coupled aerial tuning unit if an "all-band" type of radiating system is used —as should be so with a transmitter having the wide frequency coverage of the B4/40. Two feed-through insulators on the front panel serve to couple in the RF load.

General Construction

The B4/40 is very well built, and designed to fit compactly into an attractive crackle-finished steel cabinet, suitable for table mounting; dimensions are 19 in..× 10 in. × 10 in. the front panel size being 19 in. × $9\frac{1}{2}$ in.

Electrically, the design is excellent and the layout and inter-stage screening such as to ensure stable operation. First quality components are used throughout and dissection of the transmitter into its various units showed that nothing has been skimped.

The Tx tends to run rather warm under full-load conditions with the modulator in operation, and though louvre ventilation is provided, it is advisable to keep the cabinet lid open during sustained periods on the air.

Operation

With either VFO or crystal control, operation is quite simple and rapid bandchange is an easy matter. It is not the intention here to describe the tuning procedure in detail since a well-produced and fully illustrated instruction manual accompanying the set gives the user all the information he could possibly require on the setting up and operation of the transmitter.

Suffice it to say that working from crystals only we were able to calibrate our model for all bands in less than half-anhour, the dial settings then being noted as a guide for operation with a VFO.

Results

The B4/40 was tested from a good country location under practical conditions on all bands covered (except 21 mc) and gave an extremely satisfactory account of itself on CW and 'phone—though one criticism might be that when using CW with CO drive, the note may tend to be chirpy unless the FD tuning is very carefully adjusted. This effect is inherent in the CO circuit used, but need not be serious.

A catalogue of DX worked would be quite meaningless, since so much depends upon operator ability, location and conditions. But using CW both on the DX and domestic communication bands the transmitter did all that could possibly be expected for the power available, and on telephony all reports received were uniformly good both as regards quality and depth of control.

To put it into operation, the B4/40 requires only a 200-250 volt AC supply, a key, microphone and aerial tuning panel —or just a dipole feeder line for one-band operation. All in all, it is a good example of well designed commercial low-power transmitting equipment and can be recommended for amateur-band operation under what in these days are "medium-power" conditions.

Bringing in the DX

Points on Operating Procedure

By S. A. HERBERT (G3ATU)

OF all aspects of Amateur Radio, working DX (or trying to work it) commands increasing attention. More and more stations are after that elusive Zone or new country, with the result that the DX bands are rapidly becoming areas of terrific activity, colossal QRM and keen, sometimes too keen, competition.

The newcomer hearing G6—working everything going, plunges eagerly into the fray, and often becomes a sadder but not much wiser man.

Some stations, seemingly, work DX without effort—indeed, some work nothing else. Others, with the band wide open, can't work a thing. Why? Is it power, or lack of it? Is it location, luck, or just experience *plus* good operating?

In normal conditions, the man who knows what he is doing and how to do it must have more success than a beginner, and while experience itself is the best The problem of how to work DX looms large in the minds of many. One thing is certain—blind buffeting about the band will result only in disappointment and exasperation. These notes may assist and encourage the newcomer making his first sorties on our busy and exciting DX bands.—Ed.

teacher, there are one or two points which, if followed, should make DX seeking more profitable.

Listening

We all have a receiver, yet how many of us bother to use it properly? Remember the old adage (and the terms of your licence) and *listen before you transmit*. You'll find out what's cooking that way, and you won't make yourself popular calling CQ DX slap on top of AC4YN.

The next thing is to decide what you want in the way of DX. There is usually plenty of "ordinary" DX coming through at a comfortable S6, but have you ever really listened, picked out that watery little signal about "so high"? Weak, may be, but it is surprising how many satisfying QSO's can be had even when the local boys come on for their QRO cross-town chats.

A so-called "dead band" can often provide some really worthwhile signals.

Strange countries have a habit of popping up, and there they are, all on their own, calling "CQ Europe," unaware that Europe and his XYL are QRT and have gone to the pictures.

Broadly speaking, with the exception of the 28 mc 'phone band (which now seems to embrace the entire band width), it is very little use answering a station more than a few kc away from one's own frequency, unless that station is using band search procedure. It is an unfortunate fact, in these days of VFO's, that very few stations do use QLM, so it's too bad for the one-rock man and good hunting to the VFO, in whoever's hands it be.

When replying to a station using band search procedure, notice should be taken both of the frequency difference between the two stations and the amount of activity on the band. Obviously with activity at a high level, it will take longer to tune a given range than when few stations are on.

Break-In

Perhaps the best and most efficient of all methods is to use break-in procedure, coupled with QLM, and remember, even if you are not equipped for break-in, you can still "BK" the other station and save time, and temper, as well as reducing interference.

Several simple and effective methods of achieving break-in have appeared in the *Short Wave Magazine*. As regards the transmitting side, two points seem to stand out. If you are a CW man, and you send good CW with a good note, you'll get more QSO's than John Q. Kilowatt with his shaky 30 w.p.m., and a note like a buzz-saw.

It doesn't matter whether you send at 12 w.p.m. or 25—as long as you are sending nice, rhythmic, 100 per cent copy. Once you over-run your capabilities and send too fast, anything may happen. Then, too, you may get a reply, and ten to one it will be faster than your call ! "Sri om, heavy local QRM, pse QRS" ! A good operator, too, will always suit his speed to the fellow at the other end. It may sound fine to hear your own bug doing thirty, but poor old G9XX at the other end doesn't think so—good job you don't know just what he *is* thinking !

There are one or two operating practices which never fail to cause loud applause and shouts of joy from all concerned. Perhaps the number one favourite is the clot who calls CQ for minutes at a time punctuated by short bursts of diddly dits, long dahs and VE's, plus an occasional "test." He then signs and waits virtuously for a call. What a hope !

The same type has been known to repeat the performance except that he eventually closes down without giving his call at all. The real joke is, of course, that someone always listens to the bitter end. In fascinated horror, presumably.

The sign SK is being used rather loosely on occasion. A station may sign with a definite SK, and continue chatting for another hour, leaving perhaps several stations calling him and/or gnashing their teeth.

Likewise, the practice of "going QRT" and then carrying on another QSO. Very funny, unless you have been lying in wait for an hour or so, then, having heard "QRT," you switch off the Tx just in time to hear your DX busily chatting with your hated rival!

Finally a word to the "CQ'ers" and "non-CQ'ers." Some stations rarely, if ever, send CQ. They just wait, listen and work the DX. As has been said before, calling CQ DX is no way to achieve DXCC, but it is still fun and you never know. Besides if you QLH, you may gladden the heart and raise the blood pressure of some rock-bound "W" with his first DX.

FOR SWL READERS

Do you know the Short Wave Listener, our companion publication, which covers all SWL interests? Of 32 pp. with colour cover, the regular features are "Have You Heard?", a monthly commentary on SWL amateur band activities, and "DX Broadcast, covering the reception of S/W BC stations throughout the world. Both these are the most informative and up-to-date news articles of their kind appearing in print to-day. The Short Wave Listener also caters for SWL's graduating to the full permit, and always contains authoritative material of direct interest to the listener. Publication day is the third Thursday in the month, price per single copy is 1s. 3d. (1s. 4d. post free), and the subscription rate is 16s. for a year of twelve issues. Write the Circulation Manager, Short Wave Magazine, Ltd., 49 Victoria Street, London, S.W.1.

NEW QTH's

This space is available for the publication of the addresses of all holders of new callsigns, or changes of address of transmitters already licensed. All addresses published here are automatically included in the quarterly issue of the Call harshitters already necessary necessary and addresses publication of the anomal method in the space allowance. Please write clearly and address on a separate slip to QTH Section.

- S. Vinicombe, 2 Elmore Road, Horfield, G2BTD Brstol, 7. R. Howard, 34 Bouverie Road, West G3EBH G2CFS Harrow, Middlesex. . C. Parnaby, 29 Willow Grove, G2DPA R. G3EBN Beverley, E. Yorks. A. J. White, Little Pleasance, Western G3ECB G2FCI Road, Ashburton, S. Devon. GM2FKG J. Kean, 47 Crow Road, Glasgow, W.1. R. C. Taylor, The Lodge, Higher Walton, G3ECC G2HCJ Varington, Lancs, Louge, Higher Walton, Warrington, Lancs,
 Edwards, The Bungalow, Chapel Street, Barford, Nr. Norwich, Norfolk,
 Edwards, Wymondham Secondary School, Norwich Road, Wymondham, Norfolk G2UX G. **G3ECM** G2UX/A G. **G3ECU** Norfolk. A. F. Padfield, 24 Church Rise, Chessing-**G3ECX** G3ACP ton, Surrey. Ħ. E. Pointeer, 39 Blundell Road, G3ECZ **G3ALO** Edgware, Middlesex. D. Cuilen, Woodlands, Baldock, Herts. **G3AXP** C. S. Harrison, 5 Upton Drive, Sherwood, G3EDG G3CDC Nottingham. W. Sansom, Wales Farm, Plumpton, Lewes, Sussex. **G3CEW** D. Iles, 29 Russell Avenue, Kingswood, G3COP G3EEH Bristol. T. Clark, Sgts' Mess, R.A.F., G3XI G3CQX Sgt. Fairford, Glos. D. Andrew, 240 St. Clair Street, G4ND **GM3CVL** R. R. D. Anurew, 240 st. Clair Siffed, Kirkcaldy, Scotland, J. Hedges, 83 Victoria Road North, Southsea, Hants. J. Hedges, c/o Technical Workshop, Royal Marine Signal School, Eastney, Courbna Hourie G4RH G3DBV G4WS G3DBV/A Southsea, Hants. G. A. Woodhouse, 14 Wentworth Way, G3DDX Sanderstead, South Croydon, Surrey. N. Chawner, 58 Wyngate Drive, G3DGV Leicester. N. Nelson, 607 Sqdn., R.A.F. Ouston, G3DHE Newcastle-on-Tyne. T. Straughan, 21 Second Avenue, Blyth, G8UG G3DKN Northumberland. W. J. Omer (ex-D2GG), 1 Waterbeach **G3DOJ** Road, Slough, Bucks. D. W. Cocks, 197 Welling, Kent. J. L. Salter, 6 Peterborough Avenue, Wycombe, Bucks. A R.I.C., 63 G3DON G2CKQ G3DOC High Wycombe, Bucks. H. Brown, B.Sc., G3DRS N. Corporation Road, Audenshaw, Manchester. Chester, 105 Grovelly Lane, West Heath, Birmingham, 31.
 N. Meakin, 17 Scotland Road, Carlisle, Cumberland.
 Banks, B.Sc., 8 Havre des Pas, Jersey, Chesned Islande G3DTG **G3DUJ** GC3DVC G3BMC Channel Islands. J. Gorrie, 81 Parkhead Loan, Edinburgh, **GM3DVX** 11 J. Gray, 19 Haig Avenue, Kirkcaldy, **GM3DWV** Scotland. 25 Clevedon Road, G3DXY B. O. Leach, G3NA Gloucester. K. T. Bold, 129 Moseley Road, Bilston, **G3DYA** Staffs. G40V I. Duncan, Gordon Castle Farm, GM3DZB А, Fochabers, Morayshire, Scotland.
- J. I. A. Smith, 171 Dunnikier Road, GM3DZO Kirkcaldy, Scotland.
- н. 21 Pratt, A.M.I.Mech.E., A.M.I.P.E., Sollershott West, Letchworth, G3EAC Herts.

- **G3EAW** J. Rigby, 50 West Drive, Tintwistle, Hadfield, Manchester,
 - G. C. Newby, 35 Chaucer Drive, St. Giles, Lincoln.
 - L. Cliff, 4 Crompton Avenue, Blackpool, S.S., Lancs.
 - J. Jardine, 80 Roundwood Road, Northenden, Manchester, Lancs. Martin, 21 Clifton Gardens, Goole, J. Α.
- Yorks. **GW3ECH**
 - R. J. Price (ex-SU1VL), 28 Rectory Road, Trecwn, Pembrokeshire, W. Wales.
 - P. W. Bowles, 47 Braemore Road, Hove, 3. Sussex.
 - W. W. King, Broom Hill, Landford, near Salisbury, Wilts.
 - A. P. Newport, 71 Micheldever Road, Lee, London, S.E.12.
 K. Robinson, 20 Church Avenue, West
 - Sleekburn, Choppington, Northumberland.
- W. G. Pitfield, 4 Devonshire Street, Brighton, 7, Sussex. J. B. M. Stewart, 37 Dillichip Terrace, **GM3EDU**
 - Bonhill, Alexandria, Dumbartonshire.
 - J. G. Watkinson, Church Lane, Hedon, Hull, Yorks.
 - E. Williams, 19 Rivercourt Road, Hammersmith, London, W.6.
 H. Marshall, 14 Greenway Close, Sale,
 - Manchester. W. Westmorland, R. A.M.I.E.E., 9
 - Bloxam Gardens, Rugby, Warks. W. Stanworth, 4 Tewkesbury Avenue.
- Pinner, Middlesex. G4ZU Capt. G. A. Bird, 94 Shirley Way,
- Croydon, Surrey. Vaus, Station House, New Milton, G5WC/A N.
- Hants. GM8MA Hearn, Rose Cottage, Bank Park J.
 - Crescent, Tranent, E. Lothian, Scotland. K Coomber, 22 Russell Road,
 - Mitcham, Surrey.

CHANGE OF ADDRESS

- Major R. S. Trevelyan, 91 St. Georges Road, Cheltenham, Glos. L. R. Bullock, 52 Bunbury Road,
- G2HHX Northfield, Birmingham, 31. G2KU M. Herbert, 9 Baldwin Avenue, R.
- Eastbourne, Sussex. D. G. Lucas, 66 Whitley Road, Whitley **G3AKH**
- Bay, Northumberland.
 W. H. Tanser, 29 Wheatfield Road, Old Bilton, near Rugby, Warks. G3BJQ
- D. C. Gray, 36 Godfrey Street, Chelsea, London, S.W.3. Dr. B. G. Wells, Little Orchard, Lee-on-the-Solent, Hants. G3CLM
- R, F, Hall, 88 Woodbank Road, Down-G3CXW
 - ham, Kent. E. H. D. Coates, 21 White Horse Square,
- Hereford. R. Jenkins, 2 Mackworth Road, GW3VL Ρ.
 - Porthcawl, Glam, A. R. Osborne, Four Winds, Mount Joy. Bridport, Dorset.

CORRECTION

J. Dunn, Cape View, Sennen Cove, Land's End, Cornwall, **G3BUI**

ere and

Small Mistake

Reference Part II of G6HL's article on Aerial Design, Fig. 10 on p. 479 and its accompanying paragraph in the text should have made the vertical spacing half-wave, and not as shown. It was that little chap with the black pencil who dunnit !

Amateur Radio Exhibition

We shall again be on Stand 5 at the RSGB's Second Annual Amateur Radio Exhibition, opening on November 17 at the Royal Hotel, Woburn Place, W.C.1, and continuing till Saturday the 20th. The stand will be manned by various members of our staff throughout the period of the Exhibition, which is being supported by 26 firms operating in the Amateur Radio field. Come and see what promises to be an excellent show—and say hello to us.

Struck, Another Blow for "Freedom"

From Hungary comes official notification that all amateur activities have been co-ordinated under the M.R.R.E., or "Hungarian Shortwave Radioamateur " with address Postbox 185, League, Budapest 4, which is also that of the HA QSL Bureau. This is of course on the Box 88, Moscow, theme and there is an illuminating remark in the notice to the effect that "Bureaux publicated in different papers and magazines have been in privat hands and exist no longer." In other words, toe the line or be liquidated. But it is only fair to add that the M.R.R.E. circular concludes with the hope (which we echo) that "international amaturism handin-hand will serve the matter of peace."

G2NM-Yachtsman

This has practically nothing to do with Amateur Radio in the strictest sense, but many of our readers fond of the sea or yachtsmen themselves will be very interested to hear that Gerald Marcuse, G2NM, of Bosham, Sussex, has gained another distinction. With his cruiser *Eirene II* he won the Motor Boat Challenge Cup, open to all comers, in the International Cruise Pavillon d'Or 1948. Nearly 100 yachts were entered for this event, a cruise to Holland, and judging was on the basis of the owner producing the best log. G2NM was accompanied by G5MR as crew, and for two radio amateurs to win this cherished trophy of the yachting world is a great achievement.

Eirene II is fitted with radio for operation on non-amateur frequencies, those assigned being 1650 kc (emergency), 2012 kc (ship-to-shore schedules), and 2135 or 2225 kc for inter-ship contacts. During the cruise, lasting some nine weeks, GNF North Foreland, was one of the land stations worked and the operators on watch enquired if the Grand Old Man of Amateur Radio was afloat again. He was --well done, Gerry !


R.A.E. Results

Consolidated results of the Radio Amateurs' Examination held in May last show that the total number of candidates, home and overseas, was exactly 700. Of these, 528 passed, giving a failure figure of about 24 per cent.—still too high, in our estimation, but a great improvement on the 1947 R.A.E., when 37 per cent. of the 326 candidates were failed.

The Paper (which appears in full in the October issue of our *Short Wave Listener*) was again fair and reasonable, and this time the Examiner's Report to the Department of Technology, City & Guilds of London Institute, remarks as follows: "Candidates" work as compared with previous examinations was generally of a much higher standard both technically and the manner in which the questions were answered. It was apparent that more adequate preparation had been made for this year's examination..."

Obituary

Mrs. C. H. Myler, G3GH, Knowle, Braunton, was well known on the air in pre-war days, though she had not resumed amateur activity when licences were reissued. Known to many of us as "Gran'ma," and a great friend to all interested in Amateur Radio in North Devon, she was of the finest type of amateur. A cultured woman with a wide knowledge of the arts, in her earlier days she had been a concert violinist of distinction. Her passing at the end of August will be mourned by all who knew her—Valete.



The.

other

man's

station

G3BDS

Station G3BDS is owned and operated by K. T. Whithorn at 34 Tybridge Street, Worcester. Situated in a small spare room (lucky chap !), complete with work-bench, G3BDS is another outfit completely home-built except for the Eddystone 640 receiver and bug key.

Above the operating table is a standby 9-valve superhet, with speaker. The VFO/Frequency Meter is built into a TU6B unit, alongside which is its power pack and the modulation meter. To the left on the table is a switch panel which gives complete control of the station through relays. An oscilloscope, with a separate power unit, is also provided.

The QRO transmitter is 6V6-807-807-813 running 150 watts, built in separate units and housed in a 6-ft. rack, with the heavy power supplies in the two bottom positions. Next comes the modulator, using EF36-EF36-P/P 6L6's triode connected-P/P 807's as triodes, and arranged to plate-screen modulate the 813. Above the modulator panel is the CO-FD-FD section; then the PA as one unit; and finally the aerial tuning panel.

Aerials in use are 66-ft. with 600-ohm feeders, a 66-ft. dipole, and a 14-mc dipole running E-W. The aerials are brought in to a switch panel on the wall, for quick selection.

A small stand-by Tx is also available for 7 mc working, running 15 watts. To date, operation has been mainly with CW on 7, 14 and 28 mc, 'phone being used on 1.7 mc only. It is the intention to commence 'phone working on 14 and 28 mc, with the equipment as described above.

G3BDS is a good example of neat and compact station design, with everything in its place and to hand, making for easy and efficient operation.

Have You Seen the DX Operating Manual?

THE MONTH WITH THE CLUBS

FROM REPORTS

The opening-up of the winter season is heralded by a great burst of activity among the Clubs, and reflected in the fact that we have received 37 reports for inclusion this month. The tale is the same everywhere—of interest on the increase once more, of better attendances, and of winter programmes full of promise.

By the time this is published, Club Secretaries who have reported to us during the last six months should have received the rules for the forthcoming Magazine 1.7 mc Club Contest (December 4-12), for which we hope to see a record entry. We are assured of hot competition from among last year's high scorers, but a little new blood will make things all the more interesting. Will secretaries please note that though MCC entries will be accepted up till December 3, we want to be able to print a full list of entrants in our December issue, for which the closing date will be November 12. Those Clubs that may get their entries in before October 15 will also be listed in the November Magazine.

Deadline for next month's reports is first post on October 15. Please address them, as usual, to Club Secretary, *Short Wave Magazine*, 49 Victoria Street, S.W.1.

South Manchester Radio Club. —Welcome to this newcomer, which had its first gathering on August 20, at the Northenden Church School Rooms. Meetings will be held there at 7.30 on October 15 and 29, November 12 and 26, and December 10. A full programme of events has been organised, with Morse classes, talks on Transmitter Technique and visits to places of interest. There are two licensed transmitters among the membership and several more "hopefuls."

Tees-side Amateur Radio Society.—Permanent headquarters are now at 400 Linthorpe Road, Middlesbrough, and consist of a club room, transmitting room and a workshop. A visit was recently paid to the local police station (officially, of course l) and the radio gear was inspected. Morse classes and a course in radio are about to open.

Catterick Amateur Radio Club. —This club is now meeting every Tuesday evening. Major Ken Ellis of MD5KW is back in Catterick, and ex-MD5JH is also there. Lectures during the past month have been on the TU5B Conversion and on the Principles of Frequency Measurement. Visitors or "transients" will be welcome "in the shade of that 72-ft. stick."

West Kent Radio Society.— Activities continue at a high level with a much-increased membership. Lectures, demonstrations, films and visits have all taken place recently, and new members from Sevenoaks, Tunbridge Wells, Tonbridge, Southborough and outlying districts will be welcomed.

Malvern and District Radio Society.—Twenty-six members attended the Junk Sale in September, and an informal discussion followed the main business. On October 6 G2AO is to talk on The Atlantic City Conference.

Warrington and District Radio Society.—Meets on alternate Mondays, 7.30, in the Sea Cadet Headquarters. Recent meetings have included a talk on High-Fidelity Reproduction, a film show, and a talk on VHF and Television Aerials. On October 16 a visit is being paid to the Port of Liverpool Radar Station.

Worthing and District Amateur Radio Club.—The former Worthing Group has reorganised under this new title, in order to widen the scope of the club and to admit more members. Meetings are on the first Thursday, 7.30, at Oliver's Cafe, Southfarm Road. New secretary's QTH in panel.

Wirral Amateur Radio Society. —Lectures were recently heard on radar (CR Tubes and Time-Bases), from Mr. D. H. McClelland. October meetings are arranged for the 6th and 20th, both 7.30, at YMCA, Whetstone Lane, Birkenhead.

Hi-Q Club, Giffnock.—Discussion during the past month has centred on 145 mc gear. The DX section are testing 21 mc equipment in readiness for the new band. GM3AEC, the original chairman, has changed his QTH and becomes an Honorary Founder Member. GM2KP, 3AKK and 4JO were recently present at a private showing in the university of "Atom-Splitting" with 30 million volts. (We gather that all returned safely.)

Reading Radio Society.—At a recent meeting members who had expected to remain mute in the audience were privily called on to the floor, without warning, to give brief descriptions of their stations and the gear used. The instructor of the local Technical College class on Radio for the Amateur also gave an interesting talk on modulation systems. In September a 5-metre DF contest was held, but results are not yet to hand.

Stourbridge and District Amateur Radio Society.— Members who attended the September meeting enjoyed a talk by G3CLG on Communications Receivers. The lecturer has been building them for nearly 20 years and knows his subject ! In Octo-

ber there is to be a display of 145 mc gear and a discussion thereon, followed by a dis-cussion on band-planning. Meetings are on the first Tuesday, Science Block, King Edward's School.

Radio Society of Harrow.— Recent talks have covered quality reception of FM broadcast, 5-metre aerial sys-tems, and Wheatstone bridges. The society's transmitter is finished and tests will be carried out at future meetings. On October 19 there is to be a talk and demonstration by Denco. Meetings every Tuesday, 7.30, at Northwich Tea Rooms, Kenton Road, Kenton.

Solihull Amateur Radio Society .--- A DF test was held at the end of August ; many members participated and all had a good time. Meetings are held on alternate Wednesdays at Headquarters-the Old Manor House, Solihull.

Slade Radio Society .-- October 1-8 represents Slade's 21st Birthday Week, and a special programme has been arranged. October 1-Lecture on the Cavity Magnetron ; October 2—Visit to Droitwich ; October 6-Demonstration of communication on 3.5 mc; Octo-ber 8—21st Birthday Dinner. On October 15 there is to be a lecture on Photo-Electric Cells in Industry, by Mr. K. H. Varney, a member.

Kirkcaldy Amateur Radio Society.—A hearty welcome to another newcomer to these columns. The club meets on the first Tuesday and third Wednesday of each month in the Station Gaill Kingeldy. the Station Grill, Kirkcaldy, at 7.30. Morse instruction is given regularly, followed by talks and discussions; a visit to the BBC relay station at Falkirk is planned, among other trips. Membership stands at 40, and prospective members should contact GM3DWV, the Hon. Sec. (OTH in panel).

Mansfield District Radio Society.—This club, formed on May 1, meets monthly at the Swan Hotel, Mansfield. In September members visited Messrs. Whiteley's radio factory, and on October 10 a discussion on Band Planning will be held at 3 p.m. New members will be heartily welcomed to this meeting. Secretary's QTH in panel.

GEC Model Engineering and Electronics Society .- This society has a strong Amateur Transmitting Group, among whom are several licensed members and some eligible ex-Service types. The club hopes to put in an entry for the MCC in December, several of the members being anxious to try their hands on 1.7 mc.

Sutton and Cheam Radio Society.-They have just suffered a sad loss by the death of the late Secretary, Mr. B. J. Blount. The office has been taken over by Mr. L. Seaton

Herewith are the names and addresses of the Hon. Secs. of Clubs reporting this month. They will be pleased to give every assistance to prospective members : BLACKPOOL. H. D. Ashworth, G4PY, 5 Albion Avenue, Blackpool. BRADFORD. W. S. Sykes, G2DJS, 287 Popar Grove, Great Horton, Bradford. BRIGHTON. F. Harrop, G3DVL, 12 Park Street, Brighton. CARLISLE, J. Ostle, 2 Outgang, Aspatria, Carlisle. CATTERICK. L/Cpl. B. G. Taylor, c/o 2 Sqdn., 1st T.R., Royal Signals, Catterick Camp, Yorks. COVENTRY. J. W. Swinnerton, G2YS, 118 Moor Street, Coventry. DARLINGTON. G. Walker, G2AWR, 7 Geneva Crescent, Darlington. EDGWARE. R. H. Newland, G3VW, 3 Albany Court, Montrose Avenue, Edgware, Middx. G.E.C. C. Edington Sutton, G3ANQ, Osram Valve Department, Magnet House, Kingsway, London, W C2. G.E.C. W.C.2 GLE.C. C. Hungton Suiton, GYAIV, Ostani Vaive Department, Wagnet House, Kingsway, Eondon, W.C.2.
GIFFNOCK (Hi-Q). J. D. Gillies, GM2FZT, 3 Berridale Avenue, Glasgow, S.4.
GRAFTON, W. H. C. Jennings, G2AHB, Grafton LCC School, Eburne Road, Holloway, London, N.7.
HARROW, J. R. Pikett, 93 Whitmore Road, Harrow, Middx.
HOUNSLOW. A. H. Pottle, 11 Abinger Gardens, Isleworth, Middx.
HOUNSLOW. A. H. Pottle, 11 Abinger Gardens, Isleworth, Middx.
KINGSTON. A. W. Knight, G2LP, 132 Elgar Avenue, Tolworth, Surrey.
KIRKCALDY. J. Gray, GM3DWV, 19 Haig Avenue, Kirkcaldy.
LIVERPOOL. W. G. Andrews, G3DVW, 17 Lingfield Road, Liverpool, 14.
MALVERN. E. Cross, Daivington, Priory Road, Malvern.
MANSFIELD. T. S. White, G4DS, Lyndene, Fern Street, Sutton-in-Ashfield, Notts.
NORTH-WEST IRELAND. D. R. J. Adair, G13BVB, Cosy Lodge, Culmore Road, Londonderry.
READING. I. Watts, G6WO, 817 Oxford Road, Reading.
SOLIHULL. H. C. Holloway, 20 Danford Lane, Solihull.
SOUTHEND. J. H. Barrance, M.B.E., G3BUJ, 49 Swanage Road, Southend-on-Sea.
SOUTH MANCHESTER, M. I. Wilks, 57 Longden Lane, Northenden, Manchester.
SPEN VALLEY. J. Ackroyd, 128 Westgate, Cleckheaton, Yorks.
STOURBRIDGE. W. A. Higgins, G8GF, 35 John Street, Brierley Hill, Staffs.
SUUTON AND CHEAM. L. Scaton, 8 Croft Road, Sutton, Surrey. SUTTON AND CHEAM. L. Seaton, 8 Croft Road, Sutton, Surrey, TEES-SIDE. H. Walker, G3CBW, 9 Chester Street, Middlesbrough, WANSTEAD. R. J. C. Broadbent, G3AAJ, Wanstead House. The C TEES-SIDE. H. Walker, G3CBW, 9 Chester Street, Middlesbrough.
WANSTEAD. R. J. C. Broadbent, G3AAJ, Wanstead House, The Green, London, E.11.
WARRINGTON. W. R. Murray, G3CUB, 56 Crow Wood Lane, Widnes.
WEST CORNWALL. R. V. Allbright, G2L, Greenacre, Lidden, Penzance.
WEST KENT. R. L. Pluck, G4AY, 9 Prospect Road, Southborough, Kent.
WIRRAL. B. O'Brien, G2AMV, 26 Coombe Road, Irby, Heswall, Cheshire.
WISHAW. A. R. T. Williamson, 14 Coronation Road, Irby, Heswall, Cheshire.
WORCESTER. J. Morris Casey, G87C, C/o Brookhill Farm, Ladywood, Droitwich.
WORTHING. F. T. Tooley, 62 Becket Road, Worthing.
YORK. G. W. Kelley, G5KC, 123 Kingsway West, Acomb, York.

A full programme of lectures and demonstrations has been arranged for the coming season. Several members with full licences have acquired 1746 kc crystals and "net" on this frequency soon after 10.30 p.m. Other clubs might well copy this scheme, but please note that "netting" does mean using one spot-on frequency and not spreading all over the band, as some have been known to do !

Coventry Amateur Radio Society.—At a recent meeting a talk on home-made television gear was followed by a display of members' own home-made apparatus of all kinds, from superhets to an automatic sender. Autumn lectures will cover subjects from Interference Suppression to Induction Heating: G3BJC, from Penzance, is among a number of new members.

North-West of Ireland Amateur Radio Society.—The club station, GI3CFH, is now licensed for 150 watts 'Phone and CW, and the 150-watt PA and Modulator are well in hand with their working parties. A BC348 receiver was also acquired recently. Membership is on the increase and several of the clan are well on the way towards their call-signs. There is a certain amount of interest in 5-metre work.

Liverpool and District Short Wave Club.—Attendance at recent meetings has been good; recent lectures have been on Radio Telephony, by the Chairman, G6KS; and on the Eddystone 640 and the BC221 by Mr. W. Lawson, G4PF. The club wishes to express its appreciation of the regular attendances by the Treasurer, G&JU, in spite of his very arduous duties at Speke Airport.

West Cornwall Radio Club.— This club has now come out with its own publication, called *The Radio Link*. We have seen the first copy with interest, and learn from it that a Special General Meeting is being held shortly to discuss the future of the club, one of whose problems is the large but sparsely populated area



Photograph taken at the August meeting of the Derby & District Amateur Radio Society, when the lecturer was G5RW. Derby have their own clubroom and all Amateur Radio interests are covered.

(from the amateur point of view) with which it has to cope. Prospective members, whether from Falmouth, Truro, Redruth, St. Ives or Penzance districts will be equally welcomed by the Hon. Sec.

Brighton and Hove Group.— Big things were planned for September 19, with an afternoon attempt on the 2350 mc record (between High Salvington and Lancing). This was to be followed by a Social. Unfortunately it will, of course, be past history as you read these notes, though an account of the 13 cm test may appear elsewhere in this issue. During October a Junk Sale is being arranged; meetings are held on alternate Mondays at the Golden Cross Hotel, Western Road, Brighton.

Wishaw and District Radio Club.—This club has started the new season with a full programme. Meetings are held at the Marshall Street Institute, Wishaw (Friday at 7.30), but a search is being made for more suitable premises. The Secretary (QTH in panel) will be pleased to welcome newcomers. Kingston and District Amateur Radio Society.—Fortnightly meetings at the Kingston Hotel have been resumed. An instructive lecture on Electrolytic Condensers was given by Mr. H. C. Daly at the last meeting, and a comprehensive programme of coming events has been arranged. Next meetings, October 7 and 21 at 7.30.

Darlington and District Amateur Radio Society.— Welcome to yet another addition to the ranks this month. They meet on alternate Thursday evenings, 7.30, at the Temperance Institute, Gladstone Street, but are hoping to acquire a suitable room where a more permanent HQ can be established.

Edgware and District Radio Society.—Membership is now over 70, and this club must surely hold the record for overseas visitors, who have included VK3TZ, VK2XM, ST2MP, VE3BKO, ZS6GH, VE7VO, SM5JN, F9BS, VK2IR, VQ4AWH and W4JBI. Weather rather spoilt the DF contest in September, but spirits. were undamped and the transmitter was located. The Mullard series of film strip lectures on The Radio Valve will be given as a monthly feature, beginning on October 13.

Grafton Radio Society.—This club meets every Monday, Wednesday and Friday at 7.30, and Morse instruction is given at every meeting. Lectures covering the RAE syllabus commence shortly, and a large stock of gear is in hand for the season's constructional programme. New officers were elected at the third AGM in September the president for this session is GW3ALE. New members welcomed.

Blackpool and Fylde Amateur Radio Society.—A meeting room has now been found at the Chamber of Trade Hall, 53 Queen Street, and meeting night has been altered to the *third* Tuesday in the month. It is hoped that members who have not been regular attenders will now return and give the club their full support.

Worcester and District Amateur Radio Club.—The film lecture on The Radio Valve was given at the September meeting, and it is hoped to give the complete series later on. For the November meeting it is hoped that a discussion on The Multi-Range Electronic Testmeter can be arranged with the co-operation of The Automatic Coil Winder Co. Ltd. and the British I.R.E. Southend and District Radio Society.—Next meetings are to be on October 15 and 29 at the Municipal College, Southend, 7.45. Radio activity in the district has increased enormously and there are now 43 licensed amateurs in the vicinity !

Wanstead and Woodford Radio Society.—The Woodford Fete went off with a swing, three transmitters being on the air. The Television Group is also under way, and the Transmitter Group is building a new transmitter for the MCC. Please note Secretary's change of address (in panel).

Hounslow and District Radio Society.—The autumn session opened on September 8 with a very successful meeting, during which three short talks were given : Neon Stabilisers for the BC-221, Frequency meters and Electronic Transmission of Movement. The club is having an evening "up west" on December 18.

Carlisle Amateur Radio Society.—As from October 1 meetings will be held on the first and third Fridays at the Trades Hall, Scotch Street, Carlisle. The first lecture, by Mr. J. Ostle, will be on Receiver Principles and Fault Finding. On October 15 there will be a Quiz, the questions for which will be sent in by members.

HAVERFORDWEST AND DISTRICT

It is proposed to form a club in Pembrokeshire with headquarters in Haverfordwest. Prospective members should contact R. J. Price, GW3ECH, 28 Rectory Road, Trecwn, Pembs.

Spen Valley Radio and Television Society.—Winter activities begin with a demonstration of PA equipment by the Chairman, followed by a lecture on Aerials. October lectures are both by visitors : G6KU on Amateur Radio, October 13, and Quartz Crystals, October 27. Meetings are at 7.30 at the Temperance Hall, Brook Street, Cleckheaton.

Bradford Amateur Radio Society.---The new season has opened, and on October 19 an Exchange and Mart will be held. November 2 sees a talk and demonstration on Disc Recording, by Mr. A. R. Land (G2UY). New members for the season will be welcomed.

York and District Short Wave Club.—The winter programme opened with a bumper Junk Sale and continues with progressive lectures. Slow morse practice is radiated by two members taking alternate nights, and a "round-town link" on 145 mc is being organised.

POINT ON THE 145

The Type 145 oscillator is very prone to frequency jumping and whisker effects due to the varying contact resistance of the runners on the variable inductances. This can be overcome by the modification described below.

First, saw through the arm connecting the vernier adjusting knob with the main dial; detach the vernier knob, remove the spindle with the sawn-through arm, and in the mounting hole remaining on the panel fit a small 100 $\mu\mu$ F variable condenser, and wire it up to the grid coil. Then, fit pigtail leads to each end of the grid and anode rods, allowing enough slack for the rotation of the rod—the pigtail lead is taken to the tag wiring on its respective coil unit; this modification is to short out any possible bad connection which might be present in the bush end of the rod.

To set up the VFO, tune to the required band, lock the main dial and then adjust for frequency on the parallel variable condenser, which will give a frequency swing of about 130 kc on the 3 \cdot 5 mc band. *—From* G6FU, 51 Victoria Road, Surbiton, Surrey.


\star

RECEIVING LICENCE

Possession of a transmitting licence does not now, as it used to, mean that you are exempt from taking out a general receiving licence. Are your tickets in order and available for immediate GPO inspection should the question be asked?

Hams should know!

An unsuppressed motor car can seriously interfere with Ultra short-wave and Television reception



The "Belling-Lee" suppressor L630 screws into specified makes of distributor caps after removal of the H.T. lead terminal, which is then screwed into the top of the suppressor.

Many large concerns have suppressed "fleets" of vehicles which show that the campaign, for the voluntary suppression of car interference, is proving a success.

One Televiewer, who, disgusted with seeing his picture spoilt by car interference, bought fifty suppressors and gave them gratis to his neighbours, tradesmen, etc., and owners of vehicles frequently passing his house. He now considers his total expenditure well worth while, but is fortunate in not living on a main road.

Everybody cannot do this, but everybody can suppress their own cars, and encourage their friends to do so, at a reasonable cost.


Distributor suppressors cost 1/6 each, are easily fitted and do not affect engine performance.



CELESTION

The following Celestion P.M. Speakers cover a wide range of frequencies at an even response. They are greatly favoured for use in domestic receivers.

The complete Celestion range available to readers of the *Short Wave Magazine* includes models with chassis dameters of $2\frac{1}{2}$ ", $3\frac{1}{2}$ ", 5", $6\frac{1}{2}$ ", 8", 10", 12" and 18". Peak handling power capacities of $\frac{1}{4}$, 1, 2, 3, 4, 6, 12 and 40 watts.



MODEL P8D

CHASSIS DIAMETER	MODEL	VOICE COIL IMPEDANCE (OHMS)	POLE DIAMETER	FLUX DENSITY (GAUSS)	TOTAL GAP FLUX (MAXWELLS)	PEAK POWER HANDLING CAPACITY
8″	P8D	2·3	""	6,200	24,000	4W
8″	P8M	2·3		8,000	31,000	4W
8″	P8G	2·3		10,000	39,000	4W

The Public are requested to order from their local Radio Dealer. Wholesalers are supplied by the sole Distributors : CYRIL FRENCH, LTD., High Street, Hampton Wick, Middlesex. Phone : KINgston 2240. Manufacturers should please communicate direct with

CELESTION LTD., SUMMER ROAD, THAMES DITTON, SURREY Telephone : Emberbrook 3402-5

OCTOBER 1948

PREMIER RADIO

MORRIS AND CO. (RADIO) LTD.,

All Post Orders To : JUBILEE WORKS, 167 LOWER CLAPTON RD.

Callers To: 169 FLEET STREET, E.C.4 (Central 2833)

PREMIER MAINS TRANSFORMERS. All primaries are tapped for 200-230-250v, mains 40-100 cycles. All primaries are screened. All LTS are centre-tapped.

List No.	Output	
SP. 175A.	175-0-175v.	50 m/a.
SP. 175B.	175-0-175v.	50 m/a.
SP. 250A.	250-0-250v.	60 m/a.
SP. 250B.	250-0-250v.	60 m/a.
SP. 300A.	300-0-300v.	60 m/a.
SP. 300B.	300-0-300v.	60 m/a.
SP. 301A.	300-0-300v.	120 m/a.
SP. 301B.	300-0-300v.	120 m/a.
SP. 350A.	350-0-350v.	100 m/a.
SP. 350B.	350-0-350v.	100 m/a.
SP. 351.	350-0-350v.	150 m/a.
SP. 351A.	350-0-350v.	150 m/a.
SP. 352.	350-0-350v.	150 m/a.
SP. 375A.	375-0-375v.	250 m/a.
SP. 375B.	375-0-375v.	250 m/a.
SP. 425A.	425-0-425v.	200 m/a.
SP. 425B.	425-0-425v.	200 m/a.
SP. 501.	500-0-500v.	150 m/a.
SP. 501A.	500-0-500v.	150 m/a.
SP. 503.	500-0-500v.	250 m/a.
SP. 504.	500-0-500v.	350 m/a.
SP. 750.	750-0-750v.	250 m/a.
SP. 1000.	1000-0-1000v.	200 m/a.

PREMIER COIL PACK 4-BAND. Consist of a fully-wired and calibrated coil pack of the latest type; 5-Position switch includes a gram, position. Wavebands covered, 13.6-52 metres ($22.5\cdot8$ mc/s), 51-200 metres (3-9-15 mc/s), 200-550 metres and 900-2,100 metres. Air dielectric trimmers on all short wave coils. Unit consists of 3 screened sections, Aerial, R.F. and oscillator. Dimensions of pack, $6'' \times 4\frac{1}{2}' \times 2\frac{1}{2}''$. Also included near the transformers with permeability tuned

Dimensions of pack, $6 \times 4\frac{2}{3} \times 2\frac{4}{3}$. Also included pair I.F. transformers with permeability tuned litz windings of high "O." 3-gang condenser, drive spindle, drive wheel. Price with circuit diagram, 85/-, or complete with coloured glass dial, backplate, pointer, dial light brackets and drilled 7-valve chassis, with blue prints, \$5/10.

SUPERHET TUNING PACKS. Completely wired and aligned. 13-40, 40-120, 200-557 metres. R.F. stage, 465 k/c: 9 connections only. Complete with 3-gang condenser, calibrated, engraved Perspex dial, and S/M drive. Litz wound polystyrene insulation, permeability tunned I.F.'s, 7 k/c, bandwidth. Price complete, \$3/17/6.

THE FAMOUS R.1155 RECEIVER. These are all Brand New and Unused. Frequency range 18 mc/s-75 kc wavebands. Complete with 10 valves (including Magic Eye). Completely enclosed in black crackled metal case, $16^{\circ} \times 9^{\circ} \times 9^{\circ}$. Brand New £12/12/-Used models £8/8/-

OUR NEW ENLARGED CATALOGUE IS NOW READY. PLEASE SEND STAMP FOR COPY

							Price
6.3v. 2-3			••	••			25/-
4v. 1a. 4							25/-
6·3v. 2-3	a. 5v. 2	a.			••	• •	25/-
4v. 1-2a.			••	••			25/-
6.3v. 2-3				• •			25/-
4v. 2-3a.			-2a.	••	• •		25/-
5v. 2-3a.			••	••	• •		28/-
4v. 2-3a.				••	••	••	28/-
5v. 2-3a.				••	••	••	29/-
4v. 2-3a.							29/-
4v. 1-2a.					••		36/-
4v. 2-3a.					•••		39/-
5v, 2-3a.							36/-
6.3v. 2-3					••	••	46/-
4v. 2-3a.					••	••	46/-
6·3v. 2-3					••	••	47/-
4v. 2-3a.					• •	• •	47/-
4v. 2-3a.					••		47/-
5v. 2-3a.					••	••	50/-
5v. 2-3a.	6·3v. 2	-3a. 6 🤅	3v. 3-5:	a.		••	65/-
••	••	••	••	••	••	• •	62/6
••	••	••	••			••	67/6
••	••	••	••	••	••	• •	70/

R107. ONE OF THE ARMY'S FINEST COM-MUNICATIONS RECEIVERS. (See "W.W.," Aug., 1945.) 9 Valves, R.F. amp. osc. Frequency Changer, 2 I.F.'s (465 kc/s), 2nd Detector, A.V.C., Af. amp., A.C. mains, 100-250v. or 12v. accum. Frequency range 17-5 to 7 mc/s, 7-25 mc/s to 2-9 mc/s, 3-05 to 1-2 mc/s. B.F. Monitor L.S built in. Complete. Write for full details. £16/16/.

OSCILLOGRAPH POWER UNITS. Input 230v-Consists of Kit of parts incorporating Mains Transformer, metal rectifier, voltage doubling condensers.

E.H.T. TRANSFORMERS. Have a single primary suitable for 200-250y. Mains 40-100 cycles. The output voltages are with an input of 230v.

Type E.H.T.1 Output 800v. rms. at 3 m/a. 15/-Type E.H.T.2 Output 1000v. rms. at 3 m/a. 4v. 2 A.C.T. 25/-

Type E.H.T.3 Output 2000v. rms. at 3 m/a. 4v. 2 A.C.T. 35/-

The L.T.'s are centre-tapped so that C.R. Tubes with 2-v. heaters may be used. Each of these Transformers may be used in voltage doubling circuits, to obtain approx. double the stated H.T. voltages.

METAL RECTIFIERS (Selenium Type).

230v.	30 m/a.	2/6 each	21/- doz.
260v.	30 m/a. C.T.	3/- each	25/- doz.
300v.	75 m/a.	4/- each	36/- doz.
36v.	75 m/a. (bridge)	1/- each	9/- doz.
These re	ctifiers can be us	ed in series	or voltage
doubling	to give any requ	ired voltage.	

LONDON, E.5. (Amhurst 4723)

MAXIMUM RADIATION

Most amateurs spend a considerable proportion of their radio time in obtaining the maximum efficiency from the aerial systems in use at their stations. The Radiocraft Field Strength Meter is a valuable item of equipment in this connection as it will give indication of radiation under various conditions, thus providing a ready means of comparison.

It is supplied in a die-cast aluminium box with a sensitive moving coil meter, and incorporates facilities for monitoring 'phone transmissions. It may also be utilised as an Absorption Type Wavemeter, neutralising device, etc., etc.

Supplied with coils to cover all bands, 1.7-60 mc.

Price £3.9.0

This and many other items of interest are detailed in our current lists, which are available upon demand.


CONSTRUCTIONAL AND MAINTENANCE

If you require an existing piece of equipment modified or overhauled, or gear constructed to your require-ments, Radiocraft C & M Service will provide a quotation for the job.

Messrs. Johnson's (Radio) of Macclesfield, Cheshire, will provide any information on Radiocraft Equipment, as will Messrs. A.C.S. Radio, of Bromley, Kent.

Radiocraft Ltd

II CHURCH ROAD · UPPER NORWOOD LONDON · S.E. 19 'Phone : LIVingstone 4787



This unit uses the well-known Q.C.C. Power type crystal, which is undoubtedly the most rugged and active crystal cut available for amateur use. The crystal is mounted in our type U dust-proof holder, with standard # in. pin spacing, as illustrated above

standard $\frac{3}{4}$ in, pin spacing, as illustrated above. The P5 unit has a temperature co-efficient of 20 cycles per megacycle per degree Centigrade temperature change. Used with a 6V6 or 6L6 type beam tetrode, it will give up to 5 watts r.f. output on the fundamental frequency and approximately 3 watts on the second harmonic in the Tritet circuit. Available with fundamental frequencies in the 1-7, 3-5 and 7 Mc. bands for fundamental operation or fre-guency multiplying to any hielder forguency hand

quency multiplying to any higher frequency band.

An official certificate of calibration is sent with each PS unit, giving the frequency under stated operating conditions to an accuracy of 0.025%. PRICES : Ground to your specified frequency

in the above bands £1/17/6

Or ground to a frequency not specified by you ... £1/12/6 but taken from our stock Dut taken from our stock E1/12/9Please note that all the leading dealers in amateur equipment now carry stocks of the P5 crystal unit. THE QUARTZ CRYSTAL CO., LTD. (Directors: E. A. Dedman, G2NH, N. H. R, Munday, G5MA, W. J. Thompson, G2MR), 63/71 Kingston Road, NEW MALDEN, SURREY. Telephone : MALden 0334 • • •



The Famous No. 19 Set ARMY TANK TRANSMITTER/RECEIVER

Receiver and "B" set utilizes 12 valves: 6 6K7, 2 6K8, 2 6V6, 1 6B8, 1 E1148/CV6, 4-gang tuning condenser, B.F.O., relays, etc.

condenser, B.r.O., relays, etc. Receiver frequency 2.8 mc/s continuous in two bands-"B" set frequency 235 mc/s. Transmitter utilizes 3 valves: I 6N6, I 807, I EF50. Also single gang tuning condenser, 0.5 m/a moving coil meter for tuning and voltage checking. Transmitter frequency 2.8 mc/s continuous in two bands. The set is enclosed in strong metal case. Front panel grey, all controls clearly marked. Size: $10'' \times 17'' \times 8''$. Weight 35 lbs. Made by leading U.S. manufacturers, R.C.A., Philco, Zenith erc Zenith, etc.

LASKY'S PRICES :

Complete with all valves, £7/10/-, plus 7/6 extra carriage.

Less valves, £2/5/-, plus 7/6 extra carriage. Less valves and meter, £1/15/-, plus 7/6 extra

carriage. 12/24 volt power packs for the 19 set. 45/-, plus

5/- extra carriage.

Valves soid separately for the above Set 6K7 at 7/6 each; 6K6 at 7/6 each; 807 at 10/- each; 6K8 at 10/- each; 6H6 at 2/6 each; 6B8 at 12/10 each; CV6 at 5/- each; EF50 at 6/- each.

All these valves are brand new and unused.

MODULATOR UNIT TYPE 64

Containing 7 valves : 2 EF50 (CV91); 2 CV54 (high voltage rectifier); 1 807 (VT60A); 1 CV73; 1 CV85 (special type). Dozens of various components, oil-filled condensers, resistances, pot/meters, switches, metal rectifiers, etc. Weight, 50 lbs. LASKY'S PRICE, 22/6, carriage 5/- extra.

Ex-A.M. ROTARY CONVERTERS POWER UNIT TYPE 195. Rated at 100 watts. Input 24 volts D.C. Output 230 volts 50 c.p.s. In smart grey enamelled box with hinged lid, leather carrying handle. Complete with all cables and plugs. Size : 11" long, 11" wide, 8" deep. Weight 30 lbs. A BARGAIN NOT TO BE MISSED. LASKY'S PRICE, 59/6, carriage 5/- extra.

Ex-A.M. INDICATOR UNITS IN STOCK

TYPE 62. Containing 20 valves : 16 CVI 18, 2 VR54, 2 EA50, 1 crystal, etc., also VCR 97 cathode ray tube. Numerous other components. **PRICE 90**/-, plus

7/6 carriage. **TYPE 182.** Containing 8 valves : 3 EF50, 4 SP61, 1 5U4g, also VCR 517 cathode ray tube. Dozens of pot/meters, condenser, resistances, etc. **PRICE 33/6**, carriage 6/6 extra.

TYPE 184. Containing 15 valves : 5 EF50, 3 VR65, 4 EASO, 2 cathode ray tubes— 6° VCR 517 B and $2\frac{1}{4^{\circ}}$ VCR 139 A. Hosts of other useful components, resistances, condensers, etc. PRICE 59/6, carriage 7/6

CYPE 6. Containing 7 valves : 4 EF50, 3 EB34, 6" cathode ray tube VCR97. Resistances, etc. Ideal for vision receiver. **PRICE 69/6**, carriage 7/6 extra.

We publish regularly a detailed bulletin of our ex-Government radio and electrical gear. If you drop us a line with your name and address printed in block letters and enclose a stamp we will send you a copy as they are published.

We also stock a large and varied assortment of small components, resistances, condensers, transformers, chokes and valves, British, U.S.A., Continental, etc., If you are in need of some let us have your order. "Satisfaction or Money Refunded" is our motto.

LASKY'S RADIO

370 Harrow Road, Paddington, London, W.9 (opposite Paddington Hospital)

Phone : CUNningham 1979 Closed i p.m. Thursday



(One minute from Leicester Square Tube Station. Up Cranbourne Street.)

BEST BUY AT BRITAINS TYPE 26 R.F. UNITS. Tuned 5 meter converters

BEST BUY INDICATING UNIT 230. This unit works from AC mains 230v 50cps. Contains mains transformer giving 350-0-350 100 M/a, 2-6·3v windings, 1 5v 2 amp winding, and the following valves: 1 5Z4, 1 Y63, 1 EA50, 4 EF50. Brand new in metal case, made by G.E.C. Price £2/5-. Callers only this item. **INDICATOR UNIT 176.** This also works direct from mains. Contains mains transformer giving 350-0-350 120 M/a, 2 5v 2 amp windings, 1 6·3v 2 amp, 2 v 1 amp winding, and the following valves— 2 5Z4, 1 Y63, 1 EF50, 1 EA50. Brand new in grey metal case, size 18" × 12"× 8", complete with all cables and connectors. Price £2/5/-. Callers only this item. **INDICATOR UNIT 184.** Contains: 1, 6" C.R.T. tube VCR517 : 1, 3" C.R.T. CVR139A; 6, EA50 ; 5, EF50 ; 3, SP61 ; 3, EB34 ; 4, Selenium rectifiers ; 14, pot-meters. Many I watt resistors, condensers, etc. Size of case, 9"×12"×18". Very special price £2/19/6. Callers only. Note : All tubes are demon-strated to callers.

strated to callers

strated to callers. **INDICATOR UNIT Type ID6 APN4 (American)**. Contains 26 valves of the following types: 3, SL7, GT; 14, SN7 GT; 8, 6H6 GT; 1, 6J7 GT; 1, 5" C.R.T. Type 5CPI and 100 K/c crystal. Price **£3/19/6**. Collers only. **RECEIVER Type 3170A**. Complete with 15 new valves: 8, EF50; 2, RL37; 1, RL16; 1, HVR2; 1, R3; 1, EA50; 1, CV188—all brand new. This receiver converts well to a good vision receiver and is excellent for use in conjunction with the above

is excellent for use in conjunction with the above British indicator units. Price $\pm 4/2/6$. Carriage and packing 7/6.

Brand new in maker's cartons, price 27/6 post free. MAKING A SCOPE? Test Set 74 is the ideal MAKING A SCOPE 1 lest set 14 is the local unit for this purpose. It works straight off the mains. We can supply detailed instructions for making one. Details : Size of case, $18'' \times 12'' \times 9''$; 1, 607; 1, 615; 1, EA50; 1, 5Z4; 1, CV6; 5, SP61; 1, HVR2A; 3'' tube VCR139A. Complete with the necessary mains supply and smoothing, etc. All instruments mains supply and smoothing, etc. All instruments tested before despatch. Price with full instructions, tested Defore despatch. Price with full instructions, 66/10/-, or less instructions £5/10/-, plus 15/- carriage. **R1124 RECEIVER.** Range 30-40 Mc/s, contains six new valves : 3, 9D2 ; 1, 8D2 ; 1, 15D2 (frequency changer) ; 1, 4D1 ; 24 ceramic trimmers ; 6, ceramic valveholders ; 6, valve screening cans ; 30, resistors ; 20 pt measure in the under conductive conductive construction

Changer (), 1, 907, 24 veranite timiners, 30, resistors; 3, pot-meters; 6, valve screening cans; 30, resistors; 3, pot-meters; mica and tubular condensers; ceramic coil formers; 5-way 4-bank switch with long spindle and IF transformers, etc. A' real buy at only 19/6, plus 2/6 carriage and packing. SELECTION from our very special bargains. I.F. Transformers 465 K/cs, adjustable iron cores, very high gain. In can, size $3\frac{1}{2}^{\prime\prime} \times 1\frac{1}{2}^{\prime\prime\prime}$, 8/6 pr. Brand new 5" speakers, less transformers, 10/6 each. Brand new 8" speakers, less transformer, 17/6 each. Brand new 8" speakers, less transformer, 17/6 each. Brand new 8" speakers, less transformer, 17/6 each. Brecialt value OFFER. 5U4G, 8/6 ea.; 5Z4, 7/6 ea.; VU133 (Mazda V960), 7/6 ea.; 6V6, 7/6 ea.; 6/- ea.; EF54, 7/6 ea.; 6K30, 3/- ea.; CH6, 2/6 ea.; SP41, SP61, 3/- ea.; VR99, 6/- ea.; VR99A, 6/6 ea. All valves are guaranteed, many are brand new we dre oben oil day Saturdays. Phone : TEMole Bar 0545

Shop hours 9 a.m. to 6 p.m. For the convenience of customers we are open all day Saturdays. Phone : TEMple Bar 0545

THIS MONTH'S SUPER BARGAIN. It is doubtful if you will ever be aute to get such a bargain in components

again. For 7/6 you will receive spares which must cost at least £10 if bought separately, and it's all useful stuff too-here is a list :-

3 2-metre coils

- 3 Tuning Condensers, split stator type.
- 4 2-watt Carbon Resistors, all useful values.
- I Tapped 20-watt Resistor, vitreous 20- and 17-ohm sections.
- 2 2-watt carbon resistors, useful values.
- 6 .05 1,000v Paper Condensers.

- $\begin{array}{l} \textbf{5' b} 1,000 \text{ raper contenses},\\ \textbf{3' 1},000 \text{ raper condensers},\\ \textbf{1} \text{ Heavy metal chassis, size } 12'' \times 7'' \times 2''.\\ \textbf{1} \text{ Louvred Casing size } 12'' \times 7'' \times 4''. \text{ Finished grey} \end{array}$

DATA BOOKS. Copied from official publica-

tions, giving circuit diagrams, component values

and useful notes : TR1196, BC.342, BC.348, BC.312, BC.221, R.208, R.103A, R.107, M.C.R.1,

R.1155, W/S.22, RT.18, W/S.19, R.1116a, all at 2/3 each, also Walkie-Talkie 58, 3/6, "Demobbed "

valves, 2/6. "£15 Television Receiver," 7/6.

List free on application with stamp. 200 bargains

- cellulose.
- 2 H.F. Chokes,

described.

- 4 · | Mfd 450 Paper Condensers.
- 2 .15v Paper Condensers.

5 .001 Mica Condensers, Bakelite enclosed. 1.01 3,000v Paper Condenser. 24 Rubber Grommets, assorted sizes. 6 I-watt Resistors, all useful values. 6 1-watt Resistors, all useful values. 40 3-watt Resistors, all useful values. 40 3-watt Resistors, all useful values. 40 Silver Mica Condensers, assorted values, including 10, 15, 20, 40, 50, 150, 300 and 500 M.M.F. types. 4 English Octal Valve Holders. 2 5-pin Valve Holders. 1 9-pin Valve Holder 3 Diode DI Valve Holders. 8 Condenser Clips, assorted sizes. 2 Insulated Output Sockets.

Assorted Nuts, Bolts and P.K. Self-threading Screws. Miscellaneous bits and pieces including four Tag Boards, 14 Chassis-mounting Connection Tags, Grid Caps, screened and otherwise, Levers, Rollers, Connecting Rods, Rubber Retains, etc., etc., This is undoubtedly a bargain which you should not miss. PRICE is 7/6 plus Rubber Retains, etc., etc. This is undoubtedly 1/6 post and packing. Order item No. 264.

£15 TELEVISION RECEIVER. We

invite you to call on Saturdays before 5 p.m., during Television transmitting time, to see this excellent little receiver working. If you can't call send without delay for the constructional data. Price 7/6. The longer you leave it before ordering the longer you will be without the excellent entertaining that television offers.





3 Electron House, Windmill Hill Ruislip Manor, Mdx.

TU5B-We still have a these left-unused, complete with data. 25/- post free.

VOLUME VI

OUTSTANDING BARGAINS

METER MOVEMENTS D.C. moving coil highly sensitive 100 microamp movement only, with pointer 6/6 or two in one case 10/6.

CONDENSERS, ELECTROLYTIC 64 mfd 150v 1/3 each or 10/- dozen.

BATTERY CHARGER KIT. Keep your test accumulator in good condition from 230v A.C. mains; double wound transformer, metal rectifier, ballast resistance, terminals and base plate, $2v \frac{1}{2} \operatorname{amp}$, 21/-, $6v \frac{1}{2} \operatorname{amp}$, 35/- with connection diagram.

TRANSFORMERS AUTO 230/110v 85 watts 25/-, 150 watts 35/-.

B.T.H. TRANSFORMERS 200/230/250v 50 cycles input 2v 20 amps and 75v 6 amps with 15 taps 70/carriage paid England and Wales.

METAL RECTIFIER 75v 6 amp **£4.** SOLENOIDS. Powerful Electro-magnetic D.C. ironclad solenoid 3'' screw-in core, weight 1 bl 00z. 6/25v lift 7/28 lbs; No. 1 **4**/-, No. 2 with 3 separate windings **4/6.** Wound solenoid coil only 27 gauge enamelled wire, excellent as H.F. smoothing filter chokes 2/-.

DIMMER RESISTANCES. Totally enclosed 100 ohms 1 amp, 2/6, 50 ohms 1 amp, 2/6, open panel type 10 ohms 1 amp, porcelain former, wire wound, 2/6 THE DEM. CONTINUITY-TESTER, A self-

THE DEM. CONTINUITY-TESTER. A selfcontained portable circuit-tester for all electrical circuits. Almost pocket size, $6\frac{1}{2}$ in. $\times 3\frac{3}{4}$ in. $\times 2\frac{1}{4}$ in. A beautifully-made Govt. instrument; new, totally enclosed, polished wood case with carrying strapand contact switch. The experimenter's best friend. Worth 42/-. A limited number are offered at 12/6 post free.

Please include postage for mail orders.

ELECTRADIX RADIOS

214, Queenstown Road, London, S.W.8 Telephone : MACaulay 2159. ZERO TEMP. CO/EFF. OR 1000 kcs LOW TEMP. CO/EFF. PRICE £3.0.0 TYPE S FOR ALL AMATEUR RANGES LOW TEMP. CO/EFF. CUTS PRICE £1.12.6 7/6 extra for specified freq.

TYPE B.C.

DUAL FREO, UNIT

GIVING 100 kcs

BROOKES CRYSTALS LTD. 10 STOCKWELL ST., LONDON, S.E. 10 GRE 0410

3 GOLDHAWK ROAD, Lyons Radio SHEPHERDS BUSH, LONDON, W.12 Telephone : Shepherds Bush 1729

42-ft. Steel Aerial Masts

Known in the R.A.F. as aerial masts type 50, these are made up as complete kits of 9 tubular sections each 2" dia. with base plate, full set of upper and lower guys, set of steel pickets, picket marker, insulators, head section with pulley, 60-ft. lanyard and all fittings. Nothing else required for this really super mast. Easily erected. Brand new in canvas bag with leather handles. £3/12/6 (carriage 7/6).

American IFF. Receiver, Type BC966

A useful piece of equipment fitted with 12v input motor generator (output 450v at 60mathese are easily convertible into efficient AC/DC fractional H.P. motors). Contain 12 valves (7 65H7, 2 6H6, 3 7193) and numerous other components. In metal cases approx. $12'' \times 12'' \times 8''$. 27/6 (carriage 5/-).

H.P. Electric Motors (Repulsion Start-Induction)

110 or 220/230v 50-cycle single-phase. 1,460 r.p.m. American made (Century Electric Co.). In perfect order. £4/10/- (carriage 6/-).

Indicator Unit, Type 157

These units are fitted with the now well-known cathode ray tube type VCR97 (6" short persistence) employed in several television designs. Contain also 20 valves (mostly SP61's), Muirhead slow-motion drive, and very many useful components. Good condition. $\pounds 4/-/$ (carriage 12/6 with 5/- refundable on return of packing case).

R.F. Units, Type 25

Brand new. A few only still available. With valves. 16/6 (postage 1/6).

Battery Amplifier AI134

Fitted with QP21 and 210LF valves. Includes mic. input and output transformers, etc. Good used condition. 10/6 (postage 1/6).

American Metal 6L6 Valves

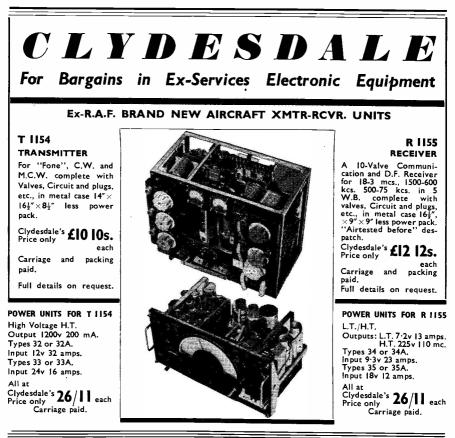
Brand new and fully guaranteed. 13/9, post paid.

Contactor Relays


12 and 24v coils, 12 amp. contacts. All brand new. 5/6 each, post paid.



OCTOBER 1948



BRAND NEW IN MAKER'S ORIGINAL PACKING



Ex-U.S.A.A.F. PANORAMIC GUNNERY TRAINER, MARK I Comprising :---

35 mm. Sound Film Projector, soundhead photoelectric cell. CE-2, etc. Sound Amplifier. 4 valves, 5Z4, 6J7's, 6F6, etc. Control Amplifier 4 valves VB150/30, 6X5, 6517

Control Amplifier, 4 valves, VR150/30, 6X5, 6517, 2051, etc. Two photo-electric cells CX-25, etc. etc., In wood cabinet $48\frac{1}{2}^{\prime\prime} \times 19\frac{1}{2}^{\prime\prime} \times 10\frac{1}{2}^{\prime\prime}$, operating voltage 115v 60 c/s., consumption 405 watts. Operating Manual, blus a reel safety Film Sparse kir

Operating Manual, plus a reel safety Film Spares kit, with 6 each lamps, 3 photo-cells, 12 valves, etc., etc.

Clydesdale's Price only £35 each. Carriage paid Packed in a wood case.

Send now for New Illustrated Lists. Please print Name and Address



'Phone : SOUTH 2706/9

VISIT OUR BRANCHES IN ENGLAND, SCOTLAND AND NORTHERN IRELAND

1 14/ 8 7

VELWYN high stability cracked carbon resistors from stock

The following values are 5 per cent, tolerance and therefore eminently suitable for use in receivers and radio instruments where stability is of great importance.

Other features of high-stability cracked carbon resistances are low temperature co-efficient, tropicalised finished and very low noise level. T 617E

+-WATES	SIZE. IYPE NO.	3022		
32 ohms	470 ohms	7∙5K ohms	75K ohms	
50 ohms	560 ohms	8·2K ohms	100K ohms	Type No. 3623 🚽-WATT
56 ohms	680 ohms	10K ohms	150K ohms	In the following valves only : 1.5 meg.
68 ohms	820 ohms	15K ohms	220K ohms	- , , ,
91 ohms	IK ohms	22K ohms	250K ohms	2 meg., 2·5 meg., 3 meg. 9d. EACH
100 ohms	1.5K ohms	25K ohms	270K ohms	
150 ohms	2·2K ohms	27K ohms	330K ohms	
180 ohms	2.7K ohms	33K ohms	470K ohms	Type No. 3635 2-WATT
220 ohms	3·3K ohms	39K ohms	500K ohms	••
270 ohms	4·7K ohms	47K ohms	750K ohms	In the following valves only :1K, 8-2K,
330 ohms	5∙6K ohms	50K ohms	I Meg.	1/6 EACH
390 ohms	6·8K ohms	56K ohms	ALL 8d, EACH	•
I-WATT	SIZE. Type No.	3634		
100 ohms	2.0K ohms	25K ohms	500K ohms	
150 ohms	2.5K ohms	50K ohms	750K ohms	We will also have available shortly a full
250 ohms	5∙0K ohms	75K ohms	I Meg.	range of Welwyn high-stability cracked
500 ohms	7.5K ohms	100K ohms	2 Meg.	
750 ohms	10K ohms	150K ohms	2·2 Meg.	carbon resistances plus or minus I per
IK ohms	15K ohms	200K ohms	3 Meg.	cent, tolerance.
1.5K ohms	20K ohms	250K ohms	5 Meg.	
	ALL	I/- EACH	-	

Please include sufficient for Postage and Packing

Shop Hours : 9 a.m. to 5.30 p.m. (including Saturdays). 9 a.m. to 1 p.m. Thursday

Phones: AMB 5393 TELE-RADIO (1943) LŢD. PAD 6116 & 5606 177a EDGWARE ROAD, W.2

GGYA

WESTERN GATEWAY HEADQUARTERS FOR RADIO EQUIPMENT AND COMPONENTS

100-150 mc/s TRANSMITTERS

400 cps power supply and smoothing using pair of high voltage 836 rectifiers. Brand new in original cases. £5/10/-, plus 7/6 carriage.

Tune No. 2411

AM-14/APT. P.P. 4E27/8001 (HK257), P.A. Stage. As above with 836 rectifiers, etc. Not new but in first-class condition. £4/10/-, plus 7/6 carriage. BC610 Exciter Units (see QST July 48). 10-1.5 m/c 6/6., 1.5-2.0 m/c, 8/6.

BC610 Tank coils for top band, variable link. 10/6 Eimac & Jennings. Vacuum Condensers for extending range in high power transmitters, 50pf and 100pf, 20,000v working.

T39/APQ9: 420-450 mc/s transmitter. Valves : 1 931A Electron multiplier. 2 6AC7's, 1 6AG7, 1 931A Electron multiplier, 2 6AC7's, 1 6AG7, 2 807's, 2 8012's. Guillotine tuning. Wave guide antenna matching. IN22 crystal output monitor. £4/15/-, plus 7/6 carriage.

RCA PLATE TRANSFORMER. Input 190/-250v 50cps. Sec.: 2,000-1,500-0-1,500-2000 v at 800 m/a. Weight 97 lbs. net. Size 9" × 9" × 7½". £6/10/- each.

R.C.A. MODULATION TRANSFORMER Primary 10 400 ohms, suitable 805, TZ40, 813 in class B. Sec. 4,300 ohms, suit any P.A. up to 1kW. Weight 67 lbs. net. Size $9^{\prime\prime} \times 9^{\prime\prime} \times 7^{\prime\prime}$. £4/15/- each.

A.M.I.E.E.

ARTHUR

R.C.A. MODULATION UNITS. Comprises Mod. Trans. as above, driver and filament trans-formers. Valveholders and balancing controls for P. 805 valves, on chassis, ready for use. (Input 190/250, 50 cps.) **£7** each.

G2BAR

MODULATION TRANSFORMER, made by "Permador," U.S. Primary. 6,700 ohms, C.T. Secondary, 4,500-5,500 ohms. Size 6"× 6"× 5". Handle 200 wates of audio. 50/- each.

I E CHOKES

500m/a. 15-20H. 80	stance Weight Price ohms. 20 lbs. $25/-$ ohms. $6\frac{1}{2}$ lbs. $10/6$	
--------------------	---	--

CONDENSERS	. OIL IMF	PREGNATED	ļ
Consister Manking		Size	Prico

Capacity 110			
4 4 mfd.	3,000	9″ × 7″ × 5″	25/-
4 mfd.	2,000	5″ × 5″ × 2¼″	15/-
4 mfd.	1,500	5″×5″×2½″	12/6

Tuning Units. Soiled. TU5, TU6. 15/each.

Others, 12/6 each. New cartoned TU5, TU6, 22/6 each. Others, 17/6 each.

SPECIAL OFFER

Plate transformer and modulation transformer as above in one case available at £10 the two transformers.

All items carriage paid in England unless otherwise stated.

RADFORD A.M.Brit.I.R.E. Telephone : 64314

G6YA 28 Bedminster Parade, Bristol, 3 Open Saturdays : 9-5.30 p.m.

н.

SHORT WAVE MAGAZINE

avis ALEC SUPPLIES

18 TOTTENHAM COURT ROAD, LONDON, W.I

Tel.: MUSeum 2453

Tel. : MUSeum 4539

s. d.

1 17 6

200

Shop hours : Monday-Friday 9-5.30, Saturday 9-1

TRANSFORMERS MAINS

VARLEY (All primaries 10-0-200-230 volts, ou c.p.s.)	÷	8.	α.	
EP70250-0-250V 70mA; 0-4-6.3V 3A; 0-4-5V 2A Size 3 3 × 3 3 × 3 1 in. Fully shrouded	1	16	0	
EP50350-0-350V 85mA; 6.3V 2.5A; 5.0V 2A. Size 31 × 31 × 31 × 31 × 31 × 31 × 31 × 31	1	15	0	
EP51350-0-350V 85mA; 2-0-2V 2.5A; 2-0-2V 5A. Size 31 × 31 × 31 in. Unshrouded	1	15	0	
EP75350-0-350V 120mA; 0-4-6-3V 4A; 0-4-5V 2A. Size 3 × 3 × 3 × 3 in. Fully shrouded	2	2	0	
EP53350-0-350V 130mA; 0-4-6·3V 4A; 0-4-5V 2A. Size $3\frac{1}{2} \times 4 \times 3\frac{2}{3}$ in. Unshrouded	2	0	0	
EP57.—375-0-375V 150mA; 2-0-2V 2·5A; 2-0-2V 2A. 2-0-2V 6A. Size 44×4×31 in. Unshrouded		5	0	
EP54.—500-0-500V 180mA; 6·3V 4A; 5V 2A. Size 4#×5×44 in. Unshrouded	3	9	0	
EP56500-0-500V 200mA; 6.3V 3A; 5V 2.5A; 2-0-2V 4A. Size 4 ± × 5 × 3 ± in. Unshrouded	3	12	6	
EP59-2-0-2V 5A. Size 2×3×21 in. Unshrouded		2	6	
EP78.—Auto transformer. 100-110V 120VA. Size $3\frac{1}{2} \times 3\frac{1}{2} \times 4\frac{7}{4}$ in. Fully shrouded	2	2	0	
STEWART (All primaries except where otherwise sta 230-250V, 50 c.p.s.)	ted	, 21	10-	
$250-0-250V \ 80mA; \ 6-3V \ 3A; \ 0-4-5V \ 2A.$ Size $3\frac{1}{4} \times 3\frac{1}{2} \times 4\frac{1}{4}$ in. Fully shrouded		13	6	
325-0-325V 150mA; 4V 1A; 4V 1A; 6.3V 2.5A; 5V 3A. Size $3\frac{1}{2} \times 4\frac{1}{2} \times 4\frac{3}{2}$ in. Unshrouded		0	0	

by 3A. Dize 37 (1.5 V 4A; 0.4 5V 3A. Size 33 × 4 × 44 in. Fully shrouded 30 - 0.3 50 V 250 mA; 6 3 V 6A; 4V 8A; 0.2 6 3 V 2A 4V 3A. (Electronic Engineering Tele. Spec.) Size 2 14 6

41×41×	61 in. Un	shrou	ded	• •			5	5	0
500-0-500V	200mA;	6-3V	4A; 5	7 3A.	Size	4×4†			
×6¦ in.	Unshroud	ed				••	8	18	6

TURN YOUR BEAM

PROPELLER PITCH MOTORS, as per QST, July, 1947, page 54. 6 to 30v. reversible, I to 10,000 reduction gearing. D.C. model, £1/17/6. Converted for A.C. £2/5/-. Wt. 40 lbs. approx. C.W.O. car. 5/-.

TRANSMISSION LINE. Flat twin, 400 ohms, Carry kilowatts, 6d. yard. Free sample, s.a.e.

CERAMIC SWITCHES. Heavy duty, 3-pole 4-way, 100W.R.F., 5/-.

1147B RECEIVERS. New and boxed. J RX for 145 mcs., £2/7/6, C.W.O., car. 2/6. Just the

MATCHED SPEAKERS for BC 312, 342, 348 receivers, in black crackle cabinets, 8 in. imes 8 in. imes41 in., as new, 6 in. PM, 6-8 ohms with self-con-tained transformer for 4000 ohms, £2/7/6, C.W.O., car. 2/6.

EDDYSTONE 640, £27/10/-. H.P. or part ex-change. Get our price first. Agent for Denco, Eddystone, Raymart.

Electronics Televisor, chassis, etc., in stock.

ROCK RADIO (G3LN) **1801 PERSHORE ROAD, BIRMINGHAM, 30**

Phone: KIN. 2797

EVERYTHING GUARANTEED

230V primary only. Sec. 1,000V 4mA; 4V 1AOT.; 4V 1AOT. Heater insulation equal to full peak inverse. Size 24×24×44 in. Unshrouded 230V primary only. Sec. 1,750V 4mA; 4V 1AOT.; 4V 1AOT. Heater insulation equal to full peak inverse. Size 34×24×44 in. Unshrouded. (For use with VOR57, etc.) 4,000V 4mA; 4V 1AOT.; 4V 1AOT. Heater insulation equal to full peak inverse. Size 34×34×44 in. Unshrouded. (For use with VOR57, etc.) 4,000V 4mA; 4V 1AOT.; 4V 1AOT. Heater insulation equal to full peak inverse. Size 34×34×44 in. Unshrouded. Unshronded (For use with 9 in magnetic) 230V primary only. Sec. 6.3V 6AOT. Size 24×24 ×44 in. Unshrouded 230V primary only. Sec. 6.3V 2AOT. Size 24×2× 24 in. Unshrouded 3 5 0 1 18 6 0 18 6 ELSTONE (All primaries 200-230-250V screened primaries) MT/A.-350-0-350V 100mA; 5V 3A; 6.3V 4AOT... 1 16 0 MT/A150.-350-0-350V 150 mA; 5V 3A; 6.3V 5AOT 2 6 6 2 16 6 376 MISCELLANEOUS Qualrad Pri.-210, 230, 250V. Sec. 250-0-250V 70mA; 6-3V 2ACT; 5V 2-5A. Size 31×3×34 in. Shrouded

 $\begin{array}{c} {\rm Shrouded} & 1 & 7 & 6 \\ {\rm S.M. \ Pcl-200, \ 230, \ 250V, \ Soc. \ 350V, \ 75mA, \ 1 \ 7 \ 6} \\ {\rm 4V \ 4A, \ 4V \ 2A, \ Size \ 34\times4 \ in. \ Half \ Shrouded} & 1 \ 17 \ 6 \\ {\rm Woden \ Pri, \ -10/15, \ 200/210, \ 230/240V, \ Sec. \ 350- \ 350V, \ 5mA, \ 5V \ 2A; \ 6 \ 3V \ AA; \ 6 \ 3V \ 5A, \ Size \ 34\times3 \ 1 \ 16 \ 9 \\ {\rm Plessey \ Pri, \ -200-250V, \ Sec. \ 350-0\ 350V \ 10mA; \ 5V \ 2A; \ 6 \ 3V \ 5A. \ Size \ 34\times3 \ 3\times3 \ 1 \ Shrouded \ . \ . \ . \ 1 \ 17 \ 6 \\ {\rm Shrouded \ MA, \ Size \ 34\times3 \ 34\times4 \ 10} \\ {\rm Shrouded \ MA, \ Size \ 34\times3 \ 34\times4 \ 10} \\ {\rm Shrouded \ MA, \ Size \ 34\times3 \ 34\times4 \ 10} \\ {\rm Shrouded \ MA, \ Size \ 34\times3 \ 34\times4 \ 10} \\ {\rm Shrouded \ MA, \ Size \ 34\times3 \ 34\times4 \ 10} \\ {\rm Shrouded \ MA, \ Size \ 34\times3 \ 34\times4 \ 10} \\ {\rm Shrouded \ MA, \ Size \ 34\times3 \ 34\times4 \ 10} \\ {\rm Shrouded \ MA, \ Size \ 34\times3 \ 34\times4 \ 10} \\ {\rm Shrouded \ MA, \ Size \ 34\times3 \ 34\times4 \ 10} \\ {\rm Shrouded \ MA, \ Size \ 34\times3 \ 34\times4 \ 10} \\ {\rm Shrouded \ MA, \ Size \ 34\times3 \ 34\times4 \ 10} \\ {\rm Shrouded \ MA, \ Size \ 34\times3 \ 34\times4 \ 10} \\ {\rm Shrouded \ MA, \ Size \ 34\times3 \ 34\times4 \ 10} \\ {\rm Shrouded \ MA, \ Shrouded \ Shr$

NEW COMPONENTS BRAND

MAINS TRANSFORMERS Type A. Drop through. Top shrouded. Primary tapped 100-250v. Secondary 280-0-280v 70mA; 5v, 2a; 6·3v, 3a. 16/6. Post free.

Type F. Above chassis mounting. Fully shrouded, Primary tapped 200-250v. Secondary, 350-0-350v, 80mA; 5v, 2a; 6·3v, 3a. 18/-. Post free.

Both these transformers are varnish impregnated. Several other types in stock. List available.

THERMOCOUPLE METERS. 350 mA 24" diameter. Several well-known makers. Boxed, 37-.

VALVES

DET20 (VR135), 4/-. VR105 Neon stabilisers, 8/6.

CONDENSERS. 100 pf., Eric midget Cerami-cons; 100 pf., Eric N750 Ceramicons; -001 mfd., Micamold; 200 pf., UIC Silver mica; -02 mfd., 750v, Sprague; -004 mfd., SKC Silver mica; -1 mfd., 350v, Micamold. All 4d. each, 3/6 doz. Midget -1 mfd., 150v, and -05 mfd. 350v, 6d., 5/6 doz. 16 mfd. 350v Electrolytic. Small can. 2/6.

OUTPUT TRANSFORMERS. Multi-ratio. 4/4.

Cash with order only. Postage extra under 20/-, except on mains transformers. List of many other bargains available. Trade supplied.

M. WATTS **38 CHAPEL AVENUE, ADDLESTONE, SURREY**

Telephone : Weybridge 2542

¥ к STEEL MASTS. Sectional, 27' high, 4" in diameter. Guys supplied. Ideal for rotary arrays. 50'-. Carriage paid. CONVERTERS. 12v input, 100vA with 0-300v, A.C. Meter and voltage regulator resistor. Output 230v, 50 cycles. 44/10/-. RECEIVER. Type 159. 4-Band, auto-switching, less valves. 12/6. TRANSFORMERS. 6.V.6. output. Ratio 20-1. Suitable for 3 to 4 ohm speakers, 7/6 each. HEATER TRANSFORMERS. 230v 50 cycles. Primary 4v, 1-5A or 3-5A. 10/- each. SWITCHES. Yaxley Pattern 2-Bank, 3-Pole, 3-Way. Price 1/3. 1-Bank, 2-Pole, 6-Way. Price 1/3. 1-Bank, 2-Pole, 6-Way. Price 1/3. 1-Bank, 2-Pole, 6-Way. Price 1/3. 1-Bank, 2-Pole, Change-over. Price 1/3. 1-Bank, 1-Pole, 3-Way, with D.P.S.T. Toggle switch, 1/6. 4' and 64' Click Plates at 6d. each Misc. Wafers for above 4d. each. Misc. Wafers for above 4d. each. CONDENSERS. 25Mfd, 25v working, 6d. each. 1'Mfd, 600v DC working B.I. at 9d: each. POWER PACKS. Special for R.1155 Receivers. 200-230v 50 cycles with 6.V.6 output stage built in. ViBRATOR POWER UNITS. 200v at 100mA wich 0.Z.4 Rectifier. 25/-. SECONDHAND. Flat and Wave Coil Winding Machines, in good condition. Prices on application. G & V Q THE TRADING POST LTD.

40 SOUTH EALING ROAD, EALING, W.5 Phone : EAL 5903

SHORT WAVE (HULL) RADIO

145 MC/S

Having been on this band for a month we still think a beam is very necessary, why not make up your own ?—we can supply all the parts :—

- (a) Distrene dipole centres to take #" rod elements. Waterproof, low loss and self-supporting, e.g., five required for five element beam. Price 6/6 each
- (b) ½" rod elements, specially made to fit the above and long enough for you to prune your beam to any frequency in 144-146 band. Price, per pair, 5/-

Sectional Metal Aerial Masts, 33', as per our August advertisement. Price £3/10/-

Beam Indicators (see June "Short Wave Magazine").

2" dial, now 10/6

3" dial now 12/6. Packing, etc., 1/-.

Receivers : SX 28 £35.

HRO Senior with coils and power pack £36.

SHORT WAVE (HULL) RADIO . 30/32 Prince's Avenue, HULL

Telephone : 7168

THE MAIN AMATEUR SERVICE OF THE NORTH

¢####3-

HK3BI - G6HP MULTI-BAND DX ANTENNA

Amazing DX Reports (see May issue)

REDUCED BCI. NO FONE INSTABILITY OR FEEDBACK. 3-BAND OPERATION. (All Bands with the longer top.) BETTER THAN A BEAM. EQUALLY GOOD FOR TX OR RX. Listen to HK3BI on 28 and 14 Mcs (and on 3.5 Mcs). Supplied ready to erect, no complications, with full data and instructions. In use by many leading DX Stations.

A REVELATION FOR THE DX ENTHUSIAST

ONLY £3 Cash with order.

Why waste time erecting a beam for ONE BAND when our MULTI-BAND aerial gives you BETTER RESULTS on 3 bands? (All bands with the longer top.)

eriitta

33 or 66 ft. top, with 30 ft. ribbon. Extra ribbon charged at 9d. per yard, any length supplied, please specify.

TRANSMISSION

"The Tx likes this aerial. It loads better than any aerial I have tried, and even though I have 20 ft. of ribbon in the shack I get none of the bad feedback effects on fone."—GW6GW.

"The 3-element beam which I have now discarded never did this for me."—G2AAW.


RECEPTION

"It was most surprising to note such a vast difference (in signals) from all the other measured aerials I have tried out on my AR77, even though the top is much lower in height."—GW3CBX.

Satisfaction guaranteed or money refunded. A fairer offer could not be made. Please mention if you would also like a copy of our latest lists. Available only direct from :----

AMATEUR RADIO SERVICE G6HP • CANNING ST., BURNLEY • Tel.: 2999


H.P. RADIO SERVICES LIMITED. OFFER .



BC456B 40 watt Modulator Unit contains 1625 (same as an 807 with 12v heater), 1215 Triode and VT150 Neon Stabiliser. 3 Supersensitive relays. Modulation Transformer. Driver Transformer. Output Transformer. Precision Resistors, Condensers, etc. Brand New in original cartons. 19/6 each, carriage paid.

Immediate safe delivery and satisfaction guaranteed H.P. Radio Services Ltd., Britain's Leading Radio Mail Order House 55 County Road, Walton, Liverpool,

Est. 1935 Tel. : Aintree 1445 Staff Call Signs : G3DLV, G3DGL



BC-453, THE Q5'er, 190/550 kc/s. These sets are now well known for their use with communication receivers to give improved selectivity, attenuating unwanted signals by at least 30 db., making single signal reception easily obtainable, and improving even the H.R.O.

Full details of the easy conversion were contained in the S.W.M. for September, and we also supply full information.

We guarantee them to be brand new in the makers' SEALED packing, unused and in perfect condition, they are offered at the lowest price yet for new sets, 42/- post free. Most firms are offering used ones, but ours are absolutely brand new and perfect. Furthermore, with every set we send one pair of HIGH RESISTANCE headphones, free of charge. It's the best buy yet.

Why not write for our new catalogue? Many more bargains offered. It's entirely free of charge : send a postcard now.

TORBAY ELECTRIC Fairhaven, 43 Colley End Park, Paignton, S. Devon

SMALL ADVERTISEMENTS

TRADE ADVERTISEMENTS

9d. per word, minimum charge 12/-. No series discount: all charges payable with order, Insertions of radio interest only accepted. Add 25% for Bold Face (Heavy Type). No responsibility accepted for errors.

SEND us your requirements and let us quote you. SAll radio spares, new and surplus. A.F.L.A.R.E.S. Brendon, New Bridge Road, Billingshurst, Sussex. OSL's and LOGS by MINERVA. Always new Minerva Press, Elm Park, Essex. TRANSFORMERS ! TRANSFORMERS ! RE-WANDE AND STREAMS OF THE

Minerva Press, Elim Park, Essex. Builden Holm TRANSFORMERS ! TRANSFORMERS ! RE-WINDS AND SPECIALS. WE ARE THE PREMIER FIRM IN THE NORTH SPECIALISING IN AMATEUR TRANSFORMER REQUIREMENTS. AIR MINISTRY APPROVED. WAVE-WOUND RF COILS TO SPECIFICATION. PROMPT ATTEN-TION TO ALL ORDERS. TRADE ENQUIRIES INVITED.—G6VS, CARLTON COILWINDING CO., CARCO WORKS, CHURCH ROAD, BIRKENHEAD. SCR-522 New 832, 30/- ea.—HUGHES, TONNING STREET, LOWESTOFT. J AST few BC221, £7/10/-. One faulty, less Xtal,

LAST few BC221, £7/10/-. One faulty, less Xtal, £3/10/-. Both plus 10/- canvas case carriage. BC348,£14: Modified AC,£18. Buyer collects. Sale 3816, G5CP, 33 Manley Road, Sale, Manchester. CALLING RADIO AMATEURS—Receivers R1155,

CALLING RADIO AMATEURS—Receivers K1153, R1355, etc., wave-meters, amplifiers, indicators, power units, cathode ray tubes, valves, etc. Send for list.—Billings, 606 Kingsbury Road, Erdington, Birmingham 24.

list.—Billings, 606 Kingsdury Koau, Erungton, Birmingham 24. A LUMINIUM chassis and panels quickly made to Supplied bright or crackle flish. Estimates free. Precision built coils, tuner units, etc. Data sheets on request.—E.A.D., 13 Bence Lane, Darton, Barnsley. HIGH-POWER 230-VOLT 50-CYCLE SELSYN MANTENNA ROTATORS. COMPLETE WITH GEARING AND MASTER INDICATOR SELSYN, IN WEATHER-PROOF CASE. THESE COST OVER \$90 ; WILL SELL AT \$6'10', PLUS CARRIAGE. THEY ARE CAPABLE OF TURNING A HOUSE ROUND ! TIPLE-POLE D.T. HEAVY DUTY ANTENNA SWITCH, TOGETHER WITH SUPPER CO-AX SWITCH; WILL SWITCH SIX DIFFERENT CO-AX SWITCH; WILL SWITCH SIX DIFFERENT CO-AX ANTENNAS ; AMERICAN MANUFAC-TURE. THESE TWO SUPER SWITCHES 10/6, PLUS CARRIAGE.—G. D. ROUSE, 13 MOWSON LANE, WORALL, NR. SHEFFIELD.

LANE, WORRALL, NR. SHEFFIELD. SPEECH Clipper and low-pass filters made to your requirements. SAE for list.—Aysgarth Manu-facturing Co., 5, Aysgarth Road, Wallasey, Cheshire. ELECTRIC Bulbs, any voltage, any amperage, any type, promptly available.—Suplex Lamps, Ltd., 239 High Holborn, London, W.C.1. HOLborn 0225, 4543.

4343. QSL CARDS AND LOG BOOKS, APPROVED BROS., PRINTERS, ELLAND, YORKS. COPPER Wires: Enamelled, tinned, Litz, cotton/ silk covered. All gauges. BA screws, nuts, washers, soldering tags, evolets. Ebonite and laminated bakelite Permanent detectors, etc. List S.A.E. Trade supplied. —Post Radio Supplies, 33 Bourne Gardens, London, E.4.

 $\mathbf{N}_{6K7, 6V6, 6F6, 6J7, 5U4, 5Z4, MU4, FW4/500, 6L6, }$ EL32. All television and radio components stocked. S.A.E. for list .- A.G. Supplies, 90 Melrose Avenue, Mitcham, Surrey.

Mitcham, Surrey. CALL Book. Complete list of HAMS throughout the world, 10/-, plus 9d. postage. Radio Handbook latest edition, 17/6, post paid. Order now, the above are in stock. C.Q.- the Amateur magazine published in the U.S.A. Subscribe now, only 17/6 for 12 large monthly issues.—Dale International Publications, 105 Bolsover Street, London, W.1.

SMALL ADVERTISEMENTS

TRADE-continued.

XTALS—Thermo Units, 4 mc, 1/-. Thermo Units, containing 2 Xtals, 7275-7290 kc, 4/-. Blanks for regrinding, 4 n.c and 7275 kc, 1/-each, 7300 kc, plated

regrinding, 4 n. c and 7275 kc, 1/-cach. 7300 kc, plated and wired, 1/3. Dural telescopic aerials, 5/- each.— GW3AX, Thomas, Kittle, Bishopston, Swansea. G2OO'S guaranteed valves, all new, unused. 6AC7, 7SA7, 6SG7, 6SH7, 6SK7, 6SS7, CV18 (RK34), 12SG7, 12A6, 12C8, 12SR7, 6L5G, 2X2A, 12SK7, 9006, 6/6 each. KTW61, 6D6, VR65, VR65A (SP41), VR137 (RL16), 41MPT, and 12v 4-pin vibrators, 5/- each. 617, 6K7, 6K8, 6L7, 6SF5, 6SN7, 6SL7, 2050 gas tetrode, 6X5GT, 6AB7, 6SQ7, 6G6 6B8, 9/6 each. 2C26, VR150/30, VR105/30, 6J6 6AG5, 6C4, 1T4, 6AG7, PT15, 12/6 each. 832, 35T. 35/- each. 805's, 40/-. 4-pin Jones plug socket, 1/6 each I-Octal valve boxes, 4/6 dozen. Mains transformer, 2000v-1500v, 1000v-0-1000v, 1500v-2000v, at 450 watts, £3/15/-. Also 800v-0-800v, 450 watts, £3/2/6.-A. C.

Holle, Loose Village, Maidstone, Kent. CANADIAN portable power units. Specified for 19 set and other Tx, Rx, etc. Input 12 or 24v, oupput 265, 540v, HT contains rotary transformer, OZZ rectifier, vibrator pack, spare vibrator, etc., 30/-Homing adaptors, ZB2, for conversion to 144 mc pre-selector, 35/-, post 2/6. Send for Lists. S.A.E. please,—Radio Sales (Luton), 55 St. Mildreds Avenue, Luton, Beds.

BC348 converted for AC Mains, £18. B2 TU10B-26B, 10/-. Valves, meters, spares, etc. S.A.E. for lists.—Portland Electrical Services, 137 Portland Road, Luton. *Phone* 776.

SHOP assistant required. Preference given to person Swith technical knowledge of radio, or amateur.— Apply Tele-Radio (1943), Ltd., 177A Edgware Road, W.2. Pad. 5393. 2. Pad. 5393.

W.2. Pad, 5393. TX Valves, 808, 37/6: 811, 45/-: 813, 70/-: 25/-: VT.127A (100TL), 60/-: 304TL, 200/-: 1619, 12/6: 1625, 6/- (60) doz.): 2026, 10/-: HK24, 30/-: HK.257B, 60/-: 1624, 10/-. Rectifiers. 866, 25/-: HK.257B, 60/-: 1624, 10/-. Rectifiers. 866, 25/-: HK.257B, 60/-: 6X5, 5W4, 7/6: 5Z3, 10/-: 5R4G7, 960-0-960, 175 mills, 7/6 (60/- doz.): RG240A, 20/-. Volt Regulators: VR105, 7/6: VR150, 8/-: 6Y6G for Vol. Reg of 813, etc., 7/6, Rx. Valves. 6J7, 6SJ7, 6K7, 6SH7, 6AC7, 1852, 676, 6J5, 6C5, 6R7, 1LN5, 305, 37, 11726, 6H6 Met, MU 6, 1A5, 128K7, 12A5, 10-: 6K7, 6SH7, 6AC7, 1852, 676, 615, 6CS, 6R7, 1LNS, 3Q5, 37, 117Z6, 6H6 Met, ML6, 1A5, 125K7, 12A6, 12SG7, 12SR7, 12K8, 12SJ7, 12SQ7, 12SA7, 12J5. All at 7/6, 6F6, 6V6, at 8/-: 6L7, 6K8, 6N7, 6SN7, 1613, at 10/-: 6L6G or Met., 12/6. Button Base, 9001, 1A5, 3S4, 1R5, 1L4, 1S5, 1A3, 1T4, at 7/6. Lionel Corp Bug Keys. In spite of depletions made by various ministrics, we can still supply at 50/-. H. Whitaker, G3SJ, 10 Yorkshire St., Burnley. *Phone* : 4024 4924

A MATEUR Equipment Designed and Built to Specification. Transmitters, Modulators, Power Packs, etc. 144 mc Transmitters to order ; also Wave-meters and Tank Circuits. Personal attention to all enquiries.—G2AJ, Beaufort Gardens, N.W.4.

READERS' ADVERTISEMENTS

3d. per word, min. charge 5/-, payable with order. Box numbers 1/6 extra.

PORTABLE, 25w, 160-20 metres, 12A6-1625, ant. coupler, meters and sidetone, 10 in. \times 8 in. \times 5 in., £7/10/-. 34 mc 1626 MO, pair 1624's PA, ganged, calibrated, with ant. coupler, 12 in. \times 5 in. \times 7 in., £7/10/-. Superhet 7Q7-7H7-7H7, 3 5-7 mc, 9 in. \times 4 in. $L^{1/10/-}$. Supernet /Q/-/H/-/H/, 3'>-/ mc, 9 in. X 4 in. X 3 in., £5. Transformers : 230x, 300-300v, 100 mA, 6'3, 5, 22/6. Gardners 800-0-800v 500 mA, 100/-. Bayliss 2'5v, 10A, 25/-. Rich Bundy 4'50-0-4'50v, 250 mA, 6'-3, 5, 4, 3'5/-. 50:1 Outputs, 6'6. Chokes 10H, 60 mA, 5/-. Super 10H 500 mA, 25/-. 465 Midgets, iron cored, 12/- pair. New Valves : 866 (2), T40 (1), 20/-; 35T (2), 35/-; TY1-50 (2), 50/-. Eddystone 5 ft. 19 in. Rack, new panels, £4.--G3VB, 20 West Street, Haslemere.



In response to numerous requests we detail below popular units still available ex our stock. Due to the heavy demand for all our units, we are a little behind with delivery—please bear with us on this account.

RECEIVERS

HEUGLYVENS R1097], Br. new, 1:8-8-5 Mos. £6/15/- (carr. and pkg. 10/-). R1132A, Br. new, 1:00-124 Mos. £4/19/6 (carr. and pkg. 10/-). R1132A, Bl. used, 100-124 Mos. £4/8/6 (carr. and pkg. 10/-). BC4336, Br. new, 200-1750 kos. £6/10/- (carr. and pkg. 10/-). BC60350, Used, 20-28 Moss. £4/(10/- (carr. and pkg. 10/-). BC60350, Used, 20-28 Moss. £3/10/- (carr. and pkg. 10/-). POWER SUPPLIES MORI Davage Pack Br. new, 10/10/- 10/-

POWER SUPPLIES
 MCRI Power Pack, Br. new, AC/DC all voltages. £1/9/6 (carr. and pkg. 2/6).
 Power Unit No. 3, Br. new, AC 200v-250v o/p 220v 60 m/a 6·3v 4-5 angs. £3/10/- (carr. and pkg. 10/-).
 Power Unit 198, Br. new, Rotary Converter 24v, Input 230v o/p AC. 82 (carr. and pkg. 10/-).
 Rect. Power Unit PP51/APQ9, SI. used, 4 5R4GY, 115v 400 c/s Input. £1/5/- (carr. and pkg. 5/-).
 Power Unit 32, SI. used, P/U for T1154, 12v. 15/- (carr. and pkg. 6/-).

6/-). WAVEMETERS

W1117, Sl. used, 125 kcs-20 Mcs. £3/5/- (carr. and pkg. 5/-). W1191, Br. new, 100 kcs-20 Mcs. £7 (carr. and pkg. 5/-).

AMPLIFIERS

A1134, Br. new, 2 valves, Bat. op. 12/6 (carr. and pkg. 2/-). A1416A, Br. new, Broad Band. £10/19/6.

CONVERTERS

RF25 or 24, Sl. used, Either Model. 12/6. RF27, Sl. used. £1/5/-.

TRANSCEIVERS

R3077 I.F.F., Br. new, 12 valves, motor gen. £1/19/6 (carr. and pkg. 7/6).

MORSE OSCILLATORS, Br. new, 2 valves, 12 months' guarantee.

£1/7/- (carr. and pkg. 2/-). ENGINE-DRIVEN GENERATORS, New, 1,000w 24v, coupling-shaft. £1/10/- (carr. and pkg. 7/6).

Terms: C.W.O. Remittances payable to E. & G. Distributing Corporation, Ltd.

MAIL ORDER SUPPLY CO., M.O.S. Dept. SWM,

3 Robert St., Hampstead Rd., London, N.W.I Callers to 24 New Rd., London E.1 Stepney Green 2760-3906

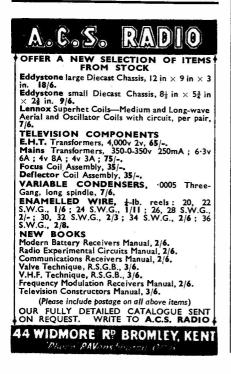
BARNES RAD.-ELEC. CO. 12 Pipers Row, Wolverhampton. (Central)

Special offer of high grade new chokes, 200 mA 5 Hy, 15/-; 60 mA 25 Hy 5/6; 3 amp small L.T. chokes (Ideal filaments), 2/2; also coil or filter formers (Polystyrene) with adjustable top and bottom dust cores size I in. dia. \times 2 in. high, 1/3 or 12/6 dozen. A few TESTED RITI6 8-valve all-wave battery sets left. Send for special leaflet, 3d. Get on mailing list for new lists in preparation.

"You'll probably get it at SMITH'S of Edgware Road"

The fact that this remark is often heard today is the result of twenty years of specialising in WIRELESS COMPONENTS. We know your needs and do our best to meet them (taking advantage of disposal stocks to keep costs as low as possible). • You won't see many sets here, but you WILL see an amazing variety of components, materials, valves, speakers, test gear. cabinets, technical literature, etc.

H. L. SMITH & CO. LTD. 287-9 Edgware Road, London, W.2 Near Edgware Road Met. & Bakerloo. 'Phone PAD 5891. Hours 9-6 (Thurs. 1 o'clock)



SMALL ADVERTISEMENTS

READERS'-continued.

BARGAIN. Radiogram, 3 bands, good condition electrically. Cabinet slightly marked. Nearest £30. Includes records.—G3CGY, 22 Claremont Road, St.

Margarets, Middlesex, SELL.—Hallicrafters SX-24, like new, £20. S-meter, Orystal filter, limiter, AF/RF gains, BFO, instruction book, new valves.—T. K. Chatham, 6 St. James Close, Prince Albert Road, London, N.W.8. 'Phone MAYfair 9222, Ext. 331.

HALLICRAFTERS Super-Skyrider SX17, as new, realigned, all new valves, 4-500 metres, excellent results on 10 metres, £50. L.J. Nosworthy, 67 Corrance Road, Brixton, London, S.W.2. 1155 Send-receive switch, separate RF gain, KT63 output, and power pack, excellent condition, with sense alog OCC words with excitence 252 and

with speaker, also QCC xtals with certificates 3525 and 7040 kc, £17 the lot, or offers?-G3COI, 59 Darlington Street, Wolverhampton. TELEVISION set for sale. A complete set of chassis

TELEVISION set for sale. A complete set of cnassis Tin working order, complete ready for use, 12H Mazda tube, all in good condition, £35.—F. W. Whitworth, 17 Hillview Road, Hatch End. 'Phone 1879. SKY Champion, March 1939. Unused 1940-45. Re-valved, realigned, nearest £20. Buyer collects.—

J. Lambert, 327 Parkway, Iver Heath, Bucks (near Uxbridge).

FOR Sale.—Brand new DC/AC Vibrator Converter for radiogram, radio, etc. Never used. Listed £9. Genuine offer, £7.—Box 378.

A tor radiogram, radio, etc. Never used. Listed 29. Genuine offer, $k_{7-Box} 378$. **R1155**Power pack included, 6V6 output, perfect, Steel case. Details from G3BMG, 36 Claude Road. Rye Lane, London, S.E.15. **BC342** modified, bandspread, etc., buyer collects, E20 or offer? O-Max cabinet, £2/10/-. O-Max full vision dial, £2. PT15, 10/-.-G2BGZ, 6 Wakefield Road, London, N.15. WANTED, 1 set of B2 Tx coils and B2 power pack, exchange 500v AC power pack 6.V.H. 5 rec.-Godwin, P.O.E.D., H.P.O., Jersey, C.I. BRAND new R107, 'Scope-aligned, BFO/AVC, excellent condition, little used. Genuine reasons. Best offer.-Brown, No. 2 Site, Waltham, Lincs. **1500** megger infinity, bang on for AVC, 5/6 dozen, post 6d. 800v test, 400v working 2/F paper condensers. 7/- dozen, post 1/-. 200 μ F 12v electrolytics, 15/-dozen, post 1/-. 200 μ F 12v electrolytics, 15/-dozen, post 1/-. 200 μ F new guick sale. Perfect Stroud, Glos.

HAMBANDER bargain. For quick sale. Perfe condition, as new. Nearest offer £18/10/-. Perfect

V55R Communication receiver, in first-class phones, £12/10/-. Can be seen and tested evenings.-

phones, £12/10/. Can be seen and tested evenings.— Paterson, 118 Scott Hall Road, Leeds. A MERICAN 150-watt transmitter, continuous coverage from 3 0 to 18 1 mc. Complete with LT transformers but no HT supply. Can be driven up to 240 watts. In new condition. BC.221 new. Offers wanted, or exchange considered.—Box 380. V55R Brand new, best offer or part extInage Converter.—Hogg, 27 Shrubland Road, London, E.8. SCR522 less valves), for 144 mc. Three available at £6/10/- each.—32 Emerson Avenue, Middlesbrough. Middlesbrough.

OMMUNICATIONS battery receiver, 5 valves COMMUNICATIONS battery receiver, 5 valves super, complete with valves, 2v accumulators and headphones. Shart enclosed black crackle chassis, Ham built, 10, 20, 40, 80, 160 metre bands, £10 or nearest. R1116A 8-valve battery double-super, less valves. Circuit diagrams, £3. Both carriage paid.—Box 379

150 watt Tx-813 PA-VFO-MOD, power pack, complete in Eddystone rack, £125. Full details from G2HHV, 29, Langdale Road, Dewsbury, Yorks, TU5B VFO, 3.5/7 mc, with 6G6G, 6V6G, VR150/30, £4. Class-D wavemeter, £4.

Eddystone AW2 Receiver complete (factory made), £4. 836's, 15/-.-G3BOC, Ardwyn, Border Road, Heswall, Cheshire.

SMALL ADVERTISEMENTS

READERS'-continued.

G8KD offers new BC-1031A panoramic d50/475 kc IF, £25. VCR97 Cathode Ray tube, £2. Used but in good order, DC to

Cathode Ray tube, 22. Used but in good order, DC to AC Rotary Converters, Admiralty pattern, 24v to 230v, 50 cycles, 75/100 watts, £10. AM pattern, 110v to 230v, 50 cycles, 100 watts, £14. Many new valves as USA 807, 866a, etc. Write or call by appointment.—Newfield, Dore Moor, Sheffield. **R1155** complete and working, £9.—20 Clifton Avenue, London, E.17. **AVO Model 7** for sale. Perfect condition, £12/10/.--Ray, 53 Tufnell Park Road, London, N.7. **BC348** and BC342 Receivers, £14 each: Power 0.16 amps, £3/10/-. Power Unit PE-55, input 12v 16 amps, output 500v, 0.2 amps, 25.-. Case containing 18 crystals (4 in. 2-pin fitting), frequency range in 25 kc steps from 5675 to 8650 kc £6. Valves: New, boxed, types 801 and 46, 5/- each. Microphones and headsets, 5/- each. Jefferson high voltage transformer, boxed, types 801 and 46, 5/- each. Microphones and headsets, 5/- each, Jefferson high voltage transformer, input 110/230v, output 4000-0-4000v at 0-25 amps, £4. LT Rectifiers 12v, 6 amps, 25/- each.—A. J. Hayward, Broadclose Road, Down Hatherley, Gloucester. TU7B, TU9B, all new, unused—12/6 , each. The 3 units, 33/-, carriage paid.— Knight, 82 Fairfield Road, Widnes, Lancs. RECEIVERS—BC342 RCA Model. Modified, complete with auto transformer. BC348, new, modified with internal power pack. R.103A new valves. Also MCR1 complete all accessories. Manuals for

Also MCR1 complete all accessories. Manuals for each Rx. First reasonable offer secures.—G5PO, 143 Old Chester Road, Bebington, Wirral, Cheshire. AR77 reconditioned, re-valved, new S-meter, manual, £40.—Collin, 32 High Street,

Wickford, Essex. CALE.-BC-342

SALE-BC-342 Receiver, fully modified, noise Slimiter, separate RF and AF gains, provision for S-meter, £25. Q-Max S-meter for AR88, unused, 30/-. S-meter, 225, Q-Max S-meter for AR88, unused, 30/-Brookes crystals, with calibration certs., 7017 and 7401 kc, 25/- each. Other xtals available. Collectors' items-2 bound vols. Modern Wireless, Oct. 1923-Jan, 1925, perfect, 45/-. Wireless World, complete 1942-47 inclusive, 50/-. Other gear, books, available. S.A.E. please. All letters answered.-G3CWW, 11 Chevne Walk, Hendon, N.W.4. Hendon 1497. B2BFO, etc., incorporating modification for LS operation, £5/5/-. Or with special midget 230v AC power pack for receiver only, £6/12/6 complete. Carriage 1/6. Mains transformers, tropical, 230v primary, 295-0-295 at approx. 120 mA 2 × 6 3v, 5v, 19/6. Carriage 1/-. Headphones 60 ohm lightweight, 3/6 pair. -G2AIV, 28 Park Drive, Grimsby. MARCONI Communications Receiver, 11 valves, Xtal gate, power supply, offers over £18, buyer collects. Naval Tx Type 5Q MO/Xtal, BA/Db1, 807° output, 90 watts, £8, buyer collects. Xtal 1876 kc, £1:

output, 90 watts, £8, buyer collects. Xtal 1876 kc, £1 : 1000 kc, 15/-. Valves HK24G, two for £1.—G3WS,

558 Upper Brentwood Road, Romford, Essex. WANTED, Hand Mic. W3488, also speaker W3487 for Parmeko Hailing Amplifier Type 432.—Hicks,

High Street, Cinderford, Glos. BC453-4-5 2/6. Scope "Double-tracing" switch using 6SN7's, 1/3, post free.—Williams, 25 Glemmore Road, Birkenhead.

Glenmire Road, Birkenhead. AR88D, perfect, £50. HRO Senior, 9 colls, AR88D, ec., £50. HRO Senior, 7 coils, etc., £40. 1155N modified, new, £22. Q-Fiver and powe rpack, £6. KF27 and 26 Units, modified for 28 and 144 mc, £2 each. All for 230 AC and C.P.—Box No. 381. R.103A7 vaives, covering 13 to 60 metres, £10. —Pugh, 35 Denville Crescent, Birmingham, 8. RME69 with DB20 preselector, £35. Hammar-realigned and in good order. Buyer collects.—G8HH, 65 Chart Lane, Reigate, Surrey. 'Phone Reigate 3968. BC342 aligned and modifed per QST, with matched speaker and auto transformer, £17/10/-,--G2FZO, 4 Fairview Terrace, Moreton-in-Marsh, Glos.

FAULTLESS -SENDING AND RECEIVING!

Here are some extracts from a letter received from a Candler student.

"I could not read a word of Morse Code before I started your Junior Code course." ". . . I took the G.P.O. test for an Amateur Transmitting Licence and G.P.O. test for an Amateur lransmitting Licence and passed very comfortably. I sent a faultless eighteen words per minute without effort and received at fourteen words per minute with no errors; my numerals were also on the right side, sending twelve and receiving fourteen in the allotted one and a half minutes. I am now full of confidence as a result of this success and delighted with the progress I have made." "... I have done all my practising alone. I feel I have really achieved something and would like to thank you for a very fine course."

Ref. 5529. P.J.P.

NOTE : Original letter and many equally fine ones can be inspected at the London Office.

There are Candler Code Courses for

BEGINNERS AND OPERATORS

Send for the Candler "BOOK OF FACTS," it gives details of all the Courses, which are supplied on Cash or Monthlement Courses, which are supplied on Cash or Monthly payment terms.

THE CANDLER SYSTEM CO.

(55S.W.) 121 Kingsway, London, W.C.2.

Candler System Co., Denver, Colorado, U.S.A.

RADIO G200

RADIO G200 Vibrator Supply Unit No. 4. 300v. H.T. Ideal for car radio ; only 19/6, and full of F.B. components ; or the same job converted to work on 230v. A.C. mains instead of 12v. D.C., to give about 300v. at 100 mA, together with 4-5-6-3-12-6v. L.T. for heaters. A bargain at 45/-. Rotary Transformer. 11-5v. input, 250v. at 125mA out. Just the thing for car receivers where space is restricted. 19/6 each. Altimeter Unit—ARNI. 4 Acorns, 9 Metal Octal Tubes and VR150/30, working on about 420 Mc. Absolutely brand new in maker's sealed carton, straight from U.S.A. Full of useful gear for 145 Mc etc.

straight from U.S.A. Full of useful gear for 145 Mc etc. Price 70/- only.

For this month's valves, see page 595.

A. C. HOILE LOOSE VILLAGE, MAIDSTONE, LOOSE 83579 KENT

EDDYSTONE

' £27 10s. 0d. H P. Terms available. · 640 ' Full range of components. All C.O.D. orders promptly executed. Send for Catalogue, 1/- post free. SPECIAL OFFER P.M. Speakers 5 inch 13/-6 inch 14/including packing and postage.

B.T.S

THE Radio Firm of the South. 63, London Road, Brighton I, Sussex. Phone : Brighton 1555.

BENDIX COMMAND RECEIVERS.—Valves, 125K7 (3), 12K8 (1), 125R7 (1), 12A6 (1). BC 453, 190-550 ks, 85 kc1/ks, "C gfiver." BC 454, 3-6 megs, 1,415 kc 1/fs. BC 455, 6-9-1 megs, 2,830 kc 1/fs. All sets in sealed makers cartons. Any set 35/- each, post 1/6 extra.

FEW ONLY BENDIX 455 (MODIFIED).-28-41 megs, 2,830 l/fs. Ideal for television sound. 50/- each, post 1/6.

BENDIX RADIO COMPASS.—Type MN 26Y, Range : 150-325 kcs, 325-695 kcs, 3·4-7 megs. Twelve valves : 6N7 (2), 6K7 (5), 6B8 (1), 6F6 (1), 6J5 (2) and 6L7 (1). Brand New with 28v Generator. **£5**, plus 10/- carriage and packing.

WESTECTORS .- W.X.6 and W.112, 6/- per dozen, post 4d.

"DELCO" HAND GENERATORS. 6v -4amps' handspeed 110 r.p.m. Brand New with spare brushes, 17/6 each.

CONTACTOR TIME SWITCHES by Venners or Smiths. Beautiful clockwork IO-hr. movement, two impulses per second. Brand New in soundproof case, 15/-, plus 1/4 postage.

THROAT MICROPHONES, Magnetic, Low impedance. Brand New with 3-ft, lead and plug. 3/6, plus 6d. postage.

INDICATOR UNITS, BC 1151B.—Two persistent $4\frac{1}{4}$ " SFP7 tubes, two 6H6 valves, 8 volume controls. Brand New, black crackle finish. 55/- each, carriage and packing 7/6 extra.

SOUTHERN RADIO SUPPLY LIMITED

46 LISLE STREET, LONDON, W.C.2. GERrard 6653

CLASSIC ELECTRICAL

364 LOWER ADDISCOMBE ROAD CROYDON, SURREY Telephone—ADDiscombe 4023

"THE TELEVISION SPECIALISTS" South London's Leading Agents

for all Television Components.

Scanning coils, Focus coils, Transformers, Chokes, etc., all available from stock, Big supplies of Ex Gov, surplus radio equipment including R,3132, receivers and 6a, indicators.

ALL COMPONENTS FOR THE ELECTRONICS TELEVISOR AS SPECIFIED

H.A.C.

Short-Wave Equipment Noted for over 15 years for . . .

Short-Wave Receivers and Kits of quality One Valve Kit, Model "C" Price 20/-Two ", ", ", "E" ,, 43/-

"H.A.C." SHORT-WAVE PRODUCTS (Dept. VIC.) 66 New Bond St., London, W.1

SMALL ADVERTISEMENTS

READERS'-continued.

RGD 37 OSC. 22-70 mc, brand new, never used, 2 spare valves, instruction handbook, £10 (carriage extra). Vales, new, 35T, 832A, 20/-: 6AC7, 956, CV63, VR135, 6AG5, 9002, 9003, 9006, 2C26, 7/6. —Olley, 56 Hampton Road, E.7.

TRIPLETT Multi-Range Test Meter, brand newworth £20, for £14: National HRO, brand newcoils 480 kc to 30 mc, with power unit, £42: BC221. brand new, spare valves and handbook, £12: approximately 40 valves, including new 807's, 616's, EF50's, 574's, 6N7's, etc., £15. Eddystone parts, coils, bases and tuning condensers, all new and worth £2 10/-, 30/- the lot. Stripped T.U. units, including all parts, 3 to 15/-. Mains transformers; 400-0-400, 350-0-350, 250-0-250, 4 for £3. BC348 mains transformer, 28v fil, brand new, 30/-. Contact in first instance, W. A. Sparks, 38 Lovely Lane, Warrington, Lancs.

AR88 excellent condition, with S-meter, B2 Rx/Tx with coils, both £52 or offer.—Peck, Whatton, Park Avenue, Carlton, Nottingham.

48 feet Tubular sectional steel concentric mast. Offer £5 or over. 803 with base, 810, 813 : all new. Offers?—Box No. 382, London area.

BC348R perfect, mains, 'phones, converters, nearest £20—also BC221, valves, meters, etc.—S.A.E. to G3DCT, 38 Costead Manor Road, Brentwood, Essex.

HAMMARLUND Comet Pro, crystal model, 8 to 250 metres, 115/230 volt AC, condition as new, complete with circuit diagram and technical literature, f12/10/-,--Bitcliffe, 1 South Street, Watchfield, Swindon, Wilts.

AR88D, Rack mounting, in really first-class condition, £45. Transformer 1000-0-1000 at 300 mA, 851. Pair T240, unused, 30/each, Complete 120-watt modulator and driver with 1000v supply, £20. Complete 200-watt 'phone Tx for 80, 40, 20, 15 and 10: switched, slug-tuned exciter, fully metered and relay operated, 813 final, Mod, TZ40's, Offers over £50.—112 Commercial Road, Bournemouth. 'Phone 5051.

BC342N^{New, 6-band, 1-5} to 18 mc, Xtal, BFO f16/10/-. Carriage paid.—Taylor, 75 Edgehill Road, Winton, Bournemouth.

BC348 Receiver, modified heaters for 6v, £14. —Haskell, 57 Seymour Avenue, Lipson, Plymouth.

AR88D, as new, £35. SCR522, brand new, £7. T1131 power packs, RF, £6: Modulator, £7. BC-639 100-150 mc, 1 RF, 3 IF's, midget valves in RF circuits, air tested on 144 mc, £12. Must be collected or cases provided.—Write, G3DCV, 75 Elwyn Road, March, Cambs.

WILL swop Walkie Talkie, 58 Mark 1, complete with power pack and accumulators, for complete B2. --J. K. Bond, 23 Harding Street, Londonderry, N.I.

SUPER Marconi CR100, laboratory modified by Sexpert, using two EF54's in RF stages, EF52 oscillator, S130 stabiliser on oscillator, S-meter fitted, crystal filter, band-pass filter, black crackle cabinet, chrome handles: comparison test better than HRO, or 88, A gift at £45. Buyer collects, or carriage extra. -Box 384.

MARCONI Comm./Rx, 1 RF, 2 IF, 550 kc-25mc, B'soread, Fine DX'er, 7 mc WAC, wanted power Pack, £12. Also Woden UM2, unused, £3/5/.--Write, Fuller, 85 High Street, Chelmsford,

Hand, so High offect, channister, where the power packs, separate 5v VFO with supply, meters in all stages, 25w mod., aerial tuner, £50, R107, perfect, book, £13. T.1154, complete, £4. Txt 30w CW/'phone 40/160m CO/VFO, with valves, £10, Transformers, 500-0-500v, 250 mA2 \ge 6 3v 5a, 5v 3a £2/10/-: 300-0-300v, 200 mA, 6·3v 5a, 5v 3a, £1/10/- Hand generator, output 24v, ·175a, 300v, 40 mA PT15's, 10/-: EF50, 5/-: SF41, 5/-. Other from 3/- S.A.E. for details or list. Offers ?-Box No, 385.

SMALL ADVERTISEMENTS

READERS'-continued

A MARK III Suitcase Set wanted Condition and price to S. Read, Raneshill Training College, Ransskill, Retford, Notts.

FOR SALE.—Two new 35T transmitting valves, 25/each.—Tomlinson, 18 Torquay Avenue, Shirley, Southampton.

HAM gear for disposal. Valves, condensers, speakers, Transformers, communication receiver, etc. Send S.A.E. for list to G3BNP, Rosenene, Roath Road, Portishead.

SALE.—Class D wavemeter, good condition, f4. Or cxchange for small AC Power Pack, suitable BC221. —G3CPM, 49 Lime Tree Avenue, Broadway, Worcestersthire.

SALE.—Hallicrafters "Sky Chief," £14. Trophy 8, with tuning eye. Both fine condition, £17. Exchanges.—45 Sipson Way, West Drayton, Middlesex.

R.1155, new and modified, would exchange for BC221. Wanted UM2, exchange for new 813.—G3BOI, 1 Raleigh Avenue, Hayes, Middlesex,

TWO serviceable T1154's for sale, complete valves, meters. No power supplies. Going QRT. London. Offers over £5 each. Sold singly—Box No. 383.

EX RAF TR9, 20/80 meters Transmitter/Receiver battery operated, working order, £4, carriage paid, -J. Thewlis, 14 Silverdale Avenue, Denton, Manchester

AR88LF, as new, £35. Hallicrafters S20 Skyvertor, 5-10 metres, £10. Speech amplifier and class B modulator, 50 watt, with 500 volt pack, £10. TU5B, 12/6. Eddystone 640, £22/10/- : also 504, £30. Both as new. SCR-522 in new condition, best offer GM3OL, Westland, Pleasance Avenue, Dumfries.

BRAND new unused BC 348, modified for 220v DC mains, perfect condition, £20 or nearest. Class D Wavemeter, with spares.—Offers Box No. 386.

813 VALVES, brand new and boxed, 32/6 each, post free.—A Redwood, 30 Norwich Road, Thornton Heath, Surrey.

 100^{-watt} Modulator and Speech Amplifier, complete with power packs, two standard panels and chassis, 750v and 300v supplies, UM3 trans., as used by G3RK, £35, or exchange for good Rx.—Spashett's, Bungay, Suffolk.

EDDYSTONE 640. S-meter, speaker, £20: 50-watt £7x, 6L6, CO, 807 PA, Modulator, Power Packs, £25 or near offers.—Bird, 118 Woodpecker Road, New Cross, S.E.14.

Cross, Sz. 14. G3AABGRATE FOLLOWING FIRST CRAFTER MODEL ARRS 28-145 MC, S-METER, AM/FM, NOISE LIMITER, BFO, ETC., 14 VALVE RECEIVER, 415. AR8BD, CABINET MODEL, GOOD CONDITION, \$40. BENDIX BC640A 10-VALVE RECEIVER, 100-155 MC, S-METER, AM/FM, NOISE LIMITER, BFO, ETC., 14 VALVE RECEIVER, \$15. AR8BD, CABINET MODEL, GOOD CONDITION, \$40. BENDIX BC640A 10-VALVE RECEIVER, 100-155 MC, S-METER, AUMONT MODEL 224A OSCILLOSCOPE, WIDE BAND AMPLIFIER, PROBE, ETC., SPECIALLY DESIGNED FOR TELEVISION AND FM SER-VICING, NEW, \$221/0/-, LISTED AT £70. COSSOR MODEL 339 DOUBLE-BEAM OSCILLOSCOPE, WIDE BLUE TRACE, \$35. COSSOR MODEL 343 GANG-ING OSCILLATOR (WOBBULATOR) FM AND AM, \$30. MODEL 15/275U MODULATED, CRYS-TAL CONTROLLED, TEMPERATURE COM-PENSATED, HETERODYNE FREQUENCY COVERAGE 85-1000 MC WITH ACCURACY OF '005 PER CENT, NEW, WITH SPARE VALVES, \$18/10/-. RCA JUNIOR "VOLT-OHMIST" VALVE-VOLT-METER, NEW, \$15. S.A.E, MUST ACCOMPANY ALL ENQUIRIES. WANTED, WIRE RECORDER. G3AAB, 144 PARK ROAD, GREAT SANKEY, WARRINGTON, LANCS.

R.103As new, 100-250v AC, 1.7 to 7.8 mc, with speaker, £11/15/.—G3AWQ, 81 Rye Hill Park, London, S.E.15. New Cross 0149.



UUULPTIUNL KADIU 58 DERBY ST., ORMSKIRK, LANCS. BRIGHT ALI CHASSIS. 16 s.w.g. 3" deep; $10" \times 8"$, 8/6; $12" \times 9"$, 10/6; $14" \times 9"$, 11/6; $16" \times 8"$, 11/6; $20" \times 8"$, 12/6. ROTARY CONVERTORS. 6v D.C. in. 200v 50mA out. 15/-. 3-VALVE R.C. AMPS., with three IT4 valves in ceramic holders, 22/6. EDDYSTONE 640 now £27.10.0, carriage paid.

LINE CORD. -3 amp, 60/70 ohms per foot-2 way, 1/3 per yd. 3 way, 1/6 per yd. Send 2±d. stamp for catalogue.

HALLICRAFTERS S27

Ultra HF, 27·8 to 148 Mc/s, 3 Wavebands, 230 or 110v AC. *£***22**. Similar S27 C, 120 to 230 Mc/s.

BRAND NEW 1154 TRANSMITTER POWER PACKS

230v AC, 1,200v at 200 mA, 220v 110 mA 6.3v 13 amps rectified, fully smoothed, ± 10 .

All the above tested and fully guaranteed.

Carriage paid U.K. Money back if not to your expectations.

FIELD'S 435-437 STRATFORD ROAD BIRMINGHAM II

SMALL ADVERTISEMENTS READERS'-continued.

PE-110 Power Units. 500v at 400 mA, LT's, bias, etc., 5 rectifiers, input 110v, 50c. A super heavy duty U.S. Army job, brand new in crate, £8/10/-.--Taylor, 75 Edgehill Road, Winton, Bournemouth.

AR77E perfect condition, for sale, £30. New valves: EBF11, EF11 (2), EL11: what offers ? 'Phone New Cross 4094 (after 6.0 p.m.) or write G3ACC, 59 Upland Road, S.E.22.

G2OO's announcements now appear in the Trade Small Advertisement column and on Page 595.

SALE.—Hallicrafters Sky Buddy, 550 kc-18 mc, Frecently overhauled, good condition, £10/10/-.— J. F. Acquier, Hillcroft, Station Road, Eynsford, Kent.

TROPHY Eight for sale, including speaker and phones, good condition, S-meter, AVC, 7 to 550 metres, £18.-42 Kings Road, New Haw, Weybridge, Surrey.

30 watt VFO/PA and Power Supply, £12: CO/PA and Power Supply £20: class AB-1 modulator, £15: BC342 and speaker, AC mains, £18/10/-: 5/10 metre superhet, £20: HMV electric gram-unit, £8/10/-: Class D wavemeter, £5. S.A for details.—149 The Moors, Kidlington, Oxford. S.A.E.

R1155₃ss new, 6V6 output, power pack and 10-in. complete with valves and all components for power pack, £6.—Denell, 14 Lipson Hill, Lipson, Plymouth. EDDYSTONE tropical battery "All World Eight" Receiver, 9-2000 metres, 7 coil units, highly efficient, cost over £30, as new, £16 or near offer.-Box 389

CRYSTALS, QCC in holders with certs, 1838, 7048, 7187 kc, 20/- each : 1196TR, with 9 values, £2 : new 3 cm, complete magnetron and klystron assembly with magnetron, 2 klystrons, 2 IN23 xtals, 2 6AC7, etc., £2 : Radio-Aid Bug, £1 : Labgear 4-band 150w coil-switch assembly, less coils, 12/6: BC433 Radio Compass, less valves, 30/-. Valves: CV63's, 5/-: Compass, less valves, 30/-... Valves: CV63's, 5/-: RK715B, 60w RF tetrode, 10/-: VT62's (834), 25/-. AC/DC Avominor, £4/10/-. All guaranteed good or new, carriage paid.-G3UI, 30 Rugby Gardens, Ovenden, Halifax, Yorks.

ALMOST new Tx by G6US. Self-contained VFO, switched 80, 40, 20 metres—807 BA/DBLR-PP813 (75-300 watts), Class B TZ40's, 3 power packs, band-(J-300 watts), class b letws, s point parts (model) the switching (except PA) relay controlled by remote switch, £90. Worth Double. One of best HRO's in "G", Band spread coils (not war-time model), power such 55 Cost more pulse collect a basis. New ¹³G², sand spread cous (not war-time model), power pack, £55. Cost more. Buyer collects above. New Eddystone 100/1000 kc xtal calibrator, £8. B2 Tx, Ex-RSGB scheme, new, at cost, £3/5/- (with coils). New G6HP oscilloscope, £6.—Wintons, Peasmarsh, Rye, Sussex. Tel.: Peasmarsh 243.

1155 pack, 10-in speaker, £15/10/-. Spare valves, 7/-EF50's, in ceramic holders, 4/- : six for 18/-. New 0-100 mA meters, 25/-. VR92's in holders, 5/- pair. 1200-volt pack, £10.-Westinghouse PPI, new, complete, swap for AR88, as new. S.A.E., list .-- Box No 388.

BENDIX RA1B communications receiver, 150 kc-15 mc, good condition, £10. B2 receiver and power, pack, perfect condition, £7. 2 809's, 22/6 each. 6SU7, GTS, 10/6 each. All valves new boxes -Smith, Close Burton, Christchurch, Hants.

OMPLETE, including D.104 mike, 50 watt CW/ COMPLETE, including D.104 mixe, 50 wait Orr, "Phone TX ; 7, 14, 28 mc, commercial job, rack and panel mounting, excellent condition, weight 120 lb. Bargain at £35 : 7-valve single-signal ham band Rx, also excellent condition, £7. No reasonable offer re-fused. Must sell.—Box No. 387.

COMPLETE 10-metre 250-watt CW//Phone station, P/P 35T's, TZ40 modulators, xtal mike, bug and straight keys, HRO receiver, speaker and power pack. Numerous spare receiving and transmitting valves, xtal sub-standard. Rotary beam and mast. Polished mahogany operating desk. Station built regardless of cost. Best offer over £150 for everything, including numerous sparse. Seen London — Bay No. 300 OMPLETE 10-metre 250-watt CW/'Phone station, numerous spares. Seen London,-Box No. 390.

SMALL ADVERTISEMENTS

READERS'-continued.

SALE-R.A.F. R.1116 Receiver, with valves, case perfect, £8 or near offer.-Whittle, 10 West View Grove, Whitefield, Manchester.

R107 communications receiver, fine working order, complete with several extras. Price £15.— 22 Chapter Chambers, Esterbrooke Street, S.W.1.

OING Abroad. AR88, perfect working order, £38. GOING Abroad. AR85, perfect working of day, 2007, 1155, new, with valves, £8. Buyer must collect. Write for appointment.—Richards, 4 Ewan Way, Leigh-on-Sea, Essex. 'Phone Hadleigh 58981 after 8 p.m.

OR sale.-R.1116 Rx, 15-1500 metres, double F Γ superhet, heard any time, $\pounds 4/10/$ -.—Morley, 135 Everton Drive, Queensbury, Middlesex.

BRAND new Avo Oscillator for sale, £11/10/-. 3 Westmount Road, Eltham, S.E.9.

SMITH for all Radio Components

REGISTERED EDDYSTONE DEALER

Also Raymart, Wearite, etc. Send stamp for list of "Q" Coils, Coil Packs, Valves, Chokes, etc. New Goods, also Surplus Stock.

Quick Service.

SMITH

98 West End Road, Morecambe, Lancs. Telephone : Morecambe 436.

Any Radio goods supplied

SLOUGH, BUCKS

We are pleased to announce our appointment as "Eddystone" Stockists, Model 640 Receiver available for immediate delivery. All the usual and unusual short wave and television equipment in stock. Our business is run by HAMS for HAMS. Why not drop in and see us ? THIS MONTH'S BARGAINS HRO, Rack, Power Supply and Coils, £40. HRO, Power Supply, Coils, Noise Limiter and Speaker, £50. CR100, £25. AR88 and Speaker, £50. BC342 (230v) and Speaker, £20. FON RADIO CO. (G3XC)

7 STATION APPROACH

Phone 22526

C.W.O. or C.O.D.

WE OFFER

A large range of used and new Test Equipment, Converters, Recorders, Amplifiers, Motors, Transformers, etc. All guaranteed and at very attractive Converters, prices.

We buy good modern used equip-ment of all types for spot cash.

UNIVERSITY RADIO LTD. 22 LISLE STREET, LONDON, W.C.2. Tel.: GER 4447 and GER 8582.



UNIVERSAL ELECTRIC MOTORS

A brand new fractional horse-power motor (1/8 h.p.) available for use on any mains voltage A.C. or D.C. Speed approx. 5,000 r.p.m. Very suitable for use with grindstone, polishing mop, drilling chuck, etc. Every home workshop needs one-especially at the price offered, which represents one of our finest bargains. 22/6 POST FREE.

12v. AC/DC ELECTRIC MOTORS Made by Berkshire. Embodies 5 : 1 Reduction gearing. Speed at motor armature 5,000 r.p.m.-final speed 1,000 r.p.m.. Size $4\frac{3}{2}$ " $4\frac{1}{2}$ " $3\frac{3}{2}$ ". Totally enclosed. BRAND NEW, **25**/- (post and pkg. 1/4).

HEAVY DUTY SMOOTHING CHOKES

Oil-filled choke to carry 800 m/a D.C. Brand new, 15/- (carr. and pkg. 3/-).

POWER UNITS TYPE 234A

A brand new A.C. power pack in transit case. Ideal for use with R1155, R1481, R1132A, etc. Input 200-250v. A.C. Outputs 220v. 80 m/a D.C.; 6'3v. 4'5 amps A.C. Meter incorporated for measuring input and output H.T. voltages. Fully smoothed and of the latest A.M. design. ONLY £4 (carr. and pkg. 10/-).

TU8B, TU9B, TU10B and TU26B

These Transmitter Tuning Units suitable for V.F.O. conversion still available at **15**/- (carr. and pkg. 2/6). See Aug. issue for frequency coverage.

BENDIX RA-10DB RECEIVERS

A 7-valve receiver unit similar to the BC433G Radio ¹¹ /-valve receiver unit similar to the BC433G Radio compass with frequency coverage 30-300, 270-2,000 metres. Complete with crystal and 28v. input Dynamotor power supply. In excellent condition with loop relay unit. Valve line-up: 1 6K6GT, 3 6SK7, 1 6K7, 1 6C5, 1 6K8. **£4** (CARRIAGE PAID).



TOOLBOXES

As designed for radio mechanics. An ingenious American toolbox with an inner tray that raises itself completely out of the toolbox when the lid is raised. Overall size $16'' \times 7'' \times 7''$. Complete with raised. Overall size $16'' \times 7'' \times 7''$. Complete with hasps, carrying handle, etc. The inner compartment has seven differently sized divisions. ONLY **25**,-, POST FREE.

SCR 625 MINE DETECTORS

Brand new equipment in original packing. This famous U.S. Army detector now offered absolutely unused and complete. An invaluable aid to the location of metals underground or water by visual and audible means. The U.S. Forestry Service has recommended procedure for using this equipment to find concealed metal in tree logs and other timber products.

The equipment comprises :-

- (a) A battery-operated 3-valve amplifier.
 (b) A control box incorporating o-1 milliameter.
 (c) A resonator and spare.


- (d) A search coil with pole.
 (e) A shoulder pack.
 (f) A portable wooden transit chest.
- (g) Spare valves. (h) Technical manuals giving all necessary instructions, circuits, etc.

All weatherproof. Batteries required : 1¹/₂v. 100v. ONLY £10/10/0, CARRIAGE PAID 11v. and

N.B.-Manufacturing cost in U.S.A. over £40.

SUBSCRIPTION FORMS FOR OUR AMAZING NEWSLETTER STILL AVAILABLE. HAVE YOU HAD ISSUE No. 3 ? No. 4 TO FOLLOW SHORTLY.

Terms : C.W.O. Remittances payable to E. & G. Distributing Corporation, Ltd.



THE "Q-MAX" B4/40 TRANSMITTER

A complete 40 watt—Four Band Transmitter for Phone or C.W.

- Four Bands 80-40-20-10 metres at the turn of a single switch.
- Two Tuning Controls only.
- 40 watts C.W., 35 watts Phone to KT8C Final.
- Built-in Modulator and Power Pack.
- High efficiency Four band Tank Coil Turret.
- All essential circuits metered.
- Provision for Low impedance input from a V.F.O.
- Instant Crystal changing from front of panel.
- The whole completely housed in attractive black crackle finished steel cabinet, 19 in. by $9\frac{1}{2}$ in.



Transmitter

NOTHING EXTERNAL EXCEPT MICROPHONE AND KEY ET5

COMBINED ABSORPTION WAVEMETER AND PHONE MONITOR



An Absorption Wavemeter for checking harmonics and parasitics; and oscillators, doublers and power amplifiers for correct frequencies.

All amateur bands are covered by means of plug-in inductances.

Complete with one inductance covering any specified band35/-

Extra Inductances each 3/9

Coverage : (1) 1.8 Mc/s. (2) 3.5 Mc/s. (3) 7 Mc/s. (4) 14 Mc/s. (5) 28 Mc/s.

UNIT

Mk. II



Stand-offs $\frac{1}{2}$ 6d.	, -1″	9d.,	$ \frac{1}{2}''$	1/-
Beehive Insulators			$ \tfrac{1}{2}'',$	2/
Feed-Through				1/3


" Q-MAX " CHASSIS CUTTERS

. 훕-in. or ⅔-in. (Key		• • •	9/6
1-in., 11-in., 11-in	or Iz-in. (Key	/-)	12/6
232-in. (Key 1/-)			25/-

ILLUSTRATED CATALOGUE, 3d., POST FREE

BERRY'S (SHORTWAVE) LTD 25 HIGH HOLBORN · LONDON W.C.1 (OPPOSITE CHANCERY LANE). TELEPHONE : HOLBORN 6231

Printed in Great Britain by Lochend Printing Co., Ltd., London, S.W.9 for the Proprietors and Publishers. The Short Wave Magazine, Ltd., 49 Victoria Street, London, S.W.1. The *Short Wave Magazine* is obtainable abroad through the following: Continental Publishers & Distributors, Ltd.; William Dawson & Son, Ltd.; cANDA-Imperial News Co., of Canada; AUSTRALIA AND NEW ZEALAND-Gordon & Gotch, Ltd.; AMERICA-International News Company 131 Varick Street, New York. Registered for transmission to Canada and Newfoundland by Magazine Post. October 1948.



A complete P.A. Tank Coil and Condenser assembly for maximum efficiency on all bands with powers up to 150 watts and 2,000 volts High Tension.

The unit consists of a 60 pf. \pm 60 pf. Split-Stator condenser of \pm 092" spacing, with built-in \pm 50mA R.F. Choke and 5KV By-pass condenser; Tank Coil and Swinging Link mounts both of which take plug-in tank and link coils giving the most efficient combination for any band.