# SHORT-WAVE

EXCLUSIVELY FOR THE RADIO EXPERIMENTER & TRANSMITTING AMATEUR

VOL. VI No. 6 AUGUST 1948

SHORT WAVE MAGAZINE

ii

AUGUST 1948



## The Eddystone manufacturers announce a bold **Price Reduction** on this popular & efficient short wave receiver

You no longer need be tempted to buy a secondhand "disposals" receiver, so often needing modification and repair—the "640" carries a Twelve Months Guarantee and will give better results. Any "640" user will confirm our claim that it equals U.S.A. made receivers at three times the price. You can now buy, from Webb's, the "640" for cash :—



#### FOR A.C. OPERATION. COMPLETE AND READY FOR USE

If you are interested in Hire Purchase please give us your name and address. Very attractive "easy payment" arrangements are being formulated and will be available in the near future.

HAVE YOU HAD YOUR COPY OF WEBB'S RADIO 1948 CATALOGUE? Contains a wealth of useful information and costs 6d. to callers or 7<sup>1</sup>/<sub>2</sub>d., post free.


(Webb's "Bulletin" series of advertisements will be resumed next month)



Telephone: GERrard 2089 . Write, phone or call . Our shop hours are 9 a.m.-5,30 p.m. Sats. 9 a.m.-1 p.m.



A dependably accurate instrument for testing and fault location is indispensable to the amateur who builds or services his own set. Stocks are now available of these two famous "Avo " Instruments. If you have any difficulty in obtaining one locally, please send us the name and address of your nearest Radio Dealer.



#### The UNIVERSAL AVOMINOR

A small but highly accurate instrument for measuring A.C. and D.C. voltage, D.C. current, and also resistance. It provides 22 ranges of readings on a 3-inch scale, the required range being selected by plugging the leads supplied into appropriately marked sockets. An accurate moving-coil movement is employed, and the total resistance of the meter is 200,000 ohms.

The instrument is self-contained for resistance measurements up to 20,000 ohms, and, by using an external source of voltage, the resistance ranges can be extended up to 10 megohms. The ohms compensator for incorrect voltage works on all ranges. The instrument is suitable for use as an output meter when the A.C. voltage ranges are being used.

Size : 4ª ins × 3<sup>3</sup>/<sub>8</sub> ins. × 1<sup>3</sup>/<sub>8</sub> ins. Nett weight : 18 ozs. Price : £8 : 10 : 0 Complete with leads, inter-changeable prods and crocodile clips, and instruction book.

The D.C. AVOMINOR

A conveniently compact 2<sup>1</sup>/<sub>2</sub>-inch moving coil precision meter for making D.C. measurements of milliamps, volts and ohms. The total resistance of the meter is 100,000 ohms, and full scale deflection of 300 v. or 600 v. is obtained for a current consumption of 3mA. or 6mA. respectively.

> Size : 4 ins. × 3kins. × I lins. Nett weight : 12 ozs.

> > Complete as above. Price : £4 : 4 : 0

Complete descriptive Booklet available on application to the Sole Proprietors and Manufacturers :---

THE AUTOMATIC COIL WINDER & ELECTRICAL EQUIPMENT CO., LTD.


GUARANTEE The registered Trade Mark "Avo" is in itself a guarantee of high accuracy and superiority of design and craftsmanship. Every new Avo-Minor is guaran-

0-· 30 0-120 VOLTAGE 0- 6 volts. 0- 12 " 0- 60 " 0-120 " 0-300 0-600 teed by the Manu-RESISTANCE facturers against 0- 10.000 ohms the remote possi-0- 60.000 bility of defective 0-600.000 0-3 megohms materials or work-



manship.

#### U.H.F. TRANSMITTER 300-450 Mc/s



#### Front and rear views.

BRAND NEW. AIR MINISTRY TEST SET TYPE 228. Covering 300-450 Mc/s. Calibrated with an overlap at each end. It will cover 460 Mc/s. Calibrated with an overlap at each end. It will cover 460 Mc/s. Ideal for Model Control work. Portable with carrying handle and canvas cover. Paraboloid dipole I4-in. Reflector 18-in, diameter. RL18 valve with "long lines" tuned tank and midget split stator. Variable output coupling. Co-axial feed to dipole. All tuned circuits and dipole are heavily silver-plated. Transmitter proper is in heavily silver-plated brass box. Full circuit diagram and data.



New boxed R.C.A. 2C26 Valves 250 Mc/s, 10 watt triode, £1 each.

## THE MAIN AMATEUR SERVICE OF THE NORTH

#### EDDYSTONE 640 RECEIVER

Amazing Offer

Invest in the Best. New reduced price £27/10/-, carriage paid, by return. Guaranteed for 12 months. Generous H.P. terms available.

#### Aerial Wire

12 SWG, 75 ft., enamelled, 7/6.

14 SWG, enamelled, 75 ft. 4/6, 100 ft. 5/6, 140 ft. 7/6.

HK3BI-G6HP Multi - Band DX Antenna, complete, £3.

Carbon table stand microphones, 10/-. Table stand crystal microphones, £3.

Shop from your armchair. A free gift with every order over £1. Return of post service. Postages extra.

Comprehensive lists by return. Trade list available.

### Amateur Radio Service

CANNING STREET, BURNLEY

#### 3 GOLDHAWK ROAD. Lyons Radio SHEPHERDS BUSH, LONDON, W.12 Telephone : Shepherds Bush 1729

American Radio Set, Type SCR593C. Brand new, six-valve portable push-button super-het receivers operated entirely from 2v accumulator. Frequency range 2 to 6 mcs (can be easily modified for higher frequencies). Loud speaker and vibro-pack housed in receiver chassis. Complete in every way and includes accumulator, full set of spare valves and vibrator, carrying straps, mount-ing brackets where vehicle operation is required, telescopic aerial, extra headphones, all connectors and comprehensive instruction book. Midget valves are employed and every detail has been carefully considered. Beyond charging the accumulator, nothing further is required to put this fine set into operation. Price £12/-/- (carriage paid).

Power Unit, Type 4A.—These power units are made for 6v D.C. input, and have an output of 220v at 60 ma D.C., utilising a rotary converter. Designed for use with the RI132A and the R1481, Lesigned for use with the KIIJZA and the RI481, they enable these receivers to be operated en-tirely from a 6v accumulator. The output is fully smoothed and filtered. Made for rack or bench mounting. In good condition and perfect working order. Price 45/- (carriage 11/- with 5/-refundable on transit case).

Wire-wound Potentiometers.---1,000, 5,000, 20,000, 25,000, 50,000 ohms. Best makes. 3/6 each or 39/- doz.

Folding Frame Aerial for D.F., etc .-- Beautifully made 6' sq. (folding flat) frame aerials (ex-R.A.F.). Wound with 10 turns on 7" spreader. R.A.F.). Wound with 10 turns on 7" spreader. Detachable tuning condenser included. Can be erected in a matter of seconds. Brand new. Packed in special canvas bags with leather straps. Price 45/- (carriage 3/6).

1.F.F. Chassis, Type R3067.—Brand new but slightly incomplete and less valves. Fitted with 12v input motor generators (output 450v at 40 ma) with gear-box and quantity of useful components of particular value for V.H.F. Price 15/-(carriage 2/6).

Indicator Unit, Type 246.—Brand new units fitted with cathode ray tube, type VCR139A  $(2\frac{1}{2}^{\prime\prime}$  screen), a short persistence tube suitable for oscilloscopes, in neat case with control. Price 13/6 (postage 1/6).

Valve Specials for this month :---807's, 10/6; 6SN7, 7/6; 6H6, 2/6; 5U4G, 6/-; VUI33 (high voltage rectifier, 4v IH, 60 ma, 2,500v HT), 6/9.


All new and guaranteed. Postage 6d. per valve.

3000 Mc/s T.R. Cell.-Approx. 5% tuning range. Price Filled H20. Brand new with mounting. 12/6 each (postage 1/3).

#### ODEON RADIO announce with pleasure that owing to a bold and courageous move on the part of the manufacturers. they are now able to offer the famous -" 640 " COMMUNICATIONS RECEIVER for FDDYSTONE

No longer is there any need to make do with unsuitable Ex-Services equipment—a " ham " receiver equal in performance to the finest proreceiver equal in performance to the finest proequipment is or any other country is now within the reach of every enthusiast. Exceptionally generous hire-purchase terms to suit the most modest income are available.

In view of the exceptional value offered, you will be wise to order early. All orders will be dealt with in strict rotation.



**£27:10:** (Free of purchase tax)

#### Features of the "640"

- Continuous coverage 31 to 1.7 mc/s (9.7 to 176.5 metres).
- Electrical bandspread with flywheel control.
- One RF and two IF stages.
- Effective noise limiter and BFO.
- Exceptionally efficient crystal filter
- Precision construction in unit style ensuring stability and accuracy of operation over long periods.

EDDYSTONE **" 640 "** RECEIVER for operation from 110 to 240 volt AC mains, £27-10-0 Illustrated brochure and details of hire-purchase terms on request

**ODEON RADIO** 56 COLLEGE RD., HARROW, MIDDX Telephone : HARrow 5778

# HEADPHONES WHICH UPHOLD BRITISH PRESTIGE



or details of other S.G. Brown Headphones (prices from 30 /- to 63/-) write for illustrated Brochure "S.W."

The S. G. Brown Type "K" Moving Coil headphones supply that High Fidelity Reproduction demanded for DX work. monitoring and laboratory purposes, etc.

OUTSTANDING CHARACTERISTICS

D.C. RESISTANCE, 47 Ohms. IMPEDANCE, 52 Ohms at 1,000 c.p.s. SENSITIVITY, 1.2×10-12 watts at I kc. = .0002 Dyne/cm<sup>3</sup>.

Price £5:5:0 Per Pair

Your local dealer can supply Descriptive Literature on request HEADPHONES WHICH UPHOLD BRITISH PRESTIGE



SHAKESPEARE STREET, WATFORD, HERTS.

Phone: WATFORD 7241

AUGUST 1948

# H. WHITAKER G3SJ

#### 10 YORKSHIRE STREET, BURNLEY.

Phone: 4924

With many depots closing down, supplies of ex-Govt. material are growing less. Once again we can offer material in beautiful condition-some of it exclusive-and all of it at prices that will tempt you. Good gear is getting more and more difficult to find. Now is the time to buy.

RF AMP AM33/ART. Covers both 5 and 10 metres without any modification, Two HK257B Gammatron without any modification. Two HK25/B Gammarron Beam Pentodes in PP giving up to 800w RF. The HK257 is similar to the 813, but with better character-istics, same basing. Full ratings up to 200 Mc. Standard input and output coax sockets. Grid and plate tuning. Visual output indicator. Tuning range 25 to 100 Mc. Two 836 rectifiers. HK257 are fan cooled by 28v DC fans. Requires about 20 mills drive or 6 dl wave, prover surply is 400 cv but room is for full output. Power supply is 400 cy., but room is available for changing to standard 50 cy. Complete all valves in original American shipping crates. Wt. 150 lb. Manual in each crate. \$10, carriage paid.

RF AMP AM14/ART. Exactly same spec. as above, but covers 144 Mc. band. £10, carriage paid, in original crates.

TX VALVES. 811, 45/-. 813, 70/-. 814, 45/-. VT127A, 60/-. 250TH, 120/-. 1619, 12/6. 1625, 6/-. 211, 40/-. 2A3, 15/-. 2C26, 10/-. HK257B, 60/-.

RECTIFIERS. 6X5, 5W4, 7/6. 5U4, 5Z3, 10/-. 836, 20/-. 866, 25/-. 5R4GY 950-950 175 ma, 7/6.

**RX VALVES.** 6J7, 6SJ7, 6K7, 6SH7, 6AC7, 6SC7, 6SR7, 6Y6, 6J5, 6H6, 7/6. 6V6, 8/-. 6L7, 6K8, 6N7, 6ZN7, 1613, 10/-. 6L6G or met, 12/6. 1A5, 1N5, 3Q5, 7/6. 12SK7, 12A6, 12SG7, 12SR7, 12K8, 12SJ7, 12SQ7, 12SA7, 12J5, 12SQ7, 7/6. 1L4, 1S5, 1A3, 7/6. 117N7, 117Z6, 10/-. All the above new and boxed,

COND. 4MF U.S. oil 1,000v, 4/-. 1 MF 1,500v, 1/3. 2MF BI 800v test, 3/6 doz.

XTALS. A fine purchase of over 10,000 ex-U.S. Army XTALS. A fine purchase of over 10,000 ex-U.S. Army Xtals by Bliley, RCA, Valpey, Weston, etc., enables us to offer almost any freq. at prices within your reach. All in sealed holders, standard U.S. 4-in pin spacing, except 3:5 mc range, which are BC610 fitting. 3:5 mc band, 15/-. 7 mc to 7300 + or - 1 kc, 12/6. 144 mc, Suitable combinations, (8-8111) × 18, 15/-. (6-6083) × 24, 12/6. 72-73 mc, 30/-. If you are interested in VHF, we have a fine range of Weston metallised 70 to 99-9 mc, 30/-. These Xtals oscillate readily in Billey's circuit for HF Xtals published in **057**. For commercial users and others, we have a wide QST. For commercial users and others, we have a wide range of freqs. available and can give immediate delivery.

ANOTHER FB OFFER. J36 Lionel Bug Keys. Brand new and boxed, 50/- Unrepeatable.

MAGSLIPS. AC Beam Indicators, 25/- pair.

RADIO COMPASS UNITS. Bendix BC433, brand new and boxed. 15 6.3 valves, £5/10/-. Makes a fine med. and long broadcast Rx.

TU5B, TU7B, TU9B, 25/-. New and boxed. Soiled, 5/-, to callers only.

MOD UNIT BC456B. 12J5 trans. coupled to 1625 with VR150 stabiliser, 25/-.

BC453B THE Q FIVER (Jan. QST). Brand new, boxed, without a blemish, £3. Unused, but soiled, 20/-. Circuit diagram 1/6. Free with orders. Previous purchasers of this unit who would like circuit can have one on application, enclose stamp. BC454, 455, 40/-. Soiled, 20/-.

WESTON, Rx RU16, 9 HRO type coils, £7/10/-.

WAVEMETERS. BC221. Brand new, unmarked, £12. BC609. Black crackle. Battery operated. 500 micro-amp indicator. 14-18 mc. Nat. vel. vernier dial. Phone jack. Charts. Less batteries. Brand new, £4. BC1117. This well-known wavemeter, ex. condition, in transit cases. 2 Muirhead dials, 500 microamp indicator. 7 switched wavebands, 125 kc to 20 mc. Complete with charts. Less batteries, £5/10/-.

VFO. From the well-known T.U. Units. Line up, 6SJ7, 6F6, 1613. Output sufficient to drive 807 as buffer or doubler. Volt stabilised. Coax. output socket. Prov. for break-in keying. Switched output. Type SJ-1 for 80 and 40. SJ-2 for 40 and 20. Complete with valves and VR150. Requires 250y 6.3v power supply. Calibrated ready for use, £7/10/-.

BC966. Complete with valves and dynamotor, 37/6.

UHF RX AN/APR4. Less tuning units. Line up, 7 6AC7, 6H6, 6AG7, 2-5Y3G. 5 IF stages. Power supply, 115v 60 cy. 0-200 microamp tun ind. Wide/ narrow band switch, BFO, prov for high and low imp fones, var sel IFs 30 mc. Brand new, in original crates, with manual,  $\xi5/10/$ -. There are tuning units in 5 ranges for use in this RX, covering from 25 m to 1,000 mc. The types are TN/??? with 955 acorn. We are ready buyers of these units and can offer good prices. prices.

RX FOR CALLERS ONLY. CR91, as new, £55. AR88, condition fair, electrically perfect, £40. HRO, brand new U.S. Navy model. Rack mounting. Power pack and all coils, £50.

U.S.A. TEST METERS. M/c 1,000 ohms per volt, DC, 0-30v, 0-400v, 0-1,500v, 0-150 ma. AC, 0-15v, 0-150v. Ohms, 0-3,000, 0-300,000. By 8-way rotary switch. Complete with test prods by Triumph, Chicago, £4.

METERS. M/c Weston, Ferranti, Met Vic,  $2\frac{1}{2}$  in. round flush, 0-5 ma, 0-200 ma, 10/6. 0-1 Weston, 16/-. 0-15 Ferranti, 2 in. square flush, 7/6.

VOLT REG. VR105, 7/6. VR150, 8/-. 6Y6G, for screen reg of 813, etc., 7/6.

BLEEDERS. Vitreous type, 15K, 40w, 1/-. 35K, 35w, 1/-. 50K, 50w, 2/-.

CON TX VAR. All cer. ins. 100 + 100, 1,000v, 5/-. 50 + 50, 1,500v, 8/-. 100pf, 1,500v, 5/-. 150pf, 5/-. 200pf, Cyldon, 1,500v, 5/-. 10 + 10, 750v, 3/-. 30pf, 1,500v, 3/-. All the above except Cyldon are U.S. man. by leading makers and cannot be repeated.

CON RX VAR. 100pf, 50pf, 1/9. 75 + 75, 3/-. 0003, 3-gang, 7/6.

NAT VELVET VER DIAL with 1 in. cer. coupler, 8/-. 1155 SM drive, 4/-.

CHOKES LF. 500 ma, 15/20 hy 1,500v, 25/-. 150 ma 10hy 1,000v, 12/6. Potted US. 250 ma, 7/6. 120 ma, 5/9. HF pie wound, 2/-.

CON MICA. 0047 TCC 1,000v, 3/6 doz. 100pf, 3/6 doz. 00022, 3/6 doz. 005, 3,000v, 1/-.

BC929A INDICATOR UNIT. 115v, 400cy. Controls, Brill focus, range, vert. shift, hor. shift, sweep amp. 2 6H6, 2 6SN7, 6G6, 6X5, 2X2, 3BP1, 3-in tube, short pers. Easily made into first-class scope. **£4**. MIN. VOL. CONT. 2 in., long spindles, 2,000, 20,000 and 2 meg, 2/6 each.

VALVE HOLDERS. Cer. Octal or 4-pin UX, 1/-.

# SENSITIVITY 10,000 OHMS PER VOLT

Designed to meet the demands of Service and Plant Engineers, also Radio Amateurs. 21 Ranges: --Volts: A.C./D.C. 10, 25, 100, 250, 500 & 1,000.

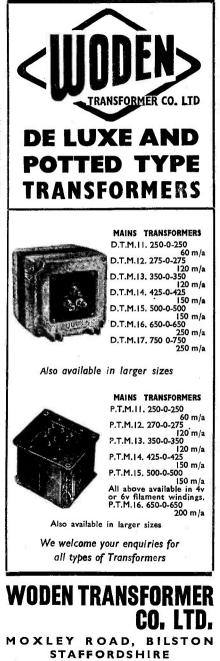
Microamps: — A. C./D.C. 0 — 100. Milliamps: D.C. 2.5, 10, 25, 100 & 500. Ohms: 0/10,000 and 0/1 Meg.

All voltage measurements A.C. and D.C. are at 10,000 ohms per volt, to comply with the requirements of modern radio and electronic equipment, where tests have often to be made across high impedance circuits. Price: £10. 10s. Immediate delivery from wholesale stockists.



MEASURING INSTRUMENTS (PULLIN) LTD Address all enquiries to Dept. T Electrin Works, Winchester St., Acton, W.3. Telephone: Acorn 4651/4





TELEPHONE: BILSTON 41959/0



SPECIAL

OFFER

supply standard rack chassis,  $17'' \times 10''$  $\times 3''$  made in 18

SWG Steel with all

corners riveted, finished in black.

4/6 each.

Tel.: MUSeum 2453



NEW LINES R.S.G.B. Publications for the progressive amateur. The Transmitting Licence, 9d. Microwave Technique, 2/-V.H.F. Technique, 3/6 Valve Technique, 3/6

I.F. Transformers. Iron-cored high quality Let, transformers, fron-cored night quanty condenser tuned transformers for 465 Kcs., 1.6 Mcs, or 10.6 Mcs operation. Size  $1\frac{1}{4}^{\prime\prime}$  square  $\times 3^{\prime\prime}$  high, pirce 15/- per pair. As above with centre tapped primary and secondary 465 Kcs, only 8/- each. As above with two additional windings for variable selectivity. Circuit enclosed, 465 Kcs, only 18/6 per pair.

Wire. All in  $\frac{1}{4}$  lb. reels Tinned copper 18 SV 18 SWG, 1/3 20 SWG, 1/3 22 SWG, 1/6 26 SWG, 2/2 Enam, copper 28 SWG, 2/3 Tinned copper Enam. copper 30 SWG, 2/4 Tinned copper Enam. copper 32 SWG, 2/6 16 SWG, 1/6 Enam. copper Enam. copper 18 SWG, 1/6 34 SWG, 2/9 Enam. copper Enam. copper 36 SWG, 3/-38 SWG, 3/4 20 SWG, 1/6 22 SWG, 1/9 Enam. copper Enam. copper Enam. copper Enam. copper 24 SWG, 2/-40 SWG, 3/9 Enam. copper Enam. copper

#### Transformers

Transformers MT/7 Primary 200/230/250v. Sec. 450.0.450v 250 mA, 6.3v 5ACT; 6.3v/AC; 5v 3A. Price,  $\pounds$ 2 17 0 Elstone type MT/9. Primary 200/230/250v. Sec. 500.0.500v 250 mA, 6.3v 6ACT; 6.3v 3ACT; 5v 3A. Price,  $\pounds$ 3 7 6 Chokes

Stewart 5H 250, mA, fully shrouded type with wire ends, price £1 3 6

#### 18 TOTTENHAM COURT ROAD, LONDON, W.I

Tel.: MUSeum 4539

Shop hours : Monday/Friday 9-5.30, Saturdays 9-1

#### SURPLUS

American Homing Adaptor suitable for conversion into 144 Mc/s preselector. Com-plete with 954 acorns. Size approx.  $3\frac{1}{2}$  × 3" × 10". Original set-up 3 R.F. and anode band detector normally converted to 2 R.F., frequency changer and oscillator. Con-verted model may be seen at our premises. Price 35/- each plus 1/6 carriage, etc. Keys. The well-known ex-RAF heavy brass key type D complete with moulded case. Now only 3/6 plus carriage, etc. 7d. Chokes. Standard type wire ended U.H.F. choke 60 mA, price 10d. Standard type wire ended S.W. choke 250 mA, price 1/6 Plugs and sockets. Flex plug, chassis socket type. 5-way 2/- per pair. 7-way, 2/6 per pair and 10-way, 3/- per pair, High voltage condensers. Moulded case type all at 6d. each. 1 Mfd. 600v; 1 Mfd. 1,500v; 01 Mfd. 4KV; 01 Mfd. 5KV; 03 Mfd. 2 5 KV.

Switches. All absolutely new and unused. 2 wafers each wafer Ip 12-way. Spindle length 1", price 3/6, 1 wafer only 4p 3-way. Spindle length 3", price 3/3, 1 wafer only 1p 12-way. Spindle length 1", price 3/-. Single pole on/off heavy duty panel mtg. toggle type 15 A rating, 3/6. Double pole on/off 10 Amp panel nitg. toggle switch in black bakelite. Back open, price 2/6. Our Televisior List is now available-send stamped and addressed envelope for copy. Stockists of Valves, Batteries, Test Equip-ment (H.P. terms available), and Radio Components of all types.

G2AK

#### The Month's Bargains G2AK

For the CW man. Genuine Yank BUG KEYS in maker's cartons. Limited quantity of Type J36 Lionel Bug Keys. Price  $\pounds 2/10/$ - each.

Xtals for the 144mc Band, Octal Pins, 3 Frequencies 8025, 8050 and 8075 kc. Price 12/6 each.

Rack-Mounting Power Units. Designed for the 1132 Rx. Standard 200/250v input, 230/250v 100 ma output, also 6.3v 4 to 5 amps. Two types, one with ma meter only. Price £3/-/-.

Other with volt and ma meter. Price £3/5/-. Packing and carriage, 7/6.

Collins 7v Communication Rx (see page 280 June Mag.). All 6v and no-tube models sold. Few only 12v tube receivers left at  $\pounds f(10/-,$ or with 12v Fil. Trans.  $\pounds 7/10/-$  (see also footnote about these).

Genuine G.E.C. Moving coil microphones. Genuine M.C. Mikes in streamline cases, £2/10/-,

Double Motor-Generator Units for 12v input. Outputs 400v 200ma and 220v 100ma. Smoothed and with beautiful starting relays. Price only and with beautiful starting relays. F £2/10/- set. Packing and carriage, 7/6.

Vibrator Power Units for I2v input, fully smoothed and in black crackle case by Mallory. Few only now. Price 29/6 each.

Bendix RA10 Receivers, complete with 6v metal tubes. Line up RF, FC, two IF, DDT, and Output. 30-130 mtrs. in two bands, and 270-2,000 mtrs. in two bands. Make an excellent B.C. receiver with a little conversion, are for 28v input as supplied. A beautiful piece of equipment. Very limited quantity available. Price  $\pounds 3/10/-$ . Packing and carriage, 10/-.

If you don't want to rewire your filament circuits we have a few transformers available that will save you time and trouble. 12v 2amp.

25v lamp (for Q Fiver), 20/- each. Packing and postage, 1/-.

Bargains in valves. From stock.

TZ40's, 30/-; 6AG5, 12/6; 6C4, 11/-. 6N7 metal, 11/-; 6F6, 9/-; KT66, 10/6; GU50, 15/-; DH63, 8/6; U52, 10/-. All Brand New in Makers' Cartons.

AR88D and AR88LF instruction books. If you are interested in these, please drop us a line.

Complete range of WODEN components and good range of reconditioned communication receivers always in stock.

Few only BC221 Frequency Meters available at £12/10/-.

Order early as there are only a few.

We are sorry for the delay in sending the Collins receivers, but packing materials are very difficult and our returnable cases are slow coming back. If we have acknowledged your order you will get it, don't worry, chaps.

Phone, Wire or Write	01140	U	VOUNC	COVK	880	Washwood	Heath	Road,
Phone, Wire or Write your Requirements to :	<b>UUAO</b>	П	TUUNU,	UZAN	Biri	mingham, 8.	Stechfo	ord 2809

TE	LE-R		O (194	13) LT	D	~					
			- (			offer	the fo	ollowir	ng "A	Amer	ican''
AT	LOWE	ST P	URCH/	ASE TA	X	type	new v	alves	"all	in s	tock"
1.4 1A3 1A5	4v range 12/10 11/-	6AC7 6AG7 6B8	18/3 12/10 15/3	6SS7 6U7 6V6	12/10 12/10 12/10	7C5 7C6 7H7	12/10 11/7 13/11	DAF91 DL92	15/10 14/-	6L6 6V6	36/6 pr. 25/8 pr.
1A5 1A7 1C5	12/10	6C5 6C6	9/2 18/11	6X5 6Z4/84	11/- 11/-	7Q7 7R7	14/- 14/-		range	Su	ndries
1G4 1G6	11/- 12/6	6C8 6D6	18/3 18/11	6Z7G	18/3	7Y4	11/-	12A6 12H6	12/10 14/-	25A6 25Y5	12/10 11/-
1H5 1LC6	12/10 9/2 12/10	6F5 6F6	12/2 12/10	Tuni		B70	range	12J5 12K7 12K8	9/2 12/10 14/-	25Z4 25Z6	11/- 11/-
1LN5 1N5	11/- 11/-	6F8 6H6	18/3 9/2	Indica 6E5	tors 10/5	1T4 1R5	14/- 15/10	12Q7 12SA7	11/7 14/-	35Z4 35Z5	11/- 11/-
1P5 3Q5	11/- 11/-	6J5 6J7 6K6	9/2 12/10 12/10	6U5 Y63	10/5 10/5	1S5 3S4	15/10 14/-	12SF5 12SK7	11/7 12/10	35L6 42	12/10 15/10
		6K7 6K8	12/10 12/10 14/-		10,0	6AL5 6AG5	9/2 21/4	12SL7 12SN7	18/3 18/3	43 76 80	15/10 12/2
	range	6L6 6L7	18/3 12/10	Volta Regula		6AK5 6C4	21/4 18/3	12SQ7 12SR7	11/7 11/7	83 117Z6	11/- 18/3 15/3
5R4G 5T4	12/10	6N7 607	18/3 11/7	VR75/30	12/6	6J6	24/4	Matched	Valves	807 813	25/- 175/-
5U4 5V4	18/3 11/-	6R7 6SA7	11/7 14/-	VR90/30 VR150/30	12/6 12/6	MUI	LARD	in Prs. Te P27/500/F		832 866A	80/- 20/-
5W4 5Y3 5Z3	11/- 11/- 18/3	6SC7 6SF5	18/3 11/7	884 885	18/- 18/-	DF91 DK91	14/- 15/10	each val	ve 22/6,	OZ4 829B	15/3
5Z4	11/-	6SG7 6SH7	12/10 12/10	005	10/-				- AND		
6-3v	range	6SJ7 6SK7	12/10 12/10	7v ran				RADIO			
6A7 6AB7	21/11	6SL7 6SN7	18/3 18/3	7A8 7B5	14/- 12/10		177 8	& 211 Edg London,		oad,	
6A8	18/3 14/-	6SQ7 6SR7	11/7 11/7	7B6 7B8	12/7 12/3	'Ph	one : AMB			PAD	5606

# $\star$ VERY SPECIAL OFF

#### ONE ONLY-350 WATT PHONE OR C.W. TRANSMITTER

#### A REAL SUPER JOB, ENCLOSED IN SPECIAL CABINET

Comprises : EL.32-6L6. Driving 35T. P.P. 35Ts Final. SPEECH AMPLIFIER-MODULATOR. 65J7.-6C5-P.P. 2A3s. P.P.YZ40s, will modulate up to 500 watts input. FOUR SEPARATE POWER SUPPLIES. Two providing 1,500 at 350 M/a each. One 500v 350 M/a, all choke input. Another provides 400v for Oscillator-Buffer stage. ONE SWITCH OPERATES THE ENTIRE TX, and can be REMOTE CONTROL. INCORPORATES FIVE METERS. EACH STAGE IS BUILT A SEPARATE UNIT. AND ALL LINK COUPLED. EVERY COMPONENT THE VERY BEST OBTAINABLE. CYLDON, LABGEAR, EDDYSTONE, RAYMART, etc. INCLUDES R.C.A. 250 watt AUDIO MODULATION TRANS-FORMER. SEPARATE FILAMENT TRANSFORMERS FOR EVERY STAGE. ALL ENCLOSED IN SPECIALLY MADE CABINET, AND DOORS CAN BE LOCKED. COMPLETE WITH TWO Q.C.C. CRYSTALS AND VERY LATEST ROTHERMEL CRYSTAL MIKE.

#### SPECIAL BARGAIN £95 COMPLETE

FULLY TESTED ON THE AIR, WORKED PV2, YV5, PY3, PY7, VE2 and NUMEROUS W's, ALL GAVE S-9 or 9 plus on PHONE.

PHOTOGRAPH AND FURTHER DETAILS WITH PLEASURE.

EDDYSTONE \$640 MODEL, COMMUNICATION RE-ANOTHER CEIVER, COMPLETE WITH EDDYSTONE SPECIAL SPEAKER TO MATCH. ONLY USED A FEW HOURS, SPECIAL GUARANTEED AS BRAND NEW IN EVERY RESPECT. **BARGAIN** ORIGINAL CARTON. INSTRUCTION BOOK. ONLY £34/10/-(COST £44) GENUINE BARGAIN.

HERBERT TEE (G8DC) 469 HIGHER BRUNSHAW, BURNLEY, LANCS.



to offer you this first-class communication receiver at the remarkably low price of  $\pounds 15/10/$ ---complete for 20-volt operation or for  $\pounds 20/10/$ -modified for A.C. mains and complete with power pack. Packing and carriage paid.  $\pounds 2$  case charge returnable.

This American receiver is one of the finest released to date by the Ministry. Built to stringent U.S. Army specifications, constructed of first grade components. It is extremely sensitive and easy to operate.

## Special Features :-

- I. Antenna alignment control.
- 2. Band switch with dial mask ; only band in use visible.
- 3. Constant sensitivity on all bands.
- Smooth vernier tuning; 90 turns of tuning knob for each band; sturdy drive mechanism, uses split gears for minimum backlash.
- 5. Quartz Crystal filtergate.
- 6. High and low impedance-output jacks.
- 7. Temperature compensated oscillator prevents frequency drift.
- 8. Robust, cast aluminium framework, and case with superb black crackle finish.

- 9. B.F.O. with variable pitch control.
- 10. Optional A.V.C. or manual control.
- Built for continuous service; no electrolytic condensers used; all components of adequate rating.
- 12. Six wave-bands covering 200/500kc/s 1·5/3 mc/s, 3·5/6·0 mc/s, 6·0/9·5 mc/s, 9·5/13·5 mc/s, 13·5/18 mc/s

13. Valve line Ist RF 6K7		2nd J.F. CW.OSC 6F7
2nd RF R.F.O. sc	6K7 6C5	3rd I.F. 2nd Det 6B8 Audio Output 41
lst Det.	6J7	Voltage Regulator 991

A built-in 28-volt Dynamotor is embodied in the BC-348; this can easily be removed and an A.C. power supply fitted. Full instructions are furnished with each receiver. The BC-348 is an ideal receiver for localities without mains supply, and can be used without modification from 28 volt battery supply.

Offering this receiver at this price will quickly drain the stocks available, so be sure to order NOW.

**EXTRA SPECIAL.** American "Bug" Keys made for the U.S. Army by the Lionel Corporation under Vibroflex patents.

This superb key is well designed and constructed and makes sending a pleasure. Built on heavy cast black crackle base, with all parts heavily plated, complete with switch.

Brand new, £2/10/- each-1/6 postage.

We anticipate a big demand for this key. "Don't be late "-order early.

Vallance's purchase only surplus gear that is useful for the "Ham" and at the right price, too ! Please inform us of your requirements.

# Vallance & Davison Ltd 144 BRIGGATE, LEEDS I Phone: 29428/9

Staff call signs :--G2HHV, G8SX, G3ABD, G3CML

# Here's Your Chance! **TELEVISION** for £15

There are available at very reasonable prices ex-Government radio receivers and indicators many of which can be turned into very useful Television Receivers and publication "The f15 Television Receiver "gives clear, concise explanations and circuit diagrams, and in a simple, not too technical, manner, it shows you how to do it. Price 7/6 post free.

A receiver made up according to the instructions can be seen working at our Ruislip premises. Both sound and vision come in with good strength.

#### UNITS for the £15 T.V. RECEIVER

The receiver described in our publication needs three main items :-

1.- A radar receiver unit with built-in I.F. strip having 3-4 mc/s band pass-this should be complete with valves and other components.

2.- A Radar indicator unit complete with short persistence cathode Ray tube-this again should be complete with valves and other parts.

3.- A special mains transformer having secondaries to give E.H.T., H.T. and several L.T.

We can supply these three units for a total sum of £11/15/-, which includes carriage charges.

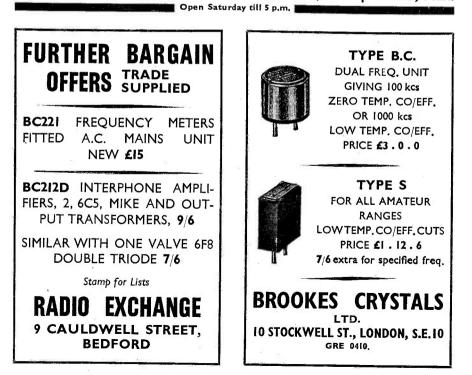
#### SPECIAL THIS MONTH

**R.F. UNIT, TYPE 26.** New and unused in manufacturers' original wrapping, complete with valves and perfect. As you probably know, this makes a super convertor for 5 metres. Post free **35**/-.

As you probably know, this makes a super convertor for 5 metres. Fost free 55/-. T.U.5B. American made temperature compensated. This makes super V.F.O. or transition oscillator. Brand new and supplied complete with data, 22/6. **RII5S CONVERSION UNIT.** This comprises a power pack—output stage and built-in loudspeaker complete in well-made cabinef. You simply plug one lead into your RII5S and the other into the mains, connect your aerial and away you go. This saves you having to meddle with your receiver. Price complete with valves, £6/19/6.


DATA BOOKS. Copies from official publications, giving circuit diagrams, component values and useful notes : BC.342 — BC.348 — BC.312 — BC.221 — R.208 — R.103s — R.107 — M.C.R.I — R.1155 — W/S.22 — RT.18 — W/S19 — R.1116A — all at 2/3 each, also Walkie-Talkie 58, 3/6. "Demobbed" valves, 2/6. LIST free on application with stamp. 200 BARGAINS described.

W. D. SALES, 4 Electron House, Windmill Hill, Ruislip Manor, Mdx.





AUGUST 1948



Engineering Dep rtment, 51/53 Hatton Garden, London, E.C.I W. B. RADIO

BC348 Rx's, £16/10/-, carriage 10/-. R1155 Rx, unused, £8/8/-, carriage free. TU7B and TU5B, £1, carriage free. 60Pfd, double spaced Tx condenser, 3/6, post free. 150 Ma RF chokes, 1/6, post free. BC221 Wave Meters, £9/9/-, carriage free BC458A Tx, £3/3/-, carriage free. TU5B, VFO, £5/15/-, carriage free. BC221 Wave Meters, £9/9/-, carriage free. BC458A Tx, £3/3/-, carriage free. TU5B, VFO, £5/15/-, carriage free. Eddystone 640, £27/10/-. H.P. Terms can be arranged. 2+d. S.A.E. for Price List


Raymart, Eddystone and Woden Stockist 45 Priory Rd., Anfield, Liverpool, 4 Telephone : Anfield 3629



AUGUST 1948

# CLYDESDALE The Radioman's Shop

For Bargains in Ex-Services Electronic Equipment



Brand New, in maker's carton. Ex.-R.A.F.

#### 5 and 6 Metre Operation

#### The famous **R.F. Unit 26**

Variable tuned from 65-50 m/cs. 5-6 metres.

#### RF Unit 27

Variable tuned from 85-65 mcs, 3.5-5 metres. These units enable any mains set that tunes to 40 metres These units enable any mains set that tunes to 40 metres (7 m/cs) to be simply converted to a 5 and 6 metre receiver. See "S.W. Mág." for May, "S.W. Listener " for July. With three valves, 2 VR136 (EF54), VR137 (EC52), S.M. drive condensers, etc., in metal case,  $9\frac{1}{2} \times 7\frac{1}{4} \times 4\frac{3}{4}$ ". Power supplies required H.T. 250v, L.T. 6-3v.

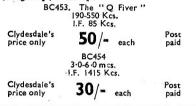
Clydesdale's 35/- each Post price only paid JFS6E. 6-way Jones type socket with cable entry cover. For R.F. units, 24, 25, 26, 27, R1481, R1132, etc. Clydesdale's 3/6 each Post price only paid 12 for 30/-

6 for 17/6.




#### Brand New, Ex.-U.S. Army Command Radio Receivers

# **B.C. Series (Western Electric)** Ech a superhet, with 6 metal 12 valves, 3/12SK7's, 12K8, 12SR7, 12A6, in series/parallel for 24v, less dynamotor in metal case, length, base $10\frac{2}{4}$ ", top $7\frac{12}{4}$ ", height $5\frac{1}{4}$ ", width $4\frac{1}{4}$ ".



Set of **CIRCUITS for COMMAND EQUIPMENT** BC453 A and B, BC454 A and B, BC455 A and B, BC946B (M.W.). Control boxes, transmitter and modulator unit, etc., with data.

Clydesdale's price only	4/6	per set	Post paid	



#### NEW-UNUSED

#### **Transmitter Tuning Units**

For that " Transitron V.F.O. Unit." For that ' fraistron' vi. S. Gint. Each having vernier tuning dial, variable capacitors; tank coil unit on ceramic former, ceramic switch, R.F. chokes, etc., in metal cabinet  $17\frac{1}{2}'' \times 7\frac{1}{2}'' \times 8''$ , finish black.

TU5B. TU5B. 1,500-3,000 Kcs. TU6B. 3,000-4,500 Kcs. Clydesdale's Carriage 25/- each price only

paid

Carriage

paid

TU8B. 6,200- 7,700 Kcs. 7,700-10,000 Kcs. 200- 500 Kcs. TU9B. TU26B. Clydesdale's 9/6 each price only

Send now for New Illustrated Lists. Please print Name and Address



'Phone : SOUTH 2706/9

VISIT OUR BRANCHES IN ENGLAND, SCOTLAND AND NORTHERN IRELAND

#### INDEX TO ADVERTISERS

ADIDRIIDERD	
Page	
A.C.S. Radio 431 Amateur Radio Service 370	
Automatic Coil Winder 369	
Barnes Radio 438	
Belling & Lee 427	
Berry's Ltd Cover iv Brighton Trade Services 439	
Britain (Radio) Ltd 432	
Brit. Inst. of Eng. Technology 379	
Brit. Inst. of Eng. Technology 379 Brookes Crystals Ltd 378	FC
Brown, S. G	1.0
Bulls, J 440	
Burnham Motors	Vo
Candler System	V G
Celestion 429	
Classic Elec	
Coulphone Radio 438	
Dale International 430	
Davis, Alec, Ltd	
Electradix Radios	Ed
Electradix Radios	
H.A.C. Short-Wave Products 438	Ae
Henbest 434	
Henleys	Ha
Hoile, A. C	11.
Hoile, A. C	Α
Instrument Co 432	11
Johnsons 436	
Laskys 428	-
	De
Lyons Radio 370 M.O.S 437. Cover iii	
Odeon Radio 371	De
Premier Radio 382	
Pullin (M.I.)	D
Quartz Crystals	G
Radio Clearances 430	
Radio & Aerials 440	M
Radiocraft 435	
	Co
Radio Exchange	
Rainbow Radio 434	Tł
Samsons Surplus Stores 431	
Short Wave (Hull) Radio 435	RJ
Small Advertisements434-440	10
Smith, H. L 439	N
	TAC
Tee, Herbert	$\mathbf{H}$
Torbay Elec 430	п
Trading Post 433	0
U.E.I. Corp 374	U
University Radio 439	3.4
Vallance & Davison Ltd 377	$\mathbf{M}$
W.B. Radio 379	
W.B. Radio	
Webb's Radio Cover II	-
Whitaker, H	
Woden Transformers 373	
Young	

Mention the Magazine when writing to advertisers-It Helps You, Helps Them and Helps Us

# SHORT WAVE MAGAZINE

#### OR THE RADIO AMATEUR & AMATEUR RADIO

ol. VI

AUGUST 1948 No. 61

#### CONTENTS

Page litorial erial Design and Installation. Part I by I. E. Hill (G6HL) 384 artlev-CO ORP Transmitter by W. Oliver (G3XT) ..... 387 10/100 kc Check Oscillator by A. Bowman and J. W. Swinnerton (G2YS) 391 esigning the Buffer Stage by J. B. Roscoe, M.A. (G4QK) 396 X Commentary by L. H. Thomas, M.B.E. (G6QB) ..... 398 Calls Heard Overseas ...... 403 rs. Ham's Charter by The Wife of One ...... 405 onverter Unit for 144 mc by W. J. Crawley (G2IQ)...... 406 he VHF Bands by E. J. Williams. B.Sc. (G2XC)...... 410 F Power Amplifier for 144 mc by M. D. Mason (G6VX) 416 420 ew OTH's..... ere and There...... 421 ther Man's Station-G2MA..... 422 fonth with the Clubs...... 423

Editor: AUSTIN FORSYTH, O.B.E. (G6FO) Advertisement Manager : P. H. FALKNER Assistant Editor: L. H. THOMAS, M.B.E. (G6QB)

Published the first Wednesday each month at 49 Victoria Street, London, S.W.1. Telephone: Abbey 2384. Annual Subscription: Inland 20s. Abroad 22s. post paid. Copyright Reserved throughout the World

#### AUTHORS' MSS.

Articles submitted for editorial consideration must be typed double-spaced with wide margins, on one side only of quarto sheets, with diagrams shown separately. Photographs should be clearly identified on the back. Payment is made for all material used, and a figure quoted in the letter of acceptance. It is a condition of acceptance that copyright of all material used passes to the Short Wave Magazine, Ltd., on publication.

WAVE LISTENER ASSOCIATED WITH THIS THE SHORT MAGAZINE IS SPECIALLY FOR THE RECEIVING ENTHUSIAST

# PREMIER RADIO

#### MORRIS AND CO. (RADIO) LTD.,


All Post Orders To : JUBILEE WORKS, 167 LOWER CLAPTON RD.

LONDON, E.5. (Amhurst 4723)

1477

Callers To: 169 FLEET STREET, E.C.4 (Central 2833)

PREMIER KITS AT NEW REDUCED PRICES




ALL-WAVE SUPERHET KIT. A Kit of Parts to build a 6-valve (plus rectifier) receiver, covering 16-50 metres. Medium- and Long-wave bands. Valve line-up, 6K8, 6K7, 607, 657, two 2546 in push-pull. Metal Rectifiers are incorporated for H.T. supply. Output impedance is for 3 and 15 ohms. The latest Wearlte Coll Pack incorporating from Dust Golis is used, making construction and alignment extremely simple. A pick-up position on the wave-change ewitch and pick-up terminals is proyided. A complete kti, including valves, but without speaker or cabinet. Chassie size, 14in.x6in. Overall height, 9in. Price, £10/18/6, including Furchase Tax. Wired and tested, £13/15/-.

Suitable loudspeakers are the GOODMANS 10in. 6-watt P.M. at 47/6, or for superlative reproduction, the Goodmans 12in. P.M. at 26/15/-.

NEW 2-VALVE SHORT WAVE RIT. 16 to 2,000 metres, Switched Coll Pack ready wired and tested. 2 Mazda HL23 Valves, 'Phones, H.T. and L.T. Batteries, Conéensers, resistors, diagrams and steel case, all ready to assemble, 28/10/-. Including P.T.

NEW 1948 MIDGET T.R. F. RADIO KITS with Illuminated Glass Dial. All parts including Valves, M/C Speaker and instructions. 3 valves plus Metal Rectifier. 200.557 metres and 700-2,000 metres. 200 to 250v A.C. or A.C./D.C. mains. State which is required. Size, 10in  $\times$  6in  $\times$  6in,  $\pm$  717/6, including Purchase Tax.

NHEW 1948 MIDGET SUPERHET RADIO KIT with Illuminated Glass Dial. All parts including Valves, M/O Speaker and instructions. 4. valves plus Metal Rectifier. 16-50 metres and 200-257 metres. 200 to 250v. A.C. or A.O./D.C. mains. State which is required. Size, 10in.×6in.×6in., £8/5/-, including Furchase Tax.



MIDGET RADIO CABINETS in Brown Bakelite. Can be supplied for either of the above Midget Kits at 25/-, including P.T.

#### SPECIAL VALVE OFFER

1H5	. 1N5.	305.	9/6	each.	36/-	8

	141, 1115	, 1110, 340	, 9/0 cacu, e	0/= ISEC	
6F6		10/6	VU134	(HVR2)	10/-
6V6	-	8/6	VU39	(R3)	9/-
CV6		5/-	<b>VB137</b>	(EO <sup>5</sup> 2)	5/-
VR65	(SP41, 6.3v.)	5/-	VR136	(EF54)	7/6
VR92	(EA50)	5/-	VS70	(7475)	7/6
VR56	(EF36)	6/-	VT60A	(807 Ceramic)	10/-
VR78	(D1)	2/6	717A	←	7/6
<b>VR55</b>	(EBC33)	5/-	12SH7		7/6
VT86	(6K7 met)	10/6	1281.7	_	10/-
VR503	(KT33C)	10/-	12A6		7/6
VR.57	(EF32)	7/6	VR91	(EF50)	6/6
954	· · · ·	5/-	RL18		12/6
6B8		5/-	ŏZ4		7/6
6B7		5/-	<b>6K8</b>		6/6
185		5/-			-1-
1T4		B/-	1265		7/6

MAINS TRANSFORMERS at exceptional prices. All are heavy duty and robust. All 230 v. 50 cycles input.

				Frice
3	500-0-500v. 150 m/a. 4v. 21a., 4v. 5a., 4v. 1a.			35/-
4	865-0-865v. 500 m/a. tapped at 690v. and 760v. 4v. 3s	1		75/-
35	300-0-300v. 250 m/a. 4v. 3.5a., 6.3v. 5-7a., 6.3v. 1-2a.			35/-
	30v. 4a		a .	20/-
31	40v. 3a. and 104v. 1.5a. (auto-wound)	• •		21/-
32	700-0-700v. 150 m/a. and 1,000v. 30 m/a. 4v. fa., 4v.	4a.	• %	40/-
33	381v. at 2a. tapped at 36v., 34v., 32v			15/-
34	1500-0-1500v. 120 m/a. 4v. 2-3a., 4v. 2-3a.			55/
49	275-0-275v. 120 m/a. 5v. 2a., 6.3v. 2.5a., 6.3v. 3a. et.			29/-
	500-0-500v. 170 m/a. 4v. 4a	• •	• •	35/-
	4v. 20a	5.	• %	25/-
46	100 watt auto 230v. 150v. 100v. 50v.			12/6

METERS. All meters are by the best makers and are contained in bakelite cases. Prices are about one-quarter the original cost.

	Ext.				
Range	Diam.	Fitting	Type	Price	
40 v.	2 in.	Flush	M.C. D.C.	5/9	
2½ a.	2 in.	Flush	Thermo H.F.	5/-	
20 a.	2 in.	Flush	M.C. D.C.	7/6	$2\frac{1}{4} \times 3\frac{1}{4}$
40 a.	2 in.	Flush	M.C. D.C.	7/6 >	Diam.
25 a.	3 in.	Flush	M.C. D.C.	7/6	
25 a.	3 in.	Proj.	M.C. D.C.	7/6	
25 a.	3 in.	Flush	M.I. D.C.	2/11	
500 ua	21 in.	Flush	M.C. D.C.	7/6	
5 m/a.	21 in.	Flush	M.O. D.C.	5/-	
1 m/a	31 in.	Flush	M.C. D.C.	15/11	
500 ua	31 in.	Flush	M.C. D.C.	1976	
20 v.	21 in.	Flush	M.C. D.C.	5/9	
15 v.	31 in.	Flush	M.I./A.C. D.C.	7/6	
150 m/a	21 in.	Flush	M.C. D.C.	6/	
200 m/a.	31 in.	Flush	M.C. D.C.	8/6	
5,000 v.	44 in.	Flush	Electrostatic	50/-	
1 m/a.	21 in.	Flush	M.C. D.C.	8/6	
50 m/a.	21 in.	Flush	M.C. D.C.	8/6	
30 m/a.	31 in.	Flush	M.O. D.C.	10/6	

COLLARO 8 MIXED RECORD AUTOCHANGERS, 12 in. Turntable with Magnetic Pick-up for 100-250v. A.C., £22/4/4.

COLLARO UNIT WITH CRYSTAL PICK-UP, Auto Stop on unit Plate, 12 in. Turntable, 100-250v. A.C., £11/2/2. With Magnetic Pick-up, £9/13/6.

COLLARO GRAMOPHONE MOTOR with 12 in. Turntable, 100-250v. A.C.,  $\pounds 5/18/4.$ 

CONRAD GRAMOPHONE MOTOR, 9 in. Turntable, Rim Driven, 200-250v. A.C., 57/6, to Clear.

#### LOUDSPEAKERS BY FAMOUS MAKER

5 in.	P.M.	2-3 ohms		÷.			10/11
6 in.	P.M.	2-3 ohms					16/6
8 in.	P,M.	2-3 ohms	, .				17/6
10 in.	P.M.	2-3 ohms		N 2	• •		23/6
12 in.	P.M.	15 ohms	••	• •	• •	•••	85/-
10 in. Ene	ergised, 2,000	ohm. field	• •	••	••	·• •	25/-

EDITORIAL

## Controversy

The old controversies of the world of Amateur Radio never seem to die. They are always revived by each succeeding generation of amateurs, and nearly always with the same result—things go on much as before !

Indeed, it is bound to be so, since argument and discussion on such subjects as "'Phone or CW", "High Power versus Low Power" and "Experiment or Communication" is largely a matter of opinion, with the majority sensible and broad-minded enough to realise that in such discussions, a good case can be made out for either side. Of these controversies, "Band Planning" is the only new one—and looks like going the same way as all the rest !

We do not propose to revive here any of these hardy annuals of debate, except to say that discussion on them, while being extremely amusing and instructive, is quite profitless so far as getting a decision is concerned.

Rather, it seems to us that every amateur should try to make the best possible use of his licence within the limitations of his own particular circumstances. Though amateurs generally are clannish to a degree and reach agreement fairly easily on matters of broad principle, as practitioners of the art of Amateur Radio they are highly individualistic beings. No two stations are the same, and in any given group of operators there are generally wide variations in ability and experience.

It is in the interests of all concerned and of the utmost benefit to the continuing development of Amateur Radio that eager protagonists of this or that point of view should be prepared to speak their minds and air their opinions, which to them at least are original lines of thought. It is by discussion and controversy that progress is made, and as individuals learn, so the art as a whole progresses.

Awtin Fortyth Corp.

## Aerial Design and Installation

The Long-Wire, Yagi, Lazy-H and Sterba Curtain, with Notes on Feeding and Matching

#### PART I

#### By I. E. HILL (G6HL)

HEN selecting an aerial system for use on the higher frequencies the amateur must take local factors into greater consideration than need the professional. Often, structural considerations outweigh technical preference; the ultimate design is therefore a compromise and, perhaps far from ideal. The general initial tendency for higher-frequency working seems to be to adapt any existing aerial intended originally for lower-frequency operation. Alternatively or subsequently, if more regular usage is intended, a Yagi system of two-, three- or four-element rotary beam type is erected.

It is fairly safe to say that the majority of amateurs use aerials in one of these two categories. Perhaps the somewhat sketchy summary which follows will suggest an alternative approach to a part of the problem of converting transmitter RF output into DX receiver microvolts input.

#### The Long Wire

The long wire—usually a low-frequency aerial operated on its harmonics-concentrates horizontal radiation in four main lobes which more nearly approach the run of the aerial as the length in terms of halfwaves is increased. If a near approach to all-round operation is desired an aerial comprising one half-wave and one fullwave or longer, fed in phase and colinear, is probably the most effective. The radiation

Half wave B-Full wave A+B Fed in phase –Vertical

Fig. 1. Some horizontal radiation patterns.

This article, to appear in two parts, discusses the design and installation of several effective radiating systems, with particular reference to the radiation pattern in both vertical and horizontal planes. It will be of value and interest to all who have to decide how to make the best use of restricted space for the erection of an aerial system .- Ed.

pattern will combine that of a half-wave aerial, which is broadside, with that of the long wire as in the example of Fig. 1. Alternatively, a vertical dipole could be used which would give the horizontal pattern shown at C, Fig. 1.

But this is only the horizontal radiation picture and at high frequencies the vertical radiation pattern is equally important for DX communication. The only control over the vertical radiation pattern with a long wire or vertical dipole is height above effective earth. For DX working a relatively low vertical radiation angle is essential, and to achieve this the long wire must be at least half-wave above effective earth. This will give one broad major lobe at about 30° from the horizontal. Increasing the height will lower and narrow the lobe but also introduce additional lobes at higher vertical angles (see Fig. 2). Half-wave or full-wave above ground is probably the best compromise for general use, but as the aerial is intended also for lower frequency operation and a height of a full-wave even at 28 mc is about 30 ft.,

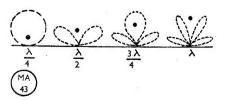
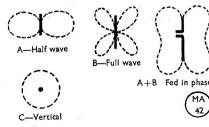


Fig. 2. Vertical radiation pattern for a horizontal wire at various heights above effective earth. The black spot indicates the elevation of the aerial.



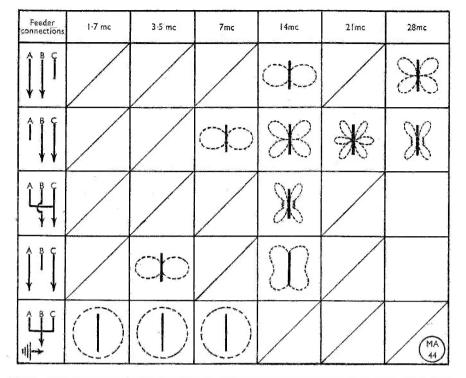


Fig. 3. (A) Radiation pattern in the horizontal plane for different feeder connections to the aerial shown at Fig. 3 (B)

the aerial is likely to be surrounded by buildings, trees or other obstacles providing screening. The usual procedure with a long wire is, therefore, to erect it as high as possible and accept the results obtained with good grace. These results will vary considerably with conditions and there will be marked blank areas—if the feeders are correctly adjusted—interspaced by areas of excellent coverage. However, as remarked earlier, the use of a long wire is usually dictated by a requirement for operation on a number of bands and the limitations are acceptable. The vertical aerial, for DX operation, can largely be ruled out owing to the difficulty of obtaining sufficient height above ground to attain anything approaching low angle radiation.

#### All-Band Compromise

An excellent compromise all-band aerial is that shown at Fig. 3 when erected well clear of surrounding obstacles. By the use of tuned feeders and provision of alternative connections to them, a number of combinations become possible and are listed. The example in Fig. 3 is based on 14 mc operation as the main requirement. The vertical radiation pattern will vary with the different frequencies and depend on the height selected. A satisfactory height for 14 mc will be 30/35 ft., but if this does not clear local obstacles the gain due to satisfactory vertical angle radiation may

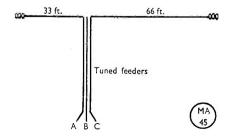


Fig. 3. (B) Dimensions for a suitable multi-band aerial, the design of which is discussed in the text.

well be offset by power absorption in the obstacles. The safest rule is, therefore, to erect the aerial clear of obstacles and see what happens. If results are not up to expectation try a different height, up or down, before discarding the aerial as N.B.G.

#### Yagi Rotary Beam

The newcomer, having got the transmitter working on the existing long wire, finds there are directions in which he cannot make contacts and in nine cases out of ten his thoughts turn to a rotary Yagi multi-element beam. In many ways this is the solution of his difficulties and for many locations in built-up areas it is the only solution. But it is not the only or necessarily the best technical answer.

To be worth while a rotary beam must be uni-directional and concentrate radiated power or received signal in a narrow horizontal arc. Both these requirements are advantageous once a QSO has been established but are not helpful in making initial contact. If the beam has not got these properties there is no point in making it rotatable. A well-known "ten metre" amateur was once heard to say that he put the beam towards the direction in which he expected to work and relied on hearing local stations calling for warning that signals were coming through from plane. Most amateurs therefore concentrate on directivity in the horizontal plane, and vertical directivity happens accidentally. On the higher frequency DX bands—28, 21 and 14 mc—only that power radiated at low vertical angle is useful for communication purposes, being reflected by the various ionised layers of the upper atmosphere. The power radiated vertically or at high vertical angle does little, other than during short skip conditions, than bounce off passing aircraft and produce an interesting flutter on the signal. It is RF power wasted.

The requirement, therefore, for amateur communciation is an aerial system which will give both horizontal and vertical directivity. The horizontal directivity required can be stated precisely, but the vertical angle is a variable dependent on conditions and must be fairly low (10° to 30°). The rotary Yagi at a suitable height does achieve this condition, but it is not the only way of attaining it and if space is available it is interesting to try alternatives which may also give some advantages.

#### The Lazy-H

A half-wave dipole is directional horizontally broadside to the run of the wire. If a number of half-wave dipoles are erected, suitably spaced, in the same plane

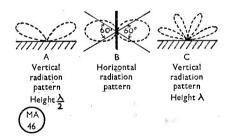


Fig. 4. Radiation patterns for a Lazy-H type of aerial-

other directions ! It sounds a bit far fetched but does indicate that his aerial really was properly set up as a beam.

#### Amateur Communication Requirements

The amateur requirement is to put a signal into an area—usually at DX—and to do it with a minimum power input. Only a given amount of power is available for radiation and concentration in one direction must be at the expense of that in another. This is generally appreciated but is considered only in terms of the horizontal

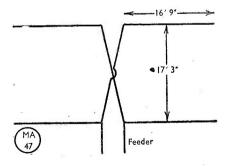


Fig. 5. Lazy-H design data for a frequency of 28,150 kc.

and all fed in phase the broadside directivity is increased. This property is utilised in the Lazy-H, which is perhaps the simplest form of stacked array and will give both horizontal and vertical directivity. By positioning a Lazy-H with the lower elements half-wave above effective earth the radiated power is concentrated in two opposite sectors of about 60° to 80° width in the horizontal plane and in vertical lobes at about 20° to 25° from the horizontal, as shown in Fig. 4. Increasing the height to full-wave will only affect the vertical radiation pattern, making the main lobe lower but introducing a near-vertical one. For DX working the latter is largely wasted power and the main lobe may or may not be more advantageous for DX working than the lobe obtained at halfwave height. For 28 mc operation something between one-half and three-quarter wave above ground seems to give maximum power in the right general

vertical direction without wasting any in competition with the already harassed civil air lines. Dimensions for such an aerial are shown in Fig. 5. The feed can be either tuned line---which should not be greater than 50 ft. in length---or 600-ohm line with stub matching. Convenient feeder spacing, including the crossover section necessary to give in-phase feed, would be 4-in. using No. 14 copper wire as feeder.

(Part II of this article will appear next month)

# Hartley-CO QRP Transmitter

#### Design and Construction of an Effective 3.5/7 mc Low-Power Rig

By W. OLIVER (G3XT)

THIS simple but versatile little transmitter offers a choice of two well-tried circuits—the CO and the Hartley effectively combined in one neat, efficient and compact unit.

Each of these arrangements can be used, moreover, in two different ways : Either as a self-contained QRP transmitter, or as a driver unit to be followed by frequencydoubling or amplifying stages which can be run at higher power if desired.

The necessary switching is handled by two rotary wafer switches. One gives a choice of two or more wave-bands without coil-changing. The other offers an alternative of Hartley VFO or crystal control, with a further choice of different crystal frequencies if the operator happens to possess several crystals.

When using the Hartley, a ready means of frequency-checking is to tune in the crystal harmonic on a simple one valve oscillating monitor tuned to twice or three times the fundamental frequency. Then, without altering the tuning of the monitor, switch over to the Hartley'alternative, and adjust the bandspread so that the harmonic from this VFO comes in at exactly the same spot as the crystal harmonic on the monitor dial.


If two crystals are available, one near each end of the wave-band, the band limits on the transmitter band-spread dial can be ascertained, and approximate intermediate frequencies easily plotted on a simple This little transmitter has several very ingenious design features which will appeal to those interested in QRP working. With 3 watts input, the author has had 450 CW contacts with 14 countries in three months.—Ed.

graph. But of course these methods should be regarded merely as a convenient adjunct to, and not a complete substitute for, the approved type of wavemeter stipulated by the GPO regulations.

#### "Band Expansion"

The transmitter has three variable tuning controls: A band-set, band-spread and one termed a "band-expander" which is a small capacity in series with the bandspread. The "expander" enables the whole or any part of a given amateur band to be "focused" exactly into the 180-degree scale of the band-spread dial. This simplifies tuning and facilitates fairly accurate calibration, though the latter should be checked against a standard frequency whenever the band-set or expander are altered.

Four of the variable controls are arranged symmetrically on the front panel as shown in the photograph. The remaining one—the band-expanding condenser is mounted at the back of the set, as it requires less frequent handling and incidentally is not at earth potential as are the fixing bushes of all the other controls. The



Layout behind the panel, with components identified.

band-expander is a midget ceramic variable of straight-line capacity type, mounted so that it is insulated from the chassis. A finger points to it in the photograph, and the control knob has been removed from the spindle to show the component more clearly.

In the experimental model at G3XT, the crystal holder was plugged into sockets on the panel, but a much neater arrangement, especially if several crystals are available, would be to mount them out of sight behind the panel. There is a fair amount of space on the "double-decker" chassis. Short, direct connections can be made to the VFO/crystal switch contacts.

#### Novel Circuit Combination

Before going on to the rear-of-pane layout, a word about the circuit arrangement: Although the combination of ECO and CO in one transmitter is not uncommon, this is believed to be the first published circuit which combines the Hartley with the CO. Perhaps this is because the two circuits in their usual basic form appear to be superficially dissimilar. Anyway, some juggling had to be done with the circuit, and a lot of practical experimenting, before finally arriving at the very simple arrangement shown in the circuit diagram herewith.

The capacity feed to both ends of the tuning coil simplified layout, wiring and change-over switching. It also enables the transmitter to be made exceptionally safe and almost shockproof. In fact, the only component normally offering a risk of direct contact with HT positive is the RF choke in the valve anode circuit. It should be an esay matter, however, to cover this in such a way that it cannot be accidentally touched when the set is in operation; it is tucked neatly away in a corner under the chassis anyway, and one is not likely to touch it accidentally.

One possible dangerpoint, however, is the fixed condenser feeding the tank coil from the anode of the valve. To minimise any possibility of an HT short through this condenser breaking down, *two* mica condensers are used in series.

Unlike those in the majority of transmitters (where a serious and even

fatal shock could be collected), the exposed parts in this circuit are mainly at or near earth potential when the unit is connected up correctly, and this makes for an exceptional measure of safety.

Strictly speaking, the whole unit should be enclosed in a metal cabinet or screening case, effectively earthed. With most VFO's this is essential; but in the present instance it has not been found necessary for the stable working of the oscillator, provided that it is not placed too close to other metallic objects.

#### **Disposition of Components**

The position of all components can be seen very clearly from the photographs. The wave-change switch is mounted centrally near the top of the panel; immediately below it is the band-spread condenser, with the band-expander close to it. The keying jack is on the edge of the chassis but could be in any other convenient position-say on the front panel-if preferred. Below the chassis, the VFO/crystal switch and band-set condenser are mounted side by side. From the stator terminal of the band-setter, the two fixed feed condensers in series are connected to the valve anode. The RF choke in the anode circuit is placed in a corner near the valveholder.

The valve itself is near one end of the chassis top-deck, and holes for mounting crystal holders (instead of on the panel) are visible to the left of the valve in the photograph. A co-axial socket for the link coupling to the aerial circuit is mounted below the coil at the left of the rear-view photographs, and to complete the whole transmitter there are two flexible leads terminating in plugs which connect to the HT and LT output sockets on the power pack.

#### Power Supply


A 350-volt power supply is used at G3XT for this little transmitter, and gave a measured input of exactly 3.1 watts. The valve in use at the time was the 6J5 triode oscillator. The RF was sufficient to burn out a flashlamp bulb in a tuning loop held hear the coil, and to light a 12-volt car side-lamp bulb to fair brilliancy.

The power pack actually used at G3XT consisted of an ex-Government surplus Air Ministry Test Set No. 102, with valves and unwanted components removed (the 6J5 in this equipment was usefully transferred to the transmitter itself !) and the power pack left in its original form, except that two of the socket-connectors on the panel were adapted to form HT and LT output sockets.

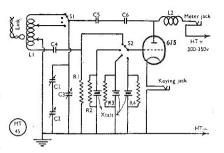
The shortness and directness of the wiring will be evident from a glance at the photographs. In fact, this is about the nearest approach to a literally "wireless" transmitter the writer has ever seen, expect in Service VHF equipment.

The tuning coil calls for some comment. as it proved to be one of the most critical factors in the working of the circuit. Many hours were spent experimenting with different coils, some of a makeshift and seemingly inefficient type, others made with the latest and most efficient low-loss ceramic formers.

In this particular circuit, results did not seem to work out quite according to theory,



The "band-expander" condenser is shown in this view.



Circuit of G3XT's transmitter, discussed in detail in the text. Either CC or SE operation is possible, with a selection of crystal frequencies.

#### Table of Values

Hartley-CO ORP Transmitter

C1	= 100 $\mu\mu$ F ceramic midget variable
	("band expander")
C2	= 40 or 50 $\mu\mu$ F (band-spread)
C3	$= 100-200 \ \mu\mu F$ (band-set)

- $C4 = 60 \ \mu\mu F$  silver mica C5, C6 = .005  $\mu F$  mica
- $\begin{array}{rcl} \text{C3, C5} &= & \text{1000 } \text{ } \text{ } \text{Intea} \\ \text{R1, R2, R3, R4} &= & \text{10,000 to } 25,000 \text{ } \text{ohms} \\ \text{L1} &= & \text{27 turns, } 2\frac{1}{2}\text{-in, dia., 28 SWG} \\ &= & \text{anam. tapped at 9 and 18 turns} \end{array}$ L2 = RF choke

V = 6J5

Note : Optimum values for the grid leaks R1-R4, should be found by experiment in conjunction with adjustment of earth tapping on coil L1.

and after carefully comparing the performance of the different coils tried, it was found that the best all-round results were obtained with that shown in the photograph, despite its superficial appearance of inefficiency ! It is thought, however, that there is some scope for futher experiment in this direction.

The aim was to combine efficiency with convenience and simplicity in choosing this coil ; but anyone who wants results regardless of these other considerations might do better to use separate coils for waveband to be covered-and each perhaps even separate coils for the alternative arrangements of VFO and crystal. But experience at G3XT has shown that very good all-round results can be obtained with the cheap and simple coil shown (it cost about 9d. to make !)

#### Using Surplus Components

All the components employed in the original model of this transmitter were either ex-Government surplus or odds and ends already to hand. No doubt a slight improvement could be effected by using more suitable components in one or two cases. Ceramic water switches, for

instance, would be better, and a more upto-date slow-motion dial could be substituted for the pre-war one in the photograph, although it is still giving smooth, positive action after many years of use.

The adjustment of the link coupling between anode tank coil and aerial tuning coil is decidedly critical, and on its setting depends not only the strength of the radiated signals but also the quality of the note and freedom from chirp and drift. Another rather critical adjustment is that of the earth tapping on the coil. Moving this up from the grid and towards the anode end of the coil in-

creases excitation and tends to decrease chirp.

It will be noticed that the tapping is about onethird of the way up the winding on 3.5 mc but nearly half-way up the 7. mc section. This is done deliberately, not merely for the sake of simplicity, but because it was found on experiment to give the best results. Nevertheless, it is advisable for anyone building a unit from this design to make the final experimental adjustments for himself. as stray capacities may cause considerable disparity between the original model and counterparts built by readers. with


perhaps some modifications to suit their own ideas and requirements !

It will be seen that the portion of the coil between the grid feed condenser and earth is still within the field of the rest of the winding when the change-over switch is in the "crystal control" position, and is still connected to one side of the fixed condenser, although the other side of this condenser is disconnected from the grid when the switch is moved over to crystal.

This was not found in practice to detract appreciably from results; but if preferred one could entirely disconnect, or short out, this small portion of the winding by using a double-pole switch instead of the single-pole type shown in the circuit diagram.

If one happens to have a few differentcoloured pilot lamps to spare, and a couple of extra wafers for the rotary switches, the latter can be ganged in such a way that a different coloured pilot light glows on the panel for each position of the two switch controls.

A less spectacular but very useful plan would be to have, say, a green pilot lamp for the 3.5 mc coil winding and another green lamp for the 3.5 mc crystal; and then, say, a red pilot lamp for the 7 mc coil and a second red one for the corresponding 7 mc crystal. This arrangement serves as a reminder which will prevent any chance of trying to get the transmitter to work with a 7 mc coil and 3.5 mc crystal, or *vice versa* ! The lights save the bother of having to stop and think when manipulating the switches, and even if they are a



Front view of G3XT's transmitter, described in the text.

luxury they are at least a fairly inexpensive one !

#### **Results on Test**

This transmitter has been tried out thoroughly on the 3.5 and 7 mc bands during the past three months, and in that time exactly 450 contacts have been made, with stations in 14 different countries, namely: D2, D5, EI, F, G, GC, GI, GM, GW, HB, LA, ON, PA. and SM. Five reports of RST 599 have been obtained and 159 reports of RST 589 or 579. The remaining reports were either RST 569 downwards, or among the few that reported the note T8, mostly due to chirp during the earlier stages of the experiments.

On a few occasions modulating the CO has been tried, and although this is generally deprecated as bad practice, results were quite satisfactory when suitable precautions were taken against the troubles often experienced in attempting to modulate an oscillator. Transformer coupling, instead of the choke method, was used between the anode circuit of the modulator and the anode circuit of the oscillator. With a carbon microphone, one stage of speech amplification and a triode modulator, reports of signal-strengths ranging from S3 to S8 were received over considerable distances, using an input about half a watt lower than on CW—*i.e.*, 2.6 watts QRP. (The CW input, it will be remembered, was 3.1 watts).

With telephony on this low power, intelligibility of speech depended very largely on finding a clear spor on the band free from QRM; but on CW the vast majority of the contacts were 100 per cent. solid even at times when conditions were poor and interference heavy.

# A 10/100 kc Check Oscillator

#### Modification of the Calibrator Type 18

#### By A. BOWMAN and J. W. SWINNERTON (G2YS)

THE R.A.F. Calibrator, Type 18, which is readily available on the surplus market, can be adapted to make a useful unit with a high degree of accuracy. The crystals in several of these units have been checked against WWV and found to be much better than 01 per cent. accurate. It must be pointed out, however, that it is not intended to be a frequency meter as such, and does not comply strictly with GPO requirements for frequency measurement on the LF bands.

#### **Original** Layout

The unit consists originally of a 100 kc crystal oscillator and an audio amplifier employing EF50's, contained in a small metal box. (See circuit diagram, Fig. 1.) The entire audio stage is removed, including transformer T1, and the HT supply to the oscillator is taken direct to the "cold" end of the tank. Transformers T1 and T2 are completely screened, and will make handy microphone transformers. The filaments of the EF50's are wired in series for 12-volt operation, and these must be rewired in parallel for 6'3-volt working.

#### The Multivibrator

In the space vacated by the audio stage is fitted a 10 kc multivibrator, employing a 6SN7 double-triode in the circuit given in Fig. 2. The spare wafers in the "Send/ Here is another very useful article on the modification of an ex-Service unit. The Type 18 Calibrator can be made to give 10 kc points by the addition of the simple multivibrator described in this note.—Ed.

Receive" switch on the original unit may be rewired according to individual requirements; in the writers' example these are:

- Pos. 1. Off.
- Pos. 2. 100 kc oscillator only.
- Pos. 3. 100 kc oscillator with 10 kc steps.

The 6SN7 acts as a "relaxation" oscillator and will be heard on a receiver, giving a rough note, at about 10 kc intervals. The coupling of the CO through C9 is sufficient to "lock" this and to produce T9 signals of the same order of accuracy as the crystal. The multivibrator frequency is changed by rotating the variable resistor R8, when it will be heard to slip through 8, 9, 10 kc frequencies, and so on. A setting of R8 must be found where nine "zero beats" are traced in a receiver between two much stronger beats from the 100 kc stage.

#### Construction

The octal valveholder for the 6SN7 should be mounted sufficiently below the valve platform to allow the cover of the equipment to be replaced with the valve in position. While no special layout is

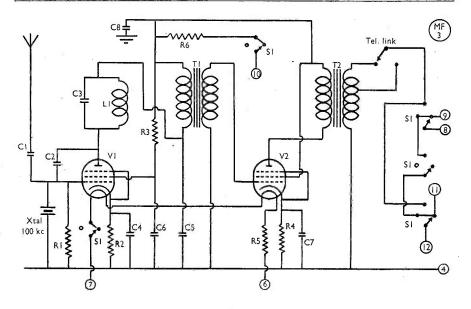


Fig. 1. Circuit of the Type 18, unmodified. The table of values applies to both Figs. 1 and 2.

necessary, it is advisable to make all connections to the valve-holder before it is fixed in position, and then to check that it will slip into place.

The variable resistor R8 is mounted on a square of paxolin in place of the multi-pin socket on the front of the unit.

All bolts are treated originally with a locking substance. It is advisable to dissolve this first with "Pyrene" fluid or to heat it sufficiently to allow the nut to be turned.

#### Operation

The unit will provide easily identifiable calibration points up to and possibly beyond 30 mc for any receiver with known calibration *plus* or *minus* 50 kc.

To effect calibration, inject the output of the unit into the receiver by means of a screened lead. This is important, as extraneous signals must not be picked up. Having found the desired marker point, switch the unit in and out as a check that its beat is in fact being received.

A power supply giving up to 300 volts and 6.3 volts 2 amps. is ample, as the current drain is very small. If desired the unit may be operated in conjunction with a VFO, and switched in on a common switch for "edge of band" checking or spot frequency operation.

Table of Values

Figs. 1 and 2. Type 18 Unit with Modification

$C1 = 2 \mu\mu F$	R1 = 1  megohm
$C2 = 10 \ \mu\mu F$	R2 = 18,000  ohms
$C3 = 5 \mu\mu F$	R3 = 10,000  ohms
$C4, C6 = 0.1 \mu F$	R6 = 4,700  ohms
$C5 = \cdot 01 \ \mu F$	R7, R8 = 15,000  ohms
$C8 = 4 \mu F$	R9, R10 = 50,000  ohms
$C9 = 10-50 \ \mu\mu F$	R11 = 20,000  ohms
C10, C11 = $\cdot 001 \ \mu F$	V1, V2 = EF50
	V3 = 6SN7GT

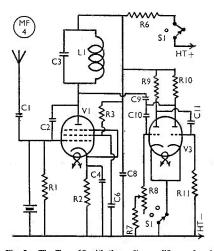


Fig. 2. The Type 18 with the audio amplifier replaced by a 6SN7 connected as a multivibrator to give the 10 kc check points.

# Design for a VFO

Stable, Low-Drift Drive Unit

By B. H. MILES (G3AAL)

THE unit described here is a VFO of unusual rigidity and stability. The views shown in the accompanying illustrations give a good idea of the general layout.

The panel is constructed of 16 SWG steel and the chassis of  $\frac{1}{2}$ -in. duralumin sheet, braced with two side strips of 1-in. right-angle steel. The panel is also braced by  $\frac{3}{8}$ -in. square steel rod which in turn is bolted to the metal cabinet (not shown). The cabinet used was that of an ex-Government Type 2 Performance Meter.

The cube mounted to one side of the chassis is the ECO housing and this is also made of  $\frac{1}{4}$ -in. duralumin sheet with all its faces bolted and separately bonded. The size of this cube in  $5\frac{1}{2}$  in.

The main tuning dial (Muirhead) is coupled direct to the shaft of the main tuning condenser (C1) which is an ex-Govt. type with really solid double end bearings and polythylene insulation. The meter is fitted in the plate line of V3 and its main purpose is explained later in this The essential feature of this particular design is its rigid construction. Combined with a sound electrical circuit, this results in an oscillator unit with exceptional characteristics as a stable T9 VFO.—Ed.

article. The window to the right of the panel shows a vernier scale, calibrated from plus 5 kc through zero to minus 5 kc in one kc steps.

#### **General Design**

As will be seen, this scale and drum are actuated by the geared drive on the righthand wall of the cube, which in turn rotates the shunt condenser across the main tuning condenser (combination of C1 and C4). The shunted condenser is exactly half-mesh to effect this "plus or minus" arrangement.

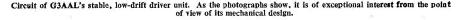
A keying jack is fitted in the cathode circuit of V2 and has proved effective for

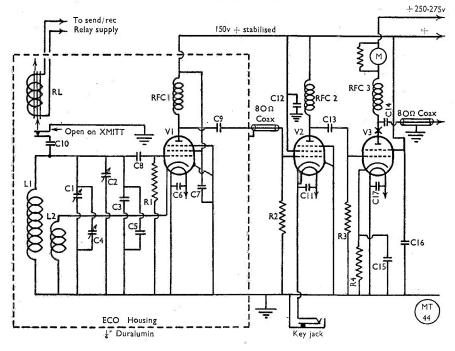
quiet keying; for break-in operation the relay RL and C10 come into play. In the transmit position this relay opens and the ECO operates on its normal frequency, whilst in the receive position the additional capacity across the main tuned circuit allows the ECO to continue to oscillate, but just outside o the low frequency end of the band where it does not interfere with band searching. The relay in question is of the high speed Creed type with an infinitesimally small capacity across the points and therefore has no effect on frequency, even on ten metres.


#### **Table of Values**

#### The G3AAL VFO Unit

C1 = Main tuning condenser 100 $\mu\mu F$	$R_3 = 15,000$ ohms, 1-watt $R_4 = 300$ ohms, 3-watt
$C2 = Band edge setting condenser25 \mu\muF (air-spaced withlocking device)$	L1 = 17 turns 20 SWG enam., spaced wire diameter, wound on a one inch diameter poly-
$C3 = 3-100 \ \mu\mu F$ zero temp/coeff. ceramic condensers in parallel	thylene former. L2 = 3½ turns 24 SWG single silk enam., wound over bottom
$C4 = 5 \ \mu\mu F$ var (ceramic insula- tion) for finetuning. (See text.)	end of L1. (After winding, give several coats of Denfix
$C5 = 50 \ \mu\mu F$ neg. temp/coeff. ceramic condenser	RL = Creed relay (operates on)
C6, 7, 11, 12, 16, 17 = 01 $\mu$ F mica condensers C8, 9, 13 = 100 $\mu\mu$ F ceramic cup con-	approx. 6 volts DC) RFC1 and $3 = 2.5$ mH RF Chokes RFC2 = 180 turns 32 SWG enam.
densers C10, 14 = 150 $\mu\mu$ F ceramic cup con- denser	close-wound on half-inch former
$C15 = .005 \ \mu F$ paper condenser	$\begin{array}{rcl} V1 &= 6SK7 \\ V2 &= 6F6 \end{array}$
$R1 = 47,000 \text{ ohms}, \frac{1}{2}$ -watt	$V_3 = 6V_6$
R2 = 100,000  ohms, 1  watt	(All metal valves).







The drive mechanism for the frequency setting control on G3AAL's VFO. The instrument has been calibrated against a BC-221 and can be set up to any required frequency with a high degree of accuracy. Frequencies are read off the window scale to the right on the panel.

The frequency coverage is from 3500 to 3800 kc and there is no change whatever in the output level over the entire frequency range.

The second valve is an untuned buffer which takes both screen and plate feeds from the 150-volt stabilised supply. This 150-volt supply feeds all screens and plates with the exception of V3 plate.

Power supplies are built on a separate chassis and coupled by means of a five-way heavy screened cable and octal cable plugs and sockets. HT required is approximately 250 volts at 60 mA, smoothed extremely well, and a 6 volt 2 amp LT feed. This pack is quite standard.

The third valve is a 6V6 with normal cathode bias and acts as second buffer, the

output of which can be dead shorted with no effect on the ECO. The output from this stage is sufficient to drive fully an 807 under 35 watt conditions; for those who wish to increase the output without any additional controls, the following modification is suggested.

#### Increasing Output

At the point X in the plate circuit of V3 insert a coil as follows.

90 turns 28 SWG enamelled copper wire close-wound on a one inch former.

At the RF choke end fit a by-pass condenser of  $002 \,\mu\text{F}$  capacity to chassis. Overwind 6 turns of 24 SWG

enamelled wire at the cold end of this coil, after laying on the 90-turn coil a

Fitting this coil makes V3 a broad-band amplifier and it will be found that the output will be considerably increased and will remain constant over the entire frequency range of 300 kc.

One notable feature is that there are no heat-producing components whatever in the ECO cube. Those components under the chassis capable of producing heat have ample ventilation *via* the louvres in the side of the cabinet.

The meter is also wired in the plate circuit of V3 and affords an indication that the unit is in operation and assists in loading successive stages. The meter used is a midget 0/500 micro-amp, movement suitably shunted to read 50 mA F.S.D.

#### **Stability Characteristics**

The frequency stability is as follows :

After allowing 30 mins. warm-up period, the maximum drift over a further period of 2 hours' operation was measured and found to be not more than 2 or 3 cycles. The unit is so sturdily built that a good hard slap on the side of the cube produced no change *whatever* in the note. The drift on 7 mc was of the order of 10 cycles over the same test period. On 14 mc it was approximately 25 cycles, and on 28 mc 60 cycles. The note remains T9 on all these frequencies.

# **Designing the Buffer Stage**

Notes on the Choice of Valve

By J. B. ROSCOE, M.A. (Oxon.), G4QK

FROM articles which are published from time to time, it appears that the function of a buffer stage in a transmitter is not always fully considered, and that choice of the valve is sometimes rather unfortunate. Some of the factors influencing this choice are mentioned here, and a table listing the suitability of various valve types for use as buffers is appended.

The function of a buffer stage is to provide either amplification or isolation; but, more frequently, both amplification and isolation. Where amplification only is required, the valve selected is one with adequate gm, and sufficient anode dissipation; where isolation only is required, the choice is a valve with low anode-grid capacity, since this is responsible for the coupling between the input and the output circuits. Normally, however, the requirements are both amplification and isolation, and for this some compromise may be necessary.

#### Coupling and Loading

With the normal oscillator circuits a

This short article discusses the design factors affecting the buffer stage from the point of view of the choice of valve. Some useful new information is given in tabular form.—Ed.

low-gain buffer stage can be used, since the output is relatively large. If, however, a high-slope valve is employed in the buffer stage, the coupling to the oscillator can be decreased, with a corresponding decrease in the loading on the latter. It is generally appreciated that the oscillator should be followed by a Class-A buffer stage, to provide a constant load. But the simple experiment of shorting the output from the buffer stage of a VFO will show how inadequate a single 6V6G, for example, may prove for isolating the oscillator.

A certain degree of isolation can be provided in the normal types of oscillator circuits. In the Franklin, Transitron, and ECO circuits the output coupling is, in each case, provided by the capacity between the anode and the signal grid of a valve (or the anode-suppressor, in the case of the pentode Transitron), and this point should be borne in mind when designing these circuits. It is, after all, entirely useless to design a really stable VFO, perhaps with temperature compensation, if the frequency is not completely independent of the output loading. This would suggest, for instance that the 6A8 (.06  $\mu\mu$ F) is preferable to the 6A8G and GT (0.26  $\mu\mu$ F) for the Transitron, and that those who require considerable power from an ECO would be well advised to use an 807 in preference to a 6L6G.

#### **Buffer Design**

In considering narrow-band amplifiers, a gain factor, being the gm divided by the anode-grid capacity, is often employed; this is a useful measure of the maximum stable amplification that can be obtained from the valve. It seems convenient to adopt this same factor when considering the design of the buffer stage. There is no question that low-slope valves are easier to handle, and with them the same results can usually be obtained, but only with a sacrifice of efficiency.

GAIN FACTOR OF VALVES USED IN BUFFER RF STAGES

Туре	Gm mA/V	Ca-g μμF	Gain Factor	Wa
7W7	5.8	0.0025	2320	2
EF42	9.5	0.0025	1900	2.5
6SH7	4.9	0.003	1630	3
6SG7	4.7	0.003	1570	3
8D3	7.5	0.005	1500	2.5
6AU6	5.2	0.0035	1486	3
SP61	8.5	0.006	1417	3
6BH6	4.6	0.0035	1314	3
6BA6	4.4	0.0035	1257	3
6SH7GT	4.9	0.004	1180	3
6BJ6	3.8	0.0035	1086	3
EF91	7.65	0.008	956	2.5
EF50	6.5	0.007	928	5
7AG7	4.2	0.005	840	7
6SK7	2·35 4·8	0.003	802 686	2.5
7H7	4.8	0.007	667	2.2
VR116 9D6	2.5	0.006	625	2.5
6AC7	9.0	0.004	600	? 23 5 5 3 2 3 3 3 3 3 3 3 2 5 5 5 2 3 2 3
6AK5	5.1	0.013	510	2 02
6SK7GT	5·1 2·35	0.005	470	3
EF54	7.7	0.02	385	ž
6AB7	5.0	0.015	333	3.75
6K7	1.65	0.005	330	3·75 2·75
6K7GT	1.65	0~005	330	2.75
6S7J	1.65	0.005	330	2.5
6SJ7GT	1.65	0.005	330	2.5
6J7	1.225	0.002	245	0.75
6J7GT	1.225	0.005	245	0.75
6K7G	1.65	0.007	236	2·75 2
6AG5	5.1	0.025	204	2
6AG7	11.0	0.06	183	9 0·75
6J7G	1.225	0.007	175	0.75
EF55	12.0	0.15	80	10
KT8	6.0	0.12	50 30	25 30 .
807	6·0 4·1	0.2	24	8 .
6AQ5 6AK6	2.3	0.17	19	3.5
6L6	6.0	0.12	15	21
6V6	4.1	0.3	13.7	8
6F6	2.5	0.2	12.5	12.5
6BG6G	6.0	0.5	12	20
6Y6G	7.1	0.7	10	12.5
7C5	4.1	0.4	10	12
TT11	3.5	0.4	8.7	7.5
EL91	2.6	0.3	8.7	4.0
6L6G	6.0	0.9	· 6·7	21
KT61	10.5	1.6	6.6	10
EL32	2.85	0.5	5.7	7.5
KT66	6.3	1.1	5.7 5.5	21.5
6V6G>		0.7	5.5	8 12·5
6F6G	2.5	0.5	5	12.5

In the attached table the valves are listed in order of this gain factor. For the RF valves the anode-grid capacity is specified for a close-fitting shield connected to the cathode, except in the case of the metal valves. For the AF types no shield is specified, and some reduction in this capacity may be effected by fitting one. There is evidence that the figures quoted for this capacity for valves made in the U.S.A. are somewhat optimistic, but that the figures for the valves manufactured in this country, whether of British or American type, are adhered to more strictly.

I.C.A.S. ratings are quoted where applicable, and the upper frequency limit for the AF types at full rating may be taken as 10 mc. It is regretted that the table is far from complete; some British valve manufacturers seem a bit reticent about their products.

#### CARDS IN THE BOX

We are gradually catching up here, too. If your call appears below, card(s) await you at BCM/QSL, London, W.C.1. Please claim with a large stamped, self-addressed envelope, with your name and callsign. If you want your address published in "New QTH's," enclose a slip saying so, and it will appear as soon as space becomes available. All QTH's we print are also published automatically in the Radio Amateur Call Book.

G2BMP, 2CFS, 2DPA, 2HIA, 2JT, 2ND, 2SQ, 2UX, 2WL, 3AA, 3AHR, 3AWY, 3AXP, 3BSA, 3BSP, 3CME, 3CRJ, 3CST, 3CYC, 3DAU, 3DDN, 3DEY, 3DFI, 3DHE, 3DNJ, 3DOX, 3DSA, 3DSS, 3DTF, 3DVH, 3DWM, 3KR, 4TS, 5AA, 5PN, 6JF, 800, GM3BDA, 3CAP, GW6JW.

#### DIRECT SUBSCRIPTIONS

A direct subscription order placed with us guarantees despatch of your copy by post each month on the day of publication—the first Wednesday. The cost is 20s. for a year of twelve issues. Write the Circulation Manager, Short Wave Magazine, Ltd., 49 Victoria Street, London, S.W.1.

# DX COMMENTARY ON CALLS HEARD, WORKED & QSL'd

The general tale for the past month seems to be one of great efforts rather than startling results. When we get a number of letters saying "Best DX of the month has been UM8KAA (or LX1AS)" it is a pretty sure sign that nothing very outstanding has been available. One section that has certainly been on the move, however, is the "1948 Marathon." Two stations, G2EC and G3AAE, have both managed to collect their 40 Zones this year—very fine work indeed. There is no doubt that they have both wielded their calls with outstanding success during 1948.

The Post-War listing has not made any remarkable progress, which goes to show that the work of this DX season consists of picking out the remaining countries still on the air rather than the accumulation of startling new ones. Lots of the DX types have, however, added a brand-new country with the arrival of UM8KAA on the 14 mc band. This one and only representative of UM8 closes the book of Russian districts for many of the DX-chasers. Strange to hear a station with a creepy T4 note so that the "D" in "DX" no longer stands for "distance." Our UM<sup>g</sup> friend roughly 15 degrees on our HRO dial during a QSO—and not slowly, at that. (One thing—he would find it difficult to VFO on to anyone !) As one or two who have worked him suggest, an auto-tuner would help.

#### Some Funny Ones

The mysterious AC4AK has been around again, and G3ATU (Sunderland) has now added AC4HF to the collection. He, too, says QSL via AR8AB, who seems to be a busy chap ! Then there has been quite a stir over XP1CQ, who is said to be in Nepal, although the prefix XP, in the new official allocations, belongs to Denmark ! As for XX4X, YD5BS and CR1TPN—the less said the better. We are not even too sure of AR1WW. IS1AEW and IS1AHK, however, we take to be Italians, indicating that they are in Sardinia ; whether it is official we don't know. Incidentally we find "DX" like these latter two and F8NE (Corsica) the most difficult of all to work, because they

#### By L. H. THOMAS, M.B.E. (G6QB)

are always calling CQ DX and if one happens to have a conscience.... G6BB (Streatham) found a very neat way of solving this problem, though; LX1TS called CQ DX, so 'BB called CQ LX and the LX immediately called him !

#### Hot-Under-Collar Section

You will doubtless remember that last month's collar-work concerned this very problem, particularly the rude reply from an Italian station to a G who called him. G2ATU (Prestwich) writes on the same subject. He says its high time we had plain speaking on the subject of some of these foreign amateurs who try to tell us how to run a station, when they operate from countries from which 90 per cent. of the foul noises emanate. 'ATU remarks, in particular, on continental 'phones, dirty notes, and stations calling CQ fifty times without signing. He suggests that even if some of our own species do run to T7 notes and poor operating now and then, we ought to blow our own trumpet for once and draw comparisons between the average G station and the average station from ... well, you know where. Three or four European countries still appear to be well back in the dark ages with their equipment and methods.

#### WORLD-WIDE DX CONTEST

During the periods October 29-31 (CW) and November 5-7 (Phone), CQ will be running a DX Contest open to the whole world. Full details will appear in our October issue, and in due course entry forms and log sheets for the Contest will be available from us.

G2ATU, by the way, finds that he is constantly being confused with G3ATU, to whom we have already alluded. They run a private QSL Bureau for sorting their cards out ! This, of course, isn't their fault—it just means that some people are



G2LP and G3BNZ were recently in Holland, and on June 7 were asked to a VERON meeting. This assumed something of the character of an international gathering, for seated left to right in this picture are SM5TO, OZ2FX, G2LP, G3BNZ, OZ8T (chairman of the Danish amateur organisation), and ex-E52CX. All the others in the photograph are Eindhoven PA's. Second from right in the front row is PAØVH, president of the Eindhoven group, which numbers no less than 45, twelve of whom are concentrated in an area of 1/3 of a square mile. PAØQJ, on PAØVH's right, sent us the picture and the story.

not too careful when it comes to remembering calls and making out cards.

While we're still perspiring, here is a line from G5YH (Chiswick) who is an Old-Timer and one-time member of the famous—or notorious—" South London Gang." 'YH has been doing a little listening for the first time in nine years, and is not, on the whole, impressed. He says there are far too many wobbly VFO's; and that though some of the chaps doubtless think they are sending Morse, much of the stuff doesn't sound like it to his poor old ears. Also, he remarks on the very poor listening technique, with everyone grinding out CQ's and failing to hear the DX in amongst them. With all of which we are reluctantly forced to agree-and that goes for Arabackle, too. (He claims to have discovered new gen for working DX-he listens until he hears someone in a country he hasn't worked, calls him, and finds then that he either (a) works him or (b) doesn't. In either case he goes off the air immediately afterwards ! As a result of this, Arabackle's score has risen by some four points during the month, representing about two hours' work on the air.)

#### **High-Power** Note

From Edinburgh's Radio Amateur News, the lively publication of the Lothians Radio Society, we quote the following: A "W" station using a kilowatt told GM6LS that he had had to give up using co-ax, as it welded itself together at half-wave intervals! Apart from being a handy idea for manufacturing ready-made stubs without calculation, this has no future.

#### News from Overseas

EK1DP (ex-G3ADP) tells us all about conditions in Tangier, where one doesn't have to *apply* for a licence; one just builds a rig (anything up to 1 kW) and allots oneself a callsign ! He lists ten active stations out there, and hopes to be using some NBFM shortly on 14, 28 and 50 mc. 'DP tells us that the prime example of BCI is provided by EK1DI, whose 'phone fully modulates the sound-track at the local cinema whenever he comes on !

G3CEI (s.s. Chrysanthemum) writes from Matanzas, Cuba, where he has been feted by the local amateurs in spectacular fashion. He has had no luck raising G's, but has been working 7 mc 'phone from CO5AE. 'CEI tells us that the CM prefix is allotted to newly licensed amateurs for CW only; the CO prefix denotes the full licence. CO5AZ is an OT who was WAC in 1927; he has a fine collection of QSL's, as has CO5CX, another OT. CO5AZ's old rig is still going strong with a pair of 210's in the final—which takes us back a bit.

AP5B (Lahore) finds that it isn't all fun being a DX station, and he is already quite anxious to become G3HS again. He vainly tried to work an HB1 with shoals of W6's butting in and saying "Pse QSO OM —need u for DXCC" and so on. And when he called "CQ NFD" all the Russians parked on his frequency and called him for five minutes. AP5B (full QTH in list) is now the official QSL Bureau for Pakistan—please note.

Peter Sawyer of ZS5YF (ex-G3BYF) is probably back in England by now, and intends to resume operations as soon as his licence is reissued. While in ZS he worked 39Z and 107C; he thinks he has QSL'd 100 per cent., but if anyone is short of a card will they please write to him at London House, Guilford Street, W.C.1.

MD5AK is also on the move, and hopes to be settled in VQ4 shortly. He enjoyed the stay in MD5 to the tune of 38Z and 156C, never exceeding 50 watts. If he doesn't find mains where he is going, he is all prepared with a vibrator power supply and 6 or 7 watts.

Dan Lockyer of ZC1CL is still knocking them around, but he says that a recent QSO with VP6CDI was badly hashed up by many stations (including G's) calling continuously through the contact. The boys concerned are on the black list. It took 'CL and 'CDI three overs just to pass the RST each way. One for the "Queer Box"-ZC1CL heard a T3 effort signing FD1KP.

A very interesting letter from David Mitchell (ex-GW6AA) encloses lists of Calls Heard during his sea passage on the Great Circle Route from Cape Town to Australia. As he says, reports from these parts of the world are rarely, if ever, received by amateurs. If anyone appearing in the list wants a special card, write to David at the QTH given in these columns last month.

Ron Crowther (H.M.S. *Phoebe*) logged some of the NFD 5-watt portables while at Malta. From Trieste he heard VR6AB, and he is now transferring his attentions to 3-5 and 7 mc.

Geoff Scholey (ex-G3CDR), who has been gadding around the Far East, is another who is probably home by now. His call is being held for him, so we shall probably be seeing him on the air before long.

G3AWR (m.v. *Tornus*), writes from Singapore and encloses Calls Heard from various parts of the world; we are publishing those for June, but most of the others date rather a long way back.

Peter Lovelock (ex-G2AIS) is now one of the regular operators at K2UN. He recently had a long contact with VP6CDI, who was his nearest neighbour at home in the G2CDI days. All-night sessions at K2UN are luxury affairs, with the cafeteria open. Look out for Peter when you hear K2UN—he is always on the watch for G's.

LA2LB (Oslo) writes to put us straight on the matter of the "LF" prefix. It is allotted to firms making radio equipment and is for use when making tests, but not for regular operation on the amateur bands.

VK5BS (Edwardstown, S.A.) has been hearing quite a lot of G's on 7 mc, even as recently as May and June. He tells us that the *Magazine* goes the rounds of 17 amateurs at his place of work ! 'BS encloses some very useful New QTH's from VK5RX—most of them with a Pacific flavour.

A nice word from ON4MS (Malines) who with 75 watts of CW and 'phone on 14 and 28 mc, cathode modulated, has knocked up the excellent score of 130C worked, 115C confirmed, Arkansas and New Mexico only wanted for WAS 'phone (both these States have been worked on CW); and for Zones, 39 have been worked and 38 confirmed; ON4MS is

#### 1948 MARATHON

(Starting Figure: 25 Z)

Station	Z.	C.	Station	Z.	C.
'Phone	and C	W	'Phone a	ind C	W
G2EC	40	137	G5MR	30	41
G3AAE	40	108			
			G2WW	29	92
G8KP	39	131	G2BJY	29	88
G4CP	39	120	G2AO	29	73
G2AVP	39	100	GM3CSM	29	68
			G2HPF	29	48
G3DO	38	114			
G6QB	38	108	G2BXP	27	62
G5GK	38	84	CARNER	20	~
		100	G3BNE	26	62
G2AJ	37	100	G6XX	26	52
GJATU	37	94	70101	25	1
G3BI	37	89 82	ZC1CL GM3AVO	25 25	66 55
G8IP	31	82			
G2VD	36	103	'Phone only		1
GZYD	30	103	G3DO	34	93
G3AKU	34	109	0300	54	33
GSFA	34	96	G3DAH	31	77
G8KU	34	85	USDAII	51	1 ''
GOLO	54	05	G3ZI	30	62
G3DAH	33	91	GDLI	1 30	
GJDAII	55		G2BXP	27	61
G8PL	32	88		1	1
G3TK	32	81	G2VJ	26	56
0011		01			
G4AR	31	88	G6CB	25	54

also holder of the DXCC. Altogether, he is well up on the ladder of DX achievement.

From Bermuda, ex-VP9E will be home shortly but his site will be taken over by VP9CC, who will be particularly anxious to raise the GM's in the Selkirk and Aberdeen areas. GM5TT (Selkirk) amplifies this information somewhat by reporting that all VP9's have been reissued with a two-letter suffix, stations known to be active being VP9CC, VP9DD, VP9PP and VP9VV.

#### Piracy Corner

G3BYY (London, E.9) asks us to state that anyone in QSO with G3BYY on any band but 5 metres is working a pirate. He has been receiving numerous reports alleging 3.5 mc and 7 mc operation. G6QB (Bexhill) had the unusual task of of convincing a station that he was real ! Having denied a previous QSO with the said station on the top band, per QSL card, he did get up there and work him, so was naturally suspected. Query : How does one prove, over the air, that one is not a pirate?

#### The Month's DX

G6BB (Streatham) has received C6YZ's card, boldly stamped "Zone 23." 'BB now

#### ZONES WORKED LISTING

POST-WAR (Starting Figure: 30 Z)

Station	Z.	С.	Station	Z.	c.
'Phone	and (	CW	'Phone a	and (	ĊW
G8KP	40	179	G5FA	35	104
G6QB	40	165	G6BB	35	97
G2WW	40	162	G3BTU	35	79
G2AJ	40	162			
G3DO	40	159	G5WC	33	108
ON4JW	40	154	G3DAH	33	; 93
G4CP	40	152	GM3AVO	33	85
G2AVP	40	138			
G5GK	40	128	G8PL	32	98
G3AAE	40	128	G5HH	32	88
G8IP	40	114			
			G3ACC	31	95
SV1RX	39	153	G2BJY	31	95
G2VD	39	146	G2HPF	31	90
ON4MS	39	130			1
G4AR	39	128	GM3CSM	30	77
G3TK	39	126			
G3BI	39	117.	'Phone only		
G5MR	39	108			
ZS5YF	39	107			
G6PJ	39	77	G3ZI	37	128
G3ATU	38	121	G3DO	37	122
G2AO	38	113			
G8KU	38	109	G8QX	34	113
G6XX	36	99	G2BXP	32	. 80
G3BDQ	36	98			
G2BXP	36	94	G3DAH	31	31



When G3CEI was visiting Cuba, he met CO5AE (standing, behind) and CO5LU, seated.

has all his cards for a WAS claim, and has worked TI2EXO, CM2BT, YV5ABX and VP5RS, which seems to suggest that his NW-SE dipole is performing as it should.

G2AO (Malvern) remarks that "given an atlas, anyone could say whether C6YZ was in Zone 23 or not." (On a map, he is; in CQ's list he isn't. The debate continues. . . .) 'AO remarks that if all the people receiving cards from UF6AA will study them closely, they will find them to be reception reports. Several others also make this point; but we know of some stations who have had these cards and have not been active on the DX bands at all. Reverting to G2AO, he has found 7 mc very good in the mornings for North. Central and South America, with 28 mc open for ZS and VK over the odd halfhour stretches. He went on 58 mc for a while, but the spivs drove him back to the DX bands !

G4AR (London, W.10) wants to know whether anyone is now active in Zone 26 (Burma, Siam and French Indo-China). Well, the XZ's certainly seem to have

#### DX QTH's Taylor, Police Radio Station (Tech.), Cantonments, Lahore, AP5A J. Pakistan. D. T. Boffin, c/o Office of High Commission for U.K., 4 Race-course Road, Lahore, Pakistan. AP5B Box 52, Peiping, China. C7TN Box 4A, Panjim, Goa, Portuguese CR8AC India. EK1AA EK1AR EK1DI RCA Communications, Box 57, EK1FP EK1MD Tangier. EK1MT EK1SS EK1TF L. A. Fernandez, 1131 M.H. del KA1FH Pilar, Manila, P.I. Lt. E. A. Kygsman, R.N.N.R., c/o NNGPM, Morotai, Moluccas, PK6AX Netherlands East Indies. Radio Section, Biak Island, Dutch PK7VK New Guinea. C. A. Rowles, Port Moresby, Papua. VK4OS W. J. A. Anderson (ex-GM3TD), Box 20, Mangrove Bay, Bermuda. VP9CC B. S. Atkinson, Kenrose, Cavendish VP9Q Heights, Pembroke, Bermuda. via VS2BS, c/o GPO, Penang, VS1CN Singapore. Wellspring, RAF Detachment, VS4WL R. Labuan, British N. Borneo. Box 5, Kabul, Afghanistan. YA3B Box 4150, Tel-Aviv, State of Israel. ZC6AL E. M. Dishington, 3 Third Street, ZE2JG Umtali, Southern Rhodesia. Box 14, Francistown, Bechuanaland, ZS9D South Africa.

departed, but we heard someone calling FI8XX t'other day so maybe there's hope.

G3AKU (St. Ives) reports for the first time, with UM8KAA and UF6AB. He wants a UP2 now, and suggests that those who worked that "UW5" may eventually get a card from a UA6 with a rocky fist. Others from 'AKU include C7OK, VS9GT, AR1WW, EP1B, CR7MB, CP1AP and still more nice ones.

G8OJ (Manchester) has been adding to the score, with VP4TAU, KL7QS, MD4TH, CR6AI, FE8AB, HL1AU and XSTP, a ship off the Philippines. G8PL (London, N.W.3) has also collected UM8KAA, *plus* ZA2AA and XON4AA. (These "AA" calls are popular.) XON4AA we know to be perfectly genuine; it is ON4AA sailing his own yacht Santa Maria. Your commentator has been aboard, and the display of radio gear is truly amazing; it includes an enormous German receiver with more gadgets than we have ever seen on one chassis. XX4X says he is in Austria, and frankly admits that he uses the call "because it attracts DX."

One of last month's doubtfuls (TA<sup>3</sup>FAS) turns out to be genuine. He belongs to the U.S. Embassy at Ankara. G3AJP (Fritton) and G3BNE (London, N.W.3) have both worked him. In addition, 'AJP worked YI2GX, who said he couldn't QSL—but it was the good old "Baghdad Morse" all right. 'BNE adds XX4X, XP1AP (?) and ZC6AL in the State of Israel.

G8KP (Wakefield) keeps knocking his totals higher, but says he is still sorry that the gang, as a whole, don't prefer Confirmed Totals only. He thinks many of them are kidding themselves as to the real figure. 'KP has 130 confirmed.

G3ACC (London, S.E.22) is on the last lap for her century, in spite of using only one crystal in the CW part of 14 mc. She says she just gets on with some knitting with the receiver set on her crystal frequency, and some DX always turns up sooner or later. If only everyone would be so patient. . . New ones for her include VS6AE, VS6BD, ZD1LQ, CR7AD, FE8AB and PZ1FM—which shows that the system works.

G3AAE (Bournemouth), one of the topscorers in the Marathon, has added TI2KP, TI8EP, F8NE, OQ5LL, VP3TY, VP6SJ and HC1JW. He has also worked our friend AC4AK but isn't counting him. G8QX (Malvern) has topped up his score a bit with CT3MN, MD4JG, EK1MD and MD7QRP. (This last reminds us that we have heard MD7QRQ, QRL and QRPcould anyone possibly allot worse callsigns?) Others from 'QX are C4RK, ST2CH and VQ5PBD on 28 mc and a bunch of VK's on 14 mc.

A long letter from GW3ZV (Rhigos) which he calls his "annual epistle," pleads for the listing of confirmed contacts only. He also is very keen on a separate listing and perhaps a special award for the 21 mc band, when this arrives. We shall certainly organise a 21 mc Marathon, with all G stations starting from scratch. 'ZV says it's nice to have a GW call—RV2/FO8 *called him* and asked for a QSL towards DXCC! If they would only give the Isle of Wight a special prefix, we would consider moving there !

G2BJY (West Bromwich) was very unlucky and had a fire in his shack—not caused by radio troubles. It destroyed many of his QSL cards, and he asks whether stations that have worked him would be so good as to send duplicate cards along if they read this. He is another

who has worked ZC6AL (State of Israel), and wonders whether he may have been the first-it was on June 30.

GM3CSM (Glasgow) says conditions up there have been very poor, but he produced a few new ones from the hat. These included LX1AS (on 28 mc short-skip !), UA1KEC (Franz Josef Land), C7AA, KV4AA, some KP4's and a TI. He also raised UAØKSB, and would very much like to know whether he is in Zone 18 or 19. Our bet, based on a certain system, is that he is in 18. Here is the "system," if you can call it that :- Of all the Zone 18 and 19 stations identified, those in 18 have a first letter of A, B, O, P, S, T, U or V-disregarding the "K," which signifies Those in Zone 19 have a first a Club. letter of F, G, L or Q. It may not workdon't blame us if it doesn't-but those calls seem to have some mysterious significance behind them. At all events UAØSF, ØSG and ØSI are all in Zone 18, so it rather looks as though ØKSB should be.

#### WAZ on 25 watts?

G3AAQ (Kidderminster) remarks that all the top-scoring stations look and sound like 150-watters to him, and enquires whether anyone has yet collected 40 Zones on 25 watts. 'AAQ uses a long wire and likes it very much; he has recently raised UA1KEC and F8NE (Corsica) and asks if they count as

separate countries. They certainly doand the list in the DX Operating Manual makes them clear.

G5FA (London, N.11) has gone back on 7 mc for a while-he just can't leave it alone. But on 14 mc he has raised EP3H for a new country, as well as VQ2HC, AP4A, VP9E, VS9GT, VS2CH, VS6AC, VS7KR and others. VS2CH told him he was sitting with a gun fully loaded, but whether it was for marauding Chinese or 14 mc spivs remains a mystery.

G3CSE (Hull) gets along with 15 watts and two crystals, which he wields to some effect, having worked all districts USA, KH6IJ, OX3UG, VO2AT, FT4AN and all the rest such as VK, ZS, LU and so on -which is a very good show. 'CSE says there is still too much inter-G working on the DX bands while the DX is coming through.

G5WC (London, S.E.19) has picked up such DX as has been going, but has found things dull during the month. He votes on the side of "Confirmed Only" for listing the honours, and says "Making a large score if you've no proof is like saying your car does 75 m.p.h. when you have no petrol to prove it." (But probably your car does do 75-so what ?) Personally we like to trust people; but if everyone is dying to show Confirmed Totals only, then we are quite prepared to change our opinion. The feeling at the moment is that

#### OVERSEAS CALLS HEARD G

D. M. Ferguson (G3DBJ), RAF Salalah, British Forces in Aden.

'Phone: EI3J, G2DPZ, 2FYO, 3AUH, 3BUU, 3BWA/A, 3RT, 60L, 6RH, 6UX.

CW: G2IO, 2LK, 31B, 3LI, 5IW, 5VN, 8TD, GI5UR.

G3AWR, on board M.V. 'Tornus,' Anglo Saxon (Eastern) c/o Petroleum Co., Ltd., Box 148, Singapore.

Position : Off Sumatra.

G2FK (35), 5LI (46), 6DX (348). (June 6, 0600-0630.)

Position : 12° South 107° East, G6YQ (35). (June 9, 0600-0630 GMT.)

Position : 19° South 109° East.

G2HKU (45,) 3BTA (56), 3SR (46), 52F(57), 5M5 (57), 5TL (57), 5BZ (57), 5M5 (57), 5TL (57), 8KP (56), 8LG (57), 8RQ (57), G16TK (577), 5UR (458), GM3AQX (56), GW2AVV (468). (June 11, 0600-0630 GMT).

#### 14 mc

Position : 21° South 110° East. G3AES (35), 3LP (45), 3VP (36), 5LI (58), 8KP (57). (June 12, 0600-0630 GMT.)

David Mitchell (GW6AA) on board S.S. Athenic on voyage to New Zealand via Great Circle Route from Cape of Good Hope to Australia.

Between Cape of Good Hope (ZS1), and a position 1,300 miles S.E. of Madagascar (FB8).

**CW:** EI9N, G2AIG, 2AHP, 2BKF, 2BQC, 2CLL, 2CUI, 2EC, 2FGX, 2FO, 2HBM, 2SO, 2UX, 2FGX, 3AAF, 3AAG, 3AAN, 3AAG, 3AGF. 3AJP, 3A0G, 3A00. 3AGF, 3AJP, 3AOG, 3AOQ, 3ATU, 3BNE, 3BNU, 3BUN, 3BUX, 3CFW, 3CJM, 3DMG, 3PR, 5DR, 5GK, 5HU, 5OB, 5VN, 6CL, 6DX, 6FW, 6IC, 6KS, 6KU, 6LD, 6LH, 6OB, 6UT, 6ZO, 8BR, 8FF, 8GB, 8KP, 8LT, 8OA, 80J, 8VH, G13AXI, 5UR, 6YW, GM2EXN, 3AHQ, 3AWW, 3BST, GW3ALV. (Ime 154) (June 15-19.)

Between a position 1,000 miles South of Mauritius (VQ8) and New Amsterdam Island (77° East 37° South).

CHF: E14B, 6Q, G2AAS, 2ASY, 2AVP, 2CLL, 2DHR, 2DZ, 2FGX, 2FO, 2FRL, 2HHT, 2MD, 2OS, 3AAE, 3AAG, 3AMM, 3ANE, 3AWD, 3AZ, 3BDS, 3BKF, 3BNU, 3BUF, 3CFW, 3CGY, 3CJM, 3FS, 3PR, 3PU, 3WL, 4JB, 5CG, 5CR, 6DX, 6IC, 6KS, 6LD, 6LH, 6TC, 6TI, 6WP, 8II, 80J, 8PP, 8PX, 8RQ, 8UK, GC3DVC, GD2DF, CI3AYL SHU, SUR, CM3AWW, GI3AXI, 5HU, 5UR, GM3AWW, 3AJY, 3BST, 3RL, 4ON, GW3AAA 5TW. (June 20-23.)

#### 28 mc

Position : 1,000 miles South of Mauritius (VQ8).

#### CW and 'Phone:

2EC, 3A., 3DDN, °SY, G2AKQ, 2DOW, 2EC, 3AH, 3BMF, 3BKD, 3BZM, 3DDN, 3ZF, 4NC, 5RQ, 5TL, 6HL, 8SY, GW5SL. (June 20.) it would make everyone spend so much time writing out third and fourth cards, begging-letters and air mail hasteners that they wouldn't have time to work any more DX. But that's a thought—it might leave a little more room round the band ! G5WC asks where "HL" is—he probably knows by now that it is the prefix for Korea.

G6VC (Northfleet) says it is rather puzzling to read that PI1L was the call of the Dutch Weather Ship, because he has a 7 mc QSL from PI1L, giving the QTH as Communication Dept., Netherlands Aeronautical Service.

#### Stop Press

G2AVP (Stradishall) writes to say he is off to MD2, MD5 and ZB1 again, but not for long. He has collected his 39th Zone for 1948, and has made his WAS on CW. G8IP (Hampton) has claimed his 40th Zone (Post-War) with OA4Q, and so enters the ranks of top-scorers—nice work!

While we are actually writing this, a beautiful new one is coming in on about

14080—W4DGW/KJ6. We sat on him for nearly two hours, during which time he apparently collected his WAS ! Some lucky one over here will penetrate that thickly stacked mass of W's calling him, no doubt, but it won't be us—we have work to do.

Small prize to anyone who can tune through the 14 mc band without hearing UB5KBA—now there's a really *active* club for you !

G3DBJ (Aden) sends along a short list of G Calls Heard—reproduced with the others at the end of this section. He doesn't state the frequency but we assume it to be 14 mc, because he says 28 mc conditions have been very poor.

And that brings us to the close, so we will look forward to hearing from you again next month. Deadline is rather early, and we must have everything by first post on August 12, please. Separate out those WAZ and Marathon claims from the main body of talk, and you will be doing us a good turn. Until next time, 73 and Good Hunting.

#### THE "FB" CHASSIS UNITS

Very well-designed and constructed chassis units in a variety of sizes are available from stock—or to special order in a few days—from FB Products, 41 Carlisle Street, Bradford, Yorks. These chassis are with a stiffening bar, and the standard depth is  $2\frac{1}{2}$  in. The firm also undertakes the construction and punching out of chassis to customer's own specification.

#### XTAL XCHANGE

Here are this month's offeringsplease negotiate direct.

- G3CCB, 62 Cheddar Avenue, Blackpool, Lancs Has 3534 kc crystal, QCC P5 type, mounted Wants frequency between 1800 and 1900 kc.
- G3DMP, 38 Glover Street, Leeds, 7.

Has certified QCC Type P5 crystal 7132 kc, mounted. Wants frequency between 7010 and 7050 kc.

G3DVW, 17 Lingfield Road, Broadgreen, Liverpool, 14.

Has 7010 kc crystal in standard holder. Wants 100 kc.

G6CB, 7 Caxton Road, Wimbledon, London, S.W.17.

Has 7010 kc crystal in small holder. Wants frequency between 7325 and 7360 kc approximately.

#### DX OPERATING MANUAL

Have you had your copy of our new 40 pp. handbook on the art and practice of DX working? Seven chapters, each complete in itself on one phase of the subject, with comprehensive lists by Countries, Prefixes and Zones and Prefixes, Countries and Zones. Well written and beautifully produced, the DX Operating Manual is obtainable, price 2s. 8d. post free, of the Circulation Manager, Short Wave Magazine, Ltd., 49 Victoria Street, London, S.W.1.

#### PURCHASE TAX ON GIFT IMPORTS

If someone in America should send you a nice present of, say, transmitting valves, Customs and Excise will charge you purchase tax, import duty and a collection fee. The P.T. part of this total can be reclaimed—but not by arguing with the postman. Pay him, and then claim your refund from Customs and Excise at the port of entry. In a particular case, 16s. was charged on a free-gift HK257B, and of this sum 10s. 6d. was returned on application through the proper channels.

# Mrs. Ham's Charter

#### By the Wife of an Active One

(1) The Household Broadcast Receiver is MINE—thou shalt not interfere with it in any way, neither shalt thou cause it to emit clicks, thumps, whistles nor the sound of thy voice. Neither shalt thou lay thy thieving fingers on the valves without my express permission. And if I do lend a valve, and later ask for its return, thou shalt replace it with good grace and a word of thanks, not hand it to me with a scowl.

(2) Thou shalt not drop solder on the carpet.

(3) Thou shalt not wake me at 3 a.m. to discourse on the night's activity in thy quest of DX.

(4) If it be thy desire to erect an aerial mast, thou shalt not put it in the middle of the lawn, but shall endeavour to fit it into my plans for the garden. Neither shalt thou steal my clothes-line for a halyard, nor erect a counterpoise where I or the children can get hurt by it.

(5) Thou shalt not have more than one radio periodical on the newsagent's bill each month, but shall take them on subscription (as an annual birthday present perchance).

(6) Thou shalt not pull up the floorboards without prior arrangement. Especially shalt thou not do this just after I have finished cleaning a room, nor when I am expecting a visitor.

(7) Not more than once in any month shalt thou come home hours late for a meal, bringing a friend without warning, else thou canst get thy food thyself—and wash up afterwards.

(8) If a ham comes to tea, and I and the children are at the table, thou shalt encourage polite conversation, and not huddle at one end discussing that which I wot not of until such time as I and the children have left you to it.

(9) If thou leavest valuable gear where the children can get it, the results be on thine own head, and thou shalt not try to dock the house-keeping or the children's pocket money to replace breakages.

(10) Should it so happen that a spiv steals the contact that thou didst desire, thou shalt not swear or curse at me, not abuse me, nor beat me, but thou shalt take the dog for a walk and return in better humour.

And in return for all this will I put up with thee and be a good and faithful spouse and lavish on thee my care and attention. And thou shalt be free to attend club nights and field days without hindrance, and thou canst stay up half the night chasing DX so long as thou dost not wake the family. And that part of our home which thou callest *shack* shall be sacred to thee and I will do my best to keep the children out and shall refrain from cleaning up in thy absence.

Thus shall we live happily ever after.



".... I have decided to give you some white mice, Henry....."

#### NEON INDICATOR LAMPS

A very useful range of miniature neon indicator lamps, for direct operation off the mains, is now available, suitable for all kinds of instrument panels and switchboards. These lamps are supplied in an insulated mounting for  $\frac{1}{2}$ -in. hole fitting,

C\*

with coloured covers to give natural neon-red, dark amber, dark green or dark red shade. The price, complete with shade required, of the 26C model for 200-250 volt mains is 3s. 9d. Acru Electric Tool Manufacturing Co., Ltd., 123 Hyde Road, Ardwick, Manchester, 12.

405

# Converter Unit for 144 mc

### The "Broadbander" Two-Metre Receiver

### By W. J. CRAWLEY (G2IQ)

As was the case with 58 mc, amateurs for 144 mc to be a thornier problem than that of the transmitter.

There appear to be three approaches to the question of what to use, and it is proposed to discuss briefly the *pros* and *cons* of each. They are :

- (1) A complete new receiver from tip to tail.
- (2) A converter to work into an existing receiver.
- (3) A converted ex-Government surplus receiver.

The third solution is the one to be recommended the least-in fact, one cannot recommend it at all, for the following reasons. Most of the surplus receivers that could be adapted for use on 144 mc cover a comparatively wide frequency range, usually around 30-40 mc, and the 2 mc of our proposed new band would occupy but a fraction of the available dial space. This could, of course, be altered but not in the majority of cases without major modification. Many of these receivers also have a wide IF pass-band and use a very high IF, and whilst knife-edge selectivity is not expected to be necessary on 144, better selectivity than that offered in the average surplus receiver will be required.

Although the writer has not had the experience of testing many surplus receivers, an examination of the circuit diagrams, valve line-up and so on 1 ads to the conclusion that the majority of these sets were designed for reliability, robustness and length of service rather than for sensitivity. The amateur must have something better than average performance; he wants to squeeze the last ounce of sensitivity from the designs he uses to enable him to winkle out of the mush the weak signal that cannot be heard on the ordinary receiver. Just that little extra may make the difference between hearing G5BY in the Orkneys and not hearing him ! It is for this reason that starting from scratch is to be recommended on this 144 mc receiver problem. Here is a practical answer to the immediate receiver problem on 144 mc, without undue complication and with no more expense than is called for in providing a converter for any other band. The article describes how either the signal frequency circuit of the converter itself or the main receiver, considered as an IF amplifier, with which it is used can be tuned to cover the 144 mc band.—Ed.

Solution No. 1 is the right one for the amateur who has plenty of spare time and gear. The writer has neither of these, but nevertheless he decided to make a clean break-away for 144 mc with separate transmitter and receiver. Those super stations with complete equipment for each band are always envied, and it was decided to increase the pleasure of 144 mc operation by making the gear quite independent of the rest of the station. It is hoped to describe the receiver in these pages in due course, but in the meantime let us look at solution No. 2.

#### Converters for 144 mc

There are two types of converter that can be used on the new band, although their principle of operation is the same. For want of better terms they can be called broad-band and narrow-band converters. Both make use of the doublesuperhet principle; in the former the tuning is done in the second oscillator and in the latter it is done in the first oscillator. In the broad-band converter, broadly tuned circuits are used in the RF and mixer stages so that the second IF may be varied over a fairly wide range without loss of sensitivity. The better known narrow-band job, whilst offering improved sensitivity per valve, has the disadvantage that the RF and mixer stages must be kept in step with the oscillator as its frequency is varied. On the lower frequencies this was fairly easily achieved, but the problem of spreading 144-146 mc over the major portion of the dial whilst keeping the RF. and mixer circuits in line, plus the question of stability, leads the writer to favour the broad-band converter for 144 mc-at any rate as a start.

The advantages are the inherent simplicity of the system, for the converter need not be touched once it has been correctly adjusted. The tuning may be done either on the main receiver or on the converter itself. If done on a main receiver which already has a slow-motion tuning device, calibration and tuning on 144 mc become no more difficult than on one of the LF bands. Or you may, if you prefer or if you have a fixed IF/AF amplifier, tune the converter itself using a small band-spread condenser and slow motion dial. The only disadvantage of system is that it is prone to spurious responses. Thorough screen-ing of the converter is necessary to minimise break-through of the first IF. Harmonics from the local oscillator of the main receiver may be reduced by proper screening, al-though they cannot be entirely avoided, but as usually these are not numerous they can be tolerated.

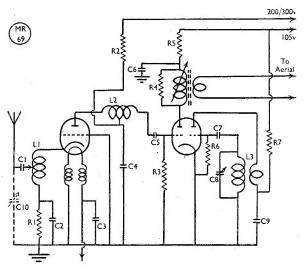
#### Line-Up of the "Broadbander."

The converter to be described has been made simple as possible as without sacrificing sensitivity. A low noise factor has been obtained by the use of triode valves

throughout. On another occasion ("Approach to 144 mc," Short Wave Magazine, April 1948) the writer explained his reasons for preferring triode valves at these frequencies and it is only necessary to repeat that their use results in improved signal-noise ratio. One difficulty, that of achieving the band-pass effect necessary in this type of circuit, was solved by a suggestion in an article in QST for March, 1948.

The RF stage presents no difficulty and the broad-band characteristic is obtained by using an earthed-grid triode. Broadening of the mixer circuits is achieved by employing high Q and over-coupling. This method is preferable to the con-ventional way of loading the inductance with a low value of resistance where appreciable loss is introduced by the shunting. Coupling closer than "critical, coupling" results in a double-peak response and increases the band-width, which is what we require. To improve the Q, the maximum amount of inductance has been used, the only capacitance being that of the valves and that distributed around the coils.

To reduce the size of the unit and to simplify it still further, a combined mixeroscillator valve is employed-the 6J6 double triode, a stable oscillator at these high frequencies.



Circuit of the "Broadbander," which incorporates a GGT stage ahead of the mixer.

#### Table of Values

The "Broadbander" 144 mc Converter

- C1, C7 = 25  $\mu\mu$ F silvered mica
- C2, C3, C4, C9 = 500  $\mu\mu$ F mica
  - $C5 = 50 \ \mu\mu F$  silvered mica
  - $C6 = 01 \ \mu F$  mica
  - $C10 = 30 \ \mu\mu F$  air-trimmer R1 = 150 ohms, 1-watt
  - R2, R5= 2,200 ohms, 1-watt
    - $R3 = 100,000 \text{ ohms}, \frac{1}{4}$ -watt
    - R4 = 10,000 ohms, 1-watt
    - R6 = 33,000 ohms, 1-watt

    - R7 = 1,000 ohms,  $\frac{1}{2}$ -watt L1 =  $2\frac{1}{2}$  turns, 18 SWG,  $\frac{3}{2}$ -in. diameter, centre-tapped

    - L2 = 10 turns, wound as L1 L3 = 2 turns, 24 SWG,  $\frac{3}{5}$ -in. diameter
    - $L4 = 1\frac{1}{4}$  turns, close to cold end L3 V1 = EC54 (CV66, RL37)

    - V2 = 6J6

#### Construction

The construction of this unit is simplicity itself and may be completed in a few hours. The chassis used by the writer measures  $5\frac{1}{2}$  in.  $\times 3\frac{1}{2}$  in.  $\times 2$  in., but a larger one may be adopted if desired, provided that the RF leads are kept as short as possible. All the parts are under the chassis with the exception of the IF coil. This is mounted at the anode side of the 6J6, consists of 44 turns of 36 enamelled wire close wound on a 3 in. slug-tuned former with 5-turn link coil, and tunes to approximately 8 mc. The leads are taken through holes in the chassis and the coil is completely enclosed in a screen, which in the writer's case

consists of the can of a dead and dismembered EF50.

The socket for the EC54 (CV66) is mounted at the other end of the chassis with its heater pins facing the input. The anode pins then face the 6J6 and a screen of 18-gauge aluminium is mounted across the valveholder (after the wiring to this stage is completed) to screen the plate circuit from the input.

The filament chokes consist of two twenty-inch lengths of 22 SWG enamelled and silk covered wire wound together on a paxolin rod about 2 in. long and  $\frac{3}{8}$  in. diameter. The size of this rod is not critical.


The cathode coil has one end supported by being soldered to the cathode pin of the EC54 and the other end to the cathode resistor. Short leads will make this quite rigid. The EC54 plate and the mixer grid coils are wound in one length, 8 turns,  $\frac{3}{8}$ -in. diameter of 18-gauge enamelled copper, the turns spaced the diameter of the wire. The coil is opened about  $\frac{1}{8}$ -in. at the fourth turn (centre), the enamel scraped off and a short length of wire soldered at the centre before The coil is then placed assembling. diagonally across the chassis so that its ends are near the plate of the EC54 and the grid of the mixer respectively. An upturned Denco 4-pin coil holder is useful here, but any strip of polystyrene with three tags one inch apart will do to support the coil. The oscillator coil is mounted at the side of the 6J6 socket together with its Philips 30  $\mu\mu$ F trimmer. For those who wish to tune this first oscillator a 5  $\mu\mu$ F band-spread condenser and a slow-motion drive will also be required.

#### Operation

The total consumption of the unit is approximately 6.3 volts at 1 amp LT and 20 mA HT. In the writer's case a separate power pack is used, but this is optional depending upon the capacity of the main receiver supply. Stabilised voltage of 105 volts is required for the 6J6 and a VR 105/30 is suitable.



General impression of G2IQ's 144-mc converter, using a GGT RF stage, and fully discussed in the text.



Underneath the 144-mc Rx unit-the screen on the right is the shield across the EC54 socket.

The link from the mixer plate coil should be taken *via* coaxial cable or screened flex to the aerial and earth terminals of the main receiver.

In the absence of any official signals in the band, advice regarding the aligning process is rather difficult. The most important thing is to get the oscillator running on 136 mc and some method of measuring the frequency of the oscillator is required, such as a calibrated absorption wavemeter. A calibrated grid-dip oscillator has been found useful in resonating the coils, but in fact the only critical adjustment is that of the oscillator trimmer. The inductance of the RF and mixer coils is varied by opening or closing the turns, but owing to the broad passband (about 6 mc) this is not too critical.

#### WEBB'S NEW CATALOGUE

A very well-produced catalogue, running to 26 large pages with colour cover, has recently been issued to cover all the standard lines carried by one of the oldest and best-known Amateur Radio supply houses in the business. The price is 6d., and the catalogue is available at Webb's Radio, 14 Soho Street, London, W.1. The oscillator tunes to 136 mc with the trimmer about two-thirds out. As the oscillator trimmer is varied two points of increased hiss will be found with a point of self-oscillation between them, the frequency at which the oscillator and mixer coincide. The point of hiss with the oscillator at its *higher* capacity is the desired frequency and the RF and mixer inductances should now be varied until this point of hiss coincides with an oscillator frequency of 136 mc.

The recommended 6J6 valves are scarce (at a reasonable price), and there is no reason why two 6C4's or similar midget types should not be used. In this case it is suggested that injection be obtained by single turns of wire around the cold ends of the mixer and oscillator coils with link coupling between them.

#### MULLARD VHF VALVE

When looking round for a good valve for the VHF's, remember the Mullard QV07-40, a double-tetrode RF power amplifier, which can be taken up to 200 mc at full ratings. These are: 750 plate volts, 20 watts dissipation per plate, and CW power output 87 watts. The Q407-40 can be run at reduced ratings up to 250 mc.

# THE VHF BANDS

 $B_V$  E. J. Williams, B.Sc. (G2XC)

THE most noticeable feature of this month's mail has been the quantity we have received from GC, GI, GM and GW, and we know that on this occasion our G readers will wish us to start these notes with some extracts from their very welcome letters.

#### Northern Ireland

To begin with, we must record what we believe is the first contact on five between G and GI. This was between G3BW and G15SJ/P on June 27. The distance is around 100 miles. G6BH (Blackburn) was somewhat unlucky as he heard GI5SJ/P on June 26 calling G5JU on schedule, and gave GI5SJ/P a call. The GI heard him at RST 569, but was unable to reply due to a technical difficulty. G5TH was also heard by GI5SJ calling G6VX at 2206 GMT. However, congratulations to both G3BW and G15SJ/P for blazing a new trail, and providing a new county. (Yes, GI counties do count; see Short Wave Magazine, April 1947, p.105). GI2HML (Belfast) also worked G3BW on July 5, and has been heard by G6BH. For his portable operation GI5SJ was at Killiachy, Co. Down, about 17 miles S.E. of Belfast, only 50 ft. above the level of Strangford Lough. The aerial was less than 16 ft. high, and the gear was untried except for a short QSO with The transmitter was G16VU (6 miles). run at 25 watts, and the PA an 807 on 59.02 mc. The aerial consisted of a 3-element close-spaced beam fed with 300-ohm cable. For receiver, G15SJ used a much-modified Type 27 unit into a BC348, while an alternative converter using 6AK5-6AK5-9002 was available, output being on 3.5 mc.

On the same date as what is certainly the first post-war G/GI contact, GI5SJ/P worked OK3DG at 1845 GMT. for what is thought to be the first GI/OK and GI6YW/P worked IIDA at 1915 for the first GI/I QSO. If anyone has prior claims we should be glad to have them.

GI5SJ recalls that he was second operator when GI6YWP (on Mourne Mountains) worked GW6OKP (on Snowdon) back in 1937. 'Phone was used to a TNT oscillator and the receiver was a "rush box". Yes, we do progress ! Northern Activity— More EDX Working— Fair GDX Conditions— New Stations Active

Another GI who has been in on the DX is GI6VU, who worked F9KB at 1835 on July 3. (First GI/F?) Encouraged by this G6VU worked overnight on his Tx and had a straight PA instead of a power doubler operating in time for the big spor-E opening on July 4. Due to a gale, his beam refused to point at Europe; so an indoor beam had to be employed, but even so he says, "If I had been told that signals could be so loud on 5 metres I would not have believed it."

G12HML has been using a Type 37 oscillator driving an 832 at 20 to 25 watts, and a Type 26 convertor, or a home-made job, into an AR88LF. Separate beams are used for Tx and Rx, the former being 3-element wide-spaced at 33 ft., and the

FIVE-METRE COUNTRIES WORKED LIST Starting Figure, 3					
Worked	Station				
15	G5BY (D, F, FA, G, GW, HB, I, LA, OE, OK, OZ, PA, SM, ZB1, ZB2)				
14	G6LK (D, F, FA, G, GW, HB, I, LA, OE, OK, ON, PA, SM, ZB1)				
13	G5YV (D, F, FA, G, GM, GW, HB, I, OE, OK, OZ, PA, SM)				
12	G5BD				
11	G2XC, G3KX/A, G5WP, G6XM				
10	G2ADZ, G3BW, G5GX, G5MA				
9	G2AJ, G2NH, G3IS, G5BM, G5CP				
8	GI2HML, G2MR, G3COJ, G3YH, G5MQ, G6CW, G6DH, G8GX, G8UZ				
7	G2ADR, G3APY, G5VB, G6LC, G8SM				
6	G2CIW, G3ABA, G4AP, G4RO, G6MN, G6TF, G8KL				
5	G2BDQ, G2KF, G3BXE, G4IG, G4LX, G5BJ, G5IG, G5PY, G16VU, G8LY, G8UR, G8WV				
4	G2AOK/A, G2DBF, G2RI, GM3AXO, GM3BDA, GM3NH, GM3OL, G3TP, G3WW, G4LU, G5MR, G6OH				
3	G3CWW, G3CYY, GM5VG, G8WC				

latter 3-element close-spaced at 18 ft. We believe GI2HML can claim the first GI/HB on July 3. It is most pleasing to note how the honours for first contacts have been distributed amongst the active GI's. They are all hoping to work more G and GM stations and are willing to arrange schedules. And for the information of county collectors, according to our map Belfast is in Antrim.

#### Scotland

Stations reported active North of the Border this month are as follows :

GM2DI	Glasgow	GM30L	Dumfries
GM2DRD	Forfar	GM4AN	Kirkcaldy
<b>GM3AXO</b>	Markinch	GM4HR	Dundee
<b>GM3BBW</b>	Edinburgh	GM4JO	
<b>GM3BDA</b>	Airdrie	GM5VG	Glasgow
<b>GM3BEB</b>	Cupar	GM6JH	Linlithgow
<b>GM3CFT</b>	Forfar	GM6KH	Hamilton
<b>GM3DAU</b>	Forfar (?)	GM6RI	Forfar
<b>GM3NH</b>	Dundee	<b>GM6XI</b>	Edinburgh
	GM8AH	Glasgow	

In addition, activity is promised from GM2H1K (Forfar), and GM2YA and GM2CAS (Aberdeen).


Many of the GM's have been enjoying the spor-E season, and once or twice seem to have had even better conditions than the G's, and many of them have been out portable.

GM2DRD is using a 4-element c.s. delta-matched beam, and gave it a first tryout at a portable QTH, 800 ft. a.s.l., with gratifying results, his signals being heard in Newcastle. The Tx has an 807 PA with up to 25 watts input. The Rx convertor is 6AC7 RF, 6K8 mixer/osc. into a BC348.

GM3AXO, urged on by a local SWL (to whom many thanks l), got going on July 4. An 832 PA was driven from a quadrupling 807, and fed a 3-element wide-spaced beam, via 72-ohm coax. Five minutes after erecting the beam the first contact was made, and by the end of the day 11 stations had been worked in 4 countries !

GM3NH started 5-metre operations on June 20, with a 3-element indoor beam fed from a modified Type 37 VFO. The Rx side consists of a 27 unit, with iron-cored coils, and a stabiliser which he *guarantees* makes T7 sound like T9x ! He has had some success and appears in the "Countries" table.

We are grateful to SWL Miller for news of activity in and around Glasgow. Most of the regulars in that area have 4-element close-spaced beams, and have been there to enjoy the EDX. In addition, some good



G4IG, London, S.E.26, has a composite beam array, the lower section of which was used for 50 mc operation. The 58 mc beam has directors spaced  $\cdot05\lambda$  and reflector  $\cdot2\lambda$  spaced. The driven section consists of four folded dipoles, fed through 100-ohm line, and the array gives a measured front-to-back ratio of 20 dB and front-to-slde of 35 dB. The design of the 6-metre beam is identical.

local and semi-local contacts have been made. GM5VG has worked GM3OL through a 2,000-ft. hill (or should it be mountain?) on 'phone at good strength. GM3BDA has heard some GDX, including G5BM and G5TH, and has worked G2BDQ. GM6WL is at present inactive as he has been posted temporarily to Bletchley, Bucks, where he hopes to get going on five before long. He has already logged over 150 stations at his new QTH.

#### Wales

GW3AHN (Cardiff) is listening on the band, so may we hope for a Tx there before long! In addition, GW5SA is active in Glamorgan and has been worked by a number of G's recently.

#### **Channel Islands**

GC2AWT and GC5OU continue active, but so far do not appear to have made that first G/GC contact. The former is awaiting some duralumin for a 4-element beam, which he intends to place on top of a 50-ft, yacht spar, and 500-ft. a.s.l. G5MR has been over there to spur them on.

#### Sporadic-E

Before dealing with the activities of individual G stations, a few comments on conditions may be of interest. The opening on June 27 was noteworthy in that there was widespread evidence of a form of "scatterback", a number of GDX stations well off the line-of-shoot of the beam being received with notes of T7 character. Several operators comment on this. G3COJ, G5BY and G8DL have noticed it on several occasions and we have experienced the same thing at G2XC.

The late-night opening of June 23, to SM, occurring after many G's had switched off for the night, was one of the surprises of the month. On June 27, YR5VV logged G5BY and G6XM, the former at RST 569 and the distance about 1,500 miles.

An interesting report comes from SWL Forbes in Wick, Caithness, who logged

G8DL on June 28, and G3AVF and G8FA on July 4, under spor-E conditions, indicating very short skip-all three stations are on the South Coast.

At the time of writing, there has been a lull in spor-E manifestations for over a week, but we anticipate there will be a further burst of good conditions before the end of the month. Amongst the new countries worked are D, LA, and OE. We regret that it was left to an unlicensed DA to make the first contacts from Germany. It is a great pity, as some G's object to working such stations, and are therefore somewhat penalised in the "countries" So far as we know OEICD is race. genuine, and we are accepting all these for our Countries Worked table.

#### GDX

One or two good GDX evenings in the

#### SUMMARY OF EUROPEAN ACTIVITY AND RESULTS

June 16 to July 15

All times are GMT. All stations on 58.5-60 mc unless otherwise stated

#### June 22

G6LK worked OK2MV, 3ID (1250-1305), 11DA heard FASIH. HB9BZ heard FA8IH.

#### June 23

June 23 HB9BZ heard FA8IH, OK3ID, SM5UU. G2CIW heard FROL, L1XW (1100-1230). G5BD worked SM5ABC, 5AI, 5VL and heard SM5SO, 5SI, OK2NB, 2QF (all 2200-0200 GMT). G2AJ worked FA8IH (1248), F8GH (1443), 11SM (1500). Ex-D4MAC heard J, OK (1525-1620 and 2045-2110). G2ADZ heard OK (1815-1915) and worked F9BG (2100). G2XC worked OK2EL, 2MV, 3ID (1825-1900). G8KL heard OK (1900-1930), worked SM5VL and heard other SM (2300-2359), G2XC worked SM5AI (2300), G6LK and G3WW worked SM5VL (2300), G3COJ heard OH2NB (56 me, "CQ 5 and 10," 2315) and I and SM. G3CWW worked IUE, G6TF heard OK, 11DA heard G3CWW worked I1UE, G6TF heard OK, I1DA heard or worked SM5ABC, 5AI, 5GQ, 5SI, 5VL. G3IS logged I1UE, OK2MV, OK3ID.

#### June 24

G3COJ worked FA8IH (0905), OK2MV (1445) and F, I. G2ADZ worked HUE, IAV (1800-2000). GGTF heard I, G3CWW heard I, OK. G8GX worked OK31D, G8KL worked IIABU, heard F, OK (1900-2100). 11DA worked or heard G8KL, OK1AA. G3IS logged F9BQ, I1ABR, 1AV, OK1Q. G5BD worked F9BG, 11UE, OK2MV. HB9BZ heard G's (1700-1715),

#### June 25

G5CP worked F9OM (0641). G3COJ worked F9BG (1005). G2CIW worked FA8IH (1108). G5MP heard OK. 11DA heard G3COJ, 4KG. G3IS heard F8UW. G5BD worked FA8IH.

#### June 26

G2ADZ worked F8KS, 9AQ, 9BG, 9BQ, 11AY (1700-1830). G3CWW heard F. G3COJ worked F9BG, 9BQ, heard I. G5CP worked F8KS, 9BG, G5BM heard OK, I. G5BD worked F3QJ, 9BQ.

G6LK worked I1UE (1730). G8KL worked F8KS 11UE. 11DA heard or worked G3BD, 3KX, 6KL 6YO, 8UZ, GM5VG, 2DI. G31S logged F8.KS 11AY, 1LQ.

#### June 27

June 27 G2ADZ worked IIAV, IABU, ILQ and heard-OK (1745-1915). G2AJ worked OK2MV, 3ID (1650-1950). G2XC worked OK2MV (1635-1830). G3BW worked IIANJ, INQ: G3COJ worked OK2MV, 3DG, 3JL, heard F, L, PA. G3CWW worked OK2MV. G5BY worked OK1LD, 2HX, 2QK, 3IS, SM7CT, heard F, I, G5CP worked F3DN, 8UW, I1IG, IXW, OK3ID. G5MP heard I, OK. G3IS logged F3DN, HB9BZ, LA8Y and four I's. G6LK worked OK3DG, 3JL. G6MN heard OK. G6OH worked OK3DG, 3JL. G6MN heard OK. G6OH worked OK3DG, 3JL. G6MN worked OK3D for first HB/OK QSO; SM, LA. G, OZ also worked. G5BD worked F3IB and five OK's. G6XM worked OK3D for first HB/OK QSO; SM, LA. G, OZ also worked. G5BD worked F3IB and five OK's. G6XM worked OK3DH (1800). G8KL worked IILQ IXW, OK2HX, 2MV, 3ID, 3JL, heard F. GCSOU heard F, OK, PA. G15SJ/P worked M3DG (1715-1940). GM3NH heard F, I. Ex-D4MAC heard F, I, OK (1823-2030). IIDA heard G2AOA, 3AOO, G16YW/P, SM5ABC, 5SO, 5VL, F9BN. OK3RR heard G2OI, 2XC, 3CUJ, 5CP, 5MP, 6XM, F and PA. YR5AA heard F, I, OK, ON, PA and G5BY, G6XM (1700-1800). 1800).

#### June 28

G2ADZ worked SM7BE, heard OZ (1800-1900), G2AJ worked SM5ABC, 5AI, 5FI (2000-2025), G3COJ worked OZ7EU, heard OK, SM. 65CP worked OZ2FR, 7EU, SM7BE. G5MA worked SM5ZO (1900). G6LK worked SM5AI, 5FI, 5GO, 5RT, 5UG, 5ZO, heard DA, PA (1810-1948). G6MN worked SM5FI, 5GQ (1715-1800). G6TF worked SM7BE heard OZ, G6XM worked SM5FI, 5GO (1715-1800). G8DL (Christchurch, Hants) heard by SWL in Wick, GM3NH worked SM5YI, G3IS hoards SM5AI (MOL SWT worked SM5VL. G3IS logged SM5AI, 5MN, 5VL.

latter half of June were followed by subnormal conditions in July, although on several occasions lack of activity was more to blame than tropospheric conditions. This notably so on July 15 and 17, when the one or two Midland and Northern stations active were received at good strength on the South Coast-but they were only the one or two who were on. Dorset has been represented by G3TN and G8OO, Herefordshire by G3PZ/P, and Rutland by G2HDU who will very soon be supported by G3ALC. MAWE No. 5 proved to be good on the Saturday but very poor on Sunday.

#### The North

G3BW (Whitehaven), in addition to his GI contacts, has worked considerable EDX and has reached a stations-worked score of 75, a feat which seemed im-

#### June 29

G2ADZ worked OK1RY, heard D, I (1830). G2CIW heard DA2RA (1720). G8KL worked 11NL. G3IS heard 11JG and SM7BE.

#### June 30

11DA heard LA1F. G5BD worked F9BQ. G6CW heard four OK's, two I's, three SM's, F9BQ, FA8BG, 8IH, all 1830-1915.

#### July 1

G6MN worked, and G6CW heard, FA8BG. HB9BZ heard FA8IH.

#### July 2

July 2 G2ADZ worked F9BQ, OEICD, OK1RY, IVW, 3DG, 3JL, heard HB, L (1650-1900). G2CIW heard F, OK. G2XC worked I1ALE, INC, heard OE. G3COJ worked OK1FF, 1RY, IVW, I1AY, heard F, FA, HB, OE. G3KX/A worked OEICD (1750). G5BM worked D7RB, F9BQ, 11ALP. G5BY worked OEICD and eight OK's, heard HB. G5CP worked OFICD and eight OK's, heard HB. G5CP worked OFICD and eight OK's, heard HB. G5CP worked OFICD and of NCK1AW, 3DG, 3JL. G6LK worked OFICD SM5VL (1815), OK1FF (2015). G5BD worked OEICD and five OK's. G6MN worked OFICD, heard OE, OK, PA. G6TF worked OK1AW, 2MV, 3ID. G6XM worked OK1UQ, heard OE, SM (1815-1910). Ex-D4MAC heard HB, F, I and YR5Z (1925-2225). G12HML heard F, I and OK. G16VU worked OK1FF (1810), F3JQ (1857). OK1AW worked G3AVF, 3WS, 5BY, SCP, 5MQ, 5YV, 6TF, 8DL, E18G, heard G5GX. OK3RR heard G2ADZ, 2HLF, 2KI, 3APY, 3AVF, 3CU, 3KX, 3WS, 5BY, 5MP, 5PP, 6LK, 6OS, 6UH, 8DL, 8WV, E18G, F and SM. 1IDA heard or worked G2ADR, 2IQ, 2OI, 3APY, 3AVF, 3ATZ, 8KL, GM4IO, 3BDA, E18G, LA, PA and SM. HB9BZ heard G1 and GW forfst time: LA and OZ2FR also heard. SWL OE-359 (Graz, Austria) logged 40 different Crabetwore 1720 1040. G6CW worked 31D (125) heard. SWL OE-359 (Graz, Austria) logged 40 different G's between 1720-1940. G6CW worked OK3ID (1835).

#### July 3

G2ADZ worked SM5AI, 11AY. G2XC worked F8GH (tropo contact). G3COJ heard F, SM. G3CWW heard F, ON, SM. G6LK worked F8GH, 8NW (tropospheric). G8KL heard SM (1700-1800). G12HML worked HB9CB, 11ABU, 1ANJ, 1DA, 1XQ (1815-1855). G16VU worked F9KB, heard I (1830-1930). F8OL heard LA7Y. G5BD heard SM5VL, G6CW heard SM5VL (1720).

possible a month or two ago. He is searching for the Newcastle and Manchester stations to bring him within sight of his century. He suggests a contest with bonus points for working GI, GD, GM and El!! G6WR is also active in Whitehaven.

Lancashire, G6BH (Blackburn), Ĭn located 950 ft. a.sl., is using an 832 PA and a modified R1132. GM3OL is no trouble to work, and he has heard GM3BDA and G4LX, in addition to GI2HML, GI5SJ/P and GI6YW/P. From the same county, G6LC (Warrington) has worked G8JO of South Shields, and asks if it is the first Lancs/Durham contact. G5CP of Sale found MAWE No. 5 disappointing; he is anxious to work G5BY, G6DH and G5CP is on nightly at 2200 GM3OL. GMT on 58.65 mc.

G2IQ, G6PJ and G6TF all report from

#### July 4

G2ADZ worked DA2RA, FA8IH, OK1FF, 2HX, 2SL, heard OE, PA (1000-2100). G3BW worked F8D1, 8NS, 80L, 9KB, 9KV, HB9AT, OEICD. G3COJ worked OEICD, heard DA, FA, OK, G3CWW heard OK, G3WW worked FA8IH. G5BM heard D, FA, OK, PA, G5BY worked D7RB, LA7Y, DA5FF and OK, OZ, PA, SM. G5CP worked DA2RA, OEICD. G5MP worked or heard OK2HX, 2MV, 3DG, 3JD, 3JL, G3IS logged D7RB, OEICD, PAØBN and three OK's G3RB worked K48IH ond three OK's and three OK's. G5RP worked FA8IH and three OK's, heard D, F, OE. G6LK worked FA8IH, OK3ID (1230). and three OK's. GSRP worked FASHH Aud three OK's, beard D, F, OE. GGLK worked FASHH, OK3ID (1230). G6MN worked F9MZ, 11XW, heard FA. G6OH heard OK. G6TF worked OK2HX, 31D, heard OE1CD. G6XM heard OK. G8KL heard FASHH (1000), worked OK1AW, 1FF, 3DG, heard OE (1630-1900). G12HML worked D7AA, F8CT, 8KV, 80L, 8QL, 9CQ, 9KB, HB9AT, OK1AW, 1FF, 2MV, 28L, 9CQ, 9KB, HB9AT, OK1AW, 1FF, 2MV, 28L, 9CQ, 9KB, HB9AT, OK1AW, 1FF, 2MV, 28L, 9CQ, 9KB, HB9AT, 01, G5BD worked OE1CD and OK2HX, heard DA2RA, GISSI/P worked DA2RA, F9BI, HB9AT, 11AS, 1AY, OK1FF, 2HX, AWV, PAØHA (1532-2000). G16VL worked D7AA, F8BY, 8JR, 8NS, 9CQ, 11AT, OZ7EU (1600-1930). GM2CAS heard F, I (1800-1900). GM2DRD/P worked F8DI, 8LO, 11AS, 1AY, heard HB. GM3AXOf P worked F9NJ, HB9AT, 11AS, 1CV, 1IG, 1PO 11DA heard or worked GM3AXO, 3GH, 3GN, 3NH. 4JO/P, 4HR, 6KH, 8AH, LA, OZ and SM. G6CW worked GX2MY, 3DG and heard six SM's, three OK's, three PA's and DA2RA. OE1CD, all 1645-1920. OK1AW worked G3KX, SHP, 6DH, 8KL, G12HML, GW2AVV, 4LU/P, and heard G2BTX, 2HX, 2KG, 3YH, 5MQ, G15SJ/P, GW6OK, PAØIN. OK3DG worked LA7Y. Ex-D4MAC heard G2AUS, 2BIS, 5BY, 5CM, 6WT, 8DL, 8LY, 8WY, and F, I, OK (1717-2001). SWL OE-359 logged 35 different G's between 1510-1830. between 1510-1830.

#### July 5

HB9BZ worked GI2HML, bad QSB. G2ADZ worked F3JQ, 8DI, 9BQ, FA8BG, 11NQ (1720-1900). G3COJ worked F8JD, 8XT, heard FA, I. G3WW worked 11NQ. G5BY worked DA2RA. FA8BG, 11ABR, G6LK worked F8AA, FA8BG, 11NQ, 1PO (1900). G8KL worked F3JQ, 11NQ. G5BD worked FA8BG and 11ABR. G12HML worked F3JQ, HB9BZ, 11XJ (1550-1800). G16VU worked F3JQ (1720). G3IS heard 11RL. (1720). G3IS heard I1RI.

#### July 7

G8KL heard FA8IH (1940), G5BD worked OK3ID.

#### FIVE-METRE COUNTIES WORKED LIST Starting Figure, 14 From Fixed QTH only

Worked	Station			
36	G3APY (186), G5BD (195)			
35	G3BLP (195)			
34	G2ADZ, G5WP, G6VX			
33	G2RI (142), G3ABA (140), G5BM, G5BY, G5GX (147), G5MA, G6OS (150), G6XM (260), G8UZ			
32	G3IS (141), G5BJ (114), G6CW (129)			
31	G2AJ (274), G2CIW (172), G2MR, G3BXE (126), G5RP (161), G6LK (271)			
30	G2NH (251), G5YV (152)			
29	G21Q, G2OI (106), G2XC (297), G5JU (144), G5PP (101), G5PY (231), G5VB (163), G6MN/A (127), G8WV			
28	G3PZ, G4LU, G5MQ, G6OH (195), G8KL (123)			
27	G4IG			
/ 26	G6YU (126), G8SM (157)			
25	G3WW, G4AP, G4RX			
24	G6HD (135)			
23	G3BOB, G3DA (104)			
22	G2ATK, G4RO (136), G5IG, G8GX (174)			
21	G2AOK/A, G2KF (121) G3BBA, G6KB (109), G6NF (140), G8KZ			
20	G2BMZ, G2KI (114), G2YL, G3BW, G3KX/A, G5LQ (168), G8AL, G8PX			
19	G2NM, G3BUR/A, G6VC (104), G6ZQ			
18	G2ADR, G3BK, G5HN G5MR			
17	G2HLF (117), G3WS, G5LC			
16	G2HDY (108), G3CUA, G3DCV, G6TF			
15	G2AUA, G3BOB, G3CWW (147), G5CP, G6VD, G8UR, G8VN, G8WC			
14	G3CGQ, G3COJ, G5UM (114), G6UW			
<b>Note</b> : Figures in brackets after call are number of different stations worked. Starting figure, 100.				

Sheffield. G2IQ is using a 19-valve triple superhet, with triodes in the important stages, and claims a noise factor of 4 dB for it. G6PJ, who promises to QSL 100 per cent. by return of post, is using VFO between 58.5 and 59 mc, and a 3-element c.s. indoor beam. G6TF has a 30-ft. steel lattice mast, on which he intends to mount a 4-element w.s. beam, motor driven, with indicator. An HRO is being converted to a double superhet. He remarks that he and others in his district frequently hear Southern stations, but cannot raise them in spite of persistent calls, as the Southerners work locals instead. Well, after calling Northerners in vain for two hours last night we thought the boot was on the other foot !

G2ADR (York) has noticed during the recent heavy rain periods that occasionally an isolated GDX station will show up and persist for about half-an-hour. He asks is this a selective type of ducting? Or is it just due to lack of activity elsewhere? Or what? G2DRA (Harrogate) has one QSL towards his VHF CC after two months on the band. His beam is a copper-tube dipole in the roof, fed with twin rubber flex. The Rx is an Eddystone 5/10 convertor into a BC312. He hopes to get some 7193 triodes to work on 144 mc. but in the meantime his efforts are directed towards a less noisy Rx set-up. G5YV (Leeds) sends an excellent list of EDX and GDX.

#### In and Around the Midlands

G2ADZ (Oswestry) and G8KL (Wolverhampton) were among the lucky ones to work GW5SA (Neath). G2ADZ found June 23, 25, July 1, 3 and 6 the best days for GDX, with good contacts in the 150/ 200-mile range. His contacts with GW5SA and G5UO/P were through solid mountain. G4LU/P on Llechrydau Hill, Denbigh, also worked GW5UO/P, again through solid rock. He regrets he didn't manage to work all the stations from his /P QTH. These included G2AJ/P, G2FKZ/P, G3ALY/P, G3BLP, G3GK, G5WP and G6VX.

In Rutland, G2HDU (Oakham) is using an 807 PD, driven through 5 FD's from a VFO. The Rx is a Type 27 convertor into HRO, and an indoor dipole is in use for aerial. He is active weekends only up to 1930 on Sundays.

G6MN (Worksop) still wants Berks and Middlesex and asks G5RP and G2AJ to help. G2RI (Leicester) had a visit from G2CIW, who confirmed his opinion that 5 metres is nowhere near as lively a band in the Midlands as in London and the South. G2RI is all ready for 144 mc.

G3WW (Wimblington) has at last had a contact outside G. He is working around 59 to 59·1 mc, and can arrange 5-metre schedules *via* 80 metres (3694 kc).

Two reports come from Northants.

G2HDJ (Thrapston) has a remote control system for his beam under way. His Tx is driven from a Franklin VFO on 1.8 mc, and he gets consistent T9 reports. He hopes to send QSL's to all stations worked in the near future.

G3BBA (Towcester) suggests using 3.5 mc as a "telephone" link during the initial days on 144 mc to help isolated stations.

G3TP(Tamworth) is using an RK34 p.p. doubler and 8 watts to a 2-element w.s. beam. On the Rx side, he has a Type 26 into a Howard 430. G5BM (Cheltenham) has had a report from GM3BDA at 296 miles—so we look like having another tricky GDX distance to sort out soon! By the way, a correction consequent upon the location of GM3OL's exact QTH amends the figures given last month to 295.99 miles for the new GDX record, with G3BLP beating G6VX by 192 yards. This hair's-breadth business is beginning to worry us !

#### South

On the South Coast, G8LY (Lee-on-Solent) asks us to point out that she is a new station for VHF CC purposes (change of QTH) and she will QSL 100 per cent.

#### THE FIVE BAND CLUB

Secretary : E. J. WILLIAMS, B.Sc., G2XC

FOURTH LIST OF MEMBERS

G3APY	J. Spragg (Kirkby)
G6XM	W. James (Farnborough)
<b>G3CWW</b>	A. Timne (Hendon)
G6OH	G. S. Samways (Ascot)
G2DRA	E. P. Inman (Harrogate)
GGLC	S. Ince (Warrington)
G6LK	E. Laker (Cranleigh)
'G6CB	R. L. Castle (Wimbledon)
G3BOB	G. Ward (Bromley)
G4AJ	L. J.: Ralli (Osaka, Japan) Total: 68 Members

We are glad to welcome her to the Countries Worked table. G2BMZ (Torquay) bemoans that while he was listening to the PAØWL end of our own record tropospheric contact (see last month, p. 336), he missed PAØZQ calling him ! This reception of PAØWL at 480 miles or more is certainly good going for tropospheric propagation.

At the other end of the South Coast G5MP (Hythe) has been taking advantage of the good EDX and has also worked across the Channel to northern F.

G3BOB (Bromley) now has a Telefunken P35 in his PA; and after retuning his beam has been getting results. It is an all-metal 3-element w.s. job. He offers to supply information on the RL12P35 valves on request. G6VC (Northfleet) has difficulty in hearing signals to the southwest although he has climbed the Counties Table quite a bit. G6OH (Ascot) is busy getting an SCR-522 ready for 144. G5LC (East Molesey) worked his first 14 coun-

VH	IF CENTURY CLUB
I	NEW FULL MEMBERS
G5MA	N. R. Munday (Ashstead)
G3APY	J. Spragg (Kirkby)
G6XM	W. James (Farnborough)
(G2AJ	now has 150 and G2XC 200 cards)
ADDITI (Pendi	ONAL ASSOCIATE MEMBERS ng receipt of 100 QSL cards)
G2CIW	J. F. Moseley (Brentwood)
G8KL	W. Sturmey (Wolverhampton)
G2KI	G. A. Spencer (Walton-on-Thames)
G3CWW	A. Timme (Hendon)

ties using a frequency of 59.44 mc just to prove it can be done. In fact, he worked over 50 different stations, but he is now on S8.92 mc. G5AS (Kingston) confirms our comments on the Type 27, which is liable to make all notes at least T7. However, we are assured by other operators that it is possible to get T9 with these convertors. Can someone give us the answer?

G5RP (Abingdon) has made a start on 144 mc gear. He has EF50 tritet, EF50 doubler, QV04-7 tripler, QV04-7 doubler, and 829 PA, the crystal being in the 6 mc region. Probable Rx line-up will be CV66, CV66, 9002 mixer, 6J6 CC doubler, feeding into HRO on 28-30 mc. A "flop-over" beam is under way. G6CB (Wimbledon), an old-timer, but a newcomer to five, has a stabilised Type 26 working into an AR88. For Tx, there is a TZ40 doubler running at 24 watts into a 4-element c.s. beam.

#### Late Quickies

Reports under this head got round to us just as the copy was going in, so can only be covered in brief, though all relevant details in them have been brought into the European Summary and the various Panels. We are pedalling pretty furiously by the time the story has to be ready for printing, so it is hoped that nothing has been missed—but deadlines are deadlines, so please hit the closing date, otherwise we get disorganised.

G6CW (Nottingham) writes after a long

silence (nice to hear from you again, John) and having put on a spurt since July 1, climbs high in Counties Worked and also brings in eight European countries . . . HB9BZ (Uster) gained two new "firsts" during the month, HB/OH and HB/OK, and has also worked GI2HML and GW2AVV; he heard a total of 29 G's, 8 SM's, 4 OZ's, 4 OK's and OH2NY (on 50 mc) during the period June 15-July 5.... G4LX (Newcastle) puts in a report covering the activities of himself, G2BDQ and G3CYY; they have started climbing Countries Worked and found conditions during the month much better for EDX than G working, though GDX heard includes G2ADZ, G2OI, GM2DRD/P, G5JU, G6LC, G6VX and G8BN. . . . G3APY (Kirkby-in-Ashfield), at the top of Counties with G5BD, has GM3BDA lined up on a schedule; they have heard one another. G3APY now has an outdoor 3-element 30-ft. high to replace the trusty indoor job ... A very welcome report from SWL OE-359 of Graz, Austria, who, on July 2 and 4, logged no less than 67 different G's, using a 3-stage converter and a 25-ft. vertical aerial; we hope to hear from you again, OM.... G5UM (Knebworth) remarks that he also has succeeded in working 14C and 100S

on an indoor dipole-and the Rx was a TRF. . . . From West Cornwall, G2JL reports G2BJS and G8NV active in Redruth, G2BHW and G3AGA in Falmouth, and himself and G6BC in Penzance ; they can work as far up as Torquay without difficulty, but anything beyond that becomes GDX owing to the relatively low level of activity between Torquay and Portsmouth; much EDX has been heard or worked, but GDX is still the objective .... G3AGA (Falmouth) shows a total of 17S worked and 15S heard, with G2AJ as the best DX received .... G2BRR (London, E.18) logged 22 different Europeans in the period June 23-July 4, using a Type 26 into an S2OR.

#### In Conclusion

Once again, thanks for the large volume of mail and all the cncouraging and cheering remarks in it. Sorry if we have only been able to pick out points here and there. Perhaps next month we may get some Calls Heard in again. The latest date for the next issue is August 13, and the address E. J. Williams, G2XC, Short Wave Magazine, 49 Victoria Street, London, S.W.1. CU on September 1, by which time we may have had some definite news about 144 and 420 mc !

# **RF** Power Amplifier for 144 mc

### An 829 PA for 100-Watt Operation

#### By M. D. MASON (G6VX)

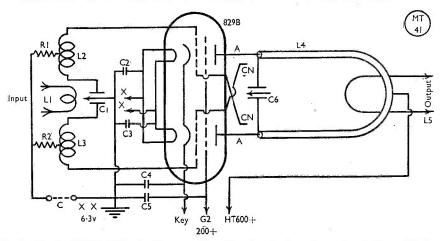
(In our July issue, G6VX described an exciter unit, using miniature valves, to give output on 144 mc from crystals of the usual frequencies. Here is the PA to operate with this exciter. The complete 144 mc transmitter that can be built from these two designs is a fine example of modern Amateur Radio VHF technique and is probably one of the best 2-metre Tx equipments yet to be described in print.—Ed.)

THIS amplifier has been designed as a suitable companion to follow the miniature-valve transmitter described in the July Short Wave Magazine. The idea behind this compact layout is to mount the RF amplifier immediately *above* the driver section; therefore, the chassis size is 8 in. by 4 in. by  $\frac{5}{8}$  in. deep, material being 22 gauge brass.

There is nothing very unusual in the design, but a few useful circuit techniques have been combined in one amplifier to make up a very reliable stage for 144 mc. The output circuit uses shortened quarterwave lines, tuned by a low capacity splitstator condenser, placed as near to the anode end of the line as is practicable. The efficiency of the quarter-wave line is good and is well worth while. The HT feed point is absolutely dead at RF, and there is no need to use RF chokes. It is very easy to couple any transmission line by means of a single turn loop.

#### Applying the Drive

Various methods of grid feed have been



Circuit of G6VX's 829 PA for 144 mc operation. When driven by the exciter unit described in our July issue Fig. 1. it can be loaded to 120 watts input at 600 volts on the plates, and lights a 100-watt lamp to full brilliancy.

tried. The one finally chosen has several advantages, such as fairly large inductances, and is therefore very simple to construct and adjust. Another important point is the ease in which the grid drive to each section of the 829 can be correctly balanced. The grid coils may be compared to a pair of half-wave lines tuned at one end by the grid input capacity and at the other by a small condenser roughly equal to the input capacity. The two lines are wound in the form of one continuous coil split in the middle and separated by  $\frac{3}{8}$  in. High voltages will appear at the grids and across the tuning capacity. This will, of course, put the RF cold section of the coils somewhere near the centre of each coil. This is the place to connect the separate bias resistors. When the coils were mounted up for the most convenient layout, it was necessary for one section to have about three and three-quarter turns and the other section to have four turns. The total coil can be balanced by using closer spacing between turns in the smaller of the two coils. This will balance the inductance. The single turn coupling coil is mounted in the centre of the two coils. The drive to each grid may now be balanced by moving the coupling coil towards the side showing the lower grid The energy transfer is very current. efficient and coupling may be quite loose. The grid tuning condenser was made from two Cyldon type 184/30 midgets mounted back to back. Any split stator condenser of small dimensions having a capacity range of 5 to 15  $\mu\mu$ F per section will do quite well.

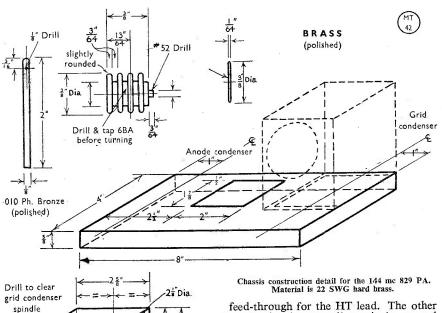
#### Table of Values

- Fig. 1. The 829 144 mc RF Amplifier
- $C1 = 25-25 \ \mu\mu F$
- $C3 = 500 \ \mu\mu F$
- 001 µF C5 =
- $C6 = 2-6 \ \mu\mu F \text{ per section, } 07-\text{in, spacing}$   $C6 = 2-6 \ \mu\mu F \text{ per section, } 07-\text{in, spacing}$   $(see \ text)$ R1, R2 = 7,000 ohms, 1 watt
- $R_{2} = 7,000$  orders, 1 march CN = 16 SWG enam.,  $\frac{1}{2}$ -1 in. exposed to anode  $A = 1\frac{1}{4}$  in. by  $\frac{1}{2}$  in. wide '01-in. thick copper connecting strip L1 = 1 turn 16 SWG enam.,  $\frac{1}{2}$ -in. dia. L2, L3 = 4 turns each 16 SWG enam., inside edges

  - coils spaced § in. apart, 1-in. inside dia winding
  - L4 = 15 in. of  $\frac{1}{2}$ -in. silver-plated copper tubing, folded, set § in. centre-to-centre
  - L5 = 14 SWG insulated wire, 8 in. long, folded, set 3 in. centre-to-centre

The filaments of the 829 have been wired for 6-volt operation and the heater leads by-passed right at the valve socket. The heater supply has been left floating so that cathode keying could be used.

Neutralising has been arranged by feeding two No. 16 gauge wires, one from each grid, out through the screening box and placing them alongside the correct plates for a distance of 1 in. Two feedthrough bushes were made to fit the normal mounting holes on one side of the 829 socket. This arrangement brought the neutralising leads out at a point about  $\frac{1}{2}$  in. away from the glass envelope. The correct adjustment can now be made by moving the wires closer or farther away from the anode. The 829 socket was mounted from the two fixing holes nearest to the cathode end of the tube, and a small clip bracket made to clamp the top of the socket to the screening box.



feed-through for the HT lead. The other two bushes have small terminals sweated to them to act as supports for the aerial coupling loop and aerial feeder.

#### Output Side

1


The anode connectors are made from a piece of  $\frac{3}{2}$ -in. round brass rod, on which a copper strip can be riveted, to act as a flexible coupling between the anode and the ridged plate lines. Ordinary solder is no use to secure the copper strip, because it will melt in no time at all.

The output tank condenser was made from two small Wingrove & Rogers trimmers (type C803). Six rotor and four stator plates are required. A new rotor shaft must be made from a piece of  $\frac{5}{32}$ -in. brass rod 3 in. long. The rotor plates are then sweated on to this shaft with a spacing of  $\frac{3}{16}$  in. between each plate. Leave a piece of shaft each end so that a coupling can be fitted. The two ceramic end plates from the midget condensers are mounted back-to-back with 18 in. between the nearest edges. The stator plates are mounted on four pieces of  $\frac{1}{32}$ -in. wire, which is soldered into the normal stator mounting eyelets. The stator plates are mounted symmetrically with one rotor each side of a stator. There is no stator This between the centre two rotors. assembly will make a condenser with approximately .07 in. spacing and a capacity range of 2 to 4  $\mu\mu$ F per section.

K (" > The screening box for the grid circuit is made of 22 gauge brass and measures  $3\frac{1}{2}$  in. high,  $2\frac{3}{4}$  in. wide and  $2\frac{3}{4}$  in. long. It is open at the base, which is screwed to the chassis, and can be open or have a back at the opposite end to the valve mounting. At a distance of 13 in. from the base a 12-in. round hole is cut. This hole just clears the rivets that hold the base clips, and therefore allows the socket to be mounted right against the metal box. A ring of brass 1 in. deep and  $2\frac{1}{8}$  in. inside diameter is sweated symmetrically around the cut-out hole. This ring helps to complete the grid and anode screening. Three Frequentite insulated bushes (R.50650) are mounted on top of the box.

One supports the folded end of the out-

put line and at the same time acts as a



The 144 mc PA using an 829B, designed and constructed by G6VX. One neutralising wire can be seen protruding from the screening box for the input end of the amplifier. This is an RF stage which can be pushed to 120 watts on 2 metres by the exciter unit already described.

The tuning range will be from 143 to 150 mc, when the lines have the correct length and spacing. The spacing of the lines is quite critical with this small capacity swing. However, it is a simple matter to vary the line spacing, and therefore the tuning range, to correct for any capacity difference.

All the power connections are brought out along the back edge of the chassis by mounting Clix sockets on a piece of fi-in. strip bakelite. The strip is mounted on the inside of the chassis and 76-in. clearing holes are drilled in the brass so that there is no chance of a short or flash-over.

The components used in this amplifier have been selected so that the 829 may be operated at any input up to the recommended maximum ratings for the valve.

The tank condenser with 07-in. spacing will stand 600 volt HT plate modulated, or 750 volt HT in CW operation. The screen grid can be supplied from the main HT through a 12,500-ohm, 20-watt resistor, or from the 300-volt exciter supply. In the latter case, a 3,000-ohm, 5-watt resistor in series with a 10 Hy. 30 mA choke is a useful method. The choke is incorporated when plate modulation of the 829 is used. This system gives "self screen modulation" and is not as wasteful of HT power as when the screen is fed from the 600-volt supply-and incidentally is easier on the screen by-pass condenser.

The power amplifier may be keyed directly in the cathode lead, or, alternatively, sufficient fixed bias for cut-off may be added and the driver stage is keyed.

For good stability in the 829 amplifier, it pays to use sufficient drive for maximum grid current operation. The lower the grid impedance the better.

#### Voltage/Current Readings and Output

The amplifier was checked under the following conditions :

Plate, 600 volts HT at 200 mA.

Screen, 200 volts at 30 mA.

Grid current, total 15 mA.

Fixed Bias,  $-22\frac{1}{2}$  volts. Total Bias, -75 volts.

A 100-watt lamp clipped on to the output lines looked very pretty when the 829 was loaded to 120 watts input.

This set-up has been used with one HT supply of 300 volts to drive a pair of 15E's arranged as a tripler to 440 mc (see p. 337, July issue). The output on 440 mc from the 15E's with bias of 400 volts and HT of 600 gives around 15 watts RF out for 47 watts input. Incidentally, this tripler works very nicely using a lumped circuit for the grid side and 2-wave lines in the output.

#### **NEW QTH's**

This space is available for the publication of the addresses of all holders of new callsigns, or changes of address of transmitters already licensed. All addresses published here are automatically included in the quarterly issue of the Call Book in preparation. QTH's are inserted as they are received, up to the limit of the space allowance. Please write clearly and address on a separate slip to QTH Section.

- EI9U T. M. O'Connor, Radio Section, Shannon Airport, Eire. G2AIM C. E. Clarke, 8 Eastcote View, Pinner,
- Middy. G2ATF W. A. Fisher, 44 Nab Hill Avenue, Leek,
- Staffs F. H. Wring, 24 Arley Hill, Cotham, G2AUU
- Bristol. GM2BGH A. Harcus Cutt, 4 Auchentrae Crescent, Ayr
- F/L P. M. S. Hedgeland, M.B.E., 8 Hayle Road, Maidstone, Kent. G2DBA
- . H. Hespley, 11 Ranelagh Road, Blakenhall, Wolverhampton, Staffs. Ŕ. G2DXH
- G2FHM I. A. Sadler, 17 Wilbert Road, Arwold, Notts. G2FL
- Young, 64 Bath Road, Keynsham, А. Bristol. G2HD.I C. W. Touch, Market Place, Thrapston,
- Northants. G2HDZ A. E. Breese, 22 Highfield Avenue, Pinner,
- Middx. G2HKI D. F. Chatt, 12 Front Street, Littletown,
- Co. Durham Larter, 582 Fairview, Britannia, G3AB H.
- Bacup, Lancs. W. E. Wheele, 57 Arnhem Drive, G3AKJ D.
- Alma Park, Grantham, Lincs. G3BVN P Tucker, 175 Eggbuckland Road, L.
- Higher Compton, Plymouth, Devon. G. Watson, 10 Gowanbrae, Fauldhouse, **GM3BVO**
- West Lothian. D. L. Watson, 59 New River Crescent, G3BWJ
- London, N.13. **GI3BWV** H. Moorhouse, 20 Hillsborough О.
- Parade, Belfast.
   G. H. Cox, B.Sc., A.R.C.S., 4 Brief Street, Myatts Park, London, S.E.5. G3CCD
- **G3CFE**
- W. Hewitt, 12 Belvoir Road, West Bridgford, Nottingham. **G3CIE** 61 Elsenham
  - King (ex-XZ2RK), Street, London, S.W.18. R. Yeovil Amateur Radio Club : (Hon. Sec. :
- G3CMH D. L. McLean, 9 Cedar Grove, Yeovil, Som.
- G3COZ S. Kelly, 10 London Road, Cheltenham, Glos.
- **G3CTR** Whorwell, 29 Aspinden Road, R. London, S.E.16. E. C. Sills, 53 Highbury Grove, Clapham, G3CTT
  - Beds.
- J. D. Crispin, Suncrest Hotel, Barton, Torquay, S. Devon. **G3CUL GM3CVJ** 
  - J. W. Sime, 43 Colinton Mains Green, Oxgangs, Edinburgh.
- G3CWT F. W. Vale, 62 Main Street, Stapenhill, Burton-on-Trent, Staffs.
- **GM3CYN** W. Leitch, 51 Holytown Road, Mossend, Billshill, Lanark.
- G3CZY P. B. West, 17 St. Augustines, Warrington Street, London, N.W.1.
- G3DDG G. Cowey, 2 Front Street, Haswell, Durham.
- G3DDK E. J. Hartley, 1 Boyscott Lane, Bungay. Suffolk.
- G3DDM H. H. Messam, 29 Mill Lane, Sheet, Petersfield, Hants. GW3DDS F. Bergelin, R. Sigs, Hutments, Llane-
- deryn Road, Cardiff. G3DJL B. Shortland, 412 Aspley Lane, Aspley,
- Nottingham. **G3DMW** 
  - J. Heenan, 245 Norwood Road, London, S.E.24.
- G3DQU N. Ashton, 65 Ridgeway Road, Timperley, Altrincham, Cheshire Trayler, 52 Albert Avenue, Glasgow, GM3DSD Α. S.2. N. Whittingham, 8 Oxford Street, G3DSR C. Spondon, Derby. W. Mole, 38 Christchurch Road, London, G3DTN S.W.2. G3DTX I. A. Duck, 97 Belgrave Road, Ilford, Essex. R. Stevens, West Walks House, **G3DUQ** Т. Dorchester, Dorset. R. I. Jenkins, 46 Barn Street, Haverford-GW3DVG west, Pembs J. R. Mason, 240 West Street, Dunstable, G3DVH Beds. G3DVL F. Harrop, 12 Park Street, Kemp Town, Brighton, Sussex G3DVO R. H. Pounder, Fair Wind, Hartley Hill, Purley, Surrey. J. O. Brown (ex-MD11), Knutsford, Daneshil, Woking, Surrey. W. Gordon Andrews, 17 Lingfield Road, G3DVV G3DVW Broadgreen, Liverpool, 14. G. Lancefield, 54 Brixton Road, French-**G3DWO** wood, Preston, Lancs. F/O D. A. Lloyd, Greenmantle, 130 Priory Lane, London, S.W.15. J. H. Parkin, 29 Gregghouse Crescent, Sheffield 5, Yorks. G3DXC G3OU Grierson, Clarkly Hill, Burghead, GM3SA T. Morayshire. A.Chilvers, 14 Mill Houses, Salters Road, G3SZ. Kings Lynn, Norfolk. J. Soten, Wistaria, Potters Lane, Poles-worth, Tamworth, Staffs. G3TP M. T. O'Dwyer, 196 Chesterton Road, G4MW Cambridge. G8UJ J. W. Elliott, 58 Deyncourt Road, Upminster, Essex. CHANGE OF ADDRESS H. F. Nell, The Retreat, Pattingham, G2ABB Staffs. C. Page, 100 Graham Gardens, Luton, G2COU Beds. G2COU/A C. Page, The Manse, Desborough, near Kettering, Northants. A. G. Pruden, 12 Grove Wood Close, Chorleywood, Herts. G2CZM G. K. Surrey. TLa G2DRM R. Marsh, Horners, Merstham, W. T. Larbey, 16 Belton Road, Totten-G2DWV N. L. LETUCY, 10 BEITON ROAD, TOTEN-ham, London, N.17. (*Tel.*: *TOT* 1238.)
   W. T. Larbey, 9 Faimer Road, Tottenham, London, N.15. (*Tel.*: *STA* 4461.)
   S. C. Fisher, Thame View, Hillside Road, Billericay Fesser G2DWV/A G2FFN Billericay, Essex. 58 Thurlow Road, G2GM F. D. Cawley, Torquay, S. Devon. GEC Hostel, Castle G3BSC в. G. Dodd, Castle Bromwich, Bromwich Hall, near Birmingham . Barnes, 22 Knowsley Crescent, Thornton, Blackpool, Lancs. G3CCC H. S/L H. G. H. Copeland, 22 Dallaway G3DGC Gardens, East Grinstead, Sussex. G3DGC/A S/L H.G.H. Copeland, RAF Amport, near Andover, Hants. V. W. Buckland, 21 The Leas, Baldock, Herts. G3DIR F.
- R. J. Murray, Flat 6D, 6 Grosvenor Terrace, Princes Park, Liverpool, 8. G3PT
- G6PY W. Parry, 50 Goddington Lane, Orpington, Kent.

ere and

#### Eddystone "640"-Price Down

Stratton & Co. are determined to maintain the interest in, and the undoubted popularity of, their famous "640" Amateur Band Receiver, in spite of the competitive pressure of the "disposals" propositions. Accordingly, the price of the "640" has

Accordingly, the price of the "640" has now been reduced to £27 10s. net, free of purchase tax, and in addition, exceptionally generous hire-purchase terms are being made available through Eddystone dealers.

There cannot be the slightest doubt that at this price the Eddystone "640," designed as it is specifically for amateurband operation, is one of the most attractive investments offered the amateur to-day.

#### French Hospitality

G3AZL, Croydon, recently in France on a visit, pays tribute to the friendly hospitality with which he, a complete stranger, was received by F's in Nice, Cavillion, Avignon and Paris, where he attended an interesting R.E.F. meeting. In the course of his trip, G3AZL made personal contact with some 15 French amateurs, and was everywhere received with open arms. All this is in keeping with the real spirit and tradition of Amateur Radio, and any G travelling abroad is sure of the same experience.

G3AZL also mentions that F3MA of Avignon (incidentally, one of the loveliest towns in the South of France) is anxious to arrange exchange visits with a G for 1949.

#### Errors Crep' In

We still dream of the issue which will not have even the smallest mistake. So far, we have only been able to console ourselves with the comforting reflection that he who never made a mistake never made anything. Anyway, some explanations are called for on the last issue (July), and one or two boobs must be put right.

First, G3VG's article on S.C. operation ought to have been titled "Practical Suppressed Carrier Working"—though this particular contribution is one in the series we shall be running on the application of single-sideband technique to Amateur Radio.

In the article on "Parasite Oscillation," the capacity values on p. 346 should have read  $\cdot 002$ ,  $\cdot 001$  and  $\cdot 0005 \,\mu$ F, respectively; this then makes the time-constant correct as given. In the circuit diagram on p. 333 of G6VX's article, the HT side of RFC2 should not, of course, be joined to V3 plate.

Verily, we cannot all be humming birds .... though that is no excuse.

#### **Rotarians and Amateur Radio**

G5ZN, a member of the Burnley Rotary Club, wonders how many other G's are Rotarians; he works all bands, CW and Phone, and would be very glad to meet them over the air.


#### Royal Observatory-GMT

How many readers know of the standard frequency transmissions now being radiated by the Royal Observatory, Greenwich? The full schedule is : Week-days only, 1000-1015, carrier frequency 2 mc nominal; 1015-1025, carrier modulated by nominal 1 kc tone; 1027, Voice announcement giving estimated corrections to these RF and audio frequencies.

Times are GMT—curiously enough, so is the callsign—and reception is very good over a wide area. When we took these transmissions the other morning, the announced correction was "Two parts in one hundred million Iow," which is near enough for us !

#### **Gift Subscriptions**

If you have a contact abroad to whom you would like to make a useful present, why not buy him a year's subscription to the Short Wave Magazine? The cost is 22s., post paid for twelve issues, despatched on publication day. Things like the DX Operating Manual (2s. 8d.) and our new five-colour Zone Map (6s.) are also welcomed by overseas amateurs, though the value of the Zone Map for determining bearing and distance gets progressively less the further one is from the U K., since it is a great circle chart centred on London.



# The other man's station G2MA

First impressions of the excellent layout of the station of David Marshall, G2MA —Moorlands, Hall Road, Rotherham, Yorks—are that this is just another of those professionally made rigs, so businesslike is the layout. In point of fact, everything is home-constructed, even to the variable condensers cut out by hand with metal shears. Whether this is due to Scottish thrift, or to his liking for expending infinite patience in everything that he does, is a matter for conjecture. Howbeit, the station is one that does credit to the amateur fraternity.

Since 1928, G2MA has worked at one time or another on all available bands; present activities seem to be directed to shooting a colossal 14 mc 'phone signal into the U.S.A. To this end, many and varied have been the arrays that have adorned the garden and astonished the neighbours. The latest addition is a homeconstructed wooden mast, according to the erectors, weighing at least a ton.! It is planned that 14 mc and 144 mc beams shall in the near future rest atop this structure—and like the rest of the gear at G2MA it is made to last.

Whilst his present interest lies in 'phone operation, G2MA is by no means 'phoneonly, as those who have had the pleasure of hearing him operate his home-made bug key will testify.

Another interest (rather prevalent in the Sheffield area) is the design and construction of receivers. The latest job is a triplesuper with a pass-band of 300 cycles using a band-pass crystal filter and a third IF of 80 kc; whilst speech is rather difficult to decipher, the designer demonstrates with justifiable pride its undoubted "single signal" qualities on CW. One comes away from the station feeling that it would be all to the good if

One comes away from the station feeling that it would be all to the good if some of the newcomers to Amateur Radio would be willing to model their stations and operating on the example of Old Timers like G2MA.

# THE MONTH WITH THE CLUBS

### FROM REPORTS

Reports this month from 35 Clubs indicate that most of them still produce a sufficiently varied programme to hold members together during the so-called summer weather. Field Days and D-F Tests are popular, but in many cases the normal routine of meetings and interesting lectures has proved sufficient.

We have been particularly pleased to receive some interesting photographs from Club Secretaries, which will be reproduced in this Section as opportunity offers. Please note that we are very glad to see such material, which will always be used to illustrate this feature.

It is hoped to give advance details of the *Short Wave Magazine* Third Annual 1.7 mc Club Transmitting Contest in this space next month; as before, all Clubs on our Active Register will receive copies of the Rules direct from us. So make sure your organisation is on that Register ! Name of club and secretary's QTH are all that is necessary.

Next month's date for reports falls rather early, owing to the fact that the first Wednesday in September—our publication date—is the 1st. Therefore, we want all reports from Clubs by *first post on August* 12. Please address them, as usual, to Club Secretary, *Short Wave Magazine*, 49 Victoria Street, London, S.W.1. And now for the news.

Basingstoke District Amateur Radio Society.—On July 4, the Club visited the airfield of Airways Training Ltd., at Aldermaston, where members inspected Link Trainers, the control tower, GCA, and the radio school in which numerous types of modern aircraft radio installations were seen. At the meeting on July 23, Mr. C. C. Jones lectured to the club on Frequency Modulation.

Burnham and Highbridge Amateur Radio Society.—This club continues to flourish, and recent lectures have covered a wide field, from radio's early days to radar. A workshop has been organised and the club hopes to be on the air shortly with the call G3BPV/P. Amateurs visiting the district on holiday will be cordially welcomed.

Lothians Radio Society.— Regular meetings will recommence in September, at the Chamber of Commerce Rooms, Charlotte Square, Edinburgh, on the last Thursday of each month. There will also be a social evening on the second Thursday of the month, at "Scotts," Rose. Street, Edinburgh. The club's own publication, *Radio Amateur News*, continues throughout the summer and circulates to the tune of some 90 copies. The May/June issue contains just about the best article we have ever read on "Learning the Code."

Reading Radio Society.—Dr. Lemon, the President, talked at a recent meeting about R/C Bridges, Oscilloscopes, Grid-Dip Meters and other items of test equipment. On June 26, a number of semi-technical films were shown, and there was a talk on 5-metre receivers, aerials and methods of operation for the 5-metre D-F contests to be held later in the year.

Liverpool & District Short Wave Club.—Recent lectures have covered the use of the Solariscope, the conversion of RF Units 24, 25, 26 and 27, and the super-regenerative receiver. Visits to GLV and to Seacombe Radar Station have been planned. All meetings have been well attended and the membership is distinctly alive.

Stourbridge & District Amateur Radio Society.—At the July meeting the secretary gave a resume of club activities during June, which included NFD, a visit to Droitwich, and a Joint Committee Meeting of all the West Midland societies. This was followed by a talk on CRO's. which was not concluded and will be continued at the next meeting, on August 10 at 7.45 p.m.

Oswestry & District Radio Society.—The regular fortnightly meetings at the Technical Institute continue. A recent outstanding talk was on 144 mc work, and was given by G5JU. It is now hoped to obtain the use of a permanent club room.

Wirral Amateur Radio Society. —The bi-monthly meetings of this club continue to be very well attended. NFD activity was supported so enthusiastically that it has been suggested that a similar event might be organised later in the season. Next meetings are on August 4 and 18, at the usual venue— YMCA, Birkenhead.

Merseyside Radio Society. —Saturday meetings will not be held until August 21, but Wednesday, Thursday and Friday activities continue as usual. Attendance is good, and newcomers will be welcomed. Several members are now the proud possessors of new calls, and a local "Call-Book" is being compiled !

Yeovil Amateur Radio Club.— The first public exhibition of members' gear was held very successfully in July, at a fete in aid of local YMCA funds. A great attraction was the showing of some 500 QSL's selected from members' collections. A new transmitter has been built for 3 ·5, 7 and 14 mc—it has band-switching and can be used for CW on any three frequencies in those bands. It operates every



The construction group at work at a recent Grafton meeting.

Wednesday from 7.30 until 10 p.m., during the regular weekly meetings. Note the new Secretary's QTH; a welcome is extended to holiday-makers or members of the Forces in the Yeovil district.

Warrington & District Radio Society.---Meetings are held in the Sea Cadet Headquarters on alternate Mondays (lectures and films) and on Thursdays and the remaining Mondays (informal gettogethers). The club transmitter, G2CKR, is used on these latter occasions on 3<sup>c5</sup> mc, and slow Morse transmissions emanate from G3AAB every evening at 8.15 on the top band. The club were very sorry to lose the services of G3AWC, Founder Member and Hon. Sec. The new Secretary's QTH is given in the panel.

Rhigos & District Radio Club. —Welcome to another newcomer, formed in June. Meetings are held in the R.F.E. Canteen, Trading Estate, Hirwaun, Aberdare. The first lecture, on July 15, was by Mr. Rush of R.F.E., and covered the introduction of the receiver, and power pack design. A series of follow-ups will cover the design of a high quality short-wave bandspread receiver. Future meetings are booked for August 28 and September 11.

Coventry Amateur Radio Society .- Membership has now passed the 100 markfine work for Coventry! Members and their families took part in a local Field Day on July 18, when the club transmitter "went /P," as the saying is. The club exchanges radio publications with the Frankford Club Radio (U.S.A.) thus surmounting import difficulties.

Southport Radio Society.— Welcome to this newcomer, Welcome to this newcomer, whose inaugural meeting was held on July 7. Twenty members were enrolled, officers elected and a programme drawn up. Meetings are to be held on the first and third Wednesdays of the month at the Club Room, 38a Forest Road. Prospective members are asked to contact the Hon. Sec., whose QTH will be found in the usual place.

West Middlesex Amateur Radio Club.—Despite the "summer" the meetings are well attended and plans have been laid for the autumn and winter. A lecture on FM was given at the last meeting. Future gatherings will be on the second and fourth Wednesdays, 7.30 p.m., at the Labour Hall, Uxbridge Road, Southall.

Southampton Radio Club.— Club officials were elected, and future policy discussed at the third A.G.M. in July. An interesting step is being takenthat of giving popular lectures to which the public will be invited. It is also proposed to build up a reference library, starting with books given by club members and adding to them as funds allow.

West Bronwich & District Wireless Society.—Meetings continue on alternate Mondays (7.30 p.m. at Charlemont Schools). The club now offers really full facilities—classroom, workshop accommodation, and an active transmitter. New members wishing to make use of these facilities will be welcomed by the secretary.

Bovingdon Airport Club.—In July this club staged a demonstration of Amateur Radio at a local Arts and Crafts Exhibition. A top-band 'phone rig was operating all the time and making contacts with amateurs in the surrounding district. This show was a great success, and it is interesting to note that the GPO co-operated by issuing a two-day licence for the temporary set-up.

Nottingham Short Wave Club. —A very successful Rx Field Day was held recently, teams being organised, and each team using a receiver of the same type. The winner received 713 stations in 80 countries during the 24 hours of operation—good going for two-valve sets, six-volt car batteries and standard HTB's. The club is now seeking new accommodation and is running a technical course for next year's RAE.

Worcester & District Amateur Radio Club.—Meetings continue to be well attended, and we hear that the lecture on "Valves," advertised for the June meeting, will now take place in September. The club recently suffered a sad loss in the sudden death of Mr. F. Goulden, one of its most faithful members.

Solihull Amateur Radio Society —This Club's Field Day is now arranged for August 8. Recent lectures have been on the subjects of Field Days and Map-Reading (by G2ATK and G5TU). A visit to Droitwich BBC station is also being arranged for the near future. Edgware & District Radio Society.—Two recent talks were on Single Side-Band Technique and on a new VHF Trans-receiver weighing only 22 lb—the latter by Mr. Jones of Standard Telephones & Cables. The new meeting place is St. Michael's School, 41 Flower Lane, Mill Hill, which has several advantages over the old *venue*. Wednesdays at 8 p.m.

Grafton Radio Society.—This club has now closed for a summer break, after holding meetings three evenings a week throughout the year. This step has been taken to overcome the possibility of an avalanche of divorce actions ! Twelve more members have been successfully coached for the RAE, and have their licences. Grafton reopens on September 13 with its third A.G.M.

Surrey Radio Contact Club (Croydon).—At the July meeting G2KU and  $_{4}$ GSBT spoke on the subject of aerial systems and the methods of feeding them. The next meeting will be held on August 10—7.30 p.m., Blacksmiths Arms, South Croydon.

Slade Radio Society.—Next regular meetings will be on August 20, September 3 and 17. In addition, there are D-F Tests on August 22, and September 19—the latter being a midnight affair !

Sutton & Cheam Radio Society. ---300 feet of 16-mm film were used on NFD to record the erection and dismantling of the beam and the operation of the stations. Any other club interested in borrowing this film is asked to get in touch with Sutton's Hon. Sec. on the subject.

Midland Amateur Radio Society.—At a recent meeting a variety of questions were answered and discussed by a Brains Trust formed jointly by MARS and Coventry ARS, the nearest neighbours, MARS meetings are held on the third Tuesday (except during August) at the Imperial Hotel, Birmingham, 6.45 p.m.



Photograph by Marshall, Camberley

The Farnham and Farnborough group had a station in action during the RSGB's NFD week end in June. In this picture, taken in rain and wind, are (left to right) GSNF, SWL Dearlove and junior, G6AJ (behind), SWL G2ZC (centre, bareheaded, with pipe), G2DX (cap and pipe), G8TS and G8DV. G5NF, G2ZC and G8DV are F.O.C. members, and there is some VHF talent tepresented in this picture, too.

Spen Valley Radio & Television Society.—An interesting visit was recently paid to the Bradford City Police Radio Headquarters, when the VHF equipment was demonstrated by G3CQF, a sergeant member of the force. Lectures on Power Transformers and on Radar and Anti-aircraft have been well attended,

Wolverhampton Amateur Radio Society.—Membership here has nearly reached the century mark, and members generally are showing increasing interest in the higher frequencies. Recent activities have included a well-attended exhibition, a visit to the BBC's Droitwich Station, and the Club's Annual Dinner.

West Somerset Radio Society. —The July meeting was unusual for a talk on electronic musical instruments and a demonstration of the Hammond Organ, which is such an instrument.

Thames Valley Amateur Radio Transmitters Society.—They are holding a 3.5 mc field day on August 29, for which various prizes are offered, including the Cooper Challenge Cup. This event, to be called the "Thames Valley CQ Contest," will be limited to T.V.A.R.T.S. members, using not more than 5 watts input on CW or 'phone, and will run from 1100 to 1900 on the day. The July meeting, when the lecture was "Micro-Wave Technique" by L. Mawby of Sargrove Electronics, Ltd., was an outstanding success, 3 cm equipment being demonstrated. The August meeting is on the 4th, and will be informal.


WOOLWICH PLUMSTEAD AND ABBEY WOOD
It is hoped that it may be possible to organise a Club in this area. All interested are asked to communicate with R. Halls, 48 Raglan Road, Plum- stead, S.E.18. Tel.: Woolwich 2915

Worthing & District Radio Club.—Informal meetings are held each Sunday afternoon at the Club Room at West Hill, High Salvington. Formal meetings will be resumed in September, the first of which will be the actual inauguration of W.D.R.C.; membership is to be open to anyone, and the secretary would be very glad to hear from prospectives —see Club Secretaries' panel in these pages.

St. Pancras Radio Society.— After a most instructive and interesting session, they have now closed for the summer recess. Main activities have centred round designing and building TV receivers from ex-Service gear, and several of these sets were demonstrated in public at the Open Meeting held in July. The new session opens in September.

West Cornwall Radio Club.— Due to petrol difficulties and the scattered nature of the membership groups, meetings are held separately in Penzance, Falmouth and Redruth, under the leadership of G2JL, G2FQD and G2BJS respectively; special efforts are made to cater for the R.A.E., and a small local magazine to cover members' activities and interests is being started.

Wanstead and Woodford Radio Society.—As from July 13, they are operating from a new club room, with which workshop facilities have been provided; it is expected that this



The Bovingdon A.R.C. staged this show, with G3DGS/A in full operation, at a recent exhibition in the locality.

will lead to much increased activity and interest. Members are again looking forward to the Fete on Woodford Green, when they will have a portable rig in operation and a D-F contest as one of the attractions.

Names and addresses of the Hon. Secretaries of the Clubs whose reports appear in this issue are in the panel below. They will be pleased to help prospective members in any way.
BASINGSTOKE. L. S. Adams, 16 Bramblys Drive, Basingstoke, Hants.
BOVINGDON (G3DGS). J. D. Lord, Police Station, Bovingdon, Hemel Hempstead, Herts.
BURNHAM AND HIGHBRIDGE. T. N. Carter, G2BPV, PO Radio Station, Highbridge, Som. COVENTRY (G2ASF). J. W. Swinnerton, G2YS, 118 Moor Street, Coventry.
COWENTRY (G3AST). W. H. C. Jennings, G2AHB, Grafton LCC School, Eburne Road, London, N.7, LIVERPOOL (G3AHD). W. G. Andrews, G3DVW, 17 Lingfield Road, Liverpool, 14.
LOTHIANS. J. W. Simme, GMC3VJ, c/o Miller, Ettrick Grove, Edinburgh, 10.
MERSEYSIDE (G3DPZ). C. M. Johnstone, 6 Flawn Road, West Derby, Liverpool.
MIDLAND. W. J. Vincent, G4OI, 342 Warwick Road, Solihull, B'ham.
NOTTINGHAM. J. Rowboltom, 9 Mansfield Street, Sherwood, Notts.
OSWESTRY. G. H. Banner, G3AHX, 6 Coppice Drive, Oswestry, Salop.
READING. L. Watts, G6WO, 817 Oxford Toad, Reading.
RHIGOS. F. Hamer, GWBBW, 7 Neath Road Bungalows, Aberdare, Glan.
ST, PANCRAS. H. Brown, 84 Blenheim Gardens, Wilesden Green, N.W.2.
SLADE. C. N. Smart, 110 Woolmore Road, Erdington, Birmingham, 23.
SOLIHLUL. T. O. G. Talboys, G2ATK, 6 Branuley Croft, Shirley, B'ham.
SOUTHAMPTON. J. H. Sillence, 80 The Drove, Coxford, Southampton.
SOUTHAMPTON. J. H. Sillence, Rober, 123. Andrew's Road, Coulsdon, Surrey.
STTTON AND CHEAM. B. J. Blount, 5 Priory Crescent, Cheam, Surrey.
WANSTEAD & WOODBORD (G3BX). R. J. C. Broadbent, G3AAJ, c/o Wanstead House, The Green, London, E.I.
WARRINGTON (G3CKR). W. R. Murray, G3CUB, 56 Crow Wood Lane, Widnes.
WEST BOMWICH (G3BWW). W. G. Johnson, CBABY, 22 Jynton Avenue, West Bromwich.
WEST SOMENSET. T. C. Bryant, G3SB, 29 Lower Park, Minehead, Somerset.
WIRAL B. O'Brien, G2AMV,

Join Your Local Radio Society

#### SWL REPORT SERVICE

The feature "Pse QSL" in our Short Wave Listener still retains the popularity it has enjoyed since first being introduced some 18 months ago. Each issue carries upwards of 40 requests for SWL reports, from transmitters throughout the world. If you want listener-reports on particular transmissions, please give us band(s), whether CW or 'phone, frequencies if CC, normal operating periods and direction or distance from which reports are wanted all on a separate slip headed "Pse QSL— Short Wave Listener," with the QTH for reports. This service is provided on the clear understanding that all useful SWL reports so received will be QSL'd by card.

Requests received as a result of this notice will appear in the issue of the *Short Wave Listener* dated October, due out on September 16.

#### DUAL POWER SUPPLY UNIT

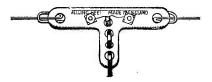
We have had on test for some time a new QRP power pack which has many useful applications both in the station and for portable operation. Its novelty lies in the fact that it is designed to operate either from 110-250v AC mains or from a 6-volt

car battery; merely by inserting the appropriate plug, either input condition is automatically selected. When run off an accumulator, a vibrator unit is brought in which then feeds the power transformer and rectifier valve. In either condition, the output is approximately 170 volts at 80 mA, fully smoothed—24  $\mu$ F of smoothing capacity is incorporated-and thus the pack has many obvious applications, particularly for portable equipment. This power unit is well designed and very neatly constructed, measuring only  $10\frac{1}{2}$  in.  $\times$ 6 in.  $\times$  4<sup>1</sup>/<sub>2</sub> in. overall, and contained in a black crackle case; price is £5 19s. 6d. complete. The Rainbow Radio Manfg. Co., Ltd., Blackburn, Lancs.

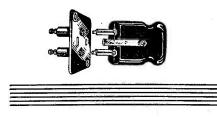
#### "THE 420 mc SUPERHET"

Three slight corrections are called for to G4LU's excellent article in our June issue. On p. 262, right-hand column, the first line in the second full paragraph should read "The tuning condenser consists of two 1-in. diameter brass discs. . . ." In the circuit diagram on p. 263, the IF transformers T1, T2 and T3 should be shown without iron cores, and the bottom end of T3 earthed down.

# **'BELLING-LEE' AERIAL SPARES**







# "T" STRAIN INSULATOR

Designed to take the feed from the centre of a half-wave dipole.

L333 in porcelain. Price each 3s. 3d. Y7713 80 ft. lengths of cadmium copper aerial wire. Price each 9s. 0d.

## BALANCED TWIN FEEDER

L336 75-85 ohm.

Per yard 7½d.

L334 65 ft. of L336 on reel, each 13s. 6d. Y7726 80 ft. lengths of L336, each 16s. 9d.

# TWO - WAY CONNECTORS

L607/PG 2-pin plug. each 2s. 10d. L607/S1 L607/S2 2-way sockets, each 6d. "Fouling pin" on plug provides non-reversability with socket S.I and reversability with S.2.

BELLING & LEE LTD

#### SWL REPORT SERVICE

The feature "Pse QSL" in our Short Wave Listener still retains the popularity it has enjoyed since first being introduced some 18 months ago. Each issue carries upwards of 40 requests for SWL reports, from transmitters throughout the world. If you want listener-reports on particular transmissions, please give us band(s), whether CW or 'phone, frequencies if CC, normal operating periods and direction or distance from which reports are wanted all on a separate slip headed "Pse QSL— Short Wave Listener," with the QTH for reports. This service is provided on the clear understanding that all useful SWL reports so received will be QSL'd by card.

Requests received as a result of this notice will appear in the issue of the *Short Wave Listener* dated October, due out on September 16.

#### DUAL POWER SUPPLY UNIT

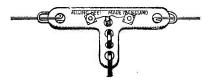
We have had on test for some time a new QRP power pack which has many useful applications both in the station and for portable operation. Its novelty lies in the fact that it is designed to operate either from 110-250v AC mains or from a 6-volt

car battery; merely by inserting the appropriate plug, either input condition is automatically selected. When run off an accumulator, a vibrator unit is brought in which then feeds the power transformer and rectifier valve. In either condition, the output is approximately 170 volts at 80 mA, fully smoothed—24  $\mu$ F of smoothing capacity is incorporated-and thus the pack has many obvious applications, particularly for portable equipment. This power unit is well designed and very neatly constructed, measuring only  $10\frac{1}{2}$  in.  $\times$ 6 in.  $\times$  4<sup>1</sup>/<sub>2</sub> in. overall, and contained in a black crackle case; price is £5 19s. 6d. complete. The Rainbow Radio Manfg. Co., Ltd., Blackburn, Lancs.

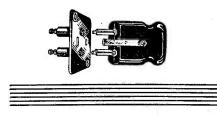
#### "THE 420 mc SUPERHET"

Three slight corrections are called for to G4LU's excellent article in our June issue. On p. 262, right-hand column, the first line in the second full paragraph should read "The tuning condenser consists of two 1-in. diameter brass discs. . ." In the circuit diagram on p. 263, the IF transformers T1, T2 and T3 should be shown without iron cores, and the bottom end of T3 earthed down.

# **'BELLING-LEE' AERIAL SPARES**







# **AERIAL SPARES** "T" STRAIN INSULATOR

Designed to take the feed from the centre of a half-wave dipole.

L333 in porcelain. Price each 3s. 3d. Y7713 80 ft. lengths of cadmium copper aerial wire. Price each 9s. 0d.

## BALANCED TWIN FEEDER

L336 75-85 ohm.

Per yard 7½d.

L334 65 ft. of L336 on reel, each 13s. 6d. Y7726 80 ft. lengths of L336, each 16s. 9d.

# TWO - WAY CONNECTORS

L607/PG 2-pin plug. each 2s. 10d. L607/S1 L607/S2 2-way sockets, each 6d. "Fouling pin" on plug provides non-reversability with socket S.I and reversability with S.2.


BELLING & LEE LTD

VOLUME VI

# CELESTION SPEAKERS

The new and special magnets used in the construction of the Celestion 5" and  $6\frac{1}{2}$ " speakers detailed below provide a degree of efficiency hitherto unobtainable with per-manent magnets. They represent the very latest method of speaker design and construction.

Chassis Model P6Q is also available as a Cabinet **Speaker** (size  $9'' \times 8'' \times 4\frac{1}{2}''$ ). The attractive cabinet is fitted with volume control. Cabinet finish in Green, Cream or Brown. Ask for Cabinet Model CTI15. Price  $\pm 2/17/-$  (without transformer), suitable for outputs 1-5 ohms; or, price  $\pm 3/3/-$ (with universal transformer). Suitable for all receivers.



Write for Brochure "S.W." It gives details of all Celestion Chassis and Cabinet Speakers,

Chassis Diameter	MODEL	Voice Coil Impedance (Ohms)	Pole Diameter	Flux Density (Gauss)	Total Gap Flux (Maxwells)	Peak Power Handling Capacity
5" 5" 6 <sup>1</sup> " 6 <sup>1</sup> "	P5Q P5T P6Q P6T	3.0 3.0 3.0 3.0 3.0	지수 있는 것 지수 있 지수 있 지수 있 " 지수 있 " " 지수 있 " " " " " " " " " " " " " " " " " " "	8,500 10,500 8,500 10,500	26,000 32,000 26,000 32,000	2W 2W 3W 3W


The Public are requested to order from their local Radio Dealer. Wholesalers are supplied by the sole Dis-tributors : CYRIL FRENCH LTD., High Street, Hampton Wick, Middlesex. Phone : KINgston 2240. Manu-facturers should please communicate direct with

Phone: KINgston 5656, 7, 8 and 9 **KINGSTON-ON-THAMES, SURREY** CELESTION LTD.,

# **GGYA**

#### WESTERN GATEWAY HEADQUARTERS FOR RADIO EQUIPMENT AND COMPONENTS

**G2BAR** 



ARTHUR

A.M.I.E.E.

EXTRA SPECIAL OFFER

Amplifier as illustrated, 20 watts output. Brand new and cartoned, U.S. Army Keyer TGI0. Valve line-up 2 65J7's, 2 6N7's, 2 6L6's, 1 5U4G. Original use as photo-cell amplifier and tone oscillator. Output impedance 4, 8, 15 ohms. Magnificent black crackle cabinet, 211<sup>4</sup> × 14<sup>4</sup> × 11", takes standard 19" × 8<sup>3</sup> rack panel. Input 100/110v 50/60 cps. Ideal for use as high gain mike senter. use as high gain mike amplifier or modulator. By introducing negative feedback and tone control circuit unit may be used as high fidelity radio and gram amplifier (circuit details available if required).

### £6-19-6

complete with valves and instruction manual, plus 10/- carriage. Auto transformer available for 210/230v 21/- extra.

A.M.Brit.I.R.E.

RADFORD

Telephone: 64314

Write to us for all your equipment and components. We offer you keen service and prices. Your order and enquiry dealt with same day. Η.

G6YA

28 Bedminster Parade, Bristol, 3

AUGUST 1948

#### RADIO CLEARANCES LTD. 27 TOTTENHAM COURT ROAD, W.I. MUS 9188 THIS MONTH'S SPECIAL AT A SPECIAL PRICE **B.C.22I FREQUENCY METERS**

We offer a limited supply of these meters, acknowledged the best of their class. Coverage 125 Kc/s-20 Mc/s, with xtal checks. Accuracy 01% or 25 c/s. They are in practically new condition, with valves (16K8, 265J7), xtal, and calibration charts. While they last at £8/19/6. Carriage 7/6.

TUNING UNITS. TNI6/APR4

These are beautiful 3-valve converters covering 38-95 Mc/s. Valves, R.F. 6AK5, mixer 9002, osc. 9002. I.F. Output, 10-12 Mc/s. They are mounted in cast all chassis, with 4-gang tuning cond. and split gear driven 100/1 slow-motion drive, with 3" scale calibrated in Mc/s. Power req. 6-3v L.T., 280v H.T. Pro-vision is made for automatic band sweeping by means of a 28v motor, with speed control. Dial, light and fuse. The whole is fitted in black crackle case ( $6\frac{1}{2} \times 8^{\circ} \times 13^{\circ}$ ), mounted on base 11"  $\times 8^{\circ}$ , with rubber bonded supports. We offer these, brand new, packed in original wooden cases, at £3/10/-. Carriage 5/-. Circuit and layout diagrams included, inside.

#### BENDIX RADIO COMPASSES, B.C.433G

**DENDIA RALIO COMPASES, B.C.433G** [5-Valve unit, incorporating D.F. section, and an 8-valve receiver, covering 171 mtes to 1,500 mtes in 3 bands. Receiver has 2 R.F. stages. Line up. ANT 6K7, RF1, 6K7, RF2 6L7, mixer 6K8, 1.F. 6K7, det. and AVC 6B8, output 6F6, rect. S24. D.F. section, loop amp. 6K7, Osc. 6N7, mod. 6SC7, loop AVC 6B8, output 2-2,051, 6F6 cath, foll. Rec. 1.F. 142 kc/s. Power used 250 D.C., 115v 400 c/s. Supplied com-plete with 2 compass units, remote control box, flexible drive, plug, and official instruction book. These receivers are brand new. The price £6/9/6, carriage and packing 10/- extra. Available separately, flexible drive cables 8/6, control boxs 15/-.

#### 6-VALVE REC. B.C.453

Line up. 125K7 R.F. 12K8 mixer, 2 IF's, 125K7, det. and BFO. 125R7. Output 12A6. Coverage 190-550kc/s, with 85kc/s. I.Fs. Size  $11^{\circ} \times 5^{\circ} \times 5\frac{1}{2}^{\circ}$ . These sets were operated 28v. Plug-in dynamotors Ideal for use as double superhets (the Q Fiver of Jan.QST). Supplied complete with valves, less dyna-motor, at the bargain price of 39/6. Postage 1/6 extra. We have available for these receivers, remote nuear for use as double superfields the Q river of ran.Q311. Supplied complete with valves, less dyna-motor, at the bargain price of 39/6. Postage 1/6 extra. We have available for these receivers, remote control boxes with 3 dials, VC's and switches at 4/6 plus 9d. postage, also the flexible drive cables (length 15 ft.), 7/6 plus 9d. Drive cables and control boxes, available only with receivers.

Unite Offer

Type 26, Brand New and Boxed Type 27, in good condition Type 25, in good condition	···• ···•	28/- 22/6 10/6	Type 24, in good condition 8/6 All supplied complete with valves and guaranteed. Postage 1/6 extra.

# Free Gifts !!!

We are including the following free gifts in all orders for Surplus Equipment this month. For orders over 10/-, we include 6 yards of 2 mm. Systoflex, for over 20/-, one pair of new U.S. Army Headphones, over  $\pounds 2$ , we send 3 Mansbridge condensers, 2 chokes and one pair of headphones. Over £5, 6 Mansbridge condensers, pair of headphones, 3 yds. of 10 mm. Systofiex and one EBC33. Over £10, we include one 3180, UHF Transmitter, complete, and 12 Mansbridge condensers.

#### SURPLUS EQUIPMENT IN STOCK

Type 10 rack mounted amplifiers with 500 Volt, 1ype 10 rack mounted ampiniers with 300 Volt, 200 m/a power pack, brand new at £12. 1154 Trans-mitters £8, Phillips PCR Receivers at £18 10s., BC603 Frequency Modulation Rec. for £7 10s., Condensers, 0-25 mfd., 2 kVW, 1/3d., 1 mfd., 250 VW., 6d., 2 mfd., 500 VW, 9d., 0-004 mfd., 1200 VW, moulded mica at 6d. each. H.R. Headphones at 8/6d., L.R. ditto for 3/9d.; S130 voltage Stabilizers 3/- each. All prices post free.

#### NEW EQUIPMENT STOCKED

We are stockists of the following makes, and will we are stockness of the following makes, and will supply Carriage free, and by return of post, for any sized order. Ayo, Belling-Lee, Brookes Crystals, S.G. Brown, Bulgin, Celestion, Denco, Gardners, Heavberd, Labgear, Muirhead, Morganite Resistors, Partridge Transformers, Parmeko Transformers, Pullin, OCCO Counted Budiageners De Elemente Policette O.C.C. Crystals, Radiospares, R.M.—Electric, Reliance, Rooa, Taylor, T.M.C.—Condensers, Variac, Varley, Wearite, Westinghouse, Weymouth and Woden.

Our catalogue gives complete details of all items stocked, dozens of surplus items, and new gear, this will be sent post free on request, write now, a post card will do.

### TORBAY ELECTRIC **43 COLLEY END PARK, PAIGNTON, S. DEVON**

# IMPORTANT NEWS !! AMERICAN MAGAZINES

We are pleased to inform readers of the "Short Wave Magazine" that the Government have appreciated the necessity for allowing technical magazines to enter this country from abroad.

We feel that the Government's decision is just, particularly with regard to the amateurs who have contributed so much to the development of radio communications. We therefore have pleasure in giving an abbreviated list of the radio publications that we handle, but would remind you that we are agents for all American technical publications, and shall be pleased to receive your enquiries :-

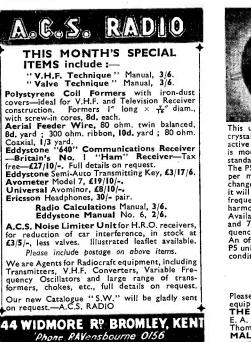
0 C T				25/- per year
Q.S.T.				13/- per year
C.Q				17/6 per year
ELECTR	ONICS			75/- per year
AUDIO	ENGIN	EERIN	4G	20/- per year
COMMU	JNICAT	10 NS	<b>.</b>	15/- per year
RADIO				22/6 per year
RADIO				25/- per year
	(All Post	Paid)		

Upon receipt of your order and remittance, we will Air Mail the Publishers in order to ensure that your first copy reaches you with the minimum of delay.

DALE INTERNATIONAL Publications Limited, 105 BOLSOVER ST., LONDON, W.1

Telephone: MUSeum 1023

VOLUME VI





This unit uses the well-known Q.C.C. Power type crystal, which is undoubtedly the most rugged and active crystal cut available for a mateur use. The crystal is mounted in our type U dust-proof holder, with standard 🛊 in. pin spacing, as illustrated above.

standard g in. pin spacing, as illustrated above. The PS unit has a temperature co-efficient of 20 cycles per megacycle per degree Centigrade temperature change. Used with a 6V6 or 6L6 type beam tetrode, it will give up to S watts r.f. output on the fundamental frequency and approximately 3 watts on the second harmonic in the Trittet circuit.

Available with fundamental frequencies in the 1.7, 3.5 and 7 Mc. bands for fundamental operation or fre-quency multiplying to any higher frequency band.

n official certificate of calibration is sent with each PS unit, giving the frequency under stated operating conditions to an accuracy of 0-025%. PRICES: Ground to your specified frequency in the above bands \_\_\_\_\_\_£1/17/6

Or ground to a frequency not specified by you but taken from our stock ... £1/12/6 Please note that all the leading dealers in amateur equipment now carry stocks of the P5 crystal unit. THE QUARTZ CRYSTAL CO., LTD. (Directors: E. A. Dedman, G2NH, N. H. R. Munday, G5MA, W. J. Thompson, G2MR), 63/71 Kingston Road, NEW MALDEN, SURREY. Telephone : MALden 0334

# SAMSONS SURPLUS STORES

AERIAL CHANGE-OVER SWITCHES, Type 77A. Operates from 12v-24v. Brand new, 7/6 each. Post 9d.

HEAVY DUTY CO-AXIAL CABLE. 30 ft. lengths, 72 ohms impedance, with 2 Pye female connector plugs, 8/6 each, post paid. Extra male and female connector plugs, 1/- each.

100 ASSORTED RESISTORS. All useful sizes from 1 to 5 watts. 17/6 per box, post paid.

A.M. RECEIVERS, TYPE R1355. Complete with 8 VR65's, 1 5U4G, 1 VUI20. Ideal for television construction. 35/-, carriage 5/-.

POWER SUPPLY UNITS TYPE 599A. Brand new. Primary 200-250v. Secondary 300v and 12v 5 amps. Complete with  $6 \times 5$  and S.T.C. rectifier. Pilot light, lead and plug. £3/10/-. Post 2/6. No C.O.D.

MASTER OSCILLATORS BY R.C.A. Frequency range 0-10 mc/s. Output sufficient to drive any P.A. Uses 807 valve in extremely stable circuit. Very accurate dial calibrations with unique dial mechanism. Metering of doubler or buffer stages, grid current included. Housed in solid cast case with shock absorber mountings. Supplied brand new with accessories including valve and operating manual. All in carton as from makers. £6/10/-. Carriage 5/-. No C.O.D.

SPECIAL OFFER of strong, British-made wire cutters in fine tool steel. Brand new, 3/6 per pair. Post 6d.

CANADIAN MARCONI POWER UNITS, TYPE Z12. Brand new. Input 12v D.C., or 100/ 250v A.C. Output 240v 65 m.a. With rectifier and vibrator. Completely smoothed and rectified. £3/10/-. Carriage 2/6. No C.O.D.

Tel.: PAD 7851

169-171 EDGWARE ROAD, LONDON, W.2 125 TOTTENHAM CT. RD., LONDON, W. Tel. : EUS 4982

All orders and correspondence to our Edgware Road branch, please.

AUGUST 1948





### BEST BUY AT BRITAINS

WIRELESS SET No. 19 Mk. 3. Consists of the following transceiver for 2/8 Mc/s, ditto for 235 Mc/s, and intercom amplifier. These are complete with power pack for operation from 12v accumulator, aerial variometer headsets and all connecting cable, and the outfit is absolutely brand new and complete with all 15 valves. Just the thing for trawlers, yachts, or the ham-shack. Complete with installation and operating instructions. The 2/8 Mc/s transceiver operating instructions. The 2/8 Mc/s transceiver sends or receives MCW, CW, or telephony. PRICE

201-1-, plus £1 carriege. WAVEMETER TYPE W1191. The British BC221 100 Kc/s to 20 Mc/s in eight ranges. Output CW or modulated accuracy better than 0-1%, battery operated. Complete with all valves, crystal, spare set of unknown Absolute human down in complete certain of valves. Absolutely brand new in transit case. PRICE £5/19/6 plus 10/- carriage. Still available R1155. Tested and complete with all

valves in good condition. A good communications receiver at a reasonable price. PRICE £8/8/- plus 10/- carriage.

RECEIVER 1132A. Brand spanking new in maker's original crates. Freq. coverage 124 to 100 Mc/s. Complete with 10 valves. S-meter in handsome metal

Complete with 10 valves. S-meter in handsome metal case with slow-motion dial, power supply required 200c HT 6v LT. A really first-class UHF communica-tions receiver for only £4/19/6 plus 10/- carriage. The circuit diagram is printed inside the receiver. **POWER PACK TYPE 3**. This is the exact power pack required for the 1132A. For AC mains operation. Meters for HT volt and HT current. All smoothing condensers are paper block in good condition, each one tested. PRICE £2/15/- plus 5/- carriage. This item would be quite a suitable power pack for 1481,

R1155, and most other types of communications receivers.

**R3090.** Complete in case, size  $12^{"} \times 8^{"} \times 12^{"}$ , con-tains the following valves : 4 SP41, 2 6J5, 1 EB34m, 2m EA50, 2 CV6, 1 motor generator. Numerous relays, pot-meters, resistors, etc. The generator, which is complete with all gears, etc., can be readily converted to a small motor for AC or DC operation. This is really genuine bargein at only 19(6 five 5) This is really genuine bargain, at only 19/6 plus 5/-carriage and packing. Get one now while stocks last.

MAKING A SCOPE ? Test set 74 is the ideal unit for this purpose. It works straight off the mains and we can supply detailed instructions for making a good we can supply detailed instructions for making a good scope. Details as follows: Size of case,  $18^{\circ} \times 12^{\circ} \times 9^{\circ}$ ; contains 3" tube VCR139A, I HVR2A, 5 SP61, I CV6, I 6Q7, I 6J5, I EA50, I 5Z4. Complete with the necessary mains supply and smoothing, etc. All instruments tested before despatch. PRICE with full instructions £6/10/-, or less instructions £5/10/- plus 15/- carriage.

INDICATOR UNITS TYPE 182. Contains 6" CRT VCR97. Also 8 valves, 3 EF50, 1 5U4G, 4 SP61, 13 volume controls, etc., etc. The tube, although slightly persistent is O.K. for television or scope. Amazing bargain at 39/6 plus 15/- carriage.

THIS MONTH'S SPECIAL OFFER. Indicator unit type 62. Size 9" × 12" × 18". Contains VCR97 tube (non-persistent), 16 SP61, 2 EB34, 2 EA50, 16 pot meters, Muirhead dial, 117 Mc/s crystal, various switches, knobs, transformers, etc. To callers only, £2/19/6.

Note : All C.R.T.'s will be demonstrated to callers.

More Bargains by ELECTRADIX FREQUENCY METERS. Nalder & Crompton 230v, 4" dial, panel mounting, 2-scale, 40/60 cycles and 320/480 cycles, £7/10/-. Portable model £9/10/-.

**POWER OPERATED RELAY**, to make or break mains current up to 20 amps, for controlling lights or power; can be operated from 5 to 6 pocket cells, 5/-.

RATCHET GEAR DRIVE, magnet operated, selector drive unit. New, exceptional bargain, 4/6.

**MORSE KEYS.** A solid job for the transmitter, bakelite base  $3\frac{1}{2}'' \times 1\frac{3}{4}''$ , insulated arm and large knob, heavy adjustable contacts, smooth action, beautifully



mode, with insulated cord and jack plug, 21/-. We have also a lighter model to similar design with brass arm and insulated knob (as illustrated) without cord and plug, 15/-.

WIRELESS CONTROL UNITS, ex-R.A.F., contain Yaxley switch and knob, connection strips, fuse and holder, coil socket and connections, 2/6, postage 9d. Larger model with 2 Yaxley switches and pilot lamp, 4/-, plus 1/- postage.

LAMPS. 12 voit 12 watt Standard B.C. 1/6 each, 15/- doz.;  $\frac{1}{2}$  watt 230 volt Neon lamp, 3/6, postage 9d.; 5 watt Standard Neon, 3/6, postage 9d.; G.P.O. pattern panel signal lamps with red glass top, 2/-PARCELS. 10 lb. useful oddments for the junk box. All clean, dismantled from Government and other surplus apparatus, 7/7 post free. (Not for Overseas buyers.)

Please include postage for mail orders ELECTRADIX RADIOS 214 Queenstown Road, London, S.W.8 Telephone: MACaulay 2159 We have pleasure in announcing many purchasers of our "Home Constructed Sound and Television Receiver," made up from X.A.M. Radar equipment, now have them completed and are thrilled with the performance of this remarkable outfit.

We are still in a position to supply everything needed to enable you to build this delightful set for the sum of £23, including carriage and packing. Send for particulars. Circuit diagram can be purchased separately

Circuit diagram can be purchased separately for **7/6.** 

**Power Supply** for the R1155. Complete with amplifying stage, only requiring a loud speaker. Input 200/250v, 50 cycles. In grey crackle case, with leads and Jones plugs. £4/15/-.

Power Units. Input 200/250v, 50 cycles. Output 200v at 60 mA. D.C., filtered and smoothed, and 6-3v 3 amps A.C. Suitable for any receiver, etc. £3.

Ex-R.A.F. 27-ft. sectional steel masts. These are cigar-shaped masts of exceptional strength, being approx. 3" at top and bottom, and 5" in the centre. Rope guys are included, and the mast packs into approx. 9 ft. for transport. Ideal for rotary arrays. **£3.** 

arrays. E3. We have a very good line in partly stripped power unit cases, which still contain the following useful articles :—13 fixed resistors, 1 variable resistor, 14 condensers, including 3 high voltage, 3 LF. chokes, 8 valve holders, all mounted on a very accessible chassis, and the whole sliding into a well-made and well-ventilated cover. This bargain cannot be repeated when stocks are exhausted. This unit measures  $12^{\prime} \times 84^{\prime} \times 74^{\prime}$ . A gift at 7/6, plus 2/6 postage. Send for General Lists.

THE TRADING POST 40 South Ealing Road, W.5 Phone: EAL. 5903.

### USED COMMERCIAL EQUIPMENT (NOT W.D. SURPLUS)

WEBB 100-WATT TRANSMITTER, Phone and CW, 7mcs Xtal control, 6C5 CO, 807 Buffer, 2-807 in p/pClass C. Built-in modulator and GU50 power supplies, in enclosed rack  $19^{\circ} \times 13^{\circ} \times 3^{\circ} 6^{\circ}$  high ... £30

DISTRENE DIPOLE CENTRES, to take 1' rod elements and transmission line, self-supporting and waterproof, Perspex window 7/6 .. • • MARCONI-REISS Transverse current microphones, marble cased ... 17/6 . . ... . . SPECIAL E.M.I. 10-valve RECEIVERS, long, medium and two short-wave bands, complete chassis £15 PANEL LIGHTS by Drake of Chicago, white or red 2/3 TWO ONLY, super BC 342 Receivers, modified RF and Xtal filter, Noise Limiter, S Meter, built-in 1000kc Oscillator and power pack in crackle cabinet  $21'' \times 15'' \times 10\frac{1}{2}''$ , with louvres and lid £30 each VALVES. DET12 (list £7) £3, DA30 12/6, U18 10/-, GU50 15/-, GU1 14/-, AL60 8/6, KT66 10/-, 807 9/6, 6Y6 7/-.

Wavemeters, Signal generators, Transformers, Chokes, pickups, speakers, microphones and stands, etc., etc., in large quantities; send for list, specifying your requirements.

The above prices do not include carriage, extra in all cases.

### GENERAL SOUND & VISION CO. 142 WESTMOUNT ROAD, ELTHAM, S.E.9 Telephone : ELT 6050



We specialise in supplying complete kits and individual component parts for all circuits described in this journal.

PETO SCOTT. All Dry Portable 4-valve 2-waveband superhet in neat wooden cabinet fluished in leatherette. Overall size 10 in.  $\times 12\frac{1}{2}$  in.  $\times 4\frac{1}{2}$  in. Weight of receiver complete with batteries  $14\frac{1}{2}$  lb. £15 18s. 8d., or on H.P. TERMS Deposit £3 3s. 9d. and 12 monthly payments of £1 3s. 11d.

POCKET VOLTMETER, moving coil, ranges 0/15 and 0/250 volts, D.C. (ex Service), 18s. 6d.

CHASSIS, PANELS, etc., made to your own specifi-cation. (Black Ripple, Plated or Natural Finish.)

ALUMINIUM CHASSIS (22-gauge), 8 in.  $\times$  6<sup>3</sup>/<sub>4</sub> in.  $\times$ 21 in., undrilled 5/-, drilled to own specification at extra cost.

H.B.L. 2-VALVE S.W. KIT. A simple-to-build and efficient battery 2-valve short-wave receiver, covering 12 to 80 metres. Complete kit of components, chassis, £3 14s. 6d. coils, valves and full instructions.

Send 2<sup>1</sup>/<sub>4</sub>d, stamp for our Brochure of Kits, Components, etc. Also details of our Practical How-to-Build-it Books, complete instructions and designs for the HOME CONSTRUCTOR.

### HENBEST BROS., LTD. Dept. S.M.

26 Green Lanes, London, N.13

Telephone : BOWES PARK 6289

### WHAT OTHER RX GIVES YOU ALL THESE FEATURES AT **MODERATE COST ?**

# Model 848

Operates from 110/250 volts A.C. Mains or 6-Volt Car Battery.

8 Valves

Separate Osc.

#### Push-Pull EL.32's.

• 4 Wave ranges. 10-20 M., 19-34 M, 33-98 M. 200-570 M.

6 Section Tuning Condensers.

Available in Chassis form, or as a Console or Table Model.

Write for particulars to :---

R.F. Stage.

RAINBOW RADIO MFG. Co., Ltd., Blackburn.

### SMALL ADVERTISEMENTS

#### TRADE ADVERTISEMENTS

9d. per word, minimum charge 12/-. No series discount: all charges payable with order. Insertions of radio interest only accepted. Add 25% for Bold Face (Heavy Type). No responsibility accepted for errors.

ELECTRIC Bulbs, any voltage, any amperage, any type, promptly available.—Suplex Lamps, Ltd.. 239 High Holborn, London, W.C.1. HOLborn 0225, 4543.

**QSL** CARDS AND LOG BOOKS. APPROVED BROS., PRINTERS, ELLAND, YORKS.

EDDYSTONE Short Wave Radio. Stratton & Co. Ltd. are now in a position to consider applications for a limited number of registered dealerships in areas not already covered. Applications are invited from expert and enthusiastic short-wave specialists at home and abroad.—Write Stratton & Co. Ltd., Eddystone Works, Alvechurch Road, West Heath, Birmingham, 31.

MATEURS only. New type coil-winding giving Aimproved performance. Signal and IF coils wound to your requirements. Quotations on request.-H. H. Sharratt, 49 Harold View, Leeds, 6,

SMASHING PRICES, MOVING COIL METERS 3/9, CHOKES 1/-, NEONS 1/-, GENERATORS 4/6, VALVES 1/6. HUNDREDS OF NEW BARGAINS, STAMP FOR LIST—JACK PORTER LTD. (RADIO), 22/31 COLLEGE STREET, WORCESTER.

CLEARANCE Sale: new components at bargain prices. Vol. controls, chassis, speakers, coils, pickups, ganged condensers, transformers, knobs, switches, etc. Bargain hunters send S.A.E. for list.-Adams, (G2YN), Radio Works, Wilton, Salisbury.

BARTON'S. R.C.A. AR88LF, £45. Type 62 Viewing Units with VCR97 Tube and 20 valves, £4. American APN4 Loran viewing units with 5 C.P.I. £4. American APN4 Loran viewing units with 5 C.P.I. tube and 26 valves, and 100 kc crystal, etc.,  $\pounds 4/10^1$ . Loran receiver with 16 valves, rectifiers,  $68^{+5}$ , etc., and IF strip,  $\pounds 2/15/-$ . BC433G Radio Compass, 1600– 200 kc, brand new,  $\pounds 5$ . Transmitter Tuning Units T.U.7B, &B, 5B, etc., 10<sup>1</sup>-, post 2/-. Ouantity cheaper. Type 6E viewing units, brand new,  $\pounds 2/15/-$ . Type 7 Strobe Units, contains 230v 50c power pack, 300v 100mA, 6-3, 4a and 5 EF50's, and EH50, brand new,  $\pounds 2/10/-$  Ex-U.S.A. Panoramic/Adaptor, 450-470 kc input, also usable as an oscilloscope, brand new,  $\pounds 8$ , with all valves and Tube. Transformers 230-115v, 250w,  $\pounds 1/5/-$ . Send for list.—Barton, 41 Bedminster Down Road, Bristol, 3.

CALL Book. Complete list of Hams throughout the world, 10/-, plus 9d. postage. Radio Handbook, latest edition, 17/6, post paid. Order now, the above are in stock. CO—the Amateur magazine published in are in succe, counce Amateur magazine published in the U.S.A., subscribe now, only 17/6 for 12 large monthly issues.—Dale International Publications, 105 Bolsover Street, London, W.1.

PLEASE note new address for Xtals. 4 mc Thermo PUnits, 1/3; 7275-7290 Thermo Units, 4/-; 7275 and 7290, Mounted, 2/-; 7275 and 4 mc Blanks, 1/-, SX27AD Rx., £15. R.C.A. Mod. Transformer and Mains Transformer 2000-1500-2000, £12 pair. -GW3AX, S. Thomas, Roseland, Kittle, Bishopston, Swansea.

WIND your own IF's, chokes, coils, on a KAYNITE wave-wound coil winder, 50/- (carr. 2/- extra). Stamp brings particulars from Richard Sheargold & Co., Sunbury-on-Thames.

#### SMALL ADVERTISEMENTS

TRADE-continued.

COIL WINDING. WE ARE ACTUAL MANU-FACTURERS OF ALL TYPES OF TRANS-FORMERS FOR CONVERSION OF SURPLUS SERVICES EQUIPMENT FOR AC OPERATION. MAINS TRANSFORMERS FOR BC348, 36/-; BC221, 30/-; BC33/454/455, WITH ADDITIONAL 6V WINDING FOR CONVERTER, 38/6. NO ALTERATION TO FIL. CIRCUITS. TRADE EN-QUIRIES INVITED.—G6VS, CARLTON COIL-WINDING CO., CARCO WORKS, CHURCH ROAD, BIRKENHEAD. ROAD, BIRKENHEAD.

ALUMINIUM chassis and panels any size plain or punched for valveholders, etc., from 3/9. Prompt delivery. Precision built superhet coil packs, 3 wave-band, aerial and oscillator type, 37/6. HF stage type, £3. Data sheets on request. 465 kc IFT's, 15/6 pair.— E.A.D., 13 Bence Lane, Darton, Barnsley.

WE now offer in addition to our famous "Home Television" Receiver Circuit SRC5 the following, using low cost ex-WD surplus. SRC8, special Long-Range Television Aerial : SRC9, Unique Television Signal Generator ; SRC10, Conversion Unit for 12-in. C.R.T. (surplus), for SRC5 ; SDS5, Layout Diagram and components list for SRC5. All at 5/- each. In sets of 5, £1.-B. W. Stevens, 122 Bath Road, Hounslow, Middx. Middx.

Moving Coll MicroPhones with "press-to-inalk" switch, each with one pair moving-coil headphones, cord and plug. Brand new, boxed, 4/6. Post 9d, SELSYN MOTORS for remote control of your beam aerial. Precision-made with ball bearings, weight 4 lb., torque 11-in.-lb. Three required per set (Transmitter, Beam Repeater, Indicator Repeater). Work direct from 230v AC mains (in series). Brand new in sealed tins with instructions, per set of 3 motors, £3/10/6, post free.—Logan Radio, 1 West Alley, Hitchin, Herts.

BC348<sup>Receivers, as new, £14/10/-.</sup> Post 10/-. BC433<sup>Receivers, as new, £14/10/-.</sup> Post 10/-. extra. Good range of first-class G.E.C. Meters. Send S.A.E. for lists.—Radio Sales (Luton), 55 St. Mildreds Avenue, Luton.

BC348Receivers, as new, £15/10/-, plus carriage. Muirhead Dials, complete, new 0-180°, 12/6. Send S.A.E. for lists.—Radio Repairs Unlimited, 381A Dunstable Road, Luton.

FLASH ! We are extra pleased to announce the most important news of the year. We can now supply brand new and guaranteed for twelve months the famous Eddystone "640" Communications Receiver at the amazing price of £27/10/-, and more important, and more properties are available. Write too, generous hire-purchase terms are available. Write at once.—Southern Radio & Electrical Supplies, 85 Fisherton Strect, Salisbury, Wilts.

VALVES, new and unused, ex-Govt. stocks, and prices as advertised. Electrolytics. B.E.C. 450 volt, Metal can, 8 mF, 2/9. 8×8, 3/6. 8×16, 6/-. 16×16, 7/-. Television coils and chassis. Also Aerials. Send S.A.E. for list.—A.G. Supplies, (Mail Order), 90 Melrose Avenue, Mitcham, Surrey.

BC221 Freq. Meters, £7/10/- each collected. Plus 10/- carriage canvas case.—G5CP, 33 Manley Road, Sale, Manchester.

AMERICAN valves. New, boxed. 807 ceramic, 9/- ; 6SNTG, 7/-, S.A.E. Full List.—Stansfield, Aireworth Terrace, Keighley.

'S and LOGS by MINERVA. Always new and QSL'S and LOGS by MINERVA. Always new and Attractive designs. Samples from Minerva Press, Elm Park, Essex.

### TRANSMITTERS

TYPE 41

This compact and efficient transmitter is proving extremely popular. It attracted favourable attention at the Amateur Exhibition (see also Wireless World, January, 1948), and we have received some very complimentary reports on its performance from our customers.

It has two stages, consisting of C.O. in tritet circuit, providing four operating frequencies from one crystal, inductively coupled to 807 operating as P.A. on all bands. Facilities provided for keying, metering, and modulating.

Completely wired and tested with set of coils for one band, but less values and crystal,  $\pounds 6/10/$ -.

Extra coils, valves, etc., can be provided as required.

A model is also available incorporating power pack and is supplied with rectifier, and a set of coils for one band, but less R.F. valves and crystal, £12/10/-.

MAINTENANCE AND CONSTRUCTION

We undertake the overhaul, modification of existing gear and will construct special equipment to order. Quotations provided upon receipt of details.

Our lists are available, giving full details of the above and other items of interest.

Radiocraft Ltd

I CHURCH ROAD . UPPER NORWOOD LONDON · S.E. 19 'Phone : LIVingstone 4787

### SHORT WAVE (HULL) RADIO G5GX

SECTIONAL METAL AERIAL MASTS 33 feet (provision for use as vertical half-wave on 20 metres) with guy wires, pickets, halyards, insulators, etc. Complete in canvas carrying bag. One for  $\underline{13}/10/-$ . Two for  $\underline{16}/10/-$ . Four for insulators, etc. Comple One for £3/10/-. Tw £12/-/-. Carriage free.

BEAM INDICATOR UNITS COMPLETE 2-in. dial, £1/-/-, plus 1/- postage. 3-in. dial, £1/5/-, plus 1/- postage.

#### RECEIVERS

	a) Eddystone 640's, now				£27/10/-
			***		£37/10/-
(c) SX28's from		····	•••		£38/-/-
(d) 1155's from			26.3 .		£5/-/-

#### TRANSMITTERS

TRANSMITTERS (a) 25/50 watt C.W. de luxe model in cabinet— only needs a key and aerial. Complete with crystal and coils for 80, 40, 20 and 10 ... Price £22,10/-(b) 25/50 watt C.W., Type 25GS, complete with crystal and coils for 80, 40, 20 and 10. Price £15/-/-(c) 10/20 watt Phone and C.W. midget Tx with crystal and coils for 160 and 80. In cabinet. Price £18/10/-

(d) 10 watt C.W. transmitter with crystal and coils for 160, 80, 40. ... Price £10/5/-

All the above are complete with power packs. Further details supplied on request.

> SHORT WAVE (HULL) RADIO 30/32 Prince's Avenue, Hull Telephone : 168

### **SUPERB OFFERS!**

GEC (Canada). Portable Power Units, specified for 19 Set and other RX, TX, etc. Brand new in sealed makers' waterproofed cartons. Carriage paid, 45/-.

WESTERN ELECTRIC (U.S.A.). Antenna Relay Units, type BC-442-A, inc. current meter, relay, etc. Brand new in makers' sealed cartons. Carriage paid, 15/-.

Other exceptional offers include Antenna Tuning Units, type BC-306, A and B (GEC-USA) and TU-6, 7, 8, or 9's, at 7/6. Further brand new lines, Wearite IF's 465 Kc/s, 7/6 each; HMV(EMI) 5'', 2:5 ohm L.S., superb sensitive job, ideal for S.W. receivers, brand new, 15/-, by post 1/- extra.

Detailed description of the above is included in our Monthly Bulletin, sent upon receipt of a  $2\frac{1}{2}$ d, stamp—contains a host of upto-date lines at keen prices. Receivers, Transmitters, Components at sold to-day for

to-date lines at keen prices. Receivers, Transmitters, Components, etc. Send to-day for your copy! Home, Export and Trade Inquiries receive prompt attention. Telegrams : "Jonrad," Macclesfield.



JOHNSONS (RADIO SPECIALISTS) MACCLESFIELD. CHES.

HERE IS GREAT NEWS! YOU TOO CAN NOW BE THE PROUD POSSESSOR OF A BRAND NEW EDDYSTONE "640" FOR THE REMARKABLY LOW PRICE OF £27/10/-.

This superb model has already earned a fine reputation from Amateurs everywhere. Real DX with ease of operation. Built to exacting instrument standards.

No need to pay ready cash—send to-day for special descriptive leaflet describing this wonder model and how you can spread payment over a period of twelve months. Write to Johnsons to-day !

We despatch to any part of the British Isles. Overseas amateurs' inquiries given prompt attention. Immediate delivery. Specialist Agents for Messrs. Stratton & Co., Makers of "Eddystone" Short Wave Receivers and Components.



SMALL ADVERTISEMENTS

TRADE-continued.

 $\begin{array}{c} G200's. \ 6AC7, \ 6SA7, \ 6SG7, \ 6SH7, \ CV18\\ (RK34) \ 12SG7, \ 12A6, \ 12C8, \ 12SR7, \ 12SK7, \ 6/c \ a.; \ KTW61, \ 6D6, \ VR65A \ (SP41), \ VR65 \ (SP61), \ VR137 \ (RL16), \ 41MPT, \ 12-volt \ 4-pin \ Vibrators, \ 5/- \ each; \ 6K7, \ 6K8, \ 9/6 \ ea.; \ VR150/30, \ 10/6 \ each; \ Button \ base \ 9006, \ 6/6. \ 6J6, \ 6AC5, \ 6C4, \ and \ PT15's, \ 12/6 \ ea. \ 1, \ and \ base \ 9006, \ 6/c. \ 6J6, \ 6AC5, \ 6C4, \ and \ PT15's, \ 12/6 \ ea. \ 1, \ and \ base \ 9006, \ 6/c. \ 1, \ and \ base \ 1, \ base \ 1,$ 

#### **READERS' ADVERTISEMENTS**

3d. per word, min. charge 5/-, payable with order. Box numbers 1/6 extra.

 $1155^{6F6}_{NL}$  etc., £15. R.208, fitted bandspread, S-meter, NL, 10-60 mc, £15.—G3AZJ, 55 Browning Way, Heston, Middx.

SELLING UP. Everything from recording gear to organization of the second second

WANTED: 230 AC power pack for Collins TCS12 Tx/Rx. Rectifier type not rotary gen. Must be in first-class condition. State price, etc.—Box 337.

HUNTS All-Wave Signal Generator, Type 4002, little used. Offers? E. & V. 250v Megger, as new, £8.—F. Myers, 43 Cross Flatts Avenue, Leeds, 11.

SELLING up ! New 1155, £12/10/-; Amplifier, Smike, 10-in. Speaker and power pack, £12; Test Set 74, modified as oscilloscope, £8; Wavemeter, Class-D, for 6v AC, £5; 19-in, rack, 63-in. high, £3; or offers the lot. S.A.E. for details and other lists, or call—Daileder, Rebels Lane, Southend.

W1191 Frequency Meters. 100 kc-20 mc, 8 bands attenuator for Rx alignment, 1000 kc Xtal, CW or MCW, Pierce oscillator to radiate any xtal freq. New, unused, spare valves, in transit case, £9/9/-. C.W.O. Carr. Paid. Why Pay More.--G3ADD, 13 Derwent Avenue, Headington, Oxford.

HALLICRAFTERS S.20 in excellent condition, also 2-stage pre-selector, sell together or separately. Receiver price £20 or £25 the two delivered to nearest railway station.-G3HL, Tregear, Sunnydale Estate, Hinckley, Leicestershire.

TWO 813's, PT15, others; 3-rack chassis 30 ins.  $\times$ 9 ins.  $\times$  12 ins. crackle panels; mains trans. : 800-0-800, 500 mA, 6·3v 6a, 4v 10a; 150 other components, all good condition. Swap lot for Army 12 Set plus £5, or sell lot, first over £25 secures.—Write L/Cpl. Henderson, 2 Sqn., 3 T.R., Royal Signals, Catterick Camp.

WANTED: B2 Rx/Tx complete, or individual units. State price and condition.—Box 339.

HAMBANDER in new condition. Used few days only. £17/10/- for quick sale. Owner needs cash urgently. Also unused T55, 150-watt triode, £2.— Box 338.

EXCHANGE. Hammurland Super Pro Rx, 16-valve, plus 2-valve rectifier, power pack, 5 wave bands, crystal selectivity and phasing, band-width control, BFO, noise limiter, AVC switched, S-meter, etc. Perfect condition. For medium Power Tx. Complete, or offers invited.—Box 340.

#### SMALL ADVERTISEMENTS

READERS'-continued.

GEAR ideal for Ham just starting. 20-watt CW crystal-controlled Tx, 2-valve mains Rx, all constructed first-class components, ex-R.A.F. wavemeter etc. S.A.E. Details of cheap sale as QRT.—G3DCW, 294 Wellington Road North, Stockport.

NEW Radiovision two-stage preselector, 3.5 to 28 mc bands, self-powered, tremendous gain. List 16 gns., accept £9. Oscillator Type 145 with power pack complete, new tubes, fine condition, £6/10/-. Carriage extra on both.—GW8NP, 46 Inglefield Avenue, Heath, Cardiff.

SALE. BC.348R fitted 230v. power pack, N. Limiter, S-Meter, as new and unused, £32. R1481, separate power pack, tuning meter, for Five Metres, £9. Radio-Aid Oscilloscope, less tube, brand new, £17. Quantity of small parts. Send for list.—Box 341.

XTALS. New, in holders, 4 to 6 mc, for re-grinding, 22/- each, or £1 per dozen. As above but with output in 14, 21, 28 or 144 mc band, 3/6 each. Eddystone frequentite Tx coil bases, fitted 5 banana plugs, 1/- each. Genuine polystyrene  $\frac{1}{2}$ -in. dia., 3-pin plug-in coils, wound 4-6 mc, 3 for 1/-. One pair 803's, new, unused and boxed, offers. Class-C Wavemeters, circuit, compensation chart, spare valve, as is, 35/-, carriage 6/-.-G4DC, 63 Erlanger Road, London, S.E.14.

SALE. Eddystone "All-World Battery Two," valves, 3 coils, 'phones, nearest £5. Few T.3180 miniature SW Transmitters, comprising midget 1-5v triode in oscillator circuit, dipole aerial, battery box, telescopic aluminium mast 71-ft. (suitable beam elements), at 12/6 each. Few 6L6GT, 6B4G, at 6/- each. Wanted :---Modified AC BC348, Class-D Mark II wavemeter, or similar.-Box 342.

A VO Model 40, needs few small reps. before using, bargain £5. 4-band coil units, cover 10, 20, 40 and 80 metre bands, new, 3/9. Valves from 1/- ea. Other Ham surplus at ridiculous prices. Send for List.— Box 361.

MILLEN "Rg'er", with 6, 10 and 20-metre coils. Boxed as new, with spare 6AK5. Best offer over £15.—Box 343.

R208<sup>receiver,</sup> excellent condition, £9. Sundry Valves, 4 and 6 volt, 5/- each. List free.—Scarr, Hailgate, Howden, Goole.

WHAT offers? R103 complete, speaker, power pack, spares. MCR1, complete less power pack. Crystals, mounted, 4 and 5 mc, all new. Several Keys.—G2LI, 19 Cardinals Walk, Hampton, Middlesex.

WANTED—S36 receiver, cash or exchange AR88LF with cash adjustment.—Box 344.

MCR1 for sale. Complete with coils, 'phones, pack, Just professionally overhauled, £8, Write:—Horsfield, The Malt House, Willersey, Broadway, Worcs.

VFO Type 37 Oscillator/Transmitter, 20-80 mc, 807 Type 392 Power Unit for Type 145, £5. Offers considered. London.—Box 345.

 $\begin{array}{c} R1155 \\ \text{speaker, new front panel, $\pounds 20.-J. P.$} \\ \text{Gaskell, The Fields, Lower Peover, K nutsford, Cheshire.} \end{array}$ 

CNY1 volt DC/AC Rotary Converter. Transformer 115/230 volts, 2 amps. Must sell-no reasonable offer refused.—Box 346.

WANTED.—Details and circuit diagrams, etc., for BC.375E 150-watt transmitter and BC433G Bendix Radio Compass.—Box 354.

# MORSE CODE TRAINING

The Candler System of Morse Code Training has been demonstrating its value for the past 35 years.

Each CANDLER SYSTEM Course (JUNIOR for Beginners--ADVANCED for Operators) is arranged in a series of 10 progressive lessons which are fascinating, instructive and practical. They teach you the most vital principles of telegraphing technique, the fundamentals of successful, efficient accurate and speedy Receiving and Sending of the Morse Code


### RADIO AMATEURS AND W/T OPERATORS

are invited to send for the

CANDLER "BOOK OF FACTS" It gives full details of all courses. Sent free. No obligation.

Courses supplied on Cash or Monthly payment terms.

THE CANDLER SYSTEM CO. (55 S.W.) 121 Kingsway, London, W.C.2 Candler System Co., Denver, Colorado, U.S.A.



# U.S.A. TUNING JUNITS TU5B

A full range of the famous TU series now available -All new and in perfect condition.

- 2	Type	Frequency	Price	Carr. & pkg.
3	TU5B	1.5-3 Mc/s	17/6	2/6
1	TU6B	3-4.5 Mc/s	1	
1	TU8B	6.2-7.7 Mc/s		
1	ru9b	7.7-10 Mc/s	- 15/-	2/6
3	TU10B	10-12.5 Mc/s		
3	TU26B	200-500 Kcs	)	
		< ". e 00/10	100	0 1 10/>

Or a set of the 6 units for  $\pounds 3/19/6$  (carr. & pkg. 10/-) For the crowded amateur bands you need a VFO— See QST for instructions on converting the TU5B to a super VFO !

★Post orders to 3 Robert St., Hampstead Rd., London, N.W.I



#### BARNES RAD-ELEC & WHOLESALE CO.

Postal : 2 Elmdale Road, Penn (Wolverhampton) Callers : 12 Pipers Row (Central) By stations

Bargains by the thousand; send for Lists and R1116 all-wave receiver leaflet (enclose 3d. in stamps): 4 mfd 2000V condensers 12/6; Ferranti LF 6:1 Transformers (fine job) 7/6; Electro Block condensers 16 mfd 750V 10/- bargain; R1116 aerial and DF pluss 1/9. micropack 2 mfd 425V condensers 1/6; 1:5V telephone batteries 3 for 2/-; 12 for 6/-; 10-valve receiver (mains) units in fine case (less valves). 9 in  $\times$ receiver (mains) units in fine case (less valves), 9 in.  $\times$  8 in.  $\times$  14 in. about 150 components, 25/; 9 ft. long heavy braided 4 leads  $\frac{1}{2}$ -in. diam. 5/6; new L.R. 'phones (wide bands) cheap at 6/-.

COULPHONE RADIO "The Return-of-Post Mail Order Service" 58 DERBY ST., ORMSKIRK, LANCS. 3-VALVE R.C. AMPLIFIERS, complete with three IT4 valves. Brand new. 22/6, post paid. EDDYSTONE 640 COMMUNICATIONS

RECEIVER. Now reduced to £27/10/-, carriage paid. UNDRILLED POLISHED ALUMINIUM CHASSIS. 16 S.W.G., 3° deep.  $10^{\circ} \times 6^{\circ}$ ,  $10^{\circ} \times 8^{\circ}$ , 8/6;  $12^{\circ} \times 9^{\circ}$ , 10/6;  $14^{\circ} \times 9^{\circ}$ ,  $16^{\circ} \times 8^{\circ}$ , 11/6;  $20^{\circ} \times 8^{\circ}$ , 12/6, post paid.

Send 21d stamp for 32-Page Catalogue.

# H.A.C.

Short-Wave Equipment

Noted for over 15 years for Short-Wave Receivers and Kits of quality

One Valve Kit, Model "C" Price 20/-"E" ,, 43/-Two \*\* \*\* These kits are complete with all components, accessories, and full instructions. Before ordering send stamped addressed envelope for descriptive catalogue. Note new sole address :-

"H.A.C." SHORT-WAVE PRODUCTS (Dept, VIC.) 66 New Bond St., London, W.1

230 Volt B.T.H. Power Selsyn's type SM. Rotates beam easily. 80/- pair.

230 Volt Geared Beam Motor, reversing top mounting, 9 r.p.m., 75/-.

230 volt 1 amp. G.E.C. thermal delay miniature circuit breakers for the above, 15/6 each.

Bendix loops, complete Selsyn and motor,3 5/-pair, ideal for beams.

Terms : Cash with order.

#### BURNHAM MOTORS, LTD.,

23 Dingle Road, Bournemouth

#### SMALL ADVERTISEMENTS

READERS'-continued.

OLLINS TCS12 Tx/Rx 1.5-12 mc, band-switched, Uthree bands. Tx : ECO-FD/BA-PA, 35 watts R/T 70 watts CW. Rx : 7v superhet with excellent performance, fitted British plugs and sockets. Complete with 12-volt dynamotor unit for use as portable or mobile station. Perfect working order, £30. Mains power pack, 600y at 150 mA and 300y at 150 mA, 130/prover pack, 600v at 150 mA and 300v at 150 mA, 130/-. Universal Avominor, new, £6. Dynamotors, 28v input, 540v at 450 mA, new, 50/-; 250v at 60 mA, 20/-. R103A, £8/10/-. R1082 with valves and coils, £5. Xtals: 18125 kc, 18025 kc, 15/- each. Valves: pair DA30 25/-, pair PT15 20/-, pair 811 35/-, three KT44 7/6 each, 393A Thyratron 10/-, EK32 5/-, TDD4 5/-, 5Y3 5/-, two 6B6 5/- each. P61 5/-, two BL63 7/6 each, MHD4 5/-, two EL32 5/- each. Xtal monitor 7/6. Transformer specially made to order for two 813's by high-class maker,  $\pounds/10/-$ . Posted overseas.—Cpl. Winchcombe, G3BCW, 4 Estcourt Street, Devizes, Wilts. Wilts

FOR Sale. BC348, modified for AC mains, with internal power pack. Splendid performance. Offers Box 353.

I REQUIRE a high-class communication receiver must have effective noise limiter and be in new condition. Full details, please .- Box 350.

HALLICRAFTERS SX24 Defiant-S-meter, xtal and noise limiter, perfect and as new. £25.-Box 351.

RGENTLY wanted, Rx about 80-200 mc. Full details, please, and all letters answered.—Box 352.

OR Sale. R1155N £12/10/-, and BC312, with pack, For Sale. R11551N £12/10/-, and Bostan Road, E15. Both in nice condition.--13 Heywood Road, Alderley Edge, Cheshire.

FOR Sale. BC348 (R.C.A.) 1-5-18 mc, internal 230 AC power pack, with 8-in. speaker, £22. Cossor single-beam oscilloscope, not working, £10. HMV 580 Chassis and LS complete-imperfect. Offers.-Cromer Road, South Norwood, London, S.E.25. -13

AVO Model 40 Universal Test Meter (AM Type E) good condition. Nearest £7/10/-.—Powell, 36 Cundey Street, Bolton, Lancs.

CR100/2 professionally overhauled, £23; buyer collects or carriage extra. BC-221 Frequency Meter, £12. Avometer Model 7, with leather case, as new, £18. Weston Selective Analyser E.665, complete with case, valve adaptors, etc., £14.—1 Bridgeneld Road, Bellevale, Gateacre, Liverpool.

VHF Special Receiver 25 to 135 mc, in five switched bands, 10 valves with rectifier, 956 RF, 956 Mixer and 955 Oxc., 3 IF's, BFO, Det, and AVC, AF, output. Controls : aerial trimmer, AF and RF Gains, Tone Control, etc., £25. Also Receiver R.208, £8. Both in excellent condition.—R. North, The Nag's Head, High Street, Sunningdale, Berks. *Phone : Ascot* 707.

AR88 with speaker and handbook, excellent con-formers, two new and one used, perfect, what offers? DPDT ceramic insulated relays, 12v DC, new, 7/6 each. -C/o G3ADR, 223 Highland Road, Portsmouth.

OMMUNICATIONS Receiver for the Connoisseur, Communications access to the enstrument of by Telefunken, Type E52-B. 13-valve instrument of exceptional quality. All voltage mains and 12v DC. Range 1-5 to 25 mc in five bands. Bandspread, and calibrated to three decimal points projected on to ground glass screen. All valves RV-12-P2000's identical, and interchangeable. (Spares included in sale.) Crystal controlled, BFO, etc. The whole instrument constructed with precision of a fine watch—has been pronounced with precision of a nne watch—nas been pronounced by experts to excel AR88 or anything else on the British or American markets in performance, con-struction and design. Has to be seen and operated to be really appreciated. Separate amplifier required for market because the provided theory included. speaker operation. Matched 'phones included. Owner posted abroad. For further details, offers, etc., write Box 349.

#### VOLUME VI

#### SMALL ADVERTISEMENTS

#### READERS'-continued.

OSCILLOSCOPE by G6HP. Ready to use, cost £7/10/-, can be used on Rx, connections supplied, £4/10/-.--G3AQN, Box 2, Oswestry.

WIRELESS WORLD: Jan.-Dec. 1943 and Jan. 1945-May 1948 (4 copies missing). Accept first offer.—Box 348.

 $\begin{array}{c} F_{\rm OR}^{\rm OR} \ {\rm sale} \ :--{\rm First} \ {\rm \pm 10} \ {\rm secures} \ {\rm the} \ {\rm lot} \ . \ {\rm RL18} \ (2), 9002 \\ {\rm (1)} \ 9003 \ (3), \ 12A6 \ (3), \ 822 \ (2), \ 6SS7 \ (1), \ 12C8 \ (1), \\ {\rm (6G6 \ (1), \ 12J5GT \ (3), \ 12AH7GT \ (1), \ 6AC7 \ (1), \\ 12SI7 \ (1), \ 6SG7 \ (3), \ 6SJ7 \ (3), \ EA4H7GT \ (1), \ 6AC7 \ (1), \\ 12SI7 \ (1), \ 6SG7 \ (3), \ 6SJ7 \ (3), \ EA50 \ (2), \ VR59 \ (1), \\ {\rm (6H6 \ (2), \ A \ real \ bargain_BRS11902.-67 \ Broadhill \ Road, \ Manchester, \ 19. \end{array}$ 

SELLING Complete Station-40 watt CW 'Phone Transmitter, 4 bands, 160 to 20 metres, commercialbuilt, £7. Single-Signal 7-valve Communication Receiver, 5 bands, 160 to 10 metres, bandspread, BFO, £6. Or both, 12 gns, 100TH valves, brand new, 45/each. Write for list of smaller items, bargains.-Box 347.

HALLICRAFTER \$21 8v superhet, 33-11 metres, H230 AC, £16. Class-D MK2 Freq. Meter, 230 AC, £6. 10-way plug socket 2/6, American Valves 7/6 each, many types. See Trade Ad.—GSCP, 33 Manley Road, Sale, Manchester.

B2 Transmitter-Receiver set of coils ; new, unused ; Offers ? Surplus really cheap, stamp for list, Wanted Mains AVO, or similar, oscillator to 60 mc.--G6CB, 7 Caxton Road, Wimbledon.

HAMMURLUND Super Pro, rack mounting, good condition, what offers? Bugkey, J36, brand new, £2.—Box 358.

S640<sup>Eddystone Rx,</sup> new February, very little used, £30.—W. Brown, G5MZ, 79 Fairfield Road, Morecambe, Lancs.

SALE :--T1154 with meters, all new valves, in transit Case, £5/10/, plus 10/- carriage. Reason for sale : No Mains. Or with 1,000v p.p., 4 rects, spare 6v heaters, £9 c.p.-G3DUC, E. H. Williams, Pleasant View, The Checkoe, Redbrook, Whitchurch, Salop.

SALE: 0-4 amp RF Thermo-couple meters, 5/- each. Two 1625's, 10/- each. R.1116, working order, £4. Exchange V.G. Synchronous recording motor, 12-in. turntable, 78 r.p.m., 110/230 AC, very solid job, for BTH Gramo-motor or Simpson turntable in good condition.—G3CPM, 49 Lime Tree Avenue, Broadway, Worcestershire.

WANTED — for experimenting — chassis without valves, may be slightly soiled, BC348, HRO, TCS Tx (1.5-12 mc), BC221, SX28, etc. Must be cheap.— Box 357.

EDDYSTONE 640 Receiver, S-meter and matched speaker. Little used, as new. Instruction manual. Seen West London. Offers over £28.—Box 356.

**G3EEE**<sup>may</sup> shortly be sailing to the land of Really excellent price paid for outfit in tip-top condition. —Cordeaux, 34 Craven Hill Gardens, W.2.

HAM selling gear surplus to requirements—mostly brand new, high-voltage transmitting condensers, type 37 oscillator, etc. Send S.A.E. for full details.— E. T. Noakes, 36 Greenfield Road, Little Sutton, Cheshire.

**PAPER** condensers  $2 \times 4$  mF 3000v,  $2 \times 6$  mF 800v, Savage Mains Transformer, 2 keys, R1155 6V6 OP, Lissen Model 305, Philips 6V Chassis, G.E.C. 6V Rack Mounting. Magnavox 8-in, 3000 ohm field, 8-2 mF 500v, 36 assorted valves, U50, U52, etc. Offers to clear. --Box 355.

ROTHERMEL D104 mike with cord and plug,  $\pm 3/5/$ -. Also high-power modulator and power supplies, commercial gear, cheap.—G8UA, 406 Higher Brunshaw, Burnley, Lancs.

### CLASSIC ELECTRICAL

364 LOWER ADDISCOMEE ROAD CROYDON, SURREY Telephone—ADDiscombe 4023

"THE TELEVISION SPECIALISTS" South London's Leading Agents for all Television Components.

Scanning coils, Focus coils, Transformers, Chokes, etc., all available from stock.

Big supplies of Ex Gov. surplus radio equipment including R.3132, receivers and 6a. indicators. ALL COMPONENTS FOR THE ELECTRONICS TELEVISOR AS SPECIFIED

### "You'll probably get it at . . . . SMITH'S of Edgware Road"

The fact that this remark is often heard today is the result of twenty years of specialising in WIRELESS COMPONENTS. We know your needs and do our best to meet them (taking advantage of disposal stocks to keep costs as low as possible).  $\bullet$  You won't see many sets here, but you WILL see an amazing variety of components, materials, valves, speakers, test gear, cabinets, technical literature, etc.

H. L. SMITH & CO. LTD 287-9 Edgware Road, London, W.2 Near Edgware Road Met. & Bakerloo

Near Edgware Road Met. & Bakerloo. 'Phone PAD 5891. Hours 9-6 (Thurs. 1 o'clock)

# EDDYSTONE

'504,' '640,' '680,' and Full range of S.W. components Also

Valves, condensers, transformers, resistances, etc.

All C.O.D. orders promptly executed. 52-page catalogue 1/- post free.

## B.T.S.

THE Radio Firm of the South. 63, London Road, Brighton I, Sussex. Phone: Brighton 1555.

### WE OFFER


A large range of used and new Test Equipment, Converters, Recorders, Amplifiers, Motors, Transformers, etc. All guaranteed and at very attractive prices.

We buy good modern used equipment of all types for spot cash.

# 22 LISLE STREET, LONDON, W.C.2.

Tel.: GER 4447 and GER 8582.

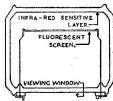
#### SHORT WAVE MAGAZINE



Repairs, overhauls and calibration of any type communication receiver, transmitter, frequency meter, etc. SPECIAL.—The GSAD Folded Dipole Antenna. Constructed entirely of 300-ohm ribbon feeder, completely assembled with insulators and centre block, together with 50 ft. of feeder. Ready to erect and attach to TX. NO PRUNING REQUIRED. As used by GSAD and other well-known DX men. Price: 7mcs, 49/6; 14 mcs, 39/6; 28 mcs, 35/6. Additional feeder 9d. yd., sold separately if desired. Official Eddystone stockists, including "640". Any radio component or valve supplied by return of post. We pay postage.

65AD, RADIO AND AERIALS (PRESTON), 19 Victoria Road, Fulwood, Preston, Lancs. Phone : 79051

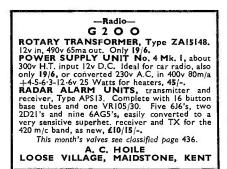
### **INFRA-RED IMAGE CONVERTER TUBE**



3 Electron

This is a highly sensitive photocell which, in addition to ordinary ray control operations, can be used for the direct conversion of infra-red into visible light. Price 14/6, post and insurance 1/6, extra. Send S.A.E. for explanatory leaflet.

W. D. SALES on House, Windmill Hill, Ruislip Manor, Mdx.



#### SMALL ADVERTISEMENTS

READERS'-continued.

QCC crystals, 7085, 7089, 7112, 7118, enclosed holders, with certificates, 25/- each, littleused. Transformer 1500-0-1500, 300 mA (unused), £4/10/-. Power Pack Complete, 500 volt. 200 mA HV bleeder, rectifier, etc., £4/10/-. Woden swinging choke, 250 mA, unused, 29/6. New 813, 50/-. Pair 811's, new, £3. Other oddments as new, cheap.—G8UA, 406 Higher Brunshaw, Burnley, Lancs.

SALE:--Modified "Q-Max" converter, EF54, EF54, EF50; coils for 5 and 10 metres. £10,--G4LU, Avalon, Pant, Oswestry.

FOR Sale. BC.342, brand new, complete with autotransformer, carriage paid, £19, or best offer. Eddystone speaker, brand new, £2.—G2DFH, Pendennis, St. Erth, Cornwall.

WANTED: Commercially-made Tx, about 150w (or higher, if capable of operation at 150w) covering 10-80 metre ham-bands. Must be in good order and condition. Would be specially interested in Collins Type 32V-1.—Box 359.

CONDENSERS—New 4 mF, 1500vw, blocks (TCC), 6/6 carriage paid.—GM3AKM, 57a Home Street, Edinburgh, 3.

SALE :--HRO Senior, nine band-spread coils, AC Spack, perfect, £45. 803, 45/-; TZ40 (2), 25/- each; 811 (2), 83, 20/- each; EF8, EF9 (4), 7/6 each. Wanted; ABC1, AF3, AK2, AL4, AZ1, your price.--Box 360.

78r.p.m. C.D.P. disc recorder, £26. Vitavox A microphone, £4/10/-. Send S.A.E. for list of other items. --Bourne, 27 Beaver Road, Manchester, 20.

A BSOLUTE bargain for quick sale. Hallicrafters Sky Champion, good condition and performance. Also Eddystone 358, 90-31,000 kc. Offers over £18 for each.—G8MM, 294 Kenton Road, Kenton, Middx. WOR 1267.

 $\begin{array}{c} {\bf X} {\rm TALS} \ 3530, \ 3600, \ 7050 \ \ mounted, \ \ banana \ \ pins, \\ {\bf 1950 \ kc, \ holder and \ base, \ 15/-, \ 1840, \ unmounted, \ 15/-, \\ {\bf 6K7} \ (4) \ \ new \ 5/-, \ 807 \ (4) \ \ new \ 7/6. \ \ Xtals, \ 10 \ \ assorted \\ between \ \ 4-7 \ \ mc, \ \ 27/6 \ \ lot. \ \ Marconi \ P.U., \ 10/-,-- \\ 2 \ \ Parkhill \ Road, \ \ Chingford, \ \ E.4. \end{array}$ 

G200'S announcements now appear in the Trade Small Advertisement column and on this page.

 $\label{eq:model} \begin{array}{l} M_{5,500-5,000-4,500} \text{ obms, C.T. Secondary (I) 3,550} \\ \text{obms, 360 watts, 450 mA DC. Secondary (I) 3,550 \\ \text{combined plate and screen modulation, 6,700 ohms, 12 watts, 50 mA DC, weight 30 lbs., £5 each, carriage paid. RF Units Type 27 (2 EF54 and 1 EC52 valves). These units are excellent for conversion to 5 and 10 metres, 30-each, carriage paid. Both the above are brand new and in makers' sealed boxes. Also 1 only Type BC221 Frequency Meter, £17/10/-...F. G. Dickinson, High Street, New Galloway, Castle Douglas, Scotland.$ 

FOR Sale. Complete matched station. Tx T.1115, VFO or CO-FD. All coils 20, 40, 80, 160. CW or Phone. Also Rx R.1116, 142 kc-20 mc. All as new, working order, with valves. Nearest £10 lot. Collected. —Pratt, 205 Nevell's Road, Letchworth, Herts.

BC348 Receiver, modified heaters for 6 volt, £15. Graig Park Avenue, Malpas, Newport, Mon.

 $\begin{array}{c} C43 \underset{813 \text{ s}}{\text{Tx}} 5, 807 \text{s} \text{ Drive Unit, VFO or XTAL, 2,} \\ \text{new condition with circuits, offers over £30. Avo mains Sig. Gen. brand new, £12. Wanted Army No. 12 Tx complete.—64 Park Road, likeston, Derby. \end{array}$ 



#### INDICATORS TYPE 182A

This very fine indicator unit is suitable for television use if the E.H.T. voltage is kept low. Complete with 6" C.R.T. type VCR517, 3 EF50, 4 SP61 and 1 5U4G valves. It is a bargain at 35/-. These are in new condition, but if you want one brand new in sealed container the price is only 50/-. Try and call for these at 24 New Road, but if not add 15/- for carriage and packing. These have to be

carefully packed to avoid damage in transit. Another very fine indicator unit now available is the Type 1D6 APN4. This is U.S.A. made complete with 5'' C.R.T. and 26 valves. For conversion to a super C.R.O. you will find nothing finer. Electronic switch incorporated for observation of different frequencies simultaneously. Complete with accurate 100 Kcs. crystal. Valve line up:—CRT 5CPI, 3 6SL7GT, 14 6SN7GT, 8 6H6GT, 1 6SJ7GT. These are in excellent condition—PRICE


ONLY £4 5s. Here again, call if you can, otherwise add  $\pounds I$  for careful packing and carriage.

### **KLYSTRON MODULATOR UNITS**

A brand new modulator (type 169) complete with 10 cm Klystron CV67, 1 EF50, 1 5U4G nd 1 CV85, 3 neon stabilisers and all for 37/6 (carr. and pkg. 5/-). Wt. 35 lbs. and packed in wooden transit cases. Size  $18'' \times 8\frac{1}{2}'' \times 7\frac{1}{2}''$ . Serious U.H.F. experimenters—please note !

#### **ROTARY TRANSFORMERS**

Type 87 Power unit: A 32 watt unit completely enclosed in steel case, fully smoothed. Input 24v D.C. Output 250v 65 m a., 6.5v. 2.5 amps. May be used as a D.C. battery charger—many other uses.



Ridiculously cheap at 10/-. BRAND NEW (3/- carr. and pkg.).

#### **STEEL CABINETS**

A very fine steel case very well ventilated, suitable for a variety of purposes. Size  $14'' \times 8'' \times 7''$ . Cover is 3-sided and lifts off top. 2 handles fitted. Only 5/- (carr. and pkg. 2/6).

### FREQUENCY METER TYPE W1191

Brand new instrument covering 100 Kcs-20 Mcs and 8 bands (continuous). Complete with Xtal and 4 valves, calibration chart, instructions, and packed in wooden transit cases. For 2v operation. Will make a first class signal generator. Only  $\pounds7$ (carr. and pkg. 5/-).

#### SPECIAL VALVE OFFER

We have recently been selling quite a lot of our 6v Output Tester chassis (covering 22-85 Mcs) at 5/- each (2/- carr. and pkg.) Some of these are still available—chock full of high grade USW gear—but in addition we can supply the set of 6 valves comprising 3 Mazda HL23 and 3 DI for only 10/- (postage I/-). Brand new and guaranteed !



# IT BRINGS THEM ALL IN FOR



PRICE £12.12.0 Purchase Tax £2.17.5 Complete set of coils: £2.0.9 (Speaker and Battery extra)

# "FIELD DAY" OR ANY OTHER DAY

THE "Q-MAX" ALL DRY FOUR, operating from 11-350 metres, has been designed for the "HAM" and keen short wave listener, for maximum efficiency. Stations from all over the world have been logged, including FQ8SN, PK3WG, UI8AA, VQ6AY, VS9BT, and hundreds of others.

Power supply 90vHT 1.5vLT


# NOW COMPLETE WITH MAINS PACK

THE "Q-MAX" V.H.F. Converter Mono-Unit Coils

One Knob Tuning

10 Mc/s I.F. for high image rejection. For 10, 5 and  $2\frac{1}{2}$  metres PRICE with I coil unit

> £17.17.0 (Extra units 30/-)



Everybody's using them "Q-MAX" CHASSIS CUTTERS Full range now from §" to 2 3

Now in Stock

£7.15.0

WESTINGHOUSE WESTALITE EHT RECTIFIERS



Printed in Great Britain by Lochend Printing Co., Ltd., London, S.W.9 for the Proprietors and Publishers. The Short Wave Magazine, Ltd., 49 Victoria Street, London, S.W.1. The Short Wave Magazine is obtainable abroad through the following: Continental Publishers & Distributors, Ltd.; William Dawson & Son, Ltd.; cANADA-Imperial News Co. of Canada; AUSTRALIA AND NEW ZEALAND-Gordon & Gotch, Ltd.; AMERICA-International News Company 131 Varick Street, New York. Registered for transmission to Canada and Newfoundland by Magazine Post. August, 1948.