The ORT-WALL

Exclusively for the Short-Wave Listener, Experimenter and Transmitting Amateur

NOVEMBER 1938

VOLUME II Number 9



MULLARD TRANSMITTING VALVES

Transmitting valves to meet every requirement can be selected from the Mullard range comprising:—

SHORT-WAVE TRIODES
SCREENED R.F. PENTODES
MODULATOR TRIODES
MERCURY VAPOUR RECTIFIERS

Ask for a copy of the latest list of low and medium power transmitting valves

TRANSMITTING Mullard Wireless Service CO.
DIVISION MULLARY COURT ROAD, W.L.

REPAIRS

Every type of English and American Receiver overhauled and repaired at reasonable rates. Send your Set to-day for Free Estimate.

G. SCOTT-SESSIONS & CO.,

Radio Engineers

(Contractors to H.M. Government Departments, etc.)

EXCHANGE WORKS, MUSWELL HILL, LONDON, N.10.

Phone: TUDOR 4101/2 (Private Branch Exchange).

Cables: "Tropiset, London."



GET THE BEST OUT OF SHORT-WAVE RADIO THIS COMING WINTER BY GETTING A REAL COMMUNI-CATION RECEIVER.

We have in stock a large range of new and re-conditioned receivers at bargain prices. We list a few below but we strongly advise you to send for a copy of our Free Catalogue which gives full details and technical data. A copy will be malled on request or if you are pessing besure to call in and inspect the sets without any obligation.


This month's Special Bargains.

RME-69, standard model, crystal, perfect condition ... £30 0 0
Hallicrafters Sky Challenger I. ... £15 0 U
Hallicrafters Super Skyrider S16, equal to new £24 0 0
Hallicrafters Ultra Skyrider, with large speaker £18 18 0
Hallicrafters Sky Buddy, 1937 model, a bargain £5 17 6
National NC—100, complete with speaker £25 10 0
National NC—101X, with speaker, shop-soiled only... £37 0 0
Tobe Deutschmann Amateur Band Special, with speaker £12 12 0
Eddystone Everest 5-metre Transceiver, with hand-set £6 10 0

OUR STOCK OF NEW RECEIVERS INCLUDES ALL WELL-KNOWN TYPES SUCH AS NATIONAL, R.M.E., HALLICRAFTERS, Etc. Send for lists.

All types of transmitting and receiving tubes in stock,





USE WODEN TRANSFORMERS

THE BEST THAT MONEY CAN BUY!

Woden individually-constructed Power Transformers are accurate, sound, Engineer-built instruments made to do their job and keep on doing it. If you are not using them already—incorporate them in your next Mains-Pack. They LOOK better—they ARI; better, ALL Woden Transformers are

I,OOK better—they ARI; Detter, ALL Woden Transformers are stocked and recommended by Messrs, Webb's Radio of London and Birmingham,

Manufactured by

PRICES	
2.5 v. 10 amp	
6.3 v. 3.5 amp	
500-0-500 150 mils	12/6
Swinging Choke	
150 mils	
Smoothing Choke	
150 mils	
100 watt Auto-Trans	. 16/-

Send for Free Catalogue

WODEN TRANSFORMER CO.
ST. JOHNS SQ., WOLVERHAMPTON. Tele. 22829.



BRITISH

MADE

CATHODE RAY TUBES

TYPE CR3. 3" Screen 7-pin base Green Screen

PRICE £2-2-0

TYPE CR3A. 3" Screen 9-pin base Blue Screen

PRICE £2-7-6

HOW TO USE THE CATHODE RAY TUBE

A 48 page Book by J. H. Reyner, B.Sc., D.I.C., A.M.I.E.E. A practical treatise of great value to experimenters and servicemen. Numerous illustrations.

Price 1/- Post Free

Obtainable from The High Vacuum Valve Co., Ltd.

VALVES FOR CATHODE RAY EQUIPMENT-

HVU1.

High voltage half wave rectifier, delivering up to 6,000 volts at 3 milliamperes.

GR 1.

Grid controlled rectifier, mercury filled.

GR2.

Grid controlled rectifier, Argon 10/-

COMPLETE TECHNICAL DETAILS ON REQUEST

THE HIGH VACUUM VALVE Co., Ltd., 111-117, FARRINGDON ROAD, LONDON, E.C.1.

Telephone: Terminus 2587.

"DX conditions bad"-but are they?



BRITISH :

£3:10s. in case, with high voltage leads, test prods, croco-dile clips and

instruction booklet. DEFFERED TERMS IF DESIRED. THE HIGH RESISTANCE

AVOMINOR

Electrical Measuring Instrument

extremely sensitive range D.C. moving-coil microammeter also calibrated as a multi-range voltmeter and meghommeter. Its six voltage ranges are all at 20,000 ohms per volt, the consumption at full scale deflection being 50 microamps. This extreme sensitivity permits precision readings with negligible loading

and is eminently suitable for measuring grid, screen and anode voltages, and also for television. On the lower of its two current ranges, a deflection of approx. 1 mm. is produced by a current of one micro-amp, allowing accurate readings of grid current, etc.

Better first make sure that all your gear is functioning "O.K."—with an

ELECTRICAL MEASURING INSTRUMENT

The Universal AVOMINOR

Electrical Measuring Instrument

A precision meter for measuring A.C. and D.C. volts, D.C. milliamps, and ohms. It has 22 ranges. An accurate moving-coll movement gives a 3 in. full scale deflection. Total resistance is 200,000 ohms.

Complete with instruction book, leads, testing prods and crocodile clips. £5 · 10s.

Leather case, 10/-.

l'he word 'Avo" is our registered



Write for descriptive literature of all "Avo" instruments.

Sole Proprietors and Manufacturers:
THE AUTOMATIC COIL WINDER & ELECTRICAL EQUIPMENT CO., LTD.
Winder House, Douglas Street, London, S.W.1 'Phone: Victoria 3404-7

A SHORT CUT TO CODE SPEED!

You should try Candler Training. The training that has Candler made champions. teaches you in an amazingly short time the correct fundamentals and before you know it, you will be able to read words, even sentences, as easily as you read print_without strain

or conscious effort. It is so easy to make rapid progress the Candler wayyou can do away with those months of undirected practice-don't waste time and energy practicing wrong_practice alone will not do it! Find out about the Candler System —saves you your time, code champions say money and energy. Write now, to-day! For the forthis book to-day!

FREE Book of Facts!

WRITE for this BOOK!



Read what Candler Training can do for you. Read what the

CANDLER SYSTEM CO.

Dept. SWM-8, Ashville, N. Carolina, U.S.A.

ACORN VALVEHOLDERS



Here is another example of the excellent range of Clix Frequentite (Ceramic) components for use in all low-loss, high efficiency circuits. In addition to their low-loss characteristics the method of contacting the valve pins with nickel silver clip sockets makes for knife-edge binding. English, 90 degrees, each 2'-American, 60 degrees, each 2/-

CLIX "ALL-IN" TERMINALS

Where complete protection against short circuits and shocks under all conditions of use is necessary, use the Clix fully insulated plug and socket known as the "All-In" Terminal. It is a strong favourite with all amateur radio experimenters.

Markings include : Aerial, Earth, 64. +, —, Input, Output.

Each

Write now for a copy of the latest Clix Booklet, "S.W."

BRITISH MECHANIC 79a Rochester Row London, S.W.I.



Publication Notice.

THE BRITISH MANUAL OF AMATEUR RADIO

by

AUSTIN FORSYTH, G6FO

(Editor, "The Short-Wave Magazine")

It has now been decided to publish "The British Manual of Amateur Radio" early in the New Year, about the end of February. The date is being deferred to ensure the presentation of some entirely new material, and to bring the book up to date in all respects. Sections for the listener will be added to or enlarged, so that the Manual will be a complete work of reference for all interested in any aspect of Short-Wave Radio.

As reservations have already exceeded the printing order first decided upon, this also is to be increased.

To ensure a copy being kept for you, send a postcard to—

The Short-Wave Magazine, Ltd., 84-86, TABERNACLE STREET, LONDON, E.C.2.

PRICE REDUCED



ERE is a great bargain for amateur transmitters—the Mullard E40-G3 Cathode Ray Tube at a reduction of 15/-. Invaluable for measuring modulation percentage, checking for distortion in amplifying equipment, observing the effect of circuit alterations and for general experimental use. The tube is of the high vacuum type, with a 3 inch screen, employing double electric

deflection. Experimenters will appreciate its small dimensions, low operating voltage, and high deflection sensitivity. Full particulars of this efficient instrument, together with descriptions of its application, will be found in the Mullard E40-G3 Booklet. If you have not already received a copy post the coupon below.

MULLARD

To the MULLARD WIRELESS SERVICE CO. LTD., Cathode Ray Tube Dept., 225 Tottenham Court Road, London, W.1

Please send me your FREE BOOKLET on experimental uses of the Cathode Ray Tube.

NAME	 	 	
ADDRESS		 	

The

Short-Wave Magazine

No. 9, Vol. II.

NOVEMBER, 1938

Contents

						PAGE
Editorial	-	-	-	-	-	7
Transmission for Beginners—	9. A.	A. Ma	wse	-	-	8
Conditions—The Month's Sur	vey	-	-	-	-	11
Notes and News from India.	Report	ed by I	U2EU	-	-	11
Letters to the Editor -	-	-	-		- . ·	12
The Other Man's Station. G	8LP	<u>.</u>	-	. .	- 1	13
On the Amateur Bands. Old	Timer	-	-	_		14
British Short-Wave League N	Votes	-	-	-		15
Adventures of an Op.—10. N	. P. S	pooner,	G ₂ NS	-		16
"Have You Heard ?"	F. A.	Beane,	2CUB	-	-	18
Listeners' DX Corner. The I	DX Sc1	ribe	-	-	_	22'
Calls Heard Section -	-	-	-	-	-	25
Radio Equipment on the Flyin	ng Boat	ts. C.	A. Rig	by		26
The Amateur Codes—", Q," '	RST	" and	"F"	- ,.	-	28
Here and There -	-	-	-	-	_	29
The Cathode Ray Tube. A.	F. Ho	llins	_	_	-	30
56 Mc News and Notes. A.	J. Dev	on	_	_	_	32
Club Activities -		-	-	-	_	35
Broadcast Panels		-	-		_	37

Editor - AUSTIN FORSYTH, G6FO
Assistant Editor - S. W. CLARK, 2AMW
Business Manager - C. T. MILDENHALL
Advertisement Manager - A. W. MARRIOTT

Published on the first Wednesday in each month at 84-86, Tabernacle Street, London, E.C.2. Telephone: Clerkenwell 6230. Annual subscription: Inland, 8s.; Abroad, 10s., post paid.

MANUFACTURERS OF TRANSMITTING and RECEIVING GEAR to H.M. GOVERNMENT

BRITISH BETTER

this slogan has "It's the years behind that puts us years ahead". Our vast experience in the design and the never been more apt than now. Our vast experience in the design and the production of radio equipment has once again resulted in our being chosen to design and produce high efficiency apparatus for H.M. Government.

EST: 1919

It is with the above knowledge and a deep sense of our responsibility to you, our clients, that we unhesitatingly recommend the All-British Short Wave and All Wave gear offered below. Early ordering is suggested to avoid the usual pre-holiday rush.

TROPHY "5" A.C SHORT-WAVE RECEIVER

- 5 valves.
- 10-550 metres.
- **Bandspread** tuning.
- **AVC and BFO** on-off switches.
- Built-in speaker.
- Phone jack.

The TROPHY 5 as illustrated is a highly efficient, moderately-priced self-contained receiver with all of the essential refinements for short-wave communication work. for serious DX operators and beginners alike. Supplied complete in pleasing metal case size $17 \times 9 \times 8\frac{1}{2}$ -in. deep. Ready for immediate use, fully guaranteed.

Cash or C.O.D. £9 or 10/9 deposit and 18 monthly payments of 10/9.




TROPHY 3

Highly efficient self-contained 3-valve short-wavers. Speaker incorporated. 'Phone jack. Effective wave-range 6.2 to 550 metres. Supplied with tuners for 12-52 metres. BATTERY MODEL. Cash or C.O.D. \$5 15 0 or 7/- down and 18 monthly payments of 7/-. Cash or C.O.D. \$6 6 0 or 7/6 down and 18 monthly payments of 7/9. DOWN

TROPHY 8-

A.C. COMMUNICATION RECEIVER This new receiver employs 8 valves and is supplied with smoothing circuit in cabinet for use with separate P.M. speaker, Bandspreading and further out-features ensure reliable reception on 7-550 metres, outstanding cash or C.O.D. 12 gns. or 15/6 down, balance in 18 monthly payments of 15/6.

SUPERHET CHASS PETO-SCOTT



8-STAGE ALL-WAVE A.C. MODEL 909. As illustrated. Advanced 6-valve 8-stage superhet. 3-watts high fidelity output. 4 Wave-ranges, 10-2,000 metres. Illuminated, station-named dial. Six-station no-trouble Press-Button Tuning, settings in-stantly changeable. Manual tuning, 36-1 ratio. Combined on-off switch and volume control. Tone control. Size 11½ in. w., 9½ in. h., 9½ in. deep. Supplied complete with all valves, knobs, and escutcheon. Guaranteed fully tested.

CASH £7:19:6 OR 10/- DOWN

balance in 18 monthly payments of 10/. Matched 2,500 ohm speaker 27/6 extra or add 2/9 to monthly payments: same deposit.

7-STAGE BATTERY MODEL 903 Sensitive 4-valve 7-stage circuit with filter to triode pentode frequency changer, Litz-wound transformer coupled to H.F. pentode as I.F. amplifier similarly coupled to double diode triode followed by output pentode. Wave range 19-2,000 metres. Size 11½ in. w., 9½ in. h., 9½ in. deep. 6 station press-button and manual tuning Station-press-button and manual tuning Station-press-button. manual tuning. Station-name dial. Low H.T. consumption. Supplied complete with British valves, knobs and escutcheon. Guaranteed months.

CASH £5:12:6 OR 7/- DOWN balance in 18 monthly payments of 1/-. Matched P.M. speaker 21/-extra or add 1/5 to monthly payments: same deposit.

NON-PRESS BUTTON 5-VALVE A.C. ALL-WAVE MODEL 907. Highly efficient 6-stage A.C. superhet Wave-range 18-2,100 metres. Automatic volume control. P.U. sockets. Tone control. Easy-to-read illuminated station-name dial as illustrated. Chassis size 11½ in. w., 8½ in. h., 8½ in. deep. Complete with 5 valves, knobs and dial escutcheon and matched high-fidelity moving coil speaker. CASH CO.D. CASH CO.D. Terms, 5/- down, balance in 18 monthly payments of 7/11.

PETO-SCOTT DUAL- COMMUNICATION RECEIVER. WAVERANGE 10:2000 METRES.

This inexpensive 6-valve all-wave A.C. superheterodyne is available complete with speaker in the cabinet illustrated or in chassis only (4 wave-bands). Features include effective RF pre-amplifier down to 10 metres providing added image rejection and selectivity; BFO and AVC on-off switch. 'Phone jack. The ideal receiver for serious short-wave work and for ordinary household use. Metre and station-name calibrated scale. Fully guaranteed,

COMPLETE RECEIVER, in pleasing black-crackle finish steel cabinet. Cash or C.O.D. 10 gns. or 11/6 down and 18 monthly payments of 13/-.

CHASSIS ONLY, less speaker, size 15%-in. w., 11-in. h., 11%-in. deep.

Cash or C.O.D. 8 gns. or 10/- down and 18 monthly payments of 10/3. Speaker used must have 2,500 ohm field.

PETO-SCOTT CU. LTD. 77 (S.M.9), CITY ROAD, LONDON, E.C.I. Tel. Cli. 9875. 41 (S.M.9) HIGH HOLBORN, LONDON, W.C.I. Tel. Holborn 3248

SEND NOW —FOR COMPLETE LISTS —

Status—and Status Quo

. ABLE ONCE MORE to follow the paths of peace, this is an opportune time to look more closely into the position of the radio amateur in relation to National Defence.

It is said that the formation of the C.W.R., as it was on the establishment of the R.N.W.A.R. just six years ago, implies long-awaited official recognition of the amateur. But we have never believed the authorities to be blind to the potential value of the hundreds of very competent amateur transmitters in this country—and there are thousands not so competent—even if at the moment this worth is only assessed at the rate of £2 a year and a free crystal in the case of members of the Civilian Wireless Reserve, and rather less for those who belong to the Naval arm. Luckily for the authorities concerned, amateurs are willing to be trained under these conditions in time of peace in preparation for the demands which would be made on them in war—which speaks very highly both for the patriotism of the amateur and his love of the game of Amateur Radio.

In the misty atmosphere of high official circles, there are two opinions on the transmitting amateur: That he is an infernal nuisance and causes a lot of interference, opposed by the more enlightened view that England cannot have too many young people who become proficient in radio transmission for the sake of it.

Turning to the recent Crisis and the gaps it disclosed in our arrangements for national defence, one direction in which remedy is imperative is in the ordinary telephone service. Trunk lines suddenly became overloaded to the extent that business and private long-distance calls were delayed anything up to twelve hours. As has been said elsewhere, it is this kind of thing which does the greatest damage to the morale of the civil population. It suggests official incompetence and general disorganisation.

We therefore offer the idea of an Emergency Communications System, using radio and amateur operators, by which some of the less important public traffic could be handled, thus to some extent relieving the GPO lines of the heavy burden they would be called upon to carry in conditions similar to those of Sept. 26-30. It is quite certain that the GPO will have to do something to improve internal communications, and in view of the fact that extra lines are expensive and would not normally be necessary, while the whole overhead-line and exchange system is extremely vulnerable, a radio network for "second-class" traffic would not only be cheap but also of obvious strategic value.

RECENT ISSUES of our respected contemporary, THE WIRELESS WORLD, have contained comment on the amateur licensing situation with which we must regretfully confess that we are somewhat at variance.

While on certain points we are in full agreement with them—many of those they raise we have, in fact, been discussing for months past—we consider that they have seriously under-estimated the value and importance of the AA Licence as a means of gaining technical knowledge and experience and that, apart from any question of altering the basis on which licences are granted, the existing system of "AA graduation to full permit" cannot be improved upon. We might almost say that the high standard of British/Amateur operating and technical ability is due to this very system, unique in the world of Amateur Radio.

THE WIRELESS WORLD in effect demands that licences be issued on a quantity basis. We not only consider that AA facilities are now easily obtainable by any reasonably intelligent person with the merest smattering of knowledge, but also that it is most important in the interests of all concerned that those coming on the air should have served their probationary period with an "Artificial Aerial" licence.

As to the specific point raised by THE WIRELESS WORLD in regard to the experimental value of amateur work, our only comment is that their example is about the least effective they could have chosen. Service and GPO ultra-short-wave links now established, after months of preliminary investigation, are operated over distances which five years ago would have been regarded as "local" by amateurs. Amateur 56 Mc research has long been devoted to the investigation of propagation not over tens but over thousands of miles.

Anothin forther Cities

Transmission for Beginners—9

By A. A. Mawse

IF ALL EXPERIMENTS have been followed in this series the suggested step to be taken now-conversion of our crystal oscillator/tritet to an electroncoupled oscillator—should prove a simple task. We must, however, stress the first word (the "If") because reference to and knowledge of the second article (April last) is most essential.

It may have been possible, while dealing with a crystal-controlled transmitter, to check for frequency by monitoring with a receiver; perhaps reliance has been placed upon the crystal-supplier's certificate and the fundamental signal discovered by suitable pick-up between transmitter and receiver (or frequency meter). The problem of monitoring and frequency checking is more acute when the finding of harmonics becomes necessary, but by making careful tests, true harmonic working is quite simple.

Important!

To those who have got thus far without calling into use an absorption meter let me once again urge the real necessity of constructing one forthwith. The components required can usually be found among the oddments store, and if built along the lines given under the heading "Finding the Band" (page 15, April and page 14, May) it will certainly

save much doubt and anxiety.

The heading quoted in the foregoing paragraph applies particularly this month, as we shall see later. How easy it becomes when an absorption wavemeter is available! To find if the fundamental frequency is being obtained, it is only necessary to hold the hand instrument near the circuit under test, rotate the condenser and, after getting a glow in the lamp, gradually withdraw the meter until a point is reached where its tuning is as sharp as possible. From a chart previously prepared by aid of the receiver this reading resolves into a frequency, rough in terms of ke but unerringly accurate in locating the band-and that's the end of it, for the absorption wavemeter will not respond to its own harmonics. It will only check a circuit in which RF is evident.

ECO, a practical discussion

Although, as has been mentioned, the idea of changing frequency is useful and very interesting, there are a number of points to grasp first. 7 Mc is about the limit for the cathode side of the ECO oscillator, but for the time being 3.5 Mc will be used.

It is, generally speaking, quite impracticable to operate an electron-coupled oscillator with both its cathode and plate circuits tuned to the same frequency. To do so nearly always results in a very bad note, overloading of the valve, and drifting of the frequency, to mention only a few of the most obvious evils. The whole idea of using ECO drive is to provide a source of stable frequency control which, while being variable in terms of kc, is yet absolutely constant when set.

In practice, therefore, it is usual to put the cathode side on, say, 3.5 Mc and take off the required drive on 7 Mc from the tank side. If 3.5 Mc

drive is wanted, then the cathode side goes on 1.7 In the case of 14 Mc ECO operation, it is usually possible to get enough fourth harmonic output-14 Mc from 3.5 Mc-to excite either a small PA or a buffer amplifier; this is the best thing to do. If a really stable circuit is used, it is sometimes permissible to put the cathode of the ECO on 7 Mc, taking out 14 Mc drive by doubling in the usual

The next point to be made clear is that, in the interests of stability, the ECO must always be loaded as lightly as possible, i.e., too much draw, even when it is working "harmonically," will upset

the stability.

'phone with ECO. This is, strictly speaking, a pernicious practice, unless the modulated stage is removed at least twice from the ECO driver. That is, modulation on the PA in an ECO-FD-PA rig is permissible on 3.5 Mc, but unwise on 7 Mc. On 14 Mc, it should be illegal. The reason for these strictures is that in amateur working it is usually desired to get deep control (modulation). these conditions, the stability of the ECO can be affected by a heavily modulated PA even when there is a buffer amplifier in between. This is, of course, more marked the higher the frequency.

Hence, it is clear that ECO should be used with extreme caution under actual radiating conditions, and, unless the greatest precautions are taken, for CW only. If 'phone must be used, then there should be at least one stage, and preferably two, between the modulated valve and the drive. Also, the ECO must be very lightly loaded, and it should always be regarded primarily as a source of stable

frequency, and nothing more.
The remarks of "Old Timer" in the current issue give point to all the above-read them!

Tuning and Adjustment

As G5RK pointed out when offering the suggestion of switching from CO to ECO ". . . it should not be attempted without using a frequency meter." This is perfectly true in that off-band signals are very easily produced, but first of all we must be sure that the band actually required is being obtained.

This will become clearer if a brief summary of tuning the ECO is given. (The PA may be disregarded for the time being.) First, short out the cathode coil and run the stage as a 7 Mc CO (page 32, August) and check up with the absorption meter; this part of the circuit will not then have to be touched again for our immediate adjustments, which are to show how the crystal is used to set the tank side in the band before changing over to ECO.

The second operation is to insert a 3.5 Mc coil (17 turns, tapped two turns up from the earth end, same diameter, and construction as before) in the cathode circuit; switch to "ECO" and tune this coil until best RF is indicated by holding a loop against the tank or output; there will be very little RF indication in the cathode coil. To make sure that the tank side is in the band, check up with the 7 Mc

Showing the switching circuit of Fig. J. The control is brought out to the front sub-chassis panel.

reading of the absorption meter. (This cannot be done with a receiver, or frequency meter, in the thirty seconds possible with the absorption instrument!)

Finally, monitor with the frequency meter or by harmonics on the receiver and vary the cathode condenser slightly until the best note is obtained, watching all the while for RF at the plate coil.

One of the main difficulties in ECO operation is the getting of a clean note. The ideal is, of course, a pure DC T9 effect, with the authentic crystal "ring." This may not be quite obtainable, but the output must be pure DC and absolutely steady. It will be found that slight variations of the cathode and tank condensers will affect the quality of the note, and stability will depend largely on the tank

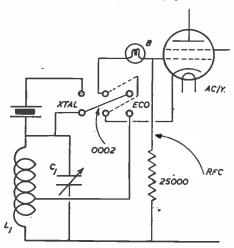


Fig. 1.


ECO-Tritet change over switching. With some valves, better output and a cleaner note are obtained by inserting a '0002 mF condenser and an RF choke at the points indicated. Either a Hivac AC/Y or AC/Z can be used.

side being lightly loaded. Any roughness in the ECO output, however insignificant on the monitor, will be seized upon by the PA, or other succeeding stage, and gleefully magnified out of all proportion to its true percentage in the ECO signal by itself.

Changing Frequency

We are now able to change frequency within wide limits by moving the cathode condenser and retuning on the tank side, if the frequency change exceeds about 50 kc. This figure depends on a number of things, and implies that there is a certain range of variation possible on the cathode tuning which does not affect tank output noticeably. But find out whether you are inside the 7 Mc band first!

It is this changing of frequency within the band which makes the provision of an accurately calibrated frequency meter so essential. An absorption



wavemeter only finds the band—the frequency meter sets the transmission on the required spot in terms of kc. The functions of these two instruments are independent and are not interchangeable, as it is not possible to construct an absorption wavemeter which can be calibrated to anything like the accuracy of even a poorly-made frequency meter of the ordinary type. The reason why the latter cannot also be used for checking the band is, of course, because it responds not only to the fundamental but also to harmonics.

Meter indications, with the tank side tuned, show a ten per cent. drop in power at the optimum setting of the cathode circuit, as against a switch-over to straight CO. This can be compensated for because latitude for drive variation to the PA is provided in the coupling method described last month. Another point to remember is that in ECO working a similar effect to CO operation is evident, i.e., maximum glow in a loop-lamp at the tank corresponds with lowest reading on the plate mA meter. Directly RF falls off through variation of the cathode setting it is necessary to move the tank condenser, to re-tune it to the corresponding frequency, which will again give minimum mA.

Slow-motion dials, the adjustment of which can be accurately noted, will be necessary if it is intended to carry ECO frequency changing to its limit, and although there is no reason why the circuit given should not work well with the cathode side on 7 Mc, it will be advisable to disregard this possibility until the indications and adjustments for stable output and a clean note are thoroughly understood. When all this has been tried, the PA may be switched on and tuned exactly as already explained for straight CO or tritet drive. Make sure there is no tendency for creep or chirp on the note, and key the screen of the ECO only.

Constructional Details

This completes our description of ECO working and those interested will no doubt like to know about the constructional alterations as applied to the present transmitter. Main considerations are a good low-loss DPDT switch (the Wearite rotary type has been used here); and secondly, the mounting position is important.

With a view to keeping the wires involved nearly as short as before, a hole was cut in the base behind the AC/Z, the switch then mounted to an angle bracket and the whole fastened with two wood screws to the underside with only the terminals protruding. An extension outfit through an Eddystone bush gives front control by the usefully-shaped knob supplied with the switch.

A. A. MAWSE

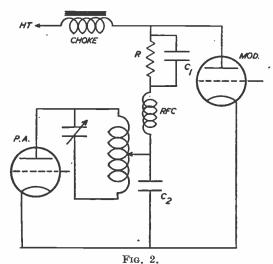
The amplifier described June (page 26) is last still in operation. Apart from its connection with

the original 1.7 Mc transmitter, it has given faithful service for reproducing gramophone records and as an amplifier for the Class B receiver in use at the station. Now, however, it is to form an integral - part of the CO PA transmitter for telephony work.

The method to be tried first is known as choke control or Heising modulation, the bones of which system are shown in Fig. 2. The final valve in the amplifier is the modulator while the PA stage is that to be modulated—but not with ECO! Now for a few theoretical points, while studying the circuit until next month.

Modulation, an introduction

It will be seen that voltage fluctuations corresponding to speech, built up in any previous stage and produced at the grid of the modulator, in turn cause corresponding variations in the modulator plate voltage since the grid of this valve controls its plate current. Now, transferring these voltage changes to the PA plate will have the effect of causing the steady carrier generated by the PA also to be varied in accordance with the speech frequencies which these fluctuating voltages represent. This will be better understood on careful reference



Fundamental circuit for choke control modulation. The choke should be 15 henry, and capable of carrying the plate current for both PA and modulator valves. Cl is 2 mF, C2 is not more than '002 mF, while the value of R is best found by experiment as discussed in the text.

to Fig. 2, which shows that modulator and PA HT supplies are common. Create a disturbance in one, and the other is affected.

The manner in which the voltage changes at the modulator plate are transferred to the PA should also be clear from this circuit, i.e., the function of the speech choke in the common HT lead. This LF choke presents an impassable barrier to voltage variations at audio frequencies, hence any change at the modulator anode is reproduced at the PA plate. The importance of the speech choke will now be evident; it must be large enough to carry the plate

current for both valves while maintaining its rated inductance of not less than 15 henrys. In lowpower transmitters, a value of 15-20 henrys at 100 mA is suitable, and any choke of about this rating can be used.

The RF choke obviously has no effect on the speech voltage variations, which pass it without let or hindrance, but it serves to keep stray RF out of the modulator side. C2 must not be too large, or the audio frequencies will be by-passed to earth.
With reference to R, C1—if the voltage fluctua-

tions at the modulator anode are occurring, say, as 100-volt peak swings on a steady HT supply of 400 volts, then the same swing, as we have already seen, will be caused at the plate of the PA. Now, a voltage change of 100 volts in 400 will not give very much modulating effect on the carrier. Taking very round figures, and assuming a "straight line" relationship for the purpose of explanation, we might say that the 100-volt change in 400 produced 25 per cent. modulation. If, now, the plate voltage at the PA could be reduced to, shall we say, 200 volts, and that same 100-volt swing applied, then it is obvious that the depth of modulation would be considerably increased, since the percentage change is so much greater.

This, then, is the function of R. First, the modulator valve is driven to give its maximum possible output without distortion; this is the starting point, It may be a triode capable of 25-watts audio output power when fully loaded or, as in this case, a small pentode giving 3-5 watts audio.

Then, a variable power-resistor R is introduced in series with the lead to the PA from the modulator, and this resistance is adjusted till the voltage relationship between modulator and PA reaches the point where deep modulation is obtained. This can be checked quite easily by listening on the frequency-meter or receiver till the carrier is heard to be "full of speech"—about the roughest test imaginable, but still a useful indication. The check must of course be made on an oscillating pick-up, i.e., with the frequency meter or with the receiver in oscillation, so that a "picture" of the carrier can be heard with the speech effect at the same time. This will be no check on quality, as the result will be similar to that obtained on an oscillating detector in ordinary reception. The actual speech as it is going out can be listened to on a non-oscillating pick-up, such as the 'phone monitor described in the July issue under this heading, or on the receiver, used as it would be for ordinary telephony reception.

Having arrived at the setting for R, it will be found that the PA input is down on the full CW output position. This is quite normal, and indeed obvious, because it will now be evident that what governs the depth of modulation obtainable at a given steady carrier input is the size of the modu-If it gives only three watts audio lator valve. power, then the RF carrier which can be fully modulated will not be more than six or seven watts.

Finally, the function of C1. As the resistor R will have some blocking effect on the voltage variations at audio frequencies, C1 is put in parallel to carry them over. For 10-watt transmitters, operated at 400-500 volts, R should be 5000 ohms, 10-watt rated, with provision for variation. The Varley type CP62 is very suitable. C2 is .002 mF maximum, Cl 2 mF, and the speech choke can be any good make of about the rating already given-15 henrys at 100 mA.

Conditions—The Month's Notes and News from India Survey

The purpose of this new feature will be to describe how short-wave conditions have varied during the past month, and to give, whenever possible, some idea of the causes of any fadeouts or spells of poor results which may have occurred. The period covered will be the month ending on the 15th of that prior to the issue of the Magazine, and the present article therefore deals with conditions from September 15 to October 15.—Editor.

At the beginning of this period a very severe ionosphere storm was in progress. This had commenced on September 12, and at first only the more northerly transmission paths were affected, but gradually the area of the storm was extended outwards from the poles. The peak was reached on September 15, by which time very little long distance reception was possible after dark on frequencies above 9 Mc, those transmission paths lying in an East-West direction being the worse affected. Even during daylight on this day, reception was very poor, especially on the higher frequencies. A small magnetic storm was also recorded in this country and the Aurora Borealis was seen in Canada.

As there were very few sunspots visible, and none in a position near the sun's central meridian, one can only assume that the cause of this storm was an active area which crossed the central meridian but which, nevertheless, could not be seen. Now, here is a very interesting point. If there were such an area a day or two past the central meridian, it would be expected to reach there again on its next rotation about October 9, and possibly cause another ionosphere storm two days later. On October 5 a large sunspot group appeared—coming round the sun's east limb-and, though its position did not quite coincide with the previously suspected area, it was very near. It crossed the central meri-dian early on October 11 but, strangely enough, had not given rise to a further disturbance by the evening of October 13. Perhaps this was because its period of activity had already passed before it reached the meridian.

Variations after September 17

Conditions became normal again on September 17, and, apart from a short period fadeout on September 20 (believed to be due to a chromosphere eruption) continued so until September 25. On that day a fairly large group of spots crossed the central meridian, followed by another group on September 27. From September 26 till October 3 conditions were generally poor and erratic, particularly after darkness, when flutter fading was prevalent. This was, we think, caused by corpuscles emitted by the

sunspots as they crossed the central meridian.

From October 3 to 6, conditions were much more stable, but on October 7 and 8, another slight deterioration became evident. This coincided with a magnetic storm which started on October 7, but, as has already been said, the large sunspot

(Continued at foot of next column.)

Reported by VU2EU

Conditions have been erratic on 14 Mc, and at one time (during September), only ZS could be heard. LDUC, the Ellsworth 1938-'39 Antarctic Expedition on the "Wyatt Earp," has shown up on 14000 kc, with W2MQ and VE2lC at the key.*

VU2FO, whose several previous calls were mentioned in the October "DX Corner", is on DC mains. He and several other VU's are interested in 56 Mc, but so far nothing is known of their activities.

VU2FU is a new 'phone in Bombay, on about 14200 kc, and can be QSL'd via VU2LK, who now runs the QSL Bureau for India. Other stations active on telephony are VU2DR, VU2CA, VU2CQ and VU2FS, while XZ2DY represents Burma. VU2AN will be joining them as soon as he gets his new crystal for the HF end of 14 Mc.

7 Mc is practically hopeless in India during the hot weather, but there will be activity on this band a bit later on. A good DX season on 14 Mc is predicted, and VK's, XU's, ZL's and J's are beginning to break through; J5CC is the most consistent of

On 28 Mc, VU2EU is active and looking for DX, and both he and VU2ED are carrying out aerial tests.

Readers in India, Burma or Ceylon, whether listeners or transmitters, are cordially invited to provide material for these notes-it is hoped to establish them as a monthly feature—by getting in touch with VU2EU, W. H. G. Metcalfe, 3rd Indian Divisional Signals, Meerut, U.P. not later than the 5th of each month for the following issue.

* [We shall be glad to know if anyone in England has yet logged LDUC.-ED.].

Useful Pamphlet

Many of our readers must be interested in "Avo" instruments, as the range covers every conceivable requirement in test and service work. We have just seen a copy of a small comprehensive folder, available free on request from Messrs. The Automatic Coil Winder and Electrical Equipment Co., Ltd., Winder House, Douglas Street, London, S.W.l, which gives main details of over a dozen essential meters of various types. All "Avo" products have long been known as setting a standard in their particular field.

group had not reached the central meridian on that day, and it seems doubtful if it can have caused these two phenomena.

Short-wave conditions were steady again by October 9, and have continued so. It is interesting to note, however, that winter darkness conditions seem to have set in earlier than usual this year. It will be noticed, for instance, that even when conditions have been stable, North American stations on frequencies above 9 Mc have faded out between 2130 and 2300 GMT. This seems to uphold the view that the maximum of the solar cycle is already past.

CORRESPONDENCE

The Editor invites comment on the views expressed.

LF end of 14 Mc

The warning of Cairo is that we may in the future see many of our amateur frequencies taken away. Disuse of a band, or parts of it, cannot fail to be seized upon as an excuse. It is therefore regrettable that the LF end of 14 Mc is so sparsely populated; for no good reason, there has been a drift to the HF end by amateurs all over the world, entailing needless QRM. The remedy is obvious, and I think you would do Amateur Radio a service if you sponsored a "rush to the LF end."-E. H. Cox, Capt., R.A., G3CT, R.A. Mess, Woolwich, S.E.18.

[In spite of the fact that our own QRP is at the LF end, we agree that the QRM situation on 14 Mc might be cased somewhat by better distribution over the band. It is certainly essential that for the next few years full use be made of all amateur frequencies, from 1.7 Mc upwards.-Ed.]

Plea from Palestine

I do wonder why so much space is devoted to the "Calls Heard" section, for I do not see any valuable information in it, but may I dare to ask you: Why all of the description you are giving, either transmitters or receivers are entirely for battery operation, and I do hope that those who are having an AC QRA with no QRM at all would like to build an AC operated receiver or transmitter. Owing to the fact that a Ham spirit has found its home in my body and soul, I would like to build for me a small receiver which will surely work FB.

I shall be delighted to see a circuit of a 0-v-2 with American tubes, as these tubes are much easier to get, and I hope that the overseas readers will agree with me, and this 0-v-2 should be able to hook-up a station from 5 to 180 metres, for much DX can be done with a small set having such a coverage. It should use plug-in-coils and should be built complete for itself for AC mains, 230 volts.

If any of our overseas readers care to drop me a line regarding Amateur Band reception and transmission. I shall be delighted to exchange views and things with him.—Reuven Sokolovsky, 4 Nachlat-Benjamin Str., Tel-Aviv, Palestine.

[Thank you, OM. We value your suggestions and wish you luck in Amateur Radio.—Ed.]

Straight v. Superhet

Why does Mr. Paint, in the October issue, support the superhet so readily? To my mind, the straight battery set is the very best receiver one can have for DX. A local amateur has been using an American communication superhet, and borrowed my 0-v-Pen while I was away. I had great diffi-culty in retrieving it on my return, and he has since built one similar to mine, which he says he would far rather use than the communication receiver. I might add that I entirely agree with Mr. Roffey's letter in the same issue, about 56 Mc and the cutting down of the "DX Corner" and "Have You Heard?"—D. Scott-Job, 2DBW, 13 Mayfields Close, Wembley Park, Middlesex.

Suggestion and Criticism

"On the Amateur Bands" and "DX Corner" devote space to much the same material. Could they not be combined under the title of "Band Activities"? Each band could have its own subheading, so that information on those in which one is interested could be picked out easily. No "Calls Heard" should be accepted unless full details are given, while Club history and news are not of much value, especially as the activities are past; but future notices might be useful.

I should like to point out an error on p. 24 of the October issue, where it is said that images are found separated by the intermediate frequency of a superhet receiver. Surely this should read twice the IF? And what is this "accurate frequency" business, on which there is so much disagreement in the DX Corner? While on this subject, would it be possible to give some marker stations for the 14, 28 and 56 Mc bands?-W. H. PIERCE, 6 Glanfield Road, Beckenham, Kent.

[DX Corner is concerned mainly with results of DX listening and the pooling of information on everything relating thereto; Amateur Bands, on the other hand, deals with the use of them by transmitters, and DX results are only incidental to a discussion on, say, QRP or aerials

With regard to the slip about image reception, we of

or aerials.

With regard to the slip about image reception, we of course accept the correction with bowed head. In the example given in October's DX Corner, the BC station would have to be on 15,200 kc for its image to appear on 14,300 kc, assuming an IF of 450 kc.

The information on amateur frequencies offered by readers is published to assist in the location of DX stations, and obviously not for calibration purposes; the trouble is that these stations often change frequency. Reliable markers for 14 Mc are JNJ, 13,945 kc, and WIK, 13,930 kc, while "Have You Heard?" in this issue gives several BC stations between 26 and 31 Mc. When 28 Mc is open, it is usually alive with signals, and cannot easily be missed on a receiver tuning over ten metres; see DX Forecast. There are no markers available for 56 Mc, but this band can be roughly located on an oscillating detector by looping one end of 8-ft. of wire near the grid coil, when variation of the tuning will disclose a point at which oscillation ceases sharply, starting again when this setting is passed. The "hole", due to the resonating effect of the 8-ft. acrial, will be at about 5 metres.—Ed.]

Are we misunderstood!

I have become rather alarmed at the tendency of your publication to support and encourage the unlawful use of high power in the newer stations. This I think is deplorable, and I am in full agreement with 2CCD's remarks, as published in the September issue. There are plenty of G3's and G8's on 7 Mc who daily do great work on less than 10 watts, many of them with only a CO to feed the aerial.


"Old Timer" says that the average power pack installed by new stations nowadays gives 1000 volts. There are eight stations in this town alone, and none of them have more than 350 volts.—R. L. PLUCK, 2DIC, 9 Prospect Road, Southborough, Tunbridge Wells, Kent.

[We hope that precisely the opposite tendency is evident as the policy of the Magazine, and that our concern for the observance of the law and the ethics of Amateur Radio is equally obvious. 2DIC's assertion as to the purity of Tunbridge Wells in this respect is therefore most welcome.—Ed.]

(More letters on page 13.)

The Other Man's Station

G8LP



THOUGH H. G. HANLEY, 20 Uplands Avenue, Bradmore, Wolverhampton, is now signing G8LP, he is actually an old-timer who commenced transmission shortly after the War.

In those days, when prefixes were not needed, the call was 5AW and, apart from a powerful buzzer which would splash a signal about three miles when put in series with the aerial, the transmitter was a single-valve self-excited affair working on 200 metres; in 1922, this gave QSO with Denmark using 0.8 watt into one of the old Cossor valves with a hooded anode. Then 5AW went QRO to five watts, whereupon the hood got white hot and finally fell off! Another of his experiences about this time was participation in the famous Trans-Atlantic Tests on 200 metres, when Paul Godley was commissioned by the A.R.R.L. in December, 1921, to come over to England and see if he could hear American amateurs. While Godley shivered in his tent up in Scotland. 5AW was bringing them in on a variometer-tuned detector with one stage of noise.

Back on the air in March, 1937, after 12 years' inactivity, G8LP started with a two-stage '59 tritet-'46 PA CC transmitter and 20 watts input; he was WAC on 14 Mc in two months, the receiver being the Magazine Class-B One-Valve, first published at that time.

The photograph shows the present equipment: RME-69 receiver, crystal microphone with Class-B set just behind, the plug-board for phasing and changing over the various centre-fed aerials, and the rack-type transmitters and power supplies. The big set is 6L6-T20-T55, with a class-AB modulator, and the transmitter on the extreme right is the '59-'46 rig, class-B modulated with a pair of 53's. A neat, attractive and efficient layout, and the cards show that the signal gets there.

G8LP's main interest is in aerials, with which he has done a considerable amount of work. The stand-by is a ½-wave top centre-fed with 72-ohm line, which he finds excellent for general operation on 14 Mc. About 70 countries have been worked to date.

CORRESPONDENCE—continued from page 12.

CW on the National 1-10

It may be of interest to owners of this set to know that it can be converted into a reasonably efficient straight CW receiver by putting a 3-megohm leak in parallel with the existing 20-megohm grid resistor. It is also advisable to disconnect the hiss filter, but this is not essential.—DAVID MITCHELL, GW6AA, The Flagstaff, Colwyn Bay, N. Wales.

Forward, Wigan

I would like to get in touch with SWLs and transmitters in the Wigan district with a view to forming a club. I am also willing to stand by for tests on any band from 1.7 to 56 Mc, and would be particularly glad to hear from transmitters in the Lancashire area using five metres. My receiver is a Magazine 0-v-Pen for 56 Mc, and a home-built 6-valve SS superhet for the other bands. I can fully endorse the opinion of 2FIK regarding IF regeneration in superhets; the increase in sensitivity and selectivity is remarkable.—F. J. RUTTER, 2FMF, 324 Wigan Road, Standish, Wigan, Lancs.

Not Good Enough

Certain firms want reminding of their slackness. I have been waiting 10 days for an estimate from a large concern for a ten-watt transmitter; the same firm took a fortnight to deal with a simple enquiry about crystals. In another case, my cheque was accepted (and passed immediately), but I had to wait three months for the goods and collect them through a solicitor. A third concern advertised a piece of apparatus as "second-hand, but perfect," but it arrived quite unusable. 'My latest experience is to be informed that goods never received by me were sent on such-and-such a date.—A. J. HILL, G3RC, Robin Hood, Catsfield, Nr. Battle, Sussex.

Reports, Please

I should appreciate SWL reports on my 7 Mc 'phone transmissions—frequencies 7080, 7106 and 7160 kc. Regarding Calls Heard, I also would like to see more reports of G calls logged overseas, and consider that printing scores of W's is a waste of valuable space.—R. L. CASTLE, G6CB, 7 Caxton Road, Wimbledon, London, S.W.19.

On The Amateur Bands

By Old Timer

Those of us who are interested in DX will know the anxiety and impatience with which we wait for some other station to finish a contact with an unusual country. This is natural, but it should not lead to the sort of behaviour which is now very prevalent. We deplore the tendency to "sweep" an electron-coupled oscillator on top of a station working the rare country before he has finally finished the QSO. Ask yourself: Would you intentionally interrupt a conversation between two people by "butting in" and preventing one of them from continuing? We hope that you would know better!

How much more is this an ill-mannered action if we put 250 watts on top of a 10-watt signal—what hope has the 10-watter of finishing his contact? Let us resolve to wait with patience until the final "VA" is sent, before settling on the desired frequency. It is equally important, however, that the station in contact should not send "VA" until he means it, otherwise resultant QRM will be his fault.

If we are lucky, make our contact, and then have no more interest in the DX station, it not fair to continue to use that same frequency to which we have QSY'd, especially when this frequency happens to correspond with that of the DX station. To call "Test" immediately afterwards merely means that we are swamping his "CQ." This latter point has been brought about by the modern tendency of calling a station on his own frequency, with the result that the unfortunate DX operator may end the evening by having a dozen ECO's on top of him, the majority of which will probably not be stable, and the most selective of receivers cannot cope with such a condition.

Stability of Signals

There is no doubt that this intense interest in DX working on 14 Mc has taken us back a step or two from an experimental point of view. The desire to grab new countries at all costs has produced an alarming number of unstable ECO's, and we feel that we shall not be contradicted in saying that it is the sole reason for the indiscriminate use of this method of frequency control. Most of the operators employing ECO drive have at least one crystal for alternative use, but many of them do not, or cannot, produce a note which sounds anything like the good T9x that used to be heard from their stations. Contests bring forth quantities of chirps from hurriedly constructed oscillators, and the contestant at the other end is so anxious to make_a quick contact that he reports the signal as T9 without even thinking.

Just two years ago the 14 Mc band was beginning to sound musical, the notes were good and clean, and the general technical advancement had reached a high level. British signals set the standard throughout the world for stability. Then, technical data was published on the "easy" construction of the ECO to give a T9 note "equal to any CO".

Unfortunately, the hams showed themselves to be utterly untechnical and just could not produce that T9x signal that the data promised them—the old crystal had hidden their technical shortcomings and had ironed out the chirps, but the ECO showed that it is necessary to know what happens in an oscillator before you attempt to make it drive the PA.*

We feel that is is bad practice to do anything which can be considered as a retrograde step—if you cannot put out a really steady keyed note from an ECO, then go back to crystal control, even if you have to equip yourself with four or five crystals to spread over the band.

Difficulty of Reception

Apart from the horrid chirps and poor notes which are produced, there is another point to consider; that is, the receiving angle. Those who use single-signal receivers with crystal-filters know that it is impossible to peak a chirpy signal with the crystal in circuit, with the result that QRM will destroy the readability at once. A pure T9x signal can be pulled right through a half a dozen stations and be made QSA5, which is surely a great advantage if you seek to communicate something more than a mere formula QSO. There is nothing more annoying than when attempting to copy one chirpy signal, another creeps right through to the other side of the beat note. This does not usually occur when CC is used, although we know that nasty chirps can be produced when the PA is not correctly neutralised.

Your help is needed to clean up this state of affairs before it is too late. Do we want to go back 10 years?

More on Ham Spirit

G8DU of Hanley offers a few thoughts on old timers and newcomers. He writes: "We read of old timers throwing their weight about and young timers feeling very small. Some that have been to see me have been so abashed that they have almost crawled in on their chins. There is no reason for this; all of us have experienced the thrill of that letter from the GPO containing our call and permission to operate, and yet some people take on that ad astra bearing and show the timid newcomer the 'works' with a 'see Naples and die' effect.—It's not playing the game with the fellow.

• "The Younsters"

"And now, the 'young squirts.' Some of you don't wait for your call sign and go on the air as soon as you can get some sort of signal into the aerial. But please don't come and boast about it to licensed hams. Not very long ago I received 16 cards from British stations and 7 cards from

^{* [}Is A. A. Mawse's face red!-ED.]

overseas for contacts I knew nothing about, and one of them enclosed a paper advertising a system of sending code which could be learned in ten easy lessons—I really wasn't fit to live with for days!

"We all have our faults, but we have our good points too, so when young '16-year-old' comes along to see you next time, full of the DX he has been hearing on his one-valver, listen to him and help where you can; don't just show him that 16-valve receiver of yours that was built with the loss of sweat and sleep, and say 'quite a simple little job.' Let him see the inside of your apparatus, and explain the difficulies that you encountered."

Self-conscious 'Phone Operators

G8DU continues by saying: "There are thousands of SWLs to-day who sit and listen to the amateurs, I was told not long ago that some of the stuff put over by amateurs was as funny as any B.B.C. variety;—were you given a licence to compete with broadcasting? And just because you realise these folk are listening, don't go all 'high hat' and throw your aspirates in the wrong place. A listener came in the other day and told me he had an interesting time listening to an amateur 'phone station who was having trouble with a 5-amp, switch. The SWL asked 'couldn't he have mended the thing, I thought you fellows could tackle difficult jobs, let alone simple ones!' I wonder if we can?"

A Northern Ireland Station

We are showing you the efficient-looking transmitter operating by E. O. Byrne, GI8LF, of Clogher, Co. Tyrone. The line-up consists of a 59 CO or tri-tet link coupled to a P650 PA. The two bottom panels house the 160-



panels house the 160-metre transmitter which uses another 59 CO link coupled to a PX4 PA and keying for both rigs is effected in the suppressor/screen lead to the COs. Two aerials are used at the station; a half - wave Windom sloping from 45-ft. to 20-ft. for 14 Mc, and a 99-ft. end-fed which can be used on 7 or 14 Mc, or on 1.7 Mc by the addition of an 80-ft. counterpoise. The longer aerial points N-S while the Windom slopes towards the SW.

The power supply consists of 220 v. DC mains with the addition of

120 v. accumulators and the receiver is a SG-y-Pen. His best DX includes W 1,2,3,4,8,9, VE1, LU, PY, HH, VU, VK and FA, but he is still waiting for the VK card to claim WAC.

GI8LF is particularly anxious to obtain listeners' reports on his 1.7 Mc CW transmissions, and we feel that this sentiment will be echoed by most amateurs who operate on this frequency.

The British Short-Wave League

The Season's Plans

Like everyone else in Amateur Radio, the B.S.W.L. is looking forward to a busy and useful winter season, this being indicated by the healthiest of all signs—a rising characteristic on the membership curve, which has been helped up by the recent amalgamation.

To the short-wave enthusiast, the B.S.W.L. offers useful services and many advantages: Identification with an established society known all over the world, a well-rum QSL Bureau handling thousands of cards, a QRA section, and the League's monthly Review. This is published as a supplement to The Short-Wave Magazine, members receiving them both free by post each month; the Review does not of course appear in the bookstall issues of the Magazine.

The inclusive subscription covering all the above is 7/6 per annum, with a small charge for the various proficiency certificates granted to those who earn them. A high standard is set in these, and they are recognised as proof of efficiency in DX working.

• The Transmitting Section

Newly formed, and with a nominal subscription only at present, the main object of this Section is to keep in active League membership those who hold either full or AA transmitting licences, of which there are now many among B.S.W.L. members, and more in the process of graduation.

It is not intended that the Transmitting Section of the League should compete in any way with established national or international societies already representing the amateur, though its future policy will naturally be dictated by circumstances. In any case, much depends upon the support received by this branch of the B.S.W.L. organisation, and it will take time to develop.

Present plans include the provision of a lending library of text-books, to be available to members only, and an Information Bureau to assist transmitters in every possible way, thus promoting closer collaboration among licensed members and stimulating an interest in Amateur Radio throughout the League generally.

An advisory council is being formed, and several well-known amateurs have promised their active support. Organisation and policy will be worked out as membership increases, and there are many projects in mind which will interest both transmitters and listeners.

A stamped addressed envelope to the Secretary, British Short-Wave League, Ridgewell, Halstead, Essex, will bring full information regarding B.S.W.L. membership, and the Hon. Secretary of the Transmitting Section is J. R. Garrett-Pegge, G3MI, The Meades, Chesham, Bucks.

Adventures of an Op.-

No. 10 "FIRE"

By N. P. Spooner (G2NS)

SHORTLY AFTER the Croton oil episode had quietened down a bush fire came sweeping across one corner of the Company's enclosures. A galloping Paraguayan fence-repairer first brought the news and a dozen orders were bellowed at the assembling hands as the ranch suddenly sprang into roaring activity.

After a couple of miles we left the trail and cut through the scrub until we struck an angle of the barbed-wire fencing. Following it up we came to a gate and from there, like the angry murmuring of a pogrom, we heard the distant crackling of the conflagration. A mighty cloud of smuts and pieces of burning herbage swooped and whirled like demented vultures above the trees. We felt the stiffing heat and could see angry tongues building up a vast sheet of flame on the far side of a clearing. A freshening wind fanned it into an inferno and drove it along furiously. Colossal showers of sparks, exploding like a shelled ammunition-dump, were thrown forward and ignited fresh growth. A rolling cloud of dense, acrid smoke swayed and hesitated and, away over higher ground, there sped mixed bands of large and small birds who fled before the approach of the devouring demon that soon reduced everything to ashes.

We were too late to do anything and could only wait and watch the fire, crackling like a thousand rifles, go roaring on its way. It left behind it a blackened, devastated track and drunken lines of twisted wire fencing in a still-glowing region where, through the outward silence of the approaching night, one could imagine the mysterious voices of nature issuing apparently from the tortured tree-trunks themselves.

Civilisation beaten

It was a wild State where nature performed wild deeds. First it was explored by the missionaries, then ravished by adventurers, over-run by feverish fortune-hunters in a gold rush, abandoned again to the advancing jungle. The rubber boom peopled it once more but prices fell and back surged the bush. The cattle trade flourished and it teemed anew with activity, but a decline set in and wild life once again claimed possession.

What the future holds for it no one knows, but bad men still welcome its wildness as they flee there from the consequences of their evil deeds. Although the North West railway ran by, like a thin ribbon of civilisation, one had only to go a few miles from the metals to meet the advancing bush and make the acquaintance of jaguars, rattle-snakes and anacondas.

A tale is told of a city-bred police-sergeant and six men ordered to hunt down an armed half-caste who had crossed the border from the scene of an atrocity in the neighbouring State. Each day the pursuers heard the crack of one single rifle shot and each night a freshly-turned mound of earth marked the result. Two months later a solitary scarecrow returned to report that no capture had been made.

It was the sergeant, minus ears that had been slashed off with a razor.

In what manner bad men were hunted in the interval we never heard, but apparently the law suddenly decided to fight with modern weapons.

A Jungle Station

One day, after riding for four hours to the nearest railway halt in search of native fire-water, we recognised the distant sound of some sort of internal combustion engine gaily spluttering away behind a newly-erected wooden shack. After loading up our cow-ponies, pannier fashion, with petrol tins of fire-water, we dispensed some of the red-eyed sugar cane juice to strange military police that we found littering the neighbourhood. The act sealed eternal friendship and gave us immediate entry to the mysterious shack where we were very surprised to find a perspiring Op. busy brass-pounding

A complaining motor-bicycle outside, of about 3½ HP, and jacked up on its stand, was doing its best to run a small alternator supplying the power for a portable spark transmitter. The sending gear consisted of the usual step-up transformer, spark-gap, key and inductances. The transmitting aerial was a weird looking array something like Fig. 1 and supported on crazy saplings cut from the bush. Fig. 2 shows the rough lay-out and, to retrace our steps in radio history, we can remind ourselves that the current was generated at a low voltage in order to avoid the difficulties of constructing a high-voltage alternator and the undesirability of handling high potentials.

For this latter reason the primary was keyed and the step-up transformer then raised the voltage to the high value necessary for charging up the condenser. As a spark discharge caused the air in the gap to act as a conductor, and as a short time had to elapse before it could regain its insulating properties, the alternator had a tendency to form a permanent arc across the gap because the current flowed first in one direction and then in the other. That would have stopped the condenser from becoming fully charged up and in order to avoid it a choke was introduced into the secondary circuit.

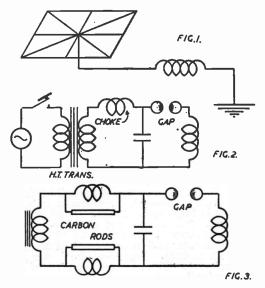
Snags!

That sounded splendid in theory but, right away, produced two oscillating currents, one being the choke and the condenser and the other the inductance and the condenser. It was therefore necessary to arrange that the choke and condenser were tuned to the same frequency as the alternator. The gap had to be so adjusted that the discharge took place just at the moment of highest potential across the condenser, caused by the second half oscillation, and not at the lower potential given by the first half oscillation. A spark therefore occurred once in each complete period of the alternator and the spark train frequency was the same as the alternator current frequency.

The Op. in charge seemed chiefly concerned about the bother of spark gap adjustment and, between gulps of sugar-cane juice, explained that because the alternator current fell to zero when the condenser was fully charged, the gap had to be set so that it broke down just before the maximum was reached.

If the spark gap broke down too soon, alternator current would flow into the condenser and cause areing. If the gap broke down just as the condenser reached its full charge, the charging current would rise before the oscillations had time to die down and again areing would result. If the gap was shortened to allow a spark twice during each period, areing would also occur because the gap had no time to recover Bad adjustment of the gap could even split the note by an intermediate effect in which two sparks occurred in one cycle and then only one in the next!!

We noticed that all the "hot" parts of the gear were enclosed in netting that switched the alternator current off if it was lifted up and, speaking of shocks, the Op. expressed his opinion that although the resistance of the human body varied, the average from one hand to the other was normally about 20,000 ohms. Whether a shock would prove fatal depended upon the degree of skin moisture



and the general state of health, but on an average an eighth to a sixteenth of an amp. was, he considered, usually all that was required.

Safety gaps protected the step-up transformer by allowing any arc to form across them if the secondary voltage rose above a safe level. Such an arc would rise, by its own heat, on two eccentrically mounted brass discs and, as the higher it rose the bigger would become the distance across which it had to jump, it would thus eventually blow itself out automatically.

More trouble

Another source of trouble appeared to be "back oscillations." These were caused by HF attempting to flow back through the transformer secondary instead of across the spark gap, when the condenser discharged. If the end turns had set up across them a large voltage to earth, then the transformer insulation might be broken down. To avoid it, two protecting coils of 300 henrys each were often placed as shown in Fig. 3. By themselves, they

would sometimes prove worse than useless, because each had a capacity of its own. Add their inductance to that and it can be seen that the circulating currents thus set up were also quite capable of puncturing the transformer end-turns insulation. Safely to damp out the back oscillations therefore, two non-inductive carbon rods were shunted across the protecting coils.

A crystal detector and headphones were used on

A crystal detector and headphones were used on the receiving side and constant touch thus kept with the portable sets carried by the field parties.

Wishing the Op. good luck we emerged from the hut only just in time to save the contents of a tin of precious red-eyed hooch from being syphoned out by the station-master's thirsty offspring.

Next Month - - - No. 11: "APPETITE."

Radio Service Work

To all those with a living to make in retail radio, it is obvious that efficient service work is a sine qua non; in fact, with something like eight million receivers in operation, it is evident that there is a big field for the competent repair-man. The Borough Polytechnic, Borough Road, London, S.E.1, one of London's famous teaching institutions for those who have to study in their spare time, has just started afternoon and evening courses in Radio Servicing in which special attention is given to practical repair work and the most recent developments in the construction of radio receivers.

Bargain News

We have recently seen a very fine delivery of high-grade apparatus for disposal at bargain prices, including low reading thermo-couple and hot-wire RF ammeters, moving coil milliammeters in ranges from 0-1 to 0-500 mA, Cyldon transmitting condensers, sending keys, Morse recorders, etc., etc. Available for inspection at Messrs. Electradix Radios, 218 Upper Thames Street, London, E.C.4, readers will find much else to interest them at these famous stores. Full lists are of course ready for those who must order by post.

Some New Condensers

The latest catalogue issued by Messrs. The Dubilier Condenser Co., Ltd., Ducon Works, Victoria Road, North Acton, London, W.3, is of interest in that certain types not previously listed are now shown and priced. Information by special enquiry is also obtainable on low-value fixed condensers for transmitting purposes, and all who construct their own gear will find the new Dubilier catalogue very useful.

The Morse Recorder

We are informed through Cecil Phillips, 2DMP, 181 Kingston Road, Staines, Middlesex, that carbon rolls for the Morse Recorder described in a recent issue are available from Messrs. A. E. Orford and Ca., 44 Gutter Lane, London, E.C.2. These are 1-in. wide and 106 feet long, and are quoted at 12/per dozen reels. Smaller quantities or singles could no doubt be obtained at a slightly increased rate. The tape is wound on a cardboard centre.

HAVE YOU HEARD . . .

RECEPTION CONDITIONS were not particularly brilliant during the earlier part, or middle, of last month, the lack of new and interesting transmissions being most

unusual for the time of the year. Admittedly, the American signals maintained their customary predominance much of the time, while comparatively good signals were available from the East and South Africa; but apart from a few European locals, nothing of a sensational nature made its etheric debut. This statement is justified by a dearth of readers' reports.

It has been argued that a greater interest is taken in amateur band reception than short-wave broadcast, but I am convinced that this is only due to the fact that it is more difficult to log and identify the latter stations, whereas the majority of the former use English, or repeat their call letters so frequently that under normal conditions failure to identify is practically impossible. A night's vigil may produce nothing new from the BC bands but a few hours of diligent searching in the amateur bands seldom fails to reveal a new "scalp," whether local or DX.

Two facts I will grant to the amateur station enthusiasts: (1) Broadcast bands are practically immune from the bad conditions so often experienced in amateur station reception, and (2) it is far easier to log Japan, India, and one or two other countries in the BC bands; but wouldn't the BC listener give a lot to be able to hear such unique DX as Pitcairn or Reunion!

Watch out for these

Seasonal conditions are responsible for the disappearance or re-appearance of certain stations. There are a few I am finding particularly elusive just now and I should be glad if readers would make a point of keeping a look-out for them; they are HS8PJ (or HS6PJ as it is now reported) on either of its frequencies, ZBW (31.49 m), COCD (now back on 48.92 m), CFCX (49.96 m), CJCX (49.92 m) and VPD2 (31.47 m). Reports on these or any others of interest, should be addressed to me c/o The SHORT-WAVE MAGAZINE.

Boosting up that Super

Readers may be interested in the following tip. In addition to an array of battery receivers I use an all-wave seven-valve super-heterodyne that is sadly in need of rejuvenation. Short-wave reception is just possible on the lower frequencies but above 12 Mc or so the efficiency wanes almost to zero. To compensate for this I attach an 0-v-2 to the same aerial, switch both receivers on, tune to the same station and gradually increase reaction to the verge of oscillation, resulting in an enormous increase in the signal strength of the super-heterodyne. At the time of writing W2XE is R4 on the loudspeaker but the "pre-selector effect" from the 0-v-2 has increased the strength to R8, sufficient to drown the thumping of my typewriter. This may be

Compiled and Presented by F. A. Beane, 2CUB

unorthodox (I'll leave this to the more technically minded of our fraternity) but is extremely effective, and more economical than purchasing an expensive

pre-selector unit or amplifier.

The News—Africa

Mozambique. I should like to take the liberty of reminding readers that on November 28 stations CR7BH (25.6 m), CR7AA (48.8 m) and CR7AB (85.92 m) are to broadcast a special dedicatory programme to members of the British Short-Wave League, from 1500-1600, during which a message

from the writer will be transmitted.

CR6AA, Lobito, Angola, has kindly obliged with the following details relating to his broadcasts; incidentally, my letter to the station took seven months to reach its destination! Schedule: Mon., Wed. and Sat. 1945-2145 GMT; power 1,750 watts; opening and closing announcements in Portuguese, French and English, in the latter as "This is Lobito calling, Portuguese West Africa, short-wave broadcasting station CR6AA"; only Portuguese is used during transmissions, and the identification signal consists of three piano notes; frequencies 7,614 and 7,177 kc. The engineer-in-charge is Sr. Alvaro de Carvalho, and the address "Estação Radio Difusora CR6AA, Caixa Postal 103, Lobito, Angola, Portugese West Africa."

The Americas and West Indies

W2XAX, New York City, is the call of the new CBS television transmitter (441-line definition) to be housed in the Chrysler Tower. Details of power, frequencies, etc., are not yet available. W9XJL, Superior, Wisconsin, 11.49 m, and W9XUP, St. Pauls, Minnesota, 11.6 m, are both well heard from about 1600 to 1900. Reports on the former should be addressed to "Head of the Lakes Broadcasting

R. Gammons has very kindly supplied the following particulars of other USW transmissions:— W3XEX, 26.05 Mc, Norfolk, Virginia, a 50-watt

relay of WTAR. W9XAZ, 26.40 Mc, Milwaukee, Wisconsin, 500-watt relay of WTMJ.

W2XQO, or A, 26.55 Mc, Flushing, NY, testing around 1400.

W9XER, 31.6 Mc, Kansas City, heard at 1410 and 1515, owned by Midland Broadcasting Co.,

Kansas City. W9XHW, 31.6 Mc, Minneapolis, heard 1300-1600, 50 watts.

W8XOY, 31.6 Mc, Akron, Ohio, heard at 1338. QRA P.O. Box 830.

W3XEY, 31.06 Mc, Baltimore, operates daily 2100-0500, 100 watts. (Verifies by QSL, well heard last year; QRA "The Baltimore Radio Show, Inc."—F.A.B.).

W3XKA, 31.8 Mc, Westinghouse International Station, Philadelphia, operates daily 1500-0400.

W1XEQ, 41.9 Mc, Mount Washington, Mass., testing with aerials directional to Europe around 1610.

WIXAL, Boston. This station now issues a fine programme booklet to members of the World-Wide Broadcasting Foundation, but the schedule is rather too complicated to reproduce in full.

COCA, Havana. A. G. K. Leonard obliges with COCA, Havana. A. G. K. Leonard odliges with the following data concerning this newcomer:—frequency 9,100 kc; relays CMCA, Galiano 102, Havana; power 100 watts; schedule 1300-0500 daily; English announcer our old friend Alec Kinghorn (a Scotsman) of COCD-tobacco publicity fame; verification by QSL card.

YNLG, Managua. Mr. Leonard also tells me that this station has moved to 45.3 m. 6.610 kc. with

this station has moved to 45.3 m, 6,610 kc, with 1,000-watts power. A new QSL is sent out giving the QRA as "5a calle No. 207, Managua," but the slogan, "Radiofusora Nacional YNLG, Ruben slogan, "Radiofusora N Dario," remains unaltered.

HH2S, Port-au-Prince, Haiti. The same reader states that this station now sends a card in place of the original letter-veri, and has changed hands, the new owners being The West Indies Broadcast-

Better Reports, Please!

From the Director of the AIR, Delhi, I have received the following note:—"All India Radio, Delhi, feels indebted to the above Club (BSWL) and its members for supplying valuable data regarding this station's programmes and performances. It is

Britain. The long-wave transmitter mentioned in announcements is on 183 kc with 120 kw power, and the address "Turk Mühendisler Birligi, 5 No Lu Oda, Yeni-Sehei, Ankara, Turkey." Reports are welcomed but not verified by QSL at present. A. G. K. Leonard reports TAP on 31.7 m testing with recordings and announcing in English, finally closing at 2100 with their national anthem.

I am particularly grateful to these readers for their news items and take this opportunity of ex-pressing my apreciation of them. Please keep it

Broadcast Highlights of the Future

Probably one of the most popular forms of light entertainment is the cinema or theatre organ, a statement which I think is amply justified by the fact that such programmes figure very prominently in the American, BBC and Dutch AVRO and VARA broadcasts, but I wonder how many of us shortwave-light-organ-music enthusiasts are aware of the excellent recitals radiated by the CBS over W2XE, 13.94 m? On Sundays from 1300-1330 there is the "Organ Reveille," and at 1400 "From the Organ ' On Mondays, Tuesdays, Thursdays and Fridays a 15-minute programme of popular music, generally played by Fred Feibel or Ann Leaf, is available for 1430-1445 (I can recommend this), while on Saturdays the well-known Lew White pre-

African and American News-Readers' Notes-The Corn-Husking Broadcast

felt, however, that enough importance is not attached to the necessity of a detailed reception report, without which it sometimes becomes rather difficult to forward a verification. AIR will feel obliged if this fact is brought home to the members of the Club." But tell me, AIR, why my two carefully detailed reports have been ignored! And one related to a test broadcast at an unusual hour for European reception.

Readers write—

The following was passed on to me by a reader:—"Apropos your notes in the October issue re VP3MR and VP3BG, Georgetown, here is an instance of a very curious coincidence. I logged VP3BG recently for the first time in three years and decided to send him a report. Imagine my surprise when three days later I was introduced to a young lady from Georgetown who, when I mentioned the subject to her, turned out to be a personal friend of the station director of VP3BG, a next-door neighbour of the former director of VP3MR and was acquainted with most of the station staff in Georgetown. Strewth" !- W. Desmond Martin, 2CMX (Co. Antrim). To which I can only reiterate "Strewth"! Strangely enough I have managed to log VP3BG with fair regularity for

P. Larrys of Croydon (I am uncertain of the signature) reports verification of his reception of the 15,195 ke TAQ transmission, the first report from sides at the console between 1500 and 1530. Later, at 2100, Charles Paul may be heard over the 19.64 m channel.

A rather fascinating feature of the NBC grammes to be heard over W2XAD-XAF is "Halfand-Half"—and the best of each"—a rather unique combination of light classical and dance music or "swing," played alternately by a small string orchestra. This has been heard on Tuesdays between 2130 and 2200, but I am not certain whether it is still broadcast as the 2115-2200 session of the station's programme sheet is not detailed.

On November 3 champion corn-huskers from eleven states of the U.S.A. compete for the 1938 "corn-husking" title on a farm near Sioux Falls, North Dakota, and NBC microphones will pass on the event to listeners over station W3XL (formerly W3XAL), 16.87 m, at 1730. This is a feature of the well-known Farm and Home Hour and, according to the NBC, "This year the listeners will first hear an explanation of the event and the conditions under which the contest is held. Then as the pick of the nation's corn-huskers race down the rows of standing corn, an announcer with a portable transmitter will follow them, picking up the sounds of corn being ripped from the stalk and the bang of the picked and husked ears as they are tossed into the waggon boxes." The italics are mine; I have no comments! But still I have heard this programme, or commentary, in the past and consider it deserving of attention because of its novelty.

PREMIER RAD

Makers of High Grade HAM GEAR AT REASONABLE PRICES

Premier Mains Transformers.-

Screened primaries 200 - 250 volts. Fully Guaranteed. Wire end types.

S.P. 250, 250 v. 60 m/A. 4 v. 1-2 a., 4 v. 2-3 a. 4 v. 3-4 a., all C.T., 10/-. S.P. 300. 300-300 v. 60 m/A., 4 v. 1-2 a., 4 v. 2-3 a., 4 v. 3-4 a., all C.T., 10/-. S.P. 351. 350-350 v. 150 m/A., 4 v. 1-2 a., 4 v. 2-3 a., 4 v. 3-4 a., all C.T., 13/-. S.P. 352. 350-350 v. 150 m/A., 5 v. 2 a., 6-3 v. 2 a., 6-3 v. 2 a., all C.T., 13 6.

The above can be supplied Fitted with Panel

The above can be supplied Fitted with Panel and Terminals, at 1/6 extra. S.P. 500. 500-500 v. 150 m/A., 15-. S.P. 501. 500-500 v. 150 m/A. 4 v.2-3 a., 4 v.2-3 a., 4 v.2-3 a., 4 v.3-5 a. all C.T., 21/-. S.P. 502. 500-500 v. 150 m/A. 5 v. 3 a., 4 v. 2-3 a., 4 v. 2-3 a., 4 v. 3-5 a., all C.T., 25/-. S.P. 503. 500-500 v. 150 m/A. 5 v. 3 a., 4 v. 2-3 a., 4 v. 2-3 a., 4 v. 3-5 a., all C.T., 25/-. S.P. 503. 500-500 v. 200 m/A. 5 v. 3 a., 6.3 v. 3 a., 7.5 v. 3 a., or 2.5 v. 5 a., all C.T., 25/-. S.P. 1,000. 1,000-1,000 v. 250 m/A., 21/-.

The above can be supplied Fitted with Panels and Terminals, at 2/- extra. Details of complete range available.

Special Transformers wound to order.

SHORT WAVE CONDENSERS

TROLITUL insulation. Certified superior to ceramic. All-brass construction. Easily ganged. 1/6 15 m.mfd. 100 m.mfd. 2/-

25 m.mfd. 160 m.mfd: 1/9 40 m.mfd. 250 m.mfd. All-brass slow-motion Condensers, 150 m.mfd.,

Tuning, 4/3; Reaction, 3/9.
Double-Spaced Transmitting Types.
mfd. 2/9 40 m.mfd. 15 m.mfd. 40 m.mfd. 4/6 160 m.mfd.

MORE NEW 1939 PREMIER PRODUCTS

A complete range of 7 High Fidelity P.A. Amplifiers for A.C or A.C./D.C. mains operation. With the exception of the two 3-watt models, all Premier Amplifiers are supplied in Black Crackled steel cases, and incorporate the new Premier "Matchmaker" output Transformer, enabling any single or combination of speakers to be used.


6, 8/10, and 15-watt systems are provided with two separate input channels which can be mixed to any level. The 30- and 60-watt systems have 3 input channels. The bullt-in Pre-Amplifiers ensure that the gain is sufficent for any low level crystal or velocity micro-phone. The actual gain of the 6-, 15-, 30 and 60-watt amplifiers is over 100 decibels. Tone controls are also incorporated.

PRICES

11/1020	,			
3-Watt A.C	€2	15	0	
3-Watt A.C./D.C.	€2	15	0	
6-Watt A.C.	£6	15	0	
8-10-Watt A.C./D.C.	£6	0	0	
15-Watt A.C	£7	15	0	
30-Watt A.C	£12	. 12	0	
60-Watt A.C.	£15	15	0	

PREMIER' SMOOTHING CHOKES

60 m/A. 40 hy.	6/6	150 m/A, 40 hy.	11/6
80 m/A. 30 hy.	7/6	250 m/A, 40 hy.	15/-



THE PREMIER **STANDARD** RELAY RACK

This piece of amateur equipment is typical of the thoroughness with which we are tackling the needs of the British amateur.

The two racks are constructed of 1½ ins. x 1½ ins. x 3/16ths in. steel angle with panels and chassis cut from 16 gauge steel.

The panels are finished in black crackle and the chassis and frame in eggshell black finish.

Price ;— 67-in, Rack only			30/
39-in			22/6
10½-in. panels		***	4/4
7-in. Panels		***	3/
3½-in. Panels			1/4
Chassis and Brack	ets .	***	5/4
A 10 to Debut and	Char		

A 10-in. Panel and Chassis and two brackets cost 10/-, and a complete 67-in. rack, with five 10½-in. panels, one 7-in. panel, and one 3-in. meter panel, 6 chassis and 6 pairs of brackets, with all bolts, etc.

Price £4.10.0 Carriage Forward

A complete 39-in. rack, with three 108-in. panels and a 3-in. meter panel, with three chassis, bolts and brackets.

Price £2.14.0 Carriage Forward

PREMIER MATCHMAKER UNIVERSAL MODULATION TRANSFORMERS

Will match any modulator to any R.F. Secondary Load. Triodes, Tetrodes, and Pentodes Class A. Single or Push-Pull Class "ABI" and "B" in Push-Pull or 500 ohms line Input, can easily be matched to any of the following Radio Frequency final stages requiring modulation.

Triodes, Tetrodes or Pentodes operating under Class "A," "B" "BC" and "C" conditions either Single or Push-Pull.

Totally enclosed in cast cases with engraved Panel, and full instructions. Ratings are based on R.F. inputs.

50 Watt, 17/6. 150 Watt, 29/6.

A new range of "Matchmaker" Universal Output Transformers which are designed to match any output valves to any speaker impedance, are now ready.

5-7 Watt, 13/6. 10-15 W 20-31 Watt, 29,6 10-15 Watt, 17/6.

PREMIER MOVING COIL

METERS Guaranteed within + 2 per cent. Model No. 2-Bakelite Case, 3 in., by 3 in. square, with Zero Adjuster.

0-1 m.a move scale voits	ments	with	calibi	rated	27 /4
	200	***	***	***	22 6
0-100 m.a.			3		22 6
0-50 m.a	684			4	22/6
0-10 m.a			400	4.44	22 6
0-1 m.a			200		25/-
0-500 Microan		F = x			31/-

A complete range of Moving Coil Meters is now available. Write for complete list.

SWINGING CHOKES

Designed for use immediately after mercury vapour rectifiers, in Class "B" and similar circuits. 150 m/A. 10/6. 250 m/A. 15/-. 500

VOLTAGE REGULATING TRANSFORMER

250	V. or	our 100 or 1 vice-versa,	10 v. ma Cool	ins up t runnin	o 200-
	able. watts	9/_	150 wa 200	rts	15/6

PREMIER TRANSVERSE CURRENT MIKE

Large output, 45-7,500 cycles+-2DB. Silver anodes. Low hiss level, new re-designed model. Now £1.0.0. Mike Transformer - 5/-


POWER PACKS

Assembled and tested on steel chassis. Valve rectifiers, Generous smoothing and Hum-free output.

350y. 120 m/A.	with	2 extra	4v. L.T.'s 40/-
500v. 150 m/A.		3 .,	60/-
500v. 200 m/A.		6.3v.&	2.5v.or 7.5v.65/-
1,000v. 250 m/A.			£5 . 15 . 0
1,500v. 200 m/A.			£7.15.0
2,000v, 150 m/A.			€8 10.0

Callers can now get their requirements from JUBILEE WORKS as well as 50 HIGH STREET, CLAPHAM, S.W.4 (Macaulay 2381) & 165 & 165a, FLEET STREET, E.C.4 (Central 2833).

All Post Orders to JUBILEE WORKS, 167 Lower Clapton Road, London, E.5 (Amhurst 4723)



The NEW PREMIER 10-15 WATT ALL-BAND TRANSMITTER


Designed by G2HK to meet the demand for a really compact self-contained T.X., which can be used for Phone or C.W. on all bands.

A 6L6 if used as a modulated oscillator in a Tritet circuit, allowing a fundamental and second harmonic operation, without coil changing, from any one Xtal. A 6C5 speech amplifier is R.C. coupled to a 6L6 modulator, giving approx. 9-10 watts audio. A 400-volt power supply with generous smoothing gives completely hum-free output.

Housed in steel cabinet, in black crackle finish, 12 in.

Complete with Xtal and coils for 7 £10-10-0 14 mc. operation . Write for details of all Premier Transmitters.

NEW PREMIER 5-VALVE SUPERHET COMMUNICATION RECEIVER



Complete coverage from 12-2,000 metres in 5 bands. Separate Bandspread Condenser, Beat Frequency Oscillator. Phone Jack. Send-Receive switch. Aerial Trimmer. Provision for single-wire or Di-pole International Octal Valves. For 200-250 v.

Aerial mains (A.C.)
Built into Black Crackle Steel case, providing complete screening. 10½ in. Moving Coil Speaker in separate Complete with all valves and Speaker. £8.8.0

VALVES

AMERICAN VALVES.

We hold the largest stocks of U.S.A. tubes in this country and are sole British Distributors for TRIAD High-Grade American Valves. All types in stock. Standard types, 5/6 each. All the new Metal-Class Octal Base tubes at 6/6 each, 210 and 250, 8/6 each.

EUROPA MAINS VALVES 4v. A.C. Types, A.C./HI., A.C./L., A.C./S.G., A.C./V.M.S.G., A.C./ H.P., A.C./V.H.P., A.C./P., and 1 watt D.H. Pentodes, all 4/6 each. A.C./Pens., I.H., 5/6; A.C./P.X.4, 6/6; Oct. Freq. changers, 8/6; Double Diode Triodes, 7/6; Triode Hex. Freq. Ch., 8/6; Tri. Grid. Pen., 10/6; 31 watt I.H. Triode, 7/6.

UNIVERSAL TYPES, 20 v. .18 amps., S.G., Var-Mu., S.G., Power, H.F. Pen., Var.-Mu. H.F. Pen., 4/6 each.

13 v. .2 amps. gen. Purpose Triodes, 5/6; H. F. Pens. and Var.-Mu. H.F. Pens, Double Dlode Triodes, Oct. Freq. Changers, 7/6 each. Full-Wave and Half-Wave Rectifiers, 5/9 each.

BATTERY VALVES, 2 volts, H.F., L.F., 2/3. Power, Super-Power, 2/9. Var.-Mu-S.G., 4or-5-Pin Pentodes, H.F. Pens., V-Mu-H.F. Pens., 5/-. Class B, 5/-. Freq. Changers, 7/6.

NEW TAYLOR TUBES

T.40. TZ.40. NOW IN STOCK. Price 24/- each. Prices now reduced on 866 Rectifier, now 10/-; 866 Junior, 7/6; T55, 45/-; 203Z, 52/6; 745, 65/-; T.20 and TZ.20, 17/6 each.

PROFESSIONAL SLOW MOTION DRIVE



Direct and 100-1 Slow Motion. Engraved Scale with Hair Line Cursor. 3/9 each



PREMIER ALL-WAVE **SUPERHETS**

A 5-Valye All-wave Superhet Receiver chassis with moving coil Speaker. Wave-range 16-50, 200-560 and 800-2,000 metres. Output 41 watts. Fully illuminated scale with Station Names and Wavelengths. Automatic volume control. Tone control. Provision for gramophone input. Extension speaker sockets. International Octal valves. Complete with valves and speaker

10-VALVE DE LUXE SUPERHET RE-CEIVER; with Rola G.12 energised moving coil speaker. Wave-range coverage from 5 2,000 metres in 5 bands. Two I.F. stages with sensitivity control. "Magic Eye" tuning indicator. Fully Illuminated dial with station names and wave ranges. Automatic volume control, tone control, negative feedback, provision for gramophone input and extension speaker sockets. International Octal valves, giving an undistorted output of 15 watts. Complete with speaker and all valves Price £15-15-0

PREMIER SHORT-WAVE KITS

Are all sold complete to the last detail. valves and coils are included as well as theoretical and wiring diagrams, and lucid instructions for building and working. Thousands are giving ex-cellent results all over the world. Each Kit uses plug-in Coils and the Coils supplied

with a steel chassis and Panel.

1 Valve Short-Wave Receiver or Adaptor Kit 17/6 Valve Short-Wave Superhet Converter Kit 20/-

1 Valve Short-Wave A.C. Superhet 25/-

Pentode Kit ... 58/6

NOW READY. Premier 1938/9 New enlarged Illustrated Catalogue, Handbook and Valve Manual! Send 6d. in stamps for 90 pages of Valve Data, Technical Articles, Circuits and Premier 1938/9 Radio.



Listeners' DX Corner

By The DX Scribe

I. W. K. Smith of New Malden, Surrey, has heard over 600 14 Mc phone amateur stations on the homebuilt 1-V-1 you see in our shack photo. His aerial consists of 20 ft. of wire round the picture rail.

By the time this is in print we shall have winter conditions upon us. This will no doubt mean that the local electricity power station will have to put its booster in circuit to cope with the increasing demands from the enormous body of SWLs. This statement may sound far fetched, but it is said that during a speech of His late Majesty, King George V. one grid station had to allow for an extra 17,000 kw, this being accounted for by wireless reception alone!

this being accounted for by wireless reception alone! Winter means that 14 Mc does not deliver the vast quantities of 'phone DX that are normally to be heard during the summer months, but at the same time, much DX from odd quarters will come through on CW, and we suggest that some winter evenings may be very profitably spent in "swotting" the code. It will pay to turn your attention more to the LF bands, where W's should be very numerous in the early mornings.

• "Overtone" Reception Again

R. W. Iball, 1 Riddell Av., Langalds, Worksop, Notts, asks us to clear up a mystery for him. He was listening on 7 Mc and switched to 3.5 Mc "to see what was doing," but was surprised to hear many of the stations he had just heard on 7 Mc, though at much weaker strengths. As Mr. Iball was using an 0-v-Pen, the reception on 3.5 Mc would be due to the detector valve oscillating and beating its second harmonic with the 7 Mc signal, thus bringing it through on 3.5. To check this, increase the reaction control, and if the signal strength increases then you have "overtone" reception; if the reverse takes place, then you have true fundamental or normal reception.

This Record HAC Business

Norman Vaus of Bournemouth tries to catch us out by stating that the 17-minute HAC by P. V. Jacobs is not a record; what we really meant to say was that it was Mr. Jacobs' record, and the best so far sent to the Corner. We know of one listener in Northern Australia who has HAC in 3 minutes! Norman reminds us of the recent record WAC, in 8 minutes 10 seconds, by W4DLH, G5ML, VU2CQ, VK4JU, SUIKG and HK5AR, when a complete round-table contact took place on January 4 this year; anyone listening then could have made HAC in the same time! K. Sly (2FAU), 16 Buckland Av., Slough, Bucks, claims that Mr. Jacobs' record was not a true one as he included an Asian BC station. Mr. Sly's HAC log included VK2JO, PY2HM, UE3AH, VU2CR, WILAU and FT4AN, heard on May 3 between 2055 and 2115—20 minutes.

Back Waves

2FAU presents us with two "calls" heard on 7 Mc, DV4E and DV6E. There is little doubt that these were back waves or spacers. Some transmitters are keyed in such a way that every time the key is up a signal is still radiated, but possibly on a slightly different frequency; therefore, "Test" sounds like "TMU" on its back wave and "CQ" is "IETEIT"; try it over for yourself!

Our Pet Aversions

C. J. F. Thompson, Moredun House, Fettes College, Edinburgh, 4, has two pet aversions. Overmodulated and frequency-modulated continental 'phones, and those continentals who whistle and say "ah, ah, ahllo" without signing for about 10 minutes, and then switch off their carriers. Unfortunately, we cannot control the actions of our Continental friends, even though this kind of thing does not coincide with our views either! Mr. Thompson sends a general log of 14 Mc 'phones but space does not permit us to publish. From another part of Scotland we hear again from Gordon Birrell of Dundee, who has received a card from XZ2EZ giving his frequencies as 14,200 and 14,360 kc. The best DX heard by Gordon on his two-valver includes ZS6AJ, DJ, 1AX, VQ2HC, FB8AB, FI8AC, KA1BH, PH1RI, VY, 2AY, 3WI, VS7RF and GJ.

• What is QRP?

Bob Everard reports reception of some QRP transmissions confirmed by card. The best are VE4CP 5 watts, VE4AC 7 watts, W6EZD (Utah), 25 watts and HI7G 20 watts. He mentions many more of higher power but in our opinion true QRP can only be thought of in terms of 10 watts or under. The majority of G's operate on 25 watts or less and they are well received throughout the world, especially when beam aerials are used. An amateur with a good location and 20 watts should be able to WAC, providing he understands what he is doing with aerials and chooses the right times for working.

Raymond Joss, 22 Beaufort Gardens, Hendon, London, N.W. requests details of VP2AA and "ZS3S". The latter is undoubtedly ZS3F at Windhoek, S.W. Africa, while the former would be a new call in Antigua—they have just issued official licences in the British West Indies. Raymond started listening last Christmas, and since then has heard 89 countries; some of his QSLs include VP6TR, VK3KX, VS2AK, HP1A, VE1DQ, 2AA,

VS7GJ, ZS6S, TF3C, LU8AB, CO7CX, VO6D, K4EMG, PY2CK, ES5D, and W's 3EOZ, 2DH, 7AMQ, 7EKA, 7BVO, 6NHB, 6EJC, 5DUK, 9YL (Col.), 9NGZ, also many European countries.

More on VR6AY

Eric Otty of Doncaster informs us that the original transmitter sent to Pitcairn consisted of a two-stage rig giving an output of 60 watts. WIBES took a 600-watt amplifier with him, and Eric is under the impression that this amplifier was taken back to the States when WIBES returned. He wants to know how 600 watts can be obtained with a 750 v. power supply, so maybe W2IXY will inform us. We believe that the reason why VR6AY has not been heard so frequently is because he is not particularly interested in working amateurs (except W2IXY), but that the station operates frequently on shipping and other bands. His signal has been well heard, too, when the input has been in the region of 60 watts. Eric defends the action of exchanging SWL cards, explaining that these give details of receivers and DX heard, and generally mean the making of a new friend. TG5's card is the finest that he has ever received, depicting a native bird printed in natural colours.

Clifford J. Brown, 381 Kingstanding Road, Erdington, Birmingham, 22, informs us that the power of CN1AF is 500 watts from a "Utah" transmitter, whereas we had previously stated that the input at this station was only 50 watts. This is quite true, as his original transmissions were made with a 50-watt rig, while waiting delivery of his new and higher-powered one. Clifford is 15 years old and finds that the cost of having cards printed is prohibitive and so he makes his own, but does not tell us his process. We shall be glad to publish details of how to make home-made cards economically and

neatly.

• What is DX on 14 Mc?

John B. Burtt (2DKQ) of Reading asks us this question. Our answer is that we consider anything over 1,000 miles can constitute DX on this frequency, and this will therefore include Russians. Generally speaking, anything outside Europe comes

under the DX category.

H. Sugden of Bradford writes to us on the changing condition of the 14 Mc band and the resultant loss of familiar voices, and feels that he will have to wait till next spring to log Arizona, which is his missing state for "HAS". On the contrary, 28 Mc will probably yield several Arizona signals during the winter, and W's will not necessarily be altogether absent on 14 Mc—merely more variable.

John Brodie, 79 Parish Road, Near Pontypridd, Glam., has heard 66 countries on 14 Mc 'phone in three months; VU2FS, SP1ZK and TF3C have sent cards, and the latter uses only 10 watts. Recent catches include FB8AB, VU2FU, KA1FC, 3KK, K6FKN, TI2LR, CR7AW and XZ2DP.

Fade Outs

J. Crook, 22 Rawson Road, Bolton, asks if other listeners noticed the excellent conditions of the week commencing September 11, when the band was wide open between 1600-2000 GMT, but then all signals disappeared. This would be due to the effect of the "F2" layer, which is the one on which we depend for the reception of long-distance signals. At 2000

GMT this layer would probably rise to a height which would not permit of signals reaching Great Britain, although it is quite possible that they were coming down in Egypt or at an equivalent distance. On the other hand, it is possible that the layer was not in a condition to bend signals back to the earth at all—merely letting them pass into outer space. It has been found that a 54-day period seems to exist when the action of sunspots prevents signals from being refracted from this layer, and listeners will be well advised to study this problem, referring back in their logs for this average 54-day effect.*

Static-charged Rain

During our 1.7 Mc SLP, Jack Massey, "Watcombe," 9 Ash Grove, Wembley, Mddx., noticed that there was a loud hissing noise, and that it was raining at the same time. This frequently happens, and is more noticeable on the shorter waves. It is caused locally, by rain passing through electrically-charged clouds, the drops carrying a potential which is liberated as soon as they touch our receiving aerials. It is not possible to cure this noise even if we switch over to an inside aerial, as the continual discharging of these raindrops on gutters and other metal objects and even on the earth, causes a noise which will drown the strongest of signals. Next time it happens, go outside, or open a window, and listen to the rain falling; you will probably notice a "hissing" noise as the raindrops touch the earth—this is not the normal noise of ordinary rain.

E. Strowbridge, 11 Leigh Gardens, Kensal Rise, N.W.10, gives details of HAC in half-an-hour on September 9 between 2115 and 2145 BST. Stations logged in order were: VK2ZC, 4VD, PY2IT, W8LVM, CN1AF, FA3JY, VU2CQ. He received a card from NY2AE, who says that all QSLs will be answered providing a coupon is enclosed. Mr. Strowbridge tells us that OX7OU is the call of the Oxford University Expedition in Greenland. Cards for 14 Mc reception of this station should be sent to A. Croft, Esq., Leckhampton House, Cambridge. We understand that G2TR was the first British station to contact OX7OU. OQ5ZZ is an American Expedition to the Belgian Congo, and cards should be addressed to The Gatti Expedition, Leopoldville. While on the subject of Belgian Congo, this country is waking up in an Amateur Radio sense; recent calls heard include OQ5AQ 14360, OQ5AS 14280 and OQ5AV 14030 kc.

• 28 Mc

Ten metres is a variable band, and will reward those who do not give up at their first unsuccessful attempt. E. J. Bradford, Market Street, Ashby-de-la-Zouch, Leics., did not hear a single station during the SLP for this frequency. However, Sept. 25 yielded Mr. Bradford quite a few 28 Mc signals, showing that his receiver was not at fault. We know of certain locations where 28 Mc signals can never be heard, even using the finest commercial communication receivers.

T. G. Franklin, 47 Belvoir Drive, Aylestone, Leics., would like to correspond with other SWLs. P. W. Gifford, 21 Bengal Road, Winton, Bourne-

^{* [}See "Conditions—The Month's Survey" elsewhere in this issue.—Ed.]

DX CORNER

mouth, has also received a card from TF3C, whose full address is: T. Palsson, Box 117, Akureyri, Iceland.

Mr. Gifford would like to know if XZ2PB is genuine in Rangoon, but we suggest that this may possibly be XZ2DP who is in Rangoon.

PK6XX and an Appreciation

We wonder if any of our British readers have logged PK6XX, The Archbold Expedition to Dutch New Guinea? He operates on 'phone on 14002 kc. R. Simpson, 80 Wilga Street, Concord West, N.S.W. Australia, hears him frequently, as well as VK9XX on the 28 Mc band in The Territory of New Guinea. Mr. Simpson has just been awarded a cup by an Australian journal for the 25 most distant stations received; he asks us to mention that the British stations who verified reception, and therefore permitted him to claim his award, were: G2MF, 2WD, 2TR, 5JO, 5LU, 5ZG, 6DT, 6BY, 6LL, 6GO, 6BC, 6WX, 8NJ, 8MA, and 8LP, to all of whom he sends his sincere thanks. We like to know that British hams play the game.

D. J. Mathers, 36 M. Beechwood Road, Ranelagh, Dublin, Eire, has been very active lately with his receiver. CE3AT, HK3CG, HR5C, K4FAY, NY2AE, VP4TK, VS7GJ, K5AC, 5AH, have come into his shack.' He also mentions "ZC1PZ" and "F18QC," but the latter would be FA8QC, and the former probably CT1PZ. QSLs have recently been received from VP6YB, VE1CR, W2IXY, PIIJ, ZB1R and Europeans. D. F. Chatt, 23 North View, Sherburn Hill, Co. Durham, tells us that CN1AF operates on 14228 kc, and thinks he heard "CN1IF" as well, but as in the case of FA8QC just mentioned, the "A" and "I" sound very similar to English ears when uttered by a Continental. J5CC has been logged on CW as well as YU7DM, LY1AD and CN1AA for more unusual countries.

CNIAA for more unusual countries.

Alan Owen, "Cartref," 3 Cawdor Road, Inverness, would like to hear amateur stations announce their frequencies more often. This would help in receiver calibrating, and we feel that it would be a good thing for amateurs to adopt. Many of them using ECO drive do not know exactly on what frequency they may be transmitting, but where it is known, we hope they will say so. W. Morley of Shrewsbury does not agree that CNIAF represents a rare country, as he had heard him so much!! Our answer is that the first Tangier transmissions were made eighteen months ago by CNICR and later IAF came on 'phone. If two in a country make it common then we capitulate! He asks if Italian stations are pirates; here we would say again that no licences are issued in Italy, but all calls heard with an "I" prefix are quite genuine. Cards should be sent c/o A.R.I., Viale Bianca Maria 24, Milano, but under cover please, with no mention of call signs on the envelope.

This month's best HAC

Our old friend Conrad Tilley, of Bristol, heard ZL3KX, VU2CQ, FA8CF, W2DH, HA4A and PY4BU on September 12 in 15 minutes, which is our best so far. It is interesting to record that he received three ZL 'phones during the month—ZLs 3KX, 4GM and 2BE. Cards have come in from W7FEZ, FB8AD, CO2OK, PY1DK, VE4EK, LU1UA, PK1JR, CX1FA, OA4R, LU4FG, CO8JK, H19I, XE1GE, 1LK, VK2BK, PY2LM, 2HV,

K4EMG, W6MLG, 6CQG, 6OSY (portable), 9GGS (Col.) and ZS1BV. W5GGX (New Mex.) and W6FUO (Nevada) represent QSLs which Conrad will undoubtedly value!

Autumn Conditions

S. F. M. Edwards, Birklands, Hornsea, Yorks, has noticed how October replaced W signals by VK, PY, VP3, 6, and SU, between 1800 and 2100 GMT. Some evenings Africans came in instead of PY's and VK's, and when conditions were good for the Southern Hemisphere, the signals from the western Northern Hemisphere were weak or absent. This sort of thing makes autumn listening all the more interesting. He thinks that the publication of frequencies is of little value, as by the time the frequency appears in print it is possible that the station may be working on an entirely different one. This is especially true where forms of frequency control other than crystal are used. We are inclined to agree, and ask you not to report unless a station has been heard on a particular frequency for a considerable period. Latest cards received by Mr. Edwards are from: KA1BH, VU2FS, K60QE, VK3BM, ZS1AF, PK4GD, XE1GE, VE5OT, and PY2CK. KA3KK should be QSL'd c/o Box 3232, Manilla, P.I.

Aerials

S. E. Janes, 72 Kimberley Road, Croydon, Surrey, hopes to have his AA licence by the time this is in print, and asks if any local hams will help him to learn the code. We suggest you communicate with C3IG, the secretary of the Surrey Radio Contact Club. Mr. Janes finds the good old inverted "L" to be the best for all-round reception, but there is no doubt that aerials which are cut for the desired band will usually yield better results from given directions. The ideal, to our mind, is two halfwave doublets at right angles to each other, one for N-S reception, and one for E-W.

CW Logs

John Roscoe (2FJM) at Leighton Park School, Reading, grumbles because we published no 14 Mc CW log last month. We have to ring the changes to suit all tastes, John, and you will find that we are doing what you want this month. The logs of 2AOU and 2DKQ are very comprehensive and are always appreciated. We know nothing of OQ5HR or VQ2R and suggest they are indeed pirates. John has heard ZB2A, the first Gibraltar station ever to transmit, but unfortunately he was only on CW for three weeks and has now returned to England. H. Owen, 2 Campion Av., Bashford Park, Newcastle, Staffs, writes again, and to quote from his letter: "I have now quite settled down to CW and there are about 5 CW entries to one 'phone in my log. When the band is rather flat, CW certainly proves its worth." He heard K5AM during the 7 Mc SLP and was rather dubious as the QRK was S7, but he need have no doubts—Panama Canal Zone comes through very well on 7! Mr. Owen also heard our old friend TAIAA and suggests he too is a pirate, but, although we have no evidence, we think that he is in Turkey, and so unlicensed that he is frightened to give the outside world anything tangible about himself! We did hear one rumour that he was a Turkish Army Officer operating army equipment.

(Please turn to page 34.)

CALLS HEARD

selection of logs is at our discretion.

1.7 Mc.

RAYMOND JOSS, 22 Beaufort Gardens, Hendon, London. "Trophy III.", various directional doublets.

CSTO, IZ, TR, AB, JM, NV, TL, QC, KW, 6SQ, UT, GR, SG, AG, 5IL, WW, CD, RD, 3CQ, GD.

J. W. MASSEY, BSWL826, 9 Ash Grove, Wembley, Middlesex. 0-v-0, 45-ft. end-on 25-ft. high, NW-SE. 16.9.38-

G2XP, 3GW, CQ, 5RV, CD, 6AB, GO, SG, 8GX, GL.

3.5 Mc.

3.5 Mc.

R. H. GREENLAND, B.Sc., 39 Kensington Road, Barnsley, Yorks. 6v. AW. September 23rd, 0550 to 0720 BST.

'Phone—WIADM, AR, CRI, FŌM, GMD, IIM, ICU, 2BZ, HJV, JVS, OC, 3EFS, 4BPG, QP.

These calls, heard at the extreme high-frequency end of the 80-metre band, were particularly noteworthy because practically all the stations concerned were transmitting and receiving messages relating to the safety and whereabouts of people affected by the hurricane of the previous day. Stations at Cape Cod, Springfield, etc., were kept busy replying to others requiring information about possible victims of the floods.

14 Mc.

MARTIN G. BOURKE, 2AOU, "Crediton," Samares, Jersey, Channel Islands. 1.9.38-10.10.38. Pen-v-2.

Samares, Jersey, Channel Islands. 19.38-10.10.38. Pen-v-2.
'Phone and CW—CEIEE, 3AJ, BF, DG. CM2AM, AO, AS, AZ, BZ, ESZ, GN, JH, MR, MZ, OM, OP, WD, 7AG, MV. CO2HY, JJ, LY, SV, 60M. 7EV, VP. CPIAA. CR7AF, AL, AU. CXLCX, 2AJ. EL2A. FB8AA, AB. F18AC. HC1PZ. HH2B, EA, MC, 3L, 4AS. H13N. HK3CG, LDC. HP1A, TX. J2KG, 5CC, CS, 8CD, CG. K4AOW, EMG, FAB, FKC, FKV, FCV, SA, 5AA, AC, AG, AH, 6MVV, OCL, PIN, 7GLL. KAIBC, CW, FH, RP. LUIDJ, 3FB, 4NB, 5BL, RR, 7AG, 8AB, AC, AZ MX3A. NYIAD. OA4A. OQ5AM, AV. PKIBC, MF, MX, K, RI, RL, 3EM, WI, 4DG. PXIA, 2D. PYIAP, CI, DS, GH, HP, 2CK, HT, 4AM, 5BI, QG, QJ. \$76KR. TAIAA. TJ2CAH, FG. UESME. U9ML, WK. WR.

R. J. LEE, BRS1173, 9 Theobalds Green, Heathfield, Sussex. Heard during VK/ZL Contest, Oct. 1, 2, 8 and 9. VK2ADE, AEK, AFM, AHG, AJW, AJU, ADV, AV, AIB, CP, DA, DQ,

SECTION

All logs must be in our hands by the 12th of the month preceding the month of issue, and Late logs of particular interest may be held over till the following month.

DV, EO, GF, HF, JX, KS, KL, MI, NP, OE, OJ, RA, TF, TI, VA, VU, VR, YA, ZP, 3BC, EG, EQ, EH, HG, KX, MK, NG, PE, QX, VF, WH, WI, WX, XN, 4AP, BB, HJ, JX, SA, UL, UR, 5FL, FM, HM, JS, LD, MI, QR, 6AF, LU, MN, MU, 7JB, AB. ZLIBR, BT, DV, FT, GX, HJ, IY, MB, 2DS, FA, GN, GR, GW, LA, LB, OU, 3AZ, FZ, GR, GU, 4AQ, BR, CK, FK, GM, GQ, GY, DQ. ZKIAA.

28 Mc.

R. D. (Bob) EVERARD, St. Margaret-at-Cliffe, Nr. Dover, Kent. Phone—VP3AA. PY2CK. LUIDJ, 9BV. YVIAP, AQ. HCIFG. VE3ANF, QV. ZS6AA, DY. ZEIJR, JZ. TI2RC. K4EZR. SUIGP, SG. CN8AV, AJ, and Police phones

56 Mc.

C. T. FAIRCHILD, 2DGR, 1a Dover Road, Brighton, 6. 0-v-1 battery. CW-G2AO, UJP, XC, XI, XIP, 2V, ZVP, 3TV, 5CD, JZ, OJ, 6CY, FO, 8KZ, OQ, OS.

Phone-G2AW, NHP, ZV, ZVP, 5CD,

MAP, 8KZ, OS.
Mod. CW—G2NHP, 5MAP.
Harmonics—G2RU, 3HP, JF, KJ, 6CY, 8AC, OQ.

R. J. LEE, BRS1173, 9 Theobalds Road, Heathfield, Sussex. "S.-W. Magazine" 0-v-pen., 66-ft. aerial, 475 a.s.l. G2AO, HG, JK, OD, UJ, UJP, XI, XIP, XC, ZV, ZVP, LC, 5MAP, RO, BY, JZ, 6FO, XM, 8DM, OS, OQ.

SLP (1), September 21 0700—0830.

14 Mc.

H. OWEN, 2 Campion Avenue, Basford, Park, Newcastle, Staffs. Eddystone "All-World Two." 33-ft end-on, ENE-WSW.

ENE-WSW.

CW-F8NP.-C5MS, VA, 8IP, UD.

CM6HZ. HA2F. IIKN, ND. OH6NS.

OKIZM, 2CP. EL, XF. SM5VR, 6NB.

VE4AE, TJ, TY, YM4BE, YR5AX, VX.

ZL4AY, GM.

'Phone—F3QG. FA8CF. C5JO, QN. SM7QC. W4EEV.

 SWORNSBOURNE, Brookfield, Woldingham, Surrey. Battery 0-v-1. ingnam, sufrey. Battery U-v-1.
CW-F3LH. G3SQ, 5PY, UX, 8II.
HA2F, 3C. IIKN. OH6NS. OK2CP.
PA0KV. SM5VR. VE4ABR, AMH, BN,
OX. VK2AES, AID, AJD, DG, UY,
3BC, NG, QK, UM, 5LL, WR. W7DVY,
8EC. ZLIDV, MR, 3FZ, JA, 4AF, CP,

Phone-G2UT, 3AP. 16FC. K6GB.

K. SLY, 2FAU, 16 Buckland Avenue, Slough Bucks. Tuned Zep. dipole, 66-ft. top.

'Phone—FA3HC. VK3HG, WA. W4SW. CW—FA8DA. G5RV, 8GC, HK. HA2F. K6PFB. OK2CP. SM5VR. VE4RO. VK2AIB, DG, UY, '3NG, SD, 5JS. W5CUB. YR5AX, VX. ZL2LA, CW, VM, 4CP.

BSWL319, 95 Chesterfield Road, Bristol. EA9AH. FA3HC. C2NM, UT, 5BM JO. QN, 6PC, 8QX. HC1FG. HK3LC LA6G, 7K. VK2NS, TI, 3HG, WA W4SW. 5BM,

C. R. PERKS, 2FAP, Cross Keys, Hednesford, Staffs.
EA7AV. F3LH. C5MS, RV, 8DI, FV, HK, IK. CM6A2. HA2F, 5J. IIIR, ND. LA7K. OK2CP, LO, XF, ZV. SM5VR, WZ, 6NV. SPIAT, RP, VK2AHP, AIB, AJD, AJF, DG, UY, 3SO, UM, 4DO, RF, 5LL. YR5AX. ZL2IW, 3FZ, 4GM. D. F. CHATT, BSWL959, 23 North View, Sherburn Hill, Co. Durham. SH4, LS. Acrial, inv. "L". Height 15-ft. Length 75-ft. N-S.

'Phone—F3AF, 8UV. HK3LC. W4AEV. CW—F8ND. HA2F, 5J. HB9J. IIIR. OH6NS. OK2CP, EL, LO, XF. SM5WZ, 6NB. SP3AC.

SLP (2), September 24 2300—2400.

1.7 Mc.

K. SLY, 2FAU, 16 Buckland Avenue, Slough, Bucks. Untuned inverted "L", 66-ft.

'Phone-G2JL, 5PZ. CW2BG. CW-C3GH, 5GT, HS, KV, RY, 6GM, LF, TL, 8ML, TR, QI. CW5BI.

L.P., T.L., 8ML, T.R., Q.L. GWOBI.

L. NASH (2DRX), 11 Charles Street;
E. KESTIN (2DPR), 55 St. Mary
Street; and G. SHORT, Hammond
Avenue, South Hill, Radipole; Weymouth and District Radio Society.

'Phone—GW2BG. G2IL, 3BW, CQ,
GH, G-(T)), 5HS, RY, 8ML.

CW—GW2BG. G3CW, GH, RU, 5GT,
HS, KV, RY, 6FQ, GM, LF, RF, 8ML,
TR.

H. OWEN, 2 Campion Avenue, Basford Park, Newcastle, Staffs, 'Phone—G8ML, GW2BG.

CW-**C**2JL, 3MD, SP, 5GT, HS, QKP, RY, 8IJ, ML, TR.

ALAN OWEN, "Cartref", 3 Cawdor Road, Inverness, Scotland. 1-v-1, 66-ft. inverted "L". C2GF, LF, 3GH, 5CZ, 6AV, GO, SQ, 8CI, ML. GW2BG, Wick Radio.

SLP (3), September 28 0700—0800.

7 Mc.

J. SWORNSBOURNE, Brookfield, Woldingham, Surrey. Battery 0-v-1.
CW-G8AX. K5AM. OH6OA. OZ2AU,
NU, 4SL. SM3MT, 7MV. SP1RW.
W2IGT, OE, 3DV, 8ICL, 9RZQ. 'Phone-F3RD, C8NA,

C. R. PERKS, 2FAP, Cross Keys, Hednesford, Staffs.
CW-CT1PV. F3BT. K5AM. LY
ON4SI. OZ2AU. SP1RW. W8JOV.

ON-SI, OZZOZ SPIRW. WOJOV.

D. F. CHATT, BSWL959, 23 North View, Sherburn Hill, Co. Durham. SH4, LS. Aerial inverted "L", Ht. 15-ft. Length 75-ft. N-S.

'Phone—CTIPV. F3DY, RA, AH, SAH, ZC. HB9CE. SPIRH.

CW—LYIAD.

H. OWEN, 2 Campion Avenue, Basford Park, Newcastle, Staffs. Condx: QRN 56-44, QSB on DX sigs. (mod-rap. 2-3 Spts.).

CW-FSEB. G3AH. K5AM. LASM. LYIAD. OZ2L, SM7MV. SPIFI, RW, 2PF. U5BG. W3GXI, 4ELO, 8AGZ, JOV, QVS.

'Phone-CT1PV. F3DY, RM. OZ5BW.

Radio Equipment on the Flying Boats

Apparatus for Short, Medium and Long-Waves

By C. A. Rigby (Late R.A.F.)

This is a brief description of the equipment installed by Marconi's Wireless Telegraph Co., Ltd. in the Empire and Trans-Atlantic flying boats operated by Imperial Airways, as well as in the Mayo composite machines.

For normal transmission and reception a 200-ft. trailing aerial with winch and fairlead is provided, with a fixed aerial on the fuselage.

The Transmitter

The band-switching transmitter covers short, medium and long waves, the change-over affecting the circuits only, and not the valves, which are common to all bands. Fitted with six separately tuned drive and PA circuits, a single control serves to select the appropriate pair for the wavelength required. A variometer covers the complete range for trailing aerials of .0002 to .00055 mF capacity, and for working with a fixed aerial of .00015 to .00022 mF, an extra loading coil is used. This is shorted by means of the "fixed and trailing aerial change-over switch" when the trailing aerial is in

The approximate limits of each wave-band are as follow:

R1...15—22 metres. R2...21—32 R4... 40— 90 metres. R5... 80— 200 ,, ,, R3...30-42 R6...550-1100

Transmission can be effected on CW, ICW and

telephony on all wave-bands.

The drive circuits are maintained by a DET.12, and the PA employs two output valves in parallel. An ML4 is used for telephony and for ICW modulation, acting on the PA suppressor grids. The audio frequency for ICW is about 800 cycles.

Selection of CW, ICW or telephony is made by

switching, and for telephony a press button on the microphone energises the transmitter. For keying CW or ICW, it is only necessary to operate the

sending key.

A relay controls the transmitter when keying or when the microphone switch is pressed. The receiver is automatically energised, giving "listening through" on telegraphy when the key is up, or on telephony when the microphone switch is open.

The screen-grid voltage for the PA is obtained from a fixed bias resistance in the transmitter (approx. 200 volts), while a similar biasing resistance provides the voltage for the suppressor grids (about 80 volts for CW and -45 volts for ICW and

telephony).

The drive circuit is tuned by separate variable condensers for each wave-band. The medium and intermediate wave-band tuning condensers are continuously variable and fitted with engraved dials. The short-wave bands are tuned by small adjustable condensers which when set are protected by a cover to prevent subsequent interference. There is, however, a vernier adjustment on each condenser giving a variation of 5 per cent. from the set frequency while the main spindle is locked.

The PA circuit is tuned by a variometer on the medium wave-band, a special coil being fitted to maintain the anode tap adjustment constant over

the whole range.

On the intermediate wave-band the PA circuit is tuned with a continuously variable condenser, and on the short-waves it is carried out by means of semi-fixed pre-set condensers which are covered in after being correctly adjusted.

Input

The transmitter takes the following approximate HT feeds:-

Drive 25 mA approx. on all wavebands. PA Anode 120 mA max. on all bands. PA Screen 30-40 mA. ... Modulator 12 mA. ... Total Feed approx. ... 200 mA maximum. HT Voltage ... 1,200 volts. ...

Power in the aerial circuit on medium and intermediate waves is about 75 watts and on short-waves 60 watts. The total LT input to the transmitter is 4.0 amps at 12 volts. Series-parallel resistances are fitted internally to enable the two amplifier filaments to be connected in series, and the drive and modulator filaments in parallel, for use on 12-volt LT supply.

Receiver

The receiver employs a high efficiency superheterodyne circuit using multi-electrode valves. The wave-bands covered are: 15—100 metres, 183 metres, 300—450 metres, and 600—2000 metres, and reception of CW, ICW and telephony can be effected. On the longest wave-band (600—2000) the circuit arrangement allows of the receiver being used for direction finding and "homing" with the addition of the necessary directive aerial and accessory equipment.

Employing six indirectly heated valves with 12-volt filaments, the line-up is as follows:

Two triode-hexode frequency changers, one for the medium waves and the other for the short waves, with the object of avoiding switching at high frequencies. This stage operates as an RF amplifier, first detector, oscillator and frequency changer. (Marconi type X.31).

A vari-mu RF pentode working on an IF of 465 kc.

(Marconi type W.31).

A double diode RF pentode in a further IF stage.
(Marconi type W.D.30).

A triode (Marconi type H.30) LF amplifier.

A separate triode (Marconi type H.30), acts as a BFO on the IF stage for the reception of CW.

Marconi Aircraft Installation in one of Imperial Airways Flying Boats.

(By cou tesy of Marconi Wireless Telegraph Co., Ltd.)

There are therefore four valves in circuit when receiving telephony or ICW, and five when taking CW, on either the short or medium wave-bands. Two independent tuning dials—one for each band—are employed, calibrated in metres and illuminated when in use. A separate control is provided for DF tuning on the 600-2000 metre band.

The receiver has eight main controls, with three additional ones where DF equipment is fitted.

The total LT input to the receiver is approximately 2.4 amps. at 12 volts, each valve filament taking 0.3 amp. and the illuminating bulbs 0.2 amp.

The total HT input to the set is 30 mA at 200 volts, and the maximum undistorted power output 150 milliwatts approximately.

• Power Supply

The main power supply for the transmitter is taken from a motor-driven generator set, comprising a Marconi-Stanley one HP engine, a motor for 24-volt input, and a double-output generator, giving 1200 volts at 200 mA for HT, and 12.5 volts 6 amps. LT, with smoothing.

For normal purposes, the motor drives the double-output generator, which supplies the full power necessary to operate the equipment.

In emergency, the motor is coupled to the petrol engine, which when running uses the motor as a charging dynamo for the main aircraft 24-volt battery, the double output generator still remaining coupled to the motor for delivering supplies to the installation.

HT for the receiver is taken from an anode converter. For landplanes, the generator set is replaced by a rotary transformer which can also be mechanically driven for battery charging.

Direction Finding

A separate DF receiver may be included in the equipment, covering a range of 600-1550 metres in two overlapping bands. A corresponding 1-v-1 type receiver is available, having ranges of 300-650 and 800-1650 metres. The receiver works in conjunction with a frame aerial and a fixed aerial to give either "homing" or actual bearings of stations not in the line of flight.

The output from the screened DF frame, together with that from the open aerial, passes through a suitable transformer in the DF panel of the receiver. The output side of this transformer is tuned and calibrated in metres, and forms the grid of an amplifying valve, the tuned circuits of the receiver



being ganged to one dial. CW, ICW and telephony can be received at will, and separate volume and reaction controls, with a two-way wave-band switch, are provided.

For direction finding and "homing" purposes, a circular screened rotatable frame aerial (13-in. or 19-in. outside diameter), is mounted outside the aircraft fuselage and operated from inside either by means of a handwheel, or by a remote control. A circular engraved scale and pointer indicates the angle at which the frame aerial is set in relation to the aircraft's head. The scale can either be engraved 180°—0°—180° and the halves coloured red and green for port and starboard respectively, or marked 0°—360°. Bearings can therefore be taken on stations in the usual manner, or the frame aerial can be fixed at right angles to the line of flight for "homing."

The frame aerial is automatically locked in any desired position as soon as rotation is stopped. This type of frame aerial will shortly be replaced by a remotely controlled 8-in. loop housed in a stream-

lined casing.

The pilot's separate visual indicator equipment includes an anode converter which drives a rotating commutator type reversing switch. The visual indicator attachment also carries a small hand-reversing switch for aural reception, a phasing resistance, and a starting switch for the anode convertor. The visual dashboard indicator comprises a meter having two pointers which, when the signal is applied, intersect and thus show the angular relationship between the head of the aircraft and the direction in which the station lies with reference to the centre line of the instrument. Only one indicator is used, as it can be switched into circuit for either DF receiver.

Provision is made so that both operator and pilot can wear a headset, in order to speak on the transmitter, receive signals, or "home," as may be required.

A separate loudspeaker can be included, thus enabling the operator to listen for calls while he is taking bearings on the DF receiver. The sending key is specially designed to be flame-proof and the contacts, which are totally enclosed, can be adjusted externally without removing the cover.

The Amateur Codes

How to use them and what they mean

WE ARE constantly being asked by readers new to short-wave working about the various codes used by amateurs.

Devised primarily to give speed in commercial radio-telegraph operation, a secondary result is that they make possible intelligible communication irrespective of the language difficulty, i.e., a Hindu can carry on quite an understandable conversation, using Morse and the various groups of the "Q" code, with a Russian or a Portuguese. The barrier of language simply does not arise, except when it is desired to convey a relatively complicated idea.

Furthermore, amateurs on their own have developed by long usage and tacit international acceptance a kind of universal language, which luckily for us is based on English. For instance, please becomes "pse", thanks is "tnx"—or "tku" for thank you—many is sent "mni", very "vy", I hope to see you again abbreviates to "hpe cuagn", and so on. Readers who can see the derivations of these forms will have no difficulty in getting at the meaning of "gb", "cul", "ur", "hw r u", and so forth. They can only be learnt by practice on the air.

• The RST Code

Then there is the RST Code, which is also strictly amateur in its application, and is used throughout the world to report the readability, strength and quality of note of a CW signal, the whole of this information being sent in one group. For instance, where an English amateur might want to say to a Frenchman "your signals are fully readable, moderately strong, but the note is rough AC, low-pitched and only slightly musical"—this is just an example, of course—the actual transmission made by the British station to cover it all would be simply "ur sigs RST-573", which would tell the Frenchman what he should know.

Another very useful code, much in vogue some years ago but now almost forgotten, is the old F system, for 'phone reporting. This graduated from FI, which was meant to indicate a dirty noise, quite unreadable, to F9-perfect speech and a well modulated carrier. About 1926, no self-respecting telephony operator ever gave the B.B.C. better than F8.

R Strengths

In amateur working, there will always be a certain discrepancy in the reports given by any two listeners; this is only to be expected, in that estimates of strength are largely a matter of opinion. Even a receiver fitted with an "R" meter does not solve this difficulty, for a great deal depends upon the way the set is handled. It is possible to get full loud-speaker signals by turning up the LF gain on a communication-type receiver when the carrierlevel meter reads R3 only. Since the ultimate effect of the signal depends upon what reaches the ear, it is evident that a report of R3 is misleading.

On the other hand, as the "R" meter is usually operated by the RF and IF stages of the receiver, it can be a valuable indication of comparative signal strengths, especially where the received station is

In practice, it is surprising how closely experienced operators agree in their estimates of signal strength when going by ear alone. This is not so marked now as it was in the old days, when the "0-v-1 with 'phones' was the receiving standard.

THE Q CODE (as used by Amateurs)

QRA-Location (address) QRB-Distance (miles) QRG—Frequency, kc. QRJ—Weak signals. QRK—Good signals. QRL—Busy. QRM-Radio interference. QRN—Atmospheric inter-ference (static).

QRS-Send slow. QRT-Close down. QRU—Nothing further. QRX—Listen. QRZ—Who is calling.

QSB-Fading. QSL—Send a card, QSO—Contact,

ference (static). QSO—Contact, QRO—High Power, QSP—Pass on (message). QSQ—Send single. QSV—Change frequency. QSZ—Send double. QSY—Change frequency. QSZ—Send double. QML—Listening from middle to LF end. QLH—Listening from LF end to HF end. QHL—Listening from HF end to LF end.

When sent with a query, as "QRT?", the meaning would be "Are you closing down?". Similarly, "QRM?" means "Are you getting interference?".

To say "My frequency is 7055 kc", the signal transmitted would be "QRG 7055".

THE RST CODE IS:-

R1-Unreadable. R2—Barely readable, occasional words distinguishable.
R3—Readable with considerable difficulty.
R4—Readable with practically no difficulty. R5—Perfectly readable.

S1—Faint, signals barely perceptible. S2—Very weak signals. S3—Weak signals. S4—Fair signals. S5—Fairly good signals. S6—Good signals. 50—Good signals. 57—Moderately strong signals. 58—Strong signals. S9-Extremely strong signals. S9—Extremely strong signals.
T1—Very rough hissing note.
T2—Rough AC note, no trace of musicality.
T3—Rough, low-pitched AC note, slightly musical.
T4—Rather rough AC note, moderately musical.
T5—Musically modulated note.
T6—Modulated note, slight trace of whistle.
T7—Near DC note, smooth ripple.
T8—Good DC note, just a trace of ripple.
T9—Purest DC note.
If the note appears to be crystal-controlled add an X after the appropriate number. F CODE FOR TELEPHONY

F1—Speech distorted and hadly over-modulated. Quite unintelligible.

F2—Distorted but 10-15 per cent. intelligible.
F3—General sense followed, but intelligibility low.
F4—Pronounced distortion, 30 per cent intelligible.
F5—Speech breaking, poor quality, but intelligibility 60 per cent.
F6—Unnatural speech, but readable.
F7—Slightly distorted, 100 per cent. intelligible.
F8—Good, clean speech.
F9—Perfect, well-modulated telephony.

.. HERE AND THERE ...

Another Mullard Contribution

The new Mullard PV04-10, a ten-watt transmitting pentode, will be released shortly. Having a slope of 6 mA/V, it is rated for 10 watts anode and 3 watts screen dissipation; with 400 volts on the plate, it will give an RF output of 15 watts on 14 Mc for 0.33 watts driving power. This means that in Class C. a grid current red in a few particular of the control of th that in Class-C, a grid current reading of something like 1 mA against double cut-off will drive the PVO4-10 to 25 watts input.

The anode-control grid capacity is 0.15 mmF only, which disposes of any possibility of the valve having to be neutralised in a reasonably well laid-out circuit. The amplification factor is 25, ensuring a high peak voltage at the grid of a succeeding RF power amplifier if the PVO4-10 is used in the intermediate stage of a high-power transmitter, though of course it can itself be operated as a PA for 10-25 watt working.

The normal screen adjustment is 250 volts with 12 mA maximum current, the filament supply is 0.7 amps. at 12 volts, and the cathode return current, i.e., the sum of plate and screen feeds, must not be allowed to exceed 85 mA. The base of the PV04-10 is standard British 7-pin, and its price is 27s. 6d.

We feel it would not be out of place at this point to draw readers' attention to the fact that Messrs. Mullards are not only keenly interested in the Amateur market, but are also doing their full share towards making available a range of British valves which, where price is related to high efficiency and long life, is rapidly making it unnecessary for the British amateur to go abroad for his transmitting valves

Technical information and data sheets can be obtained from The Mullard Wireless Service Co., Ltd., Transmitting Division, 225 Tottenham Court Road, London, W.1.

Denco — and Trolitul

We are pleased to bring to the notice of readers yet another firm specialising in the amateur field —Messrs. Denco, 234 Burrs Road, Clacton, Essex.

They are marketing a range of components in the nature of plug-in transmitting inductances, smaller coils for receiver and low-power stages, S/W RF chokes, stand-off insulators, etc., all employing "Trolitul" insulation. This is a transparent material of high electrical efficiency, completely non-hygroscopic, easily worked, and non-inflammable, with a loss-factor twice as good as steatite and nearly forty times better than bakelite.

Messrs. Denco can supply the material itself in sheet, rod and tube, some price examples being: \frac{1}{2}-in. sheet, ld. per sq. inch; \frac{1}{2}-in. diameter rod, l\frac{1}{2}d. per inch length; l\frac{1}{2}-in. diameter tube, suitable for coil formers, etc., 6d. per inch length.

The made-up components mentioned above are nicely finished and good looking ("Trolitul" lends itself to this), and they came well up to expecta-- A tions under test conditions.

Illustrated pamphlets on Denco products can be had for the asking, and we shall be using many of these parts in apparatus to be described in early issues.

Sidelight on History

Probably typical of amateurs throughout the country, the following epitomises the reaction to the recent Crisis of individual members of a certain provincial group:

- No. 1. Stood by ready to give the word "Go" to the furniture depository, pack his XYL off to distant cousins, rake out his old discharge papers and head for Portsmouth and a naval engine-room. ("It's always warmer
- No. 2. Was prepared to repair local Fire Brigade
- telephones and alarms. ("Sure to go 'dis' all together.")
 With his pal, No. 4, joined the C.W.R. ("Must get hold of some buckshee crystals.") No. 3.
- And No. 6, both in the Post Office, got No. 5. ready for plenty of break-down work. ("Better than hunting 'fridge QRM, any-
- Commenced silencing ignition noise. ("To No. 7.
- give the ops. a chance.")
 Joined the Special Constables. ("To round No. 8. up alien females.")
- No. 9. Answered the R.N.W.A.R. call. ("Heard a lot of new words.")

 No. 10. The Old Soldier. Expected conscription
- and anticipated power supply failures. He rigged an attic aerial, bought a battery set for BC listening, and installed a crystal receiver as a stand-by.

Rueda Del Oeste

We are informed by Mr. H. O. Crisp, Elstowe House, Pear Tree Garden, Itchen, Southampton, the general delegate of the Western Association, that it has been declared dissolved by its founder, Mr. Felix Gunther, LU8AB, owing to the fact that the Argentine Government has recently promulgated a new amateur regulation which makes it illegal for any club or association to be mentioned on the air. Since the "Rueda del Oeste" is now prohibited, or at least its activities seriously curtailed, in the land of its birth, and it will be difficult to find a successor with the single-minded enthusiasm of LU8AB, Mr. Crisp is unable to say whether the Association is to be continued. It has members all over the world, still using the "Rueda" call, and the future will be a matter for discussion and negotiation.

Three month's notice

is required if you want to resign from the Civilian Wireless Reserve in time of peace. Previously, members had to sign for five years unconditionally.

800 QSL Cards

will be sent out by Andrew Young, VR6AY, who promises to QSL 100 per cent. We don't know what happens if you're not in the first

DX Listener Contest

is to be announced from HP5J, 9607 kc (31.23 m), at midnight on December 8. One of the prizes is a two weeks' holiday in Panama, with all expenses paid. Full details of the competition will be given in the broadcast.

The Cathode Ray Tube

By A. F. Hollins

(Technical Service Dept., Mullard Wireless Service Co., Ltd.)

It is not intended here to delve deeply into the theory underlying the design of the modern Cathode Ray Tube, but merely to indicate the basic principles upon which the operation of such tubes depend.

Introduction


In its simplest form the cathode ray tube consists of an emitting cathode, an anode with a small aperture, positioned opposite the cathode, and a fluorescent screen.

Such a tube might be either of the high vacuum type or of the "soft" type in which a certain amount of residual gas has been left within the

Many years ago it was discovered that in an evacuated or partially evacuated tube containing two electrodes, between which a high electrical pressure is maintained, a stream of negatively charged particles or "electrons" will pass from the cathode (negative electrode) to the anode (positive electrode), providing that the cathode is composed of a substance which will emit electrons under working conditions.

trons under working conditions.
Originally the cathode was of the "cold emitting" type but in the later tubes "hot" cathodes, similar to those of radio valves, were used. It was also discovered that the electron stream (the so-called cathode ray) while not of the physical nature of light, obeys many of the laws which govern the behaviour of light; for example, cathode rays are normally propagated in straight lines, and therefore cast "electron shadows" if bodies capable of absorbing the rays are placed in their path. They can be focused into a concentrated beam or pencil, and can be reflected or refracted by electrical or magnetic means, just as light can be focused, reflected and refracted by lenses, mirrors and prisms.

A third, and equally important point, is that if the electron stream is made to impinge upon a surface coated with certain chemical substances, those substances will radiate



A-Grid B-Heater

C—Anode 2 D-Anode 1 E—Cathode light at the point and instant of impact.

There are to-day two main classes of cathode ray tube available to the experimenter, the "soft" or gas focused type and the high vacuum type.

Operation of the gas focused tube

The electrode system and operation of the "soft" type of tube differs somewhat from the high vacuum tube and perhaps the main point of difference is in the focusing mechanism.

The tube may consist of an electrode system having the following elements. See Fig. 1.

- 1. A cathode.
- 2. A control electrode.
- 3. An Anode.
- 4. Two pairs of deflector plates.
- 5. A fluorescent screen.

The cathode is of special construction, entirely different from the type of cathode used in ordinary receiving valves. It is essential in a cathode ray tube that the electron emission should be as concentrated as possible, and the emitting surface of the cathode should therefore approximate closely to a point source.

The control electrode, which is usually in the form of a cylinder surrounding the cathode, fulfils a function somewhat similar to that of the grid in a receiving valve. With negative bias applied to this electrode the number of electrons passing through the tube decreases, and conversely, reduction of this bias results in an increase of the electronic current.

A further function of this electrode is that of forming the initial concentration of the beam.

Longitudinal section of the electrode system of a high vacuum tube for oscillographic use. The double aperture of the first anode is clearly seen.

The anode of the tube is maintained at a high positive potential with respect to the cathode, this potential being from a few hundred volts to several thousand volts according to the type of tube and the purpose for which it is intended.

The focusing action takes place during the passage of the electrons from the cathode towards

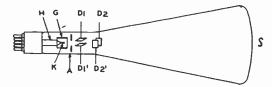


Fig. 1.

S-Fluorescent screen.

Elements of a gas-filled cathode-ray tube.

H--Heater. A Anode. K-Cathode. DI D1'-D2 D2'-Deflector plates.

G-Control Electrode.

the screen. As a result of impact between the electrons and gas molecules, positive ions are formed in the path of the beam, and because of their greater mass they will remain in the beam for an appreciable time after formation. As a consequence, a positive space charge is produced within the beam tending to neutralise the negative space charge due to the electrons and thus causing the beam to converge.

At this point it will be of interest to examine some of the secondary effects associated with gas-filled tubes.

In the first place, due to the finite time taken for the ionisation of the gas within the tube, a very rapidly deflected beam becomes blurred since it does not remain in one position long enough to permit the formation of sufficient positive ions for satisfactory concentration of the beam.

Two further effects associated with gas-focused tubes are a departure from linearity of the deflection characteristics, as the field between the deflector plates is reduced below a certain value, and a somewhat lower value of impedance between the deflector

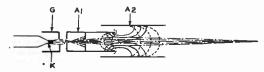


Fig. 2.

Electrostatic focusing in a high vacuum tube.
The two anodes AI and A2 are supplied with different voltages, and due to the electrostatic field thus formed, the electrons are concentrated in a point at the screen.

plates than in the high vacuum tube, due to the ionic current.

However both of these two last-mentioned effects can be overcome, either by modifying the normal construction of the tube, or externally by adjustment of the electrical circuit connected to the tube.

Operation of the high vacuum tube

The general construction of the high vacuum tube is fundamentally the same as that of the gas focused type, with the exception that additional means for concentrating the beam have to be pro-

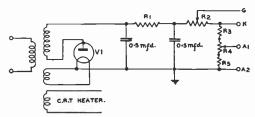
vided, since the concentration effect of the residual gas ionisation is lacking.

The method of focusing the beam in a high vacuum tube may be either magnetic or electrostatic, but since the magnetically focused tube is not in general use for oscillographic work it is intended to deal here only with the electrostatically focused type.

Electrostatic focusing

Reference to Fig. 2, which shows the beam outline of a normal two-anode tube at correct focus, will facilitate appreciation of what actually takes place. In the first place the electrostatic field between the cathode and the first anode is such that the stream of electrons leaving the cathode are initially convergent at the first anode but almost immediately tend to diverge again, then, due to the field existing between the first and second anode the beam is finally brought to focus at the screen.

The behaviour of the beam within an electrostatic field is thus similar to the behaviour of light when passed through a lens, and in the same way the "focal length" of the beam of electrons may be adjusted by varying the position, size and shape of the electrodes and/or the strength of the focusing field. Since, however, in a given tube the electrode



F1G. 3.

Circuit diagram of high tension unit for mains operation of two anode type of C.R. tube.

system and the optimum focal length are fixed by the dimensions of the tube, the ratio of voltages on the first and second anodes, necessary to produce the correct focusing field, is also fixed, and is virtually independent of the magnitude of the applied voltages within the working range. For the type of tube under consideration this ratio is approximately 1 to 4.

Power supply

Fig. 3 shows a suitable circuit for the high tension supply for a tube such as the Mullard E.40-G3. It should be noted that in order to obtain a sharp image free from disturbance, the ripple voltage should not exceed about 3 volts, and the tube itself should be screened from stray magnetic fields.

It will be observed that the positive side of the high tension supply is earthed; therefore in building such a unit it is important to remember that contrary to normal radio practice the heater and cathode of the tube are at high tension with respect to earth and these parts of the apparatus should be made inaccessible. Also, special attention should be paid to the insulation of the heater transformer, which must be adequate to withstand the full high-tension voltage between the heater winding and earth. All potentiometers must have insulated spindles which should be earthed.

(To be continued.)

Five-Metre Notes

By A. J. Devon

The burst of activity over the September 9-11 Test Period, fully reported in our last issue, has not been followed up to the best advantage in view of what were for this country the outstanding results then obtained on 56 Mc. It will be remembered that our October survey recorded QRA-to-QRA contacts of well over 100 miles, and that several of these QSOs were better in terms of distance than any made by the portable stations, operated under presumably ideal conditions.

This minor triumph for the fixed stations is not reiterated here to stir the gall of the portable operators, but to emphasise once again that now is the season of the year to get going on 56 Mc from the home QRA, using crystal control and a CW receiver. To some, this may sound an expensive business, involving the tying up of much gear that could be used more profitably on other bands. The objection we frequently hear is "If I build a two-or three-stage CC transmitter for 56 Mc, it must lie

idle when I want to work on 14 Mc, where I can at least be sure of a QSO." True, if you built that sort of a transmitter.

But, at the risk of being accused of trumpeting and trying to "plug" Magazine designs, it is a fact that our two-stage all-band Exciter* is one answer to this problem. Giving output on the six ranges 1.7 to 56 Mc as required, it will drive an RK.34 connected as a neutralised push-pull straight amplifier to 25 watts or more from a 7 Mc crystal. It is simply a matter of changing coils and re-tuning to get drive for any band, with either CO, tritet or ECO connection. Admittedly, this does not get over the difficulty of having to keep one PA unit for 56 Mc only, as it is not possible to design along standard lines an efficient output stage which can be used on, say, the four bands 7 to 56 Mc. The latter frequency must, in general, be treated as a special case.

The Magazine 56 Mc transmitter as outlined here is a highly efficient rig, cheap and easy to build, and is all-British with the exception of the twin-triode output valve, for which we anticipate an English substitute will soon be available. On the receiving side, suitable designs of proved efficiency and tested performance have appeared in recent issues, so that there is no dearth of information on 56 Mc working.

As a footnote to these remarks, we might mention that with only one exception those several fixed stations which achieved noteworthy DX results over September 9-11 were using crystal control, and that the GPO is now asking new applicants for the 56 Mc band to quote a crystal frequency.

Receiving Logs

Some extremely useful data has become available from the collective study of listener reports, of which

September Receiving Results— More Logs Analysed — News from Overseas — Further Tests

over twenty finally came in on the September Tests. The main points which emerge are that everyone who heard DX used a straight receiver, generally 0-v-1, and that long aerials gave better coverage and signal strength than the shorter fundamental types, such as dipoles. In some instances, however, a dipole with a reflector, beamed in a certain direction, received better along that line than any other aerial. This is of course only to be expected, but is also the reason why some listeners did not hear much DX—there wasn't any along the line on which they set up!

Coming to individual reports, that of G. F. Keen, 2BIL, is outstanding for the number of stations received and confirmed, while his notes and comparative tests with the three receivers and two aerials they had available—he was assisted by N. D. Mattock, 2DFG, and between them they kept a continuous watch for nearly 60 hours—form a valuable contribution to our records. Camped on Dytchling Beacon, near Brighton (a photograph appeared in our last issue) and using a 135-ft. aerial with an 0-v-1, they logged a total of 151 CW and 61 'phone transmissions from 35 different stations, indicating a high degree of consistency in reception of these signals for the three days. G6LI (Mansfield, 166 miles) was heard on five separate occasions and G6FO (Newport, 132 miles) eleven times. The Preston Police, at 230 miles, were also heard once on 'phone. Other good DX was G5JU (Bristol, 112 miles) and G6FU (Longstanton, 92 miles). The remaining 30 stations were all at distances varying from six to sixty miles.

This very creditable effort by 2BIL and 2DFG entitles them to the Magazine Award for the best

receiving performance during the Tests.

Another very good log and summary of results comes from W. F. Miller, 2AAH, listening portable at St. Roaches Hill, Goodwood, W. Sussex. With a 1-v-1 TRF receiver, in a total of only 4½ hours' work spread over the three days, he logged 14 stations, including G6LI at 168 miles, G6FO 110 miles and G6VF 96 miles, at respectively RST-549, 589 and 569. The aerial was a ½-wave doublet with ½-wave reflector a quarter-wave behind, the whole on a rotatable framework. It comes down into sections 4-ft. long, and can be set up in five minutes.

2AAH puts the DX achieved during the Tests down to "extended ground wave" effect, but suggests there may be a very low layer which at times becomes dense enough to bend 56 Mc signals and so give medium distance contacts. We strongly favour the latter idea, supported as it is by the occurrence of QSB at these distances. 2AAH also mentions the temperature differences which prevailed between his location and those points from which he heard signals as being one possible reason for the ground-wave range increasing.

for the ground-wave range increasing.

H. Willetts of Bolton with 2ABF and 2CKC, listened at Rivington Pike, Lancs., using an 0-v-Pen super-regenerative receiver and a ½-wave

^{* [}See January and April issues for the Exciter, and for the 56 Mc PA, those of March, April and May; all 1938.—ED.]

vertical aerial. They heard five stations on ICW and 'phone on the Saturday afternoon, GW6AAP on Snowdon (70 miles) and GW2NF from his home QRA at Colwyn Bay (60 miles) being the best. An \$\frac{1}{2}\$-wave horizontal wire gave better results than the small vertical aerial. Mr. Willetts makes some potent remarks on what can be done when organised tests bring a large number of stations on together. He suggests that the Magazine arranges regular week-end tests for the next six months, asking transmitters to send in for publication details of their times, frequencies and systems of transmission.

We endorse these remarks with fervour, and will be very glad to give all possible support to any

scheduled 56 Mc activity.

C. T. Fairchild, 2DGR, also chose Dytchling Beacon, and with an 0-v-Pen heard 82 transmissions from 14 different stations on CW, ICW and 'phone. His best DX was G6FO at 132 miles, RST-569 on several occasions. The aerial was a 135-ft. horizontal wire,

R. J. Lee, BRS-1173, Heathfield, Sussex, whose general 56 Mc log is given in the Calls Heard section, uses a Magazine 0-v-1 and a 66-ft. aerial. He is there most evenings from 2130-2300 GMT, and nearly all Sundays. A report from BRS-1173, at 148 miles, constitutes G6FO's best DX to date on

56 Mc.

R. Holmes, Painswick, Glos., who though somewhat screened hears a lot on 56 Mc (his Test Period log and receiver details appeared in the October issue) reports again with a list of 12 transmissions received up to Oct. 16 from seven different stations, of which G6VF (Bristol) is the most consistent. Mr. Holmes remarks that this paucity of 56 Mc signals is not due to conditions, as proved by distant check stations, but to apathy, as suggested in the opening paragraph of these Notes.

S. B. Osborn, 51 Eversleigh Road, London, N.3, another whose Test log and receiver details were published in October Calls Heard, heard 19 stations on CW, ICW and 'phone, and is one of those reporting reception of G6FO (122 miles) on both vertical and horizontal aerials, during daylight and dark. QRK varied from R3 to R5. G2XC (Portsmouth, 65 miles) was RST-559 at Mr. Osborn's QRA, the other stations logged being less than 50 miles

away.

H. W. Parker, BRS-2601, Ewell, Surrey, was another listener in the London district to report G6FO (118 miles), using an 0-v-Pen receiver and a 1-wave horizontal dipole directional E-W, which gave an RST-568 signal from the Newport station.

The remaining 56 Mc listener reports either record reception of purely local signals only or else have

already been dealt with in the DX Corner.

It is hoped that no reader of these Notes will draw any unworthy conclusion from the predominance of one particular call-sign both in this account and the one which appeared last month! It seems that the station in question was in fact getting out exceptionally well, and that can be the only excuse—if one is needed—because the reports and 56 Mc results generally have been extracted from the correspondence which reached us.

Overseas News


F. H. Pettitt, SUISG, Alexandria, tells us that stations SUIWM and SUIRD there will shortly be joining certain Cairo operators who are already making tests on 56 Mc. The SU crowd are beginning to show a more serious interest in the band, though we gather that local work only has been done so far.

As it would certainly be of the greatest value to G stations now looking for "first-hop DX," also to the many English listening stations, to have details of this Egyptian activity, we hope to be able to publish more positive information in the December issue

In Australia and New Zealand, there are a fair number of stations regularly active. Readers will remember that VK2NO, Sydney, has been doing very well. It is reported, but not yet confirmed, that he has been heard by W9CCL. ZL3DJ is concentrating on 56 Mc DX, and there are keen users of this band in nearly all the large towns. Though ZL and VK have heard one another (across about 2,000 miles, by

the way, and not a few hundred, as we at this pole of the Antipodes sometimes imagine) no actual two-way working has yet been recorded on five metres.

From the American "Radio" for October we lift the news of the first east - west five metre working, on July 24, when 2,000-mile QSOs were obtained by several stations, and the LF end of the band sounded



The portable equipment used by E12J in the September 56 Mc Tests. He worked GW6AAP, at 112 miles with one watt input.

like 7 Mc does here on a busy Sunday morning—or so we understand! Though nearly all the best contacts were obtained with CC gear, W6DNS used a pair of HK54's with 175 watts input driven by a single HK54 as a stabilised oscillator (concentricline), and he apparently made himself heard in all States except the 4th.

There is no doubt that lately the Americans have been having a very good time on 56 Mc, and European DX is being thought of as a serious possibility. The difficulty for us in this country is that while we would be very happy to get across the Atlantic, it can only happen during a spell of exceptionally favourable conditions. This looks like a waste of words, but the point of it is that we have a better chance of contacts at distances of 500-1,500 miles, if only the co-operation was forthcoming. If the accumulated data means anything, the indications are that "first-hop DX" across the Atlantic will be very rare, but there is under average conditions a strong possibility of putting down a signal in Central Europe or—since we have already mentioned SU—in Egypt.

November Tests

As briefly announced in our last issue, Trans-Atlantic Tests on 56 Mc have been scheduled by

56 Mc NEWS

"Radio." These are to take place on the four weekends of this month, from 1500-1600 GMT each Satur-

day and Sunday, this being the period in the 24 hours during which conditions should be best for the States. European stations are to transmit from 1500-1510, 1520-1530 and 1540-1550 GMT only, when W will be QRX. In the intervening periods, W's will transmit and G's should listen.

We cannot over-emphasise the importance of these Tests. They have been well publicised in this country and America, and we sincerely hope that they will be regarded as an opportunity for a collective effort at a time when it is known that many

stations will be operating.

Naturally, we shall be very glad to have any details of results, even if negative, particularly if they can be referred to conditions on 28 Mc at the same time. We now have in this country a large number of stations efficient on 56 Mc in both transmission and reception, and if Old Man Conditions will just lift a corner of the blanket for an hour or so to let a few signals through, we shall be more than grateful . . . and somewhat surprised!

Other News

G2XC (Portsmouth) says that he finds 56 Mc activity has slackened off considerably since the September Tests, but that he is on every Monday, Wednesday and Friday after 2200 GMT and expects to be taking part in the G/W effort this month. A DX report received by G2XC turned out to be a "phoney," as the SWL in question was unable to give anything but the vaguest details of a contact he said he had heard G2XC make. But the report tallied with what had already appeared in the Magazine!

The "card at any price" people operate on all bands, and since it is more important to have a definite check on 56 Mc than on any other, it is always as well when calling "Test" to use a code letter or a formula of some kind which will enable the report to be verified without doubt, as G2XC's

experience shows.

G2ZV, 2DDD, G2OD and G8OS have been cooperating in receiver tests. The sets were 0-v-1, 1-v-1 and a resonant line rig belonging to 2CIL. Results showed that the 1-v-1 with an Acorn RF stage, built by 2DDD, gave a gain of anything from

3 to 4 R's over the others.

G2MF (Sheffield) took part in the September Tests, working portable in the Peak District, and using a controlled oscillator; his report was unfortunately just too late for our last issue. Local stations only were worked, and G2MF says he has now become a convert to CC for 56 Mc. Other Sheffield stations on the band are G5TO, G3FA and G2HQ, the latter of whom has just built a CC 5-metre rig, complete with modulator, in a space only about 9-ins. all three ways.

9-ins. all three ways.
G2JK (Upper Tooting, S.W.17) has a 4-stage 10-watt transmitter for 56 Mc and is often reported in "Calls Heard." He has received G6FO (Newport, 122 miles) on one occasion at RST-549 on an

0-v-1 Colpitts.

G8LY (Winchester) says that though the locals are still audible, she thinks her receiver is going soft, and has had no 5-metre QSOs for some time. She is putting up a 10 ½-wave aerial for the November Tests, and reports a curious instance of "local cut-off," which occurred on October 3, 5 and 8, at

(Continued at foot of next column.)

"LISTENERS' DX CORNER"-cont. from p. 24.

Norman Vaus has written several letters to us, and mentions that he heard W2GDU working TG9BA and wonders if this is the new call of TG5. We do not know, but we now understand that there will be four or five TGs on the air soon with official licences. Norman has added 6 new countries during the month, VP3AA, VQ4KTB, CN1AF, XE2N, FT4AN and S6AQ, but the latter left Hong Kong a long time ago, so probably the call was misread.

Logs and SLP

As the winter is now upon us, we are trying the experiment of cutting out the Set Listening Periods for this month. Instead, we will publish the best logs under the following headings: 1.7, 3.5, 7, 14, 28 and 56 Mc, which will give a comprehensive survey of the bands. Special logs, such as Mr. Lee's list of VK/ZLs heard during the VK/ZL contest will be appreciated, and particular interest is attached to logs of British stations received from overseas. Please remember, however, that we are only allowed one page, and do not send a list if you think there will be little chance of it being published—just mention the best calls you have heard for inclusion in the text.

DX FORECAST FOR NOVEMBER 1938

DA FURECASI FUR	NOVE	INIDEK	1730
North America, (All times	GMT)		
Eastern States of U.S.A., VE1, 2, 3, VO, K4 and	7 Mc	14 Mc	28 Mc
West Indies Western States of U.S.A.,	0000-0700	19000900	1500-2000
K6, 7, VE4, 5 and XE	0500-0600	0600-0900 2200-2400	1700-2000
Central America South America.	0000-0700		1400-2100
All (Note: - S. America is fre-	2200-0700	2100-0900	0900-1100 1500-2100
quently heard when U.S.A. signals are absent)			
Africa, ZS, CR7	2000-0000	1700-1900	0700-1200
VQ2, 3; 4, OQ, ZE, ZD2, 4,			1400-1800
FB, etc			1300-1600
FA, FT, CN, SU, ST Asia.	1900-0800	All day	0800-2000
J, XU, VS1, 2, 3, 6, 7, UO,			
FI, HS, etc			0800-1100
J. XU YI, ZC6, VU (north), U8, 9	2000-2100	0700-0900 1300-1900	0800-1200
Oceania.	2000-0300	1900-1900	
	1930-2030	0600-1000 1500-2100	0700-1100
ZL, VR2, 4, 6	0700-0800 1930-2030		0900-1000
PK, KA, Guam	2000-2100	1600-1900 0800-0900	

different times, when 2DUT, who is normally able to get G8LY Q5 as a regular signal, could not hear her at all.

• The GW Trophy

This has been won easily by David Mitchell, GW6AAP, whose highly successful work from Snowdon we reported fully in the October issue. He scored no less than 658 points, his nearest rival being G8JVP with 146. G6FO placed third with 130 points, and was the leading fixed station. Two more portables, G5ZTP and GW6OKP were fourth and fifth, with G2XC sixth as the second fixed station. The final listing showed 19 entrants for the contest.

Please let us have all 56 Mc reports and news by November 21 latest for the December issue.

CLUB ACTIVITIES

ASHTON AND DISTRICT AMATEUR RADIO SOCIETY; K. Gooding (G3PM), 7 Broadbent Avenue, Ashtonunder-Lyne.—At the sixth meeting (Sept. 21), W. P. Green demonstrated his 56 Mc rig. Signals were radiated by two members in G6TL and G3BY, and both sides of the QSO were followed at the meeting. A discussion on various types of USW receivers followed. Congratulations were extended to G3FF on contacting ZL with 8 watts CW. 2CYG is hoping to be on the air soon. Morse classes are held every Monday and Friday at G3NX (Commercial Hotel, Old Street).

BRADFORD RADIO SOCIETY, Cambridge House, 66 Little Horton Lane; S. Hartley, 7 Blakehill Avenue, Fagley; 2s. 6d.—The next two events are: Nov. 13, film illustrated lecture, "Short-Wave Working," Mr. Garnett; December 6, "High Quality Reproduction," Wharfedale Wireless Works.

BRADFORD S.-W. Club, Bradford Moor School, Laisterdyke; Fridays, 7.30; G. Walker, 2AWR, 33 Napier Road, Thornbury; 4s.—At the annual meeting last month the following elections were made: G. Walker, secretary; V. W. Sowen, treasurer; R. Hudson, E. J. Simonard (chairman) and H. Simpson, committee; G3KB is to act as technical adviser.

BRICHTON BRANCH W.F.S.R.A., 2 Cheapside, London Road; alternate Fridays, 8 p.m.; F. R. Jupp (2FAD), 12 Brading Road.—An AA permit has been granted and members are now designing a receiver, to be followed by a battery transmitter.

CARDIFF DIST. S.-W. CLUB, Globe Hotel, Castle Street; Thursdays, 8 p.m.; entrance fee 2s. 6d., 5s.—Membership of 38 includes 12 full licences and 17 AA's, who are anticipating a lively session. Morse practice is taken at 7.30 on meeting nights. The club's own magazine, "The News-Reel," is available to associate members, who receive copies for a fee of 2s. per annum.

CANNOCK AND DISTRICT AMATEUR RADIO CLUB, Cross Keys Hotel; D. Whitehouse (G2YV), Trumwyne House; first Sunday each month; 6d. each meeting.—Recent efforts have been productive of increased speed in Morse. More members are wanted and specially invited to the November 6 meeting.

DEPTFORD Men's Institute S.-W. Radio Club; Tuesdays.—2FIU, 2FCW and 2ADT were welcomed during the past month. Mr. Casey is now 2FMN, bringing AA membership up to 8. Lectures by Belling-Lee, November 8 and Premier Supply Stores, November 22 have been arranged. The Morse class has made an enthusiastic start. A visit from G3IP of Kings Lynn was the result of a QSO made during the summer.

DULWICH RADIO CLUB; W. J. Bird, rear 55 Upland Road.—On October 2 (annual meeting) suggestions such as obtaining test equipment, and the inauguration of a theory class on Sunday evenings were raised. Morse classes Mondays and Wednesdays. Installation of a buffet is contemplated. The organiser is now 2FKZ. Recently a member has given a demonstration of his recording equipment, using glass records.

EASTBOURNE AND DISTRICT RADIO SOCIETY, Science Room, Cavendish Senior School; T. G. R. Dowsett, 48 Grove Road.—Experiments with the society's

5-metre transmitter were conducted on October 4, and it was shown how it could be quite quickly adapted for battery operation. It has been decided to fix an aerial for the transmitter at headquarters. There was also a display chassis, shown by T. G. R. Dowsett, of an AC superhet.

EAST DORSET and WEST HANTS RADIO CLUB, Lintlaw Lodge, Wimborne Road, Poole; R. P. Heatley, G50H, 26 The Triangle, Bournemouth ('phone 2023); 5s.—Last month's meetings provided a variety of interest, from C.W.R. matters to a lecture on superhet design. Members are asked to bring test records to assist G50H's amplifier demonstration (November 16); 30th, Mr. Dyer (assisted by the secretary) will lay open his transmitter secrets. Club news every Sunday on 40 metres at 1000 GMT.

ENFIELD RADIO SOCIETY; A. E. Dempsey, 50 Chaseside Avenue.—The fifth annual meeting was held in October. There are 7 members with AA and 2 full licences. Presentation of a set of gramophone records was made to Mr. and Mrs. Dempsey for their assistance during the year. New officers were elected.

EXETER AND DISTRICT WIRELESS SOCIETY, Y.W.C.A., Dix's Field, Southernhay; Mondays, 8 p.m.; 5s., Juniors (under 17) 2s. 6d.; W. J. Ching, 9 Sivell Place, Heavitree.—Nov. 7: demonstration of the WIRELESS WORLD "Straight Six," by F. W. Saunders (G3MU); 14th, "Radio and the Moon," lecture by D. R. Barber, B.Sc., F.R.A.S.; 21st, Messrs. Voigt are giving a demonstration of loud-speakers; Dec. 5, "Electricity in Harness," by W. S. Pyrah.

GLOUCESTER RADIO CLUB; G. G. E. Lewis, 30 Kitchener Avenue.—Long-distance television is to be demonstrated on November 9; previous consistent reception of sound and vision is reported by Mr. Lewis (105 miles). November 3 is to be devoted to comparing AW receivers; December 7, "Aerials and Coils—receiving and transmitting" (discussion). The winter programme arrangements are complete.

HACKENDEN RADIO CLUB; The Alders, Hackenden, East Grinstead; E. G. Cooper (E. Grinstead 450).—Members had hoped to be able to report the completion of fitting out headquarters, but owing to other calls this is delayed. Assistance would be appreciated.

ILFORD AND DISTRICT RADIO SOCIETY; St. Albans Church Room, Albert Road (near Town Hall); Thursdays; C. E. Largen, 44 Trelawney Road, Barkingside.—Increased membership, direction-finding activities during the summer and latterly construction of the Society's transmitter (G3QU) assist the optimistic outlook (well merited) to be found in "The Bulletin," recent files of which show a splendid keenness among members.

IRISH AMATEUR RADIO SOCIETY, 83 North Circular Road, Dublin; Wednesdays; D. McNeill, 12 Merrion Road, Dublin, C2.—During the past month there has been a full complement of demonstrations—The Magazine LF amplifier, J. G. White's mains receiver, loud-speakers, etc. A receiver-designing competition is shortly to be judged by the Editor.

MAIDSTONE AMATEUR RADIO SOCIETY, The Clubroom, 244 Upper Fant Road; P. M. S. Hedgeland (2DBA), 8 Hayle Road (Maidstone 4142); alternate Tuesdays.—November 15, "Interference Suppression," by H. J. Walters (Belling-Lee Co.); Novem-

ber 29, illustrated lecture and demonstration by Mr. Nixon of the General Electric Co., Ltd., on "The Design of Valve Amplifiers, including Contrast Expansion." Non-members are invited to attend these events.

NEWCASTLE AND DISTRICT SHORT-WAVE CLUB, I Farquhar Street; K. Scott.—Fortnightly meetings are to be arranged for the transmitter section; the usual monthly Sunday meeting is to be for general discussion, etc. An AA call has been granted to a member.

NORTHERN IRELAND, RADIO SOCIETY OF; Y.M.C.A., Wellington Place, Belfast; 4s. first year, 2s. 6d. subsequently; H. F. Ruberry, 2COF.—With a membership of 75, the committee has been kept busy formulating plans concerning the awards offered. The Stevenson Trophy was won by R. Barr, Junr., G15UR; Robinson Trophy, 2COF, G13KV, 5QX, 5ZY and 2UO are active on 14 Mc. G15HU, 8MI, 5UW and 8GK are using the 7 Mc band. All AA members are busy.

SHEFFIELD S.-W. Club, Schoolrooms, Ebenezer Street; D. H. Tomlin, 32 Moorsyde Avenue; Wednesdays, 8 p.m.—Morse practice commences at 6.30 each meeting night. Three enlightening lectures have recently been given: P. G. Voigt, "Quality Lour-speakers"; Mr. Petty, in the course of his talk, gave some interesting sidelights on tracing obscure receiver and amplifier faults; and G. F. Jones dealt with historical discoveries in electrical engineering and the difficulties encountered by early workers.

SOUTHEND AND DIST. RADIO AND SCIENTIFIC SOCIETY, J. M. S. Watson, G6CT, 23 Eastwood Boulevard, Westcliff-on-Sea (Southend 49829).—With visitors from the Ilford, Brentwood, Romford and Welwyn Societies Southend recently held their allnight direction-finding contest. About 50 enthusiasts, in 15 cars, set out at midnight to find the transmitter. L. Pugh was successful in three hours 23 minutes. The transmitter was reached by traversing a grass lane for half a mile, through a wood, across a clearing and into the wood again. At the edge of the clearing and the wood a ditch runs parallel and twelve yards from the clearing. The transmitter was concealed in the ditch and covered with a coat and some brushwood, being remotely controlled from a tent in the middle of the wood. The tests concluded with breakfast at 7.30 and a general exchange of experiences. The Society has found a room for meetings, which is situated in Southend High Street.

THORNTON HEATH, S.-W. RADIO AND TELEVISION SOCIETY OF; St. Paul's Hall, Norfolk Road; Tuesdays, 8.15 p.m.; R. E. Dabbs (G2RD), 4 Nutfield Road.—On October 11, D. P. L. May (2FKM) demonstrated his Hallicrafter Sky Rider very effectively and the following week the annual junk sale proved, as usual, a great success. An interesting evening is expected when a general discussion on the old question of "straight or superhet SW receiver" is being revived. The "sides" are to be led by Messrs, McCarthy and Childs, and it is hoped that G2DP, 2RD, 5DB, 3FP, 2BPL, DGN, DUV and DQG will be able to take part. Ultra SW interest is not being neglected and on the 8th inst. G2RD and G2DP are giving a joint talk on 5-metre receiver design. Trouble is again being experienced with "pirates," who are using local calls, particu-

larly the Society's (G8GY); interesting QSLs await the guilty parties at HQ!

TONYREFAIL AND DISTRICT RADIO SOCIETY, 81 Pritchard Street; Wednesdays, 7 p.m.; E. Powell (GW3QB), 44 Pritchard Street.—Most members attended the Field Day. GW3CR, GW3QB, 2FHJ, and 2FKW are new calls. Officers elected for the ensuing year were: W. C. Hichens, chairman; J. B. Jones, vice-chairman; E. Powell (GW3QB), secretary; W. T. Rees (GW3CR), treasurer. Morse practice at every meeting, with GW3CR and GW3QB at the key.

WEST HERTS AMATEUR RADIO SOCIETY; A. W. Birt (G3NR), 6 Hempstead Road, Kings Langley, Herts.; 5s., payable quarterly.—The Society has recently celebrated its first birthday. At the A.G.M. the secretary gave a brief resume of the past year's activities, which clearly showed considerable progress. E. H. Rickett, G3PV, then gave a talk on "Band Switching and the Transmitter," after which G3NR lectured on "Aerial Systems." During the coming winter it is proposed to devote a short time at each meeting to the description of receiving equipment, for the benefit of listenermembers. The early morning G3NR-PV schedule mentioned here last month has unfortunately had to be discontinued for the time being.

WEYMOUTH AND DISTRICT SHORT-WAVE CLUB, 15a, Hope Street; E. Kestin, 55 St. Mary Street; Tuesdays.—It has been decided to change meeting nights to Tuesdays, and the Morse classes to Saturday evenings, in order to suit the majority. The latter are progressing well, a few members hoping to pass the G.P.O. Morse Test soon, in order to operate the Club transmitter—G8WQ. Reports will be welcomed by the Club or any local amateurs. A 1.7 Mc field day was held but rain marred the occasion, although members enjoyed good listening. Experience gained should be useful next year, when a more ambitious event is to be staged.

WILLESDEN AND DISTRICT RADIO SOCIETY, 31 Willesden Lane; G. H. Talbot, 5 Linden Ave., Kensal Rise.—The Society offers co-operation with any transmitting amateur requiring reports, all bands. J. A. Mann has passed for a full call, two other members have applied for AA's. 2ATV is completing his rack-and-panel transmitter. The informal supper of last month was an enjoyable event.

WIRRAL AMATEUR TRANSMITTING AND SHORT-WAVE CLUB, "Beechcroft Settlement," Whetstone Lane, Birkenhead; J. R. Williamson, 13 Harrow Grove, Bromborough; last Wednesday evening in each month.—A low-powered but highly efficient transmitter was demonstrated by R. Cumberlidge (G3CK) on September 28. The rig, consisting of an 89 tri-tet capacity coupled to a 46 PA, complete with power supplies, evoked much admiration by its workmanlike appearance. Mr. Cumberlidge explained his circuit and methods of obtaining high efficiency and stabilised grid bias from the HT pack. The Club is hoping to arrange a visit to the Liverpool head post office to see the telegraph instruments and picture-sending apparatus.

Readers thinking of joining a club are reminded that owing to considerations of space we are unable to say for each of them that new members are welcome

GUIDE TO THE WORLD'S SW BROADCASTERS

Compiled by F. A. Beane (2CUB)

ALL GMT

LATIN AMERICA

Modifications and Corrections

"Radio Martinique," Fort-de-France, 9,700 kc, now broadcasts English programmes from Wednesday and Saturday midnight onwards. Announcements in French and English only now. Requests International Reply Coupons with all reception reports.

TGWA, Guatemala City. For additional details of this station see article "Have You Heard . . . ?" (September issue).

HI8Q, Trujillo City, Dominican Republic, 48.4 m, approx., is now reported discontinued.

Cuban Broadcasters. Many changes have been made since the radio conference was held in Havana; for particulars see article "Have You Heard . . . ?" (September issue).

XEUZ, Mexico City, Mexico, 49.02 m, 6,120 kc, sends reception confirmation in the form of a post-card view, suitably printed, according to reader J. Humm. It is a station of the National Broadcasting Network or "Cadena Radio Nacional, Partido Nacional Revolucionario."

OAX4J, LIMA

(Peru)

Metres: 31.51 (actually near 32.15). Kilocycles: 9,520 (actually near 9,330).

Power: Unknown.

Operating schedule: Daily 17.00—05.00. A "complete opera" is relayed every Sunday morning after 04.00.

Standard time: GMT less 5 hours.

Distance from London: Approximately 6,000 miles.

Postal address: "Radio Internacional OAX4J,
Casilla 1166, Lima, Peru."

Identification characteristics: Frequent use of slogan "Radio Internacional," relays mediumwave OAX41 and employs three chime signal and male and female announcers, signs off with recording of "Goodnight Sweetheart."

Verification of reception reports: By attractive folder-type QSL card.

HP5G, PANAMA CITY

(Panama)

Metres: 25.47. Kilocycles: 11,780. Power: 1,500 wafts.

Operating schedule: Not definitely known but from approximately midnight to 04.00.

Standard time: GMT less 5 hours.

Distance from London: Approximately 5,050 miles.

Postal address: "Radiodifusora HP5G, Apartado 1121, Panama City, Panama."

Identification characteristics: Slogan "Ron Dalley," English announcements at 15 minute intervals, male announcer for Spanish, time given verbally by. "courtesy of the Panama Power and Light Company."

Verification of reception reports: By QSL card.

OAX4T, LIMA

(Peru)

Metres: 31.37. Kilocycles: 9,562. Power: 10 kw.

Operating schedule: Daily 16.30-18.30; occasionally heard testing at other hours.

Standard time: GMT less 5 hours.

Distance from London: Approximately 6,000 miles.

Postal address: "Estacion OAX4T, Av. Petit Thouars 447, Lima, Peru."

Identification characteristics: Announces as "Estacion Radio Nacional del Peru," relays mediumwave OAX4A. Government owned.

Verification of reception reports: By plain QSL card.

OAX4Z, LIMA

(Peru)

Metres: 49.32. Kilocycles: 6,082. Power: 10 kw. Operating schedule: Daily 23.30—04.30 or 05.00.

Standard time: GMT less 5 hours.

Distance from London: Approximately 6,000 miles.

Postal address: "Estacion OAX4Z, Av. Petit Thouars 447, Lima, Peru."

Identification characteristics: Announces as "Estacion Radio Nacional del Peru," sometimes simply as "Radio Nacional." Has been known to use English and French when closing down. No chimes or other signals used. Government owned and sister station to OAX4T. Relays OAX4A.

Verification of reception reports: By plain QSL card, as that of OAX4T.

OAX4G, LIMA

(Peru)

Metres: 48. Kilocycles: 6,230. Power: 400 w.

Operating schedule: Daily 00.00—04.00; seldom

hearð.

Standard time: GMT less 5 hours.

Distance from London: Approximately 6,000 miles.

Postal address: "Radiodifusora OAX4G, Robert Grellaud y Cia., Apartado 1242, Lima, Peru."

Identification characteristics: Announces as "Radio Grellaud" and closes down with a waltz "Goodnight Sweetheart."

Verification of reception reports: By attractive QSL card bearing five photos of transmitter and small call-sign.



Make certain that your QSL and SWL Cards are correctly mailed.

The RADIO AMATEUR CALL BOOK is essential so "hams" and to owners of all-wave sets. It is the only radio callbook published that lists all radio amateur stations throughout the entire world. Also contains a World map showing international radio prefixes, High frequency press, time and weather schedules, etc., the "Q" and "RST" codes.

SEPTEMBER ISSUE NOW ON SALE. Price 6/- per copy post free. List of other books on "ham" radio free on

G5KA (Dept. SM.11) 41 Kinfauns Road, Goodmayes,
Ilford, Essex.

DENCO

ULTRA LOW LOSS S.W. COILS, R.F. CHOKES, FEEDER SPACERS, S.O. INSULATORS, ETC., USING NEW TROLITUL INSULATION. THIS MATERIAL ALSO AVAILABLE IN ROD, SHEET & TUBE. Send →d. stamp for Lists.

234 BURRS ROAD, CLACTON, ESSEX.



Only 12/6 (post 6d.) Despatched per return.

Can be assembled by anyone in an hour.

No experience necessary.

Descriptive Folder Free.

A. L. Bacchus, 109 Hartington Rd., London,
S.W.8.

When replying to advertisers please mention "The Short-Wave Magazine"

SOUTHERN RADIO

THE SHORT-WAVE SPECIALISTS

Appointed Eddystone Dealers

SEND FOR OUR FREE CATALOGUE NOW

85 FISHERTON ST., SALISBURY.

Full of Interest

Illustrated constructional articles for building simple S.W. Receivers • Low and medium power Transmitters

- Amateur Communication Receiver Pre-selector
- Cathode-Ray Oscilloscope etc.

From your Radio Dealer: W. H. Smith & Sons, or in difficulty send 1/2 to Stratton & Co., Ltd., Eddystone Works, Bromsgrove St. Birmingham. London Service: Webb's Radio, 14, Soho St., W.1.

EDDYSTONE Short wave MANUAL




"PAREX"

PRODUCTS PAR-EXCELLENCE.

H.F. STAGE for **CLASS** "B" **RECEIVER**, housed in "Parex" Cabinet to match. Wired and tested. Price including valve £2 2s. Od. (Postage 9d.).

E. PAROUSSI, (Phone: CHA. 7010).

10 FEATHERSTONE BUILDINGS,
HIGH HOLBORN, W.C.1.



Ideal for all amateurs

WE MAKE NO APOLOGIES

for offering once again **THE FAMOUS CLASS** "B" **RECEIVER** (9-94 m). Designed by the "S.-W. Magazine" Technical Staff. Entirely housed in a PAREX aluminium cabinet as illustrated. Wired, tested and guaranteed at the price of the components alone. Complete with valve and 10 m coil £3 12 6. With set of 4 coils, £4 1 0.

CLASSIFIED ADVERTISEMENTS

2d. per word, minimum 2s. All advertisements should be prepaid. Cheques and postal orders to be made payable to "The Short-Wave Magazine, Ltd."

QSL CARDS, PRINT, ETC.

"HAM-AID" QSL CARDS. Smartest designs and brightest colours.—Samples from G6XT, Tillotson Brothers, Commercial Street, Morley, Yorks.

G6MN, THE OLD-TIMER, for SWL, BRS, AA, QSLs.—Samples from G6MN, WORKSOP.

G6DS KNOWN THE WORLD OVER for quality QSL Cards and Log Books. Send for samples.—QRA, 14, Lambley Avenue, Mapperley, Nottingham.

QSL's FROM 4s. 6d. 250. Samples Free. Satisfaction guaranteed.—ATKINSON BROS., Printers, ELLAND.

SWLs! USE STAMPS INSTEAD OF REPLY COUPONS. Send stamp for price list.—E. A. BARRS, Enham, Andover, Hants.

"CQ" CHARTS.—Ideal method log-indexing stations heard, worked. Cheap, easy, permanent. Sample 3d. (676 stations).—2DRM, Stratford, Saxmundham.

STATION CARDS—For Ham or Fan (see Oct. issue).—S.A.E. for description to—FLYNN, 41, Choumert Square, Peckham, London, S.E.15.

REPAIRS

Loud Speaker, Transformer and Choke REPAIRS. 24-Hour Service. SINCLAIR SPEAKERS.—Alma Grove, Copenhagen Street, London, N.1. Ter. 4355.

RECEIVERS AND COMPONENTS

DECEMBER 1937 HALLICRAFTERS "CHAL-LENGER." 9-valve, Crystal gate. As new. Demonstration. £18 or nearest offer.—G6PM, MODRIDGE, 125 Church Drive, N.W.9. Telephone COLindale 7280.

10 RATIO OUTPUT TRANSFORMERS, 5s. 6d.; 80 watt, 20,000 ohm, 4s. Catalogue free.—2ATV, 86 Dibin House, Maida Vale, W.9.

DB20 PRE SELECTOR, condition as new. £10 cash.—Ref. L.G., New House, Hatton Garden, London, E.C.1.

RME 69, Perfect condition, unmarked. £30 or near offer.—Ref. L.G., New House, Hatton Garden, London, E.C.1.

HEAR AMERICA, AUSTRALIA, JAPAN. New Receivers with valves, from 19s. 6d. Numerous testimonials. Lists free.—W. J. BUCKLE, 63, Avenue Approach, Bury St. Edmunds.

Sensational Opportunity! NEW HAMMARLUND SLOW-MOTION DRIVES. Marvellous for every Short-wave RX tuning, reaction, etc. 3 for 2s. 6d. Large knobs to match, 3 for 1s.—DAWES, 541, Caledonian Road, N.7.

FOR SALE AT COST.—Frequency meter-monitor, exactly to The Short-Wave Magazine specification of July, 1937. "Parex" cabinet, valve. Absolutely brand new, 55s.—E. Paroussi, 10 Featherstone Buildings, London, W.C.1. Chancery 7010.

BOOKS

FREE CATALOGUE OF SERVICE EQUIPMENT, Books, etc. Monthly Magazine "Communications." Specimen copy 1s. 3d.—HOLIDAY AND HEMMER-DINGER, LTD., 74-78, Hardman Street, Manchester, 3.

FOYLES

——Booksellers to the World—

Enrolments taken for THE SCIENTIFIC BOOK CLUB 119-125 CHARING CROSS ROAD, LONDON, W.C.2 Telephone: GERRARD 5660 (14 lines)

Varley

COMPONENTS FOR ALL PURPOSES

Write for the No. 13 Catalogue giving full details of the 'New Components available for the amateur.

TUNING COILS—I.F. TRANSFORMERS—L.F. CHOKES—MAINS TRANSFORMER3

CAMBRIDGE ROW, WOOLWICH, LONDON, S. E. 18.

VARLEY (Proprs., Oliver Pell Control Ltd.)

READERS' ADVERTISEMENTS

Advertisements must be accompanied by 6d. in stamps or P.O. made payable to "The Short-Wave Magazine, Ltd." and crossed.

A maximum of three lines only will be allowed, including name and address.

Trade and Box Number advertisements cannot be accepted.

We reserve the right to refuse any advertisement. We cannot act as an intermediary for an advertiser in this section. Advertisements must reach this office not later than the 15th of the month preceding the month of issue.

B.T.S. 4-valver, 9-96 m, cost £9 10s.; Ultra-short 3-valver, 4-8 m, cost £2, less valves, offers?—BSWI, 437, 40 Station Road, Wigston Magna, Leicester.

AC TRF 1-v-1, in metal cabinet; Power Pack; 150 Mags.; and Componeuts—42 10s., or Exchange for TX Gear.—A. Hobson, 99 Woodhouse Road, Doncaster.

EDDYSTONE KILODYNE 4, factory built, complete with valve, coils and fones, in oak cabinet, £3 10s. or near offer.—32 Married Quarters, R.A.F. Station, Gosport.

SWI,s OF THE WORI,D, I will exchange my SWI, card for yours. Will QSI, 100%.—Jack Wilson, 2 Harrison Road, Oulton Broad, Lowestoft, Suffolk, Eng.

Eddystone ALL-WORLD TWO in good condition, complete with steel cabinet, 40s.—30 Farwell Road, Sideup, Kent.

Will Exchange big MAINS ENERGISED MC Speaker, will handle 15 watts, for Short-wave Receiver; what offers.—
A. Sleeman, 20 Elm Road, Exmouth, Devon.

SAI,F-4 4-pin Coils, 13-170 m, well-known make, 5s. post free. Enquiries, stamp please.—P. H. Sutton, Iedale, Whitehouses, Retford.

Tx TPTO with Power Pack, meter and key, 60s. (sell sep.); Special 2-valve RX, 60s.; Eddystone 4v metal cabinet, 15s.; —GM8JW, 511 Cambusnethan, Wishaw, Lanarks.

Sell 3-valve BATTERY RECEIVER with valves, £1 post free. -2FMQ, Clarke, 318 Dickenson Road, Manchester, 13.

New FERRANTI MAINS TRANSFORMER (300v, 5v, 4v) 7s. 6d.; also A.F.4, 3s. 9d.; and Colvern two-gang BC coil, 6s. —2BTF, 110 Foresters Drive, Wallington, Surrey.

Transverse Current MICROPHONE, 5s.; Bound volumes "Practical Wireless," Nos. 1-4, 10s. the lot; PX.4, 3s. 6d. -G2I,T, 2 Harbord Road, Sheffield, 8.

Sale, SPARK COH, giving 1" spark on 6v. Size 12x9x7 in. Solid platinum contacts, condenser in base.—J. P. Keene, 57 Selly Park Road, Birmingham, 29.

2 EDDYSTONE COH,S (61,B, 6Y), 5s.; Basc, 4s. 6d.; "Complete Elee. Engineering" (48 parts), £2 10s.; or exch. 7 Mc Xtal.—"Onega," Chipstead Valley Rd., Chipstead, Surrey. Sell—"T.R. BUI.I.ETIN," Feb. 1935 to Jan. 1936, 6s. 6d., 2 pairs Eriesson headphones, 4,000 ohms, 5s. pair, perfect; post free.—Geldard, 51 Reginald Terrace, Leeds, Yorks. 10-25w TX, Gear, Rack, Xtal (7 Mc), Mcters, 2 P.Packs (400v, 120 mA), extra tubes, rects., etc., 61,6's, must sell, details.—2DLN, 2-36 Colsterworth Road, London, N.15.

"Wireless World" 1935 SHORT-WAVF, 2 (pentode-triode-pentode), complete with coils, valves and foncs. 42 10s. or near offer.—32 Married Quarters, R.A.F. Station, Gosport.

BARGAINS! Brandes "Superior" (B.B.C.) Headphones, 7s.6d. LP Transi's, 1s. cach, Blue Spot PM MC LS, cost 19s., sacrifice 10s.—Davies, 42 Cranbourne Rd., Salt-Hill, Slough, Bucks. 45-ft. STEEL, AERIAL MAST in 3 sections with socket and 300-ft. galvanised stay wire, 22s. 6d.—30 Farwell Road, Sideup, Kent.

BROADCAST AND SW COMPONENTS. Send stamped envelope, please, for list.—27 Longford Street, Derby.

WANTED. One 0002 mF Cyldon split-stator condenser, suitable for double spacing. State price and condition.

—J. S. T. Ruddock, 6 Brookside, Cambridge.

What offers? 66s. worth "Popular W.", "Prac. A.W.", "Wireless World." From July 1935, whole or part.—J. Hunter, 21 Douglas Road, Long Faton, Notts.

HALLICRAFTER "SKY CHIEF," Jan. 1938; 7 Mc Xtal (encholder); new MC mike, cost £2, R.A.F. Pat. Morse Key; offers.—2CDK, 83 Horton Road, Rusholme, Manchester, 14.

WANTED—MAINS COMMUNICATION RX, any condition— Swap for RX and TX components and cash, cheap.—2PCI, Supply Stores, Buckfastleigh, Devon.

SALE or EXCHANGE for American mains transformer or radio components: 1 pr. skates, "Brit. Champion," size 10, cost 25s.—K. Graves, 67 Hare the Valley, Caterham, Surrey. 3 stamp collections: Gt. Britain, 251; Canada, 111; Brit. W. Indies, 189. Value about 43. Swap for meters, Brown phones, SW gear, etc. Write 99 Woodfield Drive, Romford, Essex. EDDYSTONE "A-W TWO," converted 10 metres, microdial, 50s. Wanted, Battery TRF (3-valve).—G. Gallen, 50 Spencer

WANTED—Pair BROWN "A" type 'phones, in good order, in exchange for large parcel of components (TX and RX).—32 Married Quarters, R.A.F. Station, Gosport.

EIMAC 150T, absolutely new and unused, together with holder, £3, or nearest.—C. J. Greenaway, 24 Percy Road, Leigh-on-Sea, Essex.

FERRANTI TRANSFORMERS, AF10 2s. 6d.; AF4 4s.; AF3 6s. 6d. Outp. Trans. OPM-1 6s. 6d. Ferranti Ch., Type B, 7s. R.I. Varley Trans. 2s.—Gaunt, Caledonian Rd., W. Hartlepool. ALL-WAVE BATTERY 3v, 13s. 6d. DC eliminator with trickle, 7s. 6d. Lionel electric train, £2.—2BTF, 110 Foresters Drive, Wallington, Surrey. Phone 5435.

4 Premier SW COILS (13-170 m) 3s.; Telsen RG4 (4-1) I.F. Transformer, 2s. 6d.; Wave-change on-off switch, 1s. 6d. I. Lightbody, 37 Stanmore Road, Mount Florida, Glasgow. Rola MC SPEAKER, tapped input, only used a few times, cost 35s., 10s.; also 21s. pick-up and tone arm 6s.—I,cc, 10 Warwick Road, Wanstead, E.11.

What offers? Cash or TX parts.—BSWL826, 9 Ash Grove, Wembley.

BARGAIN! Ekco AC12 Eliminator, 7s. 6d. Input 200-50, Output SG, 80 and 120-50.—N. V. Davics, 42 Cranbourne Road, Salt-Hill, Slough, Bucks.

COSSOR MELODY MAKER 3, complete, cabinet, speaker, valves. 25s. plus carriage.—2BZQ, 80 Wyberton West Road,

Powerful BINOCULARS (Ross, London 10+), 70s.; Ensign camera (F.4.5), 50s.—G. Gallen, 50 Spencer Street, E.C.I. EXCIFANGE. 2 sercenced AW coils and switches, 2 SM conds., QPP Transf.; 2 AW chokes, DC Elim. (25 mA) for AC gramo. motor.—Hubbard, Dorset Place, Weymouth.

SALE OR EXCHANGE, "Television and SW." H'book 2nd Ed., and 50 "P & A.W.'s". Offers considered.—H. Lister, 19 New Street, Pocklington, York.

AMPI,IFIER-MODUI,ATOR, 28 watts output, steel chassis, five new valves, Partridge, Thordarson Transformers (AC). Bargain, 59s. 6d.—Tec, 104 Rectory Road, Burnley.

New Eddystone £3 3s. BUZZER WAVEMET...R, complete with coils and calibration chart, in box, £2.—32 Married Quarters, R.A.F. Station, Gosport.

8v SS BATTERY SUPER. All metal construction, with valves and coils (7 and 14 Mc), amateur bands one dial tuning. Offers?—Coursey, Malvern Road, Cheltenham.

250-0-250 4v 4a POWER PACK, 20s.; Large Tx PA, almost new, 100s. Wanted "S" meter, 0.1 M-meter, etc., also 1 to 1 Mod. Trans.-GM8JW, 511 Cambuspethan, Wishaw, Lanarks. 10-watt CW TRANSMITTER, built-in power supply; with valves, Xtal and meter, £3 10s.—21 ΜΩ, Clarke, 318 Dickenson Road, Manchester 13.

WANTED—Lissen Bandspread Three or EDDYSTONE ALL, WORLD TWO. Particulars and price to 2FDP, 37 Trumpet Road, Cleator, Cumberland.

COMPONENTS WANTED for Xtal Gate Super. Full partics, to Johnson, "Maiville," Linksfield Road, Rushmere, Ipswich, Cong.ii.

BOOKS. L's worth, 2s.-6d. lols. "T. & R. Bulletins," 6d. Wanted, 7 Mc crystal.—N. V. Davies, 42 Cranbourne Road, Salt-Hill, Slough, Bucks.

Varley BP80, 3s. 6d.; Eddystone dial (1070), unused, 4s. 6d.; 36 "P. and A. W.", Jan.-Sept., 1938, 3s.—II. McKinnon, Drumchastle, By Pitlochry, Perthshire.

.0005 Clydon Cond., 2-gang screened, dial and SM, cost 25s. for 5s.; Clydon .0003 "Bebe" 1s. 6d.; Pifco Volt-Ammeter 6s. —Gaunt, Caledonian Road, West Hartlepool.

Wanted-600-0-600, 120 or 250 mA Transf, with heaters, 7 Me crystals, "Varimatch" Mod Transf, -G8TI, 10 Chepstow Crescent, Ilford.

Owing to space considerations we regret that a few advertisements are being held over until next month,

SHORT-WAVE BROAD CASTING STATIONS

Abbreviations: S-Sunday; M-Monday; T-Tuesday; W-Wednesday; Th-Thursday; F-Friday; Sa-Saturday, All times GMT, twenty-four hour system.

	All times Only the			20077747777777
7.7	KC. CALL-SIGN, LOCATION, SCHEDULE.	M.	KC.	CALL-SIGN, LOCATION, SCHEDULE.
M.	9,565WIXK, Millis, 1000-0400.	48.47	6,190	TG2, Guatemala, generally as TGWA, also
31,36 31,37	9 zga - OANTT Lima, 1630-1830.			S 0500-0600.
31,38	9 560 D1A. Zeescii. 2300-0350, 0505-1000.	48.58	6,176	ZHO, Singapore, 1040-1540, also Sa 0625-0740,
31,41	9 550 W2XAD. Schenectady, 2310-4600.	40.50	0.174	S 0440-0740. XEXA, Mexico, 1430-1650, 2030-2230, 0500-0600.
31,41	9 550 VIIR2 Rombay, 0220-0320, 0000-0830.	48,59	6,173	YV5RD, Caracas, 1500-1700, 2000-0300.
31.41	9 550 HVI Vatican City, not used at present.	18.72	6,158	
31.41	9 550 OT RRA Prague, temporarily discontinued.	18.78	0.150	CJRO, Winnipeg, S 2000-0300 (M); weekdays
31.41	9,550	48.78	0,130	2300-0500.
31.45	9.546 DIN Zeesen, 2150-0350;	10 04	@ 150	CR7AA Lourence Marques, 1710-2100, S 1500-1900.
31,46	9,535Schwarzenburg, Berne, 1800-1900.	48,80 48,80	6.147	ZRD, Durban, 0145-0550, 0830-1230, 1400-1700 (see
31,47	9.534 VPD2, Suva, 1030-1200.	30,00	0,134	August issue).
31.48	0 595 WOVAE Schenectady, 2100-0500.	48,82	6.145	H14ABE, Medellin, 1430-1900, 2100-0400.
31.48	9,535. LKC, Jeloy, 1000-1300, 1630-2200.	48.86	6.140	SP?, Torun, Poland, 2000-2300, testing.
31,48	9 530 VIC2 Calcutta, 0700-0200.	48.86	6.140	W8XK, Pittsburgh, 0300-0500.
31.49	9,530ZBW3, Hong-Kong, 0430-0615, 0800-1130.	48,94	6 130	VE9HN Halifax, 1100-0315,
31,50	9,523ZRH, Roberts Heights, 0445-1230.	18,91	6,130	VP3BG, Georgetown, 1515-1615, 2000-0045 (or
31.51	9,520OZF, Skamlcback, 0100-0400,			later),
31,51	9,520	48,94	6,130.	I,KJ, Oslo, temporarily discontinued.
31.55	9,510	48,94	6.130	COCD, Havana, 1400-0600, S 1500-2300.
31.55	9,510GSB, Daventry, 1830-2100, 2115-2300, 2320-0200,	18.98	6,125	CXA4, Montevideo, 1500-1700, 1500-0100.
01.00	(0220-0420, 0.200	49.01	6,122	HP5H, Panama, 0000-0300.
31,58	9,500 OFD, Lahti, 1705-2200.	49,02	6,120	O??, Helsinki, evenings,
31.58	9,500VK3ME, Melbourne, M-Sa 0900-1200. 9,500XEWW, Mexico City, 2300-0600.	49,02	6,120	W2XE, Wayne, 0430-0530.
31,58	9,300 XEVW, MCXICO CITY, =000-0000.	-49.02	6,120	XEUZ, Mexico City, 1400-1800, 2300-0630.
31,63	9,484EAR, Madrid, 2100-2100. 9,465TAP, Ankara, Turkey, evenings until 2100.	49,10	6,110	GSL, Daventry, 2320-0130, 0220-0125.
31.69	9,437COCH, Havana, 1300-0500.	49,10	6,110	
31.79	9,369XOY, Chengtu, 1445-1530.	49,18	6,100	W3XAI., Boundbrook, 0200-0600.
$\frac{32.02}{32.15}$	0.990 OANII Lima 1700-0500	49,18	6,100	YUA, Belgrade, between 0545-2230.
	9,300HIG, Trujillo City, 1200-1400, 1700-1930, 2100-	49,20	6,097	ZRK, Kilpheuvel, 1700-2100, S 1700-2020.
32.26	0200,	49.20	6,097	ZRJ, Maraisburg, 0445-0550, 0805-1230, 1400-1630.
99 61	9,200COBX, Havana, 1300-0430.		0.002	(see August issue).
32,61 32,88	9,125	49,30	6,085	HJ5ABD, Cali, 1500-1800, 2200-0400,
32,97	9,100COCA, Havana, 1300-0500.	49,31	6,083	VOLO, Nairobi, evenings until 1915.
33,00	9,001 PJC2, Curacao, S 1536-1736, weekdays 1136-0136.	49.32	6,082	OAX4Z, I,ima, 2330-0530.
33.32	9,030COBZ, Hayana, S 1242-0500 (M), other days	49,42	6,070	CFRX, Toronto, 0100-0500, YV1RD, Maracaibo, 0000-0400.
(317.174)	1242-0600.	49,42	0,046	SBO, Motala, 1830-2300.
33,50	8,955COKG, Santiago de Cuba, 2200-2300, 0230-0330.	49,46	0,000	W3XAU, Philadelphia, 0100-0100.
33,53	8,950	49,50	6.060	W8XAL, Cincinnati, 1045-0100, 0400-0700,
34.62	8,665COJK, Camagney, 0100-0200,	49,50		\$ 1300-0100
34.68	8.650HJ4ABU, Medellin,	49,51	6.057	ZHJ, Singapore, 1040-1340; S 1540-1710.
34,97	8,580YNPR, Managua, 1800-1930, 0030-0245.	49.59	6.050	GSA, Daventry, 1720-2100, 2115-2300.
38,00	7,854HC2JSB, Guayaquil, 2245-0145.	49,65	6.042	HILABG. Barranquilla, 1600-0400,
39,40	7,614CR6AA, Lobito, M, W and Sa 1945-0145.	49,67	6.040	WIXAL, Boston, 0000-0200.
40,49	7,410YDA, Bandoeng, 0130-0700.	49.67	6.040	W4XB, Miami, 1700-2000, 0200-0500, S 2100-2300,
40.65	7,380XECR, Mexico City, M 0000-0100.	40.04		0200-0500.
44,31	6,780HIH, San Pedro de Macoris, 1740-1840, 2340-0140.	49.75	6.030	HP5B, Panama City, 1700-1800, 0000-0300,
41.61	6,720PMH, Bandoeng, 0930-1600, S 0230-0630, 0930-	49.75	6,030	HVJ, Vatican City, 1900-1915.
	1600, or 1630.	49,83	6,020	XEUW, Veracruz, 2300-0600.
44,81	6,690THEP, San Jose, 2100-0500.	49.83	6.020	DJC, Zeesen, 1630-2125.
44,94	6,675	49,88	6,015	HJ3ABX, Bogota, 1600-1900, 2300-0400.
45.00	6,666. HC2RL, Guayaquil, S 2345-0045; W 0215-0415.	49,92	6,010	CJCX, Sydney, 1200-1830, 2100-0130.
45.25 45.31	6,630	49,92	6,010	PRA8, Pernambuco, 2100-0200.
45.39	6,610. YNLG, Managua, 1830-1930, 2300-0300.	49,92	6,010	COCO, Havana, 1255-0430.
45,70	6,565	49,94	6,007	NYZ, Rangoou, 0200-0345, S 0230-0430. ZRJ, Maraisburg, 2030-2100.
45.80		49.94	6,007	ZELT Maraisburg, 2000-2100.
14130	1600; M 0100-0200.	49,94	0,007	ZRII, Roberts Heights, 0445-0550, 1500-2030; S 1030-1200, 1400-1700, 1615-2015.
45,81	6,555	49.96	6.005	HP5K, Colon, 1200-1400, 1630-1800, 2300-0400.
45.83	6,645	49,96	6.005	CFCX, Montreal, 1400-0415,
46.01	6,520YV4RB, Valencia, 1530-1830, 2230-0230.	50,00	6.000	ZTC, Cape Town, evenings.
46.39	6,480	50,00	6,000	ZTC, Cape Town, evenings. CXA2, Montevideo, 1530-0330.
46.30	6,479	50.00	6,000	XEBT, Mexico City, 1500-0500.
46.40	6,465YV3RB, Barquisimeto, 1200-1300, 2200-0230,	50.17	5,980	CS2WD, Lisbon, from 2100.
46,51		50.26	5,970,.	HJ4ABD, Medellin, 0100-0430. YV5RC, Caracas, 1600-1830, 2200-0330.
40.50	2240-0140.	50,27 50,51	5 940	TG2X. Guatemala City. 0200-0300; S 0400-0600.
46.73		50,51	5.940.	TG2X, Guatemala City, 0200-0300; S 0400-0600. PJC1, Curacao, 2330-0130.
46.73	6,420H11S, Santiago de los Caballeros, 1640-1840, 2240-0040.	50,59	5,930	YVIRI., Maracaibo, 1600-1830, 2200-0330. HH2S, Port-au-Prince, 0000-0300. TH.S, San Jose, 1700-1900, 2300-0400.
46.80		50.72	5,915	HH2S, Port-au-Prince, 0000-0300.
46.88	6 400 TGOA Ouezaltenanco 0200-0400 S until 0600	50.80	5,905	THIS, San Jose, 1700-1900, 2300-0100,
46.88	6,400YV5RH, Caracas, 1330-1830, 2230-0330,	51.05	9,880	THE Townsize Inc. 1880.1015 0030-0300.
47.06	6,375	51.06) a,ara : = = ee:	HIII San Pedro de Macoris, 1740-1900, 2240-0300.
47.17	6,400. YV5RH, Caracas, 1330-1830, 2230-0330. 6,375. YV5RF, Caracas, 1700-1900, 2200-0300. 6,360. XV1RH, Marcaibo, S 1330-1930, weekdays 1600- 1830, 21,00-0400.	51.13 51,28	5 850	YVIRB, Maracaibo, 1345-1445, 1615-1800, 2145-0300.
47.00	1830, 21.00-0400,	51.46	5.830	TIGPH, San Jose, 1700-1900, 0000-0400.
47,28 47,39	6 320 COCW Hayana 1200 0500	52.4	5 5,720.	YV2RA, San Cristobal, 1630-1730, 2300-0200.
47.50	6.316 HTZ Trivitto 1630,2000 2230,0200	60.0	4,995.	VUD2, Delhi, 1230-1730.
47.62	6,300	60.6	4,950.	TH.S, San Jose, 1700-1990, 2390-900, VV3RA, Barquisimeto, 1800-1900, 2300-0300. HRN, Tegucigalpa, 1830-1915, 0030-0300, HHJ, San Pedro de Macoris, 1740-1900, 2240-0300, VVIRB, Maracaibo, 1345-1445, 1615-1800, 2245-0300, TIGPH, San Jose, 1700-1900, 0000-0400, VV2RA, San Cristobal, 1630-1730, 2300-0200, VVD2, Delhi, 1230-1730, 1630-1730, 2300-0200, VUM2, Madras, 1200-1700, VUM2, Bombay, 1200-1730, H33,BH, Bogota, 1630-1900, 2300-0400.
47.62 47.77 47.83	6,280HIG, Trujillo, 1200-1400, 2040-0140.	61.10	4,905.	1112 A R11 Royota 1620-1000 2200-0400
47.83	6,270YV5RP, Caracas, 0100-0400.	61.48 61.48	4 220	VUC2 Calcutta, 1136-1736.
48.00	6,250	61.4	8 4.880	HJ4ABP, Mcdellin, 2300-0400.
48.03				7770 1777 77 1 100 1000 9900 0700
40 11	6,243HIN, Trujillo, 1630-1940, 0010-0210,	61 9	8 4.841	HJ3ABD, Bogota, 1400-1900, 2500-0500.
48.1	6,233HIN, Trujillo, 1630-1940, 0010-0210, 6,235HRD, La Cciba, S 2100-2300, weekdays 0100-0400, 6,230OAY4G, Lima 2200.0400		4,841 4,800.	HJIABE, Cartagena, 1330-0400; S 1400-0200.
48.1 48.1 48.3	6,235HRD, La Cciba, S 2100-2300, weekdays 0100-0400, 6,230OAX4G, Lima, 2200-0400.	61 9	8 4,841 0 4,800. (13.9	VUI2, Bollindy, 1200-1730, 2300-0400. HJ3ABH, Bogota, 1630-1900, 2300-0400. VUC2, Calcutta, 1136-1736. HJ4ABP, Mcdellin, 2300-0400. HJ3ABP, Bogota, 1400-1900, 2300-0500. HJ1ABP, Cartagena, 1330-0400; S 1400-0200. 12-31,35 m Stations were given last month).

WEBB'S NEW STOCKS

include a magnificent range of

COMPLETE TRANSMITTERS

ALL IN STOCK

COLLINS 30.J

Full 250-watts RF output, phone and CW. Smooth operation come 60 Mc to 1.7 Mc.

Every refinement and designate feature which long experience has suggested have been incorporated in the 30J. Pre-tuned, excitation circuits, plugged in through from panel and many other features of typical Collins production.

HARVEY 200R

combines in one unit the modern operating adjustings of BAND SWITCHING CAYSTAD ELECTION and CARRIER CONTROL. 30 to 1.7 megacycle coperage. RK38 final amplaint High impedance speech thout for mystal microphone.

Switched autema hap on plate coll for single or double wire hap

impedance line.
The 2001 is curefully constructed of highest grade material. By and AF chassis of heavy aluminians, power supply chassis 1-gauge cadmium plated steel.

NATIONAL NALE.

This new National Combination Exerter and Speech Amplifier is the ideal transmitter control. Includes multi-band exciter unit, operating on 5, 10, 20, and 75 matrix, or 10, 20, 40 and 75 metres, with a high gain built-in tracely amplifier.

procedurable in the conventional single-cystomer conventional single-cystomer conventional single-cystomer conventional variety Dodger may be used. Crestal Oscillator followed by three doubler stages and using 6L6 Tubes. All switching controlled from front panel. The four-stage speech amplifier delivers 15 watth audio from PP 2A3*

HARVEY UHX10

The ideal standby or 10 to 20-wat transmitter. An extremely neat and efficient two-stage unit, with rull modulation. Covers every amateur band, including 7 to 160 neetes.

Rhome CW or modulated eW. A separate power pack is available for operation direct from 230 voltage of the separate power pack is available for operation direct from 230 voltage of the separate of the separate pack is a separate on 12 just as \$6\frac{1}{2}\$ ins.

Power pack 12 ins. x 6 ins.

RCA, ACR 150

Conservative 150-watts CW and 'phone output. Tabe Line up RF 807, 802, two 807's, two 808's Audio 6J7, two 808's two 808's. Isolated speech amplifier of special design, 10 to 160-metre operation. All croms fully petered, including modulation in dicator. Regulock safety switch, stable neutral strong High- and low-power output staboos.

HARVEY UHX35

The enly transmitter on the market adequately covering ultrahigh frequencies. Can be supplied for aperation on any frequency below 120 megacycles up to 14 megacycles. All controls and coils easily accessible for quick wavedonge. KK-25 mal amplifier drivers from two RK-25's in parallel.

Every circuit fully metered. High-fidelity speeds amplifier and modulator with high impedance input. Flat response from 50 to 15,000 cycles to within 2.5 DB. All units are mounted in a heavy black crackle cubinet.

NEW HALLICRAFTER 50-WATT PHONE & CW TRANSMITTER

MORSE RECORDERS = TARE TRANSMITTERS

NEW RANGE MEELROY KEYS

9 Models, Prices from 6/6 to 37/6

A SUPPLEMENT TO OUR CATALOGUE DESCRIBES ALL THE ABOVE AND MANY OTHER NEW LINES. ARE YOU ON OUR MAILING LIST?

WEBB'S RADIO

BIRMINGHAM DEPOT 41 CARRS LANE

14 SOHO ST., OXFORD ST., LONDON, W.1

PHONE: GERRARD 2089