

The new ALINCO DJ-X2

micro-sized go anywhere scanner is small enough to fit comfortably into a shirt pocket and yet its in-built speaker gives amazing clarity of audio from the sensitive receiver. Take it with you to airshows, boat shows, on holiday - its discrete size enabling reception just about anywhere, without attracting unwanted attention.

Its easy to use, with a host of optional accessories and enough power for the most demanding user.

For airband enthusiasts the Alinco DJ-X2 has the new 8.33kHz Civil Airband Channels.

> This has to be 'THE SCANNER' of year 2000!

FEATURES

- Receives: 522kHz - 999.995MHz AM WFM NFM
- Selectable scan modes
- Audio descrambler
- Bug detector detects presence and frequency of bug giving audible warning
 • Selectable internal / external
- antenna
- · Internal or external supply
- Program Search banks
- · Illuminated backlight display
- 2 performance modes easy and expert
- RX attenuator
- Auto power off mode
- · Priority channel monitoring
- · Squelch control
- Volume control

SPECIFICATIONS:

- IF: 1st 248.45MHz 2nd 38.85MHz, 3rd 450KHz
- Frequency range: 522kHz 999.995MHz Sensitivity FM 30-770MHz: -6dB u
- FM 770MHz: -2.5dB u WFM 11dB u AM 0.5-1.62MHz: 15dB u
- AM 1.62MHz: 3dB u Steps
- 5, 6.26, 8.33, 10, 12.5, 15, 20, 25, 30, 50, 100, Auto
- Modes: AM WFM NFM
- Memories: 700
- · Antenna Connector: 5MA
- Power output audio: max 30mW (32 ohms)
- Power supply: 4.5V DC
- Weight: 85g Size: 58W x 90H x I5Dmm

Optional Accessories

£239.95

YUPITERU

MVT 7100EU

popular high end Scanner. It's easy to use and can receive just about anything going!

• 530kHz-1650MHz

OP51 Soft Case£17.95 + £2 p&p

We are proud to be authorised by

Probably the most





ACTUAL SIZE

SCAN VOL/SQL

SET

FUNC

 \circ

ALINCO

WIDE BAND COMMUNICATION RECEIVER DJ-X2

MODE

BANK STEP/SKIP ENTER

1MHz

ANT

10MHz

MONI

(3))

SCRT

Palm sized Airband & VHF Scanner

A new dedicated handheld scanning receiver that has been optimised to give powerful long distance reception of Civil Airband and VHF. It is compact and small enough to fit comfortably in a top pocket.

Features include:

- Frequency:
 Airband 108 136.975MHz
 VHF Band 136 180MHz

 Modes: AM or FM

 Memories: 99

 Selective Channel Steps.
 5, 10, 12.5, 15, 25, 1MHz

 Dual Watch Function

 Key Lock

- Dual Watch Foliation
 Key Lock
 Battery Save Function
 Battery Voltage Indicator
 Supplied C/W Earphone, Belt Clip, Carrying Strap

Mains Chargers£8.95

JAPAN distribute their SCANNERS in the United Kingdom



- FAX: 023 9231 3091
- E-MAIL: info@nevada.co.uk
- WEBSITE: http://www.nevada.co.uk



We are one of Europe's largest Scanner Specialists

UK Distributors for Alinco & Yupiteru products

• Unit I • Fitzherbert Spur • Farlington • Portsmouth • Hants • PO6 ITT



BEALFRE

for further details contact our TRADE DEPARTMENT

Intl: +44 (0)23 9231 3095

Intl: +44 (0)23 9231 3091

August 2000 Issue

contents

Vol. 58 Issue 08 August 2000 ISSN 0037-4261 ON SALE JULY 27 Next issue on sale August 24

features

BROADCAST

8 Bandscan America

LM&S



Faris Raouf finally gets his mits on the DJ-X2 - question is - was it worth the wait? Turn to page 14 and find out!

17 LOWE EUROPE HF-350

John Wilson G3PCY reviews the newcomer HF-350 after a seemingly long absence of new h.f. receivers to the market.

28 RIAT 2000

Ian Doyle examines probable activity at, and in the skies around, this year's event at RAF Cottesmore.

Join the SWM Readers E-mail forum, send an E-mail to: SWM_readers-subscribe@egroups.com



SWM Author Info To provide you with a ready reference here are the contact details of all our regular authors.

Airband

Godfrey Manning G4GLM, c/o The Godfrey Manning Aircraft Museum, 63 The Drive, Edgware, Middlesex HA8 8PS

R CHEST

Amateur Bands Paul Essery GW3KFE, PO Box 4, Newtown, Powys SY16 1ZZ.

Attention 123! Enigma, 17-21 Chapel Street, Bradford, West Yorkshire BD1 5DT. E-mail: enigma@pwpublishing.ltd.uk

Bandscan

Bandscan America

Gerry Dexter, c/o SWM Editorial Offices. E-mail: gdexter@pwpublishing.ltd.uk

Bandscan Australia Greg Baker, PO Box 3307, Manuka,

ACT2603, Australia. E-mail: greg.baker@pwpublishing.ltd.uk

Bandscan Europe Peter Shore, c/o SWM Editorial Offices. E-mail:

peter.shore@pwpublishing.ltd.uk Decode

Mike Richards G4WNC, PO Box 1863, Ringwood, Hamp-shire BH24 3XD. E-mail: decode@pwpublishing.ltd.uk

Keith Hamer and Garry Smith, 17 Collingham Gardens. Derby DE2 4FS

Info In Orbit

Lawrence Harris, 5 Burnham Park Road, Peverell, Plymouth, Devon PL3 5QB. E-mail: info.orbit@pwpublishing.ltd.uk

LM&S and Maritime Beacons Brian Oddy G3FEX, Three Corners, Merryfield Way,

Storrington. West Sussex RH20 4NS.

MilAir Peter Bond. c/o SVVIVI Editorial Offices F-mail: milan@pwpublishing.ltd.uk

Off The Record

Andy Cadier, 28 Romney Avenue, Folkstone, Kent CT20 3QJ E-mail:

off.the.record@pwpublishing.ltd.uk

Propagation Jacques d'Avignon VE3VIA F-mail: jacques@pwpublishing.ltd.uk

Satellite TV News Roger Bunney, 35 Grayling Mead, Fishlake, Romsey, Hampshire SO51 7RU

Scanning Dave Roberts. c/o SWM Editorial Offices.

ShackWare Jerry Glenwright.

scanning@pwpublishing.ltd.uk

23 Downland Avenue, Southwick, West Sussex BN42 4RF. E-mail. shackware@pwpublishing.ltd.uk

SSB Utilities

Graham Tanner, 64 Attlee Road, Hayes, Middlesex UB4 9JE E-mail: ssb.utils@pwpublishing.ltd.uk

World Wide Radio Guide Paul Beam, c/o SWM Editorial

Offices. E-mail: wwrg@pwpublishing.ltd.uk

NEXT MONTH IN SEPTEMBER SWM

- World Space Radio
- Part 2 of Low Noise Medium Wave & Tropical Band Antennas
- Receiving Inmarsat
- JW on the Hallicrafters Classic SX117
- And all your regular favourites Contents may be subject to change

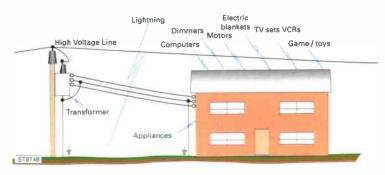
40 THE QSL BUSINESS

Paul Essery GW3KFE tells us how to get the best QSL returns from amateur stations. Read his rough and ready guide and you too can experience QSL success.



43 LOW NOISE MEDIUM WAVE & TROPICAL BAND ANTENNAS

In part one of this two part series, Joe Carr K4IPV suggests some very useful antennas for frequencies up to 7.5MHz, just the job if you are a low-band DXer.



EDITOR: Kevin Nice, G7TZC, 8RS95787

NEWS AND PRODUCTION EDITOR:

ART DIRECTOR:

Steve Hunt

ART EDITOR: John Kitching

EDITORIAL ADDRESS:

Arrowsmith Court, Station Approach, Broadstone, Oorset 8H18 BPW Telephone: (01202) 659910 Facsimile: (01202) 659950

If you wish to send E-mail to anyone at SWM then our Internet domain name is: pwpublishing.ttd.uk
Simply add the name of the person you wish to contact.
For example:
kevin.nice@pwpublishing.ltd.uk

BOOKS, BACK ISSUES & SUBSCRIPTIONS (ALL ORDERS) (01202) 659930 (Out-of-hours service

(Out-of-hours service by answering machine)

ADVERTISEMENT DEPARTMENT

(Broadstone)
ADVERTISING SALES:
Chris Steadman M8IM

ADVERTISEMENT TYPESETTING & PRODUCTION: Peter Eldrett

Peter Eldrett Telephone: (01202) 659920 Facsimile: (01202) 659950

ADVERTISEMENT MANAGER

Roger Hall G4TNT PD 8ox 948, London SW6 2DS Totophone: 629-7731 6222 Facalmille: 629-7304 1631 Mobile: (67865) 651305

regular columns



57

Airband	61
Amateur Bands	53
Attention 123!	66
Bandscan America	8
Book Store	36
Communiqué	6
Decode	50
DXTV	60
Editorial	4
Info In Orbit	68
LM&S	9
MilAir	57
Order Form	76



56

Propagation Extra	73
Propagation Forecast	72
QSL	5
Rallies	7
Satellite TV News	55
Scanning	49
SSB Utilities	65
Subscription Offer	59
Trading Post	75
What's In PW	59

The quickest & most comprehensive radio-related book service in the UK!

© PW PUBLISHING LTD. 2000.

Copyright in all drawings, photographs and articles published in Short Wave Magazine is fully protected and reproduction or imitation in whole or in part is expressly forbidden. All reasonable precautions are taken by Short Wave Magazine to ensure that the advice and data given to our readers is reliable. We cannot, however, guarantee it and we cannot a cospt legal responsibility for it. Prices are those current as we go to press. Short Wave Magazine, USPS No. 006996, is published mortifyl for ESS (UK) per year by PW Publishing Ltd., Arrowsmith Court, Station Approach, Broadstone, Dorset BH18 BPW. Second Class Postage paid at South Hackenscat Postmaster. Send USA address changes to Royal Mail International, c/o Yellowstone International, 2/375 Pratt Boulevard, Elk. Grove Village, IL 60007-3537.

VIGHT HOSSINGS

DISCLAIMER. Short Wave Magazine wishes in no way to either condone, or encourage, listeners to monitor frequencies and services which are prohibited by law. We respectfully refer you all to both the Wireless Telegraphy Act 1949, and the Interception of ications Act 1985. Some of the products offered for sale in advertisements in this magazine may have been obtained from abroad or from unauthorised sources. Short Wave Magazine advises readers contemplating mail order to enquire whether the products are suitable for use in the UK and have full after-sales back-up available. The Publishers of Short Wave Magazine wish to point out that it is the responsibility of readers to ascertain the legality or otherwise of items offered for sale by advertisers in this magazine.



SWM Services

Subscriptions are available at £33 per annum to UK addresses, £40 in Europe and £44 (Airsaver), £50 (Airmail) overseas. Subscription copies are despatched by accelerated Surface Post outside Europe, Airmail rates for overseas subscriptions can be quoted on request. Joint subscriptions to both Short Wave Magazine and Practical Wireless are available at £55 (UK) £68 (Europe) and £74 (rest of world), £85 (airmail).

Components For SWM Projects

In general all components used in constructing SWM projects are available from a variety of component suppliers. Where special, or difficult to obtain components are specified, a supplier will be quoted in the article. The printed circuit boards for SWM projects are available from the SWM PCB Service.

KANGA PRODUCTS, Sandford Works, Cobden Street, Long Eaton, Nottingham NG10 1BL Tel: 0115 - 967 0918, Fax: 0870 -

Photocopies & Back Issues

We have a selection of back issues, covering the past three years of SWM. If you are looking for an article or review that you missed first time around, we can help. If we don't have the whole issue we can always supply a photocopy of the article. Back issues for SWM are £2.99 each and photocopies are £2 per article.

Binders are also available (each binder takes one volume) for £6.50 plus £1 P&P for one binder, £2 P&P for two or more, UK or overseas. Prices include VAT where appropriate.

A complete review listing for SWM/PW is also available from the Editorial Offices for £1 inc P&P.

Placing An Order

Orders for back numbers, binders and items from our Book Store should be sent to: PW Publishing Ltd., FREEPOST, Post Sales Department, Arrowsmith Court, Station Approach, Broadstone Dorset BH18 8PW, with details of your credit card or a cheque or postal order payable to PW Publishing Ltd. Cheques with overseas orders must be drawn on a London Clearing Bank and in Sterling, Credit card orders (Access, Mastercard, Eurocard, AMEX or Visa) are also welcome by telephone to Broadstone (01202) 659930. An answering machine will accept your order out of office hours and during busy periods in the office. You can also FAX an order, giving full details to Broadstone (01202) 659950 The E-mail address is bookstore@pwpublishing.ltd.uk

Technical Help

We regret that due to Editorial time scales, replies to technical queries cannot be given over the telephone. Any technical queries by E-mail are very unlikely to receive immediate attention either. So, if you require help with problems relating to topics covered by SWM, then please write to the Editorial Offices, we will do our best to help and reply by mail.

ed's comments

Space & Disappointment

A concerned reader has E-mailed me to enquire as to the whereabouts of the reader equipment survey that I suggested in the May issue of SWM. Unfortunately, so far, I've only had 13 responses so I guess that you all consider the equipment that you use to be a secret. What's the chance of proving me wrong? The

enquirer, like me, would really like to see what the most popular SWM reader receiver and antenna combination is. As I said back in May, details via Email or letter, please use the subject 'Top 10 Receivers' and let me know what gear you use.

On a similar note, next month we will feature the first of our resurrected 'Other Man's Shack' features so keep your eyes peeled for that. Unfortunately, we are always pushed for space in each magazine we produce. This results in an increasing backlog of articles that we intend to bring you. A casualty of this situation is this month's RIAT 2000 feature from Ian Dovle. We had intended to publish lan's article last month so it would be a reference for tattoo attendees, however I'm sure you'll all enjoy reading it just as much after the event.

Book Store Web Page

Here at the Editorial Offices we get a regular stream of enquiries about the contents of books on offer from the SWM Book Store. To help those of you

3222332

with access to our web we are developing an on-line directory of descriptions and cover pictures of each book available as you can see in the example here. The URL to browse these pages is:

www.pwpublishing. Itd.uk/bookstore please note that the Book Store pages are currently under


development, any comments would be welcomed by our webmaster so feel free to mail him at

webmaster@pwpublishing.ltd.uk

MSF

Within previous issues of SWM there has been some unfortunate confusion regarding MSF. To put things straight, following are some facts regarding the UK's time standard service:

MSF is the radio signal which broadcasts the national time standard for the UK. The MSF service broadcast from Rugby is the principal means of disseminating the UK national standards of time and frequency which are maintained by the National Physical Laboratory. Transmission is 24



hours a day, and the carrier frequency is maintained at 60kHz to within 2 parts in

What do the letters MSF stand for? Well, they do not stand for anything. MSF is simply a callsign which uniquely identifies the broadcast. M is one of three prefixes (2, G or M) allocated to the UK by international agreement for station identification. There is speculation that SF was intended to represent the words 'standard frequency', but

NPL has no evidence for this.

The MSF 60kHz standard time and frequency service is funded by the Department of Trade and Industry (DTI) as part of its provision of time and frequency measurement standards in the UK. The maintenance and development of those standards is carried out by the National Physical Laboratory (NPL), with the MSF 60kHz signal being transmitted from the Rugby Radio Station by BT Radio Engineering Services under contract from NPL. The signal is generated at Rugby using the atomic clocks and time code equipment provided by NPL. The broadcast signal is monitored and controlled relative to the national time standard at the NPL site in Teddington.

The MSF transmitter at Rugby is at latitude 52° 22'N, and longitude 1° 11'W. The estimated equivalent monopole radiated power (e.m.r.p.) is 15kW and the horizontal radiation pattern is substantially omnidirectional. The signal provides a field strength exceeding 100µV/m throughout the UK, and it can be satisfactorily received throughout much of north and west Europe. The

> main cause of reception difficulties are local interference and screening due to nearby metalwork, for example in a steelframed building.

For more information regarding MSF you can visit there website at:

http://www.npl.co.uk/npl/ctm/msf.html

On reflection though, it seems to me that the subject deserves a feature in SWM later in the year.

And Lastly

Friday June 30 saw the closure of the remaining UK coast radio stations at 1200UTC. The stations that shut down at this time were all remotely controlled by Radio Officers at Stonehaven. Those stations that ceased operation were Land's End (GLD), Humber (GKZ), Portpatrick (GPK), Stonehaven (GND) and Wick (GKR), all were operational on 2MHz radiotelephony only.

Stonehaven made a farewell broadcast through all stations at 1200 on Friday on 2.182MHz. I'm sure many a tear was shed throughout the radio and maritime world. Kevin

Dear Sir

I cannot understand the negativity in the letter written by G.E.R. Denman (May 2000 SWM) concerning John Wilson's reviews of professional type radio receivers. I myself just love John's reviews and eagerly look forward to them. When I receive SWM without one I feel something is missing.

Sure most of us will never be able to afford one, but what the heck, I sure would like to know how much better than my receivers they really are. And if the truth be known, they're not that much better.

As to his statement that it would be very difficult to get spares, if a radio is really good, it will have a dedicated band of owners, some of which are very knowledgeable when it comes to repairs. I speak from experience here, one of my receivers, a Collins R-390A, which has been around for almost half a century now and I can still get pretty well any part from a simple capacitor or resistor to a complete overhaul if I so desired.

Yes they're expensive, both to purchase and to repair, but then so too are a Rolls Royce or an Aston Martin. Sure a Skoda or a Panda gets one from A to B, but it's not quite the same. (My apologies to all Skoda and Panda owners).

Also Mr. Denman says that John never says very much as to how a particular receiver receives real radio signals. I disagree. John always does an on air test with three very particular signals, namely Radio Milan on 900kHz, the BBC Radio 5 on 909 and another station on 918kHz.

I know how important it is to be able to separate out weak signals from either side a strong local station. As a m.w. DXer myself, living within two miles of a 10kW m.w. station, I too relish this ability. If a receiver can pass this test at m.w. frequencies where signal strengths can be super high, then surely it will be able to do the same at s.w. frequencies. It's an excellent test of any receivers ability.

Tell John Wilson to continue with his excellent reviews. The more exotic the receiver the better I like it. Though some day I would very much like him to do a review on a tubed receiver, like his Collins 51S-1 or my R-390A, as a comparison to today's solid state receivers.

Michael J. Stonebridge Canada

Last month JW looked at the AR88, keep reading for more relevant valved receiver reviews. - Ed.

Dear Sir

Being fairly new to listening on short wave, etc., I have the following problem. I am able to pick up Morse signals on various frequencies between 290 and 420kHz - these sound to me like identification codes of radio beacons. Perhaps you would be kind enough to tell me what they are and where they are located. A two or three letter code is transmitted.

- P. Roadhouse
- S. Yorkshire

The Morse transmissions to which you refer are omni-directional beacons. In SWM, on a quarterly basis, we run a column dedicated to the reporting of such maritime beacons. The most recent was page 73 of the June SWM. - **Ed.**

Dear Sir

I have been following with interest the series by John Wilson on receiver design and performance and must say that it is one of the best series I have read on that subject. Arising from the reviews and comments, however, I would like to ask if a few points of technical detail could be answered either in the magazine or by direct correspondence.

- Mention is often made of oscillator noise. How is this measured and can it be done using the type of equipment found in the experimenter's workshop?
- 2) For third order effect measurements, John says he uses two very clean crystal oscillators. What are the design features which give the desired clean signal and what are the output levels?
- 3) How are the output levels measured?
- 4) Are there any available references which cover the whole subject of receiver performance measurements in good practical detail without going into deep mathematical analysis?
- 5) If not, how about *SWM* doing one?

May I wish you all success with the magazine and I look forward to reading many more of John's words of wisdom on the designs and details of the very best of receivers.

D.J. Goecher G3LLZ Wiltshire

I have forwarded your letter to John, it is very likely that he will answer your queries in a future 'In My Experience'. - Ed.

Dear Sir

I would like to draw the attention of your readers to an article I came across by Richard Q.

Marris in the August 1997 issue of *Practical Wireless*, (pages 28-29). In it he describes the construction of a helically wound antenna ('The Probe') for use in difficult locations.

I live in a block of flats in which it is almost impossible to erect a conventional antenna: 1) because of the difficulties of installation, (my window box is to small to string up an 100m plus long wire and 2) local authority regulations prevent it.

Also, due to the screening effect caused by the buildings construction, an indoor antenna is of limited or no use as I am effectively living inside a Faraday cage. Even getting my local radio stations on f.m. is a challenge.

The above article will be of great interest to anyone with similar problems. Construction is simple and the cost is minimal. I built mine using an old broom handle, the wire from a discarded 'phone cable, plus various bits and bobs that I happened to have lying around.

Used with my DX-394 receiver, I am now able to pull in signals from across most of the h.f. spectrum even though the antenna was designed specifically for use on the 80m amateur band.

P.S. Great magazine!
Peter Czerwinski
Sheffiald

Well done Peter, PW often have useful antenna articles. For your Band II reception, you might try the 'Flat Dweller's Delight' on page 49 of the same PW issue you mention. - Ed.

Dear Sir

I agree with Graham Galbraith (July SWM) that it was a pity that the Nascom was not mentioned in the Old Computers article. A large number of people cut their teeth on that device. I can remember one frustrating day, trying to get one of these beasts to behave, when a member of the assembled company asked what 'Nascom' stood for. In the end it was generally agreed that it was "Not

Any Software Contains One Microprocessor".

Ron Gouldstone G3TAG

Cambridge

Is there something you want to get off your chest? Do you have a problem fellow readers are solve? If so then drop a can solve? If so then drop a line to the Editor at QSL, Short Wave Magazine, Arrowsmith Court, Station Approach, Broadstone, Dorset BH18 BPW.

THE BEST LETTER WILL THE BEST LETTER WILL RECEIVE A £20 VOUCHER TO SPEND ON ANY SWM SERVICE.

Obituary - Louis Varney G5RV

Louis Varney G5RV died peacefully at home on June 28th at the age of 89. He was a member of the RSGB for 74 years and contributed much to amateur radio. Born in June 1911, Louis became BRS 102 about 1926 and in 1927 he obtained the AA callsign 2ARV. Louis and the late Jack Hum 2AJI, later G5JH, collaborated on the research which led in 1928 to Louis Varney dropping the AA call and becoming G5RV with a full radiating permit - (up to 1939 you had to propose a programme of research which required the radiation of a signal before a licence would be granted. AA licences only permitted one to load a transmitter into a dummy load).

While he is probably most famous for the

G5RV antenna - and its half and double size cousins - he contributed much more. In July 1953 for example the article in the RSGB Bulletin on his Elizabethan transmitter showed us how to build a TVI-proof transmitter at a time when TVI kept almost every amateur in the London area off the h.f. bands and commercial equipment was all but unknown.

In 1957 Louis was working for Marconi in Venezuela and managed to obtain a 'vacation' licence as CX5RV. That was the 'first crack in the wall' which led, after long negotiations, to reciprocal licensing between the UK, USA and other administrations in 1964/65. Later, of course, reciprocal licensing

became far more common.

So much for G5RV's influence on amateur radio. What about G5RV the man? He was liked and respected by almost everyone who met him, in person or on the air. His amateur activity was always on c.w. and his skill with a key was legendary - but he did have the occasional 'phone contact with one or two personal friends. I recall a G-QRP Club meeting in Steyning at which Louis was present - modest though he was - G5RV naturally dominated our talk.

It is banal to say G5RV will be missed - he was one of amateur radio's greats. He is survived by his second wife and by a son from his first marriage. We offer our sympathies on behalf of all our readers.

Paul Essery GW3KFE

Compiled by Zoë Shortland - News & Production Editor

Annual Novice Contest

Chris Carrington GOIYZ has informed us that the Nunsfield House Amateur Radio Group, of which he is Publicity Officer, are now organising and running the Annual Novice Contest. Now spread over two days, the contest also has two different entry categories. Contestants may choose the best six consecutive hours to operate from within the 24-hour period. The dates of the contest are the 26/27th of August 2000

The Nunsfield House Amateur Radio Group are pleased to announce that Martin Lynch & Sons, Waters & Stanton and Radioworld have all agreed to sponsor the contest. Consequently, the winner of each category will receive a Standard C108 v.h.f. transceiver and gift vouchers will be awarded to the runner-up in each category.

There will also be a Hora C408 u.h.f. transceiver awarded to the contestant who

ALD

WAS

contacts the greatest number of Novice Licensees during the contest. Certificates, like the one illustrated, will be presented to the top six scores in each category. If you would like a copy of the rules and conditions for this contest, contact Neil

M1AFB, Novice Contest Manager at 1 Retford Close, Breadsall Estate, Derby DE21 4DX. To enter the contest, you need to send a copy of your log, in accordance with the rules and conditions, to the address above.

New Website

An all new website for the Low Power Radio Association (LPRA) has recently been launched. Features of the new site include: A brand new online database with full details of all members companies, a special section devoted to the LPRA's exhibitions and conferences, full details of benefits of membership of the LPRA, along with application details and the option to apply online, and a 'What's New' section with regular updates on what's happening both within the LPRA and the industry as a whole. Visit www.lpra.org for more details.

Two New Supplies

The well known Japanese manufacturer, Diamond Antenna Corporation, have just announced two switch mode and therefore lightweight power supplies which are fully approved for CE and LVD for UK use. Two models are available the GZV-2500 - a 25A unit weighing only 2.5kg, with a retail price of £119.95. Secondly, the **GZV-4000** - a 40A unit weighing 3.5kg, with a retail

These power supplies are an alternative to the existing low cost switch mode power supplies which are basic units, but the Diamond models include output voltage and current metering,

price of £159.95.

House, 22 Main Road, Hockley, FAX: (01702) 205843 or E-mail W&S at info@wsplc.demon.co.uk

Lake Catalogue

The latest illustrated catalogue, July 2000, is now available from **Lake Electronics**. The complete Lake range is fully described, including the new Novice receivers and amplifier, essential for aspiring NRAE students. A summer discount voucher is enclosed in the catalogue, offering a 10% discount on all orders places before the end of August (including payments by credit card). To receive your free copy, send at least an A5 sized stamped, addressed envelope to Lake Electronics at 7 Middleton Close, Nuthall, Nottingham NG16 1BX or

BDXC Manchester Meetings

The first weekend in June saw a hugely successful gettogether in Twickenham for the 25th anniversary of the British DX Club. A large turnout of BDXC members travelled in from all over England to participate in what was a most enjoyable evening.

The next of the popular series of Manchester BDXC meetings will take place on Saturday 29 July from 1600 in the Weatherspoons Pub, in Piccadilly gardens. This is a change

from the usual Wednesday nights in response to local members for whom mid week is inconvenient, and some DXers further afield who have indicated they would like to travel up for a meeting, but realistically would need a weekend to do so. If this is a success, then future Saturday gettogethers will be organised, while keeping Wednesday as the more regular day.

All listeners, DXers and radio hobbyists are welcome and encouraged to attend you do not have to be a BDXC member. Look out for QSL cards and copies of Communication - the BDXC

monthly journal on the tables. After a few drinks and a good chat, everyone will no doubt head on into Manchester's famous Chinatown for a meal.

Further details from Tom Read on (01625) 612916 or E-mail: tommyread@hotmail.com



On The Move

RadioSport, organisers of the London Amateur Radio & Computer Shows, are pleased to announce that their highly successful events will be moving to Alexandra



Palace next year and the first LARCS to take place at this new venue will be on Saturday 21 and Sunday 22 April 2001. The reason for this move is the impending demolition of the Lee Valley Leisure Centre (Picketts Lock), which is making way for a brand new multi-million pound athletics stadium that will host the 2005 World Athletic Championships.

The new venue, which rates as one of the top exhibition centres in London, will greatly enhance the Amateur Radio and Computer Show and will undoubtedly attract more exhibitors and many more visitors. It is therefore encouraging that, as a result, many more people will be attracted to the communication hobbies.

You can contact RadioSport at www.radiosport.co.uk

Morse & RAE

The Stratford upon Avon & District Radio Society are again holding classes for the Radio Amateurs Examination and Morse Classes. For details about the RAE, please contact John Harris G8HJ5 on (01789) 295257. Morse classes are normally held before meetings on the 2nd and 4th Mondays of the month at the Home Guard Club, Tiddington, Near Stratford upon Avon. For further details, visit the Society's web site at www.stratfordradiosociety.freeserve.co.uk or contact David Jones G6FEO, 8 Kenilworth Road, Lighthorne Heath, Learnington Spa, Warwickshire CV33 9TH, Tel: (07970) 148204, FAX: (01926) 642858 or E-mail David at david.g_jones@cwcom.net

The Sandwell Amateur Radio Club will be running courses for both the RAE and Novice RAE in September at their

Competition Winner

Pictured here is the winner of our h.f. station competition with his new JRC NRD-345 receiver which was kindly donated by Lowe Electronics Ltd. of Matlock. Winner Anthony Ireland now looks forward to setting up his new receiver and his Wellbrook ALA1530 active loop antenna



alongside his current collection of radio gear, such as his AOR AR8200 hand-held and Dressler ARA 2000 active antenna. Anthony told SWM Editor, Kevin Nice that, "he'll have a great time getting to grips with his new equipment".

Headquarters in Broadway, Oldbury, West Midlands. The courses will run on Thursday evenings at 1930 and will prepare candidates for the above courses. The courses commence on Thursday September 14th, with enrolment on Thursday September 7th. The club is also a registered examination centre. Further details from Martin G2BXP on 0121-552 4902, Archie G4OJJ on 0121-532 7039 or from Clive G0TVR on 0121-429 6061 - all QTHR.

The Radio Society of Harrow are starting a Novice course for anybody wanting to sit the Radio Amateur Novice Licence on Monday 18 September. More details from **Don Lamb GOACK** on **020-8845 9575**.

Tony Skaife G4XIV has written in to let you all know that he will be teaching a class (RAE and 5w.p.m. Morse) for the A/B licence. The venue is at Huntington School in York, telephone (01904) 752102, E-mail: s.duff@huntington-ed.org.uk

The **Bishop Auckland Radio Amateurs Club** will be running RAE and NRAE courses, starting at the beginning of September. Courses will be held at the club, which meets every Thursday evening at the Stanley Village Hall. Those interested should contact **Tim Bevan** on **(01388) 832948**.

Surge To Safety

Maplin Electronics has increased its range of Surge Protection Extension Leads - now stocking a complete range of 4 and 6-way, surge, spike and r.f.i. protected extension leads, as well as a range offering additional modem protection. The jewel in the crown is a 4-way surge protected extension lead which



comes with a free 3 year £1500 connected equipment warranty, all at a market leading price of just £14.99. This product safeguards sensitive electrical equipment such as PCs, receivers and Hi-Fis from mains-borne surges and spikes that can damage vital components as well as offering protection from radio frequency interference.

More information from Maplin Electronics on (0870) 264 6000 or visit Maplin's web site at http://www.maplin.co.uk

Precision With Maplin

The Precision Tool Kit, £19.99, from Maplin Electronics is sure to meet many needs. This multi-purpose tool kit, which is ideal for students, hobbyists and service engineers, is a welcome addition to any toolbox through its durability and versatility. More information from Maplin Electronics on (0870) 264 6000 or visit Maplin's web site at http://www.maplin.co.uk

Special Event

To mark the 60th Anniversary of Dunkirk, the Scarborough Special Events Group operated a site overlooking Scarborough Harbour where two of the few remaining rescue ships are based. They also set up an amateur radio station GB655/MM, on board Coronia during a commemorative voyage from Scarborough to Whitby. The Coronia, as HMS Watchful saved 900 troops from the beaches at Dunkirk in 1940.

This was a special moment in amateur radio history as never before had the RA given permission for a shore-based Special Event Station to operate maritime mobile. On the day of the voyage, the group was besieged by local press photographers in both ports and were accompanied on the voyage by a BBC television crew and a recording unit from BBC Radio York, giving an insight into the hobby to tens of thousands of viewers and listeners in the North of England. The two QSL cards shown here are to commemorate the anniversary.

Attention Please! Would you like to have your Rally publicised? If so, all you have to do is put together as much information as

rallies

you have to do is put together as much information as possible about the Rally, i.e. date, location, times, who to contact, etc. and send it to the Editorial Offices.

August 11: The Z000 Guckenzie & Port Seton ARC's 6th annual radio junk night takes place from 1830-2130 at the Cockenzie & Port Seton Community Centre, South Seton Park, Port Seton, East Lothian. Bring along your own junk and sell it yourself Tables will be provided on a first come, first served basis and there will be no charge for the table. Raffle at approximately 2100. Refreshments available, disabled access. Entry Fee: £1, all money donated to the British Heart Foundation.

August 13: The 11th Great Eastern Radio & Computer Rally is to be held at the Park High, Queen Mary Rd, Gaywood, Kings Lynn, Norfolk. Refreshments will be available all day. Talk-in on S22, free parking, Bring & Buy and lots more. Contact telephone number is (01553) 841189. For latest, please see

August 20: The Leads & District ARS are noting the second of their twice earlies about sales at the Yarnbury Rugo, Club Broinberne Lane. Horsforth, Leeds Please contact J.A. Mortimer M1CAI on (01943) 874650 for details. It will be a general car boot sale but with Amateur Radio, electronics and computer sections. Sellers' cars (inc. small trailer) will be £5 with vans/large trailers being charged £10. Refreshments and plenty of free parking will also be available.

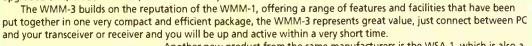
August 27: The Milton Keynes ARS will be holding their 14th fayre and car boot at Bletchley Park Museum. Open to Traders from 0700, £7 in advance, £10 on the day. Doors open to buyers at 0900 and entrance is just £1. Talk-in on 145.550/433.550MHz, refreshments, Morse tests, museum open. For more details contact Dave G3ZPA on (01908) 501310 or E-mail: m0bzk@bletchley.madasafish.com

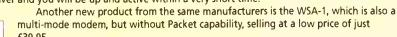
August 27: The Coleraine & District ARS will be holding their annual rally at the Bohill Hotel, Coleraine. Usual traders and Bring & Buy present, doors open at 1200, all welcome. Further details are available from Brian GIBLTB on 0287-035 8664 or Jim GI40RI on 0287-035 2393.

August 28: Huntingdonshire
Amateur Radio Rally will take place
at Ernulf Community School, St.
Neots, Cambridgeshire (near Tesco
Superstore on A428). Open 10001400, admission £1.50. Hot and cold
refreshments available, features hall
and car boot sale on hardstanding.
Talk-in on S22. Details from David
Leech G7DIU on (01480) 431333
(between 0900-2100).

Upgraded

Remember the Watson WMM-1 - a low cost multi-mode data package made specially for **Waters & Stanton PLC**. For a low cost of only £69, a customer can decode Packet, RTTY, FAX, c.w. and AMTOR when used with an appropriate receiver and PC. Now, the manufacturers have produced an upgraded unit, model WMM-3, still at the same price of £69.





For more information about these products, contact Waters & Stanton PLC at Spa House, 22 Main Road. Hockley, Essex SS5 4QS, Tel: (01702) 206835/204965, FAX: (01702) 205843, E-mail: info@wsplc.demon.co.uk or visit their web site at http://www.waters-and-stanton.co.uk

Send your news to Zoë Shortland at the Editorial Offices



SPECIAL

NEWS

FEATURE

REGULAR

Bandscan America

BROADCRST PROJECT

new station has come on the air in troubled Colombia. Colombia Estereo, operated by the army, is using 4.895 24-hours per day. The station carries the programming of the Colombian army's rather extensive domestic network - Cadena Radial del Ejercito Colombiano (CREER).

The addition of short wave may well be tied to the government's ongoing fight against the drug traffickers and guerrillas which have

drug traffickers and guerrillas which have virtually taken over much of the country. Reception reports can be sent to:

Emisora Colombia Stereo, Escuela de Cadetes Jose Maria Cordoba, Calle 80, No. 38-00, Santa Fe de Bogota, Colombia. The frequency 4.895 was formerly used by La Voz del Rio Aruca.

New from Bolivia is Radio Yura, named after the town and river in the Department of Potosi. It is operating just a hair below 4.717 and appears to sign on around 1000, broadcasting in Quechua, and probably some Spanish too. The station appears to be running very low power.

Another new Bolivian is Radio Mauro Nunez, on 6.064 and a fraction. Sign on is at 1000 and programming runs until around 0130. The weekend schedule may be shorter. It's located in Villa Serrano, Chuquisaca Department.

Brazil has re-established it's Radio Nacional Amazonia, which was off the air for a few months. 6.180 and 11.780 have resumed activity, although they are not on the air at the same time. However, no one we know of has yet spotted the Radiobras overseas service, though it may have returned by the time you read this.

New from somewhere in Peru is Radio Tigre which, initially at least, is wandering widely in its frequency usage, heard as low as 5.580 all the way up to 5.620. Even its sign off varies considerably - anywhere from 0100 to 0300. The location of this one is still uncertain.

Another new Peruvian is Radio Paraton, also announcing as Radio La Voz del Campesino, using 6.9566 from sign on around 1055, and have been heard as late as 0100 in North American evenings. They are located in Huarmaca, Huancabamba. This one is being heard quite widely and appears to be causing problems for the various US illegal broadcasters who like to use 6.955.

And another new one is radio Superior, in Bolivar, La Libertad (although there is some question as to whether this

is the right 'Bolivar' or whether it refers to a city or province). The station is using 5.300, with sign on around 1050, apparently relaying local 1000kHz medium wave. It runs on a split schedule, to 1530 and is on again from 2300 - 0300.

And here's still another one: Radio Cielo, location unknown, on 4.693, signing on around 1030.

COMPETITION

Exciting News

Here's some exciting news which one hopes may become actual fact sometime in the future. An organisation called Baptist Radio International has plans to put a short wave station on the air from Panama! Panama has had no voice on short wave for something like 25 or 30

REVIEW

BOOKS

SUBS

years so the appearance of a station there would add a new country for most short wave broadcast DXers. The station in question would be called Radio Guaymi, and operate with 500W from David. It would serve some 40,000 Guaymi people living in that area.

The Baptist group also hopes to put a station called Radio Bautista on the air near Lake Atitlan to serve several of the indigenous peoples in that area. It, too, would use 500W. Baptist Radio International already operates Radio K' Radio K'ekchi' (4.845) in Guatemala. It also operates Radio Buenas Nuevas/HRET (4.960) in Honduras and m.w./f.m. stations in Nicaragua, Jamaica, Guatemala and Panama. So this organisation knows what it's doing, which means we

can probably put more faith in seeing these stations come to reality than might be the case with an unknown group.

A new Guatemalan station already in operation is Radio Verdad, operating from Chiquimula on 4.052. This one signs on around 1100. It's 'evening' schedule is limited, but normally ends at the rather odd time of 0020. The address for reports is:

Estation Educativa Evangelica, Radio Verdad, Apartado No. 5, Chiquimula, Guatemala.



Radio Canada issued this attractive QSL card in 1967, commemorating the Contennial of the Canadian Confederation.

Time stations WWV and WWVH are to up their power to 50kW.



Back On Air

Nicaragua's Radio Miskut, which has been gone from short wave for some months, should be back on the air by now. It has been off the air while waiting to obtain parts for the transmitter. Check 5.770 around 2300, give or

Also back on the air is Mexico's Radio Transcontinental de America - XERTA - on 4.800, but whether on their previous 24-hour schedule or not isn't certain. Check the frequency whenever 60m is open in your area.

One of the hardest of the South American nations to pick up is Uruguay. Currently active stations here include: Emisora Ciudad de Montevideo on 9.650; SODRE, Montevideo, operates on 6.125 and 9.620; Radio Montecarlo/Radio Oriental on 6.140 and Radio Sarandi Sport/Radio Libertad Sport on 6.045.

African Beacon, operated by a Christian advertising agency called the Affiliated Media Group, has begun broadcasting programming produced by various Black churches and ministries, beamed to African audiences via Merlin communications transmitters in the UK and South Africa. The initial schedule was (or is) 0430-0630 on 6.115 to South Africa, 1600-1800 on 6.145, also to South Africa, 1800 to 2200 on 9.675 to North, Central and South Africa. You can send reports to: Affiliated Media Group, 22521 St. John's Bluff Road, Jacksonville, FL 32246. They say they are in the process of building a world-wide network of stations.

Radio Canada International's Sackville transmitter site is now relaying the Voice of Vietnam! The initial schedule was 0100-0259 on 9.695, 0300-0359 and 0400-0459 on 9.795. Some of us can remember when VoV was relayed by Radio Havana Cuba!

Another Argentine broadcaster now occasionally relayed in sideband over that country's military communications facility is Milenium FM from Buenos Aires, heard in lower sideband on the oft-used 15.820. These broadcasts

don't seem to run according to any schedule beyond whim, so the best way to catch any of these (Radio Rividavia and others) is to simply 'sit' on the frequency or check it frequently during your listening sessions. Other frequencies to check on are 8.098, 20.276 and 29.810.

Meantime, Argentina's external service, Radiodifusion Argentina al Exterior, is scheduled with English on 11.710 weekdays from 0200-0300 and 1800-1900 to Europe on 15.345, also weekdays only. Saturday and Sunday broadcasts are on 6.060 in Spanish only, relaying Radio Nacional's Buenos Aires for putlet

You might want to keep an ear on the various Radio Havana Cuba frequencies while the Elian matter is still unsettled. RHC has been carrying the occasional live rallies and demonstrations, sometimes by relaying a local station or national network. Radio Havana currently airs English at 0100 - 0500 on 6.000 and 9.820; 2030 to 2130 on 13.660 (s.s.b.) and 13.750; 2230-2330 on 9.550. Note, though, that any live 'Elian' action would be in Spanish and likely not limited to (or maybe even included in) the English segments.

It appears as though HCJB has found a new future home for its transmitting facility within Ecuador. The station is having to close down its site at Pifo to clear the way for a new Quito airport sometime in the future. A new site has been located, and apparently purchased, on Ecuador's Pacific coast, near the peninsula known as Santa Elena. There's no word as to how long the relocation will take.

With the sunspot count running at or near the max, these are golden times for listening on the higher bands, although here in the Midwest things sometimes get pretty bleak during the late mornings and through midafternoon. Still, there's lots to be heard almost around the clock and we hope you are taking advantage of the improved conditions on the high bands.

Yes, there are some days when solar conditions create havoc, but that's usually offset by enhanced conditions at other times.

Until next month, good listening!

PROJECT

SPECIAL

COMPETITION

BRORDCAST

FEATURE

LM&S

REGULAR

t this time of the year the air is often filled with the sound from portable radios owned by folk who seek to add to their enjoyment of their leisure hours by listening to cricket and football match commentaries, pop music, etc. Frequently this causes annoyance to those around them who do not share their taste in the programme selected.

Similar problems can also arise at home because some listeners enjoy searching the broadcast bands late at night whilst other members of the family are trying to sleep. With a little fore-thought such aggravation can usually be avoided because most modern receivers are fitted with a jack socket into which can be plugged a pair of earphones.

Long Wave Reports

Note: I.w. & m.w. frequencies in kHz; s.w. in MHz; Time in UTC (=GMT). Unless otherwise stated, all logs were compiled during May.

Whilst searching the band during the early hours of May 10 **Simon Hockenhull** (E.Bristol) picked up a broadcast from Rikisutvarpid (RUV) in Reykjavik via their 300kW outlet at Gufuskalar, W.Iceland on **189kHz** and via Eider, E.Iceland (100kW) on **207kHz**. He rated the transmissions SINPO 25342 at 0115UTC and 23332 at 0117UTC.

Unusual conditions were observed during the evening of May 31 by Fred Pallant in Storrington. Between 2040 and 2100UTC he noticed that Bechar, Algeria, on 153kHz was causing co-channel interference to Donebach and the Radiotelevisione Italiana (RAI) 10kW outlet at Caltanissetta, Italy, on 189kHz was 'fighting a losing battle' with Saarlouis on 183kHz. The broadcast from RAI via Caltanissetta was in Italian and provided the clue to identity.

Medium Wave Reports

The longer hours of daylight during May discouraged some listeners from searching the band after dark for

char nebach DLF ouis dor Medi-1 hakovo etc nnienburg arlouis fuskalar	Algeria Germany France Morocco Russia Germany Germany	1000 500 2000 2000 1200 500	E° A,B°,C,D,E°,G B°,C,D,E°,F°,G E° A°,D
ouis dor Medi-1 hakovo etc mienburg arlouis	France Morocco Russia Germany	2000 2000 1200	B*,C,D,E*,F*,G E* A*,D
dor Medi-1 hakovo etc inienburg arlouis	Morocco Russia Germany	2000 1200	E° A°,D
hakovo etc inienburg arlouis	Russia Germany	1200	A*,D
nienburg arlouis	Germany		
arlouis		500	
	Germany		A,B°,C°,D,E°,F°,G
fuskalar		2000	B°,C,D,E°,F°,G
	W.Iceland	150	A*.C*
tanissetta	italy	10	E*
itwich BBC	UK	500	B,C,D,F*,G
nich DLF	Germany	500	A*,D,E*,F*,G
ar	E.lceland	100	A*
umoules RMC	S.France	1400	A,B*,C,D,E*,F*,G*
skie R-1	Poland	?	A,C°,F°,G°
dweifer	Luxembourg	2000	C,D,E°,F°,G
undborg	Denmark	300	A,B,C,D,E°,G
antic 252	Eire	500	D,E*,F*,G
g(R.Ropa)	Germany	85	A°,D,E°,G
olna	Czech Rep	1500	A*,B*,C,D,E*,F*,G*
snovy	Belarus	500	B*,D,E*,G*
	nich DLF ar umoules RMC skie R-1 dweiter undborg antic 252 g(R.Ropa) soina snovy marked * were	nich DLF Germany ar Eleeland mroutes RMC S.France skie R-1 Poland dweiter Luxembourg undborg Denmark antie 252 Eire (GR.Ropa) Germany solna Czech Rep snovy Belarus	Inich DLF Germany 500

the sky waves from m.w. stations in the Middle East, N.Africa and Scandinavia, nevertheless, those who did so compiled some interesting logs - see chart. There were no reports of broadcasts from m.w. stations in E.Canada and E.USA reaching our shores during the night.

REVIEW

80045

Writing from Gt.Bookham, **Brian Keyte** says "The transmissions from Vatican Radio Italy on **1611kHz** are interesting in that they change their antenna arrangements frequently to reach different countries. During the repeated musical ident between programmes I have often heard the signal very suddenly increase, drop or disappear altogether".

During daylight the ground waves from some local radio stations reached quite distant places - see chart. Some forty-eight stations were logged during daylight by **Harry Richards** in Barton-upon-Humber.

Short Wave Reports

The level of activity in the **25MHz** (**11m**) band is disappointingly low. Radio France International (RFI) broadcasts daily to listeners in E/C.Africa on **25.820** (Fr 0900-1300) but no reports arrived here to indicate how well they are being received in that area. Their transmissions have been reaching the UK via back scatter and other modes and were rated 35522 at 0900 by **Vic Prier** in Colyton; 24422 at 1035 in E.Bristol; 35433 at 1205 by **Fred Wilmshurst** in Northampton; 35333 at 1235 by **Eddie McKeown** in Newry.

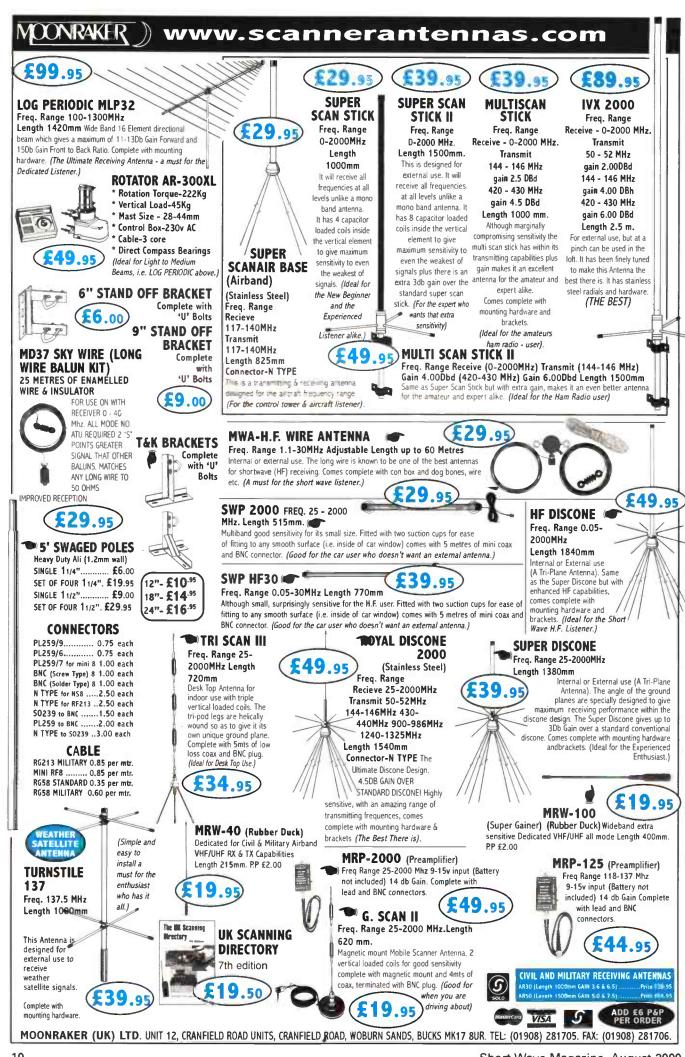
The only other broadcaster known to be active in this band is Radio For Peace International (RFPI), Costa Rica. Their u.s.b. transmission on **25.930** (Eng to Americas 1200-?) was not mentioned in the reports this time, but listeners in the UK may well find it worthwhile to monitor that frequency.

In contrast, the propagation conditions in the 21MHz (13m) band are being used to advantage by quite a few broadcasters to reach listeners in chosen target areas. Quite often they can be received in the UK too! Those noted before noon came from Vatican R. Italy on 21.850 (Various to Asia?), rated 44444 at 0725 by Sheila Hughes in Morden; R.Ext.Espana via Noblejas 21.570 (Sp to S.America 0800-1700) 33343 at 0800 by Robert Hughes in Liverpool; BBC via Rampisham, UK **21.830** (Eng to Asia 0800-0900) 35543 at 0809 by David Edwardson in Wallsend; V of Russia 21.790 (Eng [WS]) 25332 at 0825 in E.Bristol; R.Australia via Shepparton 21.725 (Eng to Pacific areas 0200-0900) 24333 at 0840 in Northampton; R.Norway Int. 21.755 (Norw to E.Asia 0900-0927) 24433 at 0912 by Rhoderick Illman in Oxted; RAI Rome 21.520 (It to Africa 0600-1300) 44444 at 0920 in Colyton; R.Austria Int, Moosbrunn 21.765 (Ger, Eng to Australia 0930-1000) 44444 at 0950 by Thomas Williams in Truro; R.Pakistan 21.460 (Ur to Eur 0800?-1100, Eng 1100-1105) 54554 at 1000 by Bill Griffith in W.London; Swiss R.Int via Sottens 21.770 (Eng, Ger, Fr, It to Asia 1100-1330) 35333 at 1140 by Tony Hall in Freshwater Bay, loW.

After mid-day, R.Australia via Shepparton on 21.820 (Eng to Asia 0900-1400) was rated 34333 at 1220 by Stan Evans in Herstmonceux; UAE Abu Dhabi 21.735 (Ar to N.Africa 0700-1600) 44343 at 1235 in Newry; BBC via Cyprus 21.470 (Eng to Africa 1300-1700) 34443 at 1400 by Gerald Guest in Dudley & SIO 434 at 1500 by Tom Smyth in Co.Fermanagh; VOA via Greenville, USA 21.485 (Port, Fr, Hausa [Eng ident] to Africa? 1730-2130) 25443 at 1930 in Storrington; R.Nederlands via Bonaire, Ned.Antilles 21.590 (Eng to C/W.Africa 1830-



Continued on page 11...



2025) 43334 at 2015 by **Bernard Curtis** in Stalbridge; HCJB Quito, Ecuador **21.470** (Various) 54444 at 2030 by **Tom Winzor** in Plymouth.

Only a few broadcasters are active in the **18MHz** (**15m**) band consequently reception is relatively interference free. Mentioned in the reports were R.Sweden **18.960** (Eng to N.America ?-1300?), rated 54444 at 1138 in Plymouth; R.Norway Int **18.950** (Norw to N.America 1200-1230) 35343 at 1221 in Northampton; R.Denmark via R.Norway **18.950** (Dan to N.America 1230-1300) 55555 at 1235 in E.Bristol; WYFR via Okeechobee, USA **18.980** (Eng to Eur 2000?-2200?) 55544 at 1959 by **Martin Cowin** in Kirkby Stephen; Christian Science BC via WSHB Cypress Creek **18.910** (Fr, Eng to E/C.Africa ?-2200?) 33333 at 2115 in Stalbridge.

In the **17MHz (16m)** band R.Australia's broadcast to Asia via Shepparton on **17.750** (Eng 0000-0500, 0600-0830, 0830-1100) has been reaching the UK well. It was rated 55544 at 0650 in Herstmonceux & 34333 at 0814 by **Vera Brindley** in Woodhall Spa. Much later, their transmission to Asia via Shepparton on **17.715** (Eng 2100?-0800?) was rated 24332 at 2300 in Oxted.

R.New Zealand's broadcast to Pacific areas on 17.675 (Eng 1755-0705) has also been received quite well in the UK. It was rated 43333 at 0607 by David Hall in Morpeth & 24422 at 1905 in E.Bristol. At 0705 they now change frequency to 11.720MHz in the 25m band - see that section of the text herein.

Also mentioned in the reports were the BBC via Cyprus 17.640 (Eng to E/S.Africa 0400-0700), rated 33333 at 0505 in Morden; Israel R, Jerusalem 17.545 (Heb [Home Svce relay] to Eur, N.America 0600-1900) 45434 at 0620 in Colyton; R.Pakistan, Islamabad 17.835 (Ur 0800?-1100, Eng 1100-1105 to Eur) 43443 at 1017 in Plymouth; R.Jordan via Al Karanah 17.680 (Eng to N.America 1000?-1200) 54554 at 1100 in W.London; R.Bulgaria, Sofia 17.500 (Eng to Eur 1100-1200) 55544 at 1110 in Northampton; Channel Africa via Meyerton 17.860 (Eng to W.Africa 1700-1730) 45344 at 1700 in Newry; VOA via Morocco 17.895 (Eng to Africa 1600-1800) SIO 323 at 1700 in Co.Fermanagh; BBC via Ascension Is 17.830 (Eng to Africa 0800-2100) 54444 at 1810 in Kirkby Stephen; R.Nederlands via Bonaire, Ned.Antilles 17.605 (Eng to Africa 1830-2025) 55444 at 1840 in Freshwater Bay, IoW: HCJB Quito, Ecuador 17.660 (Eng to Eur 1900-2200) 32333 at 1910 by Peter Pollard (Rugby), while in Kettlewell, N. Yorks; R. Canada Int via Sackville 17.820 (Fr, Eng to Eur, Africa 1800-2200) 55555 at 2030 by Clare Pinder in Appleby; R.Canada Int via Sackville 17.870 (Eng to Eur, Africa 2000-2200) 33343 at 2030 in Liverpool; Qatar BS, Doha 17.895 (Ar to Eur 1700-2130) 43334 at 2040 in Stalbridge; WHRI via Maine, USA 17.650 (Eng to Eur, M.East, Africa 1600-2300) 22222 at 2102 in Truro; WYFR via Okeechobee, USA 17.725 (Port to S.America 2300-0045) 35553 at

The **15MHz (19m)** band is no longer being used by R.New Zealand for their morning broadcast to Pacific areas. They have moved it to the 25m band-see that section of the text herein. R.Australia has been reaching the UK well during the early morning on **15.415** from Shepparton (Eng to Asia 0100-0400, 0600-0900), rated 44444 at 0608 in Morpeth; also on **15.240** from Shepparton (Eng to Pacific areas 0000-0800), rated 35333 at 0800? in Northampton.

Some of the many other broadcasts in this band before noon also reach the UK quite well. They include R.Slovakia Int 15.460 (Eng to ? 0700?-0730), rated 54444 at 0710 in Plymouth; HCJB Quito, Ecuador 15.160 (Eng to Eur? 0600-0800) 33333 at 0755 in Truro; Swiss R.Int via Julich, Germany 15.545 (Fr, Ger, It, Eng to Nr.East, Africa 0600-0815) SIO 333 at 0757 by Francis Hearne in N.Bristol; KTWR Guam 15.330 (Eng to Pacific 0800-1000) 43444 at 0802 in Woodhall Spa; V of Armenia, Yerevan 15.270 (Various to Eur,

M.East [Eng 0840-0900] Sun) 54443 at 0850 in Herstmonceux; BBC via Skelton, UK **15.485** (Eng to Eur, Africa 0600-1800) 45444 at 0910 in Freshwater Bay, IoW; BBC via Cyprus **15.575** (Eng to E.Eur, M.East 0900-1500) 44333 at 1000 in Morden; R.Bulgaria **15.700** (Eng to W.Eur 1100-1200) 45433 at 1119 in E.Bristol.

After mid-day R.Kuwait via Sulabiyah 15.495 (Ar to M.East 0200?-1305?) was rated 44444 at 1200 in W.London; VOA via Woofferton, UK 15.205 (Eng to E.Eur? 1500-1700) 44444 at 1500 in Dudley & SIO 322 at 1500 in Co.Fermanagh; WEWN via Vandiver, USA 15.745 (Eng to Eur 1100-2100?) 55444 at 1539 in Kirkby Stephen; R.Norway Int 15.735 (Norw to M.East 1700-1729) 44444 at 1715 in Colyton; All India R. via Bangalore 15.200 (Eng to W.Africa 1745-1945) 43334 at 1745 in Stalbridge; WWCR Nashville, USA 15.685 (Eng to N.America, Eur 1100-2100) 31222 at 1810 in Liverpool; V of Indonesia, Jakarta 15.150 (Eng to Eur, Africa 2000-2100) 45333 at 2009 in Wallsend; V of Africa via Sabrata, Libya 15.415 (Eng to M.East, Eur 2015-2100) 44444 at 2029 in Kettlewell; R.Korea 15.575 (Eng to ? 2100-2130) 43333 at 2100 in Appleby; R.Taipei Int via WYFR 15.600 (Eng to Eur 2200-2300) 25222 at 2203 in Newry; R.For Peace Int, Costa Rica 15.050 (Eng to ? 2230-2300) 25232 at 2230 by Conway Longworth-Dames in Brixham, Devon; VOIRI Tehran, Iran 15.084 (Home Sce relay)



Loc	al Radio Ch	art			Freq (kHz)	Station	ILR BBC	e.m.r.p (kW)	
Freq	Station	ILR	e.m.r.p	Listener	1260	Brunel CG, Bristol	1	1.60	B,E
(kHz)		BBC	(kW)		1260	SabrasSnd,Leicester	B	0.29	H F
558	Spectrum, London	- <u> </u> -	0.80	A,D,E,F,H	1260 1296	R.York Radio XL,Birmingham	I	0.50 5.00	A.D.E.F.G.H
585 603	_R.Şolway Capital G,Litt'bme	B	2.00 0.10	D,E,F,H	1305	Magic AM, Barnsley	i	0.15	F. F.
630	R.Bedfordshire(3CR)	В	0.20	B,C,D,E,F,H	1305	Premier via ?	1	0.50	D.E.H
630	R.Comwall	В	2.00	E	1305	Touch AM, Newport	1	0.20	E
657	R.Chwyd	В	2.00	D,E,F	1323	Capital G Southwick	1	0.50	D,E,H
657	R.Comwall	В	0.50	E	1332	Premier, Battersea	_!	1.00	D,E
666	Cl.Gold 666, Exeter	Ī	0.34	A,D,E,H	1332	Cl.Gold 1332,Pt'bo]	0.60	F,H
666	R. York	В	0.80	D,F C,D,E,F,H	1332 1359	Wiltshire Sound Breeze, Chelmsford	B	0.30	B,E D
729 738	BBC Essex Hereford/Worcester	8	0.20	A,C,D,E,F,H,X	1359	Cl.Gold 1359, C'try	i -	0.27	F,H
756	R.Cumbria	В	1.00	F	1359	R.Solent	В	0.85	E
756	The Magic 756,Powys	ĭ	0.63	B.D.E.F.H	1359	Touch AM, Cardiff	Ī	0.20	В
765	BBC Essex	В	0.50	A,C,D,E,F,H	1368	R.Lincolnshire	В	2.00	F,H
774	R.Kent	В	0.70	C,D,E,H	1368	Southern Counties R	В	0.50	C,D,E
774	R.Leeds	В	0.50	F	1368	Wiltshire Sound	В	0.10	E
774	Cl.Gold 774, Glos	1	0.14	B.D,E,F,H,X	1377	Asian Sd, Rochdale	l B	0.10	H D°
792	CI.Gold 792,Bedford	B	0.27 1.00	D,E,F,H G	1413 1413	R.Gloucester via ? R.Gloucester Bo'ton	В	0.50	B.F
792 801	R.Foyle R.Devon	В	2.00	A.B.D.E.X	1413	Premier via ?	ĭ	0.50	D,E
828	Cl.Gold 828, Luton	l	0.20	A,D,H	1413	Premier, Dartford	i	0.50	F
828	Magic 828, Leeds	i	0.12	F	1431	Breeze,Southend	i	0.35	D
828	CI,G 828 Bournem'th	i	0.27	A,E,X	1431	Cl.Gold, Reading	1	0.14	D,E,G,H
837	R.Cumbria/Furness	В	1.50	F	1449	R.Peterboro/Cambs	В	0.15	D,E,F,H
837	Asian Netwk Leics	В	0.45	D,E,F,H	1458	R.Cumbria	В	0.50	F
855	R.Devan	В	1.00	E F	1458	R.Devon	B	2.00	E A,D,E,F,H
855	R.Lancashire	B B	1.50 1.50	C,D,F	1458 1458	Sunrise, London Asian Netwk Langley	В	5.00	A,D,E,r,n A,H
855 855	R.Norfolk, Postwick Sunshine 855, Ludlow	l l	0.15	A,D,H,X	1485	Cl.Gold, Newbury	Ĭ	1.00	A,D,H
873	R.Norfolk, W.Lynn	8	0.30	C.D.E.F.H	1485	R.Humberside (Hull)	В	1.00	F
936	Brunel CG, W.Wilts	ī	0.18	D,E,H,X	1485	R.Merseyside	В	1.20	E,G
936	Fresh AM, Hawes	1	1.00	F	1485	Southern Counties R	В	1.00	D,E
945	Cl.Gold GEM, Derby	1	0.20	F,H	1503	R.Stoke-on-Trent	В	1.00	C*,D,E,H
945	Capital G, Bexhill	!	0.75	D,E	1521	Breeze, Reigate	<u> </u>	0.64	A*,D,E,H C,D,E
954	CI.Gold 954, Torquay	l i	0.32	D,E A,B,D,F,H,X	1530 1530	_R.Essex, Southend Cl.Gold W.Yorks	1	0.74	F.
954 963	Cl.Gold 954, H'ford Liberty R, Hackney	i	1.00	D,E,F,H	1530	Cl.Gold Worcester	i	0.52	B,D,E,H
972	Liberty R, Southall	i	1.00	A,D,E,F,H	1548	R.Bristol	В	5.00	B,E
990	R.Devon, E.Devon	В	1.00	A,B,D,E	1548	Capital G, London	1	97.50	D,E
990	Magic AM, Doncaster	1	0.25	F	1548	MagicA8,Liverpool	1	4.40	G
990	CI.G, Wolverhampton	ţ	0.09	D,H	1548	Forth AM, Edinburgh	ļ	2.20	F F
999	C.Gold GEM Nott ham	į.	0.25	D,H	1557 1557	R.Lancashire CI.Gold 87,N.hant	B	0.25 0.76	D,H
999 999	R.Solent	B	1.00 0.300	D,E A,B,X	1557	Capital G, So'ton	i i	0.50	D.E
1017	Valley R, Aberdare Cl.G,WABC,Shr'shire	i	0.70	C°,D,F,H,X	1566	CountySnd,Guildford	i	0.50	A°,D,E
1026	R.Cambridgeshire	В	0.50	D,F,H	1584	London Turkish R	1	0.20	D,E
1026	Downtown R, Belfast	1	1.70	G	1584	R.Nottingham	B	1.00	D,F,H
1026	R.Jersey	В	1.00	D,E	1584	R.Shropshire	В	0.50	D
1035	RTL C'try(Ritz)1035	I_	1.00	D,E,H	1602	R.Kent	В	0.25	A*,C,D,E
1035	R.Sheffield	В	1.00 0.78	F D*	Mater I	Entries marked * were logg	and durin	o dorkone	e All other
1035 1116	N.Sound 2, Aberdeen	l B	1.20	C*,D,F,H		were logged during daylig			
1116	R.Derby _ R.Guernsey	8	0.50	A,D,E	GITATOS	rest to logged during during	jiii oi at	acting acc	-
1116	Valley R, Ebbw Vale	ĭ	0.50	A,B,X					
1152	LBC 1152 AM	i	23.50	D,E,H,X	Listene	ers:-			
1152	Cl.G, Birmingham	1	3.00	A,H	(A)	Simon Hockenhull, E.Bris			
1161	R.Bedfordshire(3CR)	В	0.10	D,H	(B)	Simon Hockenhull, while	in Lynm	outh.	
1161	Brunel Cl.G,Swindon	!	0.16	D,E,X	(C)	Sheila Hughes, Morden.			
1161	Magic 1161, Goxhill	l B	0.35	F,G	(D)	Brian Keyte, Gt.Bookham			
1161	Southern Counties R	B	1.00 0.32	C,D,E F	(E) (F)	George Millmore, Wootte Harry Richards, Barton-up		hor	
1170 1170	Magic 1170, Stockton Capital G, Portsm'th	1	0.32	D,E	(F) (G)	Tom Smyth, Co.Fermanag		ibdi.	
1170	Swansea Snd,Swansea	a Í	0.58	B B	(H)	Fred Wilmshurst, Northa			
1170	1170AM, High Wycomb	ne l	0.25	D.H	(X)	Francis Hearne, N.Bristol			
1242	Capital G, Maidstone	- 1	0.32	D,E					
1251	C.G Amber, Bury StEd	- 1	0.76	D,H					



34333 at 2307 in Oxted.

The occupants of the 13MHz (22m) band now include WYFR Okeechobee, USA 13.695 (Eng to Eur? 0700-0800), rated 43443 at 0732 in Plymouth; R.Australia via Shepparton 13.605 (Eng to Pacific 0800-1200) 22222 at 0910 in Truro; Swiss R.Int via Sottens 13.685 (Eng, It, Ger, Fr to Australia 0830-1030) 45544 at 0956 in Northampton; Croatian R, Zargreb 13.830 (Cr to Eur, N.America) 45544 at 1230 in E.Bristol; R.Prague, Czech Rep. 13.580 (Eng to Eur, Asia 1300-1330) 55444 at 1301 in Kirkby Stephen; UAER, Dubai 13.675 (Eng to Eur 1600-1640) 54444 at 1600 in Morden; R.Austria Int via Moosbrunn 13.730 (Eng to Eur, Africa 1630-1700) 44444 at 1651 in Woodhall Spa; V of Vietnam, Hanoi 13.740 (Eng., Fr to Eur 1800-1900) 34333 at 1810 in Colyton; AIR via Bangalore 13.750 (Eng to Africa 1800-1945) 33233 at 1815 in Liverpool; R.Damascus, Syria 13.610 (Eng to Eur 2005-2105) 34333 at 2028 in Kettlewell; R.Havana Cuba 13.750 (Eng to Eur 2030-?) 22222 at 2100 in Appleby; V of Turkey, Ankara 13.640 (Eng to Eur 2200-2300) 44444 at 2200 in Newry; RCI via Sackville, Canada 13.670 (Eng to USA, Mexico, Caribbean 2200-0000) 44332 at 2225 in Oxted.

The **11MHz** (**25m**) band is now being used by R.New Zealand Int to reach listeners in Pacific areas during the morning. Their 100kW transmission on **11.720MHz** (Eng 0705-1005) was rated 35253 at 0900

in Brixham. A special broadcast to NZ Troops in E.Timor then follows on **11.720** (1005-1205 daily).

Also mentioned in the reports were World Harvest R.(WHRI) via Maine, USA 11.565 (Eng to ?) 54444 at 0845 in Stalbridge; R.Korea Int via Sackville? 11.715 (Eng to E.USA 1030-1100) 33233 at 1030 in Appleby; R.France Int via Allouis? 11.670 (Eng to Eur 1200-1257) 45444 at 1230 in Freshwater Bay, IoW; R.Jordan via Al Karanah 11.690 (Eng to W.Eur, E.USA 1300-1730) 44433 at 1255 in Herstmonceux.

Later, R.Kuwait via Kabd 11.990 (Eng to Eur, N.America 1800-2100) was 45434 at 1803 in Colyton; R.Bulgaria 11.700 (Eng to Eur 1900-2000) 43333 at 1925 in E.Bristol; R.Nederlands via Flevo 11.655 (Eng to Africa 1730-2025) 44343 at 1930 in Newry; V of Mediterranean, Malta via Russia? 12.060 (Eng to Eur, N.Africa 1900-2000) 55455 at 1935 in Liverpool; VOIRI Iran 11.670 (Eng to Eur 1900-2000) 32333 at 1940 by Martin Dale in Stockport; R.Iraq Int, Baghdad 11.785 (Eng to Eur? 1900-1945) 23422 at 1942 in Newry; China R.Int via ? 11.790 (Eng to Eur 2000-2100) 43344 at 2000 in Dudley; WWCR Nashville, USA 12.160 (Eng to N.America, Eur 1400-2200) 43444 at 2000 in W.London; BBC via Woofferton, UK 12.095 (Eng to Asia 1700-2100) 43323 at 2020 in Morden; R.Prague, Czech Rep 11.600 (Eng to Eur, Asia, Aus 2000-2027) 44434 at 2025 in Woodhall Spa; R.Damascus, Syria 12.085 (Ger, Fr, Eng. to Eur 1805-2105) 32333 at 2027 in Kettlewell; R.Bulgaria

Me	dium Wav	re Cha	ırt		Freq (kHz)	Station	Country	Power (kW)	Listener	Fre (ki	Hz)	Station	•	Power (kW)	Listener	
			•		819	S.Sebastian(EI)	Spain	5	F*	12		RFE via ?	Czech Rep.	?	E*	
Freq	Station	Country	Power	Listener	828 837	Rotterdam Nancy	Holland France	20 200	H.	12 12		Virgin via ? Virgin via ?	UK	2	E*,H,I E.H	
kHz)	outron.	oountry	(kW)	шанин	837	COPE via ?	Spain	7	E*.F*	12		Huisbera	Netherland		E*.F*	
	Berg	Germany	20	F	846	Rome	Italy	1200	F*,H*,I*	12		SER via ?	Spain	?	E*.F*	
		Spain	?	,F	855	Berlin	Germany	100	E*	12		Neumunster(DLF)	Germany	600	E*,F*,!*	
		Switzerland	500	E*,F,H*,I*	855	RNE1 via ?	Spain	?	E*,F*,I*	12		Dublin/Cork(RTE2)	Eire	10	B,D,E,F*,H*,I*	
		Belgium	150/50	A,E°,F,I	864	Santah	Egypt	500	E*	12		RFE via ?	Czech Rep.	?	E*,I*	
		Morocco	600	E*	864	Paris	France	300	A,F	12		Lerida(SER)	Spain	10	E*,F*	
		Algeria	600	A*,E*,F*	864	St.Petersburg(TWR)		?	E*	12		Valencia(COPE)	Spain	10	F*	
		Germany	200	E*,Fi	873	Frankfurt(AFN)	Germany	150	E*,F*	12		Orfordness(BBC)	UK	500	D*,E*,H*	
		Finland Spain	50	A*.E*.F*	873	Zaragoza(SER)	Spain	20 1	E°,F° E,H		05	RNE5 via ?	Spain	?	E*,F*	
		Eire	500	B,D,E,F,H,I	873 882	Enniskillen(R.UI) COPE via ?	UK Spain	2	E, F	13 13		Kvitsoy W'brunn (V.Russia)	Norway Germany	1200 1000/150	E,F,I* E*.I*	
		Spain	7	F*	882	Washford(BBCWales		100	C,D,E*,F,I	13		Rome	Italy	300	E*,F*	
		Germany	500	E*.F*	891	Algiers	Algeria	600/300		13		Lisnagarvey(BBC)	N.Ireland	100	B,C*,D,F*,H,J*	
576	Barcelona(RNE5)	Spain	50	F*	891	Hulsberg	Netherland		E*.F*	13		Tarrasa(SER)	Spain	2	C*.F*	
585		Austria	600	F*	900	Brno(CRo2)	Czech Rep	25	E*,F*	13	50	Cesvaine/Kuldiga	Latvia	50	E*,F*	
		France	8	F	900	Milan	Italy	600	E*,F*	13	59	Madrid(RNE-FS)	Spain	600	E*	
		Spain	200	E*,F*,I*	909	Lisnagarvey(BBC5)	N.Ireland	10	Н	13		Foxdale(Manx R)	Is of Man	20	E,G,H	
		UK	2	E*	909	B'mans Pk(BBC5)	UK	140	F,I	13		Lille	France	300	E*,F,I	
		Germany		E*,I*	918	Domzale	Slovenia	600/100		13		Bolshakovo	Russia	2500	C*,E*,F*,G*	
		Portugal	100	F.	927	Wolvertem	Belgium	300	C*,E*,F,H,I*	13		TWR via Fllake	Albania	500	E*	
		UK Eire	2 100	D,E*,H B.D.E*,E.H.I	936	Bremen	Germany	100	E*,F*		95	Lopic	Netherland		F,H°,I	
		Belgium	80	6,0,6°,r,n,r E*,F,I	936 945	Venezia	Italy	20 300	F*	14	13	Brest RNE5 via ?	France	20 ?	E*,F,H*,I*	
		Spain	50	E 'L'I	945 954	Toulouse Brno (CRo2)	France Czech Rep.	200	F*	14		Heusweiler(DLF)	Spain Germany	1200/600	E,F*,I*	
		Norway	100	E*.F*	954 954	Madrid(Cl)	Spain	200	E.e.	14		Mamach(RTL)	Luxembour		E.F	
		Tunisia	600	F*	963	Pori	Finland	600	F*	14		Damman	Saudi Arab		A*.E*	
		Czech	1500	Ë*.F*	963	Tir Chonaill	Eire	10	F*,H*	14		Redmoss(BBC)	UK	2	A*,E*,F*,H	
		Spain	?	Ē*.i	972	Hamburg(NDR)	Germany	300	E*.F*	14		Monte Carlo(TWR)	Monaco	1000/400		
	RNE1 via ?	Spain	10	E*	981	Alger	Algeria	600/300		14		Wien-Bisamberg	Austria	600	A*,E*,F*	
		UK	500	D,E*,F,H*,I	990	Berlin	Germany	300	E*,F*	14	85	SER via ?	Spain	?	F*	
		Italy	120	F*	990	R.Bilbao(SER)	Spain	10	E*,F*	14		Clermont-Ferrand	France	20	E*	
		Spain	20	E*	990	Tywyn(BBC)	UK	1	H	14		St.Petersburg	Russia	1200	E*,F*	
	Wreicham(BBCWales)		2	D,E*,I	999	Schwerin (RIAS)	Germany	20	E*	15		Wolvertem	Belgium	300	C*,E,F,I*,X*	
	MesskirchRohrd(SWF)		150	E*,I*	1008	Flevo(Hilv-5)	Holland	400	C,E*,F,I*	15		Kosice(Cizatice)	Slovakia	600	E*,F*	
		Portugal Holland	135 120	E*	1017	Rheinsender(SWF)	Germany	600	E*,H,I*	15		R.Manresa(SER)	Spain	2	F*	
		Spain	500	A,B,E°,F,I E°.F°	1017 1035	RNE5 via ? Lisbon(Prog3)	Spain	? 120	E*,F* E*	15		Vatican R	Italy Germany	150/450		
		UK	150	E.I.	1044	Dresden(MDR)	Portugal Germany	20	F*	15: 15:		Mainflingen(ERF) Valladolid(SER)		350(700) 5	E*,F*,H,I*	
		UK	1	H	1044	S.Sebastian(SER)	Spain	10	E+.E+	15		Nice	Spain France	300	H*	
		Germany	5	Ë*	1053	Talk Sport via ?	UK	?	E,F,H,I	15		Genova	italy	50	A*.F*	
		France	300	A,B,C,E*,F,I	1062	Kalundborg	Denmark	250	E*,F*,I*	15		SER via ?	Spain	5	ʰ.ɰ	
		Spain	5	A*	1062	R.Uno via ?	Italy	?	Ē*	15		SER via ?	Spain	2	F*"	
720	Lisnagarvey(BBC4)	N.Ireland	10	B,F°	1071	Bilbao(EI)	Spain	5	E*,F*,I*	15		Holzkirchen(VOA)	Germany	150	E*,F*	
		Portugal	100	E*	1071	Talk Sport via ?	UK	?	E*	16	02	SER via ?	Spain	?	E*,I*	
		UK	0.5	D,F,H*	1080	SER via ?	Spain	?	E* F*	16		Vitoria(EI)	Spain	10	E*,F*,I*	
		Eire	10	A*,B,E*,F,H	1089	Talk Sport via ?	UK	?	E,F,H,I	16	11	Vatican R	Itały	15	0	
		Spain	!	E*,F*	1098	Nitra(Jarok)	Slovakia	1500	E*,F*	**		Carlos construite			A10	
		France Spain	4 500	E*,F E*,F*	1107	AFN via ?	Germany	10	E*			ntries marked * wer			. All other entrie	tS.
	Flevo(Hilv2)	Holland	400	A.C.E*,F.1	1107	RNE5 via ?	Spain	?	E*.F	we	ere io	gged during dayligh	t or at dawn,	ausk.		
		Germany	800/200	A,U,E ,F,I E*.F*	1107	Talk Sport via ?	UK	20	E*							
		UK	2	A*.H*	1125 1125	La Louviere RNE5 via ?	Belgium Spain	?	E.	Lie	tene	ro.				
		Switzerland	500	E*.F*	1125	Llandrindod Wells	UK	1	B.H	(A)		Simon Hockenhull, I	F Brietol			
		N.Ireland	1	Ĕ.Ĥ	1134	Zadar(Croatian R)	Croatia		0 E*,F*,I*	(B)		Simon Hockenhull,		nouth		
		Spain	?	E*.F*.I*	1134	COPE via ?	Spain	2	F* '	(C)		Sheila Hughes, Mor				
		Germany	100	E*	1143	AFN via ?	Germany	ī	E*,F*	(0)	i	Brian Keyte, Gt.Boo				
792	Lingen(NDR)	Germany	5	Ē*,F*	1143	Bolshakovo(Mayak)		150	A*	(E)		Eddie McKeown, No	ewry.			
792	Sevilla(SER)	Spain	20	E*,F*	1143	COPE via ?	Spain	2	E*,F*	(F)		George Millmore, V	lootton loW.			
792	Londonderry(BBC)	UK	1	H	1161	Ain-Salah	Algeria	5	F*	(G)	i	Clare Pinder, while	in Appleby.			
	Munchen-Ismaning		300	E*	1179	Solvesborg	Sweden	600	C,E*,F*,I*	(H)		Tom Smyth, Co.Fern				
		Spain	?	E*,F*	1188	Kuurne	Belgium	5	E*,F*	(1)		Fred Wilmshurst, N				
		Russia	150	F°	1197	Munich(VDA)	Germany	300	E*	(X)		Francis Heame, N.B	ristol.			
		Spain	20	E*,F*	1197	Virgin via ?	UK	?	E*,F,H,I							
	Westerglen(BBCScot)		100	D,E,F*,H,I*	1206	Bordeaux -	France	100	E*							
	Batra	Egypt	450	E*	1215	Virgin via ?	UK	?	E,F,H,I							
	Sud-Radio, Toulouse		20		1224	Lelvstad	Holland	50	E*.F*							

Tro	pical Bands	Chart			Freq (MHz)	Station	Country	UTC	DXer
					4.915	KBC Cent Sce Nairobi	Kenya	1846	Н
Freq	Station	Country	UTC	DXer	4.920	R Quito, Quito	Ecuador	0435	E
(MHz)					4.935	R.Capixaba, Vitoria	Brazil	0027	С
3 240	TWR Shona	Swaziland	1853	C,H	4 935	KBC Gen Sce Nairobi	Kenya	1836	H,K
3 255	BBC via Meyerton	S.Africa	2018	C,H,K	4.950	VDA via Sao Tome	Sao Tome	2000	A,E,H,I,J,K
3 270	Namibian BC, Windhoek	Namibia	2020	C,H,K	4 955	R.Nac. de Colombia	Colombia	0115	A
3.290	Namibian BC, Windhoek	Namibia	2018	H	4.965	Christian Voice	Zambia	1937	H,K
3 316	SLBS Goderich	Sierra Leone	2016	Н	4.975	R.Uganda, Kampala	Uganda	1925	B.H.K
3 320	SABC (RSG) Meyerton	S Africa	1934	Н	4 980	Ecos del Torbes	Venezuela	0110	A
3 335	CBS Taipei	Taiwan	2015	Н	4.985	R Brazil Central	Brazil	0031	С
3 365	GBC R-2	Ghana	2014	A,H,K,N	5.005	R Nacional, Bata	Eq Guinea	2006	н
3.380	NBC Blantyre	Malawi	1912	Н	5.009	R.TV Malagasy	Madagascar	1829	Н
3.915	BBC via Kranji	Singapore	2213	D.N	5.025	R Parakou	Benin	1847	Н
3 955	BBC via Skelton	England	2155	E.M	5.025	R.Uganda, Kampala	Uganda	1837	H
3.955	R. Taipei via Skelton	England	1807	I,K	5.035	R.Educação Rural	Brazil	0037	C
3.970	R.Korea via Skelton	England	2100	Ĕ,L	5.035	R.Banqui	C.Africa	1928	H
3 975	R Budapest	Hungary	2130	E,I,K,L	5.047	R Togo, Lome	Togo	1929	A.E.H.N
3.995	DW via Julich	Germany	2210	E.M.N	5.050	R.Tanzania	Tanzania	1848	H
4.760	ELWA Monrovia	Liberia	2140	E		,	1011201110	10-10	
4.770	FRCN Kaduna	Nigeria	2215	A,H,N					
4.777	R.Gabon, Libreville	Gabon	1938	H	DXers:-				
4.783	RTM Bamako	Mali	2013	B.H	(A)	David Edwardson, Walls	end		
4 790	Azad Kashmir R	Pakistan	0145	G	(B)	Bill Griffith, W.London.	City		
4.815	R.Difusora, Londrina	Brazil	0005	C	(C)	David Hall, Morpeth.			
4.815	R diff TV Burkina	Duagadougou	2017	н	(D)	Simon Hockenhull, E.Bris	etal		
4 825	R.Cancao Nova	Brazil	0417	C	(E)	Sheila Hughes, Morden.	NO.		
4.830	R.Tachira	Venezuela	2233	N	(F)	Rhoderick Illman, Oxted.			
4.835	RTM Barnako	Malı	2234	B,E,F,H,N	(G)	Haleem Khan, Walsall.			
4 845	ORTM Nouakchott	Mauritania	2011	H	(H)	Fred Pallant, Storrington			
4.850	R. Yaounde	Cameroon	2235	N	(1)	Clare Pinder, while in Ap			
4.860	AIR Delhi	India	1927	Н	(J)	Peter Pollard, while in Ke			
4.885	R.Clube do Para	Brazil	0425	C,E	(K)	Vic Prier, Colyton.	strewen, IN. TORKS.		
4.885	KBC East Sce Nairobi	Kenya	1811	C,H	(L)	Tom Smyth, Co.Fermana	ah		
4.895	R.IPB AM C'po Grande	Brazil	0020		(M)	Thomas Williams, Truro.	Jii		
4.905	R. La Drova	Peru	0430	C C	(N)	Fred Wilmshurst, Northa	moton		
4.915	GBC-1, Accra	Ghana	19430		(14)	FIEL WHITISHUIST, NORTHA	mpidn.		
1,010	doc-1, Accid	Ullalla	1343	A,F,H,K,N					

11.700 (Eng to Eur 2100-2200) 55544 at 2120 in Northampton; DW via ? **11.865** (Eng to W.Africa? 2100-2150) SIO 333 at 2126 in N.Bristol; R.Japan via Ascension Is **11.855** (Eng to S.Africa? 2100-2200) SIO 444 at 2130 in Co.Fermanagh; R.Denmark via R.Norway **11.625** (Da to S.America 2230-2300) 44344 at 2256 in Oxted.

Amongst the broadcasters noted in the **9MHz** (31m) band during the morning were TWR Monte Carlo, Monaco **9.870** (Eng to Eur 0655-0820), rated 44444 at 0756 in Woodhall Spa; Swiss R.Int via Montsinery, Fr.Guiana **9.885** (Eng It, Ger, Fr to Australia 0830-1030), rated 32223 at 0835 in Stalbridge; AWR via ? **9.610** (Eng to Eur? 0930-1000) 44444 at 0932 in Freshwater Bay, IoW; R.Vlaanderen Int, Belgium **9.925** (Eng to Eur 1130-1200) 54444 at 1130 in Plymouth; R.Nederlands via Wertachtal **9.860** (Eng to Eur 1030-1225) 55555 at 1140 in Herstmonceux.

Later, the BBC via Kranji, Singapore 9.740 (Eng to S.Asia? 1800-2200) was 43343 at 1805 in Liverpool; VOA via Kavala 9.760 (Eng to M.East? 1700-2100) 44443 at 1900 in Dudley; R.Australia via Shepparton 9.500 (Eng to Asia 1430-2130) 33433 at 1906 in E.Bristol; R.Nederlands via Flevo 9.895 (Eng to Africa 1830-2025) 44343 at 1935 in Newry; RAI Rome, Italy 9.750 (Eng to Eur? 1935-1955) SIO 333 at 1941 in N.Bristol; VOIRI Tehran, Iran 9.022 (Eng to W.Eur 1930-2030) 44444 at 2005 in Kettlewell; V of Russia 9.890 (World Service [Eng 2010] 55555 at 2100 in Appleby; R.Cairo, Egypt 9.990 (Eng to Eur 2115-2245) SIO 544 at 2115 in Co.Fermanagh; AIR via Aligarh? 9.910 (Eng to Australia 2045-2230) 45544 at 2140 in Northampton; R.Nac del Paraguay 9.735 (Sp 0800-0400) 34553 at 2220 in Wallsend; RCI via Sackville 9.755 (Eng [CBC progs] to USA, Caribbean 2200-0300, 0500-0530) 34333 at 2224 in Oxted;

In the **7MHz** (**41m**) band there are a number of broadcasts intended for listeners to Europe. Some originate from R.Japan via Woofferton, UK **7.230** (Jap, Eng 0500-0700), rated 54554 at 0655 in Herstmonceux; WYFR via Okeechobee, USA **7.355** (Eng 0600-0800, also to Africa) 34333 at 0745 in Kettlewell; R.Polonia (Polish R), Warsaw **7.285** (Eng 1700-1800) 34233 at 1702 in Newry; R.Slovakia via Velke Kostolany **7.345** (Ger, Eng 1800-1900) 34433 at 1800 in Colyton; Voice of Greece, Athens **7.475** (Eng, Gr 1900-1930) 45544 at 1912 in Northampton; R.Minsk, Belarus **7.210** (Eng?) 43444 at 1936 in Stockport; AIR

Stalbridge; Vatican R, Italy **7.250** (Eng 1950-2010) SIO 333 at 2008 in N.Bristol; DW via Sines? **7.130** (Eng 2000-2045) 44444 at 2023 in Storrington; R.Tirana, Albania **7.130** (Eng 2130-2200) 44444 at 2130 in Morden; V of Turkey **7.190** (Eng 2200-2245?) SIO 444 at 2200 in Co.Fermanagh.

Quite a few are beamed to other areas and some of them may be received here. They include R.Nederlands via Madagascar **7.120** (Eng to Africa 1730-2025), rated 55444 at 1858 in Freshwater Bay, loW; VOA via Botswana **7.415** (Eng to Africa 1900-2200) 43233 at 1945 in Liverpool; WHRI via Maine, USA **7.580** (Eng to N.America) 44444 at 0107 in Morpeth.

Many more broadcasts to Europe may be received in the 6MHz (49m) band. Those mentioned in the reports came from R.Japan via Skelton, UK 5.975 (Eng 0500-0600), rated 54544 at 0555 in Herstmonceux; R.Vlaanderen Int, Belgium 5.985 (Eng 0700-0730) SIO 433 at 0700 in Co.Fermanagh; R.Nederlands via Julich, Germany 6.045 (Eng 1030-1225) 43334 at 1130 in Dudley; R.Sweden via Horby 6.065 (Eng 1730-1800) 54444 at 1743 in Plymouth; Deutsche Welle (DW) via Julich? 6.140 (Eng Service) 44454 at 1840 in Liverpool; Sri Lanka BC via Skelton, UK 6.010 (Eng to Eur 1900-2000 Sun) 54555 at 1920 in Kettlewell; R.Finland, Helsinki 6.110 (Eng 1930-1945) 54444 at 1930 in Morden; R.Vlaanderen Int, Brussels 5.960 (Eng 1930-1956) 43334 at 1935 in Stockport; RAI Rome 5.970 (Eng 1935-1955) 44344 at 1940 in Newry: R.Canada Int via Skelton, UK 5.995 (Fr, Eng 1900-2200) 54444 at 2055 in Freshwater Bay, IoW; R.Austria Int, via Moosbrunn 6.155 (Various) 55555 at 2130 in Appleby; R.Japan via Skelton, UK 6.115 (Eng 2100-2200) SIO 444 at 2138 in N.Bristol; Deutschland R, Berlin 6.005 (Ger 24hrs) 55444 at 2217 in Northampton.

Also noted were some intended for other areas. They came from VOA via Sao Tome **6.035** (Eng to W.Africa 1800-2230), rated 42232 at 2038 in Colyton; R.Diff. TV Congolaise, Brazzaville **5.985** (Fr 1700?-2130?) 32223 at 2120 in Stalbridge; BBC via Sackville, Canada **6.175** (Eng to USA 2200-0500) 34433 at 2235 in E.Bristol; ORTM Bamako, Mali **5.995** (Fr 0555-0748, 1757-0000) 44444 at 2245 in W.London; BBC via Antigua, W.Indies **5.975** (Eng to C/N.America 2100-0800) 34433 at 2321 in Oxted; WHRI South Bend, USA **5.745** (Eng to N.America 2100?-1000) 55555 at 0042 in Morpeth.



The SINPO code is used for broadcast station reports, here is an explanation of the code.

Signal	Strength
5	excellent
4	good
3	fair
2	poor

barely audible

Interfe	erence
5	nil
4	slight
3	moderate
2	severe
1	extreme

Noise	
5	nil
4	slight
3	moderate
2	severe
1	extreme

Propa	gation
5	nil
4	slight
3	moderate
2	severe
1	extreme

Overall	Merit
5	excellent
4	good
3	fair
2	poor
1	unusable

Alinco DJ-X2 - Size Matters!

ALINCO

Faris Raouf finally gets his mits on the DJ-X2 question is was it worth the wait? Read on and find out.

hen news of the Alinco DJ-X2 first reached me some months ago my mouth instantly began to water. Why? Well, quite simply because it is the world's smallest wideband scanner, measuring a credit card-like 58mm wide and 90mm high, and a mere 15mm thick. What's more, unlike some other small scanners I could mention, it weighs just 85g, so not only will it easily fit in a shirt pocket, it won't make it sag down to the ground either.

Its diminutive proportions don't prevent it from having an excellent specification, though, the European version covering 522kHz to nearly 1GHz in a.m., n.b.f.m. and w.b.f.m. modes and having no less than 700 memory locations. Admittedly US users aren't so lucky, their version having two Government-imposed gaps in its coverage.

Unfortunately, just like the equally mouthwatering Icom IC-R3, whose specs have been

public knowledge for some time but has steadfastly failed to make an appearance, I've not been able to physically get my hands on the DJ-X2 until now. The question is, was it worth the wait?

In The Box

My review unit came in two boxes. One contained the scanner itself, which is quite well built but nevertheless just a tad plasticy in its feel, plus a 175mm helical antenna, a reasonably well-written user manual, an earphone and an initially mysterious black plastic box. The other box contained nothing more exciting than a hefty mains power supply.

The black plastic box, which Alinco call a battery case, initially had me worried. This has space for three AA-sized cells in it, is the same height and width as the DJ-X2, but nearly twice as thick, and is designed in such a way as to attach to the back of the scanner.

At first I thought Alinco had pulled a fast one, and that this box had to be attached to the scanner in order to use in without the power supply. But in reality, this couldn't be further from the truth - the DJ-X2 has its own built-in Lithium Ion battery pack, which can power it for hours on end, and the battery slots in the black box are only there to provide a way of powering the scanner in an emergency. You will have to attach the battery case to the DJ-X2 when you want to charge its

built-in battery, though, as it is where the charging electronics for the scanner are located.

Controls & Connectors

Being so small, there isn't room for too many controls and connectors on the DJ-X2. On the top are a 2.5mm earphone jack, an on/off switch and an SMA antenna connector. For those of you unfamiliar with SMA connectors, these look like miniature versions of the 'F' connectors seen on satellite receivers and are proving popular with manufacturers of compact radio equipment. They prevent you from attaching standard antennas without buying an adapter, but do save a great deal of space.

The left hand side of the scanner has only two controls. One is an Up/Down control that lets you change scan directions, move up and down in frequency, or select from various options shown on the scanner's display. The other control is a simple slider that allows you to select between internal and external power sources, in other words, between its built-in Lithium Ion battery or standard AA size cells in the battery case if you have it attached. Talking of the battery case, the electrical connection between this and the DJ-X2 is dealt with via a special connector at the back of the scanner.

Although all the controls and connectors I've mentioned so far are vital to the operation of the DJ-X2, the majority of its controls, along with its backlit



l.c.d. panel and a tiny speaker, are on the front of the unit. As you can see from the pictures, there are only eight buttons here in total, all of which take the form of a simple membrane switch. Each of these has at least two functions, and for all but one of the buttons the primary function is printed in yellow above the button and a secondary function marked in white below it.

Accessing a secondary function is usually a matter of pressing the FUNC button before any of the other buttons. The exception to this rule is the FUNC button itself, which doubles as an Enter key and, if pressed and held for a few seconds, a keypad lock button. Pressing and holding this button for a few seconds again unlocks the keypad. Some of the buttons also have tertiary functions which are accessed by pressing them multiple times, with or without pressing the FUNC first.

Before I go on to describe what the scanner can do, I'd better say a few words about the DJ-X2's display. This may be small, but Alinco have managed to pack a lot into it by using a totally custom design. There are six digits plus a decimal point and three special '75', '50' and '25' segments to display the frequency, a nineteen-section vertical signal strength bar and a.m., n.b.f.m. and w.b.f.m. mode indicators, for example.

And, amongst several other things, the display also has indicators to tell you when the battery is low, when the scanner's attenuator circuit has been enabled, and which bank and channel number is currently in use. What's more, when using the Up/Down button to adjust various settings, pseudoalphabetic characters denoting the setting in question are shown along with its current numeric value on the part of the display normally reserved for the frequency read out.

Two such settings are volume and squelch. Pressing the VOL/SQL button once displays 'uol' (vol) on the display, followed by a number from 0 to 20 representing the current volume setting. This can then be adjusted using the Up/Down key. Pressing the VOL/SQL button again displays '59L' (sql) followed by a number from 0 to 5, which can be adjusted as before. Only five squelch settings is a bit limiting in theory, but in practice it isn't so bad, at least on a scanner like this.

Eight Keys & No Numbers

You can't have failed to notice that with just eight keys, none of which have numbers on them, entering a frequency on the DJ-X2 is not a simple prospect. Indeed, directly entering a frequency is impossible and the only way to get even close to a particular frequency is to press the 10 or 1MHz buttons then use the Up/Down button. This will move the scanner's receive frequency in 10 or 1MHz increments, from whatever is currently displayed, up or down towards the one you want.

Once you are close, you can set the exact frequency you want by scanning up or down to the frequency you want using the DJ-X2's SCAN function and the Up/Down button. This SCAN function is identical to those found on other scanners, zipping through frequencies according to a chosen step size until you either stop it manually or a signal strong enough to open up the squelch circuit is found.

By default, the frequency steps used when

using the SCAN function are selected automatically for you based on a pre-programmed band plan. You can manually select a step size, though, from options of 5, 6.25, 8.33 (yes, 8.33kHz step sizes are supported!), 10, 12.5, 15, 20, 25, 30, 50 and 100kHz.

This manual override is a good thing too, as I found some of the scanner's automatically chosen step sizes to be wrong for the part of the spectrum I was listening to at the time. The receive mode, a.m., n.b.f.m. or w.b.f.m., is also automatically set for you, but again can be manually set using the MODE function as long as the STEP function is not in automatic mode. An alternative way of finding

your way to a particular frequency is by using the scanner's Program
Scan mode. This continuously scans between two user-defined frequencies, of which 20 linked pairs can be stored in the scanner.
Unfortunately, setting this function up is really quite long-winded, as you need to enter the upper and lowed edge frequencies somehow, and the only way to do this is to follow the long-winded method I've described above in the first place.

However, once you've set up one or more pairs, you can at least access them very easily, and if the frequency you want to listen to lies between these, you can at least use this function as a stepping stone to get to your target frequency.

Memory Matters

Once you have found an interesting frequency using the SCAN function, you can write it into one of the DJ-X2's 700 memory locations. These are split into

AA adaptor/charger.





Alinco DJ-X2 - Size Matters!

Specifications:

Frequency range: 522kHz to 999.995MHz

Modes: a.m., n.b.f.m., w.b.f.m.

Steps: 5, 6.26, 8.33, 10, 12.5, 15, 20, 25, 30, 50 and 100kHz

User memories: 700

Size: 58 x 90 x15 (WxHxD) mm

Weight: 85g

ten banks of 70 channels.

To store a frequency, you first need to select a bank using the BANK function. You do this by pressing the FUNC button followed by the 1MHz/BANK key, which selects BANK 0. Each subsequent press of the same key steps through all the banks and then finally back to 0 again.

The channel within the bank you have selected can then be moved through using the Up/Down key. Once you have homed in on the bank and channel you want to store something in, the final step is press the V/P/M/MW button. Banks can then be scanned through individually, or you can have the scanner scan through all or only some of them. Individual channels within a bank can also be skipped during scanning if need be.

A similar method to that used to store frequencies within banks also allows you to program up to 100 search pass frequencies, eight priority scan channels, and the twenty Program Scan edge frequencies I mentioned before.

Additional Functions

As well as everything I've described so far, the DJ-X2 also has three other features worth mentioning - a bug detector mode, a descrambler mode and a Preset mode.

I'm at a loss to explain why Alinco decided to put the bug detector function in this scanner, as it isn't very useful. This is primarily because it can only find listening devices transmitting on frequencies that you've already stored in one of its memory channels. You'll also have to be close to the device in order to find it. In any case, I couldn't even manage to activate the bug detector mode, no matter how hard I tried.

In contrast to the bug detector mode, the descrambler function may actually prove very useful for some people. This won't descramble truly encrypted transmissions, but does allow you to hear transmissions scrambled using frequency inversion techniques.

Finally, Preset mode allows you to quickly access three non-adjustable edge pairs pre-programmed into the scanner. These cover a.m. radio, f.m. radio and broadcast TV bands. However, I heard little in the TV band, and certainly no TV audio transmissions when I was reviewing the scanner, despite being within sight of London's main TV transmitter at Crystal Palace.

In Use

The first thing I noticed when using the DJ-X2 was how tinny the audio quality was as a result of the tiny speaker fitted in it. Plugging in the earphone helped enormously, though, and can also help make you use the DJ-X2 even more discreetly than its small size already allows. This is not just because

it prevents anyone nearby hearing what you are listening to, but also because those fiendishly clever people at Alinco have designed their scanner in such a way as to allow it to use the earphone's cable as an antenna if required. This means

you can use the DJ-X2 without its normal antenna if need be, though obviously it won't be quite as sensitive. And since it isn't that sensitive to start with, this could be a problem in some circumstances.

The DJ-X2 had absolutely no problems receiving strong local transmissions, though, and I have to say that its h.f. reception wasn't too bad at all, whether you use the external antenna, the earphone wire, or the scanner's handy built-in rod antenna.

My Opinion

Even if it were the most powerful and sensitive receiver on the planet, there's no getting away from the fact that the DJ-X2 is something of a nightmare to program and use, mainly due to its lack of a quick frequency entry method. You could argue that there isn't room on such a small scanner for a full numeric keypad, and that some other small scanners have the same problem. I'd have to agree with you on these points, but Alinco could have come up with another way of entering frequencies, such as allowing you to scroll left and

right through the frequency display somehow, then alter each digit individually using the Up/Down button.

The bottom line, then, is that the DJ-X2's tiny size is its only real advantage over similar-priced competitors. For some this will be more than enough reason to buy it, though, and if you do, you won't be disappointed - Alinco has, on the whole, still done a good job of cramming a great deal of scanner into such a small space without it costing the earth.

Thanks to Nevada, Unit 1 Fitzherbert Spur, Farlington, Portsmouth PO6 1TT, Tel: 023-9231 3090, www.nevada .co.uk for supplying me with the review unit.

The DJ-X2 costs £239.95 plus P&P.

A tad thicker with the AA adaptor fitted!



Lowe Europe HF-350

nd still they keep coming; the receivers that is. Half way through my scribblings about an American receiver from the sixties, I was asked by the Editor to take a look at another American receiver, but this time one which is right up-to-date. I first saw mention of a receiver called the Palstar R30 in Monitoring Times sometime in the last century; 1999 that is, and followed the web site given in the review only to find that it was directed to Nevada Electronics right here in England. Not much information was available, but we popped in a request for a review sample and it finally turned up in June this year, not from Nevada, but from Lowe Electronics. Strange but true, and before trying to explain how an American manufactured radio turns up with a Lowe badge on it, let's take a look at the receiver itself.

The HF-350 is a neat looking little receiver with a front panel about the same height as the Lowe HF-150 but wider, and deeper from front to back. Construction is typically American with the outer case being formed from two 'U' shaped sections which mate together at ninety degrees to make a simple but effective box. One of the advantages of making a case this way is that removing the top cover exposes not only the upper surface of the printed circuit boards inside but also gives easy access to the sides as well, making servicing and alignment, should you ever need it,

particularly easy. The material used throughout the metalwork is heavy gauge hard aluminium, with unpainted surfaces finished in that golden green sheen which characterises

American equipment. If you have ever taken a look at the ARRL Handbook and admired the metal finishes in the internal photographs of constructional projects, you will know what I'm talking about. I've never seen the same finish on European metalwork: perhaps someone will tell me how it's done.

Plain Wrapper

The front panel follows the American design approach, being completely flat without the sometimes fussy plastic mouldings found on other equipment, and the control layout is simple and very effective. The main tuning knob follows the Austrian government and some 80m nets in being set to the far right, with two dinky press buttons even further to the right which allow the user to step up and down in frequency in 1MHz steps, and also to step up and down the memory channels Short Wave Magazine, August 2000

when in memory mode. The frequency display uses my favourite black digits on a pale orange background when back illuminated, and Palstar have thoughtfully provided a rear panel press button to turn off the illumination, leaving black digits on a grey background. One reason for this design touch is that the HF-350 has the facility for the user to fit ten AA size cells in an internal battery pack so that the receiver can be used as a portable. Under these conditions, turning off the backlight gives a useful saving in current consumption. I measured the standing current of the receiver under no-signal conditions and a 14V d.c. supply as 250mA, with the dial illumination adding a further 130mA to this when switched on. The battery holder provides for ten cells, which would give a supply of 15V using alkaline cells and 12V using rechargeables. No provision is made for charging cells when fitted, so these would have to be taken out and re-charged in an external mains powered charger - pity - because that would have been a really useful feature. One very good point is the method of retaining the cells in the battery pack by a substantial metal strap rather than the usual bit of Velcro tape. This is one receiver in which you can be sure the batteries stay in place no matter how badly it's shaken about.

The operating frequency is shown in six digit format with a decimal point to indicate the 100Hz digit. Most professional h.f.

John Wilson reviews the newcomer HF-350 after a seemingly long absence of new h.f. receivers to the market.

WHITHING,



frequencies in kHz, but Short Wave Magazine have an Editorial policy, which changes all my frequencies to MHz. (It's actually an ITU convention that we use John - Ed.) When did you ever hear an aircraft calling Shanwick on "eight point eight six four", rather than "Eighty eight, sixty four"? The HF-350 is right as far as I am concerned. Under the frequency display are four push buttons which control memory store and recall, mode selection, r.f. attenuator selection, i.f. bandwidth and a.g.c. decay time constant, whilst to the left of the display are three l.e.d. indicators for a.m., l.s.b. and u.s.b. The only other control on the front panel is the a.f. gain which also carries the power on/off

Lowe Europe HF-350



switch. The signal strength meter is a good honest moving coil analogue unit calibrated in the traditional short wave fashion, and also back illuminated, whilst the headphone jack immediately below it is also an equally good honest quarter inch socket but appears to be mono only, because plugging in a pair of stereo headphones (which most people use these days) resulted in audio in one ear only, surely an oversight on the part of the manufacturer.

The rear panel carries the usual concentric power connector for external 12V d.c. supply, the SO-239 antenna connector, an external speaker jack (quarter inch mono, rather than the 3.5mm mini jack often used these days), a mute phono socket which will put the receiver into standby when shorted, a second phono socket which provides a fixed level audio output for tape recorder or other external use, a red push button for turning off the display and 'S'-meter backlight and a slide switch for selecting phantom power for an active antenna. A single fuse holder carries the protective fuse for the internal battery pack; let's face it, you wouldn't want the kind of fire a shorted NiCad pack can produce, and that's about

it, all very straightforward and obvious; but how did the HF-350 perform when switched on?

Off We Go

Connecting a 12V d.c. supply (which will be supplied with the UK model) and turning the audio gain control clockwise lights up the frequency display and you can start listening. Only one 50Ω antenna connector is provided and no provision has been made for higher impedance feeds, although so many listeners use an external balun (I dislike that name for a simple transformer) that a separate high impedance input is probably not necessary. I poked in my balun fed wire and started tuning around. The tuning control feels a bit dead because of the lack of any weight

to the knob, but its free running and moves easily with the little finger dimple for fast tuning. The smallest tuning increment is 20Hz, and there is the expected automatic speed up as the knob speed reaches a critical point. A very good feature is the way that the tuning increment can be increased to 100Hz by pushing the tuning knob in until a slight click is felt. This is a really neat idea, and works very well indeed. I wonder why no-one has done it before? The labelling of the tuning knob as '20Hz/500Hz' is a bit misleading, but it's true since the auto speed up from the 100Hz increment takes you to 500Hz. This still may sound slow, but because you have 1MHz up/down buttons to shift around quickly you can soon tune across each 1MHz band at 500Hz increments. Despite the lack of keypad entry, the HF-350 is very easy to tune on to frequency, and the 20Hz fine tuning steps are perfectly acceptable for even data signals.

A single step r.f. attenuator is fitted and selected by a front panel push button. The attenuator step is 10dB, which is a good choice bearing in mind the excellent r.f. performance of the HF-350 (see later).

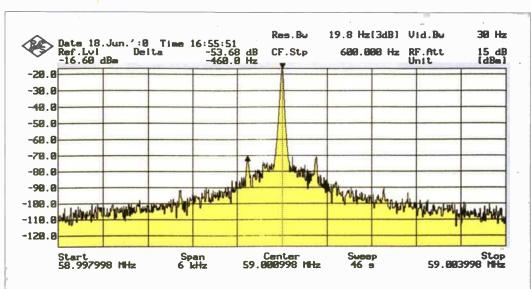
Mode selection from a.m./l.s.b./u.s.b. is by single push button stepping through a carousel, with the mode in use being clearly shown by a line of l.e.d.s

> beside the frequency display. No provision is made for synchronous a.m., but receiving a.m. as s.s.b. is almost as good, and the sideband switching is arranged so that the receiver stays on the correct frequency all the time. The i.f. filtering has two bandwidths provided, and the familiar Murata (or equivalent) ceramic filters are used, having nominal bandwidths of 2.5 and 4kHz. Note that the Palstar R30 US home market version of this receiver has 2.5kHz and 6kHz filters fitted, which would be less satisfactory for European



Fig. 1: HF-350 synthesiser

spectral purity.





COMMUNICATIONS

MAIL ORDER: 01708 862524

NEXT DAY DELIVERY TO MOST AREAS, £10.00.

QUALITY USED EQUIPEMENT

YAESU FRG-100



£299.95

Icom IC-R72	VGC (240V)	£329.95
HF-225	Incls FM AM synch.	battery
	pack/keypad	£249.95
HF-150	VGC	£199.95
Target HF-3	As new	
DX-394	Immaculate	£109.95
Sonv SW-100E	As new	£99.95
Garmin GPSIII		£199.95
Garmin GPSIII	+ As new	£289.9
MFJ-784B	DSP filter	
VC-20		



AOR AR3000A

£499.95

AR5000	State of art receiver	£999.00
IC-8500	Immaculate condition	£999.00
IC-R7100	As new	£599.00
IC-R7000	VGC	
PCR-1000	As new	
PCR-100	As new	
Winradio WR-1500E As new		
BC-9000XLT	VGC	
PRO-2042	As new	
MVT-8000	As new	



IC-R10

AR8200

MVT-7000

IC-R2

DJ-X10

AOR AR8000

£189.95

MVT-7100 As new.....£149.95 MVT-3300 As new MVT-9000 As new...... 25-1300MHz £129.95 VGC Frequency 66-990 with gaps £99.95 Comtel 214 As new£229.95£299.95 As new..... £129.95 As new.....£199.95

THE SHORT WAVE ACCESSORIES SPECIALIST



Q-TEK WIRE CYCLOPSE

short wave receiving antenna. Doesn't your short wave receiver

deserve something better than just a simple long wire? Well, here it is - the wire Cyclopse. A unique ready to go antenna system that works from 0-30MHz. The antenna is centre fed with coax (supplied) and incorporates six tuned coils for optimum reception. The system also incorporates an anti-interference balun and comes ready assembled for immediate use. At only 15.5mtrs (51ft) long it will certainly fit most gardens. (Mounts horizontally down garden). Includes 20m coax lead with PL-259phugs.

INTRO PRICE £59.95 P&P £8.50



RECHARGEABLE ALKALINE CELLS

THE VERTICAL CYCLOPSE

This new short wave listeners antenna was initially made specifically for one of our commercial customers but we felt the general public would find it of great interest. At only just over 7 feet high this vertical short wave receiving antenna will give amazing results from 0.2-30MHz and thanks to its commercial construction you simply errect it and away you go. Length 7'6". Coax supplied: 20m with PL-259 plugs. SSP £129.00.

INTRO PRICE £69.95 P&P £8.50



ROYAL DISCONE

(Stainless steel)

Frequency range: receives 25-2000MHz, transmit 6/2/70/23cm, connector N type. High sensitivity with an amazing range of transmitting frequencies. Comes complete with mounting hardware & brackets. SSP £49.99.

SPECIAL OFFER

£29.95 P&P £8.50



SCANMASTER

Boost reception of your scanner with this pre-amp. 25-1500MHz, variable gain, band pass filters. (Up to 20dB gain). £69:95



SPECIAL OFFER

£49.95P&P 4 1.50

GLOBAL AT-2000

REGULAR-GAINER RH-770

BNC 21cm flexible whip that is ideal as replacement

OUR PRICE £14.95 P&P £1.50

SUPER-GAINER RH-9000

BNC 40cm flexible model for the ultimate in gain.

OUR PRICE £19.95 P&P £1.50



THE PURCHASED 2 for £7.50



COMMUNICATIONS

VISA NEXT DAY DELIVERY TO

MOST AREAS, £10.00.

MAIL ORDER: 01708 862524



artner! * Fully digital vorld receiver * FM/ MW/SW * Covers all short wave broadcast/ medium wave plus FM stereo (on headphones)

* Programmable

memories * Digital local + world clock * Sleep timer + alarm function

* 1kHz tuning for short wave * Auto scan * Short wave guide book included. RRP £79.95

HALF PRICE £39.95

Once they've gone they've gone

SONY SW-100



- mode SW receiver
- ★ Station presets for 50 frequencies * Single side band system
- * Synchronous detector * Tuning in 100Hz +

1kHz steps ★ Includes

compact antenna/stereo earphones/carrying case RRP £229.95.

SPECIAL OFFER £129.95

P&P £10



32111952111 2173-313

* Portable SW receiver with built-in cassette deck * 54 memory presets * Continous

coverage 150kHz-30MHz (all mode) ★ SW tuning in 1kHz steps * FM coverage 87.5-108MHz.

SPECIAL OFFER £139.95

P&P £10

Selv105elv1 2113-909

A superb performance portable/base



synthesized world receiver with true SSB and 40Hz tunning for ultra clean reception. The same radio is sold under the Roberts name at nearly twice the

price. Other features include RDS facility, 306 memories and FM stereo through headphones. The ATS-909 represents superb value for money.

ONLY £129.95

Optional deluxe stereo/mono headphones for short wave portablesonly £7.99 P&P £2

REALISTIC DX-394



performance SW receiver * 0.2-30MHz (all mode)

* Selectable tuning steps (down to 100Hz)

- **★ 240 or 12V ★ Digital S-meter ★ Attenuator**
- ★ Key pad entry ★ 160 memories
- ★ Clock/timer ★ Noise blanker
- ★ Limit scan ★ Tape output Was £199.00

SPECIAL OFFER £149.95

The AR-5000 advances the frontiers of performance providing excellent strong signal

handling, high sensitivity and wide band coverage. Covers 10kHz-2600MHz.

THE PROFESSIONALS CHOICE SPECIAL OFFER

£1299.95

AR3000A SDU5500

Special offer£679.00 Special offer£799.00

YAESU FRG-100



This is a high performance communications receiver providing general coverage

reception in CW, SSB, AM and FM modes from 50kHz- 30MHz. Micro processor control of major functions permit ease of operation and features that both new and seasoned short wave listeners will appreciate, at an affordable

ONLY £349.95

(Optional FM unit £35.00)

ICOM IC-8500



generation" technology brings you super wide band, all mode

coverage from 0.1 to 2GHz. It's a professional quality comminications receiver with versatile features from high speed scanning to computer control. The IC-8500 covers a wide frequency range continously from 0.1 to 2000MHz with 10Hz resolution while maintaining a high receive sensitivity. (Includes PSU)

SALE PRICE £1199.95

ICOM IC-R75 The short



 Synchronous AM detection PC control capability

Buy one this month and we'll give you a free DSP unit & power supply worth over £100.00

*** WRTH gave it 4 star rating

OUR PRICE

wave receiver

0.03-60MHz

for the true

enthusiast.

(all mode).

£625.00

FAIRHAVEN RD-500VX+



0-1750MHz, all mode, fully featured. We have had this unit independently tested & compared to other radios priced at around £1500 and in our opinion this is the best there is. Incl's optional PC control kit. Buy yours before the price increases. New RRP £899.00

OUR PRICE £799.00

AOR ARDZ ACARS/NAVTEX decoder.



RRP £349.00. Save an incredible £100.00 this month!

SPECIAL OFFER

£249.00

ICOM PCR-1000



Bring another world to your computer. The PCR-1000 connects externally to your computer and

offers exceptional receiver performance. 0.5-

1300MHz (all mode). Includes SSB, £319.00.
UK's LOWEST PRICE £269.00 Optional DSP unit£79.95 UT-106

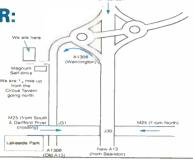
SHOWROOM & MAIL ORDER:

Unit 1, Thurrock Commercial Park. Purfleet Industrial Estate, London Rd,

Nr. Aveley, Essex RM15 4YD TEL: 01708 862524

FAX: 01708 868441

Open Mon - Fri 8am - 4.30pm. Sat 8am - 1.00pm



W. MIDLANDS SHOWROOM Unit 1, Canal View Ind. Est., Brettel Lane. **Brierley Hill** W. Mids. DY5 3LQ

> Open Mon-Fri 9.30-5pm. Sat 9.30-2pm NO MAIL ORDER TO MIDLANDS BRANCH



MVT-2100EU

Wideband hand-held scanner covers 500kHz-1650MHz. (All mode). Includes nicad/car charger/charger/antenna. Extremely user-friendly hand-held reciever with outstanding performance unmatched by its

SPECIAL OFFER

MVT-9000MkII Hand-held scanner£319.95 Soft case for 7100EU/9000 - specify......£19.99



MOTOROLA

★ Typically up to 3Km range dependent upon terrain * Large, easy to read LCD screen with user-friendly icons ★ You choose who to talk to and select from 300 channel settings * Rugged and stylish

design - choose from yellow or blue * One button operation - easy for adults and children to use, simply push to talk.

ONLY £69.95 or 2 for £129.00

AR8200

portable offered so much. * Covers 530kHz-2040MHz (all mode) * Computer control caperbility * 8-33kHz steps for the new airband spacing * Reaction tune caperbility * Includes nicads/charger/antenna and car lead.

SPECIAL OFFER £395.00

AR8000 Wideband scanner£249.95 Yaesu VR-500 Wideband scanner£249.00



JUMBO WALL/DESK CLOCK.

- Wide screen/2" digit
- time display Barometer
- Calender
- Temp
- Auto RF synch clock from Rugby



RADIO CONTROLLED CLOCK.

- 12/24hr alarm function
- Auto clock from "Rugby" RF signal

 Alarm function



Miniature wideband hand-

ICOM IC-R2

held scanner covers 0.5-1300MHz (AM, FM/WFM). Search banks memories and many more features.

 $\pounds 129.00$



IC-R10 Wideband scanner£249.95





COMTEL

Palm sized dedicated airband scanning receiver. Covers airband 108-136.975MHz VHF 136-180MHz with 99 memories (AM/FM).

ONLY £59.95

Optional batteries + charger £13.99.

1MHz-2.8GHz frequency counter includes nicad/charger and soft case.

ONLY £99.95



Techtoyz micro counter£69.95
Opto Mini Scout 10MHz-
1.4GHz£139.00
Opto Scout (400 memories)£319.95
Opto CD-100 multicounter£349.95

GARMIN GPS SYSTEMS STREET PILOT UK



latacard. PC interface able, 12V adaptor, UK



terface cable, cigarette lighter adaptor, portable

SPECIAL OFFER	649.00
Garmin Street Pilot colour	£549.00
Carry case for Street Pilot	
8 meg-mem + mapsource CD	£139.95
16 meg-mem + mapsource CD	
Mapsource CD	
8 meg data card	£69.95
16 meg data card	20 003

899-12 NAVIGATOR



(now with 24 hour battery life) 12 channel receiver. Includes:- UTM, ordanance survey, waterproof to IPX-7 standard).

> SALE PRICE £129.95

ઉસરામામાં ઉછ્કામ છૂડાક



or 13.8V, this compact navigational system gives detailed maps of the UK and Europe. Supplied with data

lead and free on-board maps.

SALE PRICE **£329.95**

Active Magmount antenna Only£39.95 Cigar power lead

ઉત્પરાતાના કારકાર કામમામાત



First combination GPS, altimeter and electronic compass in one small box.

SALE PRICE

Emap

Special offer....£109.95 Special offer....£199.95

Lowe Europe HF-350

... continued from page 18

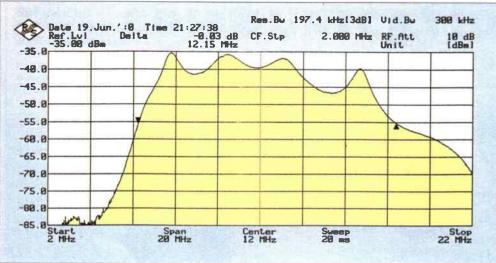


Fig: 2: HF-350 8-16MHz r.f. bandpass filter response.

listening, and the change of specification has presumably been brought about by careful specifying on the part of the European importers. Filter selection is again by simple push button, but no indication is provided to tell you which bandwidth is in use. However, more careful thought has also gone into ensuring that if you select the a.m. mode, the 4kHz filter is used, whereas selecting l.s.b. or u.s.b. automatically selects the 2.5kHz. Good design thinking in evidence. The ceramic filters work well and provide good audio response with adequate adjacent channel rejection.

Well Matched


The a.g.c. system has two decay time constants, again selected by a single push button, and these seem very well matched to the reception modes provided. The longer decay has a smooth restoration of gain and is easy on the ear, without any of the unexpected spitting noises produced by some other receivers. All in all, the HF-350 is a

totally straightforward h.f. receiver with all the easy familiarity of a close friend. I did find the memory function initially baffling because I was working without any kind of instruction manual but the European distributor, Hans Doeven, FAXed me a draft manual from Holland which told me what I wanted to know and revealed that the memory entry and recall system was actually quite simple. The reason for operation being baffling was that the HF-350 has perhaps carried simplicity a little too far. How was I to know that pressing the main tuning knob was part of the memory system? So how does

A very respectable 100 memories are provided, each one storing frequency, mode, r.f. attenuator setting, a.g.c. time constant and i.f. filter bandwidth just like the expensive receivers. Let's take memory entry as it usually happens in practice; you are tuning around and decide that you have found a frequency you wish to store for future listening. Press and hold the MEM button for two seconds or longer and the display changes to showing memory channel. The channel number shown will be flashing, to indicate that this is the first available empty channel, and a second short press on the MEM button will enter the frequency to which you are listening into that channel, and the channel number will then stop flashing. If after using the receiver for some time you have filled all 100 channels, you will find the flashing channel number with P alongside it to remind you that the memory is already Programmed. Pressing the MEM button briefly will over-write the data in the memory with that from the frequency to which you are listening, so press with care, its very easy to over-write existing channels. The difficulty with this procedure is once

in memory store mode, all you get on the display is the channel number, and you cannot ask the receiver what frequency is already in this channel. This means that you have to try and remember what you last put into each memory so as to avoid over-writing a favourite frequency without realising it.

Oddly enough, if you are in normal listening mode and you press the MEM button briefly, the receiver goes into memory recall mode and you can choose to step through the numbered memories by channel number, or press the main tuning knob once and the display will then show you the memorised frequencies and you can step through the memories with the frequency shown for each one. Its a real pity that the same facility wasn't included in the memory store mode as well, because it would have been a really useful feature for the user. One further slight niggle which was also brought up in the US



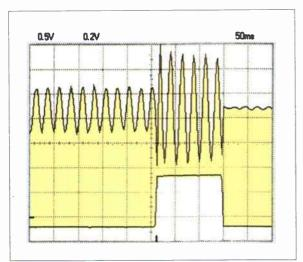


Fig. 3: HF-150 a.g.c. performance, 8dB audio change for 60dB r.f. change.

Monitoring Times review of the Palstar R30 is that the MEM button and the MODE button are next to each other, and if you dive for the MODE button its all too easy to hit the MEM button instead, which then loses the frequency to which you were listening and dumps you on to the frequency stored in whatever memory was selected before you foolishly hit the button. Even knowing this could happen, there were a few choice words when time and again I hit the wrong button and lost my frequency and had to go through the whole business of re-tuning to the lost station.

However, tuning around with the HF-350 revealed it to be a very pleasant receiver to use apart from a slight grittiness to the audio. The tuning rates were well chosen for all types of listening, and the provision of a fixed level audio output at about 150mV r.m.s. made recording and testing easy to carry out. The r.f. performance was well up with the best of receivers in the class, and reminded me so much of the way that Drake receivers have always performed with smooth grace under all conditions.

Measured Performance

I started with the usual simple sensitivity measurements which are given as the level in dBm required for 12dB SINAD using an unmodulated carrier for s.s.b. and c.w., and carrier modulated to a depth of 60% by 1kHz in a.m. Simple rule of thumb for those accustomed to thinking in microvolts: -107dBm is one microvolt; -117dBm is 0.3µV (actually 0.316 if you want to be pedantic).

Frequency (MHz)	Mode	Bandwidth (kHz)	Sensitivity (dBm)
27.200	u.s.b.	2.5	-112
27.200	a.m.	4	-103
14.200	u.s.b.	2.5	-112
14.200	a.m.	4	-103
8.500	u.s.b.	2.5	-111
8.500	a.m.	4	-103
0.900	a.m.	4	-105

Now this is very respectable, and what struck me during the sensitivity tests was how quiet the receiver seemed to be. This usually indicates well planned gain distribution in the design, and also suggests low-noise front-end performance. I wasn't

wrong; the HF-350 3rd order intercept point measured at 14MHz with 20kHz signal spacing was +17.5dBm, with a dynamic range of 95dB. That in itself is excellent, but the other striking feature was the cleanliness of the synthesiser. I have mentioned before that it can sometimes be difficult to pick out and measure the weak third order product among the forest of birdies produced by close in spurii from the synthesiser, but no such problems with the HF-350; the wanted product was there in the clear something I normally find only with crystal conversion mixers. I took a peek at the spectral purity of the synthesiser, and although there are two low level spurs at ±450Hz from the wanted signal, and allowing that the noise floor is higher than you would get from a crystal, there are no other obvious discrete signals in

the noise to cause the multiple birdies one finds in other receivers. See Fig. 1.

Formal reciprocal mixing measurements were carried out and confirm that the HF-350 meets a high standard in this respect:

Spacing from wanted signal (kHz)	Reciprocal mixing ratio	dBc/Hz
5	80	-114
10	94	-128
20	95	-129
50	101	-135
100	102	-136

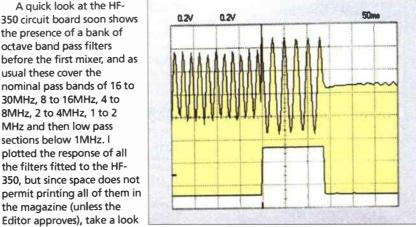
Although the ultimate noise floor at wider spacing does not fall to the levels achieved by semiprofessional receivers, the HF-350 nevertheless compares very favourably with receivers in its category.

Finally, my tests on second order intercept point which reveals how the receiver will perform when subjected to large signals several MHz away from the operating frequency. To remind you of the method, I use two clean signals at 6.5 and 7MHz looking for the second order product with the receiver tuned to 13.5MHz (the sum). Receivers with tuned preselection before the first mixer perform very well in this test, usually having a second order intercept point of +80dBm, but the HF-350 produced a kind of in between result, showing a dynamic range of 84dB and a second order intercept point of +42dBm. Don't get concerned, this is better than receivers having no front-end preselection at all, such as the baby Lowe HF-150, and shows that there must be some front-end

filtering. A quick look at the HF-350 circuit board soon shows the presence of a bank of octave band pass filters before the first mixer, and as usual these cover the nominal pass bands of 16 to 30MHz, 8 to 16MHz, 4 to 8MHz, 2 to 4MHz, 1 to 2 MHz and then low pass sections below 1MHz. I plotted the response of all the filters fitted to the HF-350, but since space does not permit printing all of them in the magazine (unless the

Continued on page 25...

Fig. 4: HF-350 a.g.c. performance showing frequency shift on amplitude change. Audio level change of 2.5dB for a 60dB r.f. input



Introducing the new Lowe HF350



SPECIFICATIONS

Sensitivity

AM 2nV 100kHz-2MHz SSB 1µV AM 1.5μV 2MHz-30MHz

SSB 0.5µV

Selectivity 8kHz BW 45MHz 455kHz (AM) 2.5kHz 455kHz (SSB)

Dynamic range >90dB @ 10kHz from frequency >105dB @ 100kHz from frequency

Spurious response

45MHz >65dB reject @ 455kHz > 90dB rejection

Frequency coverage

100kHz - 30MHz

Receiver system

Microprocessor controlled PLL tuning dual conversion superhet

Display

6 digit backlit LCD display Analogue S meter

Reception modes

Am, LSB, USB, CW

Rotary encoder, MHz button rate 20Hz - 100Hz slow and 100Hz - 500Hz fast per step

Intermodulation

Third order intercept @ 10kHz + 15dBm @ 50kHz + 20dBm

Frequency stability

+/- 20Hz per hour 15-50deg C

AGC range

0.5µV-500mV <2dB change Attack time <5 mS Delay slow <4 secs fast <0.5 secs

Audio

3 watts into 8 ohms 1% THD

Distortion

AM @ 60% mod <1% SSB <0.5%

4kHz filter @ 1kHz 5μV 20dB 500μV >50dB 5μV 20dB 500µV >50dB

Power supply

Quiescent current 300mA with lamps

Weight

1Kg (2.2lbs)

Dimensions 210mm W x 65mm H x 195mm D

100 memories selected with front panel encoder tuning knob or up/down MHz button frequency retained while

IF filters

All modes 2.5kHz or 4kHz operator selectable

RF attenuator

10dB

Controls

Tuning knob

Power on/off volume Mode Memory button Attenuator MHz up/down

Antenna inputs

500 ohm/gnd terminals **Audio outputs**

Ext speaker Headphones Record output line Mute line

Power supply

External 12-14V DC 2.1mm DC input jack

The new Lowe HF350 is a simple to operate receiver with excellent performance. It is based on an original American design with several important modifications European RF design specialists. The result is a receiver with very good strong signal handling capabilities using high performance ceramic filters to achieve selectivity. The front end has optimised band pass filters to minimise break through.

The tuning control changes speed as the knob is rotated faster, also pushing the control in changes between fast and slow tuning speed. There are 100 memories available which hold all settings such as mode, attenuator, etc. The receiver has been designed with the requirements of operating in Europe in an environment of high powered broadcast stations in mind.

It is very simple to use, and after a few moments experimenting with the controls you will be able to drive it without even opening the manual. All external connections needed are available on the rear panel, and the receiver can be run from internal batteries or an external 12V DC power source. It is ready for an active antenna, with a DC feed already available at the antenna socket.



Telephone (01629) 580800 for more details

REGULAR NEWS FEATURE GROADCAST PROJECT SPECIAL COMPETITION DSL REVIEW BOOKS SUBS PROMO

Lowe Europe HF-350

...continued from page 23

at the 8 to 16MHz response in

Fig. 2. You can see that the
lower frequency slope of the
filter is only 20dB down at about
6.2MHz, so my two test signals at
6.5 and 7MHz would not have been
completely rejected, hence the in between
second order performance, but I must again
emphasise that the HF-350 is much better than a
receiver having no filtering at all. Better still of course
would have been a bank of half octave filters as used
by JRC in the front-end of the NRD-345.

To be fair to the HF-350, I did the same measurement again using input signals of 6 and 4.1MHz, resolving the second order product at 10.1MHz, in order to place the input signals further down the input filter response, and as one might expect, the second order intercept point moved up to +64dB, with a dynamic range of 95dB. Just to place this in context, the Lowe HF-150 turned in a second order intercept point of +35dBm, some 30dB worse than the HF-350.

It was whilst using the receiver to tune around 8.3MHz that I noticed a strange gurgling sound which proved to be an internally generated band of spurious signals within the receiver. I investigated across the whole tuning range of the receiver and found quite a few very low level fast moving birdies but these were only apparent because of the very low background noise and didn't even move the S meter. However, there were just a few which appeared as \$5/\$7 carriers at 27.216, 26.360, 27.102 and 18.254MHz, with the gurgling sounds apparent around 4.127, 8.260, 12.446, 16.620 and 27.000MHz. Spurious signals of this kind are commonly encountered in synthesised receivers and I only mention them because of the curious flock of mad canaries sound around the latter group of frequencies. Once an antenna is connected they virtually cease to be of importance.

Previous comments on receiver a.g.c. performance prompted a regular reader to ask if it might be possible to measure the actual a.g.c. characteristics of receivers under test. In the past, this would have been done by looking at the a.g.c. line with a high impedance measuring instrument such as an oscilloscope, but in modern receivers there are often multiple a.g.c. systems and some of them are of course digitally derived. In order to keep to my objective of listening to a receiver as a potential purchaser and judging the overall effects from antenna connector to loudspeaker, I devised a test configuration in which I use a fast r.f. switch driven by a pulse generator having variable rise and fall times to apply a well defined pulse of r.f. to the receiver. Using this as a trigger into a dual channel digital storage system, and feeding the receiver audio output into the second channel allows me to directly compare r.f. input to audio output, and by arranging the switching so that I have a defined r.f. signal around the switch to start with, I can produce a signal which will step from, -90dBm to -30dBm, in other words a 60dB step in **Ef. level**, and look at the effects on the receiver audio.

I tried the technique first of all on the Lowe HF-150 and the results can be seen in Fig. 3. The lower trace shows the shape of the r.f. step, and you can see that the audio from the -90dBm signal steps up when the -30dBm signal appears and then disappears after the step as the a.g.c. hang time holds down the receiver gain. With longer time sweeps I hope to be able to show the receiver Short Wave Magazine, August 2000

recovery characteristics as well.
The results for the HF-150 show an 8dB change in audio for a 60dB change in r.f. The results for the HF-350 under the same test are shown in **Fig. 4**, and in this case there is

only a 2.5dB audio change for 60dB r.f. change, so in this respect the HF-350 is better. However, if you look at the frequency of the audio, you can see that it shifts lower during the r.f. signal pulse, and this is clearly audible in the loudspeaker. Presumable there must be some frequency pulling within the receiver, but in the absence of any circuit information I wasn't able to pursue this further. In real life it probably won't make the slightest difference to your listening, and when I tuned across the bottom end of 40m to see how strong c.w. signals might sound it was quite clear that it not only didn't matter but also reminded me what a very nice receiver the HF-350 was. Given a narrow c.w. filter option, the good r.f. performance and low background noise would enable it to compete with much more expensive equipment.

Speaking of i.f. filters, the *Monitoring Times* review mentioned a version of the Palstar R30 with Collins filters in place of the standard ceramic units, but I have no information on whether this option will be available in Europe. I must also remember that I did do my own 900/909/918kHz test during the r.f. measurements and the HF-350 performed rather better than some other higher priced receivers.

Final Analysis

The HF-350 (Palstar R30) carries its American heart on its sleeve, combining as it does all the virtues of simplicity, good r.f. performance, ease of use and some clever features such as the push to change on the tuning knob. It is designed and built with Appalachian honesty and will satisfy beginners and experts alike. You all know my liking for an r.f. gain control, which the HF-350 doesn't have, but nor do other receivers in the same market group. There is no noise blanker, but again this is not a serious loss for a general purpose receiver. However, even the nicest receivers have to compete for your favour in a harsh competitive environment, and we have the rather curious situation where the company whose name the receiver bears and which has suggested a selling price in the UK of £375 are also representatives for JRC and are selling the NRD-345 alongside the HF-350 at an astounding price of £399. This makes no commercial sense to me, particularly since the NRD-345 was launched with a £699 price tag; much more in line with the facilities offered by it, such as keypad frequency entry, RS-232 control, sophisticated operational flexibility and not least the JRC reputation behind it. The Yaesu FRG-100 is also present in this sector of the market place, so life is not going to be easy for the HF-350, despite its good performance. If you are looking for a new receiver and have £400 to spend, the choice is going to be quite tricky.

Nonetheless, congratulations to Palstar for reminding us of all the good receiver design which is clearly still there in America, and I recommend readers to go along and give the HF-350 a trial. And despite what I said at the beginning of the review about explaining why an imported receiver is being sold under a label which suggests that it is designed and made in the UK, who really cares?

Happy listening.

The HF-350 can be obtained from:
Lowe Electronics Ltd.,
Chesterfield Road,
Matlock,
Derbyshire DE4 5LE.

Tel: (01629) 580800 Fax: (01629) 580020 E-mail: info@lowe.co.uk Web: www.lowe.co.uk

Thanks to them for the loan of the review unit.

25

FIRST IN Amateur

Vaters & Stanton PLC 22 Main Road, Hockley, Essex, SS5 4QS

Fax:01702 205843 Enquires:01702 206835

For the very best Bargains & Secondhand Listings. Visit: Our large Web Site wsplc.com

Orders only Freephone 0500 73 73 88

Retail Mon-Sat 9.00 - 5.30pm Secure e-mail order: Via our web site General e-mail: Info@wsplc.demon.co.uk.



All OFFERS subject to availability

New 2000 sq. ft. Showroom

Products On Display

No clutter or cramped surroundings Air conditioned with plenty of seating 50 radios on permant demonstration New customer car park at front

We've created the UK's most spacious amateur radio showroom, with comfortable surroundings and plenty of space to sit down and try any radio of your choice. There are no compromises. Imagine sitting in comfort, with coffee and tea on call, and being able to play with whatever rig takes your fancy. Experience the widest range of accessories ever displayed. Browse through an amazing variety of items dedicated to radio communicatoions. There's only one truly dedicated Ham Store!

Scancat Has Arrived!



Virtual Receiver

Direct From USA

Keyboard Entry

Adds Features

Creates Logs

Views Spectrum





- * Unlimited memories
- * Spectrum scope
- * 100 scan bands
- CTCSS & DCS mode
- * Direct keyboard entry
- * Logging File * Personal data base
 - * Access import
- Voice recording
- (SE version only)

Scancat Gold 299.95 Scancat Gold SE £159.95 Programmes for PC Windows Send for details

The latest version of this software is now available for immediate shipment. YAESU



It has 400 channel memories, Automatic store and automatic sorting, Ultra fast scan rate, LCD backlight, 300ch per sec. scan rate, Data skip function, Supplied

adapter/charger and AA ni-cads.



A true all-mode scanner offering great performance on VHF and UHF as well as the short wave bands with SSB coverage. 1000 memories, alphanumeric display, band scope, and PC programmable option.

> Phone us £6.00 Car

SANGEAN

Badged up by Roberts at inflated prices Sold by us at prices enjoyed by European's.

Sangean ATS-818 Short -Wave Portable



SSB AM & Broadcast

A compact portable station covering Again, cheaper than the mode short wave to 30MHz, LW/MW and FM broadcast. There are 54 memories in which to store your favourite stations. Power is via 6 AA cells (not supplied). Mention this advert and we'll give you a free power supply. (offer ends 31/8/00)

Sangean ATS-818ACS

badged up in the UK by Ropberts! (Shades of the car industry here!). Like the ATS-818 but with built-in cassette recorder and AC power supply accessory. £159.95

Plus £6.00 Carr



BIG



AOR-3000A Receiver 100kHz - 2036MHz

The AOR-3000A goes on and on. It offers a wide frequency range at a very competitive price. Features include USB, LSB, CW, AM, FM * Fast 50 channels per sec search, * GaAsFET RF amplifier * Wide range of tuning steps from 50Hz * RS-232 port * 400 memory channels * Built-in clock * Channel pass feature * Back illumination * Rear whip antenna etc. Ask for leaflet.

pecial Offer

30kHz - 30MHz NASA HF-4E Receiver

Computer Compatible FREE Software Dis



This new receiver covers 30kHz to 30MHz and is designed for SSB, CW and AM reception. A much improved version of the Target HF-3, it is fitted with 2.6kHz SSB filter, advanced mixer design, backlighted display, active active antenna facility, and computer output. Included in the package is a software disk and 12V AC mains adapter Optional self-powered active antenna £59 95

Was £199.95

IC-R75 Receiver 30kHz - 60MHz

FREE AC PSU & DSP Unit

The IC-R75 has received rave reviews in the Amateur Radio Press. It's a very serious short wave receiver with coverage right up to the exciting 6m Ham Band. Features include USB, LSB, CW, AM, FM * 101 Memories * Super High Dynamic Range * Synchronous AM detection * Twin Pass band Tuning * Digital Signal Processing * Automatic Notch Filter * 101 Alphanumeric Memories * RF Gain/Squelch * Clock * Numeric keypad Attenuator * 2-level Pre-Amp * Scanning.



COM

YAESU FRG-100 Receiver 50kHz - 30MHz



The FRG-100 has stood the test of time. It offers full coverage of the short wave bands plus long wave and medium wave. It features, * USB, LSB, AM, CW, * 50 memories * 2 stage attenuator * Noise Blanker * Band Scanning * Memory Scanning * Dual Speed AGC * High and low impedance antenna inputs * Programmable steps from 10Hz - 1kHz * Optional Narrow Filters, PSU and FM board * BFO reverse for CW * Twin Clocks. Ask for leaflet.

0kHz - 32MHz AOR-7030 Receiver

Needing little introduction, this receiver has become a classic of design. Features USB, LSB, CW, AM, FM, * 100 Memories * Dual VFOs * Resolution to 10Hz * Clock and Timer * Variable Bandwidth * Wide Dynamic Range * Seamless Tuning using Single Loop DDS * Clear LCD Readout * Infrared Remote Controller * AC Power Supply. Send for leaflet.



Fairhaven RD-500VX 20kHz - 1.75GHz



This very wide range receiver offers a complete listener station in one package. Features include USB, LSB, CW, AM, FM, Video out * 5Hz step accuracy * Over 13,000 memories with 20 Alphanumeric Characters * Noise Blanker * Text Search * Pass Band Tuning * Stereo CW Reception * Notch & Peak Filter etc.

We Will BEAT Competitor's Prices On genuine UK Stock WSD C.COM GOOD ONE OF THE STOCK WSD C.COM

Yupiteru MVT-9000EU Mk2 100kHz - 1.99GHz Phone

Latest Mk2 Version

Here's your chance to purchase the latest scanning receiver from Yupiteru at an unbelievable price. Covering the complete radio spectrum from long wave to UHF, you have a complete station in your pocket. Features include NFM, WFM, NAM, WAM, LSB, USB, CW, * 7 Frequency steps * 1,000 Memories in 20 banks * 500 Pass memories * 10 Priority channels, * Band Scope display * Duplex receive function lets you hear both sides of the conversation * Fast tune function, * Built-in AM antenna * Dual frequency display * Fast keypad entry. * Rechargeable batteries, AC charger and helical antenna.

Phone





Probably the best value for money, it has stood the test of time and is very sensitive. Offers USB, LSB, CW, AM, FM, WFM, * 1,000 memories * 500 Pass channels * 12 Tuning steps * Fast scan speed * Rechargeable batteries, AC charger and telescopic antenna.

£179

Yupiteru MVT-7000EX 100kHz - 1.3GHz

The ideal scanner for those who are mainly interested in VHF and UHF listening. Features include, FM, WFM, AM reception * 200 memories in 10 banks * 20 steps per sec scanning * 6 Tuning steps * Good sensitivity * Supplied with rechargeable nicads and AC charger. Telescopic antenna included.



This wide range scanner is fitted with a data port for computer control. Features include USB. LSB, CW, FM, WFM * Programmable steps * 1000 memories in 20 banks * Alphanumeric display * Built-in AM antenna * 8.33kHz steps for air band * Rechargeable ni-cads, AC charger and helical



Bandscope * Noise Blanker * Wide range of tuning * alphanumeric Display * Real Time Band Same * Voice scan feature * Data output port * Programmable scanning * Ni-cad pack, AC



IC-R2

500kHz - 1309MHz

This palm size handy offers great performance. Offers FM, WFM and AM * Auto squelch * 400 Memories * 11 Tuning steps * CTCSS decode * Duplex monitoring feature * PC Programmable * Built-in attenuator * Priority

watch * Needs 2 x AA cells (extra). Antenna included

New ICR-3E Scanner WITH TV RECEPTION!

- * NSTC/PAL TV Receive.
- Wideband AM & FM Receive (No SSB)
- 496 KHz 2450 MHz frequency coverage.
- Memory: Extensive Storage.
- Display: Detailed data control display.
- Dual Receive.
- * AC charger and batteries included.

Icom have launched a new scanner with a built-in TV receiver. So when there is nothing to listen to, you can watch the pictures. You will need to be in a good signal area to get best results.

UBC - 220XLT Handheld Scanner

Ideal for general listening, this scanner covers all the major bands from 66MHz -956MHz AM and FM. 200 memories and a very fast scanning speed make this a very attractive buy. You also get the flexible short antenna, AC charger and batteries. Very popular with Airband listeners.



These Nexcell Ni-MH cells have around twice the capacity of ni-cads and no memory effect. The AA size are 1350mAh. Ideal for handhelds and digital cameras. As supplied to the police.

4 x AA cells 4 x AAA cells 69.95 €9.95 Charger for above

Carriage £2 maximum. Quantity discounts - phone.

PCR-1000 10kHz - 1300MHz ICOM Computer controlled Receiver

Mode: USB, LSB, CW, AM, FM, WFM.

Connect this up to your PC and enjoy high quality reception with an amazing station data base and memory log. Can be used remotely from PC. Requires PC not included.



Hoka Gold-3 Decoding Software

We are now the UK distributors. As used by governments, it can decode just about any form of data transmission on

HF and VHF. Simply connect between PC and Rx audio. Can be loaded on any number of PCs. This is very advanced programme. £349.95 Plue £2.00 Cert.

GPS is now ten times more accurate!

Thanks to the American's switching off the error system GARMIN. Full details and great prices on

On-line

on-line WSPIC.Com

WAISON Capture that Frequency!

10MHz - 3GHz **Hunts down Frequencies**

Supplied with telescopic antenna and AC battery charger. If you are within 200 ft or so of the handheld, you should be able to read off the frequency. Note it down and enter it in your scanner. It's that simple and it's pocket sized. £59.95 Plue \$8.00 Carr

FB1 - 9 Skin Coloured Earpiece

The FBI-9 is a brand new design that is skin coloured to make it far less obvious when worn The cable and cable exits will take a strain of 12kg so it won't break in commercial applications.

W-LWB Mkll Long Wire Balun



Just attach any length of wire and feed back to radio with coax cable. Reduces interference and improves matching to receiver. £22.95 Plus 52.00 Carr.

JM-838WF **WWC-411**



Jumbo 12 hour radio locked clock with weather forecaster, barometer, date & time, internal temperature. £49.95 Plue £2..00 Car



Jumbo 266mm 12/24 hours. day date and internal temp C or F. £34.95 Plue £2..00 Carr.

MFJ-125



24 hour quartz clock date and 12 hour sweep dials. Each can be set independantly. £34.95

WS-Desktop



The answer to those who want to improve the scanner performance using an indoor antenna. Covers 25 - 1300MHz and includes coax cable terminated with BNC plug. £49,95 Plue £7.50 Ca

WS-Mobile **Antenna**

Just 0.9m high with magnetic base and 4m cable terminated with BNC plug Covers 25 - 1300MHz and is the ideal choice for scanner users

£24.95 Plus E7.50 Carr.

SWL DX-1 HF Ant.



Covers 1.5 - 30Mhz and is 50m long. With 10m feeder wire back to receiver. An ideal general purpose antenna. C25 Q5 Plus E8.00 Carr

Global AT-2000

The classic wire antenna tuner for short wave listening. Covering 1.8 - 30MHz, it includes our exclusive Q-switch, which improves front-end selectivity. Just connect a random length of wire and connect a coax cable from ATU back to receiver, £89.95 Plue £8.00 (



High Quality Coax Switch



Seelect two anternnas or feeding two receivers at the flick of a switch, Rated up to 600MHz and almost half the price of competitive models, SO-239 sockets, £12.95 Plue £2.00 Carr.

RM-838 Radio Controlled





BA-928U Weather Station



Self-contained indicating weather forecast, pressur with 24-hour history (altitude ajustment), indoor and outdoor temperature, moon phases, time, day week, alarm, table or wall mount. AA cells included, plus wireless linked remote temp. sensor. £79.95

WS-Base Discone



The classic antenna covering 25Mhz to 1300MHz. Ideal for all scanners. Height is 1.2m. Just connect coax cable to the SO-239 socket. Suitable for indoor or outdoor use. £49.95

QS-300 Desk Stand

Designed for all handheld scanners. Your scanner sits on the adjustbale holder and a short BNC cable runs to an SO-239 socket, ready for you to plug your extenal antenna into. A really smart device, £13.95



QS-400

The dash mount that enables any handheld to be mounted on the vent grill of your car.. £9.95

World Radio History

RIAT 2000 RAF Cottesmore

With our hectic publishing schedules, we originally planned Ian Doyle's article for last month, when you would have read it before setting off to the **RIAT 2000,** however, instead we're running it this month, read on.

ell the airshow season is once again with us and whilst the number of shows may not be quite as prolific as it was some years ago, there is still plenty to see and of course hear. Following the end of the Cold War there has been significant cutback in Front-Line Squadrons and a number of Base Closures throughout Britain, the United States and Europe, we are therefore somewhat fortunate that the biggest and some would say the best airshow in the world continues to be held in the UK.

Each year the Royal Air Force Benevolent Fund hold their largest fund raising event, The Royal International Air Tattoo, which this year was held at RAF Cottesmore over the weekend of 22/23 July. For those with an interest in events aviation, such events hold the rare opportunity of some 'serious listening' and whilst the

actual air displays and static line ups take place on the weekend itself, the arrival and departure days should have proved equally entertaining providing a valuable insight in terms of managing an airshow from the perspective of the Air Traffic Controller.

In a similar article last year covering RIAT '99, we concentrated on listening to the various UK arrival patterns for Royal Air Force Fairford, Gloucestershire, the usual home for RIAT, and the way in which aircraft are controlled in the local arrivals area, this year I have provided some basic additional information on how movements are handled on the ground.

As last year I would again reiterate that this type of article is not aimed at 'The Professional Radio Anorak', if however you do have a modest interest in aviation, own a reasonable wideband scanner and dare I say it have even attended the odd military airshow, pull up a sandbag, and read on!

RIAT Moved

With the considerable development work underway at RAF Fairford, Gloucestershire, a decision was taken earlier this year to move RIAT 2000 to RAF Cottesmore near Oakham, Rutland. Cottesmore is of course a former Vulcan base and more

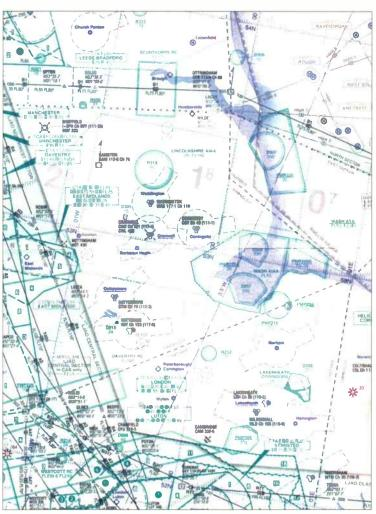
recently home to a Tornado Training wing.

Today the base is home to a pair of Harrier Squadrons, formerly based in Germany. Both squadrons are expected to have temporarily vacated the base and detach to RAF Wittering just down the A1, in order to provide additional capacity for this year's show which is expected to have drawn upwards of 400 aircraft.

Whilst Cottesmore is undoubtedly one of the larger RAF bases, it could never compete with Fairford in terms of land area, so there will be an inevitable reduction in terms of the size of some participants. However, the organising committee are to be congratulated in bringing together a show that promises to have been at least comparable in term's of quality. It still has to be recognised that RIAT is one, if not the largest show of its kind in the world.

For the radio or scanner listener the move to Cottesmore should have provided new opportunities to

Fig. 1: Section of UK(L)2 En Route Low Altitude chart.







RIAT is all about spectacular demonstrations none better at last year's show than this demonstration of aerial firefighting by this USAF Air National Guard C130.

locate new and interesting frequencies perhaps not previously heard. Certainly the revised location will mean that both arrival and departure patterns for aircraft attending this year's RIAT will have been somewhat different to normal.

Events On Ground

Last year I concentrated on describing the more southerly used UK arrival routes for the show, and had intended this year to concentrate primarily on events on the ground, clearly however the selection of Cottesmore adds yet another dimension for the listener and it would be remiss not to mention these changes briefly.

Arrival patterns for this year's show will of course have been considerably different to 1999, with most aircraft from the various Air Forces in Europe expected to have arrived via MC6, (On the UK/Netherlands FIR) then



RIAT also allows those with an artistic bent free reign as evidenced by this Netherlands Air Force F16.

following a reasonably direct routing towards RAF Marham from the South with descent into a standard arrival pattern. An aircraft on this routing at a medium to high level altitude would normally work London Military, aircraft at lower levels however may well follow a similar routing this time working the local area radar for Coltishall, Marham Wittering or Cranwell, see Fig. 1, as they

transit through each control zone which offers a radar service.

Each airfield will normally have one specific radar dedicated to in-transit traffic and whilst these tend to remain fixed, there are occasions when frequencies that are normally used for approach are also used to cover the local area, for this reason these frequencies have also been included in a potential working scenario, see Fig. 2.

High/Medium Level Arrivals from the North East may well have worked Scottish with a handoff once again to London Mil, those at a lower level this time coming under the control of Leeming and Waddington. Arrivals from the United States are also likely to have taken a more Northerly routing beginning initial descent over the Irish sea and possibly passing through the Manchester TMA (Terminal Control Area) if traffic into and out of the TMA permits.

If this was not possible, they may well have been routed North of the TMA under the control of London Mil possibly routing toward Pole Hill before again being vectored towards the airfield. Other US arrivals may be routed from the south through either the Lichfield corridor or Daventry Corridor.

Aircraft routing into the show via Dublin or the Isle of Man to Wallasey or departing on the same routing, where appropriate, will have been allowed to transmit directly across Manchester Airspace via the 'MCT' (the Manchester TACAN beacon), this is on most Aerad Charts.

Fig. 2: Local u.h.f./v.h.f. frequencies.

London Mil East Sector:

135.275, 135.925, 232.025, 248.775, 254.825, 275.675, 276.775, 277.775, 279.3, 280.575, 284.3, 290.6, 290.7, 291.775, 292.6, 293.475, 299.975, 313.00

London Mil West Sector:

127.45, 128.7, 133.3, 133.9, 135.15, 233.8, 244.375, 245.175, 245.25, 247.275, 249.265, 251.225, 254.225, 254 275, 257.275, 261.025, 262.975, 264.825, 268,975, 270,00, 275,35, 275,475, 277,15, 278,025, 278,075, 279,175, 279,225, 279.475, 281.225, 283.525, 285.175, 290.575, 291.075, 292.525, 299.8, 340.25

Manchester Civil - medium to low level: 118.775 (below 27,500 ft)

Scottish Mil: 249.475

Departures

Cottesmore Local Area Frequencies:

v.h.f. - 130.500, u.h.f. - 312.075 Approach 123.3, 262.9, 312.075, 337.875, 358.725 GCA / Local Radar v.h.f. - 121.175, u.h.f. - 370.050 Tower v.h.f. - 121.175, u.h.f. - 370.050 Display Freq. v.h.f. - 119.150, u.h.f. - 336.375 Ground 133.625 Operations 242,325 ATIS

Possible Low Level App/Dep/Area Radars:

250.05, 282.0, 285.15, 340.475, 356.925 Cranwell 337.95, 376.575, 388.525, 396.85 Wittering 125.35, 127.35, 296.75, 300.575, 309.675 Waddington 262.95, 300.925, 337.975 Conningby 292.7 Leeming 363.75 Marham

376.575

Credit Lowdown - Tactical Publications



The largest aircraft at RIAT 2000 is expected to have been a<mark>nothe</mark>r reappearance by the massive Antonov 124 transport.

Continued on page 34...



NEVER BEFORE HAS ONE HAND PORTABLE OFFERED SO MUCH

BEEP -LAMP AUTO CONTRAST 1.0Next

POWERTSAVE DELAY DE OFF CYCLE 3.00 Next

COPY 2320 LOAD SAUL ALL-DATA Next

SCAN-GROUP ABCDEFGHIJ abodef9hij ■:BANK LINK

AUT 2UFO AM 25.0k U = A123.5000 M-WRITE, E 25 PROTECTA OFF

HL D 80.000 ↔ 10M 80.000

The AR8200 represented a beacon when first released, technology marches forward with the NEW AR8200 SERIES-2 keeping the innovative concept and forward thinking alive and bright. It has not been easy improving on what many thought to be the ultimate, however the NEW ARB200 SERIES-2 does provide even more with nothing taken away. A Temperature Compensated Crystal Oscillator (TCXO) now forms the heart of the NEW ARB200 SERIES-2, this ensures high stability with minimal internal spurii... the TCXO peplaces a crystal reference as commonly employed in other receivers and is usually only seen in top of the range (more expensive) table-top models such as the AR5000 and AR7030. Performance too has seen the AOR R&D team fine tuning the design for best sensitivity and strong signal handling over the extremely wide coverage of 530kHz to 2040MHz (all mode receive without gaps).


The aerial has also been replaced by a telescopic whip on a swivel base, this ensures the best results, a medium wave bar aerial is also provided as standard. The design team have certainly been taking account of customers wishes, the keyboard ZERO key has been swapped in position with the DECIMAL to match the telephone layout, LCD illumination has been increased (for improved visibility) and following requests for longer operation between charges, the 4 x AA size NiCads have been increased in capacity, again

reflecting improvements in modern technology. The obvious change has been left for last... the cabinet colour has been changed from green to black!

The list of features is vast, large multisection backlit LCD, side mounted navigation keys and rotary tuning control, alpha-numeric text comments for memory channels, banks and search. The all mode receive features Wide, Standard and Narrow AM with Wide FM, Narrow FM and Super Narrow FM bandwidths provided, tuning step sizes are programmable in all modes down to 50Hz with comprehensive step adjust and correctly implemented 8.33kHz for the new VHF airband spacing.

Connection to a computer is possible with the optional CC8200 lead/interface with free PC software available from the AOR web site. Unique optional slot cards further enhance features offering CTCSS, Tone Eliminator, Record / Playback, Voice Inverter, External Memories (backup for 4000). Other options include the RT8200 for 'reaction tune' with the Opto Scout and other compatible devices, clone lead, soft case, option lead, record interface. Even the operating manual reflects the careful design being 140 pages

with plenty of



AUT EDIT MEMHOR MEM LSB 0.05k H29 14.200 ■BANK/CH SEL

(AFC) 2VF0 NFM 20.0k V-A 1295.0000 U - B88,0000

2UF0 NFM 20.0k 439.9000 U = HU - B88 0000

ADJ 2UF0 NFM 14.0k U-A 145.2100 U - B76.1000 5_**__**

AUT PRIO NEM MKR 145.0000 144M HAMBAND S__mmsss

WIDE RANGE RECEIVER

AUG

AR 8200



**** AR5000+3 awarded four starts by both the authoritative Passport To World Band Radio and World Radio & TV Handbook

AR5000

True base receivers are few and far between, some have simply evolved from the hand held equivalents with little tangible improvement in performance or facilities over their smaller counterparts - the AR5000 is not like this!

High performance, top quality build and true wide coverage all mode receive. The "+3" version offers even more with synchronous AM, AFC and Noise Blanker. Popular with government agencies throughout the world.

AR5000c

When making critical measurements, the frequency coherence is very important whether a single or multiple unit is employed. This involves the use of a single reference for all oscillators employed throughout the receiver. The AR5000C now provides this commercially required capability. The "C" version may be provided to order in either the standard AR5000 format or with two of the +3 additions of AFC and NB. If you are a commercial operator with this application in mind, please request the separate specification leaflet for the AR5000C.

AR5000+3 - Sync AM, AFC, NB

The "+3" version offers even more with synchronous AM (upper side band, lower side band and double side band with excellent lock range), AFC (Automatic Frequency Control for accurately tracking moving transmissions or unusual band plans) and Noise Blanker.

Passport to World Band Radio'99.

"Front-end selectivity, image rejection, IF rejection, weak-signal sensitivity, AGC threshold and frequency stability all superior".
"Unlike virtually every other receiver we have tested over the past 21 years, the frequency readout is unfailingly accurate to the nearest Hertz. This should make the AR5000+3 of exceptional interest to broadcast engineers".

World Radio TV Handbook'99.

Speaking of the AR5000+3 in conclusion... "Compared with the ICOM ICR-8500 it offers considerably more features, better strong-signal handling, wider coverage and decidedly superior filters".

AR5000+3

- ✓ Wide frequency coverage 10 kHz 2600 MHz
- All mode reception: USB, LSB, CW, AM, Synchronous AM, NFM, WFM with automode tuning (any mode and bandwidth on any frequency is possible)
- ✓ Automatic Frequency Control
- ✓ Noise blanker
- ✓ High stability TCXO reference, 1 Hz NCO tuning
- 1,000 memories, 10 memory banks, 20 search banks, 5 VFOs (all twice!), alpha tag, EEPROM chip storage
- Multiple IF bandwidth 3 kHz, 6 kHz, 15 kHz, 30 kHz, 110 kHz, 220 kHz with an option position for 500 Hz CW. (30 kHz is ideal for WEFAX).
- High sensitivity and excellent strong signal handling assisted by a preselected front end from 500 kHz - 1 GHz
- ✓ Extensive RS232 control list
- ✓ SDU ready with IF output for spectrum display unit

FOR FURTHER DETAILS, PLEASE VISIT YOUR DEALER, CALL FOR A LEAFLET OR VISIT THE AOR UK WEB SITE AT WWW.aoruk.com



The AR7030 is a high performance short wave receiver designed for world-wide reception from around the world! In the July'00 edition of SWM we commented on a number or positive reviews posted to the internet from recognised DX'ers, to firm up on this claim, presented here are extracts from the AR7030 mailing list posted on 30 March'00 by Bryan Clark, Auckland, New Zealand. For information regarding the AR7030 internet remailer, visit our UK web site link list at http://www.aoruk.com/link.s.htm

Bryan writes, ... Encouraged by reports from AR-7030 Mailing List subscribers that the 7030+ performance would not be impaired by operating with a 12 volt power supply, I joined well-known New Zealand DXer Paul Ormandy on a DXpedition to Waianakarua, on the east coast of our South Island, 100 kilometres north of the city of Dunedin. Our main listening target at this site is usually medium wave stations in the Americas. I had use of 2 Beverage antennas - 425 metres, end terminated, aimed at Bolivia, and 310 metres, end terminated, aimed at Florida. At Paul's DX location, there is no mains power supply within a kilometre and all power sources are DC battery (or solar) powered. A 12 volt Deep Cycle Battery was used for my AOR, Paul's Drake SPR4 and also his MFJ1026 phasing unit. This battery met our power needs over 4 days and nights of concerted DX monitoring with no obvious deterioration.

... The DX monitored in southern New Zealand between 14 and 19 March exceeded my expectation. We were surprised at reception conditions on MW so close to the sunspot maxima. Paul was very impressed with his first sighting and use of the 7030+ receiver...

Here are some of the listening highlights from my first 7030 + DXpedition, firstly shortwave: ... Radio Apinte in Suriname finally heard after many years of trying - 3 nights in a row on 4990.9 between 0530 and 0730 UTC.

... First time reception of Costa Rica's Radio Universidad on 6105 nightly to closedown at 0559 UTC.

... Finally getting a loggable reception of Uruguay's Radio Monte Carlo on 6140 after 1000 UTC until buried by stronger signals of Radio Santa Cruz Bolivia on 6134.8

 \dots Clear reception of low-powered Canadian CHNX on 6130kHz at 0825 UTC.

... Possibly the surprise SW catch - anti-Congo clandestine Radio Liberte audible on 15725 from 2044 tune-in right through to 2300 UTC sign-off (that's midday in New Zealand!).

Turning to medium wave: ... Latin America turned out in strength on the MW band, with Brazil, plus all the Spanish-speaking nations in South America being heard except for Ecuador and Bolivia. Mid evening, almost every frequency between 540 and 1590 kHz was occupied by Latin American broadcasters...

... All in all, I have returned from my first outing with the AOR 7030 + highly enthused at its DX performance. I now plan to build a special carry-case for it, with extra space for the battery cables, antenna switches etc, so that I am ready for more DXpeditions to quiet country locations.

AOR (UK) LTD 4E East Mill, Bridgefoot, Belper, Derbyshire, DE56 2UA England

Tel: 01773 880788 Fax: 01773 880780 info@aoruk.com www.aoruk.com E&OE

VING BIGGE

Bearcat LIBC 3000XLT

Uniden's top of the range scanner has 400 channel near continuous channel coverage from 25 to 1300MHz. New TWIN TURBO search and scan allow high speed scanning or searching to give lightning quick results The set is packed with features:

- 25 550, 760 - 1300 MHz
 • AM/FM/WFM
- 400 memory Ch TURBO SCAN
- TURBO SEARCH 300 St/Second
- Automatic Frequency Storage
- Selectable Attenuator
- Automatic Frequency Sorting Data Skip
- Delay Key Channel Count Key Supplied complete with earphone, case, belt clip, charger and rubber duck antenna

Bearcat UBC 220XLT

Uniden has built its reputation on reliability, ease of use and quality of reception with its most popular model, the 220XLT. Ideal for Aircraft, Public Service & UHF Communications.

- 66 956 MHz
- (with gaps)

 AM/FM
- 200 memoriesTURBO SCAN 100 Ch/Second ● TURBO SEARCH
- 300 St/Second Data Skip facility
- 10 Priority Channels
- Memory Backup Supplied complete
- with earphone, belt clip, charger and rubber duck antenna

Bearcat UBC 120XLT

Perfect for long distance reception of Aircraft, Publi Services, Land Mobile and much more! Outstanding

- value for money! 66 512 MHz
- (with gaps)

 AM/FM/WFM
- 100 memory channel
 TURBO SCAN 100
- TURBO SEARCH
- 300 St/Second Data Skip facility
- 10 Priority Channels Programmable
- Channel Lockout Key





BRING YOU THIS STUNNING JAPANESE MANUFACTURED SCANNER AT AN UNBEATABLE PRICE. THE RECEIVER HAS EXCELLENT PERFORMANCE AND COVERS UP TO 1000MHZ

● 66 88MHz 108 170MHz 300 - 470MHz, 806 - 1000MHz

- MODES: AM/NFM
- STEPS: 5, 6.25, 10, 12.5, 25kHz
- MEMORIES: 200

£189

- BAND MEMORIES: 10 (user re-programmable) PRIORITY CHANNELS: 10
- SCAN/SEARCH SPEED: 30/ sec
- Requires 4 x AA batteries
- SUPPLIED WITH: Antenna, Earpiece Carrying Strap and built-in Desk Stand

HEQU



YAESU VR500

ULTRA COMPACT RADIO

100kHz

AM

1299995MHz

FM, Wide FM,

1091 Memor

Direct keypad

channels

frequency

USB, LSB, CW,

RPOO (SERIES 2) LATEST model! CHEQUE ● 530kHz-204MHz All Mode inc 8.33kHz AM 1000 Memories Plus LOTS MORE! PRICE MATCH 5439

We carry the **FULL RANGE of accessories!**

2200000

900

UBC 860XL1

AIRBAND Base Scanner

A stylish low profile base scanner with TWIN TURBO scan and search facility. Covers civil airbandamarine, police, cellular plus more!

- 66-88, 108-174, 406-512, 806-956MHz
- 100 mems
 Turbo Scan 300 steps/sec

Beakcat ubc 60xl1

A brand new low cost scanner that cove MARINE, POLICE. LAND MOBILE

- and more! ● 66 - 512 MHz (with gaps)
- 30 memories Channel or
- Frequency display Priority Channel Channel Lockout

ICOM IC

● 500kHz -1310MHz

AM/FM/WFM

400 memories 10dB Attenuation

Uses 2 AA Batteries

Scan Delay

entry 60 Chonnel Bandscope RF squelch system Clone capability Menu RICE customisation MATCH Weighs only 220 grammes! £200 Supplied with Antenna, Carrying Strap, Belt Clip Optional Charger: NC60

TRIDENT TRX 100XL1

- 500kHz to 2000MHz NFM, WFM &
- AM Modes 9 Ch Spectrum Bondscope
- displays Adjacent Chonnel de-scrambler
- 10 dB Attenuator Computer monitoring with
- opt. software and cable 1000 Memory Channels
- Turbo Scan 50 channel /second
- Turbo Search 30 channel/second Dual VFO's to quick switch any two
- frequencies 15 switchable frequency steps
- Clone facility
 Comes complete with Antenna
 NiCads & Charger

OA PRODUCTS.

PS LUS £349

data. £129,95 GPS 12 GPS 12 CX... GPS 12 MAP GPS 12XL ... E-MAP E-TREX £119.95 £209.95 **GPS 148**

MAP SOURCE CD RO £69.95 FULL RANGE OF GARMIN ACCESSORIES IN STOCK CALL FOR INFO & PRICES

SHORTWAVE RECEIVERS
AKD TARGET HF3 S. Select DRAKE SW2 — HF Receiver a demo
GRUNDIG 78500 — SW Portable ex demo
LOWE HF 225 Europa HF Receiver - Keypod
SANGEAN ATS903A Shortware Portable
SONY ICF SW100E Shortware Portable
SONY ICF SW777 — Shortware Portable
ICOM R75 — HF to GMMtz + UTIO2
ICOM (C-R7100 — Wideband Base Receiver
ICOM (C-R7100 — HF Peacher)



e-mail: info@nevada.co.uk • website: www.nevada.co.uk

£79.95

PRICE

MON - FRI 9.30 - 5.30 CLOSED ALL DAY SATURDAY

1 • Fitzherbert Spur • Farlington • Portsmouth • PO6 1TT

USE YOUR CREDIT CARD **SCANNING ENTHU** VISA FOR SAME DAY for more than 30 YEARS! DESPATCH BEST PRICES OFFEREDI

ant them STOCK

Noise blanker Wide dynamic range
 Sensitive receiver RS232 computer I/F

100 memories ● Clack/Timer functions Supplied c/w AC mains admits

FAIRHAVEN RD

NEW UPDATED MODEL - 20kHz - 1.7GHz

READY TO SHILL

SPECIAL!

● 150kHz -29,99MHz

87.5MHz - 108MHz

AM Wide/Narrow filter
 RF gain control

£499

UNBEATABLE VALUE

FOR MONEY!

MAINS ADAPTOR £9.95

verything we hoped ing 100kHz · 2GHz

YES, we

100 m



000 010

000

0

£120

00

0

The 400's FM performance is

with the very best among world band radio

A stylish radio designed by

F.A. Porsche

F.A. Parsche
F.M. Stereo
AM/FM/MW | 3 SW band
from 2.3MHz-26.1MHz
20 station presets
Auto search
Clock, alorm, sleep function
world times
Supplied c/w leather cover
& in-ear stereo headphones
Mains or Bothery (Optional
AC adaptar)

00

SW KADIO

General coverage receive (144kHz: 30MHz)

SW 1771:26 1MHz & FM Stereo 87 5-108WHz & MW/LW

SSB reception (both USB/LSB) (s. 1kHz fine tuning)

40 station preset & Fine tuning & Dual alarm clock

Narrow/Wide bandwidth & DX/Local sensitivity

Auto Search Sleep timer Snooze timer
Mains or Battery powered
(with optional mains adaptor)

£89.95

£59.95

PORTABLE SW RADIO

VEW 99.95

■ LW/MW/FM/SW ■ 45 presets ■ SS8 reception ■ Tuning 1kHz steps

Direct keypad + rotory tuning



- FM stereo via earphones
 29 pages SW stations memory
 8 characters for editing station no



- FM/MW/SW 45 Station Pre-sets
- Automatic preset system
 Direct keyboard tuning
 Alarm/fin
 12/24 hr clock
 Keylock
 FM thru earphones
 Carry pouc





Ē69.95





- ATS guta scan E2 PROM for men







- 30 presets
- Last station me
- Local/DX sensitivity
- Clock with features
- Mains or Battery



ICOM IC-R7

The LATEST

Receiver

from

VHF CONVERTER

2000MHz £299

£369

ULTRA COMPACT

Digital Multiband

Radio with SSB

£169

IN STOCK

READY SHIP

TOP -

RANGE

WITH OSP

OF THE

-0.03 -ADMH-

Twin PBT built-in

Synchronous AM dete

PC control capability

LSB/USB/CW/RTTY/AM100kHz - 30MHz

Noise Reduction

This receiver provides solid coverage from 50kHz to 30MHz

and CW. The set requires 12V DC

Covers: FM Stereo MW/LW/SW
307 memories Auto Tune Syste

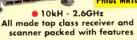
RDS (Radio Data System)Plus LOTS MORE!

OPTIONAL MAINS ADAPTOR £9.95

mode reception of AM, SSB

SANGEAN ATS909

Notch Filter





















- Power: 12V DC/battery (supp ed)
 Antenna: Telescopic whip included
 for use as an active antenna





Simply divide the price into 3 equal payments. (ON ANY TIEM OVER £100) Write 3 cheques dated in consecutive months starting with today's date. Write your telephone No, cheque card No & expiry date on the back of each cheque.

..continued from page 29



erite, the USAF aith' F117 as used in the Gulf War and the recent vo coaflict

RIAT always provides the

unusual aircraft. Here,

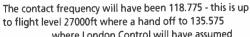
spyplane' - the U2.

Fig. 3: Cottesmore Landing Chart.

opportunity to see rare and

surrounded by tight security,

is the original 'Gary Powers



where London Control will have assumed responsibility.

Clearly the frequencies in Fig. 2 can only be a guide, as allocations can be moved depending on traffic density. In addition, some load may have been passed to London Civil (129.1 and 135.575), however, including these frequencies will simply mean that the scanner is unable to scan due to the volume of traffic, for this reason these frequencies have been deliberately avoided.

During a recent article on monitoring the military Peter Bond, Short Wave Magazine's resident Military Columnist indicated that a number of scanners dedicated to a particular band is ideal when monitoring exercise traffic, if possible the same methodology should be

employed to listen in to traffic at RIAT, although two scanners is probably sufficient to catch most of the action.



Organisational Set-up

Most scanners are limited to a maximum 30 to 50 channels per bank, therefore a typical set up may contain the following:-

Bank 1 might contain all the London Mil Frequencies in use in the local area, including

those listed in most books as secondary frequencies. It is useful to make a list of the frequencies entered, the channel number and the banks in use. The volume of traffic around the airfield, particularly on arrival and departure days, means that a much larger selection of frequencies is likely to be in operation than on a normal day, meaning that frequencies that are usually anonymous may well have been heard.

area radar frequencies for those airfields capable of

Within Bank 2 it is also worthwhile including the local

providing a low-level radar

COTTESMORE LANDING CHART

whether it has already been entered elsewhere. If this does occur, some scanners will warn the user that the frequency has already been entered, however it is better to be safe than sorry. If it has already been entered you can of course simply choose to continue a scanning sweep until the desired frequency rolls round the

service, Marham, etc. It may

however be useful to leave

Bank One Channel One free at all times, so when traffic changes frequency the designated frequency can then be entered immediately into this channel, regardless of

This method of operation at least then allows time to confirm that the frequency has been entered somewhere!



The Australian Air Force always welcome visitors, normally based on the amount of lager that is provided for the end of event party on the Sunday. A full load was bought in last year on this immaculate Boeing 707.

Alternatively some scanners provide a v.f.o. option where a direct entry can be made. Once the traffic has been heard Channel One or the v.f.o. can then be used again later to replicate the procedure. Any new frequencies noted can either be entered into a 'clean channel' as appropriate or discarded if already entered elsewhere.

Of course most of the interesting traffic can be heard on the various Air-to-Air frequencies, however clearly it would be a somewhat problematical keying in all the possible permutations, on the off chance that something may be heard. The only real solution is therefore the luxury of another 'fast' scanner searching the MilAir band from top to bottom in a continuous sweep.

As in previous years almost all the controllers for RIAT were provided by a team from the Manchester Air Traffic Control Centre, they had additional support last year from London Heathrow and Guernsey. Such a heavy voluntary contribution clearly cannot be sustained without considerable sacrifice by the teams



As well as aircraft from Europe, recent years have seen an increase in representation from the former soviet Bloc, with participation from the Ukraine, Bulgaria and Romania.

back at base and to this end, in order to support RIAT, the remaining members of the Manchester Air Traffic centre make an invaluable contribution in order to support the 'away team'.

Movements On The Ground

After successfully negotiating the landing sequence, each aircraft is directed by tower to follow a 'Leader Vehicle', each vehicle has a numerical callsign numbered 'Leader 1-6' and again are manned by a number of qualified air traffic controllers. Based on a predetermined master plan that indicates where all aircraft are to be positioned,



each aircraft is assisted to a general parking location where an airfield marshaller will pick up the aircraft for final positioning, see **Fig. 3** - Cottesmore Landing Chart.

Arrivals can be strung out over 2/3 days allowing a reasonable amount of time to fine tune the parking arrangements. Departures are however a very different proposition.

Departing aircraft would of course all like to depart at 0900 on the Monday following the show, clearly this is not practicable. In order to gain first-hand experience of how these movements are handled, I spoke at length to a Senior Air Traffic Controller from Manchester Air Traffic responsible for supervising the 'away team' at RIAT, who explained in detail the problems associated with handling the large volumes of departing traffic in such a short space of time.

Each aircraft is dealt with via a master plan which is produced via a Flight Planning Section. This is a separate body to the team of air traffic controllers manning Approach, Ground and Tower, and has specific responsibility for the control of parking and departure flow control. When aircraft are parked on the arrivals days, due consideration is also given to the requirement to departing aircraft on the Monday.

Those aircraft with the earliest slot-times will typically



One of the stars from RIAT 99 was the AV8B of the US Marine Corp, more familiar to SWM readers as a heavily modified Bae Harrier Jump Jet.

be parked at either end of the taxiways allowing them easy access to the runway, due thought must also be given to the location of partner aircraft located on the opposite side of the runway which may have been involved in the flying display.

Departure plans are filed during the weekend and the ATC team in the tower have to coordinate with the ground handling teams in order to ensure that aircraft are readied for departure at the pre-assigned time, again a Leader vehicle will be called in by 'Ground' in order to provide a follow me service to the departing runway.

At RIAT the normal compliment of Leader Vehicles is six, the top boss on the ground however is the airfield movement general manager callsign 'Merlin'. The more observant listeners at previous RIAT's may be aware that the callsign leader No. 4 is not actually used, this is a tribute to Roy Ashby, an ATC Controller and former Leader vehicle volunteer from Bournemouth, who was sadly killed in a road accident whilst on holiday in the USA. The callsign has not been used since.

Based on the master plan, each aircraft requests start up at the predetermined departure time, inevitably with such a large volume of aircraft all departing in short order, and delays can and do happen. One of the most amusing situations at a previous RIAT was witnessing a request for clearance by a pair of French Air Force Mirage 2000 aircraft, after initial start up and taxi to the runway hold, it was to be some three hours before the aircraft eventually got away, despite repeated agitated requests for clearance, the aircraft were politely prevented from moving, eventually it transpired that the problem lay with 'surprise, surprise' French Air Traffic Control, definitely a case of poetic justice or 'Non En-Tente Cordiale!

As each aircraft requests start up broadcasts can be heard on both v.h.f. and u.h.f. Ground

requests that a leader vehicle is summoned to take each aircraft down to the holding point of the active runway. The Leader vehicles essentially have a free role and are dispersed around the airfield volunteering for 'requested tasks' by Ground when appropriate and dependant on location.

By 1000 on the Monday the pace can be frenetic with numerous aircraft either asking for start, or being led to down to the holding area. Fortunately in recent years the prevailing wind direction at Fairford has been consistent throughout the departure period, allowing most aircraft to depart on the same runway. Switching runways midway through the day can make life a little exciting to

say the least, once the runway for departure is designated a switch would only take place if absolutely necessary, this means effectively a tailwind component exceeding ten knots.

On arrival at the holding point, each aircraft or flight is requested to contact the Tower in order to obtain an area clearance, this may involve a SID (Standard Instrument Departure) with an initial climb under the control of 'Cottesmore Radar' to join the

upper airways route system, with London Control, Manchester or London Military. Alternatively the aircraft, once clear of the local area, may well be heard to go enroute. This is much preferred by Pilots and ATC alike who can simply get the aircraft away at a low level under there own visual flight rules, this would normally be used by RAF aircraft perhaps making a relatively short transit to another airfield or manoeuvring area.

It must be borne in mind that the majority of aircraft that fly to and from RIAT normally do so as a part of a normal training exercise, these days everything has to be fully utilised and a transit flight to and from the show will almost certainly encompass a training scenario of some description. In these cost conscious days everything has to be justified. By 1500 the pace has quietened, by which time many of the numerous participants will be well on their way home.

And that as they say is almost it, clearly however an article such as this would not be complete without significant thanks to the following due credit should therefore go to, Mike Ridley, Pete Fothergill, John Wildeman and Tony Brown and special thank you to CRO Patti Heady at RIAT and the rest of the Manchester Air Traffic 'AwayTeam'.

Our thanks to 1 AIDU RAF Northolt for Maps and Charts.



All aircraft are always immaculately turned out, none more so at last year's show than this logistics aircraft of the Danish Air Force



Although the United States Air Force are always well represented at RIAT, their Canadian cousins are also always welcome.



Pages Price

SWM Book Store

	Pages	Price	Antennas & Transmission Lines		
LISTENING GUIDES			25 SIMPLE AMATEUR BAND AERIALS BP125, F.M. Noll	.63	£1.95
Airband			25 SIMPLE INDOOR AND WINDOW AERIALS BP136, E.M. NoII. 25 SIMPLE TROPICAL AND MW BAND AERIALS BP145, E.M. NoII.	.50	£1.75
			ANTENNA IMPEDANCE MATCHING (ARRL), Wilfred N. Caron.	195	£15.50
Abc AIRBAND RADIO GUIDE 4th Edition Abc BRITISH AIRPORTS (6th Edition) A. Wright	112	ER 99	ANTENNA TOOLKIT (inc. CD-ROM). Joseph J. Carr	214	£25.00
Abc CIVIL AIRLINER RECOGNITION 6th Edition, Peter R, March	128	£9.99	ARRL ANTENNA BOOK ON CD-ROM	n/a	O/P
AIR BAND RADIO HANDBOOK 6th Edition, David J, Smith	192	£9.99 £8.99	ARRL ANTENNA COMPENDIUM Volume One. ARRL ANTENNA COMPENDIUM Volume Two.	175	£10.50
AIRWAVES 2000	134	£9.95	ARRL ANTENNA COMPENDIUM Volume Three, Edited by Jerry Hall K1TD	236	£11.50
CALLSIGN 2000	168	£7.95	ARRL ANTENNA COMPENDIUM Volume Four.	204	£16.50
NORTH ATLANTIC FLIGHT COMMUNICATIONS 2nd Edition (Inc. software)			ARRL ANTENNA COMPENDIUM Volume Six (inc CDROM)	200	£18.50
3rd Edition. Aircraft Communications Addressing and Reporting System. Ed Flynn	80	£9.95	BEAM ANTENNA HANDBOOK. W.I. Orr W6SAI & S.D. Cowan W2LX		
WORLD AIRLINE FLEET & SELCAL DIRECTORY	300	£16.00	CUBICAL QUAD ANTENNAS 3rd Edition, William Orr W6SAI and Stuart Cowan W2LX,	110	£8.95
WORLDWIDE AERONAUTICAL COMMUNICATIONS FREQUENCY DIRECTORY 2nd Edition. Robert E. Evans	260	£19.95	EXPERIMENTAL ANTENNA TOPICS BP278. H.C. Wright	.70	£3.50
			Compiled and edited by P. Linsley G3PDL & T. Nicholson KA9WRI/GW0LNQ		
Datamodes			HF ANTENNA COLLECTION (RSGB). Edited by Erwin David G4LQI. HF ANTENNAS FOR ALL LOCATIONS (RSGB) . Les Moxon G6XN	233	£9.99
FAX & RTTY WEATHER REPORTS, Philip Mitchell		£11.50	MORE OUT OF THIN AIR (PWP).	112	£6.95
Joerg Klingenfuss	436	£23.00	"ON4UN'S" LOW BAND DXING (ARRL). J Devoldere PHYSICAL DESIGN OF YAGI ANTENNAS (ARRL)	330	£23.00
WEATHER REPORTS FROM RADIO SOURCES. Philip Mitchell RADIO DATA CODE MANUAL. 16th Edition. Joerg Klingenfuss	32	£7.50	PRACTICAL ANTENNAS FOR NOVICES. John Heys G3BDQ.	.52	£6.30
RADIOTELEX MESSAGES (25 Years of Monitoring Global Teleprinter &			PRACTICAL ANTENNA HANDBOOK 3rd Edition. (inc. software) Joseph J. Carr	580 100	£33.45 £8.95
Data Communications, 1st Edition	568	£20.00	RADIO ANTENNAS & PROPAGATION, William Gosling	260	£19.99
DXTV			RADIO AMATEUR ANTENNA HANDBOOK. W.I. Orr W6SAI & S.D. Cowan W2LX	188	£8.95
			SIMPLE, LOW-COST WIRE ANTENNAS FOR RADIO AMATEURS	224	€8.95
DXTV FOR BEGINNERS. Simon Hamer. GUIDE TO DXTV. Keith Hamer & Garry Smith.	31	£3.95 £3.95	THE RIGHT ANTENNA, How To Select & Install Antennas For Entertainment & Communication Devices. 2nd Edition. Alvis J. Evans	78	£16.05
GUIDE TO WORLDWIDE TV TEST CARDS	60	€4.95	THE TRUTH ABOUT CB ANTENNAS. (Orr & Cowan) W.I. Orr W6SAI & S.D. Cowan W2LX1	188	£8.95
MASTS - PRACTICAL IDEAS FOR THE DXER, Hamer/Smith	38	£4.95	VERTICAL ANTENNAS. W.I. Orr W6SAI & S.D. Cowan W2LX VERTICAL ANTENNA CLASSICS (ARRL). R Schetsen		
THE FIRST 30 YEARS OF BBC-2. Keith Hamer & Garry Smith	60	£4.95	W1FB'S ANTENNA NOTEBOOK (ARRL). Doug DeMaw W1FB	123	£8.00
Frequency Guides			WIRE ANTENNA CLASSICS (ARRL) YOUR ANTENNA COMPANION. Paul Danzer	144	£11.50
				130	£7.50
2000 SUPER FREQUENCY LIST on CDROM. Joerg Klingenfuss FERRELL'S CONFIDENTIAL FREQUENCY LIST NEW 11th Edition	n/a	£23.00	Beginners (inc RAE)		
GLOBAL RADIO GUIDE 2000	32	£3.95	AN INTRODUCTION TO AMATEUR RADIO - New Edition, Ian Poole G3YWX	50	£4.99
GUIDE TO UTILITY RADIO STATIONS 2000. 18th Edition, Joerg Klingenfuss,	580	£30.00	BASIC RADIO PRINCIPLES & TECHNOLOGY. Ian Poole G3YWX	62	£14.99
RADIO LISTENERS GUIDE 2000	128	£4.95	BASIC RADIO & ELECTRONIC CALCULATIONS, Ray Petri GOOAT	76	£13.95 £6.95
SHORTWAVE FREQUENCY GUIDE 2000. Joerg Klingenfuss SHORTWAVE INTERNATIONAL FREQUENCY GUIDE	564	£23.00	PRACTICAL RECEIVERS FOR BEGINNERS (RSGB), John Case GW4HWR,	65	£14.50
WORLD RADIO TV HANDBOOK 2000.	640	£12.95 £19.95	PRACTICAL TRANSMITTERS FOR NOVICES. John Case GW4HWR	26	£12.50 £13.95
Comment			RAE MANUAL (RSGB). New Revised Edition	27	£15.00
General			THE NOVICE LICENCE STUDENT'S NOTEBOOK. John Case GW4HWR	24	£6.00
BUYING A USED SHORT WAVE RECEIVER NEW 4th Edition. F. Osterman	78	£5.95	lan Poole G3YWX	50	€4.95
GETTING ON TRACK WITH APRS. Stan Horzepa WA1LOUPOP WENT THE PIRATES. Keith Skues	165	£11.50 £16.95	THE RADIO AMATEURS' QUESTION & ANSWER REFERENCE MANUAL. Fifth Edition. Ray Petri GOOAT	00 4	£12.06
RADIO COMMUNICATIONS HANDBOOK, New 7th Edition. Dick Biddulph/Chris Lorek	580	£28.00	TRAINING FOR THE NOVICE LICENCE A MANUAL FOR THE INSTRUCTOR (RSGB)		
RADIO SCIENCE OBSERVATION Volume 1 (inc, CD-ROM), Joe CarrSHORT WAVE COMMUNICATIONS, Peter Rouse GU1DKD.	414	£26.95	John Case GW4HWR	01	£6.75
SHORT WAVE EAVESDROPPER CD-ROM	n/a	£16.50		20	£5.75
SHORT WAVE RADIO LISTENING FOR BEGINNERS	450	£14.95	Callbooks		
SHORTWAVE LISTENER'S GUIDE. Ian Poole	192	£15.95	JOINT INTERNATIONAL & NORTH AMERICAN CALLBOOK (CD-ROM)	va i	£30.00
THE COMPLETE SHORT WAVE LISTENER'S HANDBOOK New 5th Edition Andrew Yoder	410	£19 95	PW UK & EIRE AMATEUR CALLSIGN (CD-ROM)	√a 22 4	£7.50
				J2 1	L19,33
Maritime			Computing		
ELECTRONICS AFLOAT. Tim Bartlett	92	€8.95	AN INTRODUCTION TO THE WORLDWIDE WEB FOR PC AND MAC USERS. (BP390)		
GMDSS FOR SMALL CRAFT. Alan Clemmetsen	94	£11.95	D.C & O. Bishop	48	£6.99
SCANNING THE MARITIME BANDS, 2nd Edition.	158	£9.75	GETTING THE MOST FROM YOUR PC HARD DISK 8P280		£3.95
SHORTWAVE MARITIME COMMUNICATIONS. B.E. Richardson. THE VHF GMDSS HANDBOOK, New Edition, Michael Gale	64	£8.95	HOW TO EXPAND & UPGRADE YOUR PC 8P450 R. A. Penfold	70	£6.00
WATCHERS OF THE WAVES. Brian Faulkner	118	£13.50	INTERFACING PCs AND COMPATIBLES BP272. R. A. Penfold.	86	£4.99
Satellite			MS-OFFICE ONE STEP AT A TIME (BP402). NEWNES COMPUTER ENGINEER'S POCKET BOOK Third Edition.	77	£5.95
			Michael Tooley	56 £	£12.95
AN INTRODUCTION TO SATELLITE COMMUNICATIONS BP326.F.A. Wilson. ARRL SATELLITE ANTHOLOGY 5th Edition	230	£5.95	PERSONAL COMPUTERS IN THE HAM SHACK (ARRL)	84 £	£11.50
NEWNES GUIDE TO SATELLITE TV. Derek Stephenson.	371	£19.95	WINDOWS '98 ASSISTANT (BP454) I. Sinclair	60	£6.99
SATELLITE HANDBOOK (ARRL) New Edition Martin Davidoff K2UBC	370	£15 50	WINDOWS '98 EXPLAINED (BP456), N. Kantaris & P. Oliver	60	£6.99
SATELLITE PROJECTS HANDBOOK, Lawrence Harris	174	£14.99	THE WANAGEMENT, (6F455) J. Gatendy	60	16.99
SATELLITE TELEVISION. A layman's guide. Peter Pearson WEATHER SATELLITE HANDBOOK. 5th Edition. Dr Ralph E. Taggart WB8DQT.	73	£1.00	EMC		
	192	£ 15.50	EIVIC		
Scanning			ARRL RFI BOOK (Practical Cures For Radio Frequency Interference)	16 £	15.50
AN INTRODUCTION TO SCANNERS AND SCANNING 8P311, I.D. Poole	152	£4.99	RSGB GUIDE TO EMC. 2nd Edition. Robin Page-Jones G3JWl. 2		
SCANNER BUSTERS 2. D.C. Poole					
SCANNERS 3 PUTTING SCANNERS INTO PRACTICE.	261	£12.95	Historical		
4th Revision. Peter Rouse	271	£10.95			
SCANNING SECRETS. Mark Francis.	280	£16.95	100 RADIO HOOK UPS, 2nd Edition (reprinted)	48 60 €	£3.35
UK SCANNING DIRECTORY New 7th Edition	604	£19.50	COLLECTOR'S GUIDE TO TRANSISTOR RADIOS (2nd Edition), Marty & Sue Bunis3	20 £	16.95
ULTIMATE SCANNING GUIDE. Richard Allport	640	£19.99	COMMUNICATIONS RECEIVERS - THE VACUUM TUBE ERA. R.S. Moore	41 £	17.95
AMATTI DA DADIO			HENLEYS 222 RADIO CIRCUIT DIAGRAMS (1924)	71	
AMATEUR RADIO			HOW TO BUILD THE TWINPLEX REGENERATIVE RECEIVER, Lindsay		£5.75
Amateur Television			HOW TO BUILD YOUR RADIO RECEIVER (A4) (Popular Radio Handbook No. 1)	00	£7.30 £6.95
AN INTRODUCTION TO AMATEUR TELEVISION.			HOW TO MAKE A NEUTRODYNE RECEIVER. Webb	63	£5.00
Mike Wooding G6IQM & Trevor Brown G8CJS	156	£5.00	SECRETS OF HOMEBUILT REGENERATIVE RECEIVERS (Rockey)	27	£7.95
THE AMATEUR TV COMPENDIUM, Mike Wooding G6IQM	104	£3.50	SEEING BY WIRELESS - THE STORY OF BAIRD TELEVISION. Ray Herbert	27	£4.95
26					

Pages	Price	
THOSE GREAT OLD HANDBOOK RECEIVERS (1929 + 1934)	£6.95	
David & Robert Lane	£19.95	Н
VISION BY RADIO (1925) (Jenkin) 140 DOUBLE TESLA-OUDIN COIL 24	£7.85 £3.95	ı
RADIO TESLA - THE SECRET'S OF TESLA'S RADIO AND WIRELESS POWER	£5.30 £3.95	Ш
TESLA COIL	£4.75	Н
TESLA - THE TRUE WIRELESS	£3.95	U
THE MAN WHO INVENTED THE TWENTIETH CENTURY: NIKOLA TESLA, FORGOTTEN GENIUS OF ELECTRICITY245	£12.99	
THE TESLA HIGH FREQUENCY COIL (1910)	£6.95	
Crystal Set Books (Xtal Set Society)		
THE XTAL SET SOCIETY NEWSLETTER. Volume 1 & 2 Combined. Phil Anderson W0XI96	£14.00	
THE CRYSTAL SET HANDBOOK & VOL. 3 XTAL SET SOCIETY NEWSLETTER.		
Phil Anderson W0XI	£7.00	
CRYSTAL SETS. The Xtal Set Society Newsletter, Volume 5. Phil Anderson W0XI	£7.00	
CRYSTAL RAOIO HISTORY, FUNDAMENTALS AND DESIGN. P.A. Kinzie122	€8.00	
CRYSTAL SET PROJECTS - 15 RADIO PROJECTS YOU CAN BUILO. Phil Anderson160 CRYSTAL SET LOOPERS, A3 TUBER & MORE. Volume 8 Xtal Set Society Newsletter128	£10.00	
CRYSTAL SET LOUPERS, AS TODER & MORE. VOIDING & ALGI SET SOCIETY REPOSETED	210.00	
Mana Q Lag Packs		
Maps & Log Books	62.75	
AMATEUR RADIO LOGBOOK (RSGB)	£3.75 £8.00	
GREAT CIRCLE MAP 600mm x 600mm	£1.50	
NORTH ATLANTIC ROUTE CHART	£7.00	
RADIO AMATEURS MAP OF THE WORLD New Edition980 x 680mm	£7.00 £3.75	
RECEIVING STATION LOG BOOK (RSGB)	£6.95	
Morse		
SECRETS OF LEARNING MORSE CODE Mark Francis	£6.95	
Microwaves		
AN INTRODUCTION TO MICRO-VAVES (BP312), F.A. Wilson	£3.95	
ARRI UHF/MICROWAVE EXPERIME VTER'S MANUAL. Various Authors	£15.50	
ARRL UHF/MICROWAVE PROJECT MAN UAL VOL 2	£15.50	
MICROWAVE & WIRELESS COMMUNICATIONS TECHNOLOGY, Joseph J. Carr	£35.00	
MICROWAVE HANOBOOK - CONSTRUCTION & TESTING VOL 2 (RSGB)	£18.99	
MICROWAVE HANOBOOK - BANDS & EQUIPMENT VOL 3 (RSGB)	£18.99	
Operating & Handbooks		
ALL ABOUT HAM RADIO, Harry He 290	£16.50	
ARRL HANOBOOK 2000 76th Edition	£24.00	
ARRL HANOBOOK 2000 ON CDROM	£18.50	
ARRL RADIO BUYERS SOURCEBOOK VOL.1.1 (QST Reviews 1981-1991)	£11.50	
ARRL VHF/UHF RADIO.BUYER'S SOURCEBOOK	£11.50	
COMPLETE DX'ER. Bob Locher	£9.50 £7.50	
HAM RAOIO MAOE EASY (ARRL). Steve Ford	£11.50	
HINTS AND KINKS FOR THE RADIO AMATEUR. Edited by Charles L. Hutchinson and Oavid Newkirk	£9.50	
LOW PROFILE AMATEUR RAOIO (ARRL). Jim Kearman KR1S124	£7.50	
TRANSMITTER HUNTING - RADIO DIRECTION FINDING SIMPLIFIED.		
Joseph D. Moell & Thomas N. Curlee	£24.95	
Packet		
HF DIGITAL COMPANION. Steve Ford120	£7.50	
NOS INTRO: TCP/IP OVER PACKET RADIO, Jan Wade G3NRW	£11.50	
PACKET RAOIO PRIMER (RSGB). Dave Comber GBUYZ & Martyn Corft GBNZU	£10.50	
PRACTICAL PACKET RAOIO. Stan Horzepa	£10.50	
	2,,00	
Propagation		
AN INTRODUCTION TO RADIO WAVE PROPAGATION BP293, J.G. Lee	£3.95	
YOUR GUIDE TO PROPAGATION (RSGB) Ian Poole	8 £6.95	
ORP		
ARRL LOWER POWER COMMUNICATIONS - THE ART & SCIENCE OF QRP.		
Richard Arland K7SZ 20.	£11.50	
ORP POWER (ARRL)	5 £9.00	
INTROOUCING ORP. Dick Pascoe GOBPS 4. W1FB's QRP NOTEBOOK (ARRL). 2nd Edition. Doug OeMaw W1FB	£6.95	
WIFE'S UNP NUTEBOOK (ANNL), 2nd Edition, Doug Demaw WIFE.	LB.00	
Test Equipment		
AN INTRODUCTION TO THE ELECTROMAGNETIC WAVE BP315. F.A. Wilson12	2 £4.95	
BUILO YOUR OWN TEST EQUIPMENT, Oavidson	5 £19.95	

	_	
	Pages	Price
GETTING THE MOST FROM YOUR MULTIMETER BP239. R.A. Penfold. HANDS-ON GUIDE TO OSCILLOSCOPES. Barry Ross	102	£2.95 £20.95
HOW TO USE OSCILLOSCOPES & OTHER TEST EQUIPMENT BP267, R.A. Penfold	104	£3.50
MORE ADVANCED USES OF THE MULTIMETER BP265. R.A. Penfold	96	£2.95 £17.99
TEST EQUIPMENT CONSTRUCTION BP248. R.A. Penfold. TEST EQUIPMENT FOR THE RADIO AMATEUR. Clive Smith G4FZH	104	£3.99
		£10.55
VHF		
ALL ABOUT VHF AMATEUR RADIO, W. I. Orr W6SAI. VHF/UHF HANDBOOK (RSGB). Dick Biddulph G8PDS	163	£8.95 £22.00
YOUR MOBILE COMPANION, Roger Butch YOUR VHF COMPANION, Steve Ford	190	£8.50 £7.50
	230	27.50
ELECTRONICS		
General		
BEGINNERS GUIDE TO MODERN ELECTRONIC COMPONENTS BP285	166	£4.99
CIRCUIT SOURCE BOOK 1 - BP321, R.A. Penfold	214	£4.95 £4.95
OIGITAL ELECTRONICS (CO-ROM). Mike Tooley	n/a	£45.00 £4.95
ENCYCLOPEDIA OF ELECTRONIC CIRCUITS Vol. 7	1128	£32.95 £4.99
FAULT FINDING ELECTRONIC PROJECTS BP391	198	£4.95
HOW ELECTRONIC THINGS WORK AND WHAT TO DO WHEN THEY DON'T, Goodn HOW TO TEST ALMOST EVERYTHING ELECTRONIC	nan390 326	£16.95 £16.95
LADOER CRYSTAL FILTERS. John Pivnichny N2DCH	134	£14.95
NEWNES AUDIO AND HI-FI ENGINEER'S POCKET BOOK 3rd Edition. Vivian Capel PARTS GALLERY & ELECTRONICS CIRCUITS & COMPONENTS (CD-ROM). Mike Toole	yn/a	£35.00
PICTUTOR (CO-ROM), John Oecker		£45.00 £3.99
PRACTICAL OIGITAL ELECTRONICS FOR TECHNICIANS. Will Kimber	262	£12.99
PRACTICAL ELECTRONIC FILTERS BP299. Owen Bishop PRACTICAL ELECTRONICS HANOBOOK. Ian Sinclair		£14.95
PRACTICAL OSCILLATOR CIRCUITS BP393. A. Flind	136 n/a	£4.99 £18.00
RADIO FREQUENCY TRANSISTORS, PRINCIPLES & PRACTICAL APPLICATIONS Dye/Granberg (Motorola). Hardback		
SCROGGIES - FOUNDATIONS OF WIRELESS & ELECTRONICS. 11th Edition	292	£19.99
TECHNICAL TOPICS SCRAPBOOK (RSGB). 1990-94. Pat Hawker	84	£3.99
UNDERSTANDING BASIC ELECTRONICS (ARRL)	314	£15.50
W1FB's DESIGN NOTEBOOK (ARRL). Doug DeMaw W1FB.	195	€8.00
Data		
ARRL ELECTRONICS OATA BOOK. Doug OeMaw W1FB.	260	€8.95
ELECTRONIC HOBBYIST DATA BOOK BP396. R.A. Penfold	242	£5.95
PRACTICAL ELECTRONIC DESIGN OATA BP316. Owen Bishop	327	£5.99
PRACTICAL RF HANOBOOK (2nd Edition). Ian Hickman	176	£18.99
SECRETS OF RF CIRCUIT DESIGN. New Edition (Hardback) Joseph CarrSOLID STATE DESIGN FOR THE RADIO AMATEUR (ARRL)	405	£41.95
Les Hayward W7ZOI & Doug DeMaw W1FB	256	£11.50
SPREAD SPECTRUM SOURCE BOOK TOWERS INTERNATIONAL MOSPOWER & OTHER FET SELECTOR	140	£19.95
TOWERS INTERNATIONAL TRANSISTOR SELECTOR - UPDATE 5		£24.95 £5.95
B 1 44		
Projects	00	e7.05
33 SIMPLE WEEKENO PROJECTS/CQ	104	£4.99
BUILD YOUR OWN INTELLIGENT AMATEUR RADIO TRANSCEIVER. Randy L. Hender COIL OESIGN & CONSTRUCTION MANUAL BP160. B.B. Babani	son350	£25.95 £3.95
HOW TO DESIGN & MAKE YOUR OWN PCBs BP121. R.A. Penfold	66	£3.99
MORE ADVANCED POWER SUPPLY PROJECTS BP192. R.A. Penfold	wnes170	£10.95
PROJECTS FOR RAOIO AMATEURS & SWLs BP304. R.A. PenfoldRADIO RECEIVER PROJECTS YOU CAN BUILO	92	£3.95 £20.95
SIMPLE SHORT WAVE RECEIVER CONSTRUCTION BP275. R.A. Penfold	88	£3.95
Valves/Tubes		
ELECTRON TUBE LOCATOR, George H. Fathauer	350	£21.95
ESSENTIAL CHARACTERISTICS (TUBES & TRANSISTORS) (Original publishers Gene Electric) Re-published by Antique Electronic Supply (Arizona)	ral 475	£10.50
HANOBOOK OF RADIO, TV, INOUSTRIAL & TRANSMITTING TUBE & VALVE EQUIVAL RADIO VALVE GUIDE BOOK VOL 1	ENTS60	£2.95
RADIO VAI VE GUIDE BOOK VOL 2	42	£2.95
RAOIO VALVE GUIDE BOOK VOL 3RAOIO VALVE GUIDE BOOK VOL 4	48	£2.95
RADIO VALVE GUIOE BOOK VOL 5 MASTER INDEX TO VALVE TYPES, BOOKS 1-5	44	4 £2.95
RCA RECEIVING TUBE MANUAL (Original Publishers Radio Corporation Of America)		
Re-published by Antique Electronic Supply (Arizona) RCA TRANSMITTING TUBES (Original Publisher Radio Corporation of America)	384	£10.50
Re-published by Antique Electronic Supply (Arizona). TUBE SUBSTITUTION HANOBOOK.	318	£10.50
VALVE AMPLIFIERS. Morgan Jones.	37	4 £25.00
VALVE & TRANSISTOR AUOHO AMPLIFIERS. John Lindsay Hood	310	L 19.95

Check out our Website for a selected description of these books (01202) 659930

www.pwpublishing.ltd.uk/books









OR USE THE ORDER FORM ON PAGE 76

STOP PRESS!

ML&S Appointed Official UK distributor for JRC Ham products.

Continuing the success of ML&S for short wave & Scanning equipment in the U.K., we are proud to announce our appointment by JRC U.K. Ltd. All products purchased from ML&S will therefore be backed by the UK importer.

Internationally accepted as the benchmark receiver throughout the world, the NRD-545 is still the professional's choice.

Specifications

- Frequency Range .1 29.9999MHz
- Type of reception USB, LSB, CW, RTTY, AM, FM, WFM (When CHE-199 installed)
- Memories 1000 channels
- Receiving system Triple superhetrodyne
- Image rejection 70dB or more
- IF rejection 70dB or more
- Dimensions 330W x 130H x 285D (mm)
- Weight Approx. 7.5kg

Features

- Digital Signal Processing by One-Chip DSP
- Wide Band 30-2000MHz
- Converter option (CHE-199)
- Remote control by PC

SEE THE NEW 'SHOPPING BASKET' ML&S WEB SITE AN



NEW Icom ICR-3e

It seems Icom have done it again, with the far eastern release It seems from have done it again, with the far eastern release of the worlds first handheld scanner receiver, with something extra special to keep you interested even if the waves are dead: a fully functional, built-in multi mode colour TV! This breathtaking achievement has had everyone at Northfield Avenue gasping all day, and we haven't even seen a full spec yet! however, we've managed to gather the following tidbits from our friends at Icom...

- Receive: audio and video at full scan rate!
- **Wideband Scanner Receiver**
- .495KHz 2450MHz Frequency coverage.
- **Full Range of accessories**
- **Dual Receive.**



Yaesu VR-500 Pocket Scanner

Also available on finance, NO DEPO

& 48 payments of only £57.63 p/m

100kHz - 1.3GHz AM/FM/WFM/SSB/CW BAND SCOPE PC PROGRAMMABLE

CALL FOR BEST PRICE



Icom IC-R75E

worth £69.95

AVAILABLE ON FREE FINANCE - ZERO APR ONLY £99 DEPOSIT, THEN 12 x £50 p/m.

NEW YAESU VR5000

Yaesu have just announced a new base scanner.

This is their first scanner

Features include:

- 12 volt operation
- 100kHz 25999.9998MHz frequency range
- Operating modes are CW, LSB, USB, AM, AM-N, WAM, **EMN AND WEM**
- Real Time Band Scope
- 2000 memories
- World Clock



Case size is 180w x 70 h x 203 deep. (Weight approx 1.9kg).

Options include:

- DSP Bandpass, Notch and Noise Reduction Filters
- Digital Voice Recorders

CALL NOW FOR THE LATEST UPDATE

MARTIN LYNCH & SONS 140-142 NORTHFIELD AVENUE, EALING, LONDON W13 9SB







SAVE EXTRA POUNDS!! www.hamradio.co.uk

The JRC NRD-345 Whilst JRC offer the ultimate receiver in the

shape of the NRD-545, for those of you who can't quite convince yourself, the NRD-345 makes a low cost alternative. Simple to use and built to the same standards as its big brother, take a closer look at the 345 and of course the price!

- .1 30MHz Coverage
- AM/CW/SSB/Fax
- **AM Synchronous Detection**
- One Chip DDS-1C Digital **Synthesizer**
- Noise Blanker
- High Sensitivity & wide dynamic range

RRP £699 ML&S £399

Also available of finance, NO DEPOSIT & 24 payments of £20.31 p/m.

NEW AOR AR-8600

At last the long-awaited base version of the AOR8200. While the operation and logic of this unit are the same as the AOR8200 the AOR8600 front end is re-designed to cope with base antennae. This radio will be at

home in the car or on the desk top. Coverage is 500kHz -2040MHz.

Options include computer control, Plug-in memory module for 400 memories, CTCSS decode, Record Chip for 20 seconds of audio, Tone Eliminator and Voice Inverter.

PRICE TO BE ANNOUNCED



AOR AR-5000A RRP £1395.00 NO DEPOSIT, THEN 36 x £51.85 p/m. AOR AR-5000+3

The AR-5000+3 including AFC Synchronous AM & noise blanker. RRP £1699 NO DEPOSIT. THEN 36 X £58.54 p/m.



from this advert and claim a FREE copy of the new **Ultimate Scanning** Directory worth £19.95!

AOR AR-3000A RRP £699.00 NO DEPOSIT THEN 36 x £25.98 p/m. AOR AR-3000A plus RRP £819.00 NO DEPOSIT THEN 36 x £30.44 p/m.

Buy any radio on finance

FREE MyDEL AT2! RRP £349. DSP UT-106 at only £59.95. **AVAILABLE ON**

FREE FINANCE -**ZERO APR** ONLY £49 DEPOSIT, THEN 12 x £25 p/m.

including a FREE MyDEL ATU AT2 worth £69.95!



Icom ICR-2E

Including matching Icom LC-143 carry case & FREE carriage. £149.00



AR-8200 MkII

Now with higher power NiCads, TXCXO, New Black Cabinet and other enhancements. In stock in limited numbers at £419.00 No deposit and 36 x £15.57 p/m.



dressler active antennas

The full range of dressler antennas are now available from ML&S.

RA 40

Technical performance

40kHz-40MHz at full performance 40MHz-108MHz

Output impedance . 50-75 ohm coaxial Connector to Rx

PL comes as the standard. Other standards can be fitted upon request

5dB +/-0.2dBs +45dBm IP 3rd order Gain Intercept Point (10MHz/12V) DC power supply

11.5-13 volt DC at 70mA typ. (230V mains adaptor for 12V DC is supplied with the 30 50mm can be fitted

Mast diameter Dimensions ARA40 115cm total length with

glassfibre whip. Antenna tube 40mm x 140mm ARA40 TEL 125cm total length

with telescopic whip extended. 45cm minmum length. Antenna tube 40mm x 140mm Ideal for portable radio

ARA 60

Technical performance

performance) 60-120MHz

2-3dB less gain 50-75 ohm coavial PL type delivered as Connector to Rx standard. Other standards can

be fitted on request 10dB - -0.2dBs Intercept Point -50dBm IP 3rd order 10MHz 12V) 11.5-13 voit DC at 80mA typ.

DC nower supply (230V 12V DC stabilised the antenna)

30-50mm can be fitted 115cm total length. Antenna tube 50mm x 160mm

Ideal for base stations

ARA 2000

Technical performance

Mast diameter

50-2000MHz 50-75 ohms coaxial 19d8 -1000MHz 18dB -1400MHz 16dB -2000MHz 1.5-2dB -1000MHz

Noise figure 1.8-2.5dB -1500MHz 2.5-4dB -2000MHz

3rd order IP -35dB typical to mediance 50-75 ohms coaxial to standards N type connector at the antenna. BNC male connector

to the receiver 12V DC at 160mA DC. Power supply for 230V AC is delivered comes with the antenna

ength 450mm. Diameter 90mm 2kg

ns wall plug adaptor (230V A/12V DC). Interface unit

A/12V DC). Interface unit (remote supply unit) 12m coaxial cable and mast mounting clamps £169

This outstanding range is ideal for use with all base station receivers, the ICR-8500, AR-5000, PCR-1000, NRD-545, FRG-100 & more! Beautifully constructed and designed in Germany \cdot we are pleased to be appointed for this range of products

PAID IN 6 MONTHS APR APR

Credit Price *T A P

site: www.hamradio.co.uk



OPEN SEVEN DAYS A WEEK - MON - SAT 9,30 - 6,00, SUNDAYS 10,00 - 4,

The QSL Business

Paul Essery
GW3KFE tells
us how to get
the best QSL
returns from
amateur
stations.

The process of obtaining QSL cards divides naturally into five tutorial steps, here is my rough and ready guide to QSL success.

Logging The DX

For the licensed amateur, simple - work the guy, log the contact, write out the QSL card. What percentage come back 'not in log' or, worse, just don't come back? Moral: be sure you've got the other guy's callsign correct and be equally sure he's got yours correct. Modern sloppy operating, 'last two letters' and so on may be fashionable, but really they're as useful as an igloo in the Sahara.

Take great care to log the callsign correctly and note the frequency as accurately as possible - you never know when some twit won't try to pirate the DX callsign! These goons are usually pretty easy to spot, but if you log the phoney and his frequency plus some of the stations who 'fall for him', that will be useful knowledge to the DX station, provided you log and report to the real one.

For the listener, t'aint so easy. The DX station feels

no compulsion to answer a basic listener report, so to get a card, the listener must somehow spark the DX station's interest enough for him to return a card. Nowadays, most DX stations have a 'QSL route', usually to a QSL Manager, such a manager takes on the chore of writing out the cards without the 'pleasure' of the action.

So, a listener report needs to be both interesting and useful. If it is to go direct to the DX station, the 'useful' is priority, if to a manager, 'interesting' is most important. To be useful, the listener needs to be ear-wigging for quite a while, preferably switching between two receivers. One can monitor the pile-up, the other one can look at the rest of the band.

Imagine the DX is complaining he isn't getting calls from Europe, but you can hear Europeans in the pile-up and, elsewhere on the band Europeans working into countries near the DX. He can construe your report in terms of his problem.

If you know he's a 'propagation nut' you might plot the S-meter reading of his signal over a period of hours,



carefully recording only those moments when he's 'in the clear' - for the rest of the time the meter is only reading the QRM level. The more detail in your report the better.

A very useful bit of information might arise when you can hear both ends of the QSO and there are two stations who can't hear each other and think it's their QSO. You might thus help resolve a problem for the DX station!

In terms of 'interest', it ain't so easy. Personally I doubt if a letter alone is much use. If you've got 25000 contacts in the log, even if 50% are errors, that is still several thousands of QSLs to be written out, so reading a letter is a chore. If the QSL Manager is 'on the level', each report must be checked in the log. The log may be computerised, but there are still a lot of amateurs about who use paper logs.

A good photograph? It's worth a try. The shack, the antenna farm, the baby sitting at the receiver, perhaps the YL/XYL dressed to kill and sitting in the shack chair - anything to make the QSL Manager sit up and take notice! Having secured his interest, you must still include a useful report that he can send to the DX operator. Once you've got his interest, then he'll look at the extended report letter enclosed with the card.

The Report

I advise a personalised QSL card, perhaps with the 'interest' bit on the front, a brief report on the back, plus something like 'see enclosed for more a detailed report on your signals'. Then you can either use a letter or invent a form, but either way be quite sure it is readable, meaning clearly written.

Many times I've had listener reports which were totally unreadable - no excuse nowadays when typewriters and word-processors are ten-a-penny. However, do be sure your signature is genuine or say why!

Where To Send It

In a pile-up the DX station will give his QSL route every so often. Get it written down and to be quite sure, stick around until the next time he sends it, to check you got it right. My own rule is that if I've got it three times and they all agree to the very last letter, then I've probably got it! That's usually the moment when the XYL hollers that its feedtime. So, I write it next to the contact in the log.

If the DX station, say for example, 'QSL via GW3KFE' and you haven't a clue as to this mysterious character's address, then you have various ways out. Perhaps the first is a peep at the DX columns in the magazines. If that fails, the station may have a web page. And, of course, the German Funk-Amateur magazine publishes a list of QSL addresses annually, 96000 in the current issue, which comes either as a CD-ROM or in book form. Write to: PO Box 73, D-10122 Berlin, Germany - you can pay by credit card. You need Windows 3.x or later to use it.

Enclosures

Either a stamped addressed envelope stamped with the correct amount of stamps of the appropriate country or an addressed envelope with appropriate IRCs (International Reply Coupons) which can be bought from the Post Office. If you are at all active, you'll probably have received IRCs which you can put to use in your own turn. Note that some countries need more than one IRC.

A third alternative is a US dollar bill, sometimes called a 'green stamp'. Your bank can get these for you. It should be noted here that the US dollar bill

seems to be valued and accepted in all countries, sometimes more so than the local money.

I have a friend who for some time now has, when chasing a card for a 'new one', sent a two dollar bill! His argument is simply that they are a bit rarer and so of more interest on the one hand, and on the other they give the recipient a bit of a profit notice to return your card.

The Envelope

Obviously, a good, stout one for a direct card or to the Bureau. The s.a.e. inside may be a bit thinner but should still be man enough to get the QSL back to you undamaged. Take care to address the envelope correctly and double check you've got it right. If an Air Mail sticker is required, put it on.

Above all, don't put a callsign anywhere on the outside of the envelope. In many countries, the postal systems are corrupt, working in such a place a sorter with any savvy will very soon realise that envelopes mentioning callsigns probably contain negotiable currency. Opening the envelope abstracting the IRC or money and destroying the rest becomes inevitable. You can't blame the DX or the Manager or indeed the Bureau if some crook pinches your card and contents. For the same reason, but more so, don't ever put coinage in the envelope.

Bureau

What about the QSL Bureau System? Of course it is a bit slower. This is why.

Firstly you send a batch to the Bureau, the Bureau sort and send it on to the Bureau at the other end. That Bureau passes the cards to the DX station or manager. Once there, usually the cards to be sent via the Bureau are dealt with after all the direct ones. And, of course, there are the odd 'rogue' QSL Managers who just won't respond to a Bureau card at all.

However, given that there are envelopes in the Bureau with suitable stamps at each end and given that the guy at the other hand shifts his cards promptly, then the Bureau system is good, and a darned sight cheaper.

Common sense says no Bureau can afford not to move their cards - they'd be smothered in a few days! What they do do though is make quite sure that when they send a pack onto another Bureau they get the most economical rate. In general, all the alleged failings of the Bureau system are down to the people at the ends - the goon who waits several months before he gets around to sending a batch of cards off or the other one who fails to keep envelopes in the Bureau. You cannot blame the Bureau for those clowns.

My own feeling, for what it is worth, is that the DXAC at Newington should refuse to accredit any operation that doesn't guarantee to respond to Bureau cards. I believe that the requirement to QSL direct with dollar bill or IRC hits firstly the new young entrant to the s.w.l. game and secondly the old timer subsisting on a pension which fails to keep track of inflation. Those youngsters are desperately needed with the number of amateurs falling world-wide.

Your envelopes for the Bureau should be of a size that will take a normal card without folding - and that says your own card should be of a normal size too! A QSL Bureau must shift the cards as quickly as possible or it drowns in the things! Again, for your benefit, they put the maximum number of cards in your envelope for your stamp. Your envelopes should be stamped with stamps from a stamp book, these are labelled '1st' or '2nd' and are still valid when the rate changes.

In conclusion, while the above hints won't guarantee you 100% success, you can certainly improve your return rate!





Low Noise Medium Wave & Tropical Band Antennas

he medium wave (m.w.) and tropical bands are popular with DXers, including the sub-specialist a.m. broadcast band fans. The character of these bands, which are found from 500kHz to about 7.5MHz (which I will collectively call the 'low-bands'), is very different under varying conditions. For example, at the low end, where the medium wave is found, during the day signals are local ground wave only. But at 7MHz, signals out to several hundred or even a thousand kilometres are heard. At night, the Sun goes down and the nature of the ionosphere changes. The absorptive D-layer disappears, and the F1/F2 layers begin to merge and move higher. As a result, even the m.w. 'skip' signals begin to roll in, and continue until local sunrise the next morning.

These 'low-bands' are home to a bewildering variety of signals, and that may account for their popularity. The info panel shows some of the types of signals found (although my list may be biased towards listeners on the east coast of the USA).

A Problem Lurks In These Bands!

You don't listen long in the low-bands before noticing that the noise level is considerably higher here than in the higher short wave bands. There are a number of sources (**Fig. 1.1**) of this noise. Some of these can be dealt with at the source, while others are beyond our ability to affect so must be dealt with at the receiver/antenna end.

We are all familiar with lightning bolts. The lightning oscillates back and forth between positive and negative ends very rapidly, and is effectively a fast rise time pulse. As a result, it will have significant harmonics well into the lowband, although the peak is below 500kHz. Short blasts of static characterise this noise.

The 50/60Hz alternating current (a.c.) power lines are a significant source of noise in the lowbands. This may seem counterintuitive because those bands are so low in frequency compared with the bands we are discussing. The problem is that the harmonics of 50/60Hz extend well into the low-band region of the spectrum. Although they may be down many dozens of decibels from the fundamental, the high voltage and high power levels of the fundamental still leave those 'way down' harmonics significant to radio receivers at short distances. This situation is seen in the spectrum chart of **Fig. 1.2**.

Several mechanisms are found in 50/60Hz a.c. interference. First, of course, is radiation from the high voltage distribution lines, and the local lower voltage residential feeders. The transformers also radiate signals. If any of the connections in the electrical circuit are loose or corroded, then the possibility of higher order harmonics increases significantly.

Short Wave Magazine, August 2000

Once you get inside the house the electromagnetic interference (EMI) situation deteriorates rapidly from room to room. Computers send out very large signals, especially if one is so unwise as to buy unshielded interconnection cables. Light dimmers, microwave ovens, motors on appliances and heating equipment, appliances, and electrical blankets all have the potential for creating EMI.

Television sets and v.c.r.s are particularly troublesome in populated areas. In my neighbourhood, which is a suburb of Washington, DC, the housing density is moderately high. I can tell by listening to my Drake R8A receiver when a popular television show is being aired. How? Try listening to the low-bands! In the United States and Canada television receivers follow the NTSC colour TV standard (which some claim means 'Never Twice Same Colour'). This means that the horizontal deflection system operates at 15.734kHz. It is a high powered pulse with a moderately fast rise time. The harmonics of 15.734kHz are found up and down the radial dial all the way up to about the 13m band!

To make the situation worse, the NTSC colour sub-carrier operates at 3.58MHz, and often has enough power level to radiate through poorly shielded television and v.c.r.s. The situation in countries where the PAL and SECAM systems are used may be different, but they are certainly similar.

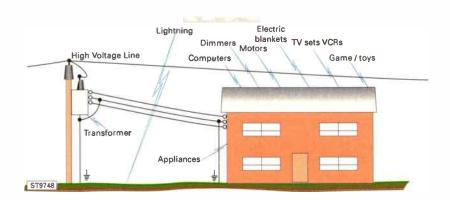
As The Antenna Sees It

A representation of how the radio signal looks to the antenna can be seen in **Fig. 1.3**. It looks like an advancing wave front. Although the actual shape is curved, at the very local level of the radio antenna it can be viewed as a plane surface as in **Fig. 1.3**.

The radio signal is an electromagnetic wave, so has both electrical and magnetic fields, which are represented by vectors in **Fig. 1.3**. The dotted line vectors represent the magnetic field, while the solid

In part one of this two part series, Joe Carr K4IPV suggests some very useful antennas for frequencies up to 7.5MHz, just the job if you are a lowband DXer.

Fig. 1.1: Noise sources abound, and some of them peak in the lowband region of the spectrum.



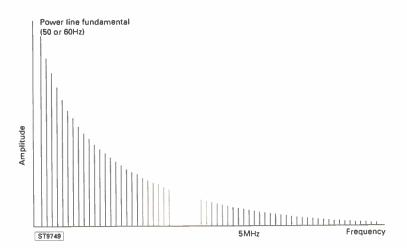


Fig. 1.2: AC power lines operate at either 50 or 60Hz, but can have harmonics that are significant to radio reception well into the short wave spectrum.

lines represent the electrical fields.

The polarisation of the signal is represented by the direction of the electrical field vector. In Fig. 1.3a we see vertical polarisation, while in Fig. 1.3b horizontal polarisation is seen.

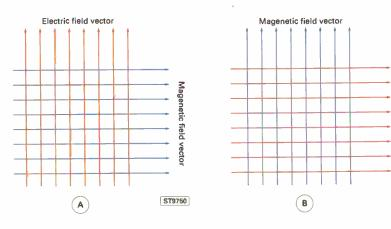
The direction of the antenna wire at the transmitter determines the polarisation. A vertical antenna produces vertical polarisation, while a horizontal wire (like a dipole) produces horizontal polarisation.

Antennas have a reciprocal nature, so one can expect the horizontal antenna to respond better to the horizontally polarised signal, while the vertical antenna responds better to the vertically polarised signal. Using an antenna in a cross polarised situation can result in a loss of 20 to 40dB, depending on local conditions and ground reflections.

Traditional Low-Band Antennas

Although there are several different forms of antenna used in low-band, the most popular are the dipole and the random length Marconi. The latter are perhaps more popular because of the length required of a dipole. At 3MHz, for example, the half wavelength dipole is about 50m long. As a result, many urban and suburban listeners will opt for a short random length Marconi such as Fig. 1.4. One end will be connected to a support structure such as a tree, mast or another building. The receiver end will be brought through a wall or window to the radio receiver antenna terminal.

Fig. 1.3: Radio signal as seen by the antenna. a) vertical polarisation; b) horizontal polarisation.



Note that the example antenna of **Fig. 1.4** is sloped, so will exhibit both horizontally and vertically polarised responses.

The low-band antennas used by most listeners are close to the Earth's surface (i.e. less than quarter wavelength), so present some interesting problems. The reception is primarily by ground wave during the day. The ground wave is attenuated by contact with the Earth's surface, especially over terrain of low electrical conductivity (G). The degree of attenuation is inversely proportional to frequency, and directly proportional to ground conductivity. As a result, medium wave broadcasters value frequencies in the low end of the band over frequencies in the high end.

The attenuation of the signal is greatest for horizontal polarisation because the electrical field vector is parallel to the conductive ground. This is the reason why m.w. and other low-band broadcasters prefer vertically polarised antennas. The attenuation of vertically polarised signals is considerably less.

Antennas respond differently close to the ground than at altitude. Beezley (1995) performed simulations of a short single wire antenna (presumably similar to a listener's short random length Marconi). The wire showed a horizontal antenna response to noise signals that was -34dB below the vertical orientation at 3.5MHz, and -42dB at 2MHz. Clearly, one would expect the horizontal antenna to be less sensitive to noise than a vertical antenna.

Radio reception is a matter of signal-to-noise ratio, rather than absolute values of signal level. The strongest signal is still inaudible if the local noise is considerably stronger. On the other hand, a weak signal can be raised to a comfortable listening level by reducing the noise. Even though the signal power is weak, the signal-to-noise ratio is favourable, so the signal is viable. A Beezley designed horizontal antenna that we will consider shortly showed a -20.5dB response to sky wave signals compared with a reference vertical, but the noise response was -45.1dB. The net (which is what counts in the practical sense) was a 24.6dB improvement in signal-to-noise ratio for the new design.

The dipole is normally thought to have a 'figure of eight' pattern with maxima perpendicular to the wire, and minima (nulls) off the ends. One would, therefore, expect to find noise arriving off the ends of the receiving antenna to be reduced substantially. However, Beezley (1996) demonstrated that a dipole close to the ground may respond to vertically polarised ground wave signals better off the ends than perpendicular! Part of this effect is due to the radial component of the vertical antenna found due to 'bending' of the electrical field vectors over lossy ground.

Low-Noise For Low-Band

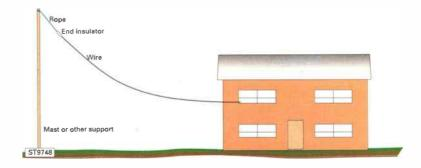
The traditional approach to receiving low-band signals in a high noise environment is to use a small loop antenna. Because such antennas have been covered in depth in this magazine in the recent past, I will not dwell on their designs. They work for low noise performance because they respond better to the magnetic field of the radio signal, rather than the electrical field.

Because most EMI sources tend to have larger
Short Wave Magazine, August 2000

electrical fields, the relative response is more favourable even though the antenna exhibits a loss compared with a dipole. If the small loop antenna is shielded, with a small gap to prevent the shield from acting like a one-turn loop, then the magnetic response is retained while the electrical response is diminished even further.

Another approach to the low-noise problem was the Beverage antenna. It was used by the US Navy for monitoring Japanese home islands m.w. broadcasts at receiving stations in Hawaii and California. The Beverage has a high response to vertically polarised signals because it must be constructed over relatively lossy (i.e. low conductivity) soil. Such conditions cause bending of vertically polarised electrical fields in radio signals, producing a radial component close to the surface. The Beverage is sensitive to this component. The Beverage is said to work best when the far end is in salt water or brackish swamp water, and the receiver end is in rocky, sandy soil. So unless you are at the beach, the antenna may not work well.

The Beverage also suffers another little problem that makes it less desirable in practical situations. The antenna must be two wavelengths



long, or longer. At 2MHz the Beverage antenna would be 300m long! Few of us can afford the luxury of such an antenna...and even if you had the land could you afford the wire and telephone poles needed to support the wire?

Fig. 1.4: Short, random length Marconi antenna of the sort often used in low-band by DXers on a budget.

Next month, Joe Carr discusses more low-band antenna types.

540kHz - 7.5MHz DX

540kHz-1.7MHz. Medium Wave broadcasting (formerly ended at 1600MHz). A large number of stations will be heard, especially after dark. North American stations are spaced every 10kHz (e.g. 780 and 790kHz). Other nations use frequencies between the North American frequencies (e.g. 785 and 795kHz).

1.800-2.000MHz. Amateur radio (160m band). c.w. and s.s.b. Active from evening to sunrise, especially during late autumn and winter months.

2.000-2.850MHz. Maritime s.s.b., c.w. and RTTY. International voice emergency and distress channel is 2.182MHz. Also check out 2.082, 2.638 and 2.782MHz. Coast Guard marine weather broadcast at 2.670MHz. At times you may hear South American, African and Pacific rim domestic a.m. broadcast services, especially between 2.300 and 2.500MHz (2.500MHz is used by WWV/WWVH).

2.850-3.150MHz. Some c.w. and u.s.b. s.s.b. voice communications and weather broadcasts. Primarily airlines.

3.150-3.400MHz. Fixed station and mobile stations. Some US Federal Emergency Management Agency stations. Time and frequency station CHU (Canada) on 3.330MHz. Portion of the band used for tropical broadcasting.

3.400-3.500MHz. Similar in use to 2.850-3.105MHz.

3.500-4.000MHz. 80/75m amateur radio band. Modes c.w. and RTTY are found from 3.500 to 3.750MHz. From 3.750 to 4.000MHz, I.s.b. s.s.b. is used. Occasionally you will hear European and African broadcasters, and a South American standard time and frequency station on this band.

4.000-4.065MHz. Fixed station and Military Affiliate Radio System (MARS) stations. 4.065-4.438MHz. Maritime c.w., RTTY and u.s.b. s.s.b. signals. Check 4.125MHz (international calling channel).

4.440-4.650MHz. Fixed and mobile allocations. Check out 4.449MHz for USAF u.s.b. voice activity.

4.750-4.995MHz. 60m tropical broadcast band. African stations will begin to appear right after local sunset, and continue until late evening. Also look for South and Central American stations, and Pacific rim (e.g. Indonesia) stations.

5.730-5.950MHz. Numerous stations using c.w., RTTY and s.s.b. U.S. Weather Bureau operates a network on 5.923 using u.s.b. s.s.b. voice. Also found are Department of Energy, NASA and USAF. The NASA frequency (5.810MHz) is used in support of space shuttle launches.

5.950-6.200MHz. 49m international broadcast band. Signals from Europe, South America, Asia, Eurasia, and Pacific areas (a.m.).

6.200-6.525MHz. Maritime communications. c.w., RTTY, and u.s.b. s.s.b. voice. Often used for inland waterway communications.

7.000-7.300MHz. Amateur radio operations. c.w. and RTTY is used from 7.000 to 7.150MHz, while l.s.b. s.s.b. voice and slow-scan TV is found in 7.150-7.300MHz range. At night international broadcasters share this band. This band is active at all hours. During the day communications from strictly local to about 1300-1600km occurs. After sunset, distances increase. All continents can be heard at various times of the day.

7.300-7.500MHz. CHU (Canada) time and frequency station on 7.335MHz in French and English. US Customs Service and Interpol (international police agency) use this band on occasion. Also, some international broadcasters are found.



RADIAMINID

42 BROOK LANE GREAT WYRLEY, WALSALL WEST MIDLANDS WS6 6BQ WE ARE 5 MINS AWAY FROM J11 M6 SALES & SERVICE TEL: 01922 414796 FAX: 01922 417829

£ RRP inc VAT

TELEPHONE SALES ON 01922 414796

Open Mon-Fri 9.30 -6.00pm. Sat 9.30 -4.00pm







There is NO CHARGE for using credit cards

USED EQUIPMENT PX WELCOME BEST PRICES PAID!

Telephone
Dave (G1LBE)
for more
details.

Model Description

AR5000 High performance full featured wide band all mode base receiver 10kHz - 2600 Mhz. IF selection as standard 220kHz, 110kHz, 30kHz,

15kHz, 6kHz, 3kHz (500Hz optional). Supplied with mains power supply. £1359.0

AR5000+3 High performance base receiver with three enhanced options

factory fitted: noise blanker, synchronous AM, automatic frequency control. £1529.00

AR3000A Unique all mode extremely wide band base-mobile receiver 100kHz - 2036mhz with no gaps. RS232 port fitted. £750.00
AR3000A

+(plus) Customised AR3000A with switchable narrow SM & SAT filters, Tape relay, SDU ready and discriminator output. £829.00

Series 2 New advanced wide band all mode hand-held receiver with enhanced microprocessor facilities, slot card options available, multi-function display. £339.00

AR8000 The New Concept. Wide band all mode hand-held receiver with many microprocessor facilities, dot matrix display and computer compatibility. £296.00

ICOM R2 0.1300mhz Handie. Fits in the palm of your hand. AM/FM, FM Narrow - 450 memory channels £139.00

IC R8500 100kHz - 2GHz Continuous. All mode no gaps.1000 Memories. 4IF band widths

IC-R75E Excellent all round for the professional listener £1440.00

O-60MHz. High Stability receiver circuit 100 DB Dynamic range. Twin

bandpass Tuning. Optional digital processor. Best selling receiver £629.00
IC-PCR1000 & PCR 100

ICOM PCR1000 - 0-1300mhz. All modes. Computer driven. On screen programming. Band scope. Instant band scope access via mouse. List of features, call for brochure.

PCR 1000 £299.00, PCR 100 £199.00 (SAME SPEC WITHOUT SSB)

PCR100

AOR

AR5000

AR3000A

COM

PCR1000

THIS IS JUST A SMALL SELECTION OF OUR STOCK!!!

FINANCE NOW AVAILABLE. PHONE DAVE FOR DETAILS!

GARMIN GPSIII



Moving map features basemap, built-in European,

African and Middle East to 20mi; includes lakes, rivers, cities, railways, coastlines, motorways and roads. Uploadable CD ROM, detailed map data available from MapSource CDs.

RWP **£339.00**

GARMIN STREET PILOT



Built-in international map contains motorways, major roads, lakes, rivers.

streams, airports, cities, towns, coaslines, motorway exits plus waypoints.

STREET PILOT COLOUR

RWP **£575.00** STREET PILOT

RWP **£410.00**

GARMIN GP512



The Garmin GPS12 series products are as rugged as GPS gets. Military-tough construction and waterproof cases make these units ideal companions for any outdoor adventure. All feature a 12 channel receiver that locks onto stellites fase and stays locked on, even under extreme conditions. These units may be tough on the outside, but their

operations are easy and logical.

RWP £319.00



UPITERU

YUPITERU MVT 9000 EU

Yupiteru's flagship model, with a range exceeding 2000mhz, a real time bandscope.



- O 531 kHz 2039 Mhz
- O 1000 memory channels
- All modes: W-FM, FM, N-AM, AM, LSB, USB, CW
- Multiple scanning steps 50Hz - 125kHz
- Alpha numeric display
- Band scope with marker function for direct access to displayed frequencies
- Duplex receive capability hear split frequency signals easily with **VFOs**
- 20 search bands
- Fast tune facility gives 10 times function for quick tuning
- D Built-in ferrite rod antenna for AM broadcast reception
- O OP90 Soft Case

YUPITERU MVT 3300EU

An exciting new handheld packed with features but at a price you can afford! The receiver has "breathtaking performance" ensuring this set is destined to be a number one seller

- O FREQUENCY 66 - 88MHz 108 -170MHz 300 - 470MHz 806 - 1000MHz
- MODES: AM/NFM 0 STEPS:
- 5, 6.25, 10, 12.5, 25kHz MEMORIES: 200
- O BAND MEMORIES: 10
- (user re-programmable) PRIORITY CHANNELS: 10
- SCAN/SEARCH SPEED:
- 30 per sec O POWER: Requires 4 x AA
- batteries SUPPLIED WITH: Antenna, Earpiece, Carrying Strap and



YUPITERU MVT 7100 EU

Probably the most popular high end Scanner. It's easy to use and can receive just about anything going!



- D 530kHz 1650mhz
- O AM/FM/WFM/SSB/CW
- O 1000 Memories
- O C/W N/Cads & charger
- O OP51 Soft Case £17.95 + £2 p&p

£££...phone for details

Email: sales@radioworld.co.uk Visit our website at www.radioworld.co.uk

MAKE	MODEL	DRICE	KENWOOD	SM-220 STATION MONITOR	£300 00
MAKE ALINCO	ADI-147 2M MOBILE 50w		KENWOOD	SP-31 EXT SPEAKER	
ALINCO	ADI-147 2M MOBILE 35W		KENWOOD	TL-922 AMP 3-500's	
ALINCO	DJ-10X SCANNER BOXED)		KENWOOD	TM-251 2M FM 50W PACKET READY	
ALINCO	DJ-G5 EY DUAL BAND HANDY		KENWOOD	TM-255E 2M MOBILE MULTI MODE TRANS	
ALINCO			KENWOOD	TM-455E 70CM MOBILE MULTI MODE TRANS	
	DR-150 2M/FM 50 MOBILE		KENWOOD	TM-742E DUAL BAND , DUAL READOUT	
ALINCO	DR-590 DUAL BAND MOBILE		KENWOOD	TM-751E 2M 25W MULTI MODE	
ALINCO	DR-599 DUAL BAND MOBILE		KENWOOD	TRIO R-2000 Inc CONVERTER	
ALINCO	DX-70T 100W MOBILE HF		KENWOOD	TS-50S MOBILE TRANSCEIVER 100W	
ALINCO	EDX 1 TUNER MOBILE HF			TS530SP HF 'CLASSIC' MAINS	
ALPHA	87A FULLY AUTOMATIC AMP		KENWOOD		
AMERITRON	QSK-5 2.5kw QSK SWITCH		KENWOOD	TS-570DG 3 MONTHS OLD!TS-711E 2m MULTI MODE TRANSCEIVER	
AOR	AR-1500 HANDY RECEIVER INC SSB		KENWOOD		
AOR	AR-3000A RECEIVER		KENWOOD	TS-811E 70cm MULTI MODE TRANSCEIVER	
AOR	AR-3000A+		KENWOOD	TS-830S HG 'CLASSIC' MAINS	
AOR	AR-5000 RECEIVER		KENWOOD	TS-850 SAT 100w HF BASE TRANSCEIVER	
AOR	AR-7030 REMOTE CONTROL RECEIVER		KENWOOD	TS-870 DSP HF/BASE TRANSCEIVER	
AOR	AR-8000 HANDY RECIEVER		KENWOOD	TS-940 SAT BUILT IN TUNER	
AOR	AR-8200 MK1 HANDY RECEIVER		KENWOOD	TS-950 SD DIGITAL 150W TRANSCEIVER	
DRAKE	R8E RECEIVER INC CONVERTER		LINEAR AMP	EXPLORER AMP	
ICOM	IC-207 DUAL BAND MOBILE		REALISTIC	DX-394 HF RECEIVER (BOXED)	
ICOM	IC-2800 DUAL BAND COLOUR SCREEN		UNIDEN	BEARCAT 860XLT SCANNER BASE	
ICOM	IC-290D 25W MULTI MODE MINT!		YAESU	FC-20 Automatic ATU	
ICOM	IC-4KL AMP 1K. SOLID STATE		YAESU	FC-757 ATU Automatic Antenna Tuner	
ICOM	IC-725 HF MOBILE 100w		YAEŞU	FC-902 500w Antenna Tuner	
ICOM	IC-728 HF MOBILE 100w		YAESU	FL-2100Z AMP	
ICOM	IC-730 HF MOBILE 100w		YAESU	FRG-100	
ICOM	IC-735 HF 100W		YAESU	FRG-9600 RECEIVER	
ICOM	IC-745 HF BASE inc FM 100w		YAESU	FT-ONE BASE HF / AC MAINS TRANS	
ICOM	IC-746 HF/50/2M 100w		YAESU	FT-1000MP AC LATEST SERIAL No. !	
ICOM	IC-751 BASE HF CLASSIC!		YAESU	FT-101ZD HF TRANSCEIVER	
ICOM	IC-756 HF/6M BASE TRANSCEIVER		YAESU	FT-101ZD MK111 FM HF TRANSCEIVER	
ICOM	IC-765 HF BASE 100w		YAESU	FT-102 BASE TRANSCEIVER 150w	
ICOM	IC-775DSP 200w HF BASE TRANSCEIVER	£1,799.00	YAESU	FT-3000M 70w 2m MOBILE TRANS	
ICOM	IC-821 H 2/70/ BASE TRANSCEIVER		YAEŞU	FT-5100 DUAL BAND MOBILE TRANS 50w	
ICOM	IC-W31E DUAL BAND HANDY	£175.00	YAESU	FT-5200 DUAL BAND MOBILE TRANS 50w	
ICOM	PS-15 POWER SUPPLY	£100.00	YAEŞU	FT-650 AC 26-50MHz 100w Base (VERY RARE)	
ICOM	PS-55 PSU 20 amp	£120.00	YAESU	FT-726R 2/70/6M TRANSCEIVER	
ICOM	R10 HANDY SCANNER	£199.00	YAESU	FT-736R 2/70 cm BASE AC	
ICOM	R2 HANDY RECEIVER	£110.00	YAESU	FT-767GX 2/70/6M HF inc ATU	
ICOM	SP-20 EXT SPEAKER	£85.00	YAESU	FT-7B HF MOBILE TRANSCEIVER MINT!	
ICOM	T81E QUAD BAND HANDY	£250.00	YAESU	FT-840 HF MOBILE-BASE TRANSCEIVER	
ICOM	T8E TRI BAND HANDY	£195.00	YAESU	FT-847 HF/6M/2M/70cm/4m	£999.00
JRC	JRC-245 HF Trans inc filters HF/6M AC 150w		YAESU	FT-8500 DUAL BAND MOBILE TRANS 50w	£295.00
KENWOOD	AT-300 AUTO ATU		YAESU	FT-920 HF 50 MHz BASE TRANSCEIVER	£925.00
KENWOOD	DSP-100 DSP UNIT 450-etc		YAESU	FT-990 AC HF BASE TRANSCEIVER	
KENWOOD	PS-31 PSU MATCHING TS-850		YAESU	SP-102 Ext Speaker inc filters	
KENWOOD	R-5000 RECEIVER Inc Converter		YAESU	VX-500 HANDY SCANNER	

ROSJEJ -

★ Trade and export enquiries welcome ★



SANGEAN ATS-505

FM-STEREO/MW/LW/SW/PLL SYNTESISED RECEIVER

Professional digital multi-band world receiver. AM, SSB, FM continuous coverage 150-29999kHz.

W x H x D in mm 214 x 128 x 38.5

£99.00

+ P&P



0121-460 1581 FOR DETAILS



AKD HF3S

SHORT WAVE RECEIVER

30kHz-30MHz. USB/LSB/AM. Included in this package:- The popular HF3 short wave receiver with NEW 10 memory facility, data output on the receiver and data lead to your computer. Software JFAX7.1 &

Hamcomm 3.1 UK power supply & long wire aerial.

£159.95 + P&P



BEARCAT UBC9000XLT

AM/FM/WFM SWITCHABLE BASE **SCANNING RECEIVER**

25-550MHz and 760-1300MHz. Features: Headphone socket. speaker socket.

backlit orange LCD display. squelch control, rotary tuner, sound squelch. scan delay, auto sorting, RF attenuator, 500 memories, scan rate of 100/300 channels/sec. £219.95 + P&P

ROTATOR AR300XL

OS-300

Desk top stand for hand-held BNC to



radios includes SO239 lead. Angle can be adjusted

> £13.99 + P&P



SILVER DIAMOND

Four band discone. TX 6m. 2m, 70cm & 23cm. 200W. RX25-1300MHz. Stainless steel construction

£29.95 + P&P

Max load 60kg (with support bearing) 360deg. rotation in approx 65sec. (Support bearing optional £14.95)

£39.95 + P&P

WIDEBAND PRE-AMP



Variable gain and bypass facility. Boosts weak signals adding clarity

to let you listen with ease

£39.95 + P&P

SANGEAN ATS-909

QUALITY PORTABLE SHORTWAVE RECEIVER

153kHz to 30MHz (AM, SSB). 87.5MHz to 108MHz (FM). AM/FM/USB/LSB.

Features (RDS) Radio Data System; 307 memory channels; World clock. 3 timers; LCD display; Signal strength meter, etc. £139.95 + P&P

UNIDEN UBC-860XLT

Programmable 100 channel base scanner



66 to 956MHZ (with gaps). Modes: AM/FM. Power: 10AC adaptor (supplied). Full civil airband coverage, 100 memory channels, 10 priority channels, Memoriy backup,

twin turbo speed scan/search, headphone socket, etc.

£119.00 + P&P

DC INVERTORS

	12V DC IN 240V AC OUT
150W	version 12V only (for notebook computers etc.)
	£39.95 + £5.00 P&P
300W	version 12/24 volt (for small power tools etc.)
	£59.95 + £5.00 P&P
600W	version 12/24 volt (for medium power tool etc.)
	£109.95 + £10.00 P&P
1000W	version 12/24 volt(for large power tools etc.)
	£139.95 + £10.00 P&P
2500W	version 12/24 volt (for most purposes etc.)
	£429.95 + £15.00 P&P

HADOCADIC NUMBER ATTEDICS

KECHA	AKGEAD	LE	IAI-IAILI	DALLENIES
AA cell	1500mAh	@	1.2V	£2.00 each
AAA cell	550mAh	@	1.2V	£2.40 each
C cell	2200mAh	@	1.2V	£3.99 each
D cell	2200mAh	@	1.2V	£3.99 each
PP3 cell	150mAh	@	1 2V	f3 99 each

CHARGERS FOR ALL SIZES



WIDEBAND **PRE-AMP**

Variable gain and bypass facility. Boosts weak

signals adding clarity to let you listen with ease. £49.95. £39.95 + P&P

Opening times: Mon-Sat 9.30am to 5.15pm. We are Kenwood, Yaesu, Icom, & Alinco dealers

Trade customers are you getting the best deal? Phone and find out!

Call Mary (MOBMH) or Dave on

0121-460 1581, 0121-457 7788 FAX: 0121-457 9009

■ DAVE ROBERTS 🖟 SWM EDITORIAL OFFICES, BROADSTONE

■ E-MAIL: scanning@pwpublishing.ltd.uk

Scanning

his PMR446 thing is really taking off isn't it? People who had been using 49MHz licence free equipment in the past have moved to PMR446 and found the range to be much better, the units smaller and better made and the transmission and reception quality very good indeed. Major manufacturers are making a good range of quality products and accessories.

For dedicated radio monitors the system is audible. With audio inversion allowed by the authorities on this band, casual listeners can be excluded. Radio monitors can hear

what's going on. Everyone is happy...but they are now thinking of introducing digital PMR446. This will support more units, privacy, etc. With more radio systems becoming digital and other services such as the military inclined to follow that path we shall have to make the most of what we have to listen to right now.

Wasn't like that in the seventies was it? Sure, scanners didn't cost an arm and a leg, they cost all limbs plus most of your torso, but with some old ex-military receivers the listener could tune around and hear much of interest. As a result of mentioning David Hicks' collection of Pye equipment I have been in touch with **Tom** from Northern Ireland. He collects military vehicles from the period of the seventies and has two Land Rovers, one a lightweight FFR and the other is a Shorland.

This is not a vehicle magazine so you may wonder what this has to do with radio. Well, they are all kitted out with the correct radio gear. The FFR has C42 radio equipment fitted in the back plus a low band Pye Westminster for accessing the 'Ulsternet' radio system for the province. There are PF70s fitted which gave access to the u.h.f. 'Spiral' system which ensured coverage in the main towns from masts in city centres.

There is a Storno low band unit mounted behind the driver in the Shorland. The Storno equipment replaced the Westminster set. The vehicles are correct for the period and although the radio equipment is not relevant to current systems, the vehicles and radios are totally correct for the period and really are valuable historical artefacts.

Tom, who has a wealth of knowledge and experience, does have a scanner fitted in each vehicle to give some audio out when the vehicles are on display at airshows or similar functions. They are both Bearcat units, a UBC760XLT in the 12V Shorland and a '3000XLT in the 24V lightweight. He says that the audio from the '760XLT is strong enough to overcome the engine noise when the Shorland is running, so that must be some severe audio from that radio.

The amount of work that has been done to restore these vehicles and their equipment to this condition is incredible. He has even fitted the trusty 'Bardic' handlamp, useless for lighting anything but first class for throwing at vehicles that ignore cunningly signalled invitations to stop for the authorities.

Regarding the June 'Scanning' column and the signals received in South Wales in the 40MHz band, a covert contact suggests that the transmissions being heard seem likely to be from shipping in the region, but he cannot understand why the vessels would be in the same region for such a length of time. Anyhow he will listen and come up with any further information as and when he gets it.

SWM Mail

The amount of mail that I get via the SWM office or via the E-mail is quite remarkable. It just shows that there are many, many people that scan the airwaves for information and who keep darn quiet most of the time.



Both of Tom's vehicles at a recent airshow

person. Basically if anything is transmitted within range of where he is at any given time, then John is likely to hear it. He travels as part of his job and that gives him the opportunity to widen his area of operations. He has been listening for 18 years and has more receivers than you can shake a stick at. He reckons that at the

John in Ashington is such a

last count there were fifteen of them.

A wide range of antennas and a Hunter frequency counter complete the hardware and together with the requisite frequency guides John has come up with some very interesting stuff. Despite the plethora of equipment, he manages to remain discrete with the gear. Quite rightly he emphasises planning and database management as priorities. This is often overlooked by even serious monitors in this field.

John says that he plans each trip like a military exercise. Having identified the areas through which he will be travelling he will then identify what frequencies he requires and enters them on a journey by journey basis. This reminds me of a friend of mine who would establish where he would be driving on a particular day and then select memory banks on his scanners which were pre-loaded with the frequencies in those areas. These channels had been identified by either previous monitoring or by reference to the *UK Scanning Directory* and similar lists.

In the early days, those lists would include the UK print-out of the Radio Communications Monitoring Association (USA Based) and some very good material printed by a group calling themselves SSC. Whatever happened to them? Their information was top stuff at the time.

Much more up-to-date, however, is the information provided by **Paul Wey** and the people at **PROMA**. The folks there have an amazing database of up-to-date frequency information all of which has been verified by monitoring. No out-of-date stuff here. They have a website at **www.geocities.com/ SiliconValley/station/6670** which gives you a mass of information and details of membership at £12 per year with cheques made payable to Paul Wey.

Should you not have Internet access then Paul and the group can be contacted at 2 lcknield Way, Baldock SU7
5AJ. Come to think of it, I reckon my membership has expired. Don't forget that PROMA only survives because of the frequency listings supplied by it's members, so if you have heard anything please let them know. Paul collects a mound of information but always

I have been reading a review of the new Icom scanner with the TV screen fitted, the IC-R3. This could be some machine. The review that I read indicated that the receiver would actually display any received signal to the screen. This could open up all sorts of possibilities and I eagerly await a peek at one of these new units. If this is indeed the case we may be looking ('scuse the pun) at new lease of life for the scanning hobby. This will last until users decide that digital signals should

be broadcast, but this is pretty much where we came in this month isn't it?

Thanks to all those who have written and E-mailed. A lot of the information you send cannot be printed and many of you need to remain anonymous, or partly so. My knowledge of the subject is increasing daily - thanks again.



24V C42 radio system in the rear of the FFR Lightweight with the low band Westminster for Ulsternet.



Again the lightweight. You can see the PF70s, one in the mobile adapter, for the 'Spiral' network. There is the Bearcat 3000XLT just behind the bulkhead. The speakers are from a tapedeck which is used to play non live radio traffic. Spot the trusty Bardic handlamps?



Storno low band gear fitted in the Shorland.

BRURUCAST

PROJECT

FERTURE

Decode

Lot's of news for this month so let's get straight on with some problem solving.

What Frequency?

I know I've covered this before, but the question still gets asked regularly by the new listeners venturing into the world of utility decoding. This month, **Claude Laporte** amongst others, has asked for some clarity on the centre frequencies quoted in frequency lists and how they relate to tuning your h.f. receiver.

For those that don't want to get complicated, the answer is 1.7kHz. By that I mean if you want to receive a typical data signal, RTTY for example, you will have to tune your receiver 1.7kHz below the published frequency in order to be able to receive and decode it. This assumes you're using a conventional communications receiver set to upper sideband reception or u.s.b. and your decoder set up to expect 1300 and 1700Hz tones. If for some reason you're using l.s.b., then you will have to tune 1.7kHz higher than the published frequency.

For those listeners that like to know why, here's a quick run down. Let's start with the signal as it's put together at the transmitter. The data signal that's being sent comprises a voltage that varies between two fixed levels depending on whether the signal is logic 1 or 0. This is often called by many other terms, but the most popular in RTTY is Mark for 1 and Space for 0.

To send this information over the h.f. bands the data is used to switch a transmitter between two

closely spaced frequencies. In a typical system these two frequencies would be spaced just 400Hz apart. The convention is that a space or 0 causes the transmitter to send the higher frequency whilst a mark switches to the lower frequency.

From this you can see that we now have a transmission that's switching between the two frequencies in synchronisation with the data signal. This system of modulating a transmitter is



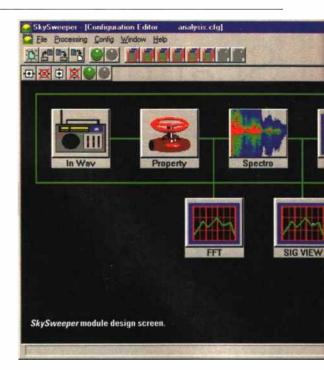
Buchmail web site

RAMAND 1001 GWHG doll

The Edit Yew Took Window Heb

To Page 1 and 1 and

Airmail system used bt BushMail.



known as Frequency Shift Keying or f.s.k.

REVIEW

BOOKS

At the receiving end, the ideal is to have a receiver set-up to receive f.s.k. signals. If you have such a beast you don't need to worry about tuning off-sets and you can tune to the published frequency. If, like most of us, you have to receive your data signals with your receiver set to u.s.b. or l.s.b. you need to make an adjustment to compensate - why?

Most decoder systems, both PC based and standalone units, have been designed to be fed with a data signal that's already been converted into audio tones. In most cases these tones are expected to be around 1300Hz for the lower frequency with the upper frequency being dependant on the shift of the signal.

In the example I've quoted with a 400Hz shift the two tones would need to be around 1300 and 1700Hz. It's this latter frequency that gives the clue as to why we need to off-set the receiver's tuning. When you set your receiver to u.s.b. or l.s.b. the receiver is expecting you to receive an a.m. signal with one side-band and the carrier removed.

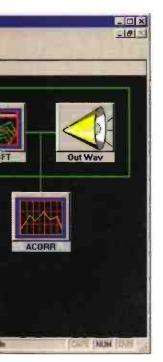
In these transmissions it is common practice to use the frequency of the removed carrier as the notional frequency of the transmission. This is the frequency that's shown on the display.

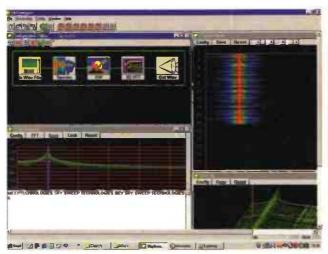
Now try a little experiment. In the evening or early morning set your receiver to I.s.b. and tune to exactly 10.0MHz - you should be hearing the 10MHz standard frequency signal. Note that as you tune-in to the frequency you will hear a beat note that reduces in frequency as you get closer to 10MHz. The important point is to slowly tune away from the signal whilst listening to the beat note.

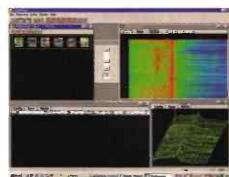
If you watch the frequency displayed on your receiver, the last few digits will actually be showing the frequency of the beat tone, i.e. if you have a reading of 10.0013 the beat note will be 0.0013MHz or 1.3kHz. From this you can see that we would have to off-set the tuning by 1700Hz in order to get the 1700Hz tone we need for our RTTY decoder, hence the 1.7kHz tuning offset. In the end, it really is as simple as that!

BushMail

I received an interesting E-mail this month from the team at Atlantic Internet publicising their African BushMail service. This is a brave venture to bring a







SkySweeper receiving a FAX signal.

SkySweeper receiving Morse Code.

cross-border E-mail service to the African continent. With all the troubles in various parts of Africa this is no mean feat.

The technology behind

ail lose

the service relies heavily on the use of PACTOR modems to handle the data traffic over h.f. links. With the huge geography, widely dispersed population and different governments it would be very difficult to setup any form of high speed v.h.f. data backbone.

The solution has been to opt for h.f. communications with reliable PACTOR modems to process the data and provide very low error rate links. The use of h.f. means the data rates are somewhat slower than the 40+kbs those of us with landlines are used to. Typical rates would be around 100 to 200bps. However, this is still a significant step forward - if you work in a remote part of Africa, any form of E-mail must be a real blessing.

Due to the difficulties in setting-up such an operation, the existing system is operating on temporary licences and some non-standard frequencies. The best place to monitor if you want to sample some of the activity is the temporary calling channel on 7.7MHz. This is known as Channel 1 and is generally in use between 0600 and 0800 and again in the evening between 1700 and 1900.

During the main daylight hours service switches to 12.125MHz (Channel 3). Another common frequency is Channel 2, 7.755MHz, which is the QSY frequency. Although these are the only published frequencies for the service, you are likely to find them operating this very useful service within the following bands: 7, 11, 14, 15 and 18MHz.

Assuming that Bushmail gets full approval, they will be getting formal ITU allocated frequencies soon. If you want to find out more about the operation you can visit their web site at www.bushmail.co.za

SkySweeper

The hot software for this month is a brand new package from the Finnish company Skysweep Technologies. They have really gone to town with the integration of a huge range of advanced receiver and decoder functions in a 'bog standard' PC with a soundcard! Not only is the new *Skysweeper 2.0* software very comprehensive, but it's remarkably easy to use.

To make the configuration as simple as possible they have a used a neat graphical representation of all the various functions - all you have to do is bolt them together in whatever configuration you like. It reminds me of the old music synthesisers where you just

patched various units together to get the sound you wanted.

When setting-up *SkySweeper* you start with an input source which can be set to either take the audio from your soundcard or to process a standard recorded signal stored in a .WAV file. Once you have the signal captured, so to speak, you can really start to make things happen. In the very simplest set-up you might just want to connect the signal through to the appropriate utility decoder.

There's plenty of choice here with support for c.w., FAX, PSK, RTTY, SITOR B and SSTV. Each of the decoder modules can be set to operate over a very wide range of speeds and shifts. Probably the next enhancement you would want is some form of signal analysis to at least help with the tuning. This is catered for with modules for 3D-FFT, Spectrogram, FFT, Auto Correlation and Signal View. Not only do these make tuning a breeze, but you can easily identify problems with a signal so you can choose the appropriate filter to tidy it up.

Talking of filters, *SkySweeper* includes a huge array of standard d.s.p. filter sets including the following: FIR, Equaliser, Median, Noise Reduction and Notch Bank.

If you have any problems tuning the signal or if you're using a recorded signal, there's even Pitch and Shift modules that let you alter the frequency of the signal you're processing. As you can see, this is a really impressive range of features that you'd have a job to find anywhere else. You can see from the screen shots that the displays are very comprehensive and the design panel where you build all the modules is extremely easy to use.

If you want to take a closer look or download the demo version, take a look at their Web site: www.skysweep.com



StySwe per receiving : RTTY signal.

WINRADIO

TAKING THE EUROPEAN RADIO MARKET BY STORM

FREEPHONE 0800 0746263 TO PLACE A CREDITCARD ORDER

Receive a FREE Mini-Cone Antenna With Every WR-3100 order!*

JOIN THE TRUNKED RADIO REVOLUTION WITH YOUR WINRADIO RECEIVER!

- Enjoy multiple major trunk tracking modes

 Automatic traffic following & sophisticated control panel
- Take comfort in the automatic volume control
- 4. Single & dual receiver modes
- 5. Convenient inbuilt electronic logger and database
- 6. Comes complete with an inbuilt traffic recorder
- 7. Full XRS™ compliant technology

The WINRADIO Trunking Option*

Trunking systems are used by public safety, transportation, business, law enforcement, government, military and other organisations. This software includes major trunking modes: Motorola SmartNet® and MPT1327.

ONLY £81.07 inc vat



TAKE A LOOK AT WINRADIO'S DIGITAL SUITE

- 1. WEFAX / HF Fax
- 2. Packet Radio for HF and VHF
- 3. Aircraft Addressing and Reporting System (ACARS)
- Audio Oscilloscope, real time Spectrum Analyzer with calibration cursors
- 5. Squelch-controlled AF Recorder
- 6. DTMF CTSS decode and analyse

The DSP applet provided with the WR3100i spectrum monitor ISA card (£995+VAT) allows continuous control of audio bandwidth and other signal conditioning functions.

ONLY £81.07 inc vat

(requires SoundBlaster 16 compatible sound card)



WINRADIO PC RECEIVERS

Available as either an internal ISA card that slips inside your PC or as an external

(portable) unit. WiNRADiO combines the power of your PC with the very latest in synthesised receivers.

YOU CAN USE WINRADIO™ SCANNING PC COMMUNICATION RECEIVERS FOR:

Broadcast, media monitoring, professional & amateur radio communications, scanning, spot frequency, whole spectrum monitoring, instrumentation surveillance and recording.

If you're after the ultimate receiver-in-a-PC with full DSP then smile and say, "Hello" to the new WR3100i-DSP with its hardware for real-time recording, signal conditioning and decoding applications. It's all you need.

NEW EXTERNAL MODELS

EXTERNAL WINRADIO™

We are now able to offer you a complete range of stand-alone WiNRADiO comms systems:

- WR1000e £359 INC VAT
- WR1550e £429 INC VAT
- . WR3100e £1169 INC VAT

Each stand-alone unit connects to your PC through either the basic RS232, or through an optional PCMCIA adapter (for high speed control).

The units are powered through either your existing 12v supply, or through an (optional) NiMH rechargeable 12v battery pack

"It's software is excellent.. more versatile and less idiosyncratic than that of the Icom IC-PCR1000" WRTH 1999 Review

"Five stars for its mechanical design" WRTH 1999 Review

"Most Innovative Receiver" WRTH 1998 Awards



Model Name/Number

Construction of internals Construction of externals

Frequency range

Modes

Tuning resolution

IF bandwidths

Receiver type

Scanning speed
Audio output on card

Max on one motherboard

Dynamic range

IF shift (passband tuning)

DSP in hardware

IRQ required
Spectrum Scope

Visitune

Published software API Internal ISA cards

External units

PCMCIA Adapter (external):
PPS NiMH 12v Battery Pack & Chrgr:
The WiNRADiO Digital Suite:

WR-1000i & WR-1000e

WR-1550i & WR-1550e

AM.LSB.USB.CW.FM-N.FM-W

10 Hz (1Hz for SSB and CW)

2.5 kHz(SSB/CW), 6 kHz (AM) 17 kHz (FM-N), 230 kHz (W)

0.15-1500 MHz

WR-1000i/WR-1550i-3100iDSP- Internal full length ISA cards WR-1000e/WR-1550e - 3100e - external RS232/PCMCIA (optional)

0.5-1300 MHz

AM,SSB/CW,FM-N,FM-W

100 Hz (5 Hz BFO) 6 kHz (AM/SSB),

£359 inc vat

17 kHz (FM-N), 230 kHz (W)

PLL-based triple-conv. superhet 10 ch/sec (AM), 50 ch/sec (FM)

200mW 8 cards 65 dB

no - use optional DS software

no
yes
yes
yes
£299 inc vat

200mW 8 cards 70 dB

±2 kHz

yes
yes
yes
£369 inc vat
£429 inc vat

WR-3100i & WR-3100e

0.15-1500 MHz

AM,LSB,USB,CW,FM-N,FM-W 10 Hz (1Hz for SSB and CW) 2.5 kHz(SSB/CW), 6 kHz (AM) 17 kHz (FM-N), 230 kHz (W)

200mW

6-8 cards (please ask)

85dB ±2 kHz

YES (ISA card ONLY)
yes (for ISA card)

yes yes

yes (also DSP)

£1169.13 inc (hardware DSP only internal)

£69.00 inc vat when bought with 'e' series unit (otherwise, £99 inc vat)
£99 inc vat when purchased with 'e' series unit (otherwise; £139 inc vat)
£74.99 inc vat when purchased with a WINRADIO receiver (otherwise; £81.05 inc vat)

For your free (no obligation) info pack & WiNRADiO demo disk go to: http://www.broadercasting.com. If you don't have access to the internet then by all means feel free to phone/fax us. *Trunked radio transmissions should only be received & decoded with permission of the originator of the transmission.

Please send all your enquiries to: info@broadercasting.com or Telephone: 0800 0746 263 or +44 (0)1245 348000 - Fax: +44 (0)1245 287057 Broadercasting Communication Systems, Unit B, Chelford Court, Robjohns Road, Chelmsford, Essex, CM1 3AG, United Kingdom

Amateur Bands

e start with Phil Townsend in London E17. His question counterpoises versus earth? Phil looked up Norris, then G6XN's HF Antennas For All Locations, but remains puzzled. An antenna is equally good for transmit or receive, other things being equal. However, an antenna may be designed for an environment where rejection of received noise is more important than transmit usage - for example the Beverage, or the screened loop. Chapter 9 of G6XN's book makes this clear.

For an end-fed, the practical ploy is 'everything in sight' wire fences, buried radials, counterpoises and so forth. I have a regular sked on 160 and 80 with a station about 11km away. Normally we exchange reports of well above S9+20 meter.

Where the lead from a.t.u. to radials exits the house there is a rose bush which XYL UR5CMM went out to trim. She didn't spot the wire and put the shears through it, but still connected to the safety earth. Signals dropped to meter S5 and repairing the break was painful 'cos the bush had grown round the wire!

Above-ground counterpoise wires are more effective the worse the underlying rock is. Why I haven't mentioned it? I have, several times! Off resonance an a.t.u. may bring up signals another couple of S-points.

RAE

Our anonymous correspondent is now, as I write, somewhat fearfully awaiting the results. Remember, there's always another time with RAE. I know at least two amateurs who had eight tries before passing! Also, there is a computer program around which sets out lots of questions and answers, exam-style. Do the equivalent of ticking the box and the computer instantly tells you if you've got it right. I suspect we will shortly see another YL licensee.

Big Wide World

Activity at last from Bhutan, thanks to years of effort by Jim Smith VK9NS. Bhutanese nationals will have A51 calls, the first being Yonten A51TY, while visitors get A52 calls. Against that, the Yemen expedition operated for ten days and were then told to QRT by the authorities - the promised 'licence upon arrival' just didn't happen. For the first two weeks of August keep an ear open for Tromelin, FR/T activity - callsign unknown at the time of writing.

FR/G is also slated for that time - maybe a finale as the weather station is being automated. In September we see activity booked from Malagasy 5R8 - again no callsign known yet. For most of the summer you may find KH5 Palmyra Atoll activity. The October 3B6 Agalega operation seems to be on track, though more operators are wanted.

What DXpeditioning really means: the VK9WI quartet first had to repair the boat to take them to Willis. Then VK4APG broke a leg getting off the ship and had to be airlifted back to Darwin. Later in the week another operator was hurt and it rained pretty well all the time!

Letters

Lets make a start with the Goodhalls, father and son from Oxford where they've been preparing to help the local club for NFD logging, implying of course reading Morse and doubtless being 'elected' to fill the generator!

Their list is very long so we started by pruning out all the commoner Ws and Europeans on any band. On 3.5MHz we note RA9MW and LU1UV. On 7MHz - exception here! - several of the Windmill stations plus ZL, ZS6.

10MHz seems to be omitted, but at 14MHz we spot VU2XX, A52A, VE7DA, W0PQ, A45XM, 4Z1JS, RZ1OA/P, FG5HE, RH1F, ZD7JC, LU6UAF, PY4HI and a string working OJ0VR, XW2A, LU6ML, FW/G3TXF, ZL1DYC, VK2JE, VK7CW, CO8ZZ, JY9NX, ZL1LYK, TT2RDP, ZL1NI, VE6M and VK5AEP.

On 18MHz A52A, XX9TEP, and smaller fry, before a shift to 21MHz permitted them to log UA0FLD, JR6ZA, FW5ZL, FH/JR4PMX, A52QA, 5B4AGC, TT8JLB, CQ7Q (? was it CO7Q?), FW5ZL, ZL4MCV, JA7BY, 5B4AGX, RU0AAM, JQ6MXW, JI5SKS, A41LZA, BY4VE, A61AO, 8N2000, JI5SKS, JA2CYL, JL1UKH,

FR5ZQ/6 and TF1FA. How nice to see a log with almost as many c.w. as s.s.b. loggings!

REVIEW

DSL

BOOKS

And our next is all c.w., coming as it does from Ted Trowell on the Isle of Sheppey. Ted seems to have given Top band and Eighty a miss of late years, so he starts on 7MHz with an 0400 logging of CP6IB. 0500 on 10MHz gave W7LGG and VE7SV, while at 1900 A52JS and JA6COW came in followed at 2100 by HF0POL, ET3USC and YM3D from Turkev.

On 14MHz JW/DL0MGM came in at 1500 and A45XR at 2100. More popular was 18MHz, with 0900 for FM/F6BUM, CO8LY, plus at 1100 OH0/OH7MM and at 1500 9M2AX, 6K0ZS, 3W7CW, FW/G3TXF, W7MD, JW/DL3NRV, 9H1AL; then 1700 3B8BD, and 1900 9M2TO, OD5NJ and 2000 saw JA7BXS, A52A, PJ2/PA2WJZ, ZP5KO. At 21MHz Ted started at 1000 with JW5LJA and 1500 3B9FR, BQ9NL, FW/G3SXW, OD5/FS5QM, 3W7CW, EP2AC, 9K2UB, E21EJC, TA1ITU and 1800 A52A, while at 2000 4S7YSG, JA1ZZR, LU1JIC, 4Z5FJ, HC5AI and an hour later BV7FF.

24MHz showed ET3VSC at 1100, with 5B4/YL2RR and A52A around 1500, 9M2AX at 1800 and ZP5KO at 1900. Finally 28MHz where Ted noted J28/F5LDY, LU1APG, FR5FD, OD5/OK1MU, 6D2X, 9M2AX, LU4GPL, PR8BNP, ZD8A, YB0FMT, JY9QJ, DJ2GM/HI9, VR2UB, 9K2UB, A71EZ, D2BB, LU6UO and CX1JJ - yet Ted reckoned conditions on some days were awful with nothing much heard above 14MHz, and Yanks scarce, even when the band was open! Incidentally we've added the times for the benefit of newcomers.

Times

SPECIAL

COMPETITION

Nowadays we refer not to GMT but UTC. We can observe that different parts of the world come in at different - but predictable times. In the case of the VKs and ZLs, ownership of a beam also demonstrates that in the early morning they arrive by the long path over the Americas, later in the morning fade out and then return by the short path. In the evenings of course they are mostly wiped out by the Euro-choir.

Still talking times, it is also worthwhile to remember that if you listen at the same time of day every day, eventually you will have 'cleaned out' that time slot and a change of time will do your log the world of good! Remember that 1.8 and 3.5 are 'night-time' bands, 7 and 14MHz maybe night time, daytime or all-time, depending on the solar cycle, with the remaining bands up to 28 very definitely daytime.

John Collins in Birmingham listened for an afternoon to MW0SSB knocking 'em off on 7MHz; Gl0GDF/P on EU-122, PA6TXL on EU038 (Texel), G4PMK on Mull, GB4MDI, GB2RWM, GX0MWT, GB0MN at a WW2 Open Day at Metheringham, Lincs, the wartime base of 106 Squadron of 5 Group, flying Lancaster 1 and III machines after first having the ill-fated Manchester - strange how the awful Manchester could evolve into perhaps the best bomber of the war. GB3RN was at HMS Collingwood GB2RN aboard HMS Belfast and M2000Y at a school in Bath, GU4GG was on Alderney with the inevitable pile-up and R1AP was on EU133.


Up in Barnsley lives Colin Dean who seems to have stuck to s.s.b. on 18MHz and above. On that band we note AL7O, AP2JZB, A52A, BW2000, FR5DX, HH2XJD, an assortment of JAs, JW2PA, PA3DJT/MM off SU, TT8LG, UN9PQ, YB0DX, 4K7DW, 4W6GH and

21MHz accounted for A61AD, A61AP, A71MA, BV4VE, BV6GP, BW2000, BY4CYW, BY5QE, CE6ABC, DS2 - 3 - 5, DU1DX, DU8DJ, EP3PTT, ET3AA, ET3KV, ET3VSC, FH5/TU2AX, FR5ZQ, HL3-5-0. HS0/JH1IWI, JT1FCX, JW2PA, JW8LGA, N3WW/KH0. OH0CW, S21AR, UA0AV, UK8GK, UN7BD, VK6JDW, VK8NSB, VK9WI, VR2KM, VU3VLH, WP4AZT, EV6VV in Chechnya, 4L4KL, 4S7RF, 4S7VK, 4W6GH, 4W6MM, 5N9EAM/8, 5R8GN, 7A5QX (=YB), 7J2YAF, 8J3ITU, 9G1MR, 9K2DK, 9M2/JA4DPL, 9M6CT and 9V1DJ. Finally on 28MHz AP2JZB, A22RM, A71MA, EX7ML, NP2BT, OD5IU, PZ1EL, PZ5RA, TR8IG, UA0CAA, VU2XO, V51BG, XX9TKW, YB3-8-0, 3DA0WPX, 4J9RI, 5R8DA, 5X1Z, 9G1MR and 9K2/SQ5DAK.

Finito

Deadline for next time is as ever, the first of the month either to Box 4, Newtown SY16 1ZZ, or by E-mail to me at the SWM address

THE ALL NEW MULTICOUNTER



Multicounter CD100 Counter / Decoder. The Multicounter combines a frequency counter and tone decoder in one handheld package. As the Multicounter locks onto a nearby RF signal, the frequency along with either CTCSS, DCS, LTR, or DTMF is instantly shown on the two-line LCD display. Like the popular Optoelectronics Scout, the Multicounter also Reaction Tunes many radios for instant monitoring of the frequency captured.

The **Multicounter** is so easy to operate that it is ideal for quick radio checks by a two-way radio technician or the hobbyist looking for unknown frequencies and tones.



- •10MHz 1GHz Frequency Range
- •Measures frequency and tone in < 1 second
- Decodes CTCSS, DCS. LTR. and DTMF
- •LTR displays Area code. Go to Repeater. Home Repeater. ID, and Free repeater
- •Built-in .5ppm TCXO for accurate frequency measurement
- •Reaction Tune the ICOM R10, R7000, R7100, R8500, R9000, AOR AR8000, AR8200, OS456/Lite, OS535, Optoelectronics R11, and Optocom.
- •Two Line LCD Display with EL backlight
- •Store up to 100 different frequencies and tones into memory
- •Single button controls for easy operation
- •Patented Digital Auto Filter

OPTOELECTRONICS

5821 NE 14th Avenue • Ft. Lauderdale, FL 33334

www.optoelectronics.com

HAYDON COMMUNICATIONS

Reaction Tune Scanner Not Included

Unit 1, Thurrock Commercial Park, Purfleet Industrial Estate, London Rd, Nr. Aveley, Essex RM15 4YD Tel: 01708 862524 Fax: 01708 868441

NEVADA COMMUNICATIONS

Unit 1, Fitzherbert Spur, Farlington, Portsmouth, Hants PO6 1TT Tel: 023 9231 3090 Fax: 023 9237 6565

WATERS & STANTON ELECTRONICS

22, Main Road, Hockley, Essex SS5 4QS Tel: 01702 206885 Fax: 01702 205843

Satellite TV News

BADAGCAST

PROJECT

The outside broadcast

digital bouquet on Telecom

ediacast, the year 2000 satellite show in London came and went, somewhat larger than last year, with many receiver manufacturers - most from the Far East - and a meeting with the Korean ATM manufacturer that produces 'badged boxes' (an OEM maker) for the world. In their range is the sought after 'Sat Cruiser' low threshold fast operating auto tuning receiver series that have been identified as within a German manufacturer. I'm hopeful that this 3rd generation box may be a low cost answer for the satellite enthusiast that needs an easy to use digital receiver. I will report back on progress in due course.

REGULAR

Had a call from Mike Evans (Suffolk), a former TVDXer from London who is now 'into' satellite DX using an Elipse analogue receiver and 1.5m dish. Mike's not yet into digits, but wishes that more analogue sightings could be included.

I'm a traditionalist and indeed wish for the days of analogue sparklie signals, even perhaps for 405-line era and valves, but we march ever onwards and the buzz action is gradually moving into digital, like it or not! I have some difficulty in understanding the theory behind MPEG compression, but like computers, I've mastered enough to use the technology for my benefit. As we move into digital so this column reflects that transition and these days more signals are digital than analoque!

But for those of us that still maintain analogue reception, we have a few sightings. Good to see some OB action out of the Balkans after the 1999 conflict, May 14th, and on Kopernikus DFS-2 @ 28.5°E there appeared colour bars and the inlaid caption 'HRT Zagreb SNG CRO'.

At about 1100 there followed an open air church service/military dedication which came from Bleiburg. Video 11.550GHz-H, audio 6.60/7.20MHz. And three days later, alerted by Stefan Hagedorn's Internet newsletter, I checked out the 13°W slot and excitement, colour bars and inlaid 'Sirius West', 11.782GHz-H (though this was reported as RHC).

The sat appears to be in an inclined orbit 2C @ 3°E. since over that evening the signal steadily increased with sparklies, next day and the signal was almost noise free. Still analogue and at the end of May, once more on Kopernikus DFS-2, a prelude to the 'Euro 2000' football season -11.080GHz-H (audio 6.60/7.20MHz).

Several OB circuits were passed through the uplink late evening including ARD-1 and NDR Hamburg. One was captioned 'Expo 2000 Live' into a programme (?) called tagesthemen. German thoroughness ensured that when the crew went home to bed they provided a convenient FUBK test card 'SATKA NDR Hbg D68' ident.

Yet more analogue - 1840 on May 19 - on Telecom 2B/D@ 5°W a test pattern with 'CIP PARIS', 11.575GHz-H, audio 6.60/7.20, carrier cut with no other pictures - can anyone advise what is 'CIP'?

June 1st and a gunman holds a class of small kids hostage in the Luxembourg town of Wasserbillig. Sat zappers tend to sense where satellite signals may appear relating to unfolding news. I put my money on either DFS-2 or Eutelsat 2F3 @ 36°E. Instinct this time proved correct as 'SISLINK-27' were uplinking in clear digital (i.e. not 'encrypted') @ 11.678GHz-SR 5632+FEC 3/4

A live report fed into the CNN London bureau and prior to signal cutting the camera crash zoomed to a window in the hostage building, the gunman could be seen dangling his pistol by the fingerquard to the police. Later that afternoon the gunman was tempted out on the pretext of addressing an RTL-TV news unit - whereupon he was shot by a police marksman!

Roy Carman (Dorking) saw the late afternoon action, though much of the content was edited out for general news broadcasts. European/Middle East broadcasters are much more open minded over news censorship when violence is involved. Witness certain of the earlier Balkans conflicts where the most graphic scenes were shown in European TV news transmissions whereas UK broadcasters suffer greater regulation as to content likely to offend or upset the viewer.

BUUHS

COMPETITION

SPECIAL

June 2nd produced quite remarkable and impressive pictures of the 'Little Ships' armada from the UK shores across the Channel to Dunkirk some 60 years after that momentous exodus of the allied forces as the Nazi war machine pushed onwards. There were many feeds out of the area, even Meridian featured a live insert into their local Meridian Tonight magazine programme with Fred Dineage in France, this carried via Intelsat 801 @ 31.5°W @ 10.990GHz-V, 5632+3/4.

But Eutelsat 2F3 carried 'UKI-511 SKY NEWS' @ 11.691GHz-H, 5632+3/4 and had organised an elaborate OB including a camera mounted on one of the 'Little Ships' as it entered Dunkirk Harbour at 1800. Picture quality was incredibly impressive, perhaps some of the best seen on a temporary digital circuit.

To complete the evening's 'entertainment' a 'phone call @ 1900 from Roy Carman alerted me to a satellite launch, that of Eutelsat W4, over on W3@ 7°E. In fact, W4 had been successfully launched May 25th ex Cape Canaverel using the new Atlas III rocket system. Eutelsat (or someone else) was replaying the launch of W4 on 7°E -11.571GHz-H, SR 20,000;

FEC 2/3. It played over and over, in fact still playing out the next morning! It was worth the repeat, on-board rocket cameras showed the launch, the earth receeding and some dramatic shots of later stage firing against the space backdrop. Interesting that the same frequency was radiating the French TV5 channel.

Politics and Bill Clinton has been on a final world tour as his term of presidency terminates later in 2000. June 5th and Bill's in Moscow making a speech at 0800 our time. Once more I'm parked on 3°E and 11.678GHz-H is carrying the full speech by relaying the output of Moscow local

channel 'YAC' - carried the service id 'MSCII Moscow'.

Meanwhile in the BBC bureau, Moscow, the speech is being monitored and then a live report into BBC News, the reporter and his backdrop of the Moscow streets on the usual BBC lease 11.600GHz-H 5632+3/4 and service ident 'RTV MOSCOW 4'. This first June weekend suffered amazing rain in the Northern UK, flooding everywhere.

The satellite uplink company 'SOLOSAT COMMS' paddled into action to take pictures and a live report of the flooded rivers for breakfast TV, 11.578GHz-H. This was a busy morning before I departed for the daily slave labour, another two SISLinks were in action, but operating in MPEG 4:2:2 they appeared as 'encrypted'.

Perhaps the other big event was the Cannes Film Festival. Found on Telecom 2C @ 3°E with an OB bouquet, they all carried the service ident as 'FTR/F52/CANAL 1' (or CANAL 2, 3 or 4). 'Festival de Cannes' offered three French contribution channels, the first three running 625-lines SECAM whereas the 'CANAL 4' was dedicated into an NTSC output for the 'States (that is 525-lines NTSC) - 12.550GHz-V, 27500+3/4.

BT however had SNG customers from the Cannes festival and I found 'Fenetre sur Cannes 2000' appearing that same evening via NSS-K @ 21.5°W, again digital @ 11.550GHz-H, 5632+3/4, but with the service id 'BT TES 26'. NSS-K carried other feeds ex Cannes, including another 'BT TES 28 GOO152 CANNES' fed into Goonhilly, this at 0700 on the 19th 11.559GHz-H. General content of all these feeds were bronzed media hunks and matching media girls, blue skies, sea and palm trees

An E-mail arrived at the SWM office recently from reader



'Clapper board' programme ident from Cannes.



Arabic channels sometimes include sign language for deaf viewers.



The noise free digital test card from Jordan via Hot Bird.



The hostage drama from Luxembourg and English uplinker SISLink was in action for CNN, London.

Richard Rouse, age 15. Unfortunately his E-mail address disappeared when SWM E-mailed it to my workplace in-box! Richard, whilst visiting the Bath and West Show at Shepton Mallet, was able to look inside the BBC South West Bristol based SNG truck, then only a few weeks old. The SNG truck uplinked via Eutelsat 2F3 via its 1.4m dish and apparently has a four digital uplink capability plus a digital communications (talkback) link

The Bristol truck signs as 'UKI-162 BS' and Richard was given access for the afternoon. He learned that the BBC do not encrypt their uplinks but merely switch in different encoding - I suspect MPEG 4:2:2. This might have been the sighting on the 28th May by another reader, a country show with foxhounds and a very pro fox hunting commentator, farm tractors, etc., 2F3 @ 11.630GHz-H.

Roy Carman in Dorking was checking across the Telecom satellites May 11th and on 3°E came across an analogue news feed (12.648GHz-V) for the France-2 network showing a French town, thought in Normandy, suffering severe flooding, old buildings being flooded and cars being washed away. A couple of hours later another feed, also 3°E, but at 12.529GHz-V digital (6289+7/8), the same town, but the flash-flood had now subsided revealing completely wrecked shops, mud and rubble everywhere (service id 'FTR/F.40/1').

Roy commented 'this is nature at its damnest'. And to May 14th with a religious programme via NSS-K and just to show the potential of sound channels - 11.675GHz-V (6625+2/3) - the programme 'Decoding the Apocalypse' carried sound 'carriers' in English, Spanish, Polish, Korean, Mandarin, Serbian, Fijian and Samoan!

Enter the English and Turkish football fans and we have violent exchanges - and so it was mid May in Copenhagen when the local police (State and City) did their thing and got amongst the melee, the beautiful city was tarnished by the battle that ensued - the few blacking the majority. Extensively covered by Europe's media, the pictures made their way over to the 'States via *NSS-K* -11.491GHz-H (5632+3/4) on the 17th, unfortunate publicity for this European sport.

NSS-K is still a very active bird for trans-Atlantic feeds. Check out these known BTI digital feed frequencies:- 11.488, 11.502, 11.519, 11.528 and 11.537GHz - all 5632+3/4. The first two channels are often used for Reuters ex Moscow early evening for news exchanges.

May 5th post election

report on the London

Finally for those sat-zappers with a clear look to the East, *Intelsat 602* @ 62°E has an Iranian bouquet at 11.135GHz-V (27500+3/4). There's Jaam-e-Jam Network 1, Network 2, Sahar Network and about four radio programmes as of mid May.

I am often asked about satellite listings. With the spread of digital there are new channels appearing almost daily. The magazine *What Satellite TV*, monthly, (from WH Smiths, etc.) contains an updated listing on the main programme channels though minimal OB and news feed sources.

The Tele Satellite International, a subscription bi-monthly magazine, is an active listing source with S, C and Ku-Band frequencies world-wide. Recently they've dropped printed listings in favour of CD-ROM, but this hasn't met with total excitement and reversal back to a mega printed listing (which runs for pages in small print) is being brought back by the Aug/Sept issue. In German/English - Christine Williams, PO Box 1124, Ascot, Berks SL5 OXH, Tel: (0344) 620799, Email: chris@tele-satellite.com costs about £35 for two years (12 issues). Or the Internet...

Orbital News

Though the problem of MPEG-4:2:2 prevents satellite enthusiasts in tuning to their favourite international news exchanges on 7°E, there could be a (dim) light at the end of the tunnel. **Christian Mass** is visiting several Korean manufacturing groups later this year and one firm has already expressed an interest in producing a 4:2:2 receiver in its product range.

The ITN Euronews channel based in Lyon has added the German language to its downlinking channel for NTV Plus (Russia) from 2F3 and the viability of adding a Russian sound channel is under discussion. More hard porn with the 'Hustler Channel' opening on Hot Bird (!) @ 13°E and Astra 19°E, both digital and encrypted. Hustler on Astra will share time with

'Adult X', the latter also appears on *Hot Bird* in D2MAC analogue, though this too will get into digits. Hustler will be full-time on air early July.

The NRK Norway will be launching a three channel bouquet Autumn 2001 - news, youth and town/lifestyle channels. And our Channel 4 is to originate a horse racing channel in conjunction with the BBC and to rival the BSkyB 'The Racing Channel', reckoning to come on-air late November this year. Meanwhile, a French horse racing channel 'Equidia' is airing on 12.627FGz-H digital-(27500+3/4) via Telecom 2C @ 3°E.

International s.w. broadcast DXers will have heard of the satellite fed World Radio Network (WRN), a London based group that offer many international s.w. stations via satellite. WRN are opening a digital radio package soon via Hot Bird capacity (frequency to be advised) which will include Euromix (Multilingual), EuroMax (German) and WRN-1 Europe (English). Future expansion may well include RTE-1, NRK-Worldwide, Radio Voyager (a US music offering) and transmisions in Russian.

CNBC Europe is to introduce a Scandinavian variant.

CNBC Nordic will be produced in a purpose built studio in

Copenhagen and be available on both satellite and cable
providing business and financial news for the region.

The BBC have succeeded in transmitting news footage via Immarsat 'phone, based around their video conferencing technology. Previously the video information had to be stored on off-board capacity and then fed into the 'phone, taking approx 10 minutes to create 30 seconds of moving pictures based around MPEG-1 compression.

Now the BBC have perfected a system whereby 'simpler video images' such as interviews with minimal movement can be transmitted via Immarsat in real time. It's already been used to transmit news pictures from Sierra Leone.

Immarsat in recent times have seen dramatic growth, this past year 32% up in subscriber sign-ons and 16% growth in traffic. They have succeeded by providing a range of voice, data and imaging services. Iridium however has failed - having concentrated on voice communication only - and Motorola are

now planning to 'de-orbit' their 66 satellite fleet by burning them up in the outer layers. They had hoped for 1.5 million subscribers, instead they reached 55,000, it's reckoned that each of the 55,000 subscribers cost Iridium \$140,000!

The EBU have completed satisfactory tests on their Basic Interoperable Scrambling System (BISS) for use with satellite news gathering, thus enabling a cross boundary flexibility in digital transmissions with equipment available from several manufacturers.

An article in the SatFACTS NZ trade magazine describes how the Clinton/Gore team fought the American presidential election in 1992. Senator Albert Gore was a satellite enthusiast and was aware of news feeds and their content.

A group of satellite enthusiasts were assembled at the campaign HQ in Little Rock where already large C-Band dishes had been installed. The enthusiasts were committed to tracking the movements of the opposing 'Bush' team. Interest was in not the broadcast proper but the odd chat, off-camera comments and pre-recorded broadcasts being linked back to the broadcaster for later transmission. These were recorded, analysed and very rapid answers and responses could be generated, often being on-air with the 'answers' before the original Bush recording hit the official air waves.

Useful information could be gleaned from comments heard over the opposition campaign moves, all was recorded and filed away. Tricks of the political trade!

Satellite operator GlobeCast Northern and Barak ITC have bought a 26% share interest into the Israeli earth station company Satlink. This will allow a single hop option for hookups between Australia, the Middle East, Europe and the Americas - and points inbetween.

Finally an old friend has been laid to rest, the Eutelsat 1F5 satellite until recently slumbering at 4°E has been 'decommissioned' and probably will be de-orbited.



NITV heavily promotes this American bank on their Hot Bird downlink.



Analogue caption via Telecom 2B/D @ 5°W, 'CIP' remains unidentified.



Sirius West @ 13°W, an analogue test transmission.

The Kentucky Derby was relayed via NSS-K into Europe.



■ PETER BOND c/o EDITORIAL OFFICES, BROADSTONE

■ E-MAIL: milair@pwpublishing.ltd.uk

MilAir Goes To Mildenhall

The Missing Years

Regular readers will probably have realised that I have a bit of an affinity for RAF Mildenhall and its Air Shows. I had been in attendance at every show from 1969 to 1997, (the 1969 show was my first ever visit to Mildenhall as a school boy).

It was therefore a bit of a surprise to many friends that they had not seen me at the Air Fete since 1997. A family illness and cancellation due to the affair in the Balkans meant that I had missed two years, so consequently it was to be with renewed enthusiasm that I was to set off to Air Fete 2000.

Incidentally, for those of you who like obscure facts, I dug out my Kodak Instamatic photographs of the 1969 show and the B-52H that was in the static display that year, (61-0027 is still in service with the 5th Bomb Wing, 31 years later!). By the way, I make no apologies for making several comments about the weather - it very much controlled my few days away and many enthusiasts will remember this year's show because of it!

Wednesday

After a painful 480km drive to Mildenhall on the Tuesday in heavy rain, Wednesday dawned cloudless much to my surprise, (totally against the previous evening's local forecast). So, armed with radios and camera and the advance knowledge that Mildenhall was to have few show arrivals on the Wednesday, I headed to Lakenheath for the morning.

The F-15s were launching regularly and the airwaves were very active, in the three hours I was there over 40 missions were flown. I won't list the Lakenheath Radar frequencies as I have covered them in recent months, but a couple of items are worth a mention.

In addition to the Approach frequency 337.6, 309.075 is still the Primary Lakenheath Radar frequency for Mildenhall inbounds, but it was noted that 375.0 was also used. On occasion they were both in use simultaneously, so it may act as a backup when traffic levels require it.

A new v.h.f. frequency - 123.825 - was also noted in use with aircraft calling Lakenheath Arrivals. This doesn't appear to be a temporary allocation for the show as the locals told me that it was noted for the first time on May 15th and has also been heard since the show. As 137.2 is out of service until late June this may be a temporary replacement?

I was parked by the road under the Approach to Runway 24, so with the afterburner departures and

the traffic it was
very difficult to
listen to the
radio at
times. Most
of the
callsigns heard
were regulars such as
ATTACK, BONES, JAZZ
and STAG, but I did note

two F-15 callsigns that I have not heard before, they were BUZZ and TUTOR, (possibly TUDOR), can

anyone confirm which units they are used by?

Our lunchtime departure back to Mildenhall also coincided with the start of a decline in the weather, by mid afternoon it was very gloomy and starting to rain - typical! It was a relatively quiet afternoon with only two movements of interest, a Belgian F-16 into Mildenhall, callsign BAF 442 and a pair of German Tornados into Lakenheath, (neither were show related).

The rain increased in intensity and so we retired for the day. During the evening there was a call on 142.65 (352 SOG OPS), where Shadow 03 tried to call 'VICTOR RED' but got no reply, anyone any ideas who this is?

Thursday

Thursday dawned bright, sunny and windy, the forecast was for heavy showers and this time they were not wrong! An early start saw us set-up base camp down by 'The Hump' adjacent to the Runway 29 approach. Overnight I had set up one radio with every known Mildenhall frequency in the memory including a few queries.

I managed to confirm loads of the common ATC and

OPS frequencies, but the only two items of interest were that I heard the 352 SOG OPS frequency 142.375 in use - I hadn't seen this reported for some time. Plus, one new piece of information, Air Fete 2000 v.h.f. ground frequency was 119.6.

DOOM 92 and 95, a pair of 2nd BW B-52s opened the days proceedings, they were followed a while later by the B-2, using the callsign FURY 95. To my mind there were few new or interesting callsigns used, mostly they had all been previously reported.

One age old problem did come to light, when a Lakenheath F-15E arrived I noted the callsign as DRAG 61, on conferring with a couple of other people they had it as DRAKE 61 and DRAX 61. Ho Hum! It shows how differently people can interpret an accent.

The best visitors to the show in my opinion were the two Austrian Air Force Drakens who arrived during the

which was in a special red and white scheme.
The Austrian SAAB 105 in the Tiger scheme was also very nice.

Two interesting incidents occurred during the day, the first was the approach of the Italian Air Force AMX, callsign India 7158. From his lack of height he had to have

▲ The Austrian AF Draken with special theme.

The Italian AF AMX coming in to land on Thursday.

afternoon, one of

MilAir Goes To Mildenhall

been a Starfighter jockey earlier in his career, it was one of the lowest approaches I have seen at Mildenhall. We couldn't see his landing because of trees but from the wailing of sirens it was soon obvious that all was not right.

The AMX had apparently touched down quite hard, continued down the runway and then spun just past the Control Tower. The canopy was opened and the pilot was out like a shot, fortunately nobody was hurt except perhaps the pilot's pride. The airfield was closed for almost an hour and several aircraft had to divert to Lakenheath due to lack of fuel, some being on the point of declaring an emergency. It was very reminiscent of when a RAF Buccaneer did a similar thing back in the Eighties.

The second incident was the arrival of the two Turkish Phantoms. Their initial contact was to call Mildenhall Tower to report that they were 104km South of the field at Flight Level 210! Well, according to my calculations that put them somewhere North of Southend in the middle of a lot of controlled airspace. I can only guess that they had arrived in the UK via the Airways

UG1 or UR1 and decided that they would just turn right and go direct to Mildenhall.

The controller asked them if they were talking to anyone else, their English was poor but I think the gist of the answer was no - London Control must have been tearing their hair out. After what was presumably a lot of land line co-ordination between the affected Air Traffic Units, (and their mistaking Honington for Mildenhall), they eventually arrived safely.

There was four or five very heavy showers during the day but also a reasonable amount of sunshine which provided some good photographs. We were very fortunate to miss the thunderstorm which passed about eight miles to the West and North of us which dumped over two inches of hailstones on several villages near Ely! To my mind, the Thursday seemed to be a busier and more interesting arrival day than the Friday, which was perhaps a good job considering the weather that was to come the next

Friday

day.

Friday dawned dull and got steadily worse. One of the locals had opened up his field for parking under the approach to Runway 29, we elected to pay a fiver and set up camp in there as it looked like the sort of day to be close to the car.

Despite a steady stream of inbounds, my camera hardly came out of its bag, the light got worse and by late morning the rain had started, then to compound matters they changed runways! The rain got steadily heavier and the visibility became very poor!



Notable visitors were the EC-130H from the 43 ECS at Davis Monthan (BAT 13), and the AC-130H from the 16 SOS at Hurlburt Field (Ghost 61). Only one bit of frequency information - one MilAir reader reports he heard 142.75 in use during Friday evening by possibly 100 ARW maintenance, I have no other reports of this frequency - any ideas?

Saturday

Sunshine and some very heavy showers were again the order of the day. The flying display was disrupted by the weather with almost all of the aerobatic teams following each other at the end of the day with flying going on well past 1900. I don't normally take many pictures of the flying as you are shooting into the sun, but the B-2 flew in

sunshine and made a couple of cracking turns from behind the crowd

> tremendous toplighting. Fortunately, I had the right lens on the camera. Other frequencies noted by MilAir

with

some

correspondents between Thursday and Saturday: Frecce Tricolori 307.8 and 313.75; Patroille Suisse 288.85; Pat de France 143.1; B-1B Air Refuelling 301.6 and F-117A Air Refuelling 303.0. During my visit I had a brief scan around the 406 - 420MHz band and I will report on that next month along with any further information and updates from the show.

Due to other commitments on the Sunday, we had to head for home mid afternoon on the Saturday. From what I have heard of the Sunday weather perhaps it was a good thing. Apparently, some of the traders packed up and went home by 1030! Altogether a reasonable show with some nice aircraft, it will definitely be remembered by many for the weather.

With thanks to Kev, Mike R, Steve L, John L and the anons.

Aviano F-16C sporting a special 16th Air Force scheme.

B2 Spirit of Alaska on Saturday.

CIT



Calling all new subscribers

Get Short Wave Magazine and Practical Wireless for just £20 (UK) when you take advantage of this great 6 month joint subscription offer.

This month we've teamed up with our sister publication Practical Wireless - the magazine that brings that you Amateur Radio and so much more - to bring you this great offer. To qualify you must be a new or lapsed subscriber*.

Subscribing to both SWM and PW gives you the benefits of:

- Being the envy of your friends by receiving your magazine before it goes on general sale.
- Ensuring that you are right-up-to date with the latest news, views and reviews.
- Having SWM & PW delivered direct to your door every month - no more queuing at the newsagents.
- Protecting yourself against cover price rises for the duration of your subscription.



So don't delay and call the Credit Card & Order Hotline on (01202) 659930 FAX on (01202) 659950 or E-mail: bookstore@pwpublishing.ltd.uk quoting SWM8.

Overseas special joint 6 month prices: £30 Europe Airmail £34 Rest of the World Airsayer

*Existing subscribers are not eligible to extend or renew their subscription under this offer - sorry!

The magazine that brings you Amateur Radio & So Much More

PRACTICAL WIRELESS

THE UK'S BEST SELLING **INDEPENDENT AMATEUR RADIO MAGAZINE**

Next Month in Practical Wireless, the magazine that brings you Amateur Radio & So Much More

all over the country! You'll find a comprehensive list to help you find a course in your area together with useful contact numbers.



*The third and final part of the competition to 'Win An IC-756PRO' in conjunction with Icom (UK) Ltd. So, don't miss next month's magazine as you'll need the combined coupon and entry form to be in with a chance!

*REVIEWED!

*The MFJ-9340 Cub (courtesy of Waters & Stanton PLC) is reviewed jointly by Clive Hardy **G4SLU** and Rob Mannion G3XFD. It's a 7MHz QRP transceiver kit with a difference as it comes partly assembled to get you operating quicker.

*RAE COURSES

*It's that time of year again - RAE courses are starting

This time of year is prefect for antenna construction, so join Tex Swann G1TEX as he offers lots of hints, tips and ideas on antennas large and small.

Plus all your regular favourites including:

Radio Basics Bargain Basement Carrying on the **Practical Way** Keylines Looking At... News Radio Scene Valve & Vintage Antenna Workshop

much more!

*Contents subject to change



CAN YOU AFFORD TO MISS IT? -SEPTEMBER 2000 ISSUE ON SALE 10 AUGUST PLACE YOUR ORDER TODAY!

DX Television

hat at first seemed to be a sluggish month, May developed into a DXer's dream with exotics from at least three Middle Eastern countries flooding into the UK over the May Bank holiday weekend.

Reception Reports

Thanks to intense tropospheric activity between the 4th and 11th, Ian Milton (Ryton) logged many Norwegian and Danish signals in Band III and on u.h.f. Peter Barclay (Sunderland) captured lots of Dutch stations, including local station TV Oost on E22 and E36. Many German u.h.f. transmitters were present during the opening.

In India, Lt. Col. Rana Roy first noted Sporadic-E signals on May 8th with a new Russian station on Channel R1, sporting a logo resembling 'TV5'. The reception lasted around fifteen minutes. A Chinese station also appeared on Channel C1/R1 with the logo 'CCTV-4'.

In the UK, Sporadic-E openings were evident from around mid-May. But the real excitement commenced on the 27th with an intense all-day opening. Stephen Michie noted Sporadic-E signals from Hungary, Italy and Slovenia shortly after 0747. At 0846, JTV Jordan emerged on E3 identified by its broken ellipse logo in the top-left of the screen. The station was also received in the north-east by lan Milton but during the afternoon.

By late morning, the m.u.f. had risen into Band II and it was awash with f.m. signals. Tim Bucknall (Congleton, Cheshire) heard the Channel R5 sound channel on 99.75MHz but was unable to identify it. Several DXers reported signals on

Channel C which were not RAIUNO (Italy). In Derby, Channel C signals were identified as Albania from the 100kW Tirana outlet; the TVSH logo was clearly visible in the top-left of the picture. At 1245, two Ukrainian stations on R1 were present.

Tuning down to E2 revealed an Arabic station which, upon closer examination, could be identified by the Syrian 'L'shaped logo which was visible in the lower left of the picture. Reception was strong and stable with sound. Peter Barber (Coventry) also resolved it, judging by his reference to a 'line' logo. Peter Chalkley (Luton) also identified the station but over an hour

By 1500, another Arabic station was present on E2 with a female newsreader and a large white star symbol to her right. During an Arabic 'soap-opera', there was a white circular logo in the top-left but over on E4 there was an Arabic film commencing. Tim Bucknall measured the E2 offset confirming that it was not Syria but more likely Iran! Peter Barber also

concluded this by the picture content. We have no idea what the E4 signal was as it finally submerged beneath a European station. Roger Bunney (Romsey) also received an Arabic station on E2 during the afternoon.

The exotics continued the following morning with a news bulletin and programme material from Jordan on E3. This was present in Derby and Bristol between 0700 and 0900.

On the 30th, Martin Dale (Stockport) discovered a short but impressive opening around 1910 when Norway, Croatia, Hungary and Lithuania were all identified within the space of thirty-five minutes. A reception path was established to Iceland on the 29th and 31st, according to Peter Barber who resolved RUV text pages on F4.

Polarisation Changes

David Hamilton (Cumnock, Ayrshire) is using both vertical and horizontal loop antennas feeding separate TV receivers. This has confirmed how frequently polarisation changes occur. David intends to upgrade his system using three-element, or possibly four-element, cubical quad antennas with one vertically mounted, the other horizontal.

Fig. 1: Some of the DXing equipment used by David Hamilton in Cumnock, Ayrshire.

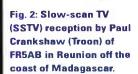


Fig. 3: Paul's reception via SSTV of ISOFMI in Sardinia.



Fig. 4: An example of Japanese SSTV from JASTFF, received by Paul Crankshaw.

Continued on page 62...

DXTV Log For May

This month's compilation of reception has been supplied by Stephen Michie, Peter Barclay, Ian Milton, Martin Dale, Peter Barber and Simon Hockenhull. Reception is via Sporadic-E unless otherwise stated.

- Finland (YLE-1) or Sweden (SVT-1) E3 via Meteor-Shower.
- Denmark F3 via Meteor-Shower
- Denmark E3; Sweden E3; Italy A (RAIUNO); Spain E4. Sweden E2 6
- Italy A (RAIUNO).
- 8 Denmark E3 via Meteor-Shower
- 10 Denmark E3 via Meteor-Shower; Slovenia (SLO-1) E3; Hungary R2 (RTL Klub); Croatia (HRT) E4; Italy A (RAIUNO).
- 11 Denmark E3 via Meteor-Shower.
- Unidentified weak signals from the south-east around 1800, 12
- Austria (ORF-1) E2a; Italy A (RAIUNO); Switzerland (DRS SF-1) E3. 14
- 15 Moldova (TVM) R2
- Italy E2 ('VIDEO' private station), A (TVA private station), A and B (RAIUNO); Spain (TVE-1) E2. 16
- 17 Spain E3.
- Sweden E2: Spain E2, E3 and E4. 19
- Sweden E2 and E3; Spain E3; Italy (RAIUNO) A and B; Italy (TVA) A; Croatia E4; Norway (NRK-1) 20 21 Sweden E3 via Meteor-Shower; Spain E2, E3 and E4; Portugal E3; Italian f.m. opening.
- 22
- Spain E2, E3 and E4; Portugal (RTP-1) E2 and E3; Italy (RAIUNO) A and B; Italy (Unidentified station) A with blank raster, Slovenia (SLO-1) E3; Corsica (Canal Plus) L2 and L4; France (Canal Plus) L3; Switzerland (TSR-1) E4; Germany (ARD) E2; Spanish f.m. opening.
- Italy E2 (VIOEO), A and B (RAIUNO); Hungary R2 (RTL Klub).
- Italy (VIDEO) E2; Spain E2 and E3; France L3.
- 27 Italy (RAIUNO) A and B; Italy (VIDEO) E2; Corsica L2 and L4; Spain E2 and E3; Germany E2; Albania (TVSH) C; Slovenia E3; Croatia E4; Germany E4; Moldova (TVM) R2 and R3; Hungary (RTL KLUB) R2; Rumania (TVR-1) R3; Czech Republic (TV NOVA) R2; Syria (SYR-2) E2; Iran E2; Unidentified Arabic station E4; Jordan (JTV) E3; widespread f.m. openings.
- Italy (RAIUNO) A and B; Spain E2, E3 and E4; Portugal E3; Russia (ORT) R3; Jordan E3.
- Italy A (TVA), A and B (RAIUNO), E2 (Video); TVE-1 E2 and E4; Portugal (RTP) E3; Iceland (RUV) E4; Norway E3; Slovenia E3; Croatia E4; Albania C; Hungary R2 (RTL Klub); Unidentified PM5544 test card, possibly from Macedonia.
- 30 Italy E2 (Video), A and B (RAIUNO); Portugal E3; Hungary R2 (RTL Klub); Croatia E4; Norway E3 and E4; Lithuania R2; Hungary R2 (RTL Klub).
- Italy E2 (Video), A (RAIUNO); Spain E2; Portugal E3; Norway E2; Iceland (RUV) E4 31

Short Wave Magazine, August 2000

COMPETITION

■ GODFREY MANNING G4GLM , C/O THE GODFREY MANNING AIRCRAFT MUSEUM, 63 THE DRIVE, EDGWARE, MIDDLESEX HA8 8PS

Airband

ere are the planned *Red Arrows* displays, starting on the day this issue of *SWM* goes on sale. Dates in July (in parenthesis). Farnborough (27, 28, 29, 30); Sunderland (29, 30); Cranwell (31). Now August. Broadstairs (2); Lowestoft (3, 4); Marham (3). No promises, though, so do check prior to setting out on a journey to see any particular display. Source: *AIC* 29/2000 from the CAA.

FERTURE

BROROCAST

That other major event, Farnborough, will be keeping the skies of Hampshire busy from before publication of this *SWM* until and probably including August 1, the non-show departure day (*AIC* 27/2000).

Distant Lands

Our long-haul flight today will first take us to Sydney, Australia. Here, **Rodney Hale** (Bricket Wood) finds that the air traffic controllers are a bit more considerate than our own, they break the windspeed into separate headwind and crosswind components.

In the UK, they state speed and direction, leaving the pilot to calculate the crosswind. Trigonometry isn't much fun in the air, but you can at least remember that half the speed of a wind blowing 30° to the runway heading will be the crosswind component.

Now on to Ashok Nagiar, India, where we meet **E.K. Satyan**. Madras (Chennai) International Airport Tower is on 118.9 with Radar 127.9MHz. European readers should appreciate that it's a different world. As I well know from other aspects of my professional work, books and journals are hard to come by. A scanning receiver is also an unlikely proposition.

Could EKS get a Panasonic RFB65 to operate on the airband? I don't know the equipment myself, but if any reader can suggest a modification or provide a circuit diagram, then I will pass it on direct. I don't usually send correspondence directly, but I'm sure that all my more fortunate European readers will support me in trying to help out in this case of genuine need. As E.K.S. says, lack of facilities means making the best out of a difficult situation, although it is satisfying when something is actually achieved.

Near To Home

Barton Aerodrome, near Manchester, has some history on show, as discovered by **Mark Dean** (Disley). Now the home of the Lancashire Aero Club (the UK's oldest), it was once the world's first municipal aerodrome and the old passenger terminal remains. The Tower is a listed building, and a shed with a tall roof was used to pack parachutes in World War II. The 'chutes were hung from the roof ready for packing.

Mark asks if aircraft may fly without radio. Yes, they may, except in controlled airspace where radio is mandatory. Under Visual Flight Rules, the technique is see and avoid. This is permitted in Class E, F and G airspace. Looking for other aircraft and keeping out of the way is more important than talking on the radio.

In the UK, you don't even need radio under Instrument Flight Rules in Class F and G airspace (e.g. at night). Under these rules, aircraft fly at different altitudes according to direction, thereby preventing mid-air collisions. For example, flying south-westwards is done at an even whole multiple of thousands of feet, but flying north-westwards requires a climb to 500 feet higher than this.

Certain airspace is accessible to non-radio aircraft provided that prior permission is obtained, usually by telephoning the Air Traffic Service Unit at the aerodrome and giving an estimated time of arrival. Landing is still not advised unless the Air Traffic officer displays a green signal light or flare. The Aldis-pattern light has a built-in reflector and is quite directional, hence powerful. You have to aim it at the aircraft through a sight, like a gun! I had experience of this when helping out at a Moth Club rally.

Electrical Safety

Many receivers have low-voltage power connections of the coaxial variety (often 2.1 or 2.5mm, but there are now other sizes such as 1.3 and 3.1). Many can run off a car battery, through the cigarette lighter socket (the only thing it's good for!). Being negative earth, it makes safety sense for the plug to be negative outer. The WIN 108, notes Mark, is the wrong way round. So's my FT-290 amateur transceiver, so take care prior to connecting anything!

In June, I advised caution when earthing an antenna. When not in use, the static electricity from rain must be discharged to earth so that the antenna doesn't become a lightning target. Unfortunately for **Kevin Duckhouse** (Christchurch) you need to make the correct arrangement according to the type of mains supply that you have. That's why you must seek advice if in doubt.

I can only mention general principles which might not be suitable for your installation. Apart from draining away static when not in use, antennas for v.h.f. and above don't need a radio-frequency earth. An h.f. receiver would usually benefit from one, though. It's preferable to make a special earth, driving a conductive, non-corroding, rod into the ground (not through any underground pipes, etc.!) and connecting back to the receiver through thick cable. If you connect directly to mains earth, interference carried on the mains could spoil reception. The receiver's power supply still needs a safety mains earth, unless isolated through a purpose-designed transformer.

Some houses, especially in rural areas where fed from overhead cables, are wired on the Protective Multiple Earth (TN-C-S) system. Here, all metalwork (such as water pipes) is connected (bonded) back to the mains earth. The trouble is that this earth is really the neutral mains wire, joined to local earth rods.

Certain faults can cause high voltages to appear on the neutral/earth wiring but, as all are joined together, everything in the house is at the same voltage and no dangerous current flows. If you bring in a real earth from outside, you could now get a shock between it and the mains earth wiring.

One recommendation is to connect your radio's earthing rod to the mains earth system, to keep them at the same voltage. The current flowing in this connection could be high if there's a fault and you would be surprised at the minimum size of cable needed (10mm² and perfect

connections!). An earth-leakage (residual current) circuit breaker cannot be recommended too strongly as a safety device. A friend of mine is alive today thanks to one, but has the burn-mark on her finger to prove it.

The mains supplies alternating current. Fault



Abbreviations

AIC Aeronautical Information Circular
CAA Civil Aviation

Authority ft feet

h.f. high frequency LATCC London Area &

Transit Control Centre MHz megahertz

nm nautical miles
STAR Standard
Terminal Arrival

Route

v.h.f. very high frequency

v.o.r. very high frequency omnidirectional radio range

Continued on page 62

Luscombe 8E. Christine Mlynek.



Airband Continued from page 61



Yak-11. Christine Mlynek.

currents can be large. Therefore, the resistance of the wiring isn't all that matters, it's the impedance at the mains frequency. Again, qualified electricians can measure that this impedance is low enough using an earth loop $\langle Z_g \rangle$ tester.

You can see now, Kevin, why SWM can't be the 'definitive, authoritative source' on safety that you hoped for. Each installation must be individually reviewed, correctly designed and then tested for safety before use. As they say, don't try this at home - unless you are conversant with the requirements and have a $Z_{\rm g}$ tester.

In The Air

Aeroplanes can't hover so, when required to hold position *en-route* or prior to landing, a racetrack-shaped pattern is flown. The place where this happens is called a hold but, because several aircraft might be doing the same thing but at 1000ft vertical intervals, it is colloquially referred to (also by **Clive Parker**, Aylesbury) as a 'stack'.

An example would be the Lambourne hold, about 6nm long by 3nm wide, potentially able to hold one aircraft at each 1000ft multiple from 3000 to 24000ft.

Frequency & Operational News


In the June 'Airband' I mentioned that Decca Navigator is no longer available for aviation purposes. I have since discovered that it has been withdrawn altogether so it can't even be used at sea. Another technological era ends. Also, the TABIS significant point is on the Luton LOREL 1R STAR, 14nm east of the Barkway v.o.r. A significant point defines a route; a reporting point is a significant point where a position report is mandatory during procedural (non-radar) control.

What will happen when the new air traffic control centre becomes operational? **P. Halligey** (Bridgend) will be interested to know that the centre was built at Fareham but will be known by the local name of Swanwick. That's just one character different to Shanwick, so take care!

At a recent lecture, it was explained that there are technological difficulties still to be overcome. This means the start-up date is still well in the future - and undecided. However, my understanding is that *en-route* (not terminal control) operations will move to Swanwick from LATCC. It seems unlikely that this would involve any major frequency changes. Indeed, pilots need not even know to which centre they are speaking! They've got enough to worry about.

Some of you requested photos of larger aircraft and Chris has just what you asked for lined up for the coming months. Write in to encourage her if you enjoy them! Next month I will answer letters from **Anonymous** (*Casa Loma*), **George Jacob** and **Stacy Barron**. All other letters received up to June 7 have been answered. The next three deadlines (for topical information) are August 7, September 12 and October 9. Replies always appear in this column and it is regretted that **no** direct correspondence is possible.

...continued from page 60.



Mysteries

Peter Barclay (Sunderland) discovered a dark blank raster on Italian Channel A around lunch-time on the 22nd. Peter also queries a horizontal letter 'H' logo, perched in the top-right of the screen on R1 during openings to the north-east. Whilst on the subject of logos, lan

Fig. 5: An unusual set of colour bars radiated by one of the TV stations in Hungary and supplied on a video cassette by Laszlo Kozari.

Milton (Ryton) advises that a 'TV1' logo seen on R3 originates from Latvia.

At 1530 on the 27th on R4, a logo consisting of a darkish figure '1' inside a white rectangle in the top-right of the picture was seen. There seemed to be a word below it and diagonal stripes to the left of the '1'.

During an opening to Slovenia and Croatia at 0440 on the 29th, Stephen Michie noticed a PM5544 test card on E4 but its identification could not be deciphered. Although NED-1 (Netherlands) is usually broadcasting the PM5544 at this time, its origin was thought to be more distant, possibly Macedonia.

FM DXing

Several Sporadic-E openings have supported f.m. signals. **Chris Howles** (Lichfield) discovered Spanish and French-speaking stations as high as 106MHz around noon during the grand opening on the 27th. Martin Dale (Stockport) encountered a host of European f.m. stations but the only announcement deciphered sounded like 'Radio 3'.

During a holiday at Lynton in Devon, Simon Hockenhull logged Today FM on 101.4MHz from Mt. Leinster in Éire. A spot of mobile DXing on Cairn o' Mounth in Aberdeenshire rewarded **George Garden** (Edinburgh) with BBC Radio York on 104.3MHz from the 500W Woolmar relay.

Service Information

Sweden: Stephen Michie has noticed the PM5534 test card bearing the identification 'SVT-1 SVERIGE' in smaller lettering than previously. In addition, there is now a small white marker shuttling horizontally. Presumably this has been introduced as a digital test.

Éire: Martin Dale advises that RTE-1 and Network-2 now identify as 'ONE' and 'N 2' respectively. During the afternoon, while N2 takes a break, DEN TV takes to the airwaves. The Irish-language service

TnaG, launched in October 1996, now identifies as 'TG 4'.

Keep On Writing!

Please send your
DXTV, slow-scan TV
and f.m. reception
reports, news, offscreen photographs and
information to arrive by the first
of the month to:- Garry Smith,
17 Collingham Gardens,
Derby DE22 4FS. We can also
use off-air pictures stored as JPG
files on PC disks and good-quality
video recordings.



Fig. 6: For this month's 'Down Memory Lane' spot we go north of the border to Scotland and the logo used during the Fifties.



248/250 TOTTENHAM COURT ROAD LONDON W1P 9AD

Tel: 0171-637 0353/0590 Fax: 0171-637 2690

CHEOLIES PAYARIE TO: ASK ELECTRONICS All products are subject to a posting & packaging charge

YOUR SONY SPECIALIST

All products covered by a total manufacturers guarantee

NEW FROM SONY

	ICF-SW1000T RRP £449ASK price £360.00
	As reviewed in Short Wave Magazine April '96 issue
	ICF-SW77150-29995kHz, usb/lsb cw, 160 mem-ories & labelling facility, 5 event timer, world timer
١	RRP £429.95ASK price £330.00
	ICF-SW07 New inc PSU &
	ANLP-1 antennaASK price £250.00
1	ICF-SW55 RRP £299.95ASK price £225.00
	ICF-SW100E RRP £219.95ASK price £145.00
	ICF-SW100S Includes AN-100 & dual voltage mains
	adaptor£199.95
	ICF-SW7600G RRP £199.95ASK price £120.00
	ICF-SW30 RRP £79.95ASK price £69.95
	ICF-SW10 RRP £49.95ASK price £39.95
	ICF-SW40 RRP £119.95ASK price £84.95
	AN1 Active SW antenna RRP £74.95.ASK price £59.95
	AN-71 Wire antenna£7.99
	AN-100 Active antenna for
	ICF-SW100 or ICF-SW7600G£49.95
	AN-102 Compact active antenna£59.95
1	AN-71 antenna£59.95

ROBERTS

R-862	£30.00
R-881	£70.00
R-809	£90.00
R-876	£115.00
R-827	£140.00
R-861	£175.00
RC-828	£189.00

GRUNDIG

Yacht Boy 500 .. £79.95 Yacht Boy 400 .. £89.95



SANGEAN

ATS-909£160.00 ATS-818ACS ..£165.00 ATS-818£120.00 ATS-808.....£85.00 ATS-606£105.00 ATS-404.....£60.00 ATS-305.....£60.00

GARMIN GPS SYSTEMS

EMAP UK - as Street Pilot UK but Etrex - smallest hand-held hand-held and no cigar lighter GPS III plus - car or portable GPS with Atlantic international database,

Street Pilot UK - in car navigation display switch able from landscape to system with street level mapping portrait, removable antenna, accepts includes Atlantic international down loaded map data from various database, UK Metroguide Mapsource map source CDs£Phone CD, 8mb datacard, PC interface and GPS 12 Map - as above except cigar lighter adaptor, dashboard display is not switchable£Phone mount......£Phone GPS III Plus - European city point Street Pilot - as above but no data switchable display£Phone Metroguide and datacard£Phone GPS 12CX - hand-held GPS with Street Pilot Colour Map UK - as colour display, city point data. £Phone Street Pilot UK but colour.......£Phone GPS 12XL - hand-held GPS with city Street Pilot Colour Map - as Street point data.....£Phone Pilot but colour.....£Phone GPS 12 - hand-held GPS......£Phone GPS.....£Phone adaptor.....£Phone GPS 48 - includes city point and EMAP - as Street Pilot but no cigar marine database......£Phone lighter adaptor.....£Phone MAP SOURCE CD'S, DATA CARD AND A FULL RANGE OF GARMIN **ACCESSORIES IN STOCK**

SCANNERS & TRANCEIVERS

YUPITERU

MVT-9000MkII	100kHz-1.99GHz, all mode	£319.95
MVT-7100	100kHz-1.65GHz all mode	£195.00
VT-225	Civil and military air band receiver	£199.95
VT-125	Civil airband receiver	£159.95
MVT-8000	Base/mobile receiver, 200kHz-1.3GHz.	£294.95

1001	VI
IC-R2	500kHz-1300MHz, AM, FM, WFM, 400 ch, hand-
	held communications receiver£135.00
IC-R10	100kHz-1300MHz, all mode, 1000 channels hand-
	held communicatins receiver£270.00
IC-PCR100	100kHz-1300MHz, AM, FM, WFM, PC
	communications receiver£185.00
IC-PCR1000	100kHz-1300MHz, all mode PC communications
	receiver£325.00
IC-R75	30kHz-60MHz, AMS, AM, FM, USB, LSB, RTTY,
	CW£645.00



AR7030	High quality short wave receiver with remote
	control£675.00
AR7030	Plus an enhanced version of the above £750.00
AR5000	10kHz-2600MHz all mode receiver£1295.00

AR5000+	An enhanced version of the above£1460	.00
AR3000A	100kHz-2036MHz all mode£695	.00
AR3000A-		
AR8000	Handy 530kHz-1900MHz all mode£289	.95
AR8200	Handy 530kHz-2040MHz all mode£340	.00
ARD2	ACARS and Navtex decoder and	
	display£295	.00
SDU5000		
	only£480	.00
SDU5500		
	PSU£770	.00
	ALL AOR ACCESSORIES ARE AVAILABLE	

YEASU

VR-500 Compact handy 500kHz-1300MHz all mode ...£????.??

License free transceivers FOR COMMERCIAL AND LEISURE LISE

FOR COMMERCIAL AND LEISURE USE	
Motorola TA200	£130.00 for 2
TA288£190.00 for 2, recharges	able battery included
Handiepro£320.00 for 2, recharges	able battery included
lcom IC-F4SR£160.00	(PMR-446 or SRBR)
Kenwood TK-361£160.00	(PMR-446 or SRBR)
Cobra PMR-250£115.00 (rechargea	ble battery included)
PMR-300£125.00 (rechargeable	e battery & vibracall)
Multicom PRO	

For the best prices give us a call on: 0171-637 0353

FRITTE FILTETITES -THE HEW ALIA WALLES

SOLE IMPORTERS AND DISTRIBUTORS WITH SALES AND SERVICE

ARA 2000 ARA 40 ARA 60 Technical performance Technical performance Technical performance 50-2000MHz Frequency range • 40kHz-40MHz at full 40kHz-60MHz (full Frequency range Frequency range 50-75 ohms coaxial performance 40MHz-108MHz performance) 60-120MHz Output impedance 2-3dB less gain Gain 19dB -1000MHz 2.3dB gain 18dB -1400MHz 50-75 ohm coaxial Output impedance 50-75 ohm coaxial Output impedance 16dB -2000MHz PL type delivered as PL comes as the standard. Connector to Rx Connector to Rx 1.5-2dB -1000MHz standard. Other standards can Noise figure Other standards can be fitted 1.8-2.5dB -1500MHz be fitted on request upon request 2.5-4dB -2000MHz 5dB +/-0.2dBs 10dB +/-0.2dBs Gain Gain +50dBm IP 3rd order 3rd order IP +35dB typical Intercept Point +45dBm IP 3rd order Intercept Point (10MHz/12V) (10MHz/12V) Output impedance 50-75 ohms coaxial 11.5-13 volt DC at 80mA typ. N type connector at the 11.5-13 volt DC at 70mA typ. Connector standards DC power supply DC power supply antenna. BNC male (230V mains adaptor for 12V (230V/12V DC stabilised connector to the receiver DC is supplied with the mains adaptor is supplied with 12V DC at 160mA DC. Power Power supply antenna) the antenna) supply for 230V AC is 30-50mm can be fitted Mast diameter 30-50mm can be fitted Mast diameter delivered comes with the 115cm total length. Antenna Dimensions ARA40 115cm total length Dimensions antenna with glassfibre whip. Antenna tube 50mm x 160mm Length 450mm. Dimension tube 40mm x 140mm Ideal for base stations Diameter 90mm ARA40 TEL 125cm total length 2kg with telescopic whip extended. Weight Mains wall plug adaptor Accessorie 45cm minmum length. Antenna (230V A/12V DC). Interface tube 40mm x 140mm unit (remote supply unit) Ideal for portable radio

LEBRITY COMMUNICATIONS

11 Mulberry Close, Gidea Park, Essex RM2 6DX

Tel/Fax: 01708 782079 E-mail: celcomms@aol.com Internet: www.dressler@dressler.com

Visa. Mastercard. Switch, Amex etc. accepted

12m coaxial cable and mast mounting clamps

PHOTAVIA PRES

THE NEW 7th EDITION OF THE UK'S MOST COMPREHENSIVE AND UP TO DATE HF/VHF/UHF AVIATION FREQUENCY DIRECTORY A5/WIRE SPIRAL BOUND - FULLY UPDATED FOR 2000

TOWER - APPROACH - RADAR - GROUND - AIR TO AIR - BANGES - ATIS - GCI SQUADRON OPS - AIR REFUELLING - VOLMET - AIRLINE OPS - AWACS - SAR AIR DEFENCE RADAR (UK & EUROPE) - GROUND OPS - AEROBATIC TEAMS UK/EUROPEAN CIVIL & MILITARY AREA RADAR - MILITARY AIRFIELD STUDS 4 LETTER AIRFIELD CODES - RUNWAYS - SSR CODES - UK BASED MILITARY UNITS

MAPS OF - LIK TRANSMITTER SITES AND FREQUENCIES - MILITARY TACAN ROUTES LOW ALTITUDE AND AIR REFUELLING AREAS - UK RADAR SECTORS AND FREQUENCIES UK PRIMARY AIRWAYS AND REPORTING POINTS - UK SUPERSONIC ROUTES UK OCEANIC ROUTES AND FREQUENCIES - MAJOR WORLD AIR ROUTE HF AREAS

MILITARY AND CIVIL HF DIRECTORY - (INCLUDES MANY DISCRETE FREQUENCIES AND CHANNEL DESIGNATORS) - RAF/ROYAL NAVY - WORLDWIDE/NATO MILITARY AIR-ARMS
UN - US MILITARY GLOBAL HF NET - MYSTIC STAR - US NAVY - US COAST GUARD
HURRICANE HUNTERS - VOLMET - SEARCH AND RESCUE - SPACE SHUTTLE - MAJOR WORLD - AIRLINE OPS - LONG DISTANCE OPERATIONS CONTROL - DOMESTIC CIVIL HE UK PRICE £9.95 INCLUDING FREE P&P / EIRE & EEC ADD £1

LLSIGN 2000

THE NEW 6TH EDITION OF OUR CIVIL AND MILITARY AVIATION **CALLSIGN DIRECOTRY - FULLY UPDATED - OVER 3050 CHANGES** 168 PAGES - WIRE SPIRAL BOUND - OVER 8450 AVIATION CALLSIGNS

MILITARY DIRECTORY - CALLSIGNS ARE LISTED ALPHABETICALLY AND ALSO BY AIRARM / SQUADRON - INFORMATION INCLUDES : CALLSIGN
AIRCRAFT TYPE - CODE - UNIT/SQUADRON - HOME BASE - REMARKS
CIVIL DIRECTORY - CIVIL CALLSIGNS FROM OVER 180 COUNTRIES ARE LISTED ALPHABETICALLY AND ALSO BY THREE LETTER AIR TRAFFIC PREFIX INFORMATION INCLUDES: CALLSIGN - THREE LETTER ATC PREFIX AIRLINE OR OPERATOR - COUNTRY OF ORIGIN - REGISTRATION PREFIX

UK £9.95 INCLUDING FREE P&P / EIRE & EEC ADD £1

VISIT OUR NEW WEB SITE AT: www.photav.demon.co.uk (SORRY - NO CREDIT CARDS) CHEQUES/EUROCHEQUES/POSTAL ORDERS/PAYABLE TO PHOTAVIA PRESS (DEPT SW) - SUNRISE BREAK CHISELDON FARM - SOUTHDOWN HILL - BRIXHAM DEVON - TQ5 0AE - UK Tel: 01803 855599



New Unique Location SIMPLY THE BEST? RAF MUSEUM COSFORD SHROPSHIRE

2 miles S on A41 off J3 - M54

SUNDAY 10 SEPTEMBER

IMPORTANT - Gates open 10.00 hrs until 17.00 hrs Buy, Sell or Browse amongst the AIRCRAFT Amateur Radio & Computer Equipment plus Components



ENTRY Adult £4.50 . Child £2.75 . Seniors £3.50 PARKING FREE

Bob M5BWQ 01952.770922 **DETAILS - GENERAL**

bob@somrob.u-net.com

Jim G8UGL 01952.684173 **DETAILS - TRADERS** jim@tweedale15.freeserve.co.uk

WEB SITE - www.telford-rally.co.uk

SSB Utilities

EAM Article

The EAM Article ('Fun with EAMs') in the June 2000 issue of *SWM* has naturally generated some interesting comments and observations from readers, both by post and by E-mail.

Bob Meech in Dartford says that he "has been listening to these transmissions for a short while and not really knowing what he was hearing". Well Bob, that was one of the main aims of the article. So often one hears from people who have heard something a bit 'different' and they want to know more about what they have heard.

EAMs are surprisingly common on the h.f. bands, but there appears to be very few people who have a real indepth knowledge and interest in them. The article was designed to show just how much can be discovered when you look at a lot of 'apparently meaningless' letters and numbers collected over a long period of time.

The first step is to start collecting the information, and keep doing so until patterns start to appear. I don't imagine for one minute that anybody will ever manage to fully decode one of the messages, but there is still plenty of information worth investigating on a day-to-day basis.

John Parry in Cyprus offers some historical flashbacks on the 'Sky King' messages that were briefly mentioned in the EAM Article. John remembers them from the early 1950s, however Croughton was still one of the operating stations even then. In those days there were several Wings of US bombers based in the UK and North Africa, and frequent visits by bombers from the USA to the UK and Europe, so there was much more h.f. activity and many more 'coded messages' being passed.

John also mentioned another mysterious h.f. network, known as the 'Cemetery' net because all the callsigns used the prefix 'cemetery', for example 'Cemetary 8, this is Cemetery 24'. Although I never heard any transmissions from the Cemetery Network, I have not seen any reports of activity for over 20 years, so I am quite certain that it is now defunct.

AI F

The other major article in the 'SSB Utilities' special was an explanation of how the USAF allocated ALE addresses for its aircraft. This prompted **Colin Wellard** in Norfolk to download the software and install it on his computer (good! - that was one of the objectives of the article), and he now has some questions about the program. Some of these questions are probably best answered by Mike Richards in his 'Decode' column, but some are more general and can be mentioned here.

Colin says that he would like to be able to make the PC-ALE software force his AOR AR7030 to scan the USAF ALE frequencies. I am not sure if the software is able to do this, as it only supports a limited number of receivers and transceivers - has anybody managed to get their AOR AR7030 to 'scan' via PC-ALE and offer some advice to Colin? He comments that 11.226MHz is quite busy, and from all the reports that I have seen, this seems to be the nearest USAF ALE equivalent of a calling frequency.

Colin also asks how to tell if he is listening to a ground-station or an aircraft. The answer to this question comes down to some simple analysis of the messages displayed on the screen. The display in the PC-ALE program shows the time and frequency (or channel) as the first two fields, and this is followed by the destination and origin fields (my terms). Here is an example: [17:27:41][CHN 00][TO][TAG]

The time and channel are obvious; the [TO] field indicates that the [TAG] field is the station being called (LTAG - Incirlik in Turkey, in this example), while the [TIS] field shows that what follows is the calling station. I will leave you to find out what you can from the ALE article in the June 2000 issue exactly what the calling station was, but for Colin's benefit, the [TIS] field and the value that

follows is the calling station and if the calling station is not listed in the ALE article as one of the ground stations, then it will almost certainly be an aircraft.

Remember that quite often one ground station will call another ground station to check the propagation conditions between the stations on the chosen frequency, and is still the 'TIS' station that is doing the 'calling' and the 'TO' station that is being called.

Irton Moor

The subject of the CSOS Irton Moor installation has also prompted a number of letters and E-mails. Both **John Parry** in Cyprus and '**J**' sent in additional information, and my anonymous contributor wrote in with a list of other sites. Firstly, a correction - the 'CSOS' in the title stands for 'Composite Signals Organisation Station' rather than the title I gave it in the June 2000 issue.

Combining the information from the three sources above, the following CSOS locations have been identified: CSOS Irton Moor, Scarborough, has been in operation since the First World War, used for h.f. reception and d.f. using the ring of verticals; CSOS Cheadle, Cheshire, closed in the 1990s; CSOS Culmhead, near Taunton, Somerset, closed in February 1999; CSOS Ford End, NW of Chelmsford, Essex, another d.f. site, closed during the 1960s; CSOS Flowerdown, near Winchester, closed during 1970s/1980s; CSOS Forest Moor, near Harrogate, still operating, and full of Americans!; CSOS Two Boats, Ascension Island, still operating and CSOS Little Sai Wan, Hong Kong, now closed, obviously!

ATC 2000 - Update

Last month I wrote about the special Air Training Corps event being held during late July, and the fact that the cadets will be using their h.f. network frequencies to contact aircraft. I have now received some updated information about the event.

The event is now known as 'AC2K' (Air Cadet 2000), and it will involve the CCF (Combined Cadet Force) also. The event will run from 26th July until 2nd August, and as this issue will reach most readers towards the end of July, it seems a good opportunity to pass on the extra information.

On the h.f. network during the 'AC2K' event, the station will be using the 'MRFxx' series of callsigns (and also on their v.h.f. & u.h.f. networks, if you know where to listen), while their 'Project Millecom' callsign on the amateur bands will be M2000Y/MRF01.

On their h.f. network frequencies, the cadets will be contacting as many civil and military aircraft as possible, just like their previous stations at the Royal Tournament in London. This time, they should have plenty of space to erect full size antennas, and will not be plagued by noise and interference from adjacent transmitters and air-conditioning units. There is a possibility that the station may manage to make a few contacts either side of the official event dates, so keep listening for activity.

In a similar fashion to the 1999 Royal Tournament, the ATC have agreed to provide QSLs for listeners who are able to report contacts between the ATC station and aircraft during the event. To get your QSL card you must send details of your loggings and a stamped s.a.e. or International Reply Coupon (IRC) to: **D. Horsley, 5**, **Edwards Gardens, Swanley, Kent BR8 8HP, United Kingdom**.

Please try to include as much information as possible, so that your QSL 'claim' can be verified with the radio logs compiled by the radio operators. QSL requests will not be processed until after the 'AC2K' event is completely finished, so be prepared to wait a while for your QSLs.

Balloons

Now that the non-stop global circumnavigation record has been broken. you would think that there would be nothing else left to do in a balloon. While all those long-distance balloon flights were taking place in the late 1990s, one of the commonest questions was for a list of h.f. frequencies being used, and my standard reply was to listen to the h.f. ATC frequencies and the LDOC frequencies such as Portishead, Berne or Stockholm.

I was quite surprised to hear that explorer David Hempleman-Adams was attempting to reach the North Pole by balloon. By now, most people will have heard that he managed to achieve his goal, but **Kevin Hughes** actually heard him on h.f. soon after passing over the North Pole.

At the start of June,
Kevin heard the explorer on
11.279MHz (a NAT-B/NAT-D
frequency) talking to his
ground-crew soon after
crossing the North Pole. He
was then transferred to the
LDOC frequencies of 10.030
and 8.924MHz where the
explorer conducted
interviews with journalists
in Iceland.

■ E-MAIL: enigma@pwpublishing.ltd.uk

Attention-123!

Numbers Stations: The Future

Every so often we have mentioned a decline in transmissions from a particular station, or even a complete extinction. This pattern has slowly gathered pace since the ending of the Cold War.

In many cases, the reasons for this will probably be related to changes in international politics, however, there are inexplicable exceptions, and even cases of **increased** activity and entirely new stations appearing. Part of this reduction in activity may simply reflect the general abandoning of h.f. by so many other agencies, due to the rise of secure satellite voice and data communications.

In the world of espionage, the Internet and satellite 'phones still have one major disadvantage: they identify the recipient - far too risky for serious special operations. The only alternative to h.f. is one-way satellite 'broadcasting'. This could account for the virtual ending of BND's h.f. Numbers Stations.

Perhaps Golf Kilo and friends are now all operating on much higher frequencies - into satellite 'phones receiving only. However, the average spy working as an illegal under a cover identity is unlikely to possess such a suspect piece of equipment, still not in widespread use, unless the 'cover occupation' justified its use.

HF Decline In Perspective

On the whole, though, activity in general has greatly reduced over the past ten years. We have received several letters from readers asking about sites and their operating agencies and, by reading comments by other *SWM* contributors, there is clearly very little knowledge or understanding of this subject outside official circles. This article will, we hope, help to throw a little more light in this area, as well as giving a flavour of h.f. activity in around 1970 (it is as complete as it can be in the space available, and most important sites have been covered, but not all).

At the time the short wave bands were far busier than they are today. Transmitters also remained running in no-traffic periods far moreso than nowadays, and many repeatedly sent their callsigns in Morse - very useful.

Who remembers MHU, GLO21, GYA from HMS *Inskip...*or B9TP from RAF Finningley, for example? Virtually all international diplomatic traffic was carried over h.f., from large sprawling stations at Hanslope, Poundon, Gawcott, Creslow and Stoke Hammond (mainly Piccolo, Morse and Baudot RTTY).

Commercial traffic (News Agencies, long-distance 'phone calls, etc.) was at a very high level and made use of GPO sites. There was also much more maritime traffic (a.m. and c.w.), including numerous ship-to-shore telephone calls. These also used the large GPO sites at Leafield, Bearley, Dorchester, Rugby, Ongar, Somerton, Baldock, Criggion, Lanivet and Bridgewater -Portishead Radio was controlled from Burnham-on-Sea.

The time signal station MSF then operated from Rugby on h.f. and m.f. as well as 60kHz. Even the GPO coastal ship-to-shore stations (Anglesey, Niton, etc.) were fully-manned and operating Morse (MCW) on l.f. and voice (a.m.) on m.f.

There was very little v.h.f. operation outside ports. The Navy still uses its large v.l.f. sites at Criggion (& v.l.f. 'GBZ'), Crimond (& l.f.), Rugby (& v.l.f. 'GBR'), Inskip (& l.f.) and Forest Moor (& NATO's vast v.l.f. site at Anthorn 'GQD').

Probably closed now are its sites at Humberston, Caistor, Inverkip and Beacon Hill, E Meon and Chattendon - used to jam RNI, before the high power Canewdon site was established by the Army

Aeronautical traffic on h.f. was widespread, all speech being in a.m., including Shannon Air Radio (now VOLMET) and AT2J (formerly Upavon radio, now Architect). AT2J used transmitters at Chenies and Bulford and receivers at Upavon. The Defence Communications Network (RAF, Met Office, Army) still use h.f. sites at Edlesborough, Bampton Castle and Chelveston (which replaced Greatworth) along with their Scottish sites at Balado Bridge and Milltown.

At one time, these carried high levels of Sigint traffic from

world-wide monitoring sites. The RAF's 'MKL' still sends its Morse meteo data every hour. International air-traffic data (f.s.k. RTTY) was carried on h.f. point-to-point links, using many transmitters at Winstone with the receivers at Birdlip.

The amateur bands were busier too, as fewer amateurs used v.h.f./u.h.f. - commercial equipment was sparse and most built their own transmitters and convertors - and of course there were no Internet communications. Needless to say, the 45m 'Echo Charlie' band was choc-a-bloc with pirate QSO nets (mainly a.m.) using home-brew equipment or the old 19 sets, 38 sets, etc.

Naturally, with so much h.f. activity, GCHQ needed numerous h.f. monitoring sites - their Composite Signals Organisation Stations (CSOS as they are still called today). Many of these were very large and several continue to operate.

From North to South: Bower, Brora, Comber (Island Hill), Gilnahirk, Hawklaw, Kirknewton, Redbrae, Irton Moor, Cheadle, Chilwell, Digby (RAF), Beaumanor (Army), Shenley Church End, Blakehill (GCHQ research/experimental), Culmhead, Wincombe, Bude, Goonhaven, Flowerdown, Fort Bridgewoods, Shorncliffe, etc. Even GCHQ Eastcote and Bletchley Park (with just two rhombics) were still in use then and the secret of the ENIGMA machine was still an Official Secret! Their old site at Sandridge was by then an MI5 radio research (bugging, etc.) facility.

While the Russians were running hundreds of h.f. jamming

transmitters, the BBC were trying to get through with many h.f. transmitters at Daventry and a couple at the m.w. 'Aspidistra' site at Crowborough, as well as those at Rampisham, Skelton and VOA at Wooferton. As today, they ran their Caversham-based Monitoring Service from receivers at Crowsley Park, but they also had an outstation at Tatsfield.

Incidentally, they ran a string of little-known secret m.w. WTBS (Wartime Broadcasting Service) sites - never used, but fitted out with transmitters, masts and petrol generators - controlled from their six-storey-deep Wood Norton WTBS bunker and the SRCs. (Orford Ness was then a secret MoD site and also the USAF had its very powerful 'Western Woodpecker' OTH radar there - known as 'Cobra Mist'. Its pulses could be heard throughout the h.f. bands).

Even the 27 SRCs (Sub-Regional Controls - government nuclear bunkers) were fitted up for emergency h.f. nets using 125W s.s.b. transceivers working between each other and the immense National Seat of Government bunker at Corsham (with a reserve at Rhydymwyn). These were tested during NATO and Home Defence exercises as back-up for the GTN's (Govt Telecom Network) extensive u.h.f./v.h.f. system.

Lastly, various ionosheric sounders regularly swept across short wave from Ditchley Park, the eight Met Office Upper Air Stations used balloon-borne radiosondes in the 27MHz band, and Interpol, callsign GMP, operated Morse from W. Wickham

Back To Numbers Stations Again!

On top of all this, of course, there were the Numbers Stations which could be found at any time of day or night. MI6's Lincolnshire Poacher (E3) operated (in a.m.) from DWS sites at home, or from DCN sites (run by RAF) overseas - such as Akrotiri Lake. In addition, there were the less conspicuous but more interesting Morse Numbers operations serving MI6, special forces and Stay-Behind Networks.

The SIS still uses its two h.f. sites in Herefordshire, but very few readers will be aware of the h.f. transmitters at Montreathmont Moor with its nearby receiving station at Laurencekirk used for regular SB exercises and for sending covert messages in Morse to mercenaries and special forces.

There was probably nowhere on earth (apart from, perhaps, Germany) with so many h.f. facilities concentrated in such a small area. As the heady days of h.f. monitoring are now over, those Numbers Stations which still operate are all the more conspicuous - many habitually appearing in relatively quiet bands allocated to a 'fixed' service which nowadays often consists of little more than the Numbers Stations themselves!

These are particularly noticeable when using a.m. or MCW Morse for even if we tune through the signal in a traffic break, we still can't avoid noticing the carrier. Once, in the days when virtually all voice Numbers Stations used pure a.m., these carriers were very useful, particularly in the much more crowded bands.

Numbers Stations are likely to be with us for some time to come on h.f., and special operations communications in Morse will continue to appear and disappear without warning. So don't give up listening - search the bands methodically - and don't forget to keep letting us know what you find.

NORTHERN SHORTWAVE CENTRE

BLACKDYKE RD, KINGSTOWN IND EST., CARLISLE, CUMBRIA CA3 OPJ

Phone/Fax: 01228 590011

David Brown G4KFN

New and used short wave receivers, scanning radios, amateur radio equipment and accessories plus books and magazines.

http://www.scnt01426.pwp.blueyonder.co.uk

Simon Collings

AirNav v3.1 CD ROM Edition - \$55.00 - Internet/ACARS/ AirNay HF Selcal Decoder software on floppy disk - £30.00 - Using your Windows to

ARRI. Handbook 2000 CD ROM - \$30.00 - The ARRI. Handbook 2000 on CD ROM

Klingenfuss 2000 CD ROM • \$25.00 - Now with a powerful search feature

VisualRadio v4 CD ROM • £88.00 • R5-232 Control for a variety of radios Simon Collings, 46 St. Michaels Road, Cheltenham, Gloucestershire GL51 5RR Answering service: 01242 514429

Send for a free catalogue or visit my website for exceptional offers and many more products

JAYCEE ELECTRONICS LTD

20 Woodside Way, Glenrothes, Fife, Scotland KY7 5DF Tel: (01592) 756962 • Fax No. (01592) 610451

Opening hours: Tues-Fri 9am to 5pm. Sat 9am to 4pm. Closed Sun & Mon.

KENWOOD, YAESU & ICOM APPROVED DEALERS

A good stock of new and secondhand equipment always in stock. Check out our web site. See our secondhand list that is regularly updated. www.jayceecoms.com

SPECIAL OFFER

RACAL H.F. Communications Receiver RA1792

- Fully synthesized solid state receiver as used by government departments
- 150kHz 30MHz
- Modes: LSB, USB, AM, CW & FM
- Digital AGC scan facility
- 100 channel memory



Price: £550.00 (incl. VAT @ 17.5%) P&P £15.00 (mainland UK)

* Callers welcome strictly by appointment * *

TELFORD ELECTRONICS OLD OFFICERS MESS, HOO FARM, HUMBERS LANE, HORTON, TELFORD, SHROPSHIRE TF6 6DJ, UK PHONE: (0044) 01952 605451 FAX: (0044) 01952 677978

E-mail: telfordelectronics@telford2.demon.co.uk Web site: http://www.telford-electronics.com

WE NOW ACCEPT ALL MAIOR CREDIT CARDS. OVERSEAS ORDERS WELCOME. PLEASE SEND LARGE SAE FOR DETAILS.







Subscribe to

Short Wave Magazine today!

Telephone **(01202) 659930** for details.

The Aviation Hobby Centre

Visitors Centre, Main Terminal Birmingham International Airport B26 30J

Tel: 0121-782 2112 Fax: 0121-782 6423 E-mail: orders@aviationhobbycentre.co.uk

Issue 7 of our UK Pocket Frequency Guide is available. Full Civil & Military Frequencies plus much more. Still the best at £3.95 + 50p P&P.

Also - Videos by RSVP, Intelligent TV & Video & Avion. Models by Gemini, Herpa, Dragon Wings. Books by Ian Allan, Arilife, BuchAir, Mach III, Air Britain, The Aviation Hobby Shop (TAHS).

Please ring or send for a free catalogue or visit our web site at www.aviationhobbycentre.co.uk

The SHORTWAYE Shop

18 FAIRMILE ROAD, CHRISTCHURCH, DORSET BH23 21,
Phone/Fax 01202 490099 SHORTWAVE HOTLINE: 07000 CQDXCQ (273927)

THE COMMUNICATION SPECIALISTS

Receivers - Scanners - Transceivers Call & discuss which part of the radio spectrum you wish to operate and we will advise you on the most cost effective way achieving it.

• Full range of new & secondhand eq ment available.

We stock all leading brands:-Airband Amateur CB, Marine Shortwave Licence-Free Family Radio

Business and security radios

DEMODULATORS FOR JVFAX HAMCOMM SKYSPY RADIORAFT DL4SAW & POCSAG IND NOW JVCOMM32 + PSK31 TRANSMIT

All Demods have 25 way female 'D' type - ORIGINAL RECEIVE ONLY £16.99

**MALE RECEIVE ONLY with SoundCard Cable (saves cable swapping) £19.99

**POCSAG RECEIVE wersion (as Rx only with variable hysteresis) £19.99

**ORIGINAL POCSAG RECEIVE with SoundCard Cable (saves cable swapping) £22.99

**Original TRANSMIT version (Pocsag Rx + Fax/SSTV/HamComm Tx) £24.99

**JVComm/PSK31 Tx (Pocsag Rx + Fax/SSTV/HamComm/JVC32/PSK21 Tx) £29.99

**Adaptors 25m/9f £3.00 25m/25m £3.00 25m/9f Cable (ATX/Laptop) £6.00

**Adaptors 25m/9f £3.00 25m/25m £3.00 25m/9f Cable (ATX/Laptop) £6.00

**JVFAX7 + HamComm 3.1 + Pktmon12 + Pocsag (PD2.05) + Wxgraph + Freqs £2.50

**RADIORAFT V3.20 £2.50 DL4SAW SSTV (V1.2) £2.50 JVComm32 V1.0 (3 disks) £4.50

REGISTERED VERSIONS OF SOFTWARE

SkySpy V2.0 £24.99 DL4SAW/GSHPC SSTV V2.3 £34.99 JVComm32 V1.0 £49.99

HamComm 3.1 £19.99 Pocseg (PD2.05) £19.99 RadioRaft V3.20 £24.99

All prices UK/Eire Inc VAT + P&P. For non-EU deduct 17.59 VAT.

All products (except software) carry a full money beck guerentee.

Minimum Credit Cerd order £15.00. Outside British Isles edd £2.00.

Pervisell Ltd, 8 Temple End, High Wycombe Bucks HP13 5DR Tel: (01494) 443033 Fax: (01494) 448236 w.pervisell.com e-mail: ham@pervisell.com www.pervisell.com











LARGER SHOWROOM

For Year 2000 More receivers, scanners, transceivers, books and accessories.



SHORT WAVE ADVICE LINE 01202 490099

ALINCO, AOR, AKD, BEARCAT, COMTEL, DRAKE, FAIRHAVEN, ICOM, KEN-WOOD, JRC, LOWE, MAY-COM, MFJ, **OPTO, WELL-**BROOK, YUPITERU, **YAESU**

Call for latest second-hand list or visit our website http://www.shortwave.co.uk

4 MILES FROM BOURNEMOUTH INTERNATIONAL AIRPORT ON B3073 300 YARDS FROM CHRISTCHURCH RAILWAY STATION. FORECOURT PARKING FOR DISABLED

ALL Kits with

DTR series Single-band CW, TX/RX for 80, 40 or 30m TU4 Antenna tuner with built-in SWR meter, 80W......\$68.00 TU3 Antenna tuner for receiving or low power TX......\$44.00

Postage on the above kits£4.00

TUA1 MkII SWR meter - very sensitive for QRP\$20.50 P&P \$1.50

'NOVICE' SW and MW receivers and 'NOVICE' Amplifier kits. Ideal projects for the Novice RAE Course - just \$8 each plus \$1.00 postage.

SEND LARGE SSAE FOR FULL DETAILS OF THESE AND THE REST OF OUR RANGE.

LAKE ELECTRONICS



World Radio History

7 Middleton Close, Nuthall, Notts NG16 1BX Tel: (0115) 9382509 Callers by appointment only please



BADADCAST PROJECT

SPECIAL COMPETITION

Info in Orbit

FEATURE

arely have I spent so much time monitoring weather satellites, or, to be more specific, simultaneous transmissions of high resolution picture telemetry (h.r.p.t.) and automatic picture telemetry (a.p.t.). Since installing the new h.r.p.t. system, I have been building up a profile of my horizon, such as it is!

The tracking dish is positioned at ground level on the south-west part of the backyard where I believe it has the best reception potential. After several more weeks'

> operations, I expect to have it remounted near the roof eaves, following a kind offer from my antenna-mounting friend Frank Russell.

I can currently monitor images from near the top of north Africa, and up through central Europe. I see little of Scandinavia - except for small portions seen during westerly passes. Iceland is tantalisingly just within range on those passes where the satellite signal passes between roofs.



I was pleased to receive an E-mail from Ben Ramsden, commenting

on my introduction paragraph in the June 2000 issue. I explained my preference to collect satellite imagery from the satellites, rather than via the Internet. Ben asks: "Why is it that we continue to toil receiving images direct from satellites, when downloading via the internet is cheaper, easier and usually gives better quality

results?

Ben continues "I understand your motivation for continuing the 'difficult' way, I suspect that I am of a like mind. The problem is that potential newcomers to the hobby may not see it that way. The reason that I got into remote imaging was because I became aware of the means of obtaining pictures of the earth's surface from space, and wanted to try it for myself. Will many of today's potential beginners be similarly motivated if they can get better results quicker and cheaper via the internet? I fear not - the challenge has gone".

In practice, images available via the Internet are largely limited to WEFAX (transmission) formats, and highly selected regional h.r.p.t. images, with a few a.p.t. images. American universities and NOAAassociated organisations provide a reliable source of GOES east and west WEFAX (from GOES-8 and GOES-10 respectively). To collect these images continuously from the Internet would probably require a dedicated 'phone (or higher quality) line,

and that would immediately add real cost to the project even if connection access is freely available.

Images from the polar orbiters (whether h.r.p.t. or a.p.t.) are made available from certain sites such as SMIS - see Fig. 1. There may be some UK sources of comparable images of which I am unaware.

Russia's Space Monitoring Information Support




Fig. 1: SMIS h.r.p.t. image NOAA-12 orbit 47129 - 1357UTC 10 June.



Fig. 2: *METEOR 3-5* 0845UTC 9 June.

laboratory publishes a schedule of h.r.p.t. passes from which they put data on the web - see

http://smis.iki.rssi.ru/data/today/sched_e.shtml They are one of the most consistent providers of such images of which I am aware. Each significant pass of the three NOAA satellites is taken, and JPG images are made available shortly after, as in Fig. 1.

Personally, I delight in receiving GOES images direct from the satellite. The cost of occasional access via the Internet is low (I currently have free access during the evenings and weekends), but I don't want to tie up my telephone line for long periods and I certainly would not wish to pay for a second line.

Ben concludes: "I regard the Internet as a huge opportunity rather than a threat. Us 'remote imagers' must learn how to harness the opportunity that it presents and move forward. For me our challenge is to push the boundaries beyond what can be received via the net - to re-inject the challenge and excitement. My personal motivation is to build and operate portable systems which can be used in remote parts of the world to receive images which are not usually seen. But that's me, everyone must find their own source of enjoyment. Most importantly the hobby as a whole has to present itself as interesting and challenging to newcomers".

Current WXSATs

REVIEW

BOOKS

RESURS 01-N4 has been behaving a little erratically during May and June. This WXSAT usually transmits a.p.t. on 137.85MHz, but image quality has somewhat degraded in recent months - at least as received at my station. Others have also reported problems, particularly people monitoring the 'rig-I' WXSAT mailing list.

The satellite has apparently been switched off for variable periods. I noticed one non-transmission - so carefully checked the clock-time and the age of my Kepler elements (usually less than two or three days old!). Transmissions would usually resume an orbit or two later, and my impression has been that image quality improved after 'power down'.

On 9 June the first pass was so bad that I could not keep it for use as a sample RESURS image, one orbit later it was not transmitting. RESURS' orbit is sunsynchronous, passing south-bound during the afternoon and north-bound during the evening. Unusually for a 'METEOR'-type WXSAT, RESURS 01-N4 transmits a.p.t. during (at least) the latter part of night orbits, albeit an empty picture! Again on 11 June, the main pass, at about 1100UTC, was not heard.

METEOR 3-5 has provided slightly better quality images on 137.30MHz, but many have various line faults, unfortunately spoiling an otherwise relatively high resolution image, see Fig. 2. This is not a raw image. The sensors on the satellite are optimised for cloud and snow - land is invariably dark. Moderate contrast enhancement of the darker levels can bring out considerable detail subject only to the image quality itself.

Close examination of this image shows much line jitter, making it only suitable for general cloud monitoring. The satellite was launched in 1991 and is due to be replaced by the next generation METEOR-3M, currently scheduled for launch at the end of July.

The satellite's orbital plane continues to precess during June and July, changing the nature of METEOR 3-5 transmission passes from morning rising to afternoon descending. As at 9 June, the times of maximum elevation passes are nominally 0815UTC for the morning




Fig. 3: METEOSAT-7 WEFAX CO2 format 24 May.

north-bound passes, and 1800UTC for the afternoon south-bound pass. The plane is always moving westwards, so passes move earlier in the day. Some 12 hours after the ascending pass, we see the series of south-bound passes. These are coming 'down' from the north polar regions in summer daylight, so the satellite remains transmitting during these evening passes. As the satellite rises, it



Fig. 4: Italy - 1619UTC NOAA-12 from Cedric Roberts.



Fig. 5: Etna erupts: *NOAA-14* 1416UTC 1 June - OSE team courtesy NOAA.

approaches the evening twilight terminator, and cuts off abruptly. During following days, the satellite remains in sunlight for longer periods as its plane continues to move westwards, from late to early evening, then to afternoon.

NOAA WXSATs

With the three NOAA satellites providing continuous (24-hour) transmissions once more, we are spoilt for imagery. There are just two periods each day when all three satellites are

two periods each day when all three satellites are 'elsewhere': after NOAA-15's morning (and then evening) passes, there is a gap of a few hours before NOAA-14 starts the ball rolling again.




Fig. 6: Etna erupts: NOAA-12 1641UTC 1
June.

Correspondence

Several images came in from correspondents during May and June. Fellow Plymothian **Tim Healey** sent in **Fig. 3**, commenting on the unusual weather features seen off the southwest coast of Spain in this visible-light image. I presume they are clouds of some type.

Cedric Roberts wrote to me about his recent decision to "go h.r.p.t." despite his limited horizon - noting my similar comments. He wrote "I, too, have made a similar decision, and have recently installed an h.r.p.t. system even though the dish is at ground level and I too have a very restricted field of view". Cedric adds that he has "received some superb images, though

access does not occur on northbound passes before 10, and southbound before 21". He enclosed an image of Italy - see Fig. 4 - taken on June 2nd at 1619UTC from NOAA-12. His system is "part Dartcom and I have used David Taylor's ReadHRPT and HRPT geocorrect to give the image seen here".

Roy Hawkes of Harle Syke, Burnley discovered two

WEFAX type transmissions and wondered whether any readers know anything about them. At his location (Burnley, Lancashire) he has found two frequencies having decent signal strength: 162.925 and 165.875MHz. These are presumably v.h.f. transmissions from terrestrial transmitters. Roy is using a standard scanner, having a 8kHz i.f. bandwidth. Roy wonders (as do I) whether anyone knows where these signals are transmitted from, and for whom they are intended.

Etna Erupts

On occasions, when you look carefully at an image, you may see a significant feature such as a severe storm, usually much further south than

Britain. It is easy to miss at least one or two events on any images.

As mentioned previously, I subscribe to the OSE (Operational Significant Event) team mailing list that sends an E-mail each day, recording any significant events wherever they occur. I retain my own images for



Fig. 7: METEOSAT-5 over Indian ocean visible-light image 11 June 1020UTC.



Fig. 8: GOES-E visiblelight format 10 June.

several days, as well as slowly accumulating an archive of images that are of particular interest.

In early June, Mount Etna, Sicily, erupted. Although I had collected an image of the area that very day - and even glanced at Sicily - I did not notice anything unusual. After receiving the OSE mail, I checked back to see an image that covered the region, and there was the 'hot spot' - see Fig. 5 and Fig. 6. Most of my NOAA-14 image from 1416UTC was behind the wall of the house, so I have included the OSE picture from that pass, and a later one of mine from NOAA-12.

Figure 5 was annotated by the OSE team to show the volcano. **Figure 6** is from my new Timestep h.r.p.t. system showing the *NOAA-12* pass, and is a multispectral image combining channels 1, 2 and 4 (visible-light and infra-red).

METEOSAT

When the Russian geostationary WXSAT GOMS failed, the end of GOMS data transmissions was




Fig. 9: GOES-W visible-light format 10 June.

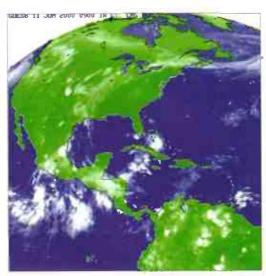


Fig. 10: GOES-8 WEFAX - infra-red (LY) image 11 June 0900UTC.

Shuttle Launch Schedule

Mission STS-106 (*Atlantis*) is the 4th ISS Flight (2A.2b) and scheduled for launch on 8 September 2000 at a time to be determined - depending on the current orbital data for the ISS. Orbital altitude 177 nautical miles and inclination 51.6°.

Mission STS-92 (*Discovery*) is the 5th ISS Flight (3A) and scheduled for launch on 28 September 2000 at a time to be determined. This flight is also under review. Orbital details as for STS-106.

A comprehensive listing of all Shuttle flights and payloads, together with associated information is available from me, at the address at the head of the column, as the *Shuttle Pack*. Please include £1.50 and stamped s.a.e. for the A4 booklet.

inevitable, but at least long-term plans call for GOMS-2 to be launched next year. Meanwhile, **EUMETSAT** has continued to use the GOMS slots previously allocated on METEOSAT-7, to re-transmit formats from METEOSAT-5. currently positioned over the Indian ocean. Pictures are transmitted in both

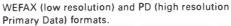


Figure 7 is a Primary Data image from my own system; the satellite provides complete coverage of the region of India. Also transmitted from *METEOSAT-7* are whole-disc images (visible-light and infra-red) from GOES-east and west - see **Fig. 8** and **Fig. 9**.

I have included **Fig. 10** - a WEFAX image - to allow comparison of the image presentation. Common practice is to use a colour mask for WEFAX images to allow country outlines to determine the background colour. Comparison of this *GOES-8* image with the *GOES-E* (same satellite) whole-disc image from a few hours earlier, shows the same clouds a little displaced.

GOES-east and west WXSATs are separated in longitude, and transmit independent schedules. The WEFAX versions are sectored, but provide excellent detail.

Competition?

Although I cannot offer any prizes for this feature, I invite readers to identify the image in **Fig. 11**, taken from the *NOAA-12* pass at 1550UTC on 8 June. A clear sky over much of the region prompted me to select this area for those who enjoy puzzles. *SWM* hits the newsstands at different times on different days so I expect that a 'Shirley Sharp-eyes' with Internet access will be the first to get an answer in via E-mail.




Fig. 11: Geographical feature from NOAA-12 pass at 1550UTC on 8 June 2000.

Kepler Elements - WXSATs, MIR and Shuttle

If you want a computer disk file containing recent elements for the WXSATs, AMSATS and others of general interest, together with a large file holding elements for thousands of satellites please enclose 50p with a PCformatted disk and stamped envelope. A print-out is included that identifies NASA catalogue numbers for the WXSATs. The disk file is ideal for automatic updating of tracking software.

Frequencies

NOAA-14 transmits a.p.t. on 137.62MHz.
NOAA-15 transmits a.p.t. on 137.50MHz.
NOAAs transmit beacon data on 137.77 or 136.77MHz.
METEOR 3-5 uses 137.30MHz.
OKEAN-4 and SICH-1 use 137.40MHz for brief transmissions.
RESURS 01#4 transmits a.p.t. on 137.85MHz.
METEOSAT-7 (geostationary) uses 1691 and 1694.5MHz for WEFAX.
GOES-8 (western horizon) uses 1691MHz for WEFAX.





Most advertisements are legal, decent, honest and truthful. A few are not, and, like you, we want them stopped.

If you would like to know more about how to make complaints, please send for our booklet: 'The Do's and Don'ts of Complaining'. It's free.

The Advertising Standards Authority. We're here to put it right.

ASA Ltd., 2 Torrington Place, London WC1E 7HW

This space is donated in the interests of high standards of advertising.



Complete system including 60cm dish kit

For reception of BBC1, BBC2,

Channel 4, Channel 5, BBC Choice, BBC Knowledge and BBC News 24.

£399.00

You may also subscribe to Sky pay to view channels. No subscription to pay. No phone line connection required.



THOMSON

14" PAL/SECAM/ NTSC colour TV

(with infra-red remote control) ■ 14' screen multi-standard ■ PAL/SECAM
■ NTSC (via Scart) ■ VHF-UHF hyperband tuner
■ 59-channel memory ■ Fastext teletext ■ S-VHS
via Scart) ■ Headphone socket ■ 240V AC

MULTI-SYSTEM PAL/SECAM/NTSC

video recorder (with infra-red remote control)



L' ■ Nicam hi-fi

Covers VHF (bands 1, 2 & 3), UHF, plus in between cable channels. PAL system 1 (for UK); PAL systems B/G (for Europe); SECAM L (for France); SECAM B/G. Including NTSC 4.3MHz via the scart.

£269.00 inc VAT

FULLY COMPRIS £399.00 inc VAT

FULLY COMPREHENSIVE 35 PAGE CATALOGUE

Available by return of post for only £1.50 or ring with your credit card (fully refundable on first purchase over £20). WE SUPPLY/STOCK THE VARIOUS EQUIPMENT WITHIN.

Interested in vintage wireless or military radio?

Why not subscribe to *The Vintage Wireless Trader*. Published approx every six weeks. Contains 100s of out of print old and collectable wireless books, magazines, ephemera, vintage communication and domestic receivers, government surplus military equipment, valves and components etc. at affordable prices as well-as subscribers wants and sales. Send \$8 for the next eight issues.

BOOKS, MANUALS AND REPRINTS

Mullard Valve Data and Equivalents Handbook. Over 275 pages of valve data, base conperating conditions for Mullard Valves and their equivalent makes. Facsimile reprint. \$16.50 P&P \$2.25

The Ultra-Magic Deals by B F Smith. A well researched book on Ultra codebreaking operations providing a fascinating study of the technologies, personalities and politics of Britain and Amenica's most mystenous secret-the pooling of their cryptological intelligence against Germany and Japan. Includes recently released details of Bletchley Park operations and is one of the few books published on cryptanalytic operations. 2"6 pages. Published at \$17.95. Our price \$11.50 P&P \$2.75.

AVO Valve Tester Switch Selector Code and Valve Data and Equivalents Book. Covers AVO testers type CT160, VT160, VCM MkI, VCM MkII, VCM MkIII, VCM MkIV, VCM163 Over 240 pages covering all the

necessary settings and data for testing 1000's of valves. Facsimile reprint. \$15 P&P 2.25.

Taylor Valve Tester 45A, 45B, 45C and 47A Data Book. To pages of valve settings for the above testers.

Facsimile reprint 49 50 including P&P R1155 Receiver Data + pages \$11.75 including P&P

T1154 Series Transmitter Manual 54 pages £14.75 including P&P.

Wireless Set (Canadian) No. 19 Mk3 Technical Manual 62 pages \$13.50 including P&P

Wireless Set No19 Mk1 and 2 Circuits and notes. Large format. Facsimile repnnt. \$7.50 including post R210 Army Communications Receiver Data 35 pages \$9.25 including P&P.

Racal RA17 Communications Receiver Technical Service Manual 46 pages \$9.50 including P&P. Racal RA1217 Translstorised HF Communications Receiver Manual. Notes, circuits, faults, operation, etc. 80 large format pages. Facsimile copy. \$17.50 including P&P

A.T.Sallis. Government Surplus Radio Sales Catalogue 1959. An excellent catalogue contains 200 photos and ss items including compone

Eddystone 358 Receiver Handbook. A large format 33 page manual with photos, circuits, layouts, parts lists and specifications of this pre-war short wave receiver with plug in coils. Even if you do not own a set- this manual gives insight into pre-war Eddystone technology. Facsimile reprint. \$9.75 including post.

SCOOP PURCHASE

Fluke hand-held digital multimeter model 8024B.

Cancelled exports order "50V AC DC 2 amp AC DC Resistance 20 megohm + Siemans range. Also measures temp -20C to +1265C. Temp probe not ncluded Calibrated for K type thermocouple Peak hold facility Supplied brand new & boxed but with original purchasing organisations small identifying mark on case. Test leads and handbook included offered at a fraction of onginal price \$47.50 P&P \$6 50.

Valve communication receivers. Government surplus wireless equipment. Radio books and magazines. Cash paid. We can collect

(Dept SW) CHEVET SUPPLIES LTD. 157 Oickson Road, BLACKPOOL FY1 2EU

Tel: (01253) 751858. Fax: (01253) 302979.



Callers welcome Tuesday, Thursday, Friday and Saturday 10am - 6pm

MSA

FERTURE

Propagation Forecasts

How to use the Propagation Charts

BADADCAST PADJECT

SPECIAL

COMPETITION

The charts contain three plots. The lower dashed line represents the lowest usable frequency (LUF), or ALF (Absorption Limiting Frequency). The chances of success below this frequency are very slim.

The middle line indicates the optimum working frequency (OWF) with a 90% probability of success for the particular path and time.

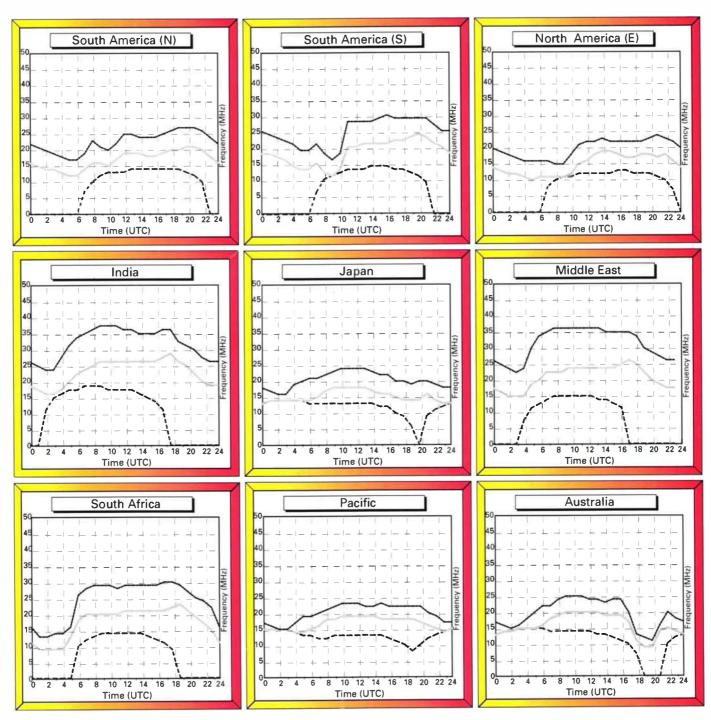
Lastly, the upper dashed line represents the maximum usable frequency (MUF), a 50%

probability of success for the path and time.

To make use of the charts you must select the chart most closely located to the region containing the station that you wish to hear. By selecting the time chosen for listening on the horizontal axis, the best frequencies for listening can be determined by the values of the intersections of the plots against frequency.

Good luck and happy listening.

August 2000 Circuits to London



SK9791

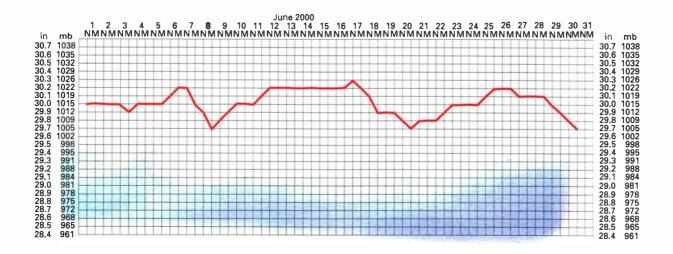
BADADCAST

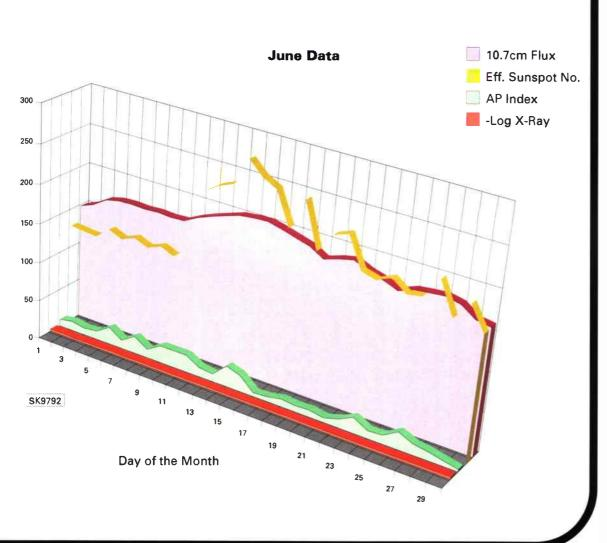
PROJECT

FEATURE

Propagation Extra

Ron Ham's barometric pressure chart, taken at Storrington, W. Sussex, June 2000.





guide to the chart

The 10.7cm solar radio flux is used as an indicator of the general level of solar activity.

The K and AP indices are measures of geomagnetic activity.

The K index ranges from zero (very quiet) to nine (severely disturbed).

K values of five or greater correspond to geomagnetic storm conditions that can relate to poor propagation conditions.

The AP index ranges from 0 to 400. An AP of 30 is the threshold for geomagnetic storm conditions.

DEDICATED TO THE SCANNING AND SHORTWAVE ENTHUSIAST. JUST RELEASED TO VERSION 7.8 WE'RE MORE THAN JUST SOFTWARE!



SCANCAT GOLD for Windows "SE"

Since 1989, The Recognized Leader in Computer Control

Once you use SCANCAT with YOUR radio, you'll NEVER

use your radio again WTHOUT SCANCAT!

SCANCAT supports almost ALL computer controlled radios by: AOR, DRAKE, KENWOOD, KOM, YAESU and JRC (NRD) Plus PRO-2005/6/35/42 (with OS456/535), Lowe HF-150, and Watkins-Johnson

- sound card. "Point & Shoot" playback by
- Demographic search for frequency co-ordination
- and 2-way Usage Analysis.

 Detailed logging to ASCII type files with DATE, TIME, Sig Str, Air Time.

and JRC (NRD) Plus PRO-2005/6/35/42 (with OS456/535), Lowe HH-150, and wratturs-uternson

SCANCAT GOLD FOR WINDOWS "SE"

AND ARIES - NASsone

A TEN-TEC REJUS

All Scancat Windows Features Plus...

- Exclusive "MACRO" control by frequency of Dwell, individual hita.

Demographic search for frequency co-ordination and 2-way Usage Analysis.

Detailed logging to ASCII type files with DATE, TIME, Styley, Br. Time

8 New sweep Analysis Functions

8 New sweep Analysis Functions

8 Nemaral Rold for Windows "SE" your spectrum never looked so good! Load virtually "any" database and Scancat "SE" w With Scancal Gold for Windows "SE" your spectrum never looked so good! Load virtually "any" database and Scancat "SE" v ne your database, plot each and every ach and every frequency, no matter what the range...and "paint" the entire SEVERAL GRAPHICAL ANALYSIS MODES AVAILABLE the entire analysis on your scree

- By Signal Strength per freq
- By Signal Strength plotted in individual dots.

 By Number of hits per frequency in a "histograph".
- IF THAT ISN'T ENOUGH, try this...Multicolored, 3-D "Spetial/Landscape".
- SCANCAT GOLD "SE"..\$159.95 S & H" UPGRADE SCANCAT GOLD V7.5 "SE"..\$59.95 S & H" SCANCAT'S WINDOWS FEATURES
- MULTIPLE search filters for Diskfile Scanning.
 New Programmable Favorite Frequency
 'Quick Buttons'
- Unattended Logging of frequencies Scan Create Disk Files.
- Spectrum Analysis to Screen OR Printer. Supports PerCon, Mr. Scanner, and Betty Bearcat
- CD Roms
 Scan VHF & HF lcom's Simultaneously
 LiNK up to 100 Disk files or ranges
- SCANCAT GOLD FOR WINDOWS (NDN-"SE")...
- Luick Buttons*

 Search by CTCSS & DCS tones with OS456/335 or DC440 (ICOM only).

 INCLUDES several large shortwave and VHF/UHF databases ...\$99.95 + \$ & H" UPGRADE TO V7.5\$29.95 + \$ & H" All the features you EXPECT from a true Windows application such as:
- VERSATILE "Functional" spectrum analysis NOT just a "pretty face". Spectrum is held in memory for lored frequency of spectrum is califor. "CLICK" to immediately hus your receiver. You can even accumulate a spectrum from scanning DISKFILES of random frequencies. DIRECT scanning of most DBASE, FOVERO, ACCESS, BTRIEVE files wiTHOUT "importing".
- UNIQUE database management system with moveable columns. Even SPLIT columns into dou-bles or triples for easy viewing of ALL important data on one screen.

 Exclusive "SLIDE RULE" tuner. Click or "skale" your mouse over our Slide-Tuner to change frequencies.
- effortlesslyl OR use our graphical tures;
 *\$5 U.S. \$7.50 FOREIGN

FREE FREQ FILES WEB ADDRESS - www.scancat.com FREE DEMOS

Info/Tech Support: (318) 687-2555 (9 a.m. - 1 p.m. Central M-F

COMPUTER AIDED TECHNOLOGIES
P.O. Box 18285 Shreveport, LA 71138
Phone: (318) 687-4444 FAX: (318) 686-0449

JAVIATION

Carlton Works, Carlton Street, **Bradford BD7 1DA**

AOR AR8200 £349.00

including overnight delivery.

ICOM IC-R2 £149.00 including **RS-232 Interface**

MVT-7100's £189.00

MVT-9000 Mkli

For the best price on this new model, give us a call.

If you would like a printed catalogue, please feel free to contact us or send a large S.A.E. (40p). Thanks.

Computer **Interfaces**

RS-8200

Housed in DB-25 the RS-8200 allows computer control of the AR8200 and supports both software and hardware squelch detect. \$39.99

RS-2700/8000

Housed in DB-25 this interface is compatible with both the AR7200 & AR8000. Supplied with a Flat Flexible Cable for use with both these models. Now available for just \$34.99.

JAV-232

Not only compatible with the AR8200 but many other receivers also including the AR8000, AR2700, Alinco DJ-X10, Icom IC-R10 and IC-R2 to name a few. When used with the AR8000 or AR8200 the JAV-232 also provides a squelch activated tape recording circuit and audio. The AR8200 connections also provide a FM Discriminator output for DATA decoding. The JAV-232 costs \$69.99 but for connection to the AR8200 an optional OS-8200/DIN lead is required at £15.00.

Other interfaces for the Icom IC-R2, IC-R10 Trident TRX-100XLT and Alinco DI-X10 also available.

Telephone: (01274) 732146

www.Javiation.co.uk



97 HIGH STREET, YEADON, LEEDS LS19 7TA

SHOP OPEN OPEN SEVEN DAYS A WEEK TILL 5PM

Sundays: 10am till 4pm; Monday to Wednesday: 10am till 5pm; Thursday to Saturday 9.30am till 5pm.

New edition "No Frills" frequency guide now available - only £4.99 inc P&P. UK and Continental navigation charts, for enthusiasts and simulators - only £2.75. Radio Navigation Guides only £5.00. Ring or e-mail for details.

Web site: www.airsupply.co.uk E-mail: ken@airsupply.co.uk Phone Ken on 0113-250 9581 Fax: 0113-250 0119

EMPORIUM

Scanners, Books, Models, Videos, Charts, Apparel, Software and more. Send £2.00 (credited against order) for our illustrated catalogue or visit our web site at: www.flightdeck.co.uk

Flightdeck, Dept SW, 252A Finney Lane Heald Green, Cheadle, Cheshire SK8 3QD Tel: 0161-499 9350. Fax: 0161-499 9349 E-mail: FlightDek@aol.com

MUNIT 6, WORLE INDUSTRIAL CENTRE, COKER ROAD TEL/FAX 01934 512757 **WORLE, WESTON-SUPER-MARE BS22 6BX**

GARMIN GPSIII PLUS



SPECIAL OFFER £329.00



AOR AR8200 Series 2

EPHONE



£265.00

0-60MHz includes PSU £619.00

> **QSL CARDS** SEND LARGE SAE FOR SAMPLES

ICOM IC-R75

E-mail: jayne@qslcomms.f9.co.uk

NIKON HIGH GRADE **BINOCULARS** PHONE FOR DETAILS

SECONDHAND

ICOM IC-R8500 + PSU	£899
ICOM IC-R75 + PSU + FL222 filter	£539
SONY ICF SW-100	£80
YAESU FRG-7 + tuner	£150
YAESU FRG-7	£110
JIL RF-5080 500-800 converter	£49
ALINCO DX-10E scanner	£199
YAESU FRT-7700 tuner	£49

SECONDHAND EQUIPMENT WANTED

For Sale

AOR AR3000A Plus (AOR

modified plus features selectable), boxed, mint, £375. HF-225, keypad, f.m., a.m.s., boxed, mint, £275. ERA Microreader Mkll, £50, no offers. Tel: South Bucks (01494) 443309.

AOR AR5000+3, as new, with box and manual, £950 or swap for Commtel COM225 or PRO-2042 with cash adjustment. Fred, Barnsley. Tel: (01226) 750083.

AOR AR7030, as new, hardly used, as too advanced for my limited knowledge of receivers, £350. David, Maidstone. Tel: (01622) 737361.

AOR AR8000 hand-held receiver, a.m., w.f.m., u.s.b., l.s.b., c.w., still boxed with case, no offers, £190. Tel: (01267) 220977.

Commtel COM225 base scanner, new, boxed, receipt to prove, 25-1300, no gaps, 500 memories, a.m./f.m., w.f.m./n.f.m., squelch, tune, signal meter, pensioner, must sell, £150. FRG-7 h.f. receiver, £120, good condition. Tel: (01608) 662488.

Datong FL3 multi-mode audio filter, as new condition, with manuals, £40 o.n.o. Tel: 0114-247 1654.

FRG-8800 communications RX, manual, v.h.f. module fitted, plus extras, £190 boxed. Tel: 0121-445 4283 after 1800 any night.

Heathkit Mohican

communications RX, mint, £150 o.v.n.o. Realistic 10-band stereo equaliser, £15. Five channel mixer (mains), £15. Maplin notch filter, £15. SG Brown dynamic headphones, £15. Digital timer, two settings, £15. Goodmans a.m./f.m. CD player, £25. AVO meter, (no leads), model 8/9 MkIV, £30. Mike Evans, Suffolk. Tel: (01986) 896658.

Icom IC-R7000 h.f. wideband receiver, 500kHz to 2GHz, excellent condition, with remote control, d.c. lead, instructions and full service manual, £525. Mike on (01592) 641530.

Icom R7000 h.f. receiver, good condition, £425 cash sale only. Will deliver up to 400 miles of Swansea. Tel: Swansea (01792) 896422, leave message and contact telephone number if no reply.

Icom R75, £495. AR3000A scanner, £350. Yupiteru MVT-7100 scanner, mint, £160, PRO-2026 scanner, £95, Global AT-1000 a.t.u., £30, Howes a.t.u. CTU9, £30, Howes antenna selector ASU8, £20. Zetagi antenna selector, £20. All excellent condition, all o.n.o. Tel: Warwicks (01926) 854556.

Japan Radio NRD-525, superb receiver, excellent condition and boxed, hardly used, £450. Ron Houghton on (01604) 770371.

Trading Post

Please write your advert clearly in BLOCK CAPITALS up to a maximum of 30 words, plus 12 words for your contact details, and send it together with your payment of £4 (subscribers free!) to Trading Post, Short Wave Magazine, Arrowsmith Court, Station Approach, Broadstone, Dorset BH18 8PW. You can also E-mail your Trading Post advertisements to: tp@pwpublishing.ltd.uk (if you don't want to include your credit card details with your E-mail, just 'phone us on (01202) 659910). If an order form is not provided due to space constraints, a form from a previous issue can be used as long as the cornerflash or subscriber number is attached as proof of purchase of the magazine. Adverts appear on a first come first served basis. All queries on (01202) 659910. We cannot accept advertisements from traders, or for equipment which is illegal to possess, use or which cannot be licensed in the UK. Please note that SWM are in no way liable for any loss incurred as a result of buying or selling via 'Trading Post'. Please note cancellations cannot be accepted.

JRC NRD-525 communications receiver, mint, boxed with manual, fitted with CMH-532 RS-232 PC computer control interface with programming manual (frequency, mode, bandwidth, a.g.c., attenuator, memory channels), £500 o.n.o. Tel: Bucks (01753) 885163.

JRC NRD-545 d.s.p. receiver, 10 months, as new, accept £750. Ken Kaye, Lincs. Tel: (01724) 783195.

Kenwood R-5000 h.f. receiver, immaculate, demo on site, £400 o.n.o. Tel: Soton (01489) 790934 or (07803) 597761 daytime.

Kenwood R-5000 receiver,

computer interface, magnetic longwire balun, KEF C15 monitor, Hoka Code3 signal decoding system, Scancat v.5 scanning software, offers around £375. Tel: N. Kent (01634) 362066.

Optoelectronics micro counter with matching mini antenna, boxed, as new, £40 inc. postage. Tel: (01255) 502996.

Private collection of receivers: Collins, Drake, Eddystone, Racal, Plessey, RCA, Heath, HRO, Hammarlund, XWD, Hallicrafters, also transmitters, hi-fi, testgear, check www.riola.com for full listing. E-mail: radio@riola.com or Tel: 028-2588 0740 or FAX: 028-2588 1955.

PRO-2042 base scanner, 1000 channels c/w manual and boxed, v.g.c., £125. Tel: Essex (01268) 475124.

Sony ICF-SW100E latest version short wave radio, pocket size, as new, unwanted present, paid £199, sale for £129, headphones, booklets, boxed, receipts, unused. E-mail: hillkatharine@aol.com or Tel: 0118-948 3965.

Yaesu digital GC receivers: FRG-7000 and FRG-7700, £120 and £150 respectively - both are in first class condition and have original manuals, prefer buyer to collect. John, Lancs. Tel: (01995) 606137.

Yaesu FRG-7 with manual, good condition, £85. Matsui MR4099 f.m.-ł.w., m.w.-a.m., 150kHz to 29.999MHz, good condition, £30. Battery, mains, bought FRG-100. Wilkinson, Preston. Tel: (01772) 311709

Yaesu FRG-8800 h.f. receiver,

a.m., s.s.b., c.w., f.m., narrow/wide, plus v.h.f. 118-174MHz, superb world-wide reception, £260. Derek, Devon. Tel: (01803) 326797.

Yupiteru VT-125 airband receiver, c/w charger, NiCads, car cord, antenna, instruction book, boxed, £75 o.n.o. Tel: Norfolk (01953) 662852.

Wanted

Icom R9000 receiver. Tel: Warwicks (01926) 854556.

Kenwood SP31 speaker, AOR AR3030 communications receiver, vendor must be able to deliver receiver to Middlesborough. Stuart on (01642) 211685.

R1155 a.m. identification serial number plate from below dial tuning knob. Ron on 0208-508 2306.

Signal R535 receiver in good working condition. Tony on (07803) 317365.

ORDER FORM PLEASE WRITE IN BLOCK CAPITALS I enclose Cheque/P.O. for £(£4.		
Made payable to PW Publishing Ltd.	FOR SALE/WANTED/EXCHANGE me	iximum 30 words
Please insert this advertisement IN THE NEXT		
AVAILABLE ISSUE OF SHORT WAVE MAGAZINE		
Name		
Address		
, 100		

Post Code		
Credit Card Details		
Card Number	(30)
	CONTACT DETAILS maximum 12 wor	ds
Manager Wish		
Signature		
-		
Expiry date of card		(12)
Subscription Number		(1.2)
(on mailer label)		

	WIRELESS (1 YEAR)
	☐ £55.00 (UK) ☐ £68.00 (Europe Airmail)
	☐ £74.00 (Rest of World Airsaver)
	☐ £85.00 (Rest of World Airmail)
	Please start my subscription with theissue
	MONITORING TIMES - 1 Year (12 issues)
	☐ £38 (UK) ☐ £43 (Europe Airmail)
	☐ £49 (Rest of World Airmail)
	BINDERS
	☐ Please send meSWM Binders at £6.50£
	Postal charges: £1.25 for one, £2.50 for two or more (overseas surface)
	FREE P&P if you order two or more (UK only)£
	☐ Please send me the following books
	£
	£
j	£
	Postal charges.

£2.50 for two or more items.....£

Overseas: £2.50 for one item, £4.00 for two items, then add an additional 50p per item......£

NEW FASTER NEXT DAY SERVICE (UK)

(For orders received before noon) £4.50£

GRAND TOTAL£

Order Form

FOR ALL MAIL ORDER PURCHASES IN SHORT WAVE MAGAZINE

You can now order on-line.

See www.pwpublishing.ltd.uk/books/ for more information

Back issues at £2.99 inc. P&P. Phone, FAX or E-mail for availability

TELEPHONE ORDERS TAKEN ON (01202) 659930

between the hours of 9.00am - 5.00pm. Outside these hours your order will be recorded on an answerphone

FAX ORDERS TAKEN ON (01202) 659950

Or please fill in the details ticking the relevant boxes, a photocopy will be acceptable to save you cutting your treasured copy!

To: PW Publishing Ltd., FREEPOST, Arrowsmith Court, Station Approach, Broadstone, Dorset BH18 8PW.

Address of the state of the sta
PAYMENT DETAILS
Name
Address
Postcode
Telephone No
I enclose cheque/PO (Payable to PW Publishing Ltd.)
Or
Charge to my MasterCard/Visa/Switch/AMEX Card the amount of €
Card No.
Manuscard VISA AMERICAN
Valid fromtoto.
Issue No:Tel:
Signature
Orders are normally despatched by return of post but please allow 28 days for delivery. Prices correct
at time of going to press. Please note: all payments must be made in Sterling. Cash not accepted.
TELEPHONE ORDERS TAKEN ON (01202) 659930
FAX ORDERS TAKEN ON (01202) 659950

Index to advertisers

Aerial Techniques	71
Air Supply	74
AKD	42
AOR (UK) Ltd	30, 31
ASK Electronics	63
Aviation Hobby Centre	67
Broadercasting Communications.	52
Celebrity Communications	64
Chevet Supplies	71
Computer Aided Technology	74
Flightdeck	74
Haydon Communications19,	

UK: £1.25 for one item,

Javiation	74
Jaycee Electronics	67
Lake Electronics	67
Lowe Electronics24,	OBC
Maplin Electronics	42
Martin Lynch & Sons	38, 39
Moonraker (UK) Ltd	10
NevadaIFC, 1,	32, 33
Northern Short Wave Centre	67
Optoelectronics	54
Pervisell Ltd	67
Photavia Press	64

Practical Wireless5	9
QSL Communications7	4
Radioworld46, 4	7
Roberts RadioIBo	C
Simon Collings6	7
SRP Trading4	8
Telford ARC6	4
Telford Electronics6	7
The Short Wave Shop6	7
Timestep Weather Systems7	1
Waters and Stanton26, 2	.7

PUBLISHED on the fourth Thursday of each month by PW Publishing Ltd., Arrowsmith Court, Station Approach, Broedstone, Dorset BH18 8PW. Printed in England by Southernprint (Web Offset),
Factory Road, Upton Industriel Estete, Poole, Dorset BH18 5SN. Tel: (01202) 822226. Distributed by Seymour, 86 Newman Street, London W1P 3LD. Tel: 0171-396 8000, Fax: 0171-396 8002,
Web: http://www.aeymour.co.uk. Sole Agents for Australia and New Zealand – Gordon and Gotch (Asia) Ltd.; South Africa – Central News Agency Ltd. Subscriptions INLAND £33, EUROPE £40, REST OF
WORLD (Airsaver) £44, REST OF WORLD (Airmail) £50 payable to SHORT WAVE MAGAZINE, Subscription Department, PW Publishing Ltd., Arrowsmith Court, Station Approach, Broadstone, Dorset BH18
8PW. SHORT WAVE MAGAZINE is sold subject to the following conditions, namely that it shall not without the written consent of the publishers first having been given, be lent, re-sold, hired out or otherwise disposed of by way of trade at more than the recommended selling price shown on the cover and that it shall not be lent, re-sold, hired out or otherwise disposed of in a mutilated condition or in any unauthorised cover by way of Trade, or affixed to or as part of any publication or advertising, literary or pictorial matter whatsoever.

ROBERTS

Sound for Generations



The New R9914 from Roberts

PLL digital world band radio - ideal for BBC WORLD SERVICE

- LW/MW/FM/SW wavebands
 45 station presets
 SSB for reception of single sideband and CW transmissions
 Direct keypad tuning
 Rotary tuning
 Station tuning in 1kHz steps
 Dual conversion for improved SW image rejection
- Digital clock
 Alarm/time functions
 Key lock
 FM stereo via earphones
 Soft carry pouch
 Complete with AC adaptor



BY APPOINTMENT TO HER MAJESTY THE QUEEN SUPPLIERS & MANUFACTURERS OF RADIO AND TELEVISION ROBERTS RADIO LIMITED



BY APPOINTMENT
H M QUEEN EUZABETH
THE QUEEN MOTHER
RADIO MANUFACTURERS
ROBERTS PADIO LIMITED




BY APPOINTMENT
H R.H. THE PRINCE OF WALES
MANUFACTURERS & SUPPLIERS (
RADIO RECEIVERS

ROBERTS RADIO LIMITED

PO Box 130, Mexborough, South Yorkshire S64 8YT

Tel: +44 (0) 1709 571722 Fax: +44 (0) 1709 571255 Website: www.robertsradio.co.uk



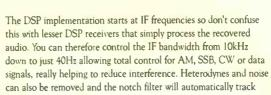
LOWE ELECTRONICS LTD

Here at Lowe Electronics we've been advising people on monitoring the airbands for over thirty years. That kind of makes us unique as we believe no other company can match our expertise in this field. Just take a look at some of the products we offer the airband enthusiast and if that's not enough, send off for our free catalogue packed full of more goodies, or check out our website!

stations, the NRD545 is equally at home with the serious hobby listener.

A superlative short wave receiver, designed to fulfil the needs of professional monitoring

NRD545



down to just 40Hz allowing total control for AM, SSB, CW or data signals, really helping to reduce interference. Heterodynes and noise can also be removed and the notch filter will automatically track changes in the frequency of the interfering tone. As you would expect from a top-flight receiver, computer control is fully integrated and there are 1000 memory channels, with memory and and

programmable scan features.



NRD345



Ordering Information
Product Code: NRD345

The NRD345 continues to be a popular option for listeners with a keen eye (and ear!) for quality. Easy to use and with great specification, the NRD345 is a great choice if you have a limited budget but want the best. Terms available.

- Frequency range 100kHz to 30MHz
- Dynamic range 100dB, 500kHz bandwidth
- Image rejection 70dB
- RS232 interface
- Modes AM, CW, SSB, Synchronous AM
- Noise blanker
- Clock & timer functions

Lowe Price £399

Carriage: £10.00 by Courier



MVT7100

In our view...simply the best!

This is the scanner of choice for many of our serious users. If a radio is tranmitting and you are close enough you will hear it on the MVT7100. Superb for monitoring military and civil airband channels - also allows you to listen to ground crews and base security. Its shortwave coverage with SSB offers opportunities for monitoring Shanwick and the trans-Atlantic routes!

- LSB/USB/AM/WBFM/NBFM Reception
- 1000 memory channels
- High sensitivity
- Signal Strength Meter
- Illuminated keypad
- High speed search & scan functions
- User friendly
- Battery save function
- Priority function
- Individual power/volume and
- Tuning dial
- Channel pass function on memory



Our lowest priced full coverage scanner also happens to be our smallest! The frequency coverage is from 0.495MHz to 1309.995MHz with NO GAPS making it ideal for monitoring military airband channels.



SPECIAL OFFER

Genuine UK Stock.

Full Manufacturers Warranty.

Ordering Information
Product Code: NRD545

Lowe Price £1195

Carriage: £10.00 by Courier

GPS3PLUS

New from Garmin, the GPS3Plus. This is Garmin's first GPS designed for vehicle mounting. The new improved basemaps contain much more detail than before and just wait till you see what you can do with Germin's MapSource CD-ROM maps! From these you can upload map sections into your GPS3P for even more detail and routeplanning. This will revolutionise your trave!



Ordering Information Product Code: GPS3P

Lowe Price £349.00

Carriage: £10.00 by Courier

Ordering Information Product Code: IC-R2E

Lowe Price £ 1 49.00

Carriage: £10.00 by Courier

Ordering Information
Product Code: MVT7100

Carriage: £10.00 by Courier

Lowe Price £229.00

Lowe Electronics Ltd
Chesterfield Road
Matlock
Derbyshire
DE4 5LE

Tel: (01629) 580800 Fax: (01629) 580020

E-mail: info@lowe.co.uk www.lowe.co.uk Send us four first-class stamps for our latest full colour catalogue, full of receivers, antennas, books, accessories, nightvision and GPS receivers and more!