

TOWER--WE HAVE AN EMERGENCY"

by The Interceptor

SOUTHWEST AIRLINES flight 803 from Albuquerque to Amarillo is a short hop from one southwestern city to another. Regular commuters can tell you that, at most, the flight is uneventful. But flight 803 on the night of April 28 was anything but that.

The 128 passengers boarding the "Spirit of Kittyhawk" didn't know that lying in their flight path were numerous severe towering thunderheads. Heavy storms like these pelt the high plains of West Texas with large hail, torrential rains and an occasional tornado.

The pilot knew of the storms, though; he had made a required weather check with the flight service. Their news was not comforting. A tornado watch had been placed over the Amarillo area and heavy rains, turbulent winds and hail could be expected along 803's route. It was going to be a rough ride.

As the sun began to set behind the desert mesas of Albuquerque, the Spirit of Kitty Hawk lifted off to the east and Amarillo. In the darkened underground complex known as Albuquerque Center an air traffic controller sat bent down over his radar screen. He did not have good

news. A heavy cell was dumping rain on a saturated runway which was covered with about an inch of rain.

Southwest 803 was asked if he would like to circle to burn off any excess fuel before landing. "Roger that!" the pilot replied. The stewardess announced to the passengers what was going on; nervous chatter arose among the 128 aboard. The seat belt sign lit up and the captain advised all passengers to take their seats. Flight 803 was beginning its descent into the storm.

Turbulence rocked the jet as it entered the cell. Hearts skipped a beat as a jagged bolt of lightning snaked too close to the craft and shook it with a jarring boom. After what seemed like an eternity, 803 finally descended low enough to drop below the clouds. The runway lights suddenly made their appearance. The captain of the craft eased the Spirit of Kitty Hawk down on the runway.

As the nervous passengers felt the landing gear meet the earth they all let out a collective sigh of relief, then they applauded the crew that had brought them out of the angry sky. But the ordeal had just begun.

As the commander of the jet applied the brakes to



CIVIL AIR PATROL SEARCH AND RESCUE team member using a direction finding receiver to home in on a downed aircraft's E.L.T. (EMERGENCY LOCATOR TRANSMITTER). These beacons can be heard on 121.5 MHz VHF and 243.00 MHz UHF aero bands. (All photos by the author.)

slow the bird down the back of the 737 began to fishtail on the rain soaked runway! The pilot tried to compensate and it swerved back the other way. The jet was not rolling on the runway but hydroplaning on the water!

The pilot stood on the brakes and reversed engines in a desperate attempt to slow the jet down. The stewardess shouted to those on board to brace themselves and assume the crash position. The jet then veered off the runway, taking out six landing lights--then

Conf'd on p.4

	total outre a sur pro
TABLE OF	CONTENTS
TOWEREMERGENCY1	CLUB CORNER19
THE REMINGTON NUMBERS1	LIBRARY SHELF20
FROM THE EDITOR2	TUNE IN WITH ED NOLL21
MT TO ASSIST FCC2	
UTEUDOINT	BROADCASTING: H.Bennett22
VIEWPOINT	SWL World Watch23
SWLing THE HAM BANDS5	English Language24
USING HAM BEACONS6	WHO'S ON FIRST?25
HAM REPEATERS WORLDWIDE7	PIRATE RADIO26
UTILITY INTRIGUE10	LOS NUMEROS
CUBAN HOTLINE12	LISTENERS LOG28
SCANNING:800 MHZ12	TUNE IN CANADA
VHF Skip Report12	
HIGH SEAS15	BITS
	MONITORING POST32
SIGNALS FROM SPACE16	TECHNICAL TOPICS
SHUTTLE REBROADCASTS17	HELPFUL HINTS
BEHIND THE DIALS:SX-40018	EXPERIMENTERS WORKSHOP34
NEW ARRIVALS18	
the second s	the second s



SOUTHWEST FLIGHT 803 mired in west Texas mud after the 737 slid off the runway at Amarillo International Airport.

www.americanradiohistory.com

Numbers **Broadcasts** (A Complete Summary)

by R. F. Heard

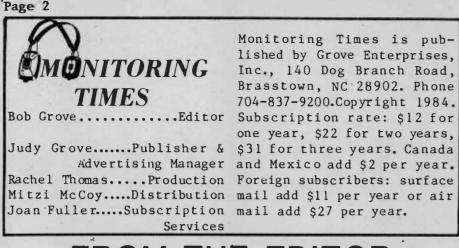
It was slightly over a year ago that this publication reported that certain numbers broadcasts originate from "NCS Station C" near Remington, VA (See MT April 1984 and July 1984, p.3). Those broadcasts continue to this day.

Although the facility is identified by signs as being that of the U.S. Army, from various reliable sources it has been confirmed that these broadcasts are those of the Central Intelligence Agency (CIA) to foreign operatives.

Mention of the Warrent on Training Center/Remington facility was deleted by court order from p. 64 of The CIA and the Cult of Intelligence by Victor Marchetti and John D. Marks, due to Marks' former CIA employment secrecy agreements.


Some people in the hobby claim that this facility is "too open" or that the "CIA would use more secure methods." The response to those claims is "Why?". If the transmission is securely encrypted there would be no such need.

Statistical analysis (Chi-squared goodness-of-fit tests) show the digits to be random (the null hypothesis that they are cannot be rejected at the 5% level). Cont'd on p.5



Monitoring Times is published by Grove Enterprises, Inc., 140 Dog Branch Road, Brasstown, NC 28902. Phone 704-837-9200.Copyright 1984. one year, \$22 for two years, Advertising Manager and Mexico add \$2 per year.

FROM THE EDITOR



The Market Slows Down

Don't let them kid you--business is down. Not. just in electronics, but all over. I'm not an economist, but the indicators are still depressing.

It is difficult to know just where to place the blame, but with typical reports from fellow entrepeneurs of sales being down as much as 40% as compared with last year, and with thetraditionally-slow_summer months now upon us as well, it is a force to reckon with.

THE STRONG DOLLAR

Some experts suggest that the growing strength of the U.S. dollar in a worldwide market is one culprit; why buy high priced goods at home when imports are available at considerable savings?

In the home electronics marketplace we see this on a daily basis. At one time . domestic brands like National, Hallicrafters and Hammarlund were the shortwave receivers to buy. Even relative newcomers like Drake were encouraged to compete in the foray. Now they are all gone; even Drake has capitulated to pressure from off-shore high tech, building satellite TV systems instead of radios.

VIDEO

There are many alternatives to the radio hobby; one of the strongest influences is, of course, the home video market. Satellite dishes are springing up like daisies on lawns all over the country. Here

is a way to get high tech, entertainment (?) and satisfy the entire family with the expense.

And with prices plummeting in that marketplace as well, the temptation opens more and more pocketbooks. Video cassette libraries, exchanges, clubs, and pirates provide packaged entertainment made to order.

COMPUTERS

Nowhere has action been more swift than in the home computer industry. The bandwagon mentality has dominated electronics over recent years, and now it is time to pay the piper.

Personally, I blame the home computer market for most of the present home electronics depression. Manufacturers have abandoned radio for the quick-buck computer gamble. The competition has been fierce, the public bewildered, and now the companies, large and small, are dropping out like flies.

Machines and programs were incompatible, instructions were poorly written, the price war took its toll in credibility, the enormous selection overwhelmed the public, the media blitz left the public recoiling in saturation, and the promise of computers doing everything was a deliberate oversell.

Now computer sales are way down; Time magazine reports that 1983 sales gains of 104% fell last year to only 11%. The battle for survival has seen 200 computer manufacturers dwindle

www.americanradiohistory.com

MT To Assist FCC In Spectrum Enforcement

In an historic meeting with two officials of the Federal Communications Commission, Bob Grove, editor of Monitoring Times, offered the services of his network of listeners to help provide information regarding serious misuse of the radio spectrum.

The FCC officials indicated that such input would be very useful, but cautioned that the Commission could not recognize MT on any official basis, only that they would welcome the effort of those serious listeners to provide useful data which could assist their enforcement activities.

However, with some ten thousand MT readers, not all would use the information pool with discretion. A safeguard system should be implemented to screen prospective registered monitoring stations in the MT network.

MT is aware of the enormous amount of expertise and talent among its subscribers and we request our readers to recommend procedures by which we can implement this historic technical assistance program and, at the same time, eliminate the "ringers" who might attempt to use the system to provide false information or to extract vital data in an effort to elude their own apprehension.

to 150 in two years; major software producers have dropped from over 200 to about 50. Computer magazines have gone down from 150 to 40.

Apple, the shining star of the home computer marketplace, has shut down four factories in the last two months and cancelled their MacIntosh XL--the Lisa. Many senior managers and engineers have resigned and top Apple executives have been selling out their company stock. There is talk of a takeover from AT&T or Xerox. And where does all of this leave the radio monitoring enthusiast? Certainly, this is a good time to buy that piece of equipment you've been holding off for. Summer sales abound -just look at the new Grove catalog. And with the home computer industry tumbling all around us, perhaps the fallout will result in future concepts in monitoring equipment. Time will tell.

WHO ARE THE TARGETS?


There are many violations which occur on a daily basis throughout the spectrum. Of least interest to the commission are the non-recurrent irritations like accidental interfer-. ence, vulgar language, brief out-of-band transmissions, and unidentified government or military operations.

While any of those emissions may cause temporary disruption, the likelihood of tracking them down and prosecuting them is virtually nil.

But there are many bigger fish in the sea, and those violations which specifically affect international relations or large numbers of licensees are prime candidates for enforcement. Let's take a look at a few of these:

- 1. Unlicensed intrusion into the HF aeronautical and maritime bands. These are usually voice operations, typically SSB, but some RTTY in encountered as well.
- Deliberate jamming of 2. international broadcasters such as the notorious "diesel motor" sound with Morse identifiers of Soviet jammers, and the two-tone warblers from Iraq. The FCC needs inside information on the transmitters such as equipment used, specifications and geographical coordinates.

Pirate broadcasters. While these stations are a source of anusement to many and a refreshing alternative to commercial broadcasting to others, they are a serious violation of international law to the FCC. Specific details of locations, frequencies and schedules



We at Monitoring Times constantly receive letters from readers which begin, 'Please send me everything you have on ... "

As much as we would like to help, we are not a public library service. Letters received with a Self-Addressed Stamped Envelope will be answered.

And as always, my telephone line is open for prepaid calls weekdays 1-5 pm Eastern (704-837-2216)..Bob which can be learned by long-term monitoring are sought by the FCC.

4. Single-letter high frequency beacons (CW beacons). Although the majority of these transmissions come from the Soviet Union and Soviet Bloc countries, the FCC would appreciate any knowledgeable details on equipment, specifications and geographical coordinates.

While these transmissions do not generally cause serious interference to licensees, their positive locations can provide valuable test bearing for the FCC radio direction finding network.

5. Illicit use of satellite transponders. Unauthorized access to satellites for personal communications is a growing threat. Ready availability of uplink equipment and technical knowhow is all that is needed to utilize unused transponder channels.

The FCC would welcome any information regarding unauthorized satellite use.

6. TV decoders. Theft of services is a growing problem among cable TV companies. While the Goldwater Amendment guarantees the right of the listener to tune in on satellite



EAVESDROPPING

Regarding front page article of May '85 MT "Eavesdropping on the USAF," SAC has never transmitted any EAM starting with the words "Skybird, Skybird, do not answer." Skybird is not an alert designator for bombers aloft; it is a general call designator for any aircraft calling any SAC communications facility. Likewise Skyking does not indicate attention any SAC station, it is an EAM designator prefix used by Air Force and Naval Command and Control Stations on the ground and SAC Airborn Command Posts directed at all military forces monitoring the HF nets. EAMs (Emergency Action Messages) are routine alert status broadcasts which would contain go-codes in the event of an

transponders, the broadcaster may scramble his programming and make available at reasonable cost a descrambling device or sell the programming for cable distribution.

Many clandestine electronic manufacturers are selling illicit decoders. The FCC would appreciate names and addresses of manufacturers and dealers who market these contraband satellite and cable TV descramblers.

7. VHF/UHF occupancy studies. Not really any violations here, but the land mobile industry insists on more and more spectrum using the argument that all allocations are presently filled in the 150, 450 and 800 MHz bands. Are they really?

The FCC would welcome scientific studies of actual channel usage in various regions of the country to determine just how valid these claims are.

MT headquarters will serve as a clearing house--a liaison--between reporting monitors and the FCC. Information received will be carefully classified, collated and distilled into useful data for the Commission.

Let's hear from our readers with suggestions, then let's get going!

arms conflict but commonly are just practice messages and provide a means for remote forces to monitor status.

Also the channel name for 5700 kHz is not BRAVO, it is BRAVO QUEBEC. 11220 kHz is SAC's BRAVO frequency.

Other than these very obvious errors I enjoyed the article very much. I just appreciate accuracy.

> Tony P. Griffin Salem, Oregon

In "Eavesdropping on the USAF," I found a couple of errors or incomplete information on what was printed. Also, enclosed is some additional info on "Raymonds" and other calls at Raymond bases.

Fireside is used in at least four locations (Firesides 1-3-4-5). Also only eight "Raymonds" were listed. I know of 18 different Raymonds.

Format 21st AF Ops is at McGuire AFB, NJ. Discard 22nd AF is at Travis AFB, CA.

Here are a few more tactical call signs (not all are AF). APACHE - (MAC) Albuquerque Int'l, NM

GIRTH CONTROL - Castle AFB, CA

FURY OPS - (NG) Bradley Int'l, CT

PIKESIDE CONTROL - (ANG) Eastern West Virginia Regional

GRIFFIN OPS - (ANG) Fresno Air Terminal, CA

SHARK OPS - (NG) Fresno Air Terminal, CA

UPSET CONTROL - (ANG) General Mitchell Field (Milwaukee), WI

DARR CONTROL - (AFRES Ops) Mather AFB, CA

SPARTAN CONTROL - (NG Ops) Mather AFB, CA

FOSDICK CONSOLIDATED COMMAND POST, McClellan AFB, CA

HANGOVER TOWER - Randolph AFB, TX

BEACH BALL - 442 TAW Richards, Gebaur AFB, MO

CARD CALL - 202 TAW Rickenbacker AFB, OH

GUNRUNNER CONS. CP. - Robbins AFB, GA

EAGLE CONTROL - (Robbins ACC) Robbins AFB, GA

SHOW ME ZULU - (NG Ops) Springfield Muni., MO

LIBERTY - (Army Ops) Stewart, NY

CRISPY CHARIOT - Stewart, NY SCHOONER - (NG Ops) Stockton Metro

CASINO ROYAL - 439 TAW Westover AFB, MA

Philip Humes Santa Rosa, CA

BROADCAST ACCENTS

I would like to take this opportunity to thank Dave Larsen (Viewpoint -March issue), for updating me on DW announcer Larry Wayne.

I did not intend to question the nationality of announcers, since obviously I could not begin to know their personal backgrounds in any comprehensive way. My point was, and remains, that to me personally a foreign station broadcasting with a North American accented English sounds "unreal," irrespective of the announcer's origin. It would be just the same effect if the person were Australian, English, or whatever...it would not sound representative of the country of origin.

This is, of course, as mentioned in my column, a purely personal opinion, and I may well be a minority! I have the same reaction to Havana and Moscow!

However, I would like to apologize if there were any hurt feelings on the matter; it will NEVER be my intent to give offense in the column. I hope readers will not mind occasional stimulating ideas, however, on the understanding that all of us must have personal reactions to the broadcast program. Once again my thanks to

Dave Tom Williamson, editor English Language Broadcasts

PROJECT ELF MONITORING (and other reflections)

Elementary equipment would be needed--a buried, insulated wire, perhaps a hundred feet long. Any audio amplifier with a reasonable amplification factor. A set of headphones.

It is probable that a problem with 60-cycle hum might be found. At low frequency, it should be possible to "notch out" the power hum with an appropriate filter, even though the desired note is only a few notes higher --16/60...8/30...4/15 -- about two notes...

Ground loops are probably the biggest difficulty. I remember how we sweat getting my cousin's lab equipment to register a nymph's pulse. The signal was there, but the AC hum was driving the pen off of the strip..

When operative, ELF must use cut numbers. Anything else is out of question. The numbers would refer to a code book. Groups of five, of course. The simplest possible cut numbers might be dits and pairs of dits, or two and three dits.

The problems of information theory come into play. Morse's "continental" code would probably offer the most elegant solution except you will have a high marine noise level as background.

ELF RTTY, FM, PM or similar encoding would seem too complex. I have heard tapes of marine noise, and can imagine what an electric eel in heat could do to the submarine fleet's communications!

At least Navy electrical systems are no problem to the receiving submarine. They don't have to tear their wigs over the humming dynamo.

* * *

I still think the "reserved lines" at the top of the TV screen should make an excellent article. Access to that data shouldn't be all that hard these days. It's a time-gate thing... multiplexing. Sears' unit might be squeezed a bit to read what executives send down the network to their stations. Maybe we could find out what they think of the trash they put on the rest of the screen...

> Bob Russ Walworth, WI

Page 3

Page 4

TOWER-EMERGENCY from p.1

headed for a concrete light standard.

The co-pilot grabbed his mike button and blurted out, "Tower--we have an emergency!" The front landing gear hit the cement runway light box and snapped off; the airliner's nose plunged into the mud. The engines and wing on the right side smashed into the hard landing strip sending showers of sparks up behind the plane. The tower controller hit the emergency alarm alerting the crash crews.

The aircraft finally came to an abrupt halt. Inside someone shouted, "Now's the time for applause," and they did! But the smell of burnt rubber and metal began to drift through the interior of the plane. The PA systems announced, "Please--everyone evacuate the aircraft!" Doors opened and emergency slides inflated. One by one everyone slid down and out of the crippled jet, only to be met by an onslaught of wind, rain and lightning.

"Quick!" the stewardess yelled, "Run away from the plane as fast as you can!" The fleeing passengers began to run towards the terminal building. It would be a long run--the 737 had slid some 6,000 ft.; the terminal was more than a half mile away!

The passengers ran across the runway as speeding emergency crews headed for the stricken craft. They continued running through a field with mud and water up to their knees.

As rescue trucks surrounded the jet they discovered -- much to their relief -- no fire. And other than a few strained necks and backs, a good soaking in rain and mud, and a few frayed nerves, none of the passengers was injured!

But the Spirit of Kitty Hawk did not fare so well;



The Spirit of Kitty Hawk with its crippled front end loaded onto a flat bed trailer. This is the only way the huge airliner could be moved off the runway after it was discovered that the nose gear was destroyed.

Muddy slide for life ... 803 left a 6000 ft. set of skid

marks as it slid off the runway and into the mud. Crash

crews attempt to lift up the nose after the front gear

snapped off sending the nose of the craft into the ground.

the 737 was severely damaged and it would be some time before she would fly again.

All of the excitement involving Southwest 803 was easily monitored on a scanner; the aircraft communicating with flight centers, the emergency crash crews, and even the F.A.A. inspecting the crash. By keeping in your scanner some select frequencies you too can be on the scene whenever an aero emergency occurs, from the first distress call to the search and rescue to the N.T.S.B. (National Transportation Safety Board) investigators at the crash scene trying to piece together what happened.

Here is a list of some key frequencies to monitor-emergency guard frequencies, search and rescue, crash investigators', and discrete airline company channels as well. Also included are some HF frequencies for your shortwave receiver. Key these in and keep your ears open. Who knows what you might hear?!

AIRCRAFT EMERGENCY FREQS (VHF)

CAP=Civil Air Patrol SAR=Search and Rescue CG= Coast Guard

FREQ MHz	DESCRIPTION
121.5	Nationwide Air
	Emergency Guard
122.9	Multicom SAR
123.1	SAR unicom
120.850	CAP SAR
130.150	MAC helicopter SAR
148.150	CAP primary rptrs
143.900	CAP (backup)
MILITARY	UHF AERO FREQS
243.00	Emergency Guard
282.2	CG SAR primary
381.8	CG SAR secondary

202.2	CG SAR primary
381.8	CG SAR secondary
282.0	SAC SAR
383.9	Navy SAR
383.3	TAC SAR
349.4	MAC SAR
The second se	

CAP HF Network; Scott A.F.B. controlling all ops. 4.627 USB primary 4.630 USB secondary 4.664 USB (backup) AIR FORCE HF SAR 5.680 Primary ops 5.685 Secondary Rescue ops 5.696 CG SAR primary aero ops 8.984 CG SAR secondary 6.723 USB Navy SAR PRIVATE AIRLINES COMPANY FREQUENCIES 129.2 American Airlines 129.5 United Airlines 129.55 Delta Airlines 130.9 Continental Air. 130.95 Eastern Airlines 131.75 Republic Airlines 131.925 Federal Express 460.775 Air France 129.700 Pan American Air. 129.250 Southwest Airlines 130.100 West Airlines CRASH INVESTIGATORS (FM) 165.750 NTSB 165.175 NTSB

HF SAR FREQS




163.5625

149.475

TAC

NAVY

NATIONAL TRANSPORTATION AND SAFETY BOARD CRASH INVESTIGA-TORS investigate the damage to flight 803 after its crash landing. The engines and wings were severely damaged on this jetliner which was only 4 months old.



WHEN STORMY WEATHER THREATENS it's a good idea to crank up your scanner and listen to the aircraft flying in the storms. You'll hear up to minute weather reports from pilots on 122.00 MHz, 122.200 MHz, and 122.650 MHz in the VHF aero band.



CAP SPOTTER PLANE flies over wreckage of a small plane that was just located by DF'ing the craft's ELT. There were no survivors in this one. Special satellites are now equipped to monitor air distress frequencies.

REMINGTON NUMBERS from p.1

This indicates probable use of the one-time pad and that decoding by someone without the key is <u>absolutely</u> <u>impos-</u> sible.

The numbers broadcasts appear in reduced carrier upper sideband (often mistaken as AM, but you will not understand it on a receiver tuned for lower sideband) and CW. The voice braodcasts are four digit Spanish or 3/2 digit English.

The CW groups use shorthand which equates as follows: A=1, U=2, V=3, 4=4, E=5, 6=6, B=7, D=8, N=9; and T=0. This CW is tone modulated by simultaneously keying a l-kHz USB tone. Both four and five digit CW groups are used.

Each broadcast (whether USB or CW) is transmitted on two (rarely three) frequencies simultaneously, but not all transmissions sounding like Remington are Remington. Many similar frequencies in mode/format have been determined to originate from the same agency at other locations.

Additionally, other number or phonetic transmissions that have been heard on or near Remington frequencies have been determined not to be from Remington.

The following is believed to be a complete list of Remington frequencies (kHz);

SET I	(SSB O	NLY):	
4307	6802	10665	14421
4670	8418	11532	15651
5238	9074	11624	16450
5812	9222	13452	18621
SET 2	(SSB/CI	d):	
5090	9958	11491	15810
6840	10324	11605	16310
7725	10570	13808	17693
7836	10665	14750	18737

The above frequencies are exact; frequencies near them published in many magazines and hobby newsletters are the result of receivers with poor frequency readout or measuring in the AM mode rather than USB mode.

Note that the frequencies have been divided into two sets of 16 frequencies each. Simultaneous transmissions always use frequencies of the same set; thus 5090 is sometimes parallel with 6840, but never parallel to 9074 (in the other set).

There is some evidence that some frequencies (including 5090 and 6840) in Set 2 were used in the joint CIA/DEA anti-drug Nicaragua operation. Some frequencies in Set 2 are also used for the short USB and CW messages that are repeated from 30 to 40 minutes after certain hours.

What follows is a list of Remington numbers transmissions monitored over the last year. Some transmissions have ceased and other many have been added. All times are UTC (GMT). After each frequency pair is the day(s) of the week on which that transmission occurs, language or mode, and characters per group.

REMINGTON SC	HEDULE				ge j
0000-9074/11532	TWThF	SS4	1300-5090/6840	SuWSa	SS4
5090/68404	TTh	CW5	(ceased)		
0100-6802/9074	Т	SS4	10570/13808	W	SS4
9074/11532	WThSu	SS4	8418/11532	Sa	SS4
9222/11532	F	SS4	1400-9074/11532	TF	SS4
6802/9074/			8418/10665	Sa	SS4
11532	Sa	SS4	5090/6840	WTh	EE
0200-4670/5812	MSa	SS4	14750/15810	Т	SS4
6802/9074	TTh	SS4	1600-8418/10665	Su	SS4
5812/8418	F	SS4	11532/16450	WTh	SS4
5090/6840	Th E	EE3/2	13808/14750	Th	EE
0230-6840/9958	Daily	SS4	1700-15651/16450	MF	SS4
0300-4307/4670	MTh	SS4	11532/16450	WTh	SS4
9074/11532	TWSu	SS4	1730-9958/18737	Daily	CW4
0330-6840/11605	Daily	CW4	1800-10665/13452	MTh	SS4
0400-8418/11532	M	SS4	11532/16450	F	SS4
6802/9222	TF	SS4	7836/9958/		
9222/11532	W	SS4	1 3808	Sa	CW
9074/11532	Th	S S4	1900-9222/11532	Т	EE
5812/6802	Su	SS4	15810/17693	Sa	SS4
0500-8418/11532	M	SS4	2000-4670/6802	SuT	SS4
6802/8418	WSa	SS4	11532/16450	M	SS4
5812/6802	F	SS4	11491/16310	TThSa	SS4
0600-4670/6802	MW	SS4	10665/11532	F	SS4
8412/9074	Th	SS4	5090/6840	Daily	SS4
(ceased)		001	(ceased)	5)	
5812/6802	ThF	SS4	2100-11532/16450	W	SS4
(once//11624			18621/16450	W	SS4
5090/6840	Daily	SS4	2200-15651/16450	Т	SS4
(ceased)			9074/14421	W	SS4
0700-5812/6802	Т	SS4	11532/13452	Th	SS4
1000-5238/5812	M	SS4	5090/6840	Daily	SS4
(now 5238/68)	02)		(ceased))	
5812/6802	T	SS4	230-9074/11532	TTh	SS4
5238/6802	Th	SS4	15651/16450	F	SS4
1030-7725/10324	Daily	SS4	Note: Sometimes	Poning	
1100-11532/14421	Su	SS4	just runs 10-co		
5238/6802	MTh	SS4	"545" in SS or E		
(now 5238/58		004	message.	ILI WILLI	
9074/13452	TF	SS4	message.		
9074/10665	W	SS4	SS = Spanish; EE =	- Englis	- h

SWLing THE HAM BANDS:

by Ike Kerschner N3IK RD 1 Box 181A Kunkletown, PA 18058

PART II

GETTING THE QSL

Now you have logged a handful of amateur stations and you want a QSL. First--Be accurate in your report; use the RS/RST reporting system--don't use SINPO! Time should be in UTC (GMT). If you want a direct reply you should enclose an SASE (self-addressed, stamped envelope) for domestic replies, and the correct number of IRCs to a DX ham. You may wish to use a photo postcard of a scene from your area or have a neat SWL card printed to send your report on.

Let me suggest this format for your report--

"SWL (your name) has received signals from amateur radio station (N3IK) on (March 30, 1985) at (0211 UTC). Your (1.8 MHz SSB) signal was (R5-S7) at this location. You were in contact with (WB5JJL). Your QSL card would be

appreciated--Tnx and 73--"

The fastest way to get a report to a station is by direct mail. In the USA this is not too bad, but if you send a lot of reports overseas and include IRCs you will soon find costs getting out of hand. A better way to send cards to DX stations is to use the ARRL overseas DX QSL service.

For \$1.00 you can mail one and a half pounds of cards anywhere in the world. To use this service you must be a member of the ARRL; contact them at 225 Main St., Newington, CT 06111 for info on how to join and the other services they offer.

The ARRL sends the cards in bulk to the various DX QSL bureaus throughout the world; it does take longer, but you will be sure of having your report arrive. Sending cards via the bureau is the only was some amateurs can receive a card.

To receive cards via your local bureau can be a bit more difficult than sending them. Local bureaus are run by volunteers and they may not want to handle SWL reports; contact them and inquire. If they don't handle SWL reports then you

www.americanradiohistory.com

will need to find a friendly local ham and have him act as your manager.

When you send your report to the DX station just say on your card, "Please QSL via K1XXX"; give the ham manager several of the correct size envelopes with two stamps on each to send to the bureau, and when he receives his cards yours will be there too. You will have a higher average return via the bureau than from direct mail even if you include IRCs.

Overseas hams usually have a lot of empathy for the SWL because most of them spent much time SWLing before being allowed to obtain their amateur licenses.

Something else you should be aware of is the fact that a DX station will give frequent QSL information during his operating periods: Listen carefully: if he says "QSL via bureau" he wants his cards to come that way. Should he say "QSL via N3IK" then you should send your report to N3IK along with an SASE and you will in due time receive your card (as soon as N3IK verifies your report from the DXers log).

This is a fairly fast method of QSLing. Or the

5 374'S'L

Page 5

Page 6 SWLING HAM BANDS cont'd

station may say "Please QSL to box xxx in (city, country)"; that means that he has a P.O. Box in a major town and wants his cards to come there.

The best way to obtain the address of a given station is by using the CALL BOOK. There are two CALL BOOKS published: one for USA, Canada and Mexico, and another for DX stations. The books cost about \$20.00 each from any amateur radio dealer or book store. If you use the bureau system you will need only the USA version; if you are lucky you can share the cost with a friend or maybe borrow a local ham's.

change without notice

Using Ham Propagation Beacons

by Bob Grove

It is often a relatively simple matter to determine what part of the world is open to "skip": simply tune in one of the frequencies listed adjacent and if you hear the automatic CW beacon, you can be sure that other signals near that fre-

I hope this information gets more of you tuning the ham bands; I'm sure it will add more pleasure to your SWL activities. If you want more information feel free to write. I sure would like to get a big batch of SWL reports! quency may be heard from that region as well.

For example, if you can copy DKØTE on 28.257 MHz, there's a good possibility that Deutsche Welle will be heard broadcasting on a nearby international allocation. You say VE3TEN is loud and clear on 28.175? Might be a good time to tune in Radio Canada International or the CBC on the high frequencies.

The same goes for utilities transmissions. Would you like to listen for communications from some hot spot on the globe? 'Listen for a ham beacon near that region and you are likely to hear skip from other communicators as well.

Virginia 703-938-3350

ww.americanradiohistory.com

HF	Band	Beacons
requency MHz)	Callsign	Location
10-144	DKOWCY	W. Germany
4 100 4 100 4 100 4 100 4 100 4 100 4 100 4 100 4 100 4 100	CT3B* JA2IGY* KH60/B* OH2B* W6WX/B* ZS6DN/B* 4U1UN/B* 4X6TU/B*	Funchal, Madeira Ise City, Japan Honolulu, Hawaii Espoo, Finland Stanford, California Pretoria, RSA New York Tel Aviv, Israel
28 175 28 202 28 205 28 207 28 210 28 210 28 212 28 215 28 217 28 220	VE3TEN ZS5VHF DLOIGI W4ESY 3B8MS ZD9GI GB3SX VE2TEN 5B4CY	Ottawa, Canada Durban, RSA Salzburg, W. Germany Florida Mauritius Gough Island Crowborough, UK Chicoutimi, Quebec Cyprus
28-222 28-225 28-228 28-230 28-235	HG2BHA VE8AA EA6AU ZL2MHF VP9BA	Tapolca, Hungary Canada Spain Wellington, New Zealand Bermuda
28 237 28 237 28 240 28 242 28 245 28 255 28 255 28 255 28 255 28 255 28 257 28 260 28 262 28 264	LA5TEN ZS3HL OA4CK ZS1CTB A92C Z21ANB VE7TEN LU1UG DK0TE VK5WI VK2RSY VK6RWA	Oslo, Norway Tsumeb, S.W. Africa Lima, Peru Cape Town, RSA Bahrain Bulawayo Vancouver Argentina Konstanz, W. Germany Adelaide, Australia Dural, Australia Perth, Australia
28-266 28-270 28-272 28-272	VK6RTW ZS6PW 9L1FTN VE3TEN	Western Australia R.S. Africa Freetown, Sierra Leone Canada
28-277 28-280 28-284 28-285 28-285 28-287 28-287	DF0AAB YV5AYV KA1YE/B VP8ADE H44SI W80MV	Kiel. W. Germany Caracas, Venezuela Henrietta, New York Adelaide Islands Solomon Islands Tuckasegee. North Carolina
28-290 28-295 28-296 28-300 28-302	VS6TEN VU2BCN W3VD PY2AMI ZS1STB	Mount Matilda New Delhi, India Laurel, Maryland Sao Paulo, Brazil Still Bay, RSA
0.040	70001	D.C. Africa

Radio Hams Suffer from Radiation?

ZS6DN

W6IRT

DLONF

WD9G0E

R.S. Africa

Nuremburg,

Hollywood, USA USA

W. Germany

Many studies have been made over recent years regarding the influence of electromagnetic radiation on the human body. Results often conflict, but one report from Dr. Samuel Milham, Jr. in the Lancet is particularly disturbing.

Dr. Milham studied the death certificates of 1,691 amateur radio operators in the states of Washington and California who died between 1971 and 1983. The incidence of Leukemia was nearly double the expected rate for the population sample.

Certain kinds of leukemia--myeloid and a few others--were sharply higher among the hams, while lymphatic and monocytic types were on the norm for the general population.



Closed Sunday and Monday

Ham Repeaters Worldwide

by Bob Grove

As with all VHF/UHF services, amateur low power communications often find range limitations which can be expanded by the use of repeaters. A repeater is a transmitter/receiver combination which detects signals being set to it on one frequency and rebroadcasts them on another.

Obviously, if it. attempted to transmit the signals on the same frequency as it received them, all it would hear would be its own high power signal!

Repeaters are typically located on high points in order to maximize range of both reception and transmission. In order to avoid interference with other repeaters in range, repeater councils and associations have been formed to voluntarily comply with band planning which is to mutual advantage.

We would like to thank the American Radio Relay League (ARRL) of Newington, Connecticut, for the following international band plans. In addition, we would like to thank the Southwestern Virginia Wireless Association of Roanoke, Virginia, for the accompanying maps showing repeater locations in some neighboring states.

BAND	PLANS	144.
29.300-29.700	MHz	144.
29.300-29.500	Amateur Radio	144.
	Satellites	144.
29.520-29.580	Repeater	144.
	Inputs	144.
29.600	Simplex	144.
29:620-29.680	Repeater	
	Outputs	144.
Repeater frequ		
(input/output)		145.
29.520/29.620	29.560/29.660	
29.540/29.640	29.580/29.680	145.
50-54 MHz		145.
50.000-50.080	CW & beacons	
50.080-50.100	CW only	
50.100-50.600	SSB & AM as	145.8
	follows:	146.
50.110	SSB interna-	
	tional call-	146.4
1	ing frequency	
(Note: Sugges	t QSY up for	
	own for long	146.6
distance)		
50.400	AM National	147.0
50 (00 Ft 100	Calling Freq	147.4
50.600-51.100	Experimental	147.6
	and Special	
	Mode as fol-	Repea
50.700	lows:	(inpu
50.700	RTTY calling	144.6
	frequency	144.6
Radio Control	(P(C) chappels	144.6
recommended p	(NO) channels	144.6
recommended f	viactice: Use	144.6

odd number channel until 1990 and all channels there- 144.73/145.31 146.40 or

after. Other services should restrict their usage of this region to avoid R/C interfe

terence.	
50.800	R/C 50-1
50.820	R/C 50-2
50.840	R/C 50-3
50.860	R/C 50-4
50.880	R/C 50-5
50.900	R/C 50-6
50.920	R/C 50-7
50.940	R/C 50-8
50.960	R/C 50-9
50.980	R/C 50-10
51.000-51.100	South Pacific
	SSB DX window
51.100-52.000	FM simplex
52.000-52.050	South Pacific
•	SSB DX window
42.050-54.000	FM repeater
	and cimpley

and simplex Repeater frequency pairs (input/output): 52.010/53.010 52.350/53.350

52.030/53.030 52.430/53.430 52.150/53.150 52.550/53.550 52.150/53.150 52.550/53.550 52.170/53.170 52.570/53.570 52.250/53.250 52.650/53.650 52.270/53.270 52.670/63.670 52.330/53.330 Simplex frequencies:

52.490

52.510 52.525 National simplex frequency

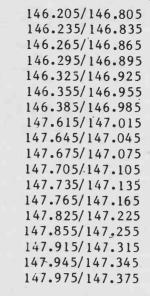
144-148 MHz	
144.00-144.05	EME (CW)
144.05-144.06	Propagation
	beacons
144.06-144.10	General CW
	and weak
	signal SSB
144.20	National
	calling freq.
144.20-144.30	General SSB
	operation
144.30-144.50	New OSCAR
	sub-band
144.50-144.60	Linear trans-
	lator inputs
144.60-144.90	FM repeater
	inputs
44.90-145.10	Weak signal
	& FM simplex
45.10-145.20	Linear trans-
-	lator outputs
45.20-145.50	FM repeater
15 50 115 00	outputs
45.50-145.80	Misc and
	experimental
45.80-146.00	modes
46.01-146.37	OSCAR subband
40.01-140.57	Repeater inputs
46.40-146.58	Simplex
40.40 140.50	(146.40-
	146.46~)
46.61-146.97	Repeater
10.01 140.07	outputs
47.00-147.39	"
47.42-147.57	Simplex
47.60-147.99	Repeater
	inputs
epeater freque	ency pairs
input/output):	
44.61/145.21	146.22/146.82
44.63/145.23	146.25/146.85
44.65/145.25	146.28/146.88
44.67/145.27	146.31/146.91
44.69/145.29	146.34/146.94
44.71/145.31	146.37/146.97

144.73/145.33 147.60/147.00* 144.75/145.35 146.43 or 144.77/145.37 147.66/147.06* 144.79/145.39 146.46 or 144.81/145.41 147.66/147.06* 144.83/145.43 147.69/147.09 144.85/145.45 147.72/147.12 144.87/145.47 147.75/147.15 144.89/145.49 147.78/147.18 146.01/146.61 147.81/147.21 146.04/146.64 147.84/147.24 146.07/146.67 147.87/147.27 146.10/146.70 147.90/147.30 146.13/146.73 147.93/147.33 146.16/146.76 147.96/147.36 146.19/146.79 147.99/147.39 *local option

In most heavily populated areas, the following list of "splinter" frequency | pairs are being used for repeater operation. Please note that these pairs may be either low input and high output or high input and low output depending upon local agreement. For example, in one area 146.025 MHz may be a repeater input with an output at 146.615 MHz, while in another area, 146.625 MHz may be the input with an output at 146.025 MHz.

Also, in many parts of the country many repeaters use 1 MHz spacing in conjunction with the frequencies 146.415, 146.43, 146.445, 146.46, 146.475 and 146.49 MHz.

146.025/146.625 146.055/146.655 146.085/146.685 146.115/146.715 146.145/146.745



Simplex	frequencies
146.40*	147.42
146.43*	147.45
146.46*	147.48
146.49	147.51
146.52**	147.54
146.55	147.57
146.58	

* local option (also used as repeater inputs)

**National simplex frequency Several regions of the

Pacific Northwest have chosen to re-align the 146-143 MHz band, using 20 kHz spacing between channels. This choice was made to gain additional repeater pairs.

The transition from 30 to 20 kHz spacing is taking place on a case by case basis as the need for additional pairs occurs. Typically the repeater on an odd numbered pair will shift 10 CON

MONITO Do it yourself and save. Why pay for someone else to have all the fun? 73 Amateur Radio's Technical Journal publishes more easy-to-build construction projects than any other ham magazine. Every issue is packed with simple articles that will put your soldering iron to work. Stay informed with the latest ham news. 73's monthly columns give you the facts you need: 73 International-learn about foreign contests, reciprocal licensing laws, and how hams operate in other parts of the world, New Products-find out about the latest state-of-the-art equipment. Reviews-comparison-shop from home and save money. DX-get DXpedition updates, profiles of famous hams, and tips for beginners. Never Say Die-publisher Wayne Green's bold editorials are sure to give you something to talk about . Subscribe to 73 today. A full year (12 issues) is only \$19.97. You'll save nearly \$10.00 off the regular newsstand price. Just fill out the coupon, or call (toll free) 1-(800)-258-5473 and charge it. Order 73-ham radio never sounded so good. YES! I want to monitor 73. Send me 12 issues for \$19.97. \Box Check/MO \Box MC \Box Visa \Box Amex \Box Bill me Card #____ Exp. Date_ Signature _ Name___ Address _ Zip_ State_ City_ Canada & Mexico \$22.97/1 year only, U.S. funds drawn on US bank Foreign surface \$39.97/1 year only, U.S. funds drawn on U.S. bank Foreign airmail, please inqu 736RMT Please allow 6-8 weeks for delivery 73: Amateur Radio's Technical Journal, PO Box 931. Farmingdale NY 11737

43

www.americanradiohistory.com

Page 7

Page 8

SCAN AMERICA

WITH SCAN AMERICA'S TRAVELLER'S FREQUENCY DIRECTORY. JUST IN TIME FOR SUMMER TRIPS! Scan America's Traveller's directory contains data on state police, including all toll roads & turnpikes; and state highway maintenance units for all fifty states. The data is presented state by state, including radio district maps and codes for most states. The frequency assignments are clearly presented to eliminate guess work.

Did you know that some states use aircraft for traffic enforcement so much that they require two frequencies? Do you know the state police emergency number for the state that you plan to visit or travel through? Do you realize that states with toll roads use different frequencies than the normal patrol units? The Traveller's guide contains answers to these and many more questions

\$6.00 ppd., First Class

SCAN AMERICA, P.O. BOX 292711 KETTERING, OHIO 45429 ALSO AVAILABLE: Ohio Federal Frequency Directory All federal agencies included. \$4.00 ppd.

HAM REPEATERS cont'd

22

Re

(j

22 22

22

kHz, up or down, creating a new set on an even numbered channel. For example, the pair of 146.13/.73 would change to 146.12/.72 or 146.14/.74, while the pairs of 146.10/.70 and 145.16/.76 would be left status quo.

220-225 MHz

The following bandplan has been proposed by the ARRL-UHF Advisory Committee.

220.00-220.05	EME (Earth-
	Moon-Earth)
220.05-220.06	Propagation
	beacons
220.06-220.10	Weak signal CW
220.10	Calling fre
220.10-220.50	General wea
	signal, ra
	chewing a
	experimenta
	communicati
220.50-221.90	Experimenta
	and control
	links
221.90-222.00	Weak signal
	guard band
222.00-222.05	EME
222.05-222.06	Propagation
	beacons
222.06-222.10	Weak signal
	CW
222.10	Calling fre
222.10-222.30	General ope
	ation CW
	SSB, etc.
222.34-223.38	Repeater
	inputs
223.34-223.90	Simplex and
	repeater

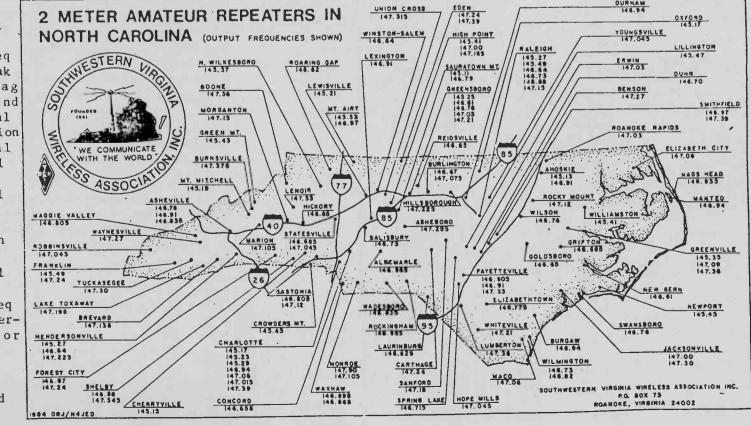
	(local option
23.94-224.98	Repeater
	outputs
epeater freque	
input/output)	:
22.34/223.94	222.90/224.50
22.38/223.98	222.94/224.5
22.42/224.02	222.98/224.5
10 161001 OC	222 02/22/ 6

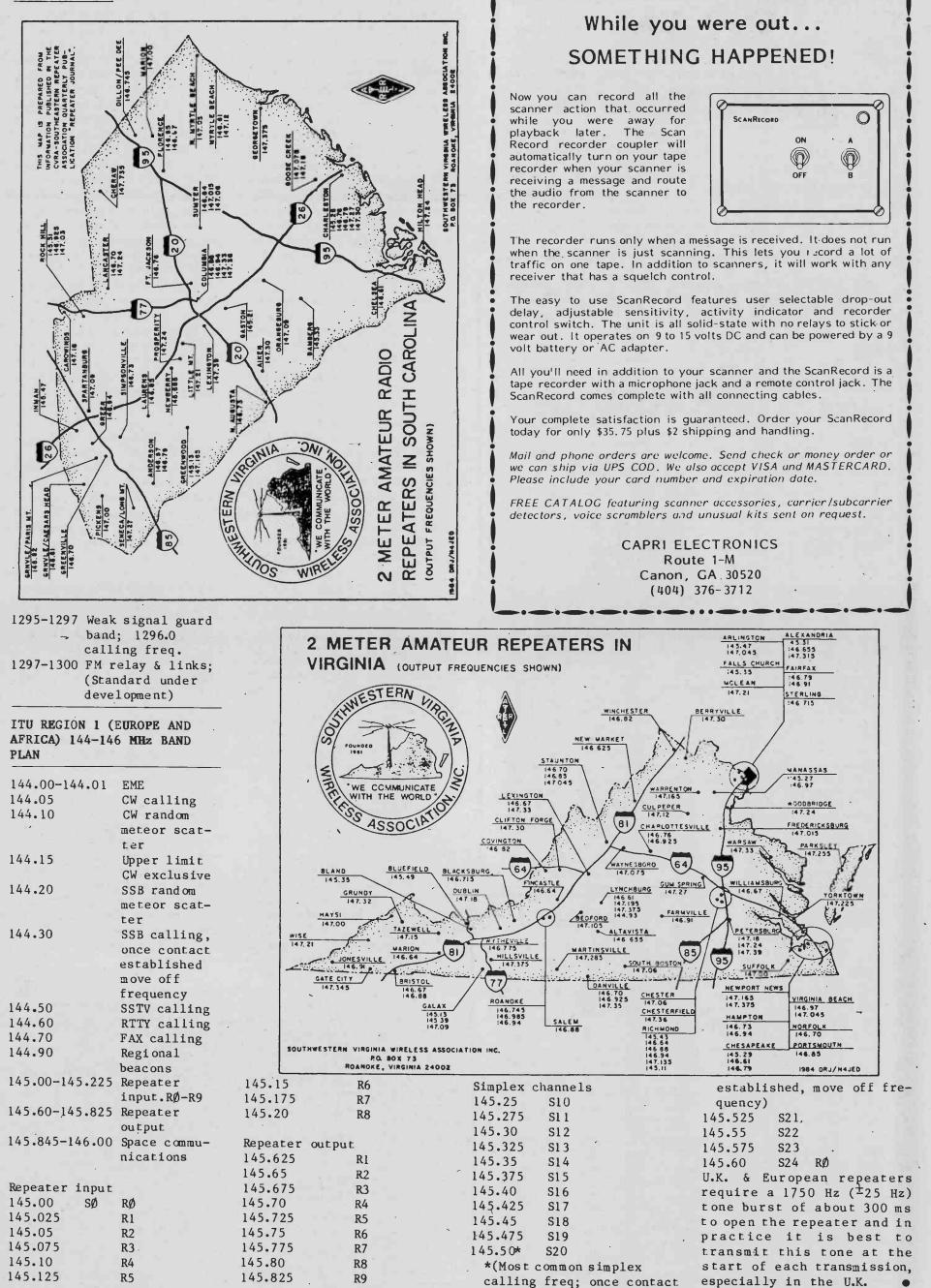
222.46/224.06	223.02/224.62
222.50/224.10	223.06/224.66
222.54/224.14	223.10/224.70
222.58/224.18	223.14/224.74
222.62/224.22	223.18/224.7
222.66/224.26	223.22/224.82
222.70/224.30	223.26/224.80

.'	222.78/224.38 222.82/224.42 222.86/224.46	223.34/224.94 223.38/224.98	
	Simplex frequen	ncies	
	223.42 223.46	223.70 223.74	
	223.50* 223.54	223.78	447.00
	223.58 223.62	223.82 223.86 223.90	447.00
	223.66 *National simpl	.ex frequency	Repea
	420-450 MHz		(input 5 MHz
-	420.00-426.00	ATV repeater	betwe
		or simplex with 42.25 MHz video	<u>1215-</u> 1215-
		carrier, con- trol links	
		and experi- mental	1240-
	426.00-432.00	ATV simplex with 427.250 MHz video	
	432.00-432.070	carrier freq EME (Earth- Moon-Earth)	1246-
	432.07-432.08	Propagation beacons	1248-1
	432.08-432.10	Weak signal CW	1258-
	432.100	70-cm calling frequency	
	432.10-432.125	Mixed mode & weak signal work	1260-1
.)	432.125-432.17 432.175-433.00		1260-
	433.00-435.00,	Auxiliary/re- peater links	1270-
	435.00-438.00	Satellite only (inter- nationally)	1272-3
•	438.00-444.00	ATV repeater input with 439.250 MHz video carrier	1282-
2		frequency and repeater links	1284-
3	442.00-445.00	Repeater in- puts and out- puts (local option)	1294-

222.74/224.34 223.30/224.90 445.00-447.00 Shared by auxiliary and control links, repeater and simplex (10cal option); (446.0: National simplex freq) 0-450.00 Repeater inputs and outputs (local option) ter frequency pairs t/output) are spaced by z with 50 kHz spacing en channels. 1300 MHz 1240 General; expected to be lost as a result of WARC

		LESULI. OI WARD
	1240-1246	ATV Channel 1;
		Video carrier at
		1241 MHz vestigial
		sideband filtering
		required
	1246-1252	
		#1; (standards
	1 Sec. 1.	under development)
	12/8-1258	ATV Channel 2;
	1240 1290	Video carrier-1253
		MHz
	1258-1264	FM relay & links
	1230 1204	#2; (standards
		under development)
	1260-1270	Satellite uplink;
	1200-1270	
·		Reserved per WARC
	1260-1270	ATV Channel 3;
		Video carrier-1265
		MHz
	1270-1276	FM relay & links
		#3; (standards
		under development)
	1272-1282	
		Video carrier-1277
		MHz
	1282-1288	FM relay & links
		#4; (standards
•		under development)
	1284-1294	
		Video carrier-1289
		MHz
	1294-1295	
		(standards under
		development)





. .

www.americanradiohistory.com



by Don Schimmel 516 Kingsley Rd SW Vienna, VA 22180 I spent a day at the Hamvention held in Dayton, Ohio, in April of this year and was pleased to be able to listen to the SWL Forum given jointly by Fred Osterman of Universal Shortwave and Bob Grove of Grove Enterprises. Both speakers gave very informative and interesting presentations. Fred talked about RTTY intercept while Bob covered various aspects of other types of SWL targets.

While at the Hamvention I also had an opportunity to stroll around visiting some

America's Best

It you're into snortwave listening, the Snortwave Guide is for you. Each year you'll get twelve monthly issues packed with the lastest news from stations around the world, DX tips, interviews with your favorite shortwave personalities, articles, equipment reviews, do-it-yourself projects, a TV Guide-style program list, the latest frequencies for English broadcasts to North America and much, much more!

Send your check or money order today to Dealer inquiries invited.

Miller Publishing 424 West Jefferson Street Media, PA 19063

Hams Get One New Band

At the World Administrative Radio Conference (WARC) in 1979 three new HF bands were assigned to the amateur radio service. Implementation has been long in coming.

The first set of frequencies, 10.100-10.150 MHz has been operational for a couple of years now but the second set, 24.890-24.990 MHz, was not authorized until June 22, 1985.

This leaves one more band at 18 MHz unavailable yet and it will probably remain so for several more years.

... AND LOSE OTHERS

Several reductions in spectrum for the hams are

also on order. While the FCC has granted additional modes in the 160 meter band (1.8-2.0 MHz), the hams will lose half of the allocation (19-2.0 MHz) when the AM broadcast band is expanded to 0.54-1.7 MHz.

One other loss appears to be the impending assignment of portions of the 421-430 MHz range to the land mobile service some time over the next few months.

The proposal to give the hams a chunk of spectrum in the 902-928 MHz range has met with considerable commercial opposition; if such use is granted it almost certainly will be nonexclusive, shared with other users.

www.americanradiohistory.com

of the dealer exhibits and I saw several equipment demonstrations. It was time well spent and I wish I had been able to attend the entire three days of the affair rather than just one day.

Upon my return home I learned of a local ham who had a Collins 51S1F which he decided was surplus to his . needs. I purchased the receiver which is in excellent condition and it makes a fine addition to the UTILITY INTRIGUE monitoring position. During my government service I spent many hours with this model receiver and so I am very happy to have this old friend as part of my receiving capability.

I am aware that many SWLers turn up their noses at "that old tube type radio," but I recall the reliable performance of the 51S1 and am glad I was able to pick one up. Its excellent stability (after a brief warm-up) make it a natural for RTTY reception. With this receiver plus some valuable tuning tips from Fred Osterman, I no longer see a need to install a scope in the position for determining the correct shift of RTTY signals.

Some months ago I listed a source of technical manuals for surplus military. equipment. I have since learned that part of the address has been changed, perhaps due to postal zone reasons. Here is the complete correct address: Mike Consalvo, 7218 Roanne Drive, Oxon Hill, MD 20745. Remember to enclose an SASE when writing him requesting availability information on a TM for a particular piece of equipment.

• I have been checking for activity but have not seen it since I first noted in on 7 April at 1205Z. The frequency was 13289 kHz and the entire CW transmission was VVV CQ 515 AAA 464. This was repeated over and over. I could not stay with it to see if any traffic was passed.

The CW activity controlled by callsign DA continues to be observed frequently. On 8 April at 1954Z Zero A was calling EM on 13216 kHz. Traffic believed to be associated with this activity has been four, five and six figure groups and there was one instance of a French PT message passed on 29 September 1983 at 2050Z on 13444 kHz. Other callsigns noted include 69F, 72, 54, 21M, and 48.

Some weird looking CW transmissions were copied during April on 13463 kHz; on 8 April at 2149Z groups TAR RGTIT NGWTR were repeated frequently. This was followed by a brief period of silence and then TIU RDTUT NRTMT TIU DRTUT NDAWT was sent. Then nil more heard.

On 9 April at 2114Z the same station was noted with RUM IIMUT IANTR sent five times. A short period of silence was followed by the same 13 letters sent another five times. After approximately two minutes of no signals, a different set of 13 letters, UDD RTRNT DRTUT, was transmitted six times and then the station went down at 2119Z.

You will note only ten letters are used in the transmission so it would certainly appear that these letters are, in fact, cut numbers.

During April and May I again intercepted the odd sounding tones I have previously reported. It certainly seems to be some form of RTTY and some of the transmissions have appeared to be hand poked and other times it sounds even and mechanical as if it were a TTY tape.

The most recent loggings were 3 April at 1804Z on 18142 kHz and 4 May at 1252Z on 14535.1 kHz; then again on 12 May on 14539 kHz for the period of approximately 1800Z-1900Z. I did record this last transmission and hope to have the signal identified in the near future.

Mixed figure/letter traffic was copied on 13299.9 kHz on 11 May at 1236Z. This CW activity started out with callsign OFY calling HYA for a long period of time. Without any response from the other station, OFY went from the callup right into the message heading and then into the text. The groups were four characters in length and consisted of cut numbers and full numbers. The letters were A D U N T and the full numbers were 3, 4, 5, 6, 7.

On 6850 May 11 at 0304Z a CW station was noted passing cipher traffic. It was impossible to determine the length of the groups because all characters were sent in one continuous string. Special characters AA OE OT and IM were observed so it is possible this was a Soviet transmission.

Very similar to the above was the transmission on 6281.7 kHz on 7 April at 1216Z. Here again there was no spacing for groups and it sounded like a continuous string of characters. The traffic was quite brief and I did not note any special

UTILITY INTRIGUE cont'd

characters in the text of the message.

I could not identify the next item even though I stayed with it for a long period. The transmission was RTTY and the unidentified station was running a continuous RY tape when the tape was stopped and Spanish PT chatter indicated the station was experiencing transmitter problems. The frequency was 10234 kHz and the transmission was noted on 11 May at 00192. Possibly this is another Cuban MINREX (Ministerio de Relaciones Exteriores) frequency.

This last item to be commented upon is another one which falls into the category of mystery items. A RTTY 50/850 transmission was monitored on 6793 kHz on 11 May at 0039Z. The print-out of the RTTY was garbage (enciphered); however, right. underneath that signal, I detected a CW taped transmission which repeated DTTN BUV6 over and over. This latter looks like it could be a cut number system. No further identification data was obtained and the CW signal went down at 00412.

		LOGGED MAY 1985
KHZ	DTOI	MODE/IDENTIFICATION/COMMENTS
3053.8	090058	CW/XMK DE YLN (?)/5 CHARAC GRPS, LTRS & NBES 2 3 8 PLUS SPANISH NYEH (MW)
4254.8	090113	
4273.5	090115	
4428	110237	VOICE USB/WTED FROM NMN/RDO CHECK
		BETWEEN SHIP AND COMMSTA FORTSMOUTH VA
4487	110400	
4704	111107	
4781	111111	
6282.1	041231	
		(UNIDEN RUSSIAN SHIPS)
6284	082149	
0.004	100-14/	ICOW (ITALIAN SHIP)
6326	091130	
6328	161943	
6351	161945	
6369.1	041237	
0,0%	041231	OF VETTOO IN DIVITON
6378	110316	OF MEXICO, IN ENGLISH CW/72JKL(?) 2 4 6 8 13 RG/CALL TAPE
6430.3	181210	CW//ZJRL(4) 2 4 0 8 13 RE/CALL TAPE CW/DE CFH(MARITIME COMMAND RDO, NS,
04/00/	101~10	CANADA) 5L & 4F GRES PLUS PT ENGLISH TH
6462	091153	
	091210	VOICE USB/HONOLULU RDO WITH WX IN ENG.
	110036	
	100159	
	100056	
104,000	1000,0	AGENCY) PRESS IN ENGLISH
10970.2	160024	RTTY 75-425/PRESS IN ENGLISH
	160015	
13061	091216	CW/HIGH SPEED MORSE, 5L GRPS, SPEC
	0/1210	CHARACS IM AA OE OT
13177	161938	
13280	1111114	
13364.6		
13400	172217	RTTY 50-425/CLN405(HAVANA CUBA) RY'S
	102142	CW/321 1/5F GRPS DOWN WITH TTT AT 21532
	091220	
1242404	071220	IN USE BY EAST GERMAN STATION
13578	111127	RTTY 50-425/PRESS IN SPANISH/APPEARS
0,00	1111~1	LIKE PRENSA LATINA TRAFFIC
13621	172121	
	11~1~1	RTTY 75-850/WX IN ENGLISH FOR CARIBBEAN
13663	172118	FOLLOWED BY CODED WX MSGS
13996	172109	RTTY 50-425/CODED WX
14456	111130	RTTY 50-425/PRESS IN FRENCH
15738	162132	
000	102132	
6323	111209	FRENCH RTTY 50-425/PRINT-OUT LOOKS LIKE IT IS
	11209	ARABIC TEXT
6459.6	161925	VOICE USB/CONVERSATION IN SPANISH/FORTS
47760		OF CALL MENTIONED IN CONVERSATION
6465.6		VOICE USB/CONVERSATION IN UNIDEN LANGUAGE
6483	161917	CW/X5H DE LTR (?) QSC QRK INT K
6483 6646.7 6982	162115	VOICE USB/CONVERSATION IN GREEK
6982	162113	CW/DE NMR (COMMSTA SAN JUAN PR)
7073.9	162118	CW/DE IGW IGU LFU IGB LFN IGJ LFI IGX
		LFT LFX (ROGALAND, NORWAY) CALL TAPE
	62111	CW/DE SVA (ATHENS, GREECE) CALL TAPE
7091.5		WHILE WIR CALLEND, UNPEUPITUALL LAPK
7094.5	2021	CHOF VAT (VANCOUVER CO DO DO CANADAN
7175 0	092034	CW/DE VAI (VANCOUVER CG RDO, BC, CANADA)
7175 (7184 (092034 091855	CW/DE VAI (VANCOUVER CG RDO, BC, CANADA) CW/DE KFS (SANFRANCISCO, CALIF) CW/DE GKY (PROB PORTISHEAD, ENGLAND)

KHZ DTOI MODE/IDENTIFICATION/COMMENTS 162001 17361 RTTY 75-425/CODED WX 18333.4 091328 RTTY 50-850/UNIDEN SOVIET STN WITH TEST TAPE, KALINGRAD APPEARS IN TAPE RTTY 50-850/SAME TAPE AS PREVIOUS ENTRY 18524.3 091334 20348.2 091842 RTTY 75-850/PT SPANISH TEXT 22533 161651 CW/DE EAD6-EDZ7 (ARANJUEZ, SPAIN) 22592 CW/DE ZSD (DUREAN, SOUTH AFRICA) 161647 22781 161638 RTTY 75-425/PRESS IN ENGLISH 23074.7 161629 FSK CW/DE WF177 WFK50 WFL35/WFK49 WFN23 (AP STATIONS NEW YORK) CALL TAPE

Tune In

The Cuban Hotline

A UTILITY INTRIGUE SPECIAL

by Don Schimmel

The following compilation of information was gathered over the past 18 months and itemizes the various callsigns with locations (where determined), and frequencies observed in use of the Cuban Ministerio de Relaciones Exteriores (Ministry of Foreign Affairs) in communications with the various Cuban Embassies.

For those of you holding a copy of the GROVE SHORTWAVE DIRECTORY (Second Edition) this material will furnish you with updated listings for inclusion with the entries on page 78 of the Directory.

Recovery of callsigns with locations was based on


the appearance of the location in a message heading coupled with the copying of the callsigns which were observed in use for that particular communication.

Earlier this year all correspondents were notified that two new frequencies would be utilized for a listening watch by the control station (Havana). These were 16405 kHz for the period of 1300-2200Z and 12295 kHz for the period of 2000-1200Z. These were later replaced with two different frequencies, 16335 kHz during 1300-2100Z and 12225 kHz during 2200-1200Z.

CW and RTTY (50 baud/425 Hz shift; 75 baud on 13878.4) will be seen in use and recently a new twist was encountered when RTTY transmissions were noted with sections of text apparently enciphered and those portions were enclosed by multi-repeats of the letter Z. This feature may serve as



, Page 11



CUBAN HOTLINE cont'd

some type of synchronization for the tape or for an associated crypto device used with the TTY machine. The traffic mentioned was sent from Havana to the Cuban embassy in India.

KHZ	MODE	CALLSIGNS
8815	CW	CLP2
12115	CW	CLP25
12230	CW	CLP55
12290	CW	CLP13
12344	CW	CLP2
12979.6	CW	
13115	RTTY	CLP55
13284	CW & RTT	Y CLP1
13311	CW	
13315.9	CW/RTTY	CLP16
13322	CW	(CLP5?)
13333	CW	
13340	CW	CLP1
13345	CW	CLP55
13350	CW	CLPI
13371.2	CW	CLP5
13375	CW	CLP45
13385	CW	CLP1
13388.6	RTTY	CLP1
13390	CW	CLP1
13878.4	RTTY	CLPI
13925	CW	CLP1
13940	CW	CLP65
13945	CW	CLP1
13955	CW	CLP1.
13975	CW	CLP 1
13981	CW	CLP1
13989	CW	CLP1/CLP16

CW/RTTY CLP1 14920 CW CLP1 14989 CLP1/CLP55 CW 14995 CW CLP55 16010 CW CLPI 16335 CW CLP1/CLP45 16424.5 CW 16470 RTTY CLP1 17894 CW 18040 CW CLP55 18112 CW 18115 CW CW CLPI 18236 18454 RTTY CLP1 CW 18650 CL P1 19060 CW CLP1 19785 CW 19945 CW 10043.7 CW/RTTY CLP8

Here are a few more identified call signs to be added to those in the Grove directory. You will note a conflict with the location of CLP8 with that given in the listing of the directory; my identification was based on the reference to Conakry in a plain text message where it seemed to relate CLP8 to the Conakry location.

CALLSIGN	LOCATION
CLP2	Panama
CLP4	Bissau, Guinea
CL P8	Conakry, Guinea
CLP38	Paramaribo, Surinam
CLP55	Georgetown, Guyana
CLP65	Managua, Nicaragua

- SCANNING->

800 MHz:

The New Frontier

by Robert Kelty Mobile Radio Resources

Regency Electronics has broken the frequency barrier with their new HX2000. MX4000 and MX7000, three 800 MHz scanning receivers that introduce monitoring enthusiasts to a new world of system monitoring. Now the upper spectrum of conventional, trunked, slowgrowth, and cellular mobile telephone systems is as easily tuned in as the more commonly accessible lower frequencies.

DESIGN AWARD CANDIDATE?

The compact MX4000 stands out uniquely with its universal carry-about design, excellent features, and good performance characteristics. The product could easily win best new design awards if it were not for serious flaws that take away from otherwise fine design features.

Measuring a mere 2 x 5.75 x 6.5 inches, containing a rechargeable nickelcadmium battery good for about seven hours per charge, and sporting a bold LCD display in its lightweight 25 oz. shell-case design, the MX4000 provides full scan/search functions in a receiver suitable for scanning buffs, system operators, and service technicians.

Features include broad frequency range from 30-60, 118-75, 406-526, and 800-1000 MHz; fast 15 channels per second scan; and 5/10/12.5/25 kHz programmable search increments (except at 800-1000 MHz). ln addition, tactile keyboard switches, scan delay, search

As yet, no callsign has been equated to Zambia nor have locations been recovered for CLP16 and CLP23.

As can be noticed from the frequency listings, the stations tend to shift a few kHz above or below the specified frequency to avoid interference.

The traffic you will see passed on the network includes cipher traffic, some PT Spanish messages and official Cuban press items.

delay/hold, priority, and internal memory battery round out this full-feature receiver.

EXCELLENT PERFORMER

Performance exceeds published sensitivity specification; modulation acceptance bandwidth maintains a tight ± 9 kHz, and intermod/ spurious-response attenuation measures around -50 dB as determined by California State Communications Division evaluation tests.

A disturbing real-life characteristic not identified in bench tests is severe FM broadcast overloading below 175 MHz, dependent upon antenna and proximity to source. The writer found his receiver useless with an outside antenna under these conditions although 406-1000 MHz performance remained remarkably unblemished. Regency advises they have a "fix" for the defect that affects sensitivity insignificantly.

FUNCTIONS SERIOUSLY BLEMI SHED

That was the Good News - now for the Bad News.

Product planners really blew it on this one by failing to identify U.S. frequencies in the 800 MHz band. The MX4000 rounds off entries to 25 kHz from 800-1000 MHz and must be offset downward 12.5 kHz with a shift switch to fall on assignments. The display reads the rounded frequency, forcing the user to mentally subtract to read actual frequency.

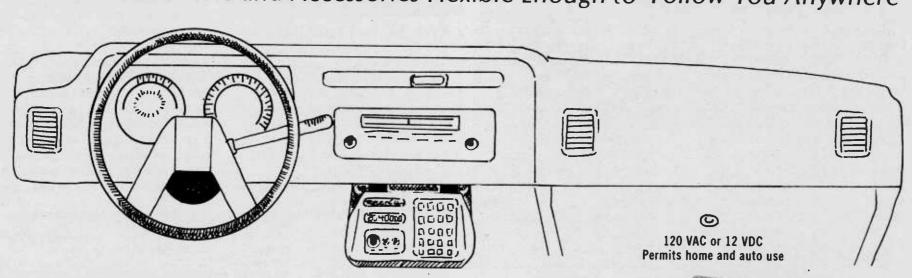
Although the offset frequencies are still receivable, the only area where U.S. frequencies read correctly is within 65 miles of the Mexican border where 25 kHz channel spacing is found.

Nor will the unit program most of the 30 kHz spaced cellular mobile telephone channels that use wideband modulation. You are stuck with 25 kHz increments at 800-1000 MHz, whether in manual or search mode, and can only shift down with the offset switch to hear the assigned channels.

CHANNEL HOPPING

Another functional shortcoming results when receiving in scan or search Co

On The Road With Grove We've Got Scanners and Accessories Flexible Enough to 'Follow You Anywhere'



Take It On Vacation. . . **The Superb Regency MX-7000**

This compact scanner (51/2" x 3" x 8") is a top-notch performer at home or on the road. Delivering a continuous frequency range of 25-550 MHz plus the 800-1300 MHz band, the MX-7000 is loaded with many of the same features found on much more costly units: 20 channel memory; AM, wide or narrow FM on any channel; high sensitivity (0.3uV FM); and sharp selectivity (±7.5 kHz). A large LCD display shows frequency, channel, priority function, lockout of unused channels, delay of resumed scanning or searching, search increments, reception mode and time of day.

Order SCN 6 ONLY \$469 (Retail \$699) Plus \$5 UPS or \$10 U.S. Mail

NEW! Low-Profile **Mobile Scanner** Antenna

Now only 18" in height and with a professional black appearance, this strong, fiberglass helical antenna is a natural for all mobile scanners.

The Grove mobile antenna operates as a helical quarter wave on low band (30-50 MHz), full length 1/4 wave on high band (118-174 MHz) and a 2dB collinear gain antenna on UHF (406-512 MHz).

A strong, chrome-finished 31/2" magnetic base assures fast holding power at high road speeds. Twelve feet of low loss coaxial cable, terminated with standard Motorola plug, provides 50 ohm matching for optimum signal reception.

> ONLY \$25 Free UPS Shipping, \$5.00 U.S. Mail

Order ANT-1



Are Portable & Affordable

With Features Rivaling Many Full-Sized Scanners

Regency HX-1000 (Above)

This recent addition to the Regency line of high performance scanners offers 30 channel memory, 0.5uV sensitivity, sharp 15 kHz selectivity and an FM frequency range that won't quit: 26.5-64.5, 117.7-193.8 and 309.3-538 MHz (wider than specified by Regency)! Other features: search, scan, delay, priority, lighted LCD display, top-mounted squelch and volume controls and BNC antenna connector.

15 UPS Shipping Only \$229 Order SCN-7 10US Mail

Regency HX-2000



Finally a hand-held programmable with the 800 MHz band! This feature-packed new entry sports 20 channels of memory, each individually selectable for AM and FM mode. Continuous frequency ranges include: 118.0-174.995, 406.0-525.9875, and 800.0-999.975 MHz.

AM or FM. Selectivity is a sharp 15 kHz (-6 dB) on FM. Scan and search speed is a fast 15 channels per second. An LCD display provides accurate readout as well as status indication of control functions.

VHF-FM sensitivity is 0.4 microvolts. Unit measures* 3"W x 6.9"H x 1½"D. Two screw-in flexible antennas (800 MHz and VHF/UHF, rechargeable batteries and plug-in wall unit included.

Order SCN-9



Whip Antenna For Hand-helds

With a simple twist of a wrist, you can replace that range-limited "rubber ducky" on your handheld scanner with this full-sized whip-then STAND BACK! Our universal whip is guaranteed to increase range.

Standard BNC base allows custom length extension from 7 to 46 inches! Great for amateur handhelds and scanners like the Bearcat 100, Regency HX-1000 and Radio Shack PRO-30.

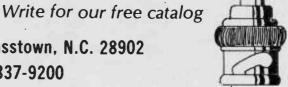
(Screw-in BNC adaptor for earlier BC-100 available as model BC-BN for \$7.50 plus shipping from Centurion International, Box 82846, Lincoln, NE 68501.)

Order ANT-8 ONLY \$1295 PLUS \$1.50 Shipping

Order These Items Today! Call Toll-Free: 1-800-438-8155

(Master Card or Visa)

P.O. Box 98, Brasstown, N.C. 28902



¹⁵ UPS Shipping only \$389 10 U.S. Mail

Grove Enterprises 704-837-9200

www.americanradiohistory

Page 14

800 MHZ cont'd

and you want to stop and lock in manual. Pushing manual advances the receiver to the NEXT channel, forcing the user to manually step forward through all 20 memory channels to get back to the beginning. No direct access to memory channels exists. This can be overcome in the scan mode by pushing PROG but that starts the channel prompt flashing on the display.

Anytime the receiver is switched from scan or search to manual, the frequency or channel prompting flashes, suggesting something is to be entered before one may continue--which, indeed, is not the case.

Display lamp illumination is so poor it is totally useless. Despite a bold, highly legible LCD display, external light will be required at night.

Audio output sets a new low for scanning receivers at 120 milliwatts, 1/4th the EIA standard for land mobile personal radio equipment. This may be adequate in some quiet environments, but can be substantially improved with a more efficient external 8 ohm speaker when increased level is required.

CONNECTORS

The MX4000's antenna connector is the phenolicinsulated Motorola auto radio type, a puzzling incongruity that has survived extinction beyond all common sense. A space was provided in the housing for an SO-239 coax connector, but it was removed because of 800 MHz sensitivity degradation according to a Regency representative.

Why a BNC connector was not used as in other modern scanners marketed by Regency drew the answer, "We don't make it, we just market it." The MX4000 is not imported from Japan's AOR as are Regency's MX5000 and MX7000; I suspect it is Azdenmanufactured in Japan.

Another puzzle is identical power connectors on the rear surface, one for DC 6v charger and the other for DC 13.2v automobile power. Will anyone who mistakenly connects incorrectly let me know what happens? I'm not adventurous enough with a new radio to risk creating the acrid odor of experimentation.

Product support for the MX4000 appears to be nonexistent at present. There are no service manuals available, therefore field

base

800 - 1300 MHZ LISTE	NING GUIDE * Repeater out
806 - 810	BUSINESS RADIO SERVICE
	Conventional systems mobile in
810 - 816	PUBLIC SAFETY RADIO SERVICE
	Slow growth systems mobile in
816 - 821	BUSINESS RADIO SERVICE
821 - 825	SMR trunked systems mobile in
821 - 825	LAND MOBILE SATELLITE SERVICE mobile in
825 - 835	CELLULAR MOBILE TELEPHONES
	nonwireline systems mobile in
835 - 845	CELLULAR MOBILE TELEPHONES
	wireline systems mobile in
845 - 850	CELLULAR MOBILE TELEPHONES
850 - 851	expansion reserve mobile in RESERVED
850 - 851	RESERVED
851 - 855 *	BUSINESS RADIO SERVICE
	Conventional systems base out
855 - 861 *	PUBLIC SAFETY RADIO SERVICE
	Slow growth systems base out
861 - 866 *	BUSINESS RADIO SERVICE
866 - 870 *	trunked systems base out LAND MOBILE SATELLITE SERVICE
	CHAD HOBILE SHIELEITE SERVICE
870 - 890 *	CELLULAR MOBILE TELEPHONES
	nonwireline systems base out
890 - 896 *	CELLULAR MOBILE TELEPHONES
	wireline systems base out
896 - 902	PRIVATE LAND MOBILE RADIO SERVICE PS I T blocks mobile in
902 - 928 -	PS I T blocks mobile in AMATEUR RADIO SERVICE RESERVE
/01 /10 /	HIMPEON NADIO SENVICE RESERVE
928.0125 - 928.3375	DOMESTIC PUBLIC RADIO SERVICE
	Private multi-address systems
928.3625 - 928.8375	
	Reserved
928.8625 - 928.9875	DOMESTIC PUBLIC RADIO SERVICE Wide area paging
929.0125 - 929.7375	DOMESTIC PUBLIC RADIO SERVICE
/2/10125 /2/1/0/5	Reserved
929.7625 - 929.9875	DOMESTIC PUBLIC RADIO SERVICE
	Radiotelephone Utility paging
930 - 931	DOMESTIC PUBLIC RADIO SERVICE
074	Advanced technology paging
931 - 932	DOMESTIC PUBLIC RADIO SERVICE Common carrier paging
932 - 935	GOVERNMENT PRIVATE SHARED
	Operational fixed systems
935 - 941 *	PRIVATE LAND MOBILE RADIO SERVICE
and the second second	PS I T blocks base out
941 - 944	BOVERNMENT PRIVATE SHARED
	Operational fixed systems



service stations will not perform repairs and units must be returned to the manufacturer for attention.

OVERALL: A GOOD PRODUCT

MX4000 displays potential for industrial design awards for packaging, innovative product, and keyboard facility. The receiver section excels at 800 MHz but needs corrective work, below 175 MHz.

Functional discipline falls short, especially in 800 MHz frequency entry, stopping on manual, direct entry, and false prompting.

It is an exceptionally good design concept, opening a new area of monitoring and system analysis.

(Robert Kelty is a Mobile Radio Consultant who uses a variety of scanners for system monitoring and signal analysis. He publishes Government Radio Systems, a comprehensive directory of California public safety systems.)

facility. The r					
944 - 947	BRDADCAST RADIO SERVICE				
	Studio-transmitter link Intercity relay				
947 - 952	BROADCAST RADIO SERVICE formerly STL IR				
952.100 - 952.700	PRIVATE MICROWAVE SERVICE				
	Omnidirectional control				
952.800 - 956.100	PRIVATE MICROWAVE SERVICE				
956.2625 - 956.4375	Operational fixed systems PRIVATE FIXED SERVICE				
/0012020 /08.40/0	signalling and control				
956.500 - 959.800	PRIVATE MICROWAVE SERVICE				
959.8625 - 959.9875	Operational fixed systems				
757.8625 - 757.7875	COMMON CARRIER RADIO SERVICE Wide area paging				
960 - 1215	AVIATION SERVICES				
1715	Navaids DME				
1215 - 1300	AMATEUR RADIO SERVICE Some repeaters in service				
	Some Leberreis III selaice				
25 KHZ CHANNEL SPACI	NG > 65 miles north of Mexican border				
.0125 .0375 .0	625 .0875 .1125 .1375 .1625 .1875				
.2125 .2375 .2	625 .2875 .3125 .3375 .3625 .3875				
	625 .4875 .5125 .5375 .5625 .5875				
	625 .6875 .7125 .7375 .7625 .7875 625 .8875 .9125 .9375 .9625 .9875				
.6125 .6375 .6	625 .8875 .9125 .9375 .9625 .9875				
12.5 KHZ CHANNEL SPA	CING as proposed for future use				
.0000 .0125 .0	250 .0375 .0500 .0625 .0750 .0875				
	250 .1375 .1500 .1625 .1750 .1875				
	250 .2375 .2500 .2625 .2750 .2875				
	250 .3375 .3500 .3625 .3750 .3875				
	250 .4375 .4500 .4625 .4750 .4875 250 .5375 .5500 .5625 .5750 .5875				
	250 .6375 .6500 .6625 .6750 .6875				
	250 .7375 .7500 .7625 .7750 .7875				
	250 .8375 .8500 .8625 .8750 .8875 250 .9375 .9500 .9625 .9750 .9875				
.4000 .4125 .4	250 .9375 .9500 .9625 .9750 .9875				
MEXICAN BORDER CHANN	EL SPACING includes San Clemente & Tucson				
. 0000	250 .0500 .0750				
.1000 .1	250 .1500 .1750				
.2000 .2	250 .2500 .2750				
	250 .3500 .3750 250 .4500 .4750				
	250 .5500 .5750				
	250 .6500 .6750				
	250 .7500 .7750 250 .8500 .8750				
	250 .8500 .8750 250 .9500 .9750				
CELLULAR MOBILE TELE					
	reline channels Radiotelephone Utilities				
880-890 333 Wirel 33 chann	ine channels Telephone Companies				
55 6141					
NONWIRELINE BLOCKS	WIRELINE BLOCKS				
CHN FREQ 1 870.030	CHN FREQ 334 880.020				
34 871,020	367 881.010				
67 872.010	401 882.030				
101 873.030 134 874.020	434 883.020 467 884.010				
167 875.010	501 885.030				
201 876.030	534 886.020				
234 877.020 267 878.010	567 887.010 601 888.030				
301 879.030	634 889.020				
30 KHZ CHANNEL SPACING					
	— 79 882 885 i 888 mHz				
.030 .060 .090 .1					
.030 .060 .090 .1	— 79 882 885 i 888 mHz				
.030 .060 .090 .1 .330 .360 .390 .4	79 882 885 888 mHz 180 210 240 270 300 20 20 .450 .480 .510 .540 .570 .600 1				

1.7. 1 (1) the estimation is a second



by Chuck Robertson

Welcome to the July VHF Skip Report. This month we'll take a look at the 38 to 38.25 MHz radio astronomy band and the unexpected business and military transmissions found there.

Radio astronomy observations take place from about 10 MHz to just below infrared wavelengths. The lower threshold is set by the earth's ionosphere which reflects lower frequencies back into space.

In the U.S. and its possessions, only military mobile or transportable stations used for tactical and training purposes are allowed to use the 38 to 38.25 MHz band.

Other countries like Canada may assign both fixed and mobile services, including business and military.

	LIST A	•
U.S.	RADIO ASTRONOMY	BANDS
	25.55 -25.67	
	37.5 -38.25	
	73.00 -74.60	
	406.1 -410.0	
	608 -614	
	1400 -1427	
	1660 -1670	
	2655 -2700	
	4990 -5000	
	10680 -10700	
	15350 -15400	
	22210 -22500	
	23600 -24000	
	31300 -31800	
	51400 -54250	
	58200 - 59000	
	64000 -65000	
	86000 -92000	
	105000-116000	
•	164000-168000	
	182000-185000	
	217000-231000	
	265000-275000	

Observatories receiving interference from these services may contact the offending station directly and ask that they change frequencies or in some other way stop interfering with the ongoing observations. Of course, first the observatory must know who is causing the interference!

Here's a list of stations using the primary 8 meter radio astronomy band, 38-38.27 MHz.

800 M	HZ con	t'd							
871 .020 .320 .620 .920	874 .050 .350 .650 .950	877 080 380 680 980	.110 .410 .710	. 140 . 440 . 740	880 .170 .470 .770	883 .200 .500 .800	886 .230 .530 .830	887 .260 .560 .860	mHz . 290 . 590 . 890
872 .010 .310 .610 .910	875 .040 .340 .640 .940	878 .070 .370 .670 .970	.100 .400 .700 .000	.130 .430 .730	881 . 160 . 460 . 760	884 .190 .490 .790	887 .220 .520 .820	mHz . 250 . 550 . 850	. 280 . 580 . 880



by James R. Hay

This month's column will take a look at the area around India and what that part of the world has to offer the maritime listener. First from India are the following stations:

VWB Bombay Radio	
CW (kHz)	SSB (kHz)
	8756.1
8514 17034	13128.7
8630 22551	
12710	
WWC Calcutta Rad	io
CW (kHz)	SSB (kHz)
4286 12745.5	8777.8
8526	
VWM Madras Radio	
CW (kHz)	SSB (kHz)
4301 12718.5	8722
8674.4 16975	13150.4

LIST B

All emissions are narrowband FM unless otherwise stated. 38.00 Newfoundland Container Lines, Ltd; 3 mobiles, 6 watts; St. Johns, Newfoundland, Canada 38.00 Alkali Lake Ranch, Ltd; 2 mobiles, 5 watts; Alkali Lake, British Columbia 38.00 Latin American business, location probably Mexico; Spanish language 38.00 U.S. military, Ft. Drum, Watertown, NY; used by MP jeeps; wideband FM 38.02 Three-tone telemetry; may be used for water or oil flow rate or pressure metering; origin is probably Latin America 38.02 Foothills Municipal District #31; three mobiles and base, 55 watts; XJI 401; High

River, Alberta 38.025 Spanish Language business; origin may be Argentina (Note: In Argentina and Uruguay the band segments 36.65-36.85, 41.15-41.35, and 45.65-45.85 are allocated to Cont'd on p.32 🖈 BEARCAT DX-1000

Moving east along the

14 1

416,

603,

810,

1205,

1230,

Bay of Bengal, Bangladesh has two stations to offer:

S3D Chittagong	Radio
CW (kHz)	SSB (kHz)
8694	4125
13056	6215.5

Channels

404, 402, 411, 601, 421, 602, 606, 801, 806, 821, 827, 1202, 1208, 1221, 1223, 1603, 1617, 1622, 1628, 2207, 2214, 1632, 2202, 2217, 2219, 2223, 2233 S3E Khulna Radio CW (kHz) 4231 8658 13024 Channels 413, 604, 6(821, 8 1220, 122 1624, 16 2226, 222

Page 15 Thailand has a few

i' mari

ffei	rings:		
ISA	Bangkok	Radio	

CW (kHz)	SSB (kHz)
8573.5 12800	6215.5
8686	

Channels 401, 605, 814

Moving back towards India, Sri Lanka has a number of stations which might prove to be of sufficient challenge to the DXer of maritime stations. Here are the Sri Lankan stations - good luck!

CW (kHz)	SSB (kHz)	
4231	4125 (KHZ)	4PB Colombo Radio
8658	4125	$\frac{CW}{8473} \qquad \frac{SSB}{4390.2} $
13024	6125.5	
13024	0125.5	12925.5 6515.4 17045.6 8751.2
Channels		17043.6 0731.2
	421, 602,	All of the following
	606, 817,	stations operate CW and SSB
821, 822,	829, 1218,	on 4068 and 4283 kHz:
	1226, 1606,	on 4000 and 4205 knz.
1624, 1635,		4ST27 Bandarawela Fisheries
2226, 2228		4ST5 Batticaloa Fisheries
		4ST41 Beruwala Fisheries
Next come	s Burma which	4ST23 Chilaw Fisheries
has one station		4ST2 Colombo Fisheries
only on CW.	it operates	4ST3 Galle Fisheries
		4ST8 Jaffna Fisheries
XYR Rangoon R	adio	4ST42 Kalmunai Fisheries
CW (kHz)	adio	4ST22 Kalpitiya Fisheries
4292 17189.6		4ST26 Kandy Fisheries
8441 22375		4ST25 Kurunegala Fisheries
12867		
	لله الله الله الله الله .	*****
XXXXXX	XXXXX	********
* CALA	VV EI	ECTRONICS 🖞
GALA		
С вох 1202	-67 EBER A	/E., AKRON, OHIO 44309 🛛 💃
REGENCY		76-2402
MX-5000	(210) 3	10-2402
20ch, covers 25-550 mh CONTINUOUS COVERAGE		
AM/NFM/WFM Modes. Scar		
h Delay Delaying Course 11		
Delay, Priority, Search UF DDWN, LCD Display	1. / Crossing	
Delay, Priority, Search UF DDWN, LCD Display Dual Speeds, Lockou Display Light, AC/DC		
Delay, Priority, Search UU DDWN, LCD Display Dual Speeds, Lockou Display Light, AC/DC MUCH MORE!!!		KENWOOD R-2000
 Delay, Priority, Search UD DDWN, LCD Display Dual Speeds, Lockou Display Light, AC/DC MUCH MORE!!! \$374.50 		KENWOOD R-2000
 Delay, Priority, Search UF DDWN, LCD Display Dual Speeds, Lockou Display Light, AC/OL MUCH MORE!!! \$374.50 REGENCY HY 1000 		KENWOOD R-2000 100 khz-30 mhz, 10 Memorys, Store Frequency & Mode as it scans/searches, Covers AM/FM/USB/C/SB/CW, Digital Redout 3 aeroad band craning & Multiple alloctring band
 Delay, Priority, Search UD DDWN, LCD Display Dual Speeds, Lockou Display Light, AC/DC MUCH MORE:!! \$374.51 REGENCY HX-1000 30ch, covers 	WE PRE-TE 28-59. 118:	KENWOOD R-2000 100 khz-30 mhz, 10 Memorys, Store Frequency & Mode as it scans/searches, Covers AM/FM/USB/C/SB/CW, Digital Redout 3 aeroad band cranging & funding ellectring band
DDWN, LCD Display Dual Speeds, Lockou Display Light, AC/OU MUCH MORE!!! \$374.50 REGENCY HX-1000 30ch, covers 180, 350.51	WE PRE-TE 28-59, 118- mhz (FM).	KENWOOD R-2000 100 khz-30 mhz, 10 Memorys, Store Frequency & Mode as it scans/searches. Covers AM/FM/USB/LSB/CW. Digital Readout. 3 speed band scanning & tuning, electronic band switching, MUCH MDRE!!! \$4 69.50
[180, 350-515	WE PRE-TE 28-59, 118 imhz (FM). relay. Priority. ICOM DNE WATT	KENWOOD R-2000 100 khz-30 mhz, 10 Memorys, Store Frequency & Mode as it scans/searches. Covers AM/FM/USB/LSB/CW. Digital Readout. 3 speed band scanning & tuning, electronic band switching, MUCH MDRE!!! \$4 69.50
[180, 350-515	WE PRE-TE 28-59, 118 is mbz (FM). relay. Priority. DNE wATT. DNE wATT. DNE wATT. None Case. home Case. 100 home Case.	KENWOOD R-2000 100 khz-30 mhz, 10 Memorys, Store Frequency & Mode as if scans/searches, Covers AM/FM/USB/LSB/CW. Digital Readout. 3 speed band scanning & tuning, electronic band switching, MUCH MDRE!!! \$4 69.50 ICR-71A chz-30 mhz, has 32 programmable memorys, covers SB/LSB/CW/RTTY, Manual or Keyboard Frequency Entry,
[180, 350-515	WE PRE-TE 28-59, 118 imp, riority, bone, Case, MMUE PBT, in Noteh	KENWOOD R-2000 100 khz-30 mhz, 10 Memorys, Store Frequency & Mode as it scans/searches. Covers AM/FM/USB/LSB/CW. Digital Readout. 3 speed band scanning & tuning, electronic band switching, MUCH MDRE!! S4 69.50 ICR-71A chz-30 mhz, has 32 programmable memorys, covers SB/LSB/CW/RTTY, Manual or Keyboard Frequency Entry, Pre-Amp, Scans, 2,3sb Filter, 3 tuning speeds, AGC, Filter, OPTIONAL REMOTE CONTROL, MDRE!!
[180, 350-515	WE PRE-TE 28-59, 118- impa (FM). Helay, Priority. DNE WATT None, Case. PBT, I AM/US PBT, I	KENWOOD R-2000 100 khz-30 mhz, 10 Memorys, Store Frequency & Mode as it scans/searches. Covers AM/FM/USB/LSB/CW. Digital Readout. 3 speed band scanning & tuning, electronic band switching, MUCH MDRE!! S4 69.50 ICR-71A thz-30 mhz, has 32 programmable memorys, covers SB/LSB/CW/RTTY, Manual or Keyboard Frequency Entry, Pre-Amp, Scans, 2.3ssb Filter, 3 tuning speeds, ABC, Filter, OPTIONAL REMOTE CONTROL, MDRE!!! S649.50
[180, 350-515	WE PRE-TE 28-59, 118 is mbz (FM), hone, Case, \$239.50 Notch	KENWOOD R-2000 100 khz-30 mhz, 10 Memorys, Store Frequency & Mode as if scans/searches, Covers AM/FM/USB/LSB/CW. Digital Readout. 3 speed band scanning & tuning, electronic band switching, MUCH MDRE!! S4 69.50 HICR-71A chz-30 mhz, has 32 programmable memorys, covers SB/LSB/CW/RTTY, Manual or Keyboard Frequency Entry, Pre-Amp, Scans, 2.3ssb Filter, 3 tuning speeds, ABC, Filter, OPTIONAL REMOTE CONTROL, MDRE!!! S649.50 S649.50
[180, 350-515	WE PRE-TE 28-59, 118- imtz (FM). imtz (FM).	KENWOOD R-2000 100 khz-30 mhz, 10 Memorys, Store Frequency & Mode as if scans/searches. Covers AM/FM/USB/LSB/CW. Digital Readout. 3 speed band scanning & tuning, electronic band switching, MUCH MDRE!! S4 69.50 HICR-71A hz-30 mhz, has 32 programmable memorys, covers SB/LSB/CW/RTTY, Manual or Keyboard Frequency Entry, Pre-Amp, Scans, 2.3ssb Filter, 3 tuning speeds, AGC, Filter, OPTIONAL REMOTE CONTROL, MORE!! S649.50 S649.50 S649.50 S649.50 S649.50 S649.50 S649.50 S649.50 S649.50 S649.50 S649.50 S649.50 S649.50 S649.50 S649.50 S649.50 S649.50 S649.50 S649.50 S649.50 S649.50 S649.50 S649.50 S649.50 S649.50 S649.50 S649.50 S649.50 S649.50 S649.50 S649.50 S649.50 S649.50 S649.50 S649.50 S649.50 S649.50 S649.50 S649.50 S649.50 S649.50 S649.50 S649.50 S649.50 S649.50 S649.50 S649.50 S649.50 S649.50 S649.50 S649.50 S649.50 S649.50 S649.50 S649.50 S649.50 S649.50 S649.50 S649.50 S649.50 S649.50 S649.50 S649.50 S649.50 S649.50 S649.50 S649.50 S649.50 S649.50 S649.50 S649.50 S649.50 S649.50 S649.50 S649.50 S649.50 S649.50 S649.50 S649.50 S649.50 S649.50 S649.50 S649.50 S649.50 S649.50 S649.50 S649.50 S649.50 S649.50 S649.50 S649.50 S649.50 S649.50 S649.50 S649.50 S649.50 S649.50 S649.50 S649.50 S649.50 S649.50 S649.50 S649.50 S649.50 S649.50 S649.50 S649.50 S649.50 S649.50 S649.50 S649.50 S649.50 S649.50 S649.50 S649.50 S649.50 S649.50 S649.50 S649.50 S649.50 S649.50 S649.50 S649.50 S649.50 S649.50 S649.50 S649.50 S649.50 S649.50 S649.50 S649.50 S649.50 S649.50 S649.50 S649.50 S649.50 S649.50 S649.50 S649.50 S649.50 S649.50 S649.50 S649.50 S649.50 S649.50 S649.50 S649.50 S649.50 S649.50 S649.50 S649.50 S649.50 S649.50 S649.50 S649.50 S649.50 S649.50 S649.50 S649.50 S649.50 S649.50 S649.50 S649.50 S649.50 S649.50 S649.50 S649.50 S649.50 S649.50 S649.50 S649.50 S649.50 S649.50 S649.50 S649.50 S649.50 S649.50 S649.50 S649.50 S649.50 S649
[180, 350-515	WE PRE-TE 28-59, 118 is mbz (FM). belay. Priority. DNE wATT per, Ni-Cads, hone, Case, \$239.50 106, 144-174, hz. Has Scan, isplay. Delay.	KENWOOD R-2000 100 khz-30 mhz, 10 Memorys, Store Frequency & Mode as if scans/searches, Covers AM/FM/USB/LSB/CW. Digital Readout. 3 speed band scanning & tuning, electronic band switching, MUCH MDRE!!! S4 69.50 ICR-71A thz-30 mhz, has 32 programmable memorys, covers SB/LSB/CW/RTTY, Manual or Keyboard Frequency Entry. Pre-Amp, Scans, 2.3ssb Filter, 3 tuning speeds, AGC, Filter, OPTIONAL REMOTE CONTROL, MDRE!! S649.50
[180, 350-515	WE PRE-TE 28-59, 118- imtz (FM). telay, Priority. None, Case, S239-50 100 16, 144-174, hz, Has Scan, isplay, Delay, ntenna, Case, 100 100 100 100 100 100 100 10	KENWOOD R-2000 100 khz-30 mhz, 10 Memorys, Store Frequency & Mode as if scans/searches. Covers AM/FM/USB/LSB/CW. Digital Readout. 3 speed band scanning & tuning, electronic band switching, MUCH MDRE!! S4 69.50 HICR-71A hz-30 mhz, has 32 programmable memorys, covers SB/LSB/CW/RTTY, Manual or Keyboard Frequency Entry, Pre-Amp, Scans, 2.3ssb Filter, 3 tuning speeds, AGC, Filter, OPTIONAL REMOTE CONTROL, MORE!! S649.50 S649.50 S649.50 S649.50 S649.50 S649.50 S649.50 S649.50 S649.50 S649.50 S649.50 S649.50 S649.50 S649.50 S649.50 S649.50 S649.50 S649.50 S649.50 S649.50 S649.50 S649.50 S649.50 S649.50 S649.50 S649.50 S649.50 S649.50 S649.50 S649.50 S649.50 S649.50 S649.50 S649.50 S649.50 S649.50 S649.50 S649.50 S649.50 S649.50 S649.50 S649.50 S649.50 S649.50 S649.50 S649.50 S649.50 S649.50 S649.50 S649.50 S649.50 S649.50 S649.50 S649.50 S649.50 S649.50 S649.50 S649.50 S649.50 S649.50 S649.50 S649.50 S649.50 S649.50 S649.50 S649.50 S649.50 S649.50 S649.50 S649.50 S649.50 S649.50 S649.50 S649.50 S649.50 S649.50 S649.50 S649.50 S649.50 S649.50 S649.50 S649.50 S649.50 S649.50 S649.50 S649.50 S649.50 S649.50 S649.50 S649.50 S649.50 S649.50 S649.50 S649.50 S649.50 S649.50 S649.50 S649.50 S649.50 S649.50 S649.50 S649.50 S649.50 S649.50 S649.50 S649.50 S649.50 S649.50 S649.50 S649.50 S649.50 S649.50 S649.50 S649.50 S649.50 S649.50 S649.50 S649.50 S649.50 S649.50 S649.50 S649.50 S649.50 S649.50 S649.50 S649.50 S649.50 S649.50 S649.50 S649.50 S649.50 S649.50 S649.50 S649.50 S649.50 S649.50 S649.50 S649.50 S649.50 S649.50 S649.50 S649.50 S649.50 S649.50 S649.50 S649.50 S649.50 S649.50 S649.50 S649.50 S649.50 S649.50 S649.50 S649.50 S649.50 S649.50 S649.50 S649.50 S649.50 S649.50 S649.50 S649.50 S649.50 S649.50 S649.50 S649.50 S649.50 S649.50 S649.50 S649.50 S649.50 S649.50 S649.50 S649.50 S649.50 S649.50 S649.50 S649.50 S649.50 S649.50 S649
REGENCY HX-200 20ch, covers 118-13 406-512, 800-950 m Search, Priority, LCO D Selectable AM/FM M	WE PRE-TE 28-59, 118- imtz (FM). letay, Priority. DNE WATT ger, Ni-Cads, hone, Case. S239.50 100 16, 144-174, hisplay, Delay. Delay, ChOc,	KENWOOD R-2000 100 khz-30 mhz, 10 Memorys, Store Frequency & Mode as if scans/searches, Covers AM/FM/USB/LSB/CW. Digital Readout. 3 speed band scanning & tuning, electronic band switching, MUCH MDRE!!! S4 69.50 ICR-71A thz-30 mhz, has 32 programmable memorys, covers SB/LSB/CW/RTTY, Manual or Keyboard Frequency Entry. Pre-Amp, Scans, 2.3ssb Filter, 3 tuning speeds, AGC, Filter, OPTIONAL REMOTE CONTROL, MDRE!! S649.50
REGENCY HX-200 20ch, covers 118-13 406-512, 800-950-1 Search, Priority, LCO Selectable AM/FM M W/Charger, Ni-Cads, A Belt Clip. IN STOCK!	WE PRE-TE 28-59, 118- belay, Priority, DNE wATT S3359.50 <th>KENWOOD R-2000 100 khz-30 mhz, 10 Memorys, Store Frequency & Mode as it scans/searches. Covers AM/FM/USB/LSB/CW. Digital Readout. 3 speed band scanning & tuning, electronic band switching, MUCH MDRE!!! S4 69.50 A ICR-71A thz-30 mhz, has 32 programmable memorys, covers SB/LSB/CW/RTTY, Manual or Keyboard Frequency Entry. Pre-Amp, Scans, 2.3ssb Filter, 3 tuning speeds, ABC. Filter, OPTIONAL REMOTE CONTROL, MORE!! S649.50 Company of the term of t</th>	KENWOOD R-2000 100 khz-30 mhz, 10 Memorys, Store Frequency & Mode as it scans/searches. Covers AM/FM/USB/LSB/CW. Digital Readout. 3 speed band scanning & tuning, electronic band switching, MUCH MDRE!!! S4 69.50 A ICR-71A thz-30 mhz, has 32 programmable memorys, covers SB/LSB/CW/RTTY, Manual or Keyboard Frequency Entry. Pre-Amp, Scans, 2.3ssb Filter, 3 tuning speeds, ABC. Filter, OPTIONAL REMOTE CONTROL, MORE!! S649.50 Company of the term of t
 REGENCY HX-200 REGENCY HX-200 Coch, covers 118-13 406-512, 800-950 m Search, Priority, LCO Selectable AM/FM M W/Kharger, Hi-Cads, A Belt Cip. IN STOCK! SHORTWAVEE KCOM 	WE PRE-TE 28-59, 118 is mbz (FM). belay. Priority. DNE wATT per, Ni-Cads, hone, Case, \$239.50 00 16, 144-174, hz. Has Scan, isplay. Delay, odes, AC/DC, ntenna, Case, \$359.50 RADIO	KENWOOD R-2000 100 khz-30 mhz, 10 Memorys, Store Frequency & Mode as if scans/searches, Covers AM/FM/USB/LSB/CW. Digital Readout. 3 speed band scanning & tuning, electronic band switching, MUCH MDRE!!! S4 69.50 ICR-71A thz-30 mhz, has 32 programmable memorys, covers SB/LSB/CW/RTTY, Manual or Keyboard Frequency Entry. Pre-Amp, Scans, 2.3ssb Filter, 3 tuning speeds, AGC, Filter, OPTIONAL REMOTE CONTROL, MDRE!! S649.50
 REGENCY HX-200 REGENCY HX-200 REGENCY HX-200 Constant Recency HX-200 Constant Recency HX-200 Search, Priority, LCD I Selectable AW/FM M W/Charger, Ni-Cads, A Belt Chp. IN STOCK! SHORTWAVE 	WE PRE-TE 28-59, 118- is mhz (FM). belay Priority. DNE wATT ger, Ni-Cads, hone, Case. \$239.50 10 16, 144-174, hz. Has Scan, isolay, Ac/DC, ntenna, Case. \$359.50 RADIO highlal, 32 Memorys. 649.50	KENWOOD R-2000 100 khz-30 mhz, 10 Memorys, Store Frequency & Mode as it scans/searches, Covers AM/FM/USB/LSB/CW. Digital Readout. 3 speed band scanning & tuning, electronic band switching, MUCH MDRE!!! ST Noter 100 Store Frequency & Mode as it scans/searches, Covers AM/FM/USB/LSB/CW. Digital Readout. 3 speed band scanning & tuning, electronic band switching, MUCH MDRE!!! ST Name ST Name State
REGENCY HX-200 20ch, covers 118-0, aso-51 30 Search, CP Belt Clip.	WE PRE-TE 28-59, 118 imp, Prioty, DNE wATT ger, NiCads, hone, Case, \$239.50 06, 144-174, hisplay, Delay, odes, AC/DC, ntenna, Case, \$359.50 RADIO hightal, 32 Memorys. 649.50 ortwave/Memorys. 279.50	KENWOOD A-2000 100 khz-30 mhz, 10 Memorys, Store Frequency & Mode as it scans/searches, Covers AM/FM/USB/CSB/CW. Digital Readout. 3 speed band scanning & tuning, electronic band switching, MUCH MDRE!! ST KEADOU. KeAdout. Stars/searches, Covers AM/FM/USB/CSB/CW. Digital Readout. Stars/searches, Covers AM/FM/USB/CSB/CW. Digital Readout. Stars/searches, Covers AM/FM/USB/CSB/CW. Digital Readout. Stars/searches, Covers AM/FM/USB/CSB/CW. Stars/searches, Covers AM/FM/USB/CSB/CW. NCR-71A Chars. Chars. Stars. Stars. </th
 Iso, 350-511 Scan, Search, ICD Display, AUDHO!! W/Chai Antenna, Earp Belt Clip. REGENCY HX-200 20ch, covers 118-13 406-512, 800-950 m Search, Priority, LCO D Selectable AM/FM M W/Charger, Ni-Cads, A Belt Chip. IN STOCK! SCHORTWAVE KCOM KCR-71A 100 khz to 30 mhz, D SONY-2010 AM/FW/Aircraft/Sh KEHWOOD R-2000 150 khz-30 mhz, Digit R-1000 200 khz-30 mhz, Digit 	WE PRE-TE 28-59, 118. imp, Priority, DNE WATT prex, Ni-Cads, hone, Case, \$239.50 N0 16, 144-174, 166, 144-174, x2 Has Scan, odes, Ac/Dat, Notch S359.50 RADIO rigital, 32 Memorys. 489.50 al, 10 Memorys. 489.50	KENWOOD R-2000 100 khz-30 mhz, 10 Memorys, Store Frequency & Mode as it scans/searches, Covers AM/FM/USB/LSB/CW.Digital as it scans/searches, Covers AM/FM/USB/LSB/CW.Digital as witching, MUCH MDRE!!! ST ST Stars/searches, Covers AM/FM/USB/LSB/CW.Digital as witching, MUCH MDRE!!! Stars/searches, Covers AM/FM/USB/LSB/CW.Digital as witching, MUCH MDRE!!! Stars/searches, Covers AM/FM/USB/LSB/CW.Digital as witching, MUCH MDRE!!! Stars, Stars
 REGENCY HX-200 REGENCY HX-200 REGENCY HX-200 Cob. covers 118-13 406-512, 800-950 m Setectable AM/FM M W/Charger, Ni-Cads, A Belt Cip. IN STOCK! SHORTWAVE KCM KCR-71A 100 khz to 30 mhz, D SONY-2010 AM/FW/Aircraft/Sh KENWOOD R-2000 150 khz-30 mhz, Digit 	WE PRE-TE 28-59, 118- imbx, Pirotik 28-59, 118- imbx, Pirotik 28-59, 118- imbx, Pirotik 28-59, 118- imbx, Pirotik 100 k 28-59, 118- imbx, Pirotik 101 k 102 k 103 k 104 k 105 k 106 k 107 k 108 k 109 k 100 k 100 k 100 k 100 k 101 k 102 k 103 k 104 k 105 k 106, 144-174, h 106, 144-174, h 116, 144-174, h 12, 329, 50 116, 144-174, h 12, 10 Memorys. 12, 10 Memorys. 14, 10 Memorys. 14, 10 Memorys. 14, 10 Memorys. 149, 50 <	KENWOOD A-2000 100 khz-30 mhz, 10 Memorys, Store Frequency & Mode as it scans/searches, Covers AM/FM/USB/LSB/CW.Digital as it scans/searches, Covers AM/FM/USB/LSB/CW.RITH, Manual or Keyboard Frequency Entry, Pre-Amp, Scans, 2.3ssb Filter, 3 tuning speed, AGC. KCR-71A the cover additional as the standard as the
 Iso, 350-511 Scan, Search, CD LCD Display, AUDOI! W/Chai Antenna, Earp Belt Clip. REGENCY HX-200 20ch, covers 118-13 406-512, 800-950 m Search, Priority, LCD Selectable AM/FM M W/Charger, Ni-Cads, A Belt Clip. IN STOCK! SHORTWAVE KCM KENCON AWFWAircraft/Sh KENWOOD R-2010 150 khz-30 mhz, Digit R-600 150 khz-30 mhz, Digit X-605 1	WE PRE-TE 28-59, 118 imhz (FM). belay. Priority. 28-59, 118 imhz (FM). belay. Priority. 28-59, 118 imhz (FM). belay. Priority. 28-59, 118 imhz (FM). belay. Priority. 28-59, 118 imhz (FM). Belay. Priority. 100 h AM/US PRT, I 100 h AM/US PRT, I 100 h AM/US PRT, I 100 h AM/US PRT, I Notch 100 h 29, 50 100 100 h 29, 50 100 100 h 20, 144-174, 100 h 20,	KENWOOD R-2000 100 khz-30 mhz, 10 Memorys, Store Frequency & Mode as it scans/searches, Covers AM/FM/USB/LSB/CW. Digital Readout. 3 speed band scanning & tuning, electronic band switching, MUCH MDRE!!! ST No khz-30 mhz, 10 Memorys, Store Frequency & Mode as it scans/searches, Covers AM/FM/USB/LSB/CW. Digital Readout. 3 speed band scanning & tuning, electronic band switching, MUCH MDRE!!! ST Na cover a start of the search of the
 Iso, 350-511 Scan, Search, CLD Display, AUD00! W/Chai Antenna, Earp Beit Clip. REGENCY HX-200 20ch, covers 118-13 406-512, 800-950 mi Search, Priority, LCD Selectable AM/FM Mi W/Charger, Ni-Cads, A Beit Clip. IN STOCK! SHORTWAVE ICOM ICR-71A 100 khz to 30 mhz, Digit R-1000 150 khz-30 mhz, AM/USB 	WE PRE-TE 28-59, 118 amb, Pirolity, belay, Providy, belay, Polay, belay, 10 Memorys. belay, 10 Memorys. belay, 10 Memorys. belay, 10 Memorys. belay, 10 g/Memorys. belay, 10 g/Memorys. belay, 10 g/Memorys	KENWOOD A-2000 100 khz-30 mhz, 10 Memorys, Store Frequency & Mode as it scans/searches, Covers AM/FM/USB/CSB/CW. Digital Readout. 3 speed band scanning & tuning, electronic band switching, MUCH MDRE!!! ST Name ST Name St S
 IBO, 350-511 Scan, Search, CL LCD Display, AUD00! W/Chai Antenna, Earp Bell Clip. REGENCY HX-2000 20ch, covers 118-13 406-512, 800-950 REGENCY HX-2000 20ch, covers 118-13 406-512, 800-950 REGENCY HX-2010 20ch, covers 118-13 406-512, 800-950 REMORD W/Charger, Ni-Cads, A Belt Clip. IN STOCK! SHORTWAVE KENW000 R-2000 150 khz-30 mhz, Digita 7AESU FR6-88C9 150 khz-30 BEARCAT 0X-1000 10 khz-30 PANASONIC RFB-300 1.6-30 mhz, AM/USB RFB-600 1.6-30 mhz, AM/MOB RF3100 31 bands, 1.6-30 mh 	WE PRE-TE 28-59, 118- ombx, Priority, Balay, Priority, Balay, Priority, Balay, Priority, Balay, Priority, Balay, Balay, Balay, Delay, odes, AC/DC, S359,50 ICOM 100 Balay, Balay, Balay, Delay, odes, AC/DC, S359,50 Notch ICOM 100 Balay, Delay, odes, AC/DC, S359,50 ICOM 100 Balay, Delay, Delay, Delay, Balay, Delay, odes, AC/DC, S359,50 Notch ICOM 100 Balay, Delay, Digital, 32 Memorys. 649,50 295,50 Balay, DigMemorys. 389,50 100 Balay, DigMemorys. 538,50 38,50 38,50 100 11, Eeceiver. Jug/Memorys. 449,50 449,50 2, Digital,, 266,50 246,50	KENWOOD A-2000 100 khz-30 mhz, 10 Memorys, Store Frequency & Mode as it scans/searches. Covers AM/FM/USB/LSB/CW. Digital Readout. 3 speed band scanning & tuning, electronic band switching, MUCH MDRE!!! ST Name ST Stars/searches. Covers AM/FM/USB/LSB/CW. Digital Readout. 3 speed band scanning & tuning, electronic band switching, MUCH MDRE!!! Stars/searches.
 IBO, 350-511 Scan, Search, CLD Display, AUD00! W/Chai Antenna, Earp Beit Clip. REGENCY HX-200 20ch, covers 118-13 406-512, 800-9504 REGENCY HX-2010 20ch, covers 118-13 406-512, 800-9504 REGENCY HX-2010 Selectable AM/FM M W/Charger, Ni-Cads, A Beit Clip. IN STOCK! SCHORTWAVE KENWOOD R-1000 200 khz-30 mhz, Digit R-600 150 khz-30 mhz, Digit R-600 16-30 mhz, AM/USB RFB-500 1.6-30 mhz, AM/USB 	WE PRE-TE 28-59, 118; imba, Priority, DNE wATT DO 16, 144-174, Notch DNE wAST S359.50 DO Digital, 32 Memorys. S359.50 RADIO bigital, 32 Memorys. A69.50 I Receiver. J0g/Memorys. S359.50 RADIO bigital, 32 Memorys. A69.50 I Receiver. J0g/Memorys. S38.50 mhz, Dig/Memorys. A89.50 A10 Memorys. A69.50 Mata, Memorys. A89.50 Mata, Dig/Memorys. A89.50	KENWOOD A-2000 100 khz-30 mhz, 10 Memorys, Store Frequency & Mode as it scans/searches, Covers AM/FM/USB/CSB/CW. Digital Readout. 3 speed band scanning & tuning, electronic band switching, MUCH MDRE!!! ST Name ST Stars/searches, Covers AM/FM/USB/CSB/CW. Digital Readout. 3 speed band scanning & tuning, electronic band switching, MUCH MDRE!!! Stars/searches, Covers AM/FM/USB/CSB/CW. Digital Readout. 3 speed band scanning & tuning, electronic band witching, MUCH MDRE!!! Stars/searches, 23 ssb Filter, 3 tuning speeds, AGC. Filter, OPTIONAL REMOTE CONTROL, MORE!!! Stars/searches, 23 ssb Filter, 3 tuning speeds, AGC. Filter, OPTIONAL REMOTE CONTROL, MORE!!! Stars/searches, 23 ssb Filter, 3 tuning speeds, AGC. Filter, OPTIONAL REMOTE CONTROL, MORE!!! Stars/searches, 23 ssb Filter, 3 tuning speeds, AGC. Filter, OPTIONAL REMOTE CONTROL, MORE!!! Stars/searches, 23 ssb Filter, 3 tuning speeds, AGC. Filter, OPTIONAL REMOTE CONTROL, MORE!!! Stars/searches, 23 ssb Filter, 3 tuning speeds, AGC. Filter, OPTIONAL REMOTE CONTROL, MORE!!!! Stars/searches, 23 ssb Filter, 3 tuning speeds, AGC. Stars/searches, 23 ssb Filter, 3 tuning speeds, AGC. Stars/searches, 24 stars, 2
 180, 350.511 Scan, Search, ICD Display, AUDOU! W/Chai Antenna, Earp Belt Clip. REGENCY HX-200 20ch, covers 118-13 406-512, 800-950 m Recency HX-200 20ch, covers 118-13 406-512, 800-950 m Setectable AM/FM M W/Charger, Ni-Cads, A Belt Clip. IN STOCK! SCHORTWAVE COM KCR-71A 100 khz to 30 mhz, Digit R-600 150 khz-30 mhz, Digit R-600 16-30 mhz, All Mode RFB-600 1.6-30 mhz, All Mode RF-3100 31 bands, 1.6-30 mt SOHY 2002 AMFM/SW, Digital SOHY 2002 AMFM/SW Digital SOHY 2002 A	WE PRE-TE 28-59, 118- mbx, Pirotike 29-50 16, 144-174, nz, Has Scan, isplay, Delay, odes, ACDSc, S359.50 20 20 21 23 23 23 23 23 24 25 25 26 27 28 29, 50 1 29, 50 1 29, 50 20 20 21 22 23 24 250 26 26 24 250 26	KENWOOD A-2000 Do khz-30 mhz, 10 Memorys, Store Frequency & Mode as it scans/searches. Covers AM/FM/USB/LSB/CW.Digita as its constraint and the memory of the scanse as its constraint and the memory of the scanse as its constraint and the scanse as its consthere a
 180, 350.511 Scan, Search, CLD Display, AUD00!: WChai Antenna, Earp Beit Clip. REGENCY HX-200 20ch, covers 118-13 406-512, 800-950 m Search, Priority, LCD D Selectable AM/FM M W/Charger, Ni-Cads, A Belt Clip. IN STOCK! SHORTWAVE COM KCR-71A 100 khz to 30 mhz, 0 SONY-2010 AM/FWAircraft/Sh Ketww000 R-2000 150 khz-30 mhz, Digit R-1000 200 khz-30 mhz, Digit R-1000 200 khz-30 mhz, Digit R-1000 200 khz-30 mhz, Digit R-500 150 khz-30 mhz, AW/USB RFB-600 1.6-30 mhz, All Mode RF-3100 31 bands, 1.6-30 mt 	WE PRE-TE 28-59, 118; imbay, Priority, Priory, Priory, Priority, Priory	KENWOOD A-2000 100 khz-30 mhz, 10 Memorys, Store Frequency & Mode as it scans/searches. Covers AM/FM/USB/CSB/CW.Digital as it scans/searches. Covers AM/FM/USB/CSB/CW.RTTY, Manual or Keyboard Frequency Entry. Pre-Am, Scans, 2.3ssb Filter, 3 tuning speeds, AGC. There. DTURMAL REMOTE CONTROL, MOREUR. SB/CSB/CW/RTTY, Manual or Keyboard Frequency Entry. Through a cover and the control. MOREUR. SB/CSB/CW/RTY, Manual or Keyboard Frequency Entry. Through a cover and the control. MOREUR. SB/CSB/CW/RTY, Manual or Keyboard Frequency Entry. Through a cover and the control. MOREUR. SB/CSB/CW/RTY, Manual or Keyboard Frequency Entry. Through a cover and the control. Moreur and the control. Moreur and the control. MOREUR. SB/CSB/CW/RTY, Manual or Keyboard Frequency Entry. Through a cover and the control. Moreur and the control. MOREUR and the cover and the control. MOREUR and the cover and the control. MOREUR and the control. MOREUR and the cover
 180, 350.511 Scan, Search, C CD Display, AUD00!: WChai Antenna, Earp Beit Clip. REGENCY HX-200 20ch, covers 118-13 406-512, 800-950 mi Regency HX-200 20ch, covers 118-13 406-512, 800-950 mi Search, Priority, LCO Selectable AM/FM M W/Charger, Ni-Cads, A Beit Clip. IN STOCK! SHORTWAVE KENORTWAVE KCM KR-71A 100 khz to 30 mhz, Digit R-500 150 khz-30 mhz, Digit R-5100 31 bands, 1.6-30 mhz, AM/USB R-5100 24 AWFM:SW, Digital SONY 2002 AWFM:SW, Digital SONY 2	WE PRE-TE 28-59, 118- mbx, Piroly, betay, Piroly, be	KENWOOD A-2000 Bo khz-30 mhz, 10 Memorys, Store Frequency & Mode as it scans/searches. Covers AM/FM/USB/LSB/CW. Digital Readout. 3 speed band scanning & tuning, electronic band switching, MUCH MDRE!!! ST Addata ST Stars/searches, Covers AM/FM/USB/LSB/CW. Digital Readout. 3 speed band scanning & tuning, electronic band switching, MUCH MDRE!!! Stars/searches, Covers AM/FM/USB/LSB/CW. Digital Readout. 3 speed band scanning & tuning, electronic band switching, MUCH MDRE!! Stars/searches, Stars, Stars Filter, 3 tuning speeds, Adc. Stars, Scans, 2, 3ssb Filter, 3 tuning speeds, Adc. Stars, Covers, AM/FM/USB/LSB/CW/ATTY, Manual or Keyboard Frequency Entry. Prevent, Scans, 2, 3ssb Filter, 3 tuning speeds, Adc. Stars, Covers, AM/FM/USB/LSB/CW/ATTY, Manual or Keyboard Frequency Entry. Prevent, Scans, 2, 3ssb Filter, 3 tuning speeds, Adc. Stars, Covers, AM/FM/USB/LSB/CW/ATTY, Manual or Keyboard Frequency Entry. Stars, Covers, AM/FM/USB/LSB/CW/ATTY, Manual or Keyboard Frequency Entry. Stars, Scans, 2, 3ssb Filter, 3 tuning speeds, Adc. Stars, Covers, AM/FM/USB/CW/ATTY, Manual or Keyboard Frequency Entry. Stars, Covers, AM/FM/USB/CW/ATTY, Manual or Keyboard Frequency Entry. Stars, Scans, 2, 3ssb Filter, 3 tuning speeds, Adc. Stars, Covers, Adv. Stars, Covers, Adv. Stars, Covers, Covers, Adv. </th
 180, 350.511 Scan, Search, CD LD Display, AUD00! W/Chai Antenna, Earp Beit Clip. REGENCY HX-200 20ch, covers 118-13 406-512, 800-950 ml Recent, Priority, LCO Selectable AM/FM M W/Charger, Hi-Cads, A Beit Clip. IN STOCK! SCHORTWAVE SCHORTWAVE KCM CR-71A 100 khz to 30 mhz, Digit R-1000 200 khz-30 mhz, Digit R-600 150 khz-30 mhz, Digit SARCAT 0X-1000 I 0 khz-30 PAASOHC RFB-600 1.6-30 mhz, AM/USB RFB-600 1.6-30 mhz, A	WE PRE-TI 28-59, 118 amb, r(FM). belay, Priority, COM DNE wATT per, NiCads, hone, Case, \$239.50 P0 16, 144-174, http://www.case, \$239.50 P0 16, 144-174, http://www.case, \$359.50 P0 16, 144-174, http://www.case, \$359.50 P0 16, 144-174, http://www.case, \$359.50 P0 16, 144-174, 18, 18, 28 Acmorys, \$359.50 P0 16, 144-174, 18, 10 Memorys, \$359.50 P1 B2 B3 B4 Indoer Actenna, 20 19 18 19 19 10 14 16	KENWOOD A-2000 Do khz-30 mhz, 10 Memorys, Store Frequency & Mode as it scans/searches, Covers & M/FM/USB/CSB/CW. Digital Readout. 3 speed band scanning & tuning, electronic band switching, MUCH MDRE!!! ST Name ST Stars/searches, Covers & M/FM/USB/CSB/CW. Digital Readout. 3 speed band scanning & tuning, electronic band switching, MUCH MDRE!!! Stars/searches, Covers & M/FM/USB/CSB/CW. Digital Readout. 3 speed band scanning & tuning, electronic band witching, MUCH MDRE!! Stars/searches, 23ssb Filter, 3 tuning speeds, Covers, AM/FM/USB/CSB/CW/RTTY, Manual or Keyboard Frequency Entry, Pre-Amp, Scans, 2, 3ssb Filter, 3 tuning speeds, Digital Readout. 3 speeds, Covers, AM/FM/USB/CSB/CW/RTTY, Manual or Keyboard Frequency Entry, Pre-Amp, Scans, 2, 3ssb Filter, 3 tuning speeds, Digital Readout. 3 speeds, Covers, AM/FM/USB/CSB/CW/RTY, Manual or Keyboard Frequency Entry, Digital Readout. 3 speeds, Digital Readout. 3 speeds, Digital Readout. 3 speeds, Covers, AM/FM/USB/CSB/CW/RTY, Manual or Keyboard Frequency Entry, Digital Readout. 3 speeds, Di
 180, 350-511 Scan, Search, CD LCD Display, AUD00! W/Chai Antenna, Earp Belt Clip. REGENCY HX-2000 20ch, covers 118-13 406-512, 800-950 REDENCY HX-2000 Selectable AM/FM M/ W/Charger, Ni-Cads, A Bett Clip. IN STOCK! SCHORTWAVE COM ICR-71A 100 khz 10 30 mhz, Digita YAESU FRG-88C9 150 khz-30 BEARCAT DX-1000 10 khz-30 BEARCAT DX-1000 10 khz-30 PANASOHC REB-300 1.6-30 mhz, AM/USB REB-600 1.6-30 mhz, AM/USB REB-600 1.6-30 mhz, AM/USB REB-600 1.6-30 mhz, AM/USB RF3100 31 bands, 1.6-30 mh SONY 2002 AM/FM/SW, Digital SONY AN-1 Shortwave Active REJ-959 Antenna Tuner, Pre-/ MFJ-959 Antenna	WE PRE-TE 28-59, 118- mbx, Priority 28-59, 118- mbx, Priority 28-59, 118- mbx, Priority 100 Li 101 Li 102 Li 103 Li 104 Li 105 Li 105 Li 106 Li 107 Li 108 Li 108 Li 109 Li 100 Li 100 Li 101 Li 102 Li 103 Li 104 Li 105 Li 105 Li 106 Li 107 Li 108 Li 108 Li 109 Li 100 Li 100 Li 101 Li 102 Li 103 Li 104 Li 104 Li 105 Li 105 Li 106 Li 106 Li 107 Li 108 Li 108 Li 108 Li 109 Li 101 Li <t< th=""><th><text><text><text><text><text><text><text></text></text></text></text></text></text></text></th></t<>	<text><text><text><text><text><text><text></text></text></text></text></text></text></text>
 180, 350.511 Scan, Search, CD LD Display, AUD00! W/Chai Antenna, Earp Beit Clip. REGENCY HX-200 20ch, covers 118-13 406-512, 800-950 m REGENCY HX-200 20ch, covers 118-13 406-512, 800-950 m Search, Priority, LCO Selectable AM/FM M W/Charger, Hi-Cads, A Beit Clip. IN STOCK! SCHORTWACKE KENWOOD R-1000 150 khz:30 mhz, 0igit R-1000 200 khz:30 mhz, 0igit R-1000 150 khz:30 mhz, 0igit SONY 2002 AM/FW/W/W Digital SONY AN-1 Shortwave Active RADO 16-30 mhz, AM/USB RFB-600 1.6-30 mhz, AM/USB RFB-600 1.6-30 mhz, AM/USB RFB-500 1.6-30 mhz, AM/USB RFB-1040 Pre-Selector, Pre-Ar *SPECIAL: 12Voit 70Amp Pow **REE UPS SHPPING & MS COMPLETE 25 PAGE PRCTURE Cordless Pho 	WE PRE-TE 28-59, 118 ambz (FM). belay. Priority. COM DNE wATT per, NiCads. hone, Case. S239.50 P0 16. 144-174, hisplay. Delay. hote. ACDC. ntenna, Case. S359.50 P0 16. 144-174, hote. Has Scan, jodes. ACDC. ntenna, Case. S359.50 P0 Al, 10 Memorys. ABS.50 P1 Breceiver. 389.50 P1 Breceiver. 389.50 P1. Beceiver. Big/Memorys. S38.50 mhz, Dig/Memorys. Al 10 Memorys. Al 50 roligital, Memorys. z, Oigrial, Scans. indoor Antenna. <td>KENWOOD A-2000 Do khz-30 mhz, 10 Memorys, Store Frequency & Mode as it scans/searches. Covers AM/FM/USB/CSB/CW.Digital as it scans/searches. Covers AM/FM/USB/CSB/CW.ATTY. Manual or Keyboard Frequency Entry. Covers AM/FM/USB/CSB/CW/ATTY. Manual or Keyboard Frequency Entry. Covers AM/FM/USB/CSB/CSB/CSB/CSB/CSB/CSB/CSB/CSB/CSB/C</td>	KENWOOD A-2000 Do khz-30 mhz, 10 Memorys, Store Frequency & Mode as it scans/searches. Covers AM/FM/USB/CSB/CW.Digital as it scans/searches. Covers AM/FM/USB/CSB/CW.ATTY. Manual or Keyboard Frequency Entry. Covers AM/FM/USB/CSB/CW/ATTY. Manual or Keyboard Frequency Entry. Covers AM/FM/USB/CSB/CSB/CSB/CSB/CSB/CSB/CSB/CSB/CSB/C

Page 16 HIGH SEAS cont'd

4ST7	Mullitivu	Fisheries

4ST9 Pesali Fisheries

4ST4 Tangalle Fisheries

4ST6 Trincomalee Fisheries

While these stations are quite far away, and many of them have lower transmitter powers, it is still possible to hear them from time to time, as well as the ships communicating with them. The stations listed this month should provide an interesting challenge, and it is hoped that some of you will give them a try.

As always, any correspondence for this column should be sent to me directly at the following address: James R. Hay, 141 St. John's Blvd., Pointe Claire, P.Q., Canada, H9S 4Z2.

SIGNALS FROM SPACE

A recognized expert on space intelligence, Jeffrey Richelson, has released a paper on U.S. space intelligence. The paper was presented at a recent International Studies Association conference in Washington, D.C. Richelson is on the faculty of American University in Washington. The paper adds insight into the U.S. space intelligence gathering satellites and was unclassified:

"The U.S. operates fourth-generation area surveillance imaging satellites - the KH-9 "Big Bird" - and third generation "close look" KH-8 satellites, as well as a first generation real-time digital imaging satellite, the KH-11," said Richelson. "KH-9's weigh 30,000 pounds, are 50 feet long and 10 feet wide and carry four returnable film capsules."

The KH-9's are launched into sun-synchronous polar orbits with apogee/perigee of 155/100 miles. The KH-9 repeats its ground track every 3.5 days; the KH-8, the oldest U.S. imaging satellite, offers the greatest resolution, flying 80day missions with apogee/ perigees ranging from 215 to 77 miles. This satellite returns film in two reentry capsules.

Richelson continued, "The KH-11, first flown in December 1976, transmits real-time imagery to two 'probable' locations - a Ft. Belvoir, Virginia, facility (publicly identified as the Defense Communications Electronics Evaluation and Testing activity) and the Defense Special Missile and Astronautics Center, Ft. Meade, Maryland (also the site of the NSA)."

He said, "The satellite relays its data through the Satellite Data System, although the KH-11 can also use the Tracking and Data Relay Satellite (TDRS). With a lifetime on the first system a record-breaking 770 days and subsequent flights of 760 and 555 days, the KH-11 is the longest-lived photo/imaging system." Richelson added that the KH-11 has frequently been used and repositioned to cover crisis areas.

According to Richelson, follow-ons to the KH-8, 9 and 11 will include the KH-12, a 32,000 pound satellite with resolution equal to current KH-8's that is scheduled for early 1986 launch. Shuttles launching the KH-12 would also retrieve its predecessors for refurbishment on the ground. Plans for the Super-KH and KH-X were cancelled, he says, due to belated realization of the enormous processing load its sensors would generate.

Richelson said another successor is an imaging radar satellite, planned for coverage of Soviet and Warsaw pact targets. It will also use the TDPSS (Tracking

and south a wet bourt

also use the TDRSS (Tracking & Data Relay Satellite System) which has a White Sands, New Mexico, ground site. Richelson said such satellites go back to a 1962 Air Force proposal for a recoverable payload satellite with a high resolution radar for ground mapping.

Richelson said signals intelligence (SIGINT) can also involve space sensors. Hé includes in this category RADINT (radar intelligence) for sensing both imaging and non-imaging radars; TELINT (telemetry intelligence); FISINT (foreign instrumentation signals intelligence), including telemetry, beaconing, electronic interrogators, video data links, and tracking, fusing, aiming and command systems.

Richelson also mentioned two other areas listed under a proposed 1980 NSA charter: "nonimaging infrared (IR), involving remote sensing, and coherent light signals," apparently a reference to laser communications, including bluegreen laser satellites for communications with submarines.

Richelson says the U.S. operates two classes of SIGINT satellites. One is in geosynchronous orbit, including the TRW-made Rhyolite which has ground stations at Buckley Field, Colorado, and Alice Springs, Australia. This satellite can be targeted against telemetry, C^3 , radar, and telephonic emitters across tne VHF, UHF, and microwave spectrum.

Richelson, quoting Australian analysts, says the CIA-operated Rhyolite can also intercept INTELSAT commercial traffic, as well as VHF-UHF traffic between air controllers and aircraft.

Richelson says its primary mission, however, is TELINT. The Soviet's missile tests use 50 FM telemetry channels ranging from 150 MHz to 3 GHz. One pair of Rhyolites is stationed over the Horn of Africa to catch telemetry from Soviet launches from Tyuratam toward the Kamchatka impact zone, with another pair further east to catch launches out of Plesetsk.

Another SIGINT satellite, apparently the geosynchronous Chalet, was reported in 1979 to be undergoing modifications to give it TELINT capabilities. This would give the U.S. the ability to cover Soviet missile telemetry under the SALT 2 agreements. Richelson says that SIGINT capability may also be a secondary role for the Satellite Data System (SDS) relay class. Yet another SIGINT may be a revised version of the ARGUS, which Richelson says may already have been launched--apparently a reference to a wellpublicized January 23 launch of shuttle mission 51-C.

(Next month, the second and final installment on U.S. milsat as reported by Jeffrey Richelson--the Navy's ocean surveillance satellites and space nuclear detection.)

• The latest U.S. Geostationary Spacecraft status report from NOAA/NESS has crossed my desk and I will share it with you.

GOES-EAST (GOES-5): Direct readout of stretched VISSR data (from GOES-6) is on 1687.1 MHz and WEFAX is on 1691.0 MHz. The spacecraft is located at 76° west and its inclination angle is near zero.

GOES-CENTRAL (GOES-2) -WEFAX services are on 1691.0 MHz. The spacecraft is located at 112.5° W and its inclination angle is 3.2° . There is not sufficient fuel remaining to correct this inclination angle and the angle should increase with time.

GOES-WEST (GOES-3) -Direct readout of stretched VISSR data (from GOES-6) is on 1687.1 MHz and WEFAX is on 1691.0 MHz. The spacecraft is located at 136° W and its inclination angle is 2.0° .

GOES-6 is the imaging spacecraft. There is no WEFAX or stretched VISSR data services on this spacecraft. Stretched VISSR data from GOES-6 is relayed through GOES-5 in the east and GOES-3 in the west. The spacecraft is located at 108° W and its inclination angle is near zero.

GOES-4 is not operational. The spacecraft is located at 139.5° W. Starting April 17th, GOES-4 commenced a move westward through the Pacific and Indian Oceans, across Africa to a position between 10° and 15° W. By the time this column is in your hands GOES-4 should be on its new geostationary position.

The spacecraft will be used to support the data collection services of the European Space Agency that is normally relayed via METEOSAT. However, METEOSAT-1 does not have sufficient fuel to maintain position and GEOS-4 will temporarily replace it until another METEOSAT spacecraft is launched in 1986. It will be controlled from the Wallops CDA.

GOES-1 is not opera-



WOM Authorized

New Coastal

Coastal station WOM in

Frequencies

Ft. Lauderdale has been

granted permission to open

up some new spectrum for

ship to shore communications

according to MT reader P.

Mohazzabi of Kalamazoo,

WOM would not comment on the

authorization, but that the

FCC admitted licensing the

common carrier on the

following frequencies (kHz):

He has reported that

SHIP

5088.0

5085.0

5082.0

5079.0

7980.5

7977.5

7974.5

Michigan.

COAST

4538.0

4535.0

4532.0

4529.0

7398.0

7395.0

7392.2

by Larry Van Horn

SIGNALS FROM SPACE cont'd

tional. It is located at 126° W with an inclination angle of 5.2°. Provided there is enough fuel on board, plans are to lift the spacecraft out of geostationary orbit sometime later this year to make way for newly launched spacecraft. The next GOES spacecraft is scheduled for launch in late 1985 or early 1986.

While copying Miami Meteo RTTY broadcast recently, I noted that APT prediction bulletins for NOAA 6/9 are being broadcast. I noted these bulletins around 1800 UTC. Those of you who need up-to-date prediction bulletins might want to copy WBR70's broadcast using 850 Hz shift, 100 wpm normal sense on the following frequencies: 3235, 4061, 5925, 8105, 8130, 8140, 10950, 12175, 13624, 14395, 14853, 16440 and 18765 kHz.

In addition to the latest prediction bulletins the following frequency information was given for the recently launched NOAA-9 spacecraft:

137.62 MHz APT HRPT 1707.0 MHz Beacon DSB 137.77 MHz

John Klaff in Connecticut has sent along a nice list of UHF aircraft frequencies for MT readers in CT/NY/MA. John is using an MX5000 scanner and a Channel Master antenna mounted on his roof. Thanks for the fine list, John.

Sikorsky Aircraft - Stratford, CT 233.0, 275.2, 305.8 (Tower), 314.6, 345.4, 359.4, 380.4, 382.6, 383.4, and 257.8 (Tower)

Orange, CT, Air National Guard 238.7, 251.25, 259.4 ("footrope"), 267.8, 275.9, 283.8, 301.6, 303.0, 314.2, 340.8

United States Navy, New London, CT 266.7, 275.7, 283.4, 284.4, 300.3, 320.5, 336.3, 348.1

Syracuse, NY, Air Force (Syracuse Hancock) 228.7 ("Huntress"), 258.0, 261.0, 262.0, 266.5, 278.4, 288.0, 297.7, 308.0, 321.2, 325.6 ("Target Ops"), 360.8 ("Incognito"-NORAD), 364.2 ("Incognito"-NORAD), 369.9

Plattsburg, NY, Air Force Base 239.8 Metro 255.6 Tower 275.8 Ground 318.0 Refueling ops

United States Coast Guard 237.9 Search & rescue 282.8 Nationwide search & rescue 381.7 USCG aviation 381.8 USCG aviation -383.9 USCG aviation

New York Air Force 251.9 Suffolk City ANGrescue ops 287.5 " 242.4 Long Island ANG 340.4 New York 355.6 New York 261.9 New York ANG 379.5 New York ANG-"Carnival" 321.7 West Point, NY, aviation

Miscellaneous 349.7 CT ANG command post 269.2 FAA ATC/Shelton, CT 317.7 11 386.8 Andrews AFB Command Post 11 371.8 351.2 USAF Reserves 296.0 Army Medivac helicopters 268.8 Calverton/Bethpage, NY-flight test 306.6 USAF "TAC" USN "Giant Killer" 255.0 397.1 Hanscom Field, MA, Command Post USN "Giant Killer" 233.7 225.7 Lakehurst, NJ, "VIP" aircraft Lakehurst, NJ, Army 255.7 ops 376.0 USAF "dispatchers" 353.9 USCG enforcement ops 321.7 Stewart Field, NJ, Army ops 374.8 Cape May, NJ, USCG 261.7 Fleetsatcom 240.270 ".

Nationwide Listings 344.6 USAF weather 311.0 USAF SAC 321.0 USAF SAC 243.0 Emergency/distress 342.5 USAF weather USAF MAC 319.4 Army national guard 241.0 282.8 USCG search & rescue 252.1 USAF refueling squadrons 292.1 USAF TAC USAF TAC "Golden" 381.3 275.2 USAF weather 242.2 USAF TAC 364.2 NORAD 236.6 USAF military control towers 257.8 Military control towers 375.7 USAF SAC 378.9 USAF TAC 282.5 USAF TAC 237.9 USCG search & rescue 3/2.2 USAF dispatchers 340.2 USN towers 360.2 " 348.6 Military control towers 255.4 FAA flight service stations 252.8 USAF TAC training 272.7 FAA flight service stations 385.25 USN air-to-air discrete

. Control and Surveillance Facility (FACSFAC) mission is to provide scheduling, communications links, control containment, coordination of search and rescue, and a variety of other services to all military and civil aircraft operating in warning areas and off-shore operating areas (OPAREAS) along the U.S. east, west and Gulf coast and around Hawaii.

Technical control of platforms operating within warning areas/OPAREAS is accomplished by radar, processing equipment, displays, and various communications links. The facilities are operational in all weather conditions and support day and night operations.

Special mission support includes: positioning aircraft for exercises, research, development testing and evaluation support, event recording, event sequencing, and back-up shore based command support. The following FACSFAC are in use with frequencies às illustrated: FACSFAC Vacapes, VA (Call

sign "Giant Killer") 127.650 Arr/Dep, 233.7 Arr, 350.0 Dep for areas W-50, W-72, W-110, W-386, W-387 Arr/Dep 135.875, 251.6, 310.1 for area W-122 Arr/Dep 135.725, 249.8, 255.0 for areas W-107 and W-108 Arr/Dep 135.225, 338.1, 305.0 for areas W-105 and W-106 HF frequencies are 2252 and 4373 USB (KHz) FACSFAC Jacksonville, FL (Call sign "Sea Lord") Sea Lord (pri)- 120.95, 257.6 Jacksonville (sec) - 134.65, 284.5 Beauford (sec) - 135.925, 313.7 Patrick (sec) - 135.825, 369.9 ATIS - 265.2 HF - 3430, 6723, 6742, 11252 USB (kHz) FACSFAC Pensacola, FL (Call sign "Seabreeze") 313.2, 118.425, 275.6, 303.4, 280.7, 383.8, 274.2, 306.8, 346.5, 353.2, 385.2, 382.0, 362.8 MHz and 6835 kHz FACSFAC San Diego, CA (Call sign "Beaver") VFR Arr/Dep 301.1(pri) 289.9, 285.7, 120.85 IFR Arr/Dep 314.7, 266.9, 118.65, 272.6, 273.1, 308.1, 315.3, 344.1 354.0, 376.8 MHz and 6723 kHz I would like to remind

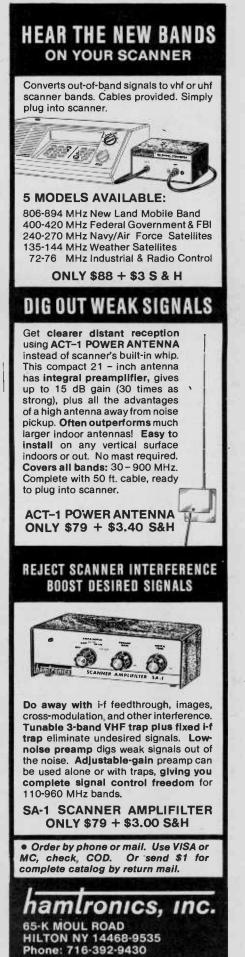
MT readers that the new Communications Satellites

www.americanradiohistory.com

The Navy's Fleet Area can be ordered directly from Grove Enterprises or your local Grove distributor. If you would like to contribute to Signals from Space, send your contributions to SIG-NALS FROM SPACE, 160 Lester Drive, Orange Park, FL 32073. If a personal reply is desired please include a #10 SASE.

Hams to Rebroadcast Space Shuttle Communications

Shortwave listeners, scanner enthusiasts and amateur radio operators will be tuning in this month when a space shuttle astronaut operates an amateur radio station on board CHALLENGER. Plans now call for Tony England, WØORE to transmit



Page 18

SPACE SHUTTLE cont'd

slow-scan television pictures in an automatic mode when he's busy with shuttle experiments, and also to try and contact earthbound hams via two-way voice communications.

The NASA/Goddard Amateur Radio Club so far has, the most comprehensive retransmission schedule proposed. Listen for WA3NAN in Greenbelt, Maryland on:

(MHz)

3.860 SSB (evening/nite) 7.185 SSB (daytime) 14.295 SSB (continuous) 21.390 SSB (as available) 147.450 FM (continuous)

The NASA/JPL Amateur Radio Club will retransmit space shuttle audio to the Los Angeles/Pasadena region on:

> 224.040 MHz FM 145.460 MHz FM

The Marshall Space Flight Center Amateur Club will operate a VHF station serving greater Huntsville, Alabama on:

145.430 MHz FM For those in the San Francisco Bay area, NASA/ AIMS Amateurs offer: 145.580 MHz FM

BEHIND THE DIALS

The J.I.L.C. SX-400 System

After several months of anticipation, the SX-400 scanner and accessories are now available. A few months back we took an overall look at the basic receiver mainframe.

THE SX-400

The scanner itself is somewhat of an enigma; while offering features not available on competitive products, it does so awkwardly. For example, the frequency increments in the '180-520 MHz range may be either 10 or 12.5 kHz in five factory selected blocks; unfortunately, they would not be the same blocks if user selected. The same shortcoming applies to the 5 or 7.5 kHz one-only choice between 26 and 180 MHz (seven blocks).

While a data interface is available we are advised by the distributor that it must be specially ordered and there is a wait of many months, and the computer

After several months of must be the offshore NEC cipation, the SX-400 8801A, not readily available her and accessories are here.

> Sensitivity is very good (0.5 microvolt) and adjacent channel selectivity is excellent (60 dB); image rejection is above average (40-50 dB).

> Scan rate is '8 per second and search rate is 16 per second; the delay time is infinitely adjustable from 0 to 4 seconds. The florescent display provides excellent visibility.

Power required is 12 VDC; for 120 VAC operation an optional P-1A power supply must be purchased. At first power-up it is necessary to open a front panel compartment and reset the microprocessor for the '20 channel memory.

Modes receivable are AM and wide or narrow FM; when using the SX-400 with the optional RF-1030 100 kHz-30



NEW ARRIVALS

NEW SCANNERS FROM BEARCAT, REGENCY AND RADIO SHACK

The Consumer Electronics Show in Chicago usually holds a few surprises; among them this June were several new programmable scanners from Uniden (Bearcat) and Regency.

BEARCAT

- BC-50XL Hand held, LCD display, 10 memory channels, FM mode only, 29-54, 136-174 & 406-512 MHz (available Sept; suggested retail \$189.95)
- BC-175XL Base unit, 16 channels, scan & search speed of 5 or 15 increments/sec, 29-54, 118-174 & 406-512 MHz (Sept; \$249.95)
- BC-210XW Base or mobile, similar to former BC-210XL, but with weather channels added to ROM memory (July; \$339.95)

MHz converter, SSB and CW modes may be received over the entire system frequency range.

While the S meter is a welcome addition to a scanner, our test unit provided ambiguous readings; sometimes stronger signals made it read higher, sometimes lower when it was near the top of the scale.

Memory backup is provided for up to 36 hours by a capacitor; thus, no memory battery change is ever necessary. A 12 hour AM/PM clock is included, but not 24-hour. Separate squelch controls are provided for wide and narrow selectivity, and a mute switch eliminates background noise when no modulation is present on a detected carrier.

An audio noise limiter may be switched in to help reduce electrical pulse noise. An RF attenuator switch may be used to reduce signal overload in metropolitan areas.

I.F. outputs (10.7 MHz and 455 kHz) are available on the rear apron in case the user has access to appropriate accessories which can be used with the receiver, none of which is available from J.I.L.C.

THE CONVERTERS

www.americanradiohistory.com

All converters may be connected together and controlled by the external NEC computer or manually by pushbuttons. Each requires a 12-volt power supply, but the P-IA cable will have to be cut and spliced to accommodate the accessories since there are no provisions for powering additional equipBC-800XLT Base or mobile, usual high, low, UHF coverage plus 800 MHz cellular band (August; \$499.95)

1'1'. + 1'3

REGENCY

R-1060 Desk top unit, 10 channels, 30-50, 144-174 and 440-512 MHz

RADIO SHACK

- A low-cost hand-held scanner can be expected from Tandy with normal low, high, UHF coverage but no aircraft.
- AND, ONE NEW SATELLITE TV TERMINAL-Tandy is expected to enter the satellite TVRO foray this fall with an under \$2000 system. Anticipated for years, the Radio Shack earth terminal is expected to boast a variety of unique features.

MT will announce details on these and other new products as they become available. ment.

Although attaching the converters to the SX-400 mainframe receiver will extend the receivable frequency range, the frequency display will remain the same; thus, mental arithmetic will be required to add or subtract the amount of IF required by each converter band.

RF interconnect cables are included with each converter and separate rearapron connectors allow common interconnection as well as separate antenna inputs for various frequency ranges.

One one converter may be attached at a time to the SX-400 unless the optional ACB-300 antenna control box is also purchased.

Frequency ranges for the converters are as follows:

- RF-1030 100 kHz-30 MHz in six switched increments; 40 MHz offset from SX-400 dial reading
- RF-5080 500-800 MHz in three switched increments; 300/400 MHz offsets
- RF-8014 800-1400 MHz in three switched increments; 500/700/900 MHz offsets

J.I.L.C. scanners and accessories are now available from Grove Enterprises as the following prices which include shipping (accessories must be purchased with SX-400 for free shipping).

SX-200 scanner \$179.95 SX-400 scanner \$499 RF-1030 converter \$268.90 RF-5080 converter \$223.90 RF-8014 converter \$233.90 P-1A AC adaptor \$33.90 ACB-300 switcher \$83.90

CLUB CORNER

Club conventions seem to be the main topic in bulletins as many clubs make final plans for their annual get-togethers starting in July this year and running through early autumn. I plan to make at least one myself, and maybe even more if time and my checkbook permit me. I hope to be able to meet many of you this summer!

Preregistration and hotel reservations are recommended for the ANARC convention (July 19-21) in Milwaukee. It promises to be a first-rate affair. Clayton Howard, formerly of HCJB, will be the banquet speaker, and joining him as seminar speakers will be other wellknown radio hobbyists. Bob Grove has had to cancel his plans to attend due to a family wedding.

The convention site is within walking distance of the Milwaukee airport, restaurants, and other attractions. Send an SASE (39 cents) to ANARCON '85 Committee - P.O. Box 24 -Cambridge, WI 53523-0024 for information, including that for equipment dealers. Perhaps I'll bump into you there!

The host club of the ANARC convention, the National Radio Club, will hold its own convention over Labor Day Weekend (Sept.6-8) in Portsmouth, RI. Send your SASE to Craig Heaty - 66 Cove St. - Pawtucket, RI 02861.

As E-skip heats up this month, the FM and TV DX'ers of WTFDA are making plans for their convention in New Orleans August 2-4. One of

Paul Swearingen P.O. Box 4812

Panorama City, CA 91412 the highlights of the weekend will be a tour of the WRNO facilities. If you'd like more info, send an SASE to Ron LeBlanc - 4052 Lemans Drive - Marrero, LA 70072.

IRCA'S convention will now be held in Portland August 23-25, and an SASE to Bill Block - c/o Byers Photo - 6955 Southwest Sandburg St. - Portland, OR 97223 will get you more details.

CRRL '85 for Canadian radio amateurs will take place Sept. 27-29 in London, ON. Send an envelope and an IRC (or Canadian postage) to Box 73 - Hyde Park, Ontario NØM 1ZØ and they'll send more info to you.

Southern California DX'ers will hold a quarterly meeting October 19 from 10am-2pm at Village View School Auditorium - 5631 Sisson Drive - Huntington Beach, CA. Don Schmidt will send you details in your SASE: 3809 Rose Ave. - Long Beach, CA 90807.

The Ontario DX Association convention will be in Scarborough, ON, October 19-20. Send for more information from ODXA at 3 Camrose Crescent - Scarborough, ON, Canada M1L 2B5, and don't forget that IRC.

Members of the All-Ohio Scanner Club have tentatively set August 3 as the date for a get-together, pot-luck and family style, somewhere in the Columbus area. They'll send you the final word if you send them an SASE. Address it to AOSC -1043 Princewood Avenue -Dayton, OH 45429.

I might mention that. I've never attended a DX'ers

Why is the standard worldwide AC line frequency 50

Why is line voltage typical-

Why are standard U.W. tele-

Why was 500 kHz chosen as

Why are 50, 72 and 300 ohms

Why is the commercial motion

vision pictures composed

the worldwide marine dis-

selected as standard

antenna matching imped-

picture frame rate 24 per

The first entry with all correct answers, or the

closest to being correct,

will receive a free book (my

choice!) from the infamous

Grove library as well as

revel in the glamour of

seeing his name in real

www.americanradiohistory.com

- or 60 Hz?

ances?

second?

print!

ly 120 or 240?

of 525 lines?

tress frequency?

WHY?why?WHY?why?WHY?why?

by Bob Grove .

A year ago, <u>MT</u> reader Don deNeuf wrote an interesting article entitled, "Who Decided and Why?". In it several questions were asked in an attempt to find the origins of a number of "standard" specifications. None was answered.

Let's take a look at an expanded list of these numbers which we take for granted and see whether any of our newer readers in the growing list of <u>MT</u> subscribers has some inside information to share.

- Why were phonograph turntable speeds set at 33-1/3, 45 and 78 RPM?
- Why were tape recorder drives set at 3-3/4, 7-1/2 and 15 IPS?
- Why was motion picture film set at 8, 16 and 35 mm?

GTG which turned away nonmembers; in fact, they welcome them with open arms (and then try to sign them up, hi). Don't hesitate to drop in if a convention is in your area and you don't belong to the particular club.

a mental and the second state of the second state of the second state of the

DX'ing is like music, the universal language, in that DX'ers from any part of the spectrum have a common bond and point of conversation. Sometimes they even talk about other things! And even the "dullest" convention is great fun. Take a little time off this year and attend a GTG. You won't regret it.

In that same friendly spirit that unites DX'ers, the May 1985 WTFDA "VHF-UHF Digest" listed the addresses of a number of regional clubs, some of which I've already profiled in this column. They're worth reprinting and thanks, Steven Sprachman, for including them in your Update column:

> Michigan Area Radio Enthusiasts 24500 Union Dearborn, MI 43124

Austin Area Radio Listeners Club P.O. Box 5053 Aùstin, TX 78753 Minnesota DX Club 5212 Drew Ave. So. Minneapolis, MN 55410

Central Maryland DX Association 726 S. Clinton St. Baltimore, MD 21224

Miami Valley DX Club 4666 Larkhall Lane Columbus, OH 43229

Southern California Area DX'ers 3809 Rose Avenue Long Beach, CA 90807

Washington Area DX Association 606 Forest Glen Rd.

Silver Spring, MD 20901

And Steven reminds us of the RCMA Chicago summer field outing August 18, with Ed Sirovy - 311 S. Williams St. - Westmont, IL 60559 as the contact person.

Dave Browne's column, "News and Notes," in the May ANARC Newsletter, mentions a new club forming in central Florida around Tampa. For details, send your SASE to Dave Sharp - 17602 Meadowbridge - Lutz, FL 33549.

The World DX Club, based in England, has reduced their U.S. dues to \$14.00 (airmail) and \$8.00 (surface). Send your dues to

Cop



G. B. Communications Adapter Installed

THIS ADAPTER WILL INCREASE THE CAPA-BILITY OF YOUR RECEIVER SO YOU CAN RECEIVE SSB, CW, AND RTTY WITHOUT DISTORTION.

- Easy to install in under 2 minutes
- No drilling, soldering, or gluing
- All solid-state components
- Completely sealed
- Money back guarantee

Call for information or order your adapter today:

G. B. COMMUNICATIONS 963 Birch Bay Lynden Road Lynden, WA 98264 (206) 354-5884



Page 20 CLUB CORNER cont'd

the new North American rep, Richard D'Angelo - 2216 Burkey Drive - Wyomissing, PA 19610.

As I don't receive bulletins from all clubs, I may have missed some GTG's. I do appreciate the bulletins sent to me gratis by club presidents; most of these I pass along to a foreign DX club, many members of which can't afford to pay the dues of their own club, let alone acquire bulletins from North American clubs. I've also received some donations of recent WRTH's for them, which have been appreciated.

Finally, even the cancelled stamps on correspondence to me go to a handicapped DX'er. It's all part of that friendly DX spirit, and I hope it grows to help unite all the factions to a true world community some day.

One of the topics of discussion this previous year among National Radio Club members has dealt with disposal of collections of verification letters, tapes, and radio equipment after the death of a member who may have spent decades in accumulating these items, only to see them tossed out into the garbage by a family member who fails to appreciate their historical value.

Some members subsequently have included in their will specific instructions as to what should be done with items. I've specified in my will, for example, that most of my collection should be donated to a certain club for dispersion at their discretion.

Although an uncomplicated will drawn up by an attorney should cost under \$100, some states have standard forms which are acceptable, as are holographic (handwritten) wills in some states (be careful; improper working may invalidate your intended provisions).

Lest you think I am getting a little morbid as I begin my second year of editing this column...I've seen the collections of a close personal friend discarded by family members. I would hope that individuals who care what happens to their collections would make plans for the inevitable.

And while I'm exploring this vein...quite a number of small (and large) clubs are tied very closely to one individual. What happens to the club if this person should become incapacitated

Tesla Rides Again

Echoes of Nikola Tesla's giant electric discharges are still heard in lecture halls nearly a century after his experiments in high voltage RF currents were conducted.

That Tesla was an eccentric genius, there is little doubt; his demonstrations in which he lighted banks of incandescent lamps tens of miles away from his giant transmitting antennas are still legend.

It is understandable that such dramatic demonstrations would build quite a following and the presentday Tesla Society boasts of a very active organization.

This July 6th and second annual meeting of the "Tesla Unconvention" will be held at Gavilan College in Santa Teresa, California. Professional papers and live demonstrations of Tesla-type generators should make for an interesting day!

For further information, contact Pete Lefferts, 1640 Decker Avenue, San Martin, CA 95046 or call him at 408-683-4317.

or die? In some cases, the club expires, also.

Club members might do well to make plans for orderly transition of club activities. I find it sad that such a large organization as the International DX Club of San Diego should stop cold upon the death of its founder and bulletin publisher, Larry Brookwell.

THINGS I LIKE:

I like the basic setup of the National Radio Club, which can best be described as a benevolent-dictatorship -by-committee; the bulletin publisher directs the activities of column editors and they, plus the club treasurer, keep things orderly. The sudden demise of a column editor would not mean the end of that column, as volunteers are always waiting in the wings to take over responsibilities when they are needed.

Quite a few new columns have come into being in the past two years. Finally, a friendly give-and-take spirit pervades each bulletin, with opinions and counter-opinions freely offered in an effort to improve the club. Egotism is almost non-existent, making the NRC a really fun club to belong to.

That's it for this issue. Remember, my deadline for material is the tenth of each month; the deadline for the September issue is July 10. 73.



THE ILLUSTRATED DIC-TIONARY OF ELECTRONICS Third edition by Rufus P. Turner and Stan Gibilisco (7" x 9", 596 pages, paperbound; #1866; \$21.95 from TAB Books, P.O. Box 40, Dept. MT, Blue Ridge Summit, PA 17214).

The names Turner and Gibilisco have become synonymous with expertise in electronics; their newest contribution in defining the art is most welcome.

It is often difficult to find a comprehensive reference which adequately defines a new term; this one does it most authoritatively.

A dictionary in the truest sense, the new TAB offering is well illustrated to help punctuate many of the definitions. Special data and conversion tables are listed in the back along with an exhaustive section showing symbols found on schematic diagrams.

With over 27,000 eutries, it should take any reader quite a while to think up a legitimate electronic term that ISN'T in this reference compendium!

SCAN AMERICA'S TRAVEL-ER'S FREQUENCY DIRECTORY (5" x 8", 50 pages, paperbound; available from Scan America, P.O. Box 292711, Dept. MT, Kettering, OH 45429)

If you travel the interstates with a scanner in your car, this handy new VHF/UHF directory is handy to have in your glove compartment.

With listings for all fifty states, the directory concentrates on state law enforcement agencies likely to be heard from the major interstates and roadways.

Agencies are subdivided into zones and units, with typical assignments (aircraft radar, investigative, etc.) indicated as applicable. Many state ten codes are included.

IC MASTER published by Hearst Business Publishing, 645 Stewart Avenue, Dept. MT, Garden City, NY 11530 (Two volumes, 8-1/2" x 11", 5294 pages, hardbound)

If you are interested in following the marketplace in state-of-the-art integrated circuits, the IC MASTER is the penultimate reference. Design engineers utilize this, massive reference set extensively, deriving answers to their complex problems easily.

The volumes are basically divided into digital and analog devices, with subheadings including microprocessors, microcomputers, alternate sources, interface, memory, and custom/ semicustom chips.

Cross referencing by manufacturers/ distributors, part number and product is included with an extensive index of application notes. The alternate source section is the world's largest with over 65,000 entries.

While the newcomer to this directory is tempted to simply walk through the pages and be awestruck by the contents, the set is actually much easier than that to use. Simply envision the parameters required for the chip and consult the opening pages of the appropriate category.

For example, if you want a 5-watt audio amplifier for a consumer application, a rapid thumbing through those pages reveals dozens of prospects from National, Hitachi, Motorola, SGS, Siemens, Sprague, Telefunken, Sanyo, and TI.

The initial investment is not cheap, but neither is engineering time. At \$97.50 (plus \$5.50 handling and postage) the time saved by professionals will more than make up for the cost quickly. And it has a money-back guarantee.

GUIDE TO UTILITY STA-TIONS by Joerg Klingenfuss (427 pages, 6-1/2" x 9-1/2", paperbound; price is DM 60--\$18 US; airmail anywhere in the world from the author at Panoramastrasse 81, Dept. MT, D-7400 Tuebingen, FRG).

Joerg Klingenfuss has earned a worldwide reputation as being a leader in amassing accurate, comprehensive frequency lists of short-wave utility stations. Now, his former utility guide and radioteletype guide have been combined into one giant reference, all in English language.

Covering the 3-30 MHz spectrum the GUIDE lists RTTY, CW, FAX and SSB over 14000 listings by frequency, all monitored since 1984.

Other chapters include abbreviations, RTTY press schedules, METEO RTTY lists, Q and Z codes, signal reporting, and utility addresses.

Without a doubt, this is one directory that ute listeners won't want to miss!

LIBRARY SHELF cont'd

RECEIVER SHOPPING LIST 8th edition, compiled by Radio Netherlands (free 28 page pamphlet available by writing Radio Netherlands, P.O. Box 222, 1200 JG Hilversum, The Netherlands)

Just published, this handy reference lists the major short-wave receivers now available to the public. Specifications and general over-all ratings are also included to help guide the prospective listener to the best buy.

Valid information is included on what specifications mean, dealer lists, caveats on the grey market, and even a quick-look-up table of receivers at a glance is provided.

A handy little booklet at just the right price!

SCANNER RADIO DATA (Western NY Counties) by Jim Sutton (24 pages offset printed, 8-1/2" x 11" stable bound; \$6 plus \$1 postage from the author at 2508 E. Lake Road, Dept. MT, Livonia, NY 14487)

This list is a collection of frequencies, unit numbers and codes used by licensees to be heard on scanners in the counties of Allegany, Cattaraugus, Genesee, Livingston, Monroe, Ontario, Orleans, Seneca, Wayne, Wyoming, and Yates (New York State).

Included are public safety, aviation, marine, conservation, railroad, schools, utilities, amateur repeaters, media, and business.

THE SPOTLIGHT DIRECTORY by John A. Parnell (7" x 9", 135 pages, paperbound; \$9.95 from Spotlight Publications, P.O. Box 3047, Dept. MT, Greenville, NC 27836-3047)

Billed as a nationwide police radio frequency listing, other services include fire and rescue, railroads and aircraft, new media, local government, and transportation.

There is no question that law enforcement is the major thrust and the book is arranged alphabetically by state and county to reflect those services. Separate tables and charts show bandplanning for other services as listed above.

BOOK REVIEW

AM STEREO AND TV STEREO: NEW SOUND DIMENSIONS

by Stan Prentiss, Tab Books 1985 - \$12.95

It has been a long time coming and it may well be arguable whether it has really arrived since only about five percent of the AM broadcasters in the United States have so far converted to AM stereo. They are the first few raindrops splattering the sidewalk before the downpour begins.

Stan Prentiss, who has authored over twenty books for TAB on various electronic subjects and has written hundreds of magazine articles as well, has presented a ground-breaking book. Really, it is two books in one since it deals not only with AM stereo but stereo for television as well, even though the latter really has not yet arrived.

AM STEREO AND TV STEREO: NEW SOUND DIMENSIONS covers everything from the early development of AM stereo systems and their initial tests to the FCC's decision to leave the burden of deciding which system to make standard up to industry forces.

The second half of the book deals with FM-TV stereo, more often termed multi-channel TV sounds, and includes studies of the early tests and problems involved with transmission via cable TV systems, FCC technical standards and multi-channel TV transmitters and receivers.

The book is filled with informative block diagrams and schematics but even those who can no more read a schematic than they can Sanskrit will still acquire much useful information.

The appendix contains FCC standards for AM stereo, FCC evaluation criteria, FCC definitions and regulations, and a listing of AM stereo outlets.

Prentiss belie es that. AM stereo may very well eventually rival or even surpass FM stereo in popularity although, at present, most receiver manufacturers are hedging thei bets, awaiting the time when one system rises to the surface as the industry standard. With three systems already in use that is diff: cult to envision.

Delco (General Motors), Chrysler and very likely Ford will soon have AM stereocar radios available, all using the Motorola C-QUAM (for Compatible Quadrature Amplitude Modulation) system.

Prentiss, in a lastminute addition before the book's publication, notes that Sony has two new integrated circuits capable of automatically selecting between the transmitted systems. One circuit will even indicate to the user which system is being received.

As for TV stereo, Prentiss believes it will be a demand item on the part of consumers within two years.

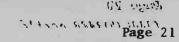
1. * # * . . *** · ·

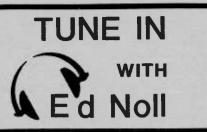
For the non-technical mind, the log of stations broadcasting in AM stereo is of particular interest. It would, however, have been a more useful listing had the stations been listed by location rather than divided by which systems each is using.

A brief study of that listing shows about 100 stations using the Harris system, some 150 with Motorola's C-QUAM and 50 or so using the Khan/Hazeltine method. A surprising number of smaller market broadcasters have already adopted AM stereo, as have stations as geographically diverse as South Africa, Paraguay and Australia.

This is a readable, highly informative book on a subject that has not yet really taken hold of America's passion for electronic wizardry.

Anyone who has a general interest in AM stereo, wants to know if there are any on the air in the area through which he is traveling, has just added an AM stereo receiver, or is looking towards the time when Cagney speaks from one direction and Lacey from another will find this book an informative and useful addition to the personal library.





(ED.NOTE: We are pleased to add the name of another well-known author in the field of radio communications Ed Noll is a respected writer with rare insights into radio and MT readers will enjoy his contributions.)

TOUR YOUR STATE WITH A

CAR RADIO

by Ed Noll

Broadcast station logging in your state can start out easy enough but difficulties mount as you approach final ID objectives. Station searching can be done in a series of levels - all stations in your county - all counties in your state - all county seats in your state.

Some auto touring may be an enjoyable and instructive way of catching-up on some of the tough ones. Here you have an opportunity to learn more about your state, photograph points of interest and perhaps visit some of the stations.



If your interest mounts, try all stations in your state. And keep after them as new stations come on the air. When you finish the job take on county-chasing your adjacent states.

The first level is an easy one you can do in your radio room. Some of the stations occupy local frequencies and BCB listeners in other state counties will have to arrange a trip in this direction. In doing so they learn about your county.

The second level for you is to copy stations from far counties. To do so you must put your own mobile listening post on the road and learn about your state. Even if you are not able to travel about your state in this station search, you can work away on all reception levels and do as much as possible from your home listening post.

The third level is to copy a station from each county seat of your state. Wouldn't you enjoy visiting each county seat, large and small, in your own state? The final level is every station in your state. If you live in a small state you may be able to accomplish various or all levels from your home listening post.

• To get started, dig out your road map, state atlas and NRC Domestic Log to prepare an objectives table. List counties in alphabetical order. Set down the county seat for each county next to it. Add check-off columns to indicate which counties and which county seats have been received. Appropriate call letter and frequency should be indicated.

There may be a small number of counties and county seats that have no radio station; keep a watch on FCC station allocations because new stations may go into operation in these counties, especially if they are growing.

When you are in each county pay some attention to the radio programming. Later a short note to the station manager or chief engineer might be appreciated. You can do this when you return home. Take in the county sights and, if possible, attend an event or two. Perhaps the local radio station will even be doing a remote broadcast!


Many car radios lack in sensitivity and selectivity and have a tendency to "spill over" in the presence of a strong signal. Nearly all of them have a very coarse dial calibration. Despite these limitations travel does permit you to pick up additional call letters.

A business trip or vacation for the BCB listener can be made more enjoyable with a step-up in receive capability. Take along a quality portable with a radio-frequency amplifier and sensible dial calibration.

Plan to do some field reception at high and favorable locations. Look over the car and decide how you can set up a convenient listening post. Maybe you can operate inside, or open a wagon tailgate. A small folding table might be appropriate. One or two folding lawn chairs provide a comfortable essential. A map and compass are helpful. Remember to bring log sheets and schedule. And don't forget a flashlight for night reception logging.

A BETTER ANTENNA

In planning an appropriate antenna you can make economical use of CB radio accessories. A CB antenna luggage mount, bumper mount or others can be used with a CB whip which can be fastened very quickly when you wish to stop and give a listen.



Luggage rack mount and CB whip with banana plug leadin connection.

The whip may be too long for in-motion use. However, it can be replaced by a shorter steel whip for inmotion reception. A bumper mount would permit you to use the long whip in motion. To obtain additional height you can fasten the luggage rack mounting bracket atop an appropriate length of PVC piping. For field reception take along a metal fence post and a short sledge hammer that will permit you to drive the fence post into the ground and slip the PVC piping mast

over it.

Two types of connec-


www.americanradiohistory.com

an e satis at Averai

tions can be made between the antenna and the receiver. One method is to use a coaxial line because the coaxial plug can be inserted into the coaxial output connector of the luggage rack mount. Spadelugs should be connected to the other end of the coaxial line to attach to the portable receiver.

A preferred alternative plan is to use single-wire feed because its length adds to the antenna length. Run a section of hook-up wire between the whip antenna proper and the receiver. A banana plug can be inserted into the center conductor of the mount's coaxial output. Connect a spade-lug at the other end of the single-wire lead that can be connected to the random wire input of the receiver.





Luggage-rack mount attached to PVC piping.

BROADCASTING. .

HANK BENNETT ON SHORTWAVE

As we were preparing to start this column, we received a telephone call from Joe Turner, K8CQF, in Saginaw, Michigan, informing us of the big five-county Swap And Shop Program that will be held in their city on August 25th. This event is being sponsored by the Saginaw Valley Amateur Radio Association, the Genesee County Radio Club, the Bay Area Amateur Radio Club, the Lapeer County Amateur Radio & Repeater Club, and the Shiawassee Amateur Radio Association.

The location will be in the Saginaw County Historical Museum at 500 Federal Avenue, corner of Jefferson, and for travelers, just off exits 2 or 2B of I-675.

Joe informs us that the normal fee is \$1.00 donation to the museum, but that visitors to the Swap And Shop will be admitted at no charge. They hope to have displays of all phases of radio, from SWL right through ham radio. Yours truly will be unable to be present in person although we have promised them a few words on tape.

In addition to the program on the 25th, there will be a historical display available in the museum from the first week in August to September 30th.

Should you be in the area, the doors will be open from 0800 to 1500; drop in and say hello to Joe Turner and his workers who obviously are putting a great deal of time and effort into this program.

• It's a small world and we've recently come across

another good reason to think just that. For the past twelve years our family has been doing pharmaceutical business with the Westmont Pharmacy in Westmont, New Jersey. Dr. Larry Bulk has proven through the years to be not only a good friend but a dedicated professional man in his own field. He has accurately filled our prescriptions, offered medical advice when asked for, discussed new products, and shown us his collection of antique medicines, medical products and bottles.

Visitors to his store are often amazed to see his sideline of what is probably South Jersey's largest collection of classical records and albums for sale. This will probably explain why you'll nearly always hear Philadelphia's good music station, WFLN, when in his store.

But in spite of our long standing friendship, it wasnt' until just a few days ago that we found out, quite by accident, that Doc Larry is also a devoted shortwave listener. Nor did he realize, while reading my columns in <u>Popular Elec-</u> tronics through the years that Hank Bennett, editor, and Hank Bennett, customer, were one and the same.

He does no listening during store hours, of course, but after hours you'll find him with his Lafayette HE-10 and Realistic DX-400 receivers or perhaps with his Hitachi portable. His favorite hobby magazine, until now, has been Tommy Kneitel's Popular Communications and we're now

HANK BENNETT cont'd

introducing him to Monitoring Times.

• A story in the Sri Lankan magazine Forum, passed on to us by Radio Sweden, says that the new Voice of America relay station in Sri Lanka will be a cover for a secret communications center and electronic listening post operated by the United States Navy.

The magazine claims that the station will include a long wave ELF station for communications with American submarines under water. In a contradictory mood, Forum also says that the base will include sophisticated electronic listening devices to monitor all forms of communications in the region.

Radio Sweden's DX editor points out that by locating a listening post at a transmitting site would seem to be inviting interference.

◆ In another information release from Radio Sweden, and credited to Christian Zettl, a Mexican resident, the Voice of America continues its worldwide expansion with a new relay station under construction in Belize. According to reports in the Mexican press, two transmitters are being built at Punta Gorda and will be in operation by the end of this year. They should cover all of Central America.


Radio Belize is already carrying some VOA programs. Under the \$42 million treaty, the United States has promised to increase Radio Belize's power and modernize its equipment.

Serious broadcast band listeners will be interested in the new Solvesborg, Sweden, transmitter on 1179 kHz. One of the most powerful medium wave voices in Europe, it is rated at 600 kW. The station reports an experimental service called "Radio Sweden Europe" which has been, and possibly still is, on the air Fridays, Saturdays, and Sundays with special programs in French at 1800, German at 1900, and English at 2015-2200 following a short Swedish segment at 2000-2015.

The programs are said to contain a mix of Nordic popular music, live studio interviews and phone-in programs as well as tourist features. Your editor suggests that you won't be able to hear this station during our summer and autumn late afternoons but as the days grow shorter there is every reason to believe that extreme east coasters could hear that English transmission.

And for the serious shortwave devotee, as we have reported before, Roger Legge's "USSR High Frequency Broadcast Newsletter" is probably the best available source for information on virtually every known Russian short-wave station on the air. His four-page publication lists schedule changes, frequencies, transmitter locations and other items.

You can subscribe to this newsletter by contacting Mr. Legge at Box 232, McLean, Virginia 22101. It is published eight times yearly and the cost is \$3.00 North America, \$4.00 overseas.



Summertime...and the DX isn't quite as easy! Jeeves and I have been plagued by localized electrical QRM for much of the time over the past month. We haven't been able to trace it yet and the local power company hasn't even tried so the DX pickings have been rather slim as a result.

Radio Nacional de Venezuela has returned to the air, on 5.020, and there's still no progress towards an identification on the 7400 "Nat King Cole" music mystery station, still being heard at very good strength in early evenings.

TOP O' THE LINE

Armed Forces Antarctic Network, McMurdo, tentatively noted on 6.012 after 0800, but very weak and fady. Seems a mix of pop and country music and Americansounding announcer.

Voice of Arab Lebanon noted weakly (and tentatively) at 0400 sign-on in presumed Arabic on 6.233.

3.399 Radio Republik Indonesia at Singaraja at poor level in Indonesian with Jakarta relay at 1200.

AFRICA

BURKINA FASO - National Radio of Burkina heard in French at 0625 on 4.815 with talks and high-life type music. Often quite good even with warm weather static.

CHAD - Radio Nationale Tchadienne at D'djamena on 4.904.5 from 0505 tune-in, all French. Believe sign-on

During this period of ٠ the so-called summer doldrums, it's a good time to check your equipment over and get it into top shape for the coming autumn DX season. It's a lot easier, too, to work over your antenna and to re-solder those joints. It's also a fine time, as we mentioned about this time last year, to set up a monitoring station in your backyard tent, with or without friends, for some fine overnight DX'ing.

And above all, be sure that all of your radio equipment is protected against lightning. Even nearby lightning strikes can cause serious damage to your set. Take a minute to be safe!

time is around 0445.

CONGO - RTC Brazzaville in French at 1938 tune-in on 15.190, weak to fair.

MADAGASCAR - Radio Madagasikara on 5.010 from 0255 sign-on and heard almost every evening, though at varying strengths.

MALI - Radiodiffusion Television du Malienne at Bamako, weak on 4.783 with ID at 0000 and off. All French. Lost now to later sunsets.

NAMIBIA - Radio Southwest Africa heard in English with popular music and announcements at 0305 tunein on 3.295. Usually at good level.

SUDAN - National Broadcasting Corporation on 5.039 signing on at 0400 with Koran and music.

TUNISIA - RTT, Tunis, all in Arabic from 0430 tune-on 7.225. Listed as a relay of the national service. Usually good.

UGANDA - Radio Uganda on 5.027 at 0340 ending English and into local language. Fair at best.

ZAIRE - La Voix du Zaire, Kinshasha, with English beamed to Europe at 1900 on 15.245.

ASIA, NEAR AND MIDDLE EAST

BANGLADESH - Radio Bangladesh heard in English on 11.935 at 1231 but with deep fades and generally quite poor despite higher power.

CHINA - PLA/Fujian Front Station at 1200, all Chinese with Chinese music on 4.380.

INDONESIA - Voice of Indonesia in Indonesian at 1215 on 11.790 with Indonesian popular music.

IRAQ - Radio Baghdad in English on 9.610 at 2100 with anti-Iranian talks, war news. Consistently heard better than English from Iran.

www.americanradiohistory.com

NORTH KOREA - Radio

Does anyone remember the old so-called "Kiss Me Honey" pirate station that once operated somewhere in the 11 megahertz band as a jammer? It was given that name due to the recording it played continuously of "Kiss Me Honey." I've been told that this was a record made by a well-known female singer whose name escapes me, but this isn't so; the recording is strictly instrumental and I have good reason to want to obtain a recording or tape of it.

Does anyone remember this station and can anyone identify the orchestra? Your editor is Hank Bennett and I'm at the same location -P.O. Box 3333, Cherry Hill, NJ 08034.

Pyongyang with music and talks in Korean at 1150 on both 9.745 and 9.977. Fair.

SAUDI ARABIA - Broadcasting Service of the Kingdom of Saudi Arabia on 7.195 in Arabic at 0300 sign-on. Often with good signal strength but also often with QRM.

SYRIA - Radio Damascus in English from 2005 on 12.085.

UNITED ARAB EMIRATES -Voice of the UAE at Abu Dhabi is now scheduled to North America at 0400 to 0600 on 15.330.

EUROPE

ALBANIA - Radio Tirana 7.120 at 0135 with funeral music, praise for the late leader Hoxha. Good signal.

DENMARK - Radio Denmark on 15.165 at 1310 with English ID and usual all Danish programming.

HUNGARY - Radio Budapest to North America on 6.025 at 0300 English, and the usual stuff.

LUXEMBOURG - Radio Luxembourg on 15.350 in French at 1825 with pop music, jingles, Americanstyle format.

MONACO - Trans World Radio with English at 0730 on 7.160 and parallel 9.495.

NORTH AND CENTRAL AMERICA

CLANDESTINE - Radio Quince de Septiembre now on new, additional frequency of 4.950, noted at very strong level to variable sign-off around 0550.

COSTA RICA - Radio Casino, Puerto Limon, 5.954; all in Spanish at 1230 tunein.

HONDURAS - La Voz del Junco, Santa Barbara, on 6.076 heard in Spanish around 1100. Sign-on time reported to be 1045.

MEXICO - XEWW, La Voz de la America Latina, relaying XEW Mexico City on

Page, 24

SWL WORLD WATCH cont'd

15.160 around 1500, all Spanish with Bank of Mexico ads.

XEPP Radio Educacion on 6.185 now back on the air and heard around 0130 with classical music.

NICARAGUA - Radio Zinica, Managua, 6.120 excellent, all in Spanish with Latin pops at 0800.

COOK ISLANDS - Radio Raratonga, 11.760 audible again in the late, late evening hours. Island music etc.

GUAM - KTWR on 9.590 in Chinese at 1230, presumably with a religious program.

SOUTH AMERICA

BOLIVIA - Radio Nuevo America on 4.797 at 0135, all Spanish, advertisements, station IDs.

BRAZIL - Radio Anhanguera, Goiania on 4.915 at 0600 all in Portuguese with Brazilian pops, announcements.

Radio Poti, Natal in Portuguese and with good signal at 0145.

CHILE - Radio Agricultura, Santiago, 9.630 at 1025 all Spanish with many station identifications.

COLOMBIA - La Voz de Guaviare, San Jose de Guaviare, 6.035, sometimes slightly higher, at 1000 in Spanish.

ECUADOR - Radio Omega, ex Radio RJ1, Guanchanama on 6.578 at 0100, all Spanish and usually very weak if there at all.

PERU - Radio El Sol, Lima on 5.970, excellent at 1003, all Spanish.

Radio Universo in Pacae, San Ignacio, Cajamarca on 6.315 weak to fair from around 0130, all Spanish. 9.988 Estacion dos Mil is often strong of late around 0130, all Spanish with some clear IDs noted.

Radio Union, Lima, 6.115 excellent level with Latin pops, commercials, IDs, all Spanish. On very late and perhaps all night.

VENEZUELA - Radio Turismo, Valera with vocals, ID announcements in Spanish at 1050.

5.020 Radio Nacional, reactivated and on this frequency until 0300 sign-off, all in Spanish. Variety of music and very strong levels.

JEEVES SAYS:

What's going on with Radio Beijing and their considerable cutback in broadcast hours for North America? If anyone writes the station about this and gets an explanation Ken and I would like to know.

Things to watch for this summer: Regular operations from new U.S. stations WMLK in Bethel, Pennsylvania; KVOH at Rancho Simi, California; and KCBI in Dallas, Texas. They're all due on sometime before fall, at least that was the story the last I heard.

Keep an ear out for the new high power transmitters from Kenya as well. Hopefully that will finally bring reliable reception to us from Nairobi.

And, don't forget to keep us advised of your activity with your logs, clippings and program schedules. Your contributions help Ken provide more information.

Time to tend the roses. Ken and I will be back with you again next month. 'Til then, 73.

ENGLISH LANGUAGE BROADCASTS

by Tom Williamson

This sure is a season of change. With the springlike weather, and the clocks going to daylight time, and the SW broadcasters changing frequencies, and the propagation conditions wildly variable..what more can you ask?! Let's take a look at some updated news on more important stations.

First we should pause in consternation at the difficult state of reception these days from the BBC London. The evenings have become a horrendous experience trying to get a decent signal. The old standby reliable channel-of 6175 is badly clobbered by France (or is it the Guiana relay? No one seems certain about this, but the signal seems to compare with 9800 French Guiana.).

A further problem has arisen with morning reception on 1175 kHz, normally a reliable channel; now there seems to be background noise here, possibly a "jammer" station.

It may be that propagation conditions have made this seem more of a problem of late and it probably depends where you are located on the North American continent as to how bad it sounds.

In general, however, the 31 meter band has many evenings of good reception possibilities for the BBC broadcasts, and I have noted periods of good reception from 9915 kHz. I generally aim for this band around 2300-0200 with 9590 included -- and if you are listening later (0430 +) then 9510 is a possibility.

Now let's take a look at EUROPE - updating some of the English language services.

SWITZERLAND

SRI now has the following schedule for North & Central America:

0200-0230: 12035 11925 9885 9725 6135 kHz 0400-0430: 15305 12035 9725 6135 kHz

Of these channels the 9725 is the high power 500 KW transmitter; the others are listed as 250 KW.

You might also manage to pick up off "the back of the beam"-or "around the world"--transmissions beamed in the opposite direction to us; for example SRI may be heard in our morning hours on the HF bands--1330-1400 on 17830 15585 15570 11955 kHz, dependent on propagation.

With regards to programming, SRI has two main programs; DATELINE, the current affairs program on the news and what's behind it in Switzerland and the world. This has been through more than 4000 editions since its beginning on May 4th 1970. Now it is expanded to include Saturdays and, incidentally, the news service is now a 24 hour, 7 days service.

Sundays there is THE GRAPEVINE, a sort of "keep in touch with Switzerland and our listeners" program. It is also an opportunity to get any questions answered about the country if you write in. This is on the lst/3rd Sundays. IN PERSON is each 2nd Sunday, and an interview style "meeting" SUNDAY SUPPLEMENT is an indepth presentation of subjects relecting different aspects of Switzerland.

I should mention, of course, SWISS SHORTWAVE MERRY-GO-ROUND which will be familiar to many listeners as the SRI DXers show with the two "Bobs." This is now a slightly shorter program but it is on the air EVERY Saturday.

HOLLAND

Radio Nederland is on the air to us at these times:

0130-0225: 9895 6020 Flevo station

0230-0325: 9590 6165 Bonaire relay station

0530-0625: 9715 6165 Bonaire relay station

You will note that all programs are now 55 minutes long. The Dutch have long been to the forefront of innovative programming on shortwave and here is an overview of the weekly fare offered over RN:

MONDAY DOCUMENTARY: Topical nature program about Holland and some items of

- international importance. TUESDAY-IMAGES: A new 17 minute cultural program highlighting Holland's active and innovative artistic life.
- WEDNESDAY REPORT: Examines topics of the moment.
- THURSDAY MEDIA NETWORK.. the original "DXers program" hosted by Jonathan Marks includes reviews of publications and computer news.
- FRIDAY REPORT Background news on topical items.
- SATURDAY SHORTWAVE FEED-BACK - A listener contact program hosted by Nevil Gray, to whom you may write with questions and suggestions, or PHONE on the listener answer line (011-31-35-18700).
- SUNDAY The famous HAPPY STATION program...so well known that no further comment is needed!

Apart from programming, Radio Nederland offers the shortwave listener many other services including interesting and useful pamphlets on a variety of radio subjects such as antennas and receivers. I would strongly urge you to write to them asking for the LISTENERS SERVICES CATALOGUE which lists all available material (mostly free on request). The address is ENGLISH SECTION, RADIO NEDERLAND WERELDOMROEP, P.O. BOX 222, 1200 JH HILVERSUM, THE NETHERLANDS.

RADIO MOSCOW

The U.S.S.R. in its regular shortwave program fare seems to be trying to emphasize the description of Soviet daily life to the North American public. A multiserial show called "LIFE WITH THE STAROZHILETS FAMILY" includes such topics as "The Home," "The Food We Eat," "Who Wears The Pants in the Family?" (do the Russians really have a phrase like that in their language?!), and "How We Feel About Americans"...This is Tuesdays at 2330/0130/ 0430/0630 U.T.C.

They also say they are attempting to build a "radio bridge" between the U.S. and U.S.S.R. by asking you to tape questions, statements, etc. and send the cassette. They will then interview the person(s) you are interested in and record--with a trans-

ENGLISH LANGUAGE cont'd

lator--the answers to your comments, and add some questions of their own! Well, well! We'll see how that goes!

Radio Moscow schedule:

EAST COAST NORTH AMERICA 2200-0000: 15420 15240 11710 11730 11750 11770 11780 11850 12050 12060 9530 9610 9680 9720 9740 9760 9820 9880 7100 7170 7190 7320 7400 0100-0300: also 6170

WEST COAST NORTH AMERICA 0300-0700: 15420 13600 11710 11770 11790 12030 12050 9580 (15420 is dropped at 0500)

BRITAIN BBC

The Sunday phone-in programs continue in May but are not listed for June; I think they are likely to resume in the future, however. A popular program--it is quite impressive to be able to talk on the BBC to world leaders!

For reference, you may dial your local international code, followed by 44 1 580 4444 to get the BBC program (either at 0900 Sunday or during the program). Here is a rundown on the best bets for BBC reception, beamed to North America unless otherwise stated:

0000-0500: 11750 9915 9590 9515 7325 6175 6120

5965 0400-0900: 9510 6175

1100-1300: 21660 (Africa) 21550 17885 (S.Africa) 17790 15215 15070 (Africa) 11775 6195 5965

1500-1900:

21660+17885 (Africa) 17705 (S.Africa) 15400 (W.Africa) 15260 15070 12095 (N.Africa) 11750 9740 9515

2100-0000: 15400 (S.Africa) 15260 9915 9590 7325 7160 6175 6120 5975

Please note that some of these times are approximated for the quoted frequency--it may open or close about half hour earlier or later.

Also note that we get quite fair reception at times from channels beamed to various parts of the African continent. This compares with the comments above on Swiss Radio International.

The BBC is in the process of modernizing its installations with the introduction of higher powered transmitters in England; relay stations, including the construction of a station at Hong Kong and a larger complex in the Seychelles are also getting attention.

Good listening!

.

WHO'S ON FIRST?

by Patrick O'Connor Plain Road Hindsdale, NH 03451

PART II

MEDIUM WAVE 500 kHz-1800 kHz

Of all the frequencies in the radio spectrum, the best-known by far is the medium wave (MW) band. Running from 500 to 1800 kHz, it is the residence of the standard AM broadcast band (BCB).

Here is a quick overview of frequency allocations in this band:

kHz

Maritime stations;
aero distress
Radionavigation
beacons; govern-
ment & mobile
services
Broadcasting -
worldwide
Radionavigation;
maritime; remote

On the band from 500-535 kHz the signals are in Morse code. These include

broadcastng links;

cordless phones

ship-to-shore transmissions, distress signals and nondirectional aerobeacons for air navigation. Low powered Travelers Information Service (TIS) stations on either 530 or 1610 kHz provide short-range information on specific traffic conditions, parking availability, etc.

Between 535 and 1610 kHz are broadcast signals. Although intended mostly for local or regional coverage, stations can be heard over great distances. Some listeners have heard over 100 different countries on this band; others have logged over 2,000 different stations!

1610-1630 kHz is one favored band used by illegal "pirate" broadcasters. This band is also used for remote broadcast links to radio stations. Cordless phones may be heard from 1650-1795 kHz but these frequencies are being phased out in favor of the 46 MHz band. Navigational beacons may also be heard between 1600-1800 kHz.

There are certain advantages to listening to

this band. First, almost every home has at least one receiver capable of receiving at least the broadcast portion of the band (A recent survey indicates that the average home has <u>FIVE</u> such receivers!). Therefore, the initial investment is nil. There are many stations to be heard, and rapidly changing events in the broadcast industry promise even more variety in the future.

Of course, advantages are balanced by certain disadvantages. During the warmer months, the band can be noisy with thunderstormgenerated static. Fading (QSB) can be a problem with Murphy's Law prevailing--the station you are trying to identify will fade out during their identification! Conditions can change with amazing rapidity; what may be blasting in one minute will be gone the next.

• To listen to the entire band you will need a general coverage receiver. A standard table radio will only cover the 535-1600 kHz segment. The receiver should have a BFO to make the Morse code signals audible.

The antenna may be one of several different types. You may use the built-in ferrite rod. A random longwire - the longer the better - will provide good, multidirectional coverage. If the far end is grounded through a resistor it becomes a directional Beverage antenna with the direction being strongest towards the grounded end.

Loop antennas, varying from several inches to several feet in diameter, with or without electronic "boosting," also provide directional reception. At lower frequencies, a good ground system is ESSENTIAL.

• The best time to listen for long-distance signals is at night. A path of darkness between transmitter and receiver is usually required for long-distance propagation. The periods around sunrise and sunset are also very productive.

At sunset, many daytime-only stations are signing off for the day. This, combined with the enhanced propagation of the time, gives you a chance to hear many lower-powered stations as they leave the air, usually to the west of your location.

At sunrise many stations are allowed to transmit with reduced power between sign-on at 6:00 A.M. until local sunrise. Powers of from 500 watts down to less than 4 watts are

americanradiohistory com

authorized depending on many factors, allowing you to hear stations to the east of your location sign-on before the rising sun eliminates the enhanced reception conditions.

• The broadcast band in North America is divided into three types of channels. Local ("Graveyard") frequencies (1230, 1240, 1340, 1400, 1450 and 1490 kHz) are intended to provide local service; stations here are limited to 1,000 watts day and night, but some stations still operate with even lower power.

At the other end of the power scale are the "clear" frequencies (540, 640-780, 800-900, 940, 990-1140, 1160-1220 and 1500-1580 kHz). Many of these frequencies have at least one station with the maximum allowed power: 50,000 watts. It is on these frequencies you are most likely to hear long-distance domestic signals.

The remainder of the frequencies are "regional" channels, used to cover a larger area than the local channels. Maximum power here is 5,000 watts.

Propagation is better in the winter months; a combination of poor atmospheric reflectivity and storm-generated static in the summer reduces usefulness of the band. The rapidly changing sunrise/sunset times in spring and fall also help produce good DX conditions. Listeners in the eastern part of the country may find trans-Atlantic reception possible around the time of local sunset; western listeners should try for trans-Pacific DX around their local sunrise.

While stations in North America generally operate with a 10 kHz spacing between channels, European/ Asian/African/Pacific stations operate with a 9 kHz space between channels, allowing DX stations to be heard between domestic stations.

Verifications are usually rather easy to obtain. Utility stations (beacons, coastal stations, etc.) will usually verify if a prepared form card and self-addressed stamped envelope or other form of return postage is enclosed. Many BCB stations (but not all) will also verify correct reports. ALWAYS include return postage! You might be inclined to enclose a PFC. While it may increase your chance of verifying a "tough" verifier, most Cop

Page 25

Page 26 WHÓ'S ON FIRST? cont'd

5

stations that verify will do so with either a letter or their own QSL card.

You might also receive different "goodies" various promotional items used by stations. Among those received by the author are T-shirts, bumper stickers, various other types of stickers, buttons, pins, booklets, whistles...station promotions people can be very unusual in their ideas! When reporting a utili-

ty station, remember: NEVER report the message heard only station ID's or marker signals! On the other hand, reporting BCB stations requires as much program detail as possible. Tape recording your receptions may be of great help with this.

Addresses of UTE stations may be rather hard to come by; some club publications include these addresses on an occasional basis. Addresses of broadcasting stations are much easier to obtain.

The WORLD RADIO-TV HANDBOOK has addresses of foreign stations. BROADCAST YEARBOOK has addresses of U.S. stations. The NATIONAL RADIO CLUB DOMESTIC LOG has addresses of all U.S./Canadian stations, along with information on their hours of operation, network affiliation, power, etc. (Available for \$10 from National Radio Club Publications Center, c/o Ken Chatterton, P.O. Box 164, Mannsville, NY 13661). There is also a cross-reference section by call sign.

There are two clubs exclusively for MW DX'ers. They are the National Radio Club (NRC Membership Center, c/o Ron Musco, P.O. Box 118, Poquonock, CT 06064) and the International Radio Club of America (P.O. Box 26254, San Francisco, CA 94126). 75¢ to either will get you a sample copy of the club bulletin and membership information.

Other clubs, including American Shortwave Listeners Club (ASWLC) and the Association of DX Reporters (ADXR) also have BCB columns. If you are at all serious about MW DX'ing, membership in one of the MW clubs is a definite "plus."

Even if you have never thought of the broadcast band area as good DX territory, give it a try. I'll bet you'll be surprised at what you may hear!

SEVERE WEATHER NETS Good Monitoring

by Dan Mulford (Osgood, IN)

The spring season has passed and replacing it is a dreaded associate, the summer storm. For those of you who are not amateur radio operators actively participating in severe weather nets, a gentle reminder is in order to insure that some fascinating monitoring is not missed.

Many of the major cities have Warn or Skywarn nets that become active with the approach of severe weather. This activity is prominent in the midwestern part of the U.S. due to the number of tornadoes and severe thunderstorms occurring in the spring and summer seasons.

Coastal areas have emergency networks for hurricanes as well as the normal Warn-type activities in severe weather occurrences. Some of the hurricane monitoring can be done in the marine HF bands as Coast Guard stations and commercial stations try to relay word of impending hurricane movement and request ships to leave these areas.

One frequency to watch for hurricane activity in the amateur bands is 14.325 USB; it's been known to be very active in the past, both before and during a hurricane. More than one monitor has spent all night listening instead of sleeping and ended up poking toothpicks in the old eyelids to prop them up the next day at work!

Some of the Skywarn nets are held on HF bands, as is the Kentucky Skywarn net on 3.960 MHz. Some are held simultaneously on a state net frequency as well as through local repeaters on two or six meters or higher bands.

Here in Indiana the ARES (Amateur Radio Emergency Service) state net during tornado activity is heard in Indianapolis on the 146.70 repeater. A ham radio operator is at the weather bureau throughout the net, and local Warn people as well as other central Indiana groups are kept informed through this means. Other parts of Indiana are in constant communication through the state net frequency, 3.910 MHz (LSB).

Warn-type nets are activated by the weather bureau itself upon the determination that severe



John Santosuosso P.O. Box 1116 Highland City, FL 33846

MYSTERY STATION: Since late March a very strange music station with powerful signals but no voice announcements has been heard. In Florida we are receiving local level signals. The station maintains an almost nightly schedule between exactly 0000 and 0200 GMT on 7400 kilohertz. In the mornings it transmits between 1300 and 1500 GMT on 9920 kilohertz. No change in the schedule took place with the switch to Daylight Saving Time.

Programming consists entirely of musical selections, many in Spanish, but some in English as well. A

weather will move into the net's area. Spotters are requested to confirm and add to the radar information the weather bureau is receiving.

Many times it is a spotter who tells the weather bureau what the storm is actually doing, as the radar operators will readily admit that they can not tell everything about a storm by the display on the 'scope.

The ham station at the National Weather Service provides up-to-the-second radar plotting of storms to requesting stations, especially for relay to police, fire or Civil Defense officials needing this information for public safety.

Nets are usually very orderly, and 1/2 inch (or larger) hail winds over 30 to 50 MPH, heavy rains, and damage information is fed directly to the ham at the NWS office for use in formulating warnings.

If you don't have the information about your local severe weather net, ask a local ham. Learn what frequencies to listen to on your scanner and SW receiver and, if you're a ham, join in on the action. Warn is always in need of another pair of eyes. number of artists are heard, but Julio Iglesias is a favorite along with quite a few old Spanish recordings by Nat King Cole.

Some have noted the similarities between this station and past transmitter tests for anti-Sandinista Radio Monimbo and anti-Castro La Voz del CID. However, one would have to ask, "Just how many tests are necessary?" Perhaps the choice of music for a particular broadcast conveys a message.

At the beginning and ending of every transmission, and also on the hour, one particular Nat King Cole song is always played. David Crawford has tentatively identified the title as, "Mas de se Quiere" ("More of What One Desires"), and after listening to it numerous times I can come up with nothing better.

FCC monitors informed Crawford the station was located slightly south of Guatemala City. While it is dangerous to speculate on the basis of signal strength, the clarity and strength of the signal make the FCC claim at least subject to question. In fact Dade County, Florida, should not be ruled out as a possible site.

In the April Monitoring Times this column reported that a new CIA-sponsored Contra station was supposed to begin transmitting to Nicaragua in either March or April. Whether there is any connection between the mystery station and the proposed CIA operation is not known.

Since the mystery station first began transmissions on 7360, that frequency may also be worth watching along with 7400 and 9920. All three of these frequencies have a close proximity to those used by anti-Catro la Voz del CID, and 7400 is currently in use by that organization.

Ohio's George Zeller notes, however, that the mystery broadcasts do not originate from the 7400 CID transmitter, since that signal will sometimes QRM the last few minutes of the evening transmission from the mystery station. Reports of loggings or other information pertaining to this station would be most welcome.

CHILE: From Holland's Michiel Schaay comes the following news. De Waarheid, the Dutch Communist newspaper, reported on April 17 that the Amsterdam Committee Radio Liberacion is organizing fund raising events for . ..

the Chilean clandestine Radio Liberacion which opposes the dictatorship of General Pinochet.

. 7. . ..

In December the police raided the station, killing one person and seizing the equipment. A cultural festival was to be held in Amsterdam April 20 to obtain financial support for the station.

PROGRAMMING PERSPECTIVE BY JOHN T. ARTHUR: Jethro Tull on 41 meters? It's got to be Radio Woodland International on the air again, to bring you songs from the woods. On RWI, "The Voice of Nature,". laid-back-host Jack-in-the-Green plays relevant comment or mood music and facetious requests.

"From a cave somewhere far North of the South Pole" Jack speaks out for the idyllic life with Nature and without pollution. Radio Woodland has been operating for about one year from a favorable location and has already built a small following among conservationist listeners.

RNI will not only verify correct reports, but promises a different QSL for every broadcast. Send your report and three mint firstclass stamps to Radio Woodland International, Box 5074, Hilo, HI 96720.

LASER 558: New York's Dave Alpert sends along a report by Joel Denver from the March 22 edition of Radio and Records. Laser 558, the popular offshore commercial pirate anchored off England's southeast. coast about fifty miles from London, now has an audience of five million in Britain and another four million in Belgium and Holland. At night it has a potential audience of over 140 million throughout Europe.

While it is illegal for British companies to advertise on the station, many do through affiliate companies in the United States. Because of the Strasbourg Convention Treaty, the MV Communicator from which Laser broadcasts, must be supplied from Spain, the only European country which did not sign the treaty. This international agreement imposes penalties on both advertisers and suppliers of pirate operations.

Despite the protests of a hostile British government and the dangers of North Sea storms, Laser 558 is alive and well. It broadcasts 24 hours a day and, at the present time, all its disc jockeys are Americans. QSL DIRECTORY: Here are the remaining addresses from the 5th edition of John Arthur's <u>Directory</u>: Voice of Redemption, Box 1411 Calumet City, IL 60409; Radio Heartland, Box 6024, Chicago, IL 60680; Voice of Tomorrow (1616 kHz and short wave), Box 20039, Ferndale, MI 48220; Fantasy Broadcast Station, Box 23792, Phoenix, AZ 85063.

The following can be reached via Box 40554, Washington, D.C. 20016: WBST (666 kHz and short wave), Pirate Radio New England (1616 kHz and short wave) and Radio Bag.

The following can be reached via Box 5074, Hilo, HI 96720: WEAK, WKUE, WMAD, WROT, WQTU (1620 kHz), WYMN, KEXJ (105.9 MHz and short wave), KFAT (1560 kHz and short wave), KFRO, KQSB, KSOS (88.0 MHz), KTEL, Radio Sine Wave, Radio USA, Radio Woodland International, Rolling Thunder Radio, Secret Mountain Laboratory, Tangerine Radio, Toynbee Radio, Union City Radio, Voice of Bob, and Voice of the Rainbow.

LOGGINGS: The mail has definitely dropped off, but from Ohio George Zeller has sent a number of fine loggings. On April 28 George heard Radio Sine Wave on 7475 from 2126 until 2142. The station was doing a parody of a clandestine complete with ads for the recruitment of guerillas.

WYMN was logged April 13 at 0005 until 0103 on 7427 with folk, rock and country music. This station is unusual among pirates in that the operator is a woman.

April 8 found George listening to WMTV from 0302 until 0407 on 7425 kilohertz. The program featured rock music and two DJs. George states they gave a Delray Beach, Florida, address for reports, but that these are going unanswered. Another classic Voice of Laryngitis program was monitored April 7 from 0036 to 0107. There were parodies of several well known DX personalities as well as a vision from VOL's Rev. Billy Bob Huxley.

George includes some clandestine loggings. On April 15 from 1830 to 1904 on 15650 he heard anti-Khomeini Radio Iran with a definite ID. He is also regularly hearing a station from 0100 to 0245 on 7425 kilohertz. Many claim this is another transmission from Radio Iran, but there has been speculation that it is an anti-Afghan operation. As previously noted, George has been hearing our mystery From Florida David Crawford notes that anti-El Salvadorean government Radio Farabundo Marti can be heard on 3500 kilohertz, but signal level has been poor.

Clandestine Radio Frie Sranan (Radio Free Surinam) is being logged on 9940 or 11680 at 1930 over the facilities of La Voz del CID. Look for this one in Dutch and local languages.

Pirate reception has not been good at this writer's location for quite a few months but recently, several did manage to put out a signal that reached here. Radio North Coast International was heard briefly for the first time May 4 from 2358 to 0002 GMT on the approximate frequency of 7430. Secret Mountain Laboratory was logged May 5 from 0230 to 0315 with a delightful program of comedy and the somewhat-off-the-wall music for which the station is noted. The approximate frequency was 7412.

On May 5 anti-Sandinista clandestine Radio Quince de Septiembre was logged from 0512 until 0532 on 5563 and 5690 kilohertz with a particularly interesting program featuring numerous sirens, screaming announcers and machine gun fire.

That's it for now. Please don't forget us over the summer months. Your loggings and other news are needed at this time of the year more than any other. Let us hear from you.



Copyright 1985. All rights reserved. No part of this article may be reproduced in any form without permission from the author.

WHAT HAS BEEN LEARNED (continued from last month)

At least one pair of 5-D Spanish frequencies is active only once a week. The frequencies of 4030 and 3080 kHz are active only at 0300 and 0330 respectively on Thursdays. The message group count on these frequencies is often only ten or fifteen. Little meaningful information other than frequency lists? (Could frequency lists and schedules account for identical crypto messages often weeks or even months apart? ... ed)

* Some other frequencies are active twice weekly. One such pair is 3445 kHz at 0400 and 0500Z on Saturday and Sunday. Repeats are at half-past on 4445 kHz. These active at other times, but not same transmitter or YL.

* The so-called "walkingman cadence" or "footsteps" that once preceded 4-digit Spanish transmissions also preceded many of the early evening 3 and 4 MHz 5-digit Spanish transmissions. This anomaly disappeared on both types of transmissions at the same time.

* A rather large "traffic dump" appears to occur just after 05002 on many,7 MHz frequencies. As many as four

www.americanradiohistory.com

separate transmissions often noted at the same time on four different frequencies!

* Saturday and Sunday 5-digit Spanish transmissions are seldom monitored on 3 and 4 MHz frequencies after 2300Z.

* There are many more message repeats on 3 and 4 MHz frequencies than other frequency segments. Some 3090 and 4030 kHz 5-digit Spanish messages will repeat up to three times in a 12 hour period.

* What one might hear on 3090 and 4030 kHz in one section of the U.S. after 2300 hrs. is not always what another monitor in another part of the country might hear. SAME FREQUENCIES AND TIMES BUT DIFFERENT TRAFFIC! This anomaly noted on several occasions with the aid of a highly qualified source.

* High placed sources with impeccable credentials--speaking on the condition that anonymity be respected--have and continue to state that 5-digit Spanish stations are located near Havana as well as in the United States! These sources, unfortunately, refuse to go into further detail.

* For years the audio level on many 5-digit Spanish transmissions has been so low that it would be nearly impossible for those

Page 28 LOS NUMEROS cont'd

on the receiving end to recover any meaningful portion of transmitted messages.

* There are some few nights when there are just no 5-digit Spanish transmissions to be found. This anomaly does not coincide with any U.S. or foreign holiday.

* I have monitored NO numbers transmission that adjusted transmission times for daylight savings time.

SOME 5-DIGIT GERMAN * TRANSMISSIONS--IN THE PAST--HAVE ORIGINATED FROM SITES NEAR WARRENTON/REMINGTON, VA. This from two independent sources in a position to have knowledge of such matters. (NOT 3/2-digit German).

* Another U.S. government official tells me that there are some 5-digit. Spanish transmissions that originate from various sites in Latin America.

R. FOR INTRIGUE

"...to pigeonhole all. "numbers" transmissions as merely "spy" is -- in my opinion -- a gross oversimplification..."

Name withheld

WELCOME ABOARD, FRED LEHMAN

This Ohio reader and "numbers" monitor checks-in for the very first time with some nice intercepts. Among them:

04/16/85 2335-49Z 10125 kHz USB YL; Phonetic alphabet. transmission with several very short crypts. Five groups in first two intercepted crypts.

Fred says that this group of 5-element phonetic alphabet transmissions terminated with "end of message" repeated three times at 2349Z. "Charlie India Oscar" was repeated several times after termination of transmission.

04/19/85 0300-20Z 4900 kHz LSB OM; Fred reports that four Spanish speaking males exchanged 5-letter groups on this frequency for several minutes.

Fred is a member of the Miami Valley DX Club and has been in SWLing since 1975. He is a student and listens in on utilities and military stations with a Drake TR-7A and a Signal Corps R-174/URR with a delta loop/

Thanks very much, Fred. Let's hear from you again.

HAVANA MOON'S MAILBAG

The very much appreciated ZEL EATON of Missouri checks in with information on what appears to be some excellent reading material. Zel says that a very excellent article on psychic warfare and secrets and spies appears in the May 1985 edition of Combat Arms. How about sending us the address, Zel?

YOU DON'T LIKE TECATE?

"A very interesting and informative letter has just been received at this QTH. There will be no hint as to the identity or location of this writer.

I would appreciate it very much if this non-Tecate reader would forward more information in regards the UZI protected site. Very interesting, ---!

CRYPTO MADNESS

Remember the last code groups published in "Los Numeros?" They were --well, nothing more than randomly selected zip-codes. A graphic reminder that random-appearing crypto groups may be nothing more than they appear.

NUMBERS FREQUENCIES

Continue to watch the following frequencies for Spanish, German and English "numbers" transmissions: 3075 3080 3090 3445 4010 4015 4025 4030 4045 4055 5015 5670 and 5692 kHz. Other frequencies are: 6802 6810 6825 6835 6840 6997 7380 7445 7527 9075 9222 9355 and 9455 kHz. All frequencies are ± 2 kHz.

INFORMATION PLEASE

"Los Numeros" is very interested in any type "numbers" transmissions between 25 and 30 MHz. If you do intercept such traffic, be sure to forward the 3-digit identifier and group count. It is not necessary to provide any part of the crypt.

IT'S BEEN A LONG TIME

It was well over 25years ago that Neal Alexander (not his real name) grew tired of tuning in Hunter Hancock and The Moonglows and "Sincerely." Just a few weeks later, Neal tuned in a "numbers' transmission on his dad's Hallicrafters.

The "numbers" have been with us a very long time.

THANKS TO

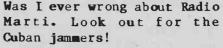
ZEL EATON, CHARLES JOHNSON, FRED LEHMAN, CONNIE RAMOS, BOB RUSS, JOHN SANTO-SUOSSO and THE PERSON THAT DOES NOT LIKE TECATE. Ever try Moxie?

ATTENCION!

Monitoring Times readers are invited to share their "numbers" and findings with "Los Numeros" and "R_x For Intrigue."

A REMINDER

All correspondence directed to this column will be assumed to be intended for publication unless otherwise indicated.



Time now for a Tecate and....

Adios,

Havana Moon y Amigas

The views expressed in this column are those of Havana Moon and do not necessarily represent the views of the Monitoring Times management, staff or readers.



A LISTENER

SURVEYS HIS AREA

When we moved to the mountains of North Carolina, we figured that we might as well sell our VHF and UHF receiving equipment; after all, with widely separated towns and the nearest large city more than 100 miles away, obviously, nothing would ever be heard there again!

How wrong we were. Literally hundreds of signals arrive daily from all directions, and we are in a valley!

Philip Humes of Santa Rosa, California, decided to follow his own compulsion-to list virtually every source of potential radio communications in his immediate listening area. The results were impressive and Philip has contributed his findings to share with fellow MT readers.

log

His persistence has paid off and serves as an example to other listeners who may be discouraged. Don't conclude that there is nothing to be heard until you actually take some time to listen!

SELECTED MILITARY BASES, CALIFORNIA

NAS ALAMEDA (Nimitz Field)		
ATIS	284.2 NGZ	
Navy Alameda Radio	376.8 6723 kH	lz
Bay Approach Control	354.1 351.8 1	35.4 135.1
Navy Alameda Tower	384.4 360.2 3	40.2 127.05
Alameda Ground	352.4	
Clearance Deliv.	352.4	
Bay Departure Control	323.2 207.2 1	24.4 120.9
Stage I Radar	354.1 135.4	
Navy Universal A/G Voice	6723 kHz	
ALMADEN AFS - JSS Radar (Joint	Surveillance Sy	stem)
	No frequencie	s available
BAKERSFIELD - in 1985, soon to 1	be activated "G	WEN" Ground-
Wave Emergency Network		
BEALE AFB (Marysville) - HQ 14th	h Air Div SAC I	ntermediate;
HQ U2's, SR71, etc. 100th		
ATIS	273.5	
Tower	390.8 236.6 1	26.2
Ground	275.8	
Sacramento Approach	327.5 285.6 3	83.1 363.8
	353.7, 285.6 2	
	124.5 134.1 1	27.4 125.4
Sacramento Departure	327.5 125.4	
Stage III Radar	327.5 125.4(2	5 NM out)
Beale Command Post	311.0	
BERKELEY (Lawrence Berkeley Lak	b) - DOE (nuclea	ar R&D)
Defense Nuclear Agency & Sa	andia Labs at D	OE Lab.
Regional seismic test netwo	ork (earthquake	s). DOE
earth station for comm's (N	WESTAR).	
BORON AFS - JSS Radar		
CAMBRIA AFS - JSS Radar		
CAMP ROBERTS, Paso Robles - Majo	or communicatio	ns station
(Army). West coast entry po		
Pacific defense satellite of	comm. system li	nked to
Japan, Hawaii, Australia, 1	Phillipines & N	ORAD
	(No frequenci	es) ′
CASTLE AFB KC135's - missiles, i	interceptor squ	adron
CENTERVILLE BEACH, Ferndale (Nav		
system		

LISTENERS LOG cont'd

CHINA LAKE, Ridgecrest - Naval weapons center.

CHOLLAS HEIGHTS, San Diego - LF & HF fleet comm. center.

Inactive VLF transmitter for worldwide comm's. CONCORD - Naval weapons station NAB - Coronado HQ Navy surface forces, POC; SGAC command unit. DAVIS - HF transmitter of McClellan AFB supporting Giant Talk, Scope Signal III and Global Command and Control Systems DIXON - Naval radio transmitter facility (LF xm to PAC) EDWARDS AFB - AF rocket & propulsion lab. R & D of missiles & spacecraft. SAC bomber test site. 269.9 116.4 ATIS 307.2 133.65 127.8 KEDW Approach 318.1 236.6 120.7 Tower 390.1 121.8 Ground 290.3 133.65 126.1 Departure Stage 1 Radar 307.2 133.65 339.9 141.1 Army Aviation GEORGE AFB - 35th TFW 84th FIS 273.5 ATIS 269.2 133.15 134.1 Edwards Approach 348.4 118.35 -Tower 275.8 Ground 133.15 Edwards Departure 225.4 Clearance Deliv. 269.2 133.15 (25 NM out) Stage I Radar Command Post: RAYMOND G 381.3 HAWES AFS (Hinkley) - AF operated VLF/LF transmitter/ receiver. One of two sites in the Survivable Low Frequency Communications System (SLFCS). 1,260 ft. tower; receiver & antennas buried & protected. HONDA RIDGE - FAA long range radar IMPERIAL BEACH - Navy radio receiver facility KLAMATH AFS (Crescent City) - JSS Radar (FAA owned) LAGUNA PEAK (Pt. Mugu) - C&C site for Vandenberg AFB missiles NAS Lemore - HQ light attack wing, PAC 267.6 ATIS 6723 kHz SSB NAVY Lemore radio 279.2 286.0 134.1 Approach 318.8 124.1 Departure 340.2 360.2 126.2 Lemore Tower Ground 305.2 Expanded Radar Suc (40 NM out) 279.2 or 286.0 LINCOLN - HF receiver McClellan AFB (Giant Talk/Scope III & Global Command & Control Systems) LOS ANGELES - AFS HQ SPDCE Div. DOD. NAVSTAR (Satellite) joint program office LOS BANOS - OTH Radar (Over The Horizon) MARCH AFB - HQ 15th AF SAC alternate command post; 22nd air refueling, KC135 & KC10A tankers; NORAD ADW&CC, 26 NORAD Reg., 26th Air Div. Giant Talk/Scope III, receiver (xmtr at Mira Loma); Nat'l Emergency Airborn Command Post (NEACP) ground entry point 259.1 119.65 Ontario Approach 253.5 127.65 113.4(trans-Tower mit only) 335.8 Ground Ontario Departure 278.3 134.0 351.1 269.3 125.5 119.65 Stage III Radar AFRES Ops (452nd Aerial Refueling Wing) 252.1 Back-up on Skybird 311.0 MATHER AFB - BSD & KC135 Nuke aircraft. 940th Air Refueling Group (AFRES) (KE135 tankers) ATIS 270.1 259.1 372.8 363.8 340.9 Sacramento Approach 285.6 284.0 253.5 133.1 127.4 124.5 119.1 Tower 348.4 236.6 126.7 Ground 275.8 285.6 127.4 Sacramento Departure Command Post 321.0 311.0 AFRES Ops (DARR Control) 351.2 NG Ops (Spartan Control) 41.0 MHz FM Stage III Radar. (25 NM out) 285.6 127.4 McCLELLAN AFB Sacramento - Air Logistics Center; Early Warning Surveillance & Radar System; Strategic comm's including SLFCS & VLF and Green Pine; Global Command & Control Station, Giant Talk/Scope III station (sites at Davis & Lincoln); Defense meterological satellite program repair facility; standby dispersal base for B-52's from Mather AFB. McClellan Consolidated CD

269.9 ATIS 271.3 381.2 363.8 353.7 Sacramento Approach 340.9 320.1 285.6 284.0 253.5 127.4 128.6-128.25 124.5 285.6 127.4 Departure 369.2 236.6 124.6 Tower Ground 225.4 383.9 USCG Sacramento Air USCG COMSTA SF(AFSSB) 5696 8984 11201 3123 285.6 or 127.4 Stage III Radar (25 NM) 1600-0400: 18023, 15031 HF (RTTY clear/secure on these as well as voice 24 Hr: 11239, 8989 0400-1600: 6738, 4746 SSB) MIDDLETOWN - Coast Guard long range aids to navigation LORANC station & control site MILL VALLEY AFS - missile warning site; JSS radar MIRA LOMA - SAC transmitter site (Giant Talk/Scope III) NAS MOFFITT FIELD - Recon & patrol force 3rd fleet. TACAMO (Radio Relay Aircraft Fleet) MONTEREY - Fleet numerical oceanography center; provides DMSP & weather broadcast for Naval forces MT. LAGUNA AFS - JSS radar MT. PINOS - Microwave relay for cruise missile testing NAS NORTH ISLAND - HQ Naval Air Forces, PAC INC. ASW wing. San Diego Air Patrol & recon group; ASW ops; carrier group one. 283.0 ATIS 6723 kHz (SSB-HF) North Island Navy Radio 285.2 125.15 San Diego Approach 285.2 318.3 125.15 Departure 336.4 340.2 135.1 Tower 352.4 121.85 Ground North Island Ops 355.5 285.2 125.15 Stage II Radar (24 NM out) Clearance Delivery 356.8 NORTON AFB - Missile development 318.2 127.0 Ontario Approach 327.5 119.65 Departure 320.1 119.45 Tower 289.4 121.8 Ground Command Post: 349.4 130.65 (military contractors) Stage III Radar 269.3 318.2 259.1 295.7 351.1 119.65 127.0 134.0 135.4 or 125.5 OAKLAND NAVAL SUPPLY CENTER - Nuclear weapons supply center (Navy USMC & PAC Fleet) OWENS VALLEY AF GEOPHYSICS LAB - Very long baseline interferometry observatory PILLAR POINT, Half Moon Bay - Tracking radar, telemetry, & command & control site for missile launches from Vandenberg AFB. Provides side view of ICBM's to minimize flame attenuation of radar & telemetry signals PINION PEAK - Microwave relay (AFFTC & cruise missile testing) PT. ARENA AFS - JSS radar PT. ARGUELLO - Offshore Navy gunnery range used by SAC bombers. (Listen to discrete frequencies.)> PT. CABRILLO - CG LORAN-C monitor station PT. LOMA - Naval weapons station (submarine & ships in San Diego) MT. MUGU - Pacific Missile Test Center; DT&E of Naval & DOD weapons (Trident, MX, etc.); satellite monitoring control center. President Reagan uses Pt. Mugu to come to his California ranch (SAM 27000 or AF1) 277.2 125.55 ATIS 325.0 128.65 124.7 Mugu Approach 382.8 340.2 127.55 126.2 Navy Mugu Tower (discrete freq.) 339.4 118.10 Clearance Delivery 341.3(?)PMSU-PLEAD 13 PT. PINOS - CG LORAN-C PT. SUR - Navy Facility processing station for SOSUS PT. HUENEME - Naval ships weapons systems engineering (backscatter) RIMROCK LAKE, Alturas - Future receiver site for OTH radar SAN CLEMENTE ISLAND, NALF (Frederick Sherman Field) -Launch point to Tomahawk cruise missile; tracking radar supporting missile tests for Pt. Mugu; Sea Echo HF radar reasearch facility by the Naval Research Lab (HF) 6723 3109 kHz (USB) San Clemente Navy Radio

> 278.8 340.2 126.75 265.1 305.3 385.1 134.1

> > Con

127.05

www.americanradiohistory.com

377.8 (Fosdick)

Navy SCIS Tower

Radar

Page 30

LISTENERS LOG cont'd	
SAN DIEGO NAVAL STATION (32nd	ST) - Projetio floot
amphibian group: cubmarin	ne group five; ASW training
center	te group rive; ASW training
SAN FRANCISCO HQ FEMA (Federal	Finergency Mat Account)
Reg. IX; command control	at Santa Poon
SAN NICOLAS ISLAND - Navy SOSL	IS processing facility.
principal instrumentation	site supporting missile
launches from Pt. Mugu &	Vandenberg AFB Vnown ag
"The Inner Sea Test Range	e." It is the most heavily
instrumented area in the	world
SAN PEDRO HILL - JSS radar	world.
SANTA CRUZ ISLAND - Inst. site	for missile launch
SANTA ROSA - FEMA Region IX co	mmand center.
Underground Civil Defense Cent	er HF 7880 kHz CSB
Second Barter Berende Vent	KPA 67
Other frequencies	10493 20062 167.975(FM)
SANTA YNEZ PEAK - Large-apertu	re optical tracking output
supporting missile launch	es
SEAL BEACH - Naval weapons sto	rage (non-nuclear)
SIERRA ARMY DEPOT - Major west	Coast nuke weapons storage
STOCKTON NAVAL COMMUNICATIONS	STATION - HF fleet comm &
fleet satellite comm. sys	tem (FLTSATCOM) net control
station	
STYX - GWEN relay station (acti	ivated 1985)
SUNNYVALE AFS - Air Force sat.	control facility: control.
tracking & recon. of sate	llites from 7 locations;
DSCS III ops control, netw	work control center for
DSCS Pacific satellite, et	
TRAVIS AFB - HQ*22nd Air Force	(call Discard) MAC 307th
aerial refueling group KCI	135 tankers
ATIS,	116.4 271.8
Approach	371.2 119.9 126.6
Departure	395.8 119.9 126.6
Tower	255.9 120.75
Ground	289.4 121.8
Clearance Delivery	335.8 127.55
Command Post	349.4 141.9 130.65
MCAS TUSTIN, Santa Ana - Marine	
CH46 and CH53E heavy helic	
ATIS	384.3
Coast Approach	380.2 133.35
Departure	323.1 124.1
Marine Tustin Tower	340.2 344.2 126.2 41.95FM
Ground	380.8
Clearance Delivery	274.9
Orange Co. Tower	379.9
Marine El Toro Tower	271.7
Stage III Radar (APP con)	380.2 133.35
States and and and an end of the second s	

TUNE IN CANADA

Norman H. Schrein FOX MARKETING, INC., 4518 Taylorsville Rd., Dayton, OH 45424

. .

www.americanradiohistory.com

This month we are going to take a look into scanner frequencies in the Ottawa and Hamilton, Ontario, areas. First we begin with Ottawa:

FREQ. 42.060	CALL	IDENTIFICATION
	ХЈВ 62	OPP
166.680	XJC 283	Securet Provinciale du Quebec
171.210		п
41.820	XJD 48	RCMP
138.050		н
155.010	11	н
155.670	н	H
156.090	11	н
142.485	XJF 83	Ottawa P.D.
138.465	11	H
142.725		н
138.705		·
142.995	11	N
138.975	H	Н.
154.370	XJG 67	Ottawa F.D.
154.830	н	Ч
159.390	п.	и
153.830	XJH 495	Glouster Twp. F.D.
154.070	**	"
153.140	XJI 26	Ottawa Hydro Electric
153.470	11	н
169.110	XJJ 301	Nepan Twp. Engineering Dept.
142.335	XJJ 937	Nepan Township P.D.
138.315	11	n
130.313		

M							
M	CB, 29	Palms -	HO 7th	Marine	Amph	ibian Brigade & othe	* •
	Radio				1	22.1 R 114.2 T	15
-	MCB 29	Palms T	ower .			38.1	
	Ground				2	72.4	
	Radar_					81.7 362.3 124.7 (ca	11
TT.	ANDENDET				Be	earmat) 340.2 126.2	•
V/	Tost	KG AFB -	WSMC AI	r For	ce con	nmand; manages Wester	rn
	com	nand & c	ontrol d	of devi		ng, telemetry and ent & operational IC	
	(MX)	. Titan	II. Minu	iteman		ruise missile test.	BMS
	98,4	400 acres	s with 3	35 mil	es of	Pacific shoreline.	
	lst	SAC mis	sile cre	w. AF	satel	llite tracking facil	itv
	NAVS	STAR mast	ter cont	rol &	monit	or station.	,
	Approac					39.1 363.8 118.0	
	Departu	ire				24.3	
	Tower			1.1.1		26.2 124.95 111.8 T	
	Ground	I Radar	(25 M			75.8	
: ·	Command			out.)		39.1 118.0	
		Control (Pt. Are	uello) 32	21.0 311.0 Abnormal]	.0
		dar		,uciio		6.5 386.6 121.4	
		· · · ·				, , , , , , , , , , , , , , , , , , , ,	
	FERENCE		_				
1.	CALIFOR	RNIA Apr	il 198	5 arti	icle '	'Preparing for Nucl	ear
•	War, So	me Thing	s You O	ught t	o Kno	w." Pp. 69-75, 129.	
2.	DOD-Fli	p Public	ation I	FR sup	pleme	nt.	
5.	Miscel	laneou	s into	rmati	oni	n my own HF/VHF/	UHF
4	A recen	t iceno	accumul	Eoro	or da	ta from here and the	ere.
	Force c	ommands.	OI AIT	FOLC	e <u>mag</u>	azine showing the	Air
r					ы. 		
	NORTHER	N WEATH	ER BEACO	NS	MA	Mayo, YT	365
		of 60° I			0000	Yukatat, AK	385
91		ntribute			RR	Resolute, NWT	350
	Ron	Tull, Y	lukon		RWO	Kodiak, AK	394
-					FDV	Nome, AK	239
	LOCAT		-	KHz	FR	Ft. Resolution, NWT	
AC AE		r, AK		277	FS	Ft. Simpson, NWT	375
AK		hway, AK Salmon,		400	HHM	· ·	356
AN	0	k, AK	AK	400 359	ILI	Iliamna, AK Kenai, AK	239
BZ	P - Gole			371	MA	Mayo, YT	379 365
CB		hage Bay	, NWT	245	0000	Yukatat, AK	385
CD	Cold	Bay, AK		341 -	RR	Resolute, NWT	350
CM		orage, A		338	RWO	Kodiak, AK	394
CU		banks, A		349	WY	Wrigley, NWT	222
DA		taga, AK		209	XY	Whitehorse, YT	302
DB		on City, ash, YT	11	214 341	YCO YCS	Coppermine, NWT	372
EV		ik, NWT		254	103	Chesterfield Inlet, NWT	341
FD				239	YFY	Frobisher Bay, NWT	206
FR		Resoluti					
DO					YQH		248
FS		Simpson,		375	YQH YSY		
HH	M Kotze	ebue, AK		356	YSY ZF	Watson Lake, YT Sachs Harbour, NWT Yellowknife, NWT	248
HH IL:	M Kotze I Ilian	ebue, AK nna, AK		356 239	YSY ZF ZS	Watson Lake, YT Sachs Harbour, NWT Yellowknife, NWT Coral Harbour, NWT	248 321 356 362
HH IL: IW	M Kotze I Ilian W Kenai	ebue, AK nna, AK i, AK		356	YSY ZF	Watson Lake, YT Sachs Harbour, NWT Yellowknife, NWT	248 321 356
HH IL: IW 14	M Kotze I Ilian W Kenai 2.770	ebue, AK nna, AK i, AK "	17	356 239	YSY ZF ZS	Watson Lake, YT Sachs Harbour, NWT Yellowknife, NWT Coral Harbour, NWT	248 321 356 362
HH IL: IW 14 13	M Kotze I Ilian W Kenai 2.770 8.750	ebue, AK nna, AK i, AK "	11 11	356 239 379	YSY ZF ZS ZW	Watson Lake, YT Sachs Harbour, NWT Yellowknife, NWT Coral Harbour, NWT	248 321 356 362
HH IL: IW 14 13 14	M Kotze I Ilian W Kenai 2.770 8.750 2.230	ebue, AK nna, AK i, AK "	" " Ottaw	356 239	YSY ZF ZS ZW	Watson Lake, YT Sachs Harbour, NWT Yellowknife, NWT Coral Harbour, NWT	248 321 356 362
HH IL: IW 14 13 14 13	M Kotze I Ilian W Kenai 2.770 8.750 2.230 8.210	ebue, AK nna, AK i, AK " XJL 545	" " Ottaw	356 239 379 a P.D.	YSY ZF ZS ZW	Watson Lake, YT Sachs Harbour, NWT Yellowknife, NWT Coral Harbour, NWT	248 321 356 362
HH IL: IW 14 13 14 13 15	M Kotze I Iliam W Kenai 2.770 8.750 2.230 8.210 5.400	ebue, AK nna, AK i, AK " XJL 545	" " Ottaw	356 239 379	YSY ZF ZS ZW	Watson Lake, YT Sachs Harbour, NWT Yellowknife, NWT Coral Harbour, NWT	248 321 356 362
HH IL: IW 14 13 14 13 15 15	M Kotze I Ilian W Kenai 2.770 8.750 2.230 8.210	ebue, AK nna, AK i, AK " XJL 545 " XJM 715	U U U U U U U U U U U	356 239 379 a P.D. a P.D.	YSY ZF ZS ZW	Watson Lake, YT Sachs Harbour, NWT Yellowknife, NWT Coral Harbour, NWT	248 321 356 362
HH IL: IW 14 13 14 13 15 15 14 16	M Kotze I Ilian W Kenai 2.770 8.750 2.230 8.210 5.400 5.400 5.940 9.290 5.570	ebue, AK nna, AK i, AK " XJL 545 " XJM 715	" Ottaw " Ottaw " Skylin JJMP	356 239 379 a P.D. a P.D. ne Hot Innova	YSY ZF ZS ZW el	Watson Lake, YT Sachs Harbour, NWT Yellowknife, NWT Coral Harbour, NWT Teslin, YT	248 321 356 362
HH IL: IW 14 13 14 13 15 15 15 14 16 46	M Kotze I Ilian W Kenai 2.770 8.750 2.230 8.210 5.400 5.940 9.290 5.570 4.125	ebue, AK nna, AK i, AK " XJL 545 " XJM 715 " XKC 367 XKC 392 XKC 446	" Ottaw " Ottaw " Skylin JJMP Xerox	356 239 379 a P.D. a P.D. ne Hot Innova of Ca	YSY ZF ZS ZW el tion nada,	Watson Lake, YT Sachs Harbour, NWT Yellowknife, NWT Coral Harbour, NWT Teslin, YT Enterprises Ltd.	248 321 356 362
HH IL: IW 14 13 14 13 15 15 15 14 16 46 2	M Kotze I Ilian W Kenai 2.770 8.750 2.230 8.210 5.400 5.940 9.290 5.570 4.125 7.265	ebue, AK nna, AK i, AK " XJL 545 " XJM 715 " XKC 367 XKC 392 XKC 446 XKC 703	" Ottaw " Ottaw " Skylin JJMP Xerox Commo	356 239 379 a P.D. a P.D. ne Hot Innova of Ca nwealt	YSY ZF ZS ZW el tion nada, h Hol	Watson Lake, YT Sachs Harbour, NWT Yellowknife, NWT Coral Harbour, NWT Teslin, YT	248 321 356 362
HH IL: IWV 14 13 14 13 15 15 15 14 16 46 2 45	M Kotze I Iliam W Kenai 2.770 8.750 2.230 8.210 5.400 5.940 9.290 5.570 4.125 7.265 1.800	ebue, AK nna, AK i, AK " XJL 545 " XJM 715 " XKC 367 XKC 392 XKC 446 XKC 703 XKC 719	" Ottaw " Ottaw " Skylin JJMP Xerox Commo IBM Ca	356 239 379 a P.D. a P.D. ne Hot Innova of Ca	YSY ZF ZS ZW el tion nada, h Hol	Watson Lake, YT Sachs Harbour, NWT Yellowknife, NWT Coral Harbour, NWT Teslin, YT Enterprises Ltd.	248 321 356 362
HH IL: IWV 14 13 14 13 15 15 15 14 16 46 2 45 45	M Kotze I Iliam W Kenai 2.770 8.750 2.230 8.210 5.400 5.940 9.290 5.570 4.125 7.265 1.800 4.300	ebue, AK nna, AK i, AK " XJL 545 " XJM 715 " XKC 367 XKC 392 XKC 446 XKC 703 XKC 719	" Ottaw " Ottaw " Skylin JJMP Xerox Commo IBM Ca "	356 239 379 a P.D. a P.D. ne Hot Innova of Ca nwealt anada,	YSY ZF ZS ZW el tion nada, h Hol Ltd.	Watson Lake, YT Sachs Harbour, NWT Yellowknife, NWT Coral Harbour, NWT Teslin, YT Enterprises Ltd. iday Inns	248 321 356 362
HH IL: IWV 14 13 14 13 15 15 15 14 16 46 45 45 45 14	M Kotze I Iliam W Kenai 2.770 8.750 2.230 8.210 5.400 5.940 9.290 5.570 4.125 7.265 1.800 4.300 9.020	ebue, AK nna, AK i, AK " XJL 545 " XJM 715 " XKC 367 XKC 392 XKC 446 XKC 703 XKC 719 " XKC 727	" Ottaw " Ottaw " Skylin JJMP Xerox Commo IBM Ca " Dept.	356 239 379 a P.D. a P.D. a P.D. ne Hot Innova of Ca nwealt anada, of Ex	YSY ZF ZS ZW el tion nada, h Hol Ltd. terna	Watson Lake, YT Sachs Harbour, NWT Yellowknife, NWT Coral Harbour, NWT Teslin, YT Enterprises Ltd. iday Inns 1 Affairs	248 321 356 362
HH IL: IWV 14 13 14 13 15 15 15 14 16 46 2 45 45 14 2	M Kotze I Iliam W Kenai 2.770 8.750 2.230 8.210 5.400 5.940 9.290 5.570 4.125 7.265 1.800 4.300 9.020 7.235	ebue, AK nna, AK i, AK " XJL 545 " XJM 715 " XKC 367 XKC 392 XKC 446 XKC 703 XKC 719	" Ottaw " Ottaw " Skylin JJMP Xerox Commo IBM Ca " Dept. Nepan	356 239 379 a P.D. a P.D. a P.D. ne Hot Innova of Ca nwealt anada, of Ex Towns	YSY ZF ZS ZW el tion nada, h Hol Ltd. terna hip,	Watson Lake, YT Sachs Harbour, NWT Yellowknife, NWT Coral Harbour, NWT Teslin, YT Enterprises Ltd. iday Inns	248 321 356 362
HH IL: IWV 14 13 14 13 15 15 15 14 16 46 2 45 45 14 12 15	M Kotze I Iliam W Kenai 2.770 8.750 2.230 8.210 5.400 5.940 9.290 5.570 4.125 7.265 1.800 4.300 9.020	ebue, AK nna, AK i, AK " XJL 545 XJM 715 XKC 367 XKC 392 XKC 446 XKC 703 XKC 719 " XKC 727 XKC 741	" Ottaw " Ottaw " Skylin JJMP Xerox Commo IBM Ca " Dept. Nepan Nepan	356 239 379 a P.D. a P.D. a P.D. ne Hot Innova of Ca nwealt anada, of Ex Towns Twp.	YSY ZF ZS ZW el tion nada, h Hol Ltd. terna hip, F.D.	Watson Lake, YT Sachs Harbour, NWT Yellowknife, NWT Coral Harbour, NWT Teslin, YT Enterprises Ltd. iday Inns 1 Affairs Ontario	248 321 356 362
HH IL: IWV 14 13 14 13 15 15 15 14 16 46 2 45 45 14 2 15 30 2	M Kotze I Ilian W Kenai 2.770 8.750 2.230 8.210 5.400 5.940 9.290 5.570 4.125 7.265 1.800 4.300 9.020 7.235 4.280 0.420 7.245	ebue, AK nna, AK i, AK " XJL 545 XJM 715 XKC 367 XKC 392 XKC 446 XKC 703 XKC 719 " XKC 727 XKC 741	" Ottaw " Ottaw " Skylin JJMP Xerox Commo IBM Ca " " Dept. Nepan Nepan Ottawa	356 239 379 a P.D. a P.D. a P.D. ne Hot Innova of Ca nwealt anada, of Ex Towns	YSY ZF ZS ZW el tion nada, h Hol Ltd. terna hip, F.D. c Hosp	Watson Lake, YT Sachs Harbour, NWT Yellowknife, NWT Coral Harbour, NWT Teslin, YT Enterprises Ltd. iday Inns 1 Affairs Ontario pital	248 321 356 362
HH IL: IW 14 13 14 13 14 13 15 15 15 15 14 16 46 2 45 45 14 2 15 30 2 14 2	M Kotze I Ilian W Kenai 2.770 8.750 2.230 8.210 5.400 5.940 9.290 5.570 4.125 7.265 1.800 4.300 9.020 7.235 4.280 0.420 7.245 9.020	ebue, AK nna, AK i, AK " XJL 545 XJM 715 XKC 367 XKC 392 XKC 446 XKC 703 XKC 719 XKC 727 XKC 727 XKC 741 " XKD 25 XKD 523 XKD 524	" Ottaw " Ottaw " Skylin JJMP Xerox Commo IBM C " Dept. Nepan Nepan Ottaw Inn of Queens	356 239 379 a P.D. a P.D. a P.D. ne Hot Innova of Ca nwealt anada, of Ex Towns Twp. a Civi n the Sway C	YSY ZF ZS ZW el tion nada, h Hol Ltd. terna hip, F.D. c Hosy Provid arlet	Watson Lake, YT Sachs Harbour, NWT Yellowknife, NWT Coral Harbour, NWT Teslin, YT Enterprises Ltd. iday Inns 1 Affairs Ontario pital dence on Hospital	248 321 356 362
HH IL: IWV 14 13 14 13 14 13 15 15 15 14 16 46 2 45 45 45 14 2 15 30 2 14 2 15 30 2	M Kotze I Ilian W Kenai 2.770 8.750 2.230 8.210 5.400 5.940 9.290 5.570 4.125 7.265 1.800 4.300 9.020 7.235 4.280 0.420 7.245 9.020 9.290	ebue, AK nna, AK i, AK " XJL 545 " XJM 715 " XKC 367 XKC 392 XKC 446 XKC 703 XKC 719 " XKC 727 XKC 727 XKC 741 " XKD 25 XKD 523 XKD 524 XKD 528	" Ottaw " Ottaw " Skylin JJMP Xerox Commo IBM Ca " Dept. Nepan Nepan Ottawa Inn of Queens Carle	356 239 379 a P.D. a P.D. a P.D. ne Hot Innova of Ca nwealt anada, of Ex Towns Twp. a Civi n the Sway C ton To	YSY ZF ZS ZW	Watson Lake, YT Sachs Harbour, NWT Yellowknife, NWT Coral Harbour, NWT Teslin, YT Enterprises Ltd. iday Inns 1 Affairs Ontario pital dence on Hospital Hotel, Ltd.	248 321 356 362
HH IL: IWV 14 13 14 13 14 13 15 15 15 15 14 16 46 2 45 45 45 14 2 15 30 2 14 2 15 30 2 14 2 14 2 15 30 14 14 15 15 15 15 15 15 15 15 16 16 16 16 16 16 16 16 16 16 16 16 16	M Kotze I Ilian W Kenai 2.770 8.750 2.230 8.210 5.400 5.940 9.290 5.570 4.125 7.265 1.800 4.300 9.020 7.235 4.280 0.420 7.235 4.280 0.420 7.245 9.020 9.290 9.290	ebue, AK ana, AK i, AK " XJL 545 XJM 715 XKC 367 XKC 392 XKC 446 XKC 703 XKC 719 " XKC 727 XKC 741 " XKD 25 XKD 523 XKD 524 XKD 528 XKD 528 XKD 722	" Ottaw " Ottaw " Skylin JJMP Xerox Commo IBM Ca " Dept. Nepan Nepan Ottawa Inn of Queens Carle Arron	356 239 379 a P.D. a P.D. a P.D. ne Hot Innova of Ca nwealt anada, of Ex Towns Twp. a Civi n the Sway C ton To , Stan	YSY ZF ZS ZW el tion nada, h Hol Ltd. terna hip, F.D. c Hosp Provid arlet wers h ley An	Watson Lake, YT Sachs Harbour, NWT Yellowknife, NWT Coral Harbour, NWT Teslin, YT Enterprises Ltd. iday Inns 1 Affairs Ontario pital dence on Hospital Hotel, Ltd. rnold	248 321 356 362
HH IL: IWV 14 13 14 13 15 15 15 15 14 16 46 45 45 45 14 2 15 30 2 14 9 14 9 14 9 14 9 14 9 14 9 14 9 14	M Kotze I Iliam Kenai 2.770 8.750 2.230 8.210 5.400 5.940 9.290 5.570 4.125 7.265 1.800 4.125 7.265 1.800 4.300 9.020 7.235 4.280 0.420 7.245 9.020 9.290 9.260 5.240	ebue, AK nna, AK i, AK " XJL 545 XJM 715 XKC 367 XKC 392 XKC 446 XKC 703 XKC 719 " XKC 727 XKC 727 XKC 741 " XKD 25 XKD 523 XKD 524 XKD 528 XKD 522 XKD 722 XKD 724	" Ottaw " Ottaw " Skylii JJMP Xerox Commo IBM C " Dept. Nepan Nepan Ottawa Inn of Queens Carle Arron Time (356 239 379 a P.D. a P.D. a P.D. ne Hot Innova of Ca nwealt anada, of Ex Towns Twp. a Civi n the Sway C ton To , Stan	YSY ZF ZS ZW el tion nada, h Hol Ltd. terna hip, F.D. c Hosp Provid arlet wers h ley An	Watson Lake, YT Sachs Harbour, NWT Yellowknife, NWT Coral Harbour, NWT Teslin, YT Enterprises Ltd. iday Inns 1 Affairs Ontario pital dence on Hospital Hotel, Ltd.	248 321 356 362
HH IL: IWV 14 13 14 13 15 15 15 15 14 16 46 45 45 45 14 2 15 30 2 14 14 2 15 30 2 14 2 14 3 14 14 13 15 15 15 15 15 14 14 13 15 15 15 15 15 14 14 13 15 15 15 15 15 15 14 14 16 16 16 16 16 16 16 16 16 16 16 16 16	M Kotze I Iliam Kenai 2.770 8.750 2.230 8.210 5.400 5.940 9.290 5.570 4.125 7.265 1.800 4.125 7.265 1.800 4.125 7.265 1.800 4.125 7.265 1.800 4.125 7.265 1.800 4.200 7.235 4.280 0.420 7.245 9.020 9.290 9.290 9.260 5.240 4.262	ebue, AK nna, AK i, AK XJL 545 XJM 715 XKC 367 XKC 392 XKC 446 XKC 703 XKC 719 XKC 727 XKC 727 XKC 741 XKD 25 XKD 523 XKD 524 XKD 528 XKD 522 XKD 722 XKD 724	" Ottaw " Ottaw " Skylin JJMP Xerox Commo IBM Ca " Dept. Nepan Nepan Ottawa Inn of Queens Carle Arron	356 239 379 a P.D. a P.D. a P.D. ne Hot Innova of Ca nwealt anada, of Ex Towns Twp. a Civi n the Sway C ton To , Stan	YSY ZF ZS ZW el tion nada, h Hol Ltd. terna hip, F.D. c Hosp Provid arlet wers h ley An	Watson Lake, YT Sachs Harbour, NWT Yellowknife, NWT Coral Harbour, NWT Teslin, YT Enterprises Ltd. iday Inns 1 Affairs Ontario pital dence on Hospital Hotel, Ltd. rnold	248 321 356 362
HH IL: IW 14 13 14 13 14 13 15 15 15 15 14 16 46 2 45 45 14 2 15 30 2 14 2 15 30 2 14 2 15 30 2 14 2 14 14 13 15 15 15 15 15 14 14 13 15 15 15 15 15 14 14 13 15 15 15 15 15 15 14 14 13 15 15 15 15 15 15 14 16 16 16 16 16 16 16 16 16 16 16 16 16	M Kotze I Iliam Kenai 2.770 8.750 2.230 8.210 5.400 5.940 9.290 5.570 4.125 7.265 1.800 4.125 7.265 1.800 4.300 9.020 7.235 4.280 0.420 7.245 9.020 9.290 9.260 5.240	ebue, AK nna, AK i, AK " XJL 545 XJM 715 XKC 367 XKC 392 XKC 446 XKC 703 XKC 719 " XKC 727 XKC 727 XKC 741 " XKD 25 XKD 523 XKD 524 XKD 528 XKD 522 XKD 722 XKD 724	" Ottaw " Ottaw " Skylii JJMP Xerox Commo IBM Ca " Dept. Nepan Ottawa Inn of Queens Carle Arron Time C	356 239 379 a P.D. a P.D. a P.D. ne Hot Innova of Ca nwealt anada, of Ex Towns Twp. a Civi n the Sway C ton To , Stan	YSY ZF ZS ZW el tion nada, h Hol Ltd. terna hip, F.D. c Hosp Provid arlet wers h ley An	Watson Lake, YT Sachs Harbour, NWT Yellowknife, NWT Coral Harbour, NWT Teslin, YT Enterprises Ltd. iday Inns 1 Affairs Ontario pital dence on Hospital Hotel, Ltd. rnold	248 321 356 362

After quite a while in limbo, work has once again begun on researching frequencies for a future "Scanner Radio Listings" for the Toronto area. Part of the project was looking up frequencies for the Hamilton area. Follow-

.

TUNE IN CANADA cont'd


ing are a few of the frequencies identified in that area.

31.420	XKC 24	St. Joseph's Hospital
49.500	XOH 530	Ontario Hydro
123.000	VYY 54	Hamilton Flying Club
142.485	XJF 359	Hamilton P.D.
138.465		"
140.730	XJL 23	RCMP
139.980	"	"
143.235	XMJ 430	Ministry of Correctional Services
153.650	VCY 488	Hamilton Street Railway Co.
148.585		"
149.080	VGA 245	Department of Communications
149.770	XKE 941	Bell Canada
153.500	XNB 738	Mcmaster University
155.670	XNH 662	Hamilton Harbour Commission
155.700	**	"
162.210	XNC 219	Hamilton S.P.C.A.
411.812	XMJ 232	Ontario Dept. of Immigration
416.812		
463.575	XNB 78	
468.575	"	"
464.687	"	Hamilton General Hospital

Finally, let's take a look at some information from the DOC's "Table of Frequency Allocations."

FREQUENCIES	ITU ALLOCATION TO SERVICES (Region 1,2,3)	CANADIAN ALLOCATION TABLE
27.500-28.000	Meteorological Aids, Fixed, Mobile	Mobile, Fixed
28.000-29.700	Amateur, Amateur Satellite	Amateur, Amateur Satellite
29.700-30.005	Fixed, Mobile	Mobile, Fixed
30.005-30.010	Space Operation (satellite identifica- tion), Fixed, Mobile, Space research	Mobile, Space Research, Fixed
30.010-37.500	Fixed, Mobile	Mobile, Fixed
37.500-38.250	Fixed, Mobile, Radio Astronomy	Mobile, Fixed, Radio Astronomy

That's it for this time. Next column will once again concentrate on frequencies below 30.000 MHz. Until then--Good Monitoring.



C. W. ELLIS 13 PUBLIC AVENUE MONTROSE, PA 18801

A PC TO RECEIVER LINK

PART I

"Handy" is one key word to describe a communications receiver controlled by a personal computer. And before you get the idea that "Well, my little Keystuck IV isn't capable of controlling a receiver," let's take a look at what the job might entail.

Imagine a servant that you could instruct to monitor a given band for three hours, then move to another band, monitor for an hour.

and then move again. Sounds like a servant that might get tired quickly. If that servant happened to be your personal computer, you wouldn't need to worry about it getting tired.

Your computer, with the proper interface, could take full control of a scanner, for example. You would have to have some technical knowhow to make such a connection, but the job is not impossible. In fact, there are kits on the market now that will attach a communications receiver to a variety of home computers and allow the computer to display the received Morse, RTTY (teletype) or ASCII (computer) codes.

What is needed is a connection from the computer to the receiver in such a manner that the computer can actually control the receiver. Try to envision the steps that you go through when you are setting up a scanner to sweep a given portion of the spectrum to see if you can spot any

transmissions.

First you enter the start frequency, then the stop frequency (or low and high limits as some are called); then you start the search or sweep mode. The receiver then scans from the low limit selected through the band until the high limit is reached.

If a transmission is detected, the receiver is stopped, the transmission is heard, and the frequency displayed. From this point on, receiver operation varies among models. Some just resume scanning when the transmission ends; others remain stopped. Some will store the frequency and resume scanning.

How convenient it would be if your computer would log the frequency, time and date stamp it, store it for later recall, and then restart the scan. Later, the computer could change the portion of the spectrum to be scanned. All of this could be done for you and you wouldn't even need to be present for it to happen!

With a cassette recorder attached, the remote control could be actuated by either the computer or the receiver, the audio recorded for later playback, and stations identified and correlated to the frequency log.

So how do we approach such a hookup? First, look at the schematic of the receiver. Note how the various functions are accomplished. For example, is a normally open switch used to pull an IC pin to ground or a voltage to start the scan? Is the keyboard a matrix switch? The luckiest configuration you could run across is a TTL (digital) control section.

The receiver I am contemplating taking a hatchet to is a Bearcat 210. This receiver's keyboard is probably a fine example of the world's hardest to convert.

The seven-segment display outputs consist of a pulse train. Each segment output is turned on in sequence to enable one of the seven segments in a digit.

When not actively displaying a digit, the seven segment outputs can be tied to key inputs on the microprocessor chip to tell the micro which key was depressed. For instance, the ENTER key might tie segment 5 to key input line 3. This would be decoded by the microprocessor as the ENTER key.

That is a simple solution, since seven segment lines times four key input lines results in 28 differ-

www.americanradiohistory.com

Page 31 ent key inputs, and the keyboard requires only 20.

So, how do I interface to such a keyboard? The solution took a while, but resulted in ordering some digitally controlled analog switches. These devices look like op amps with a digital on/off line.

I hook one in parallel with the individual key I want the computer to push, letting the computer apply a digital signal for a portion of a second to the digital gate line. This causes the input to the switch to appear on the output, just as if I pushed the switch. The result is the same. It works just like a relay, except smaller, and it is actuated by a digital signal.

If I install one of these analog switches everywhere I have a mechanical switch, I can cause the computer to press any switch in any sequence. This solves the problem of the computer being able to "press" the keyboard. Once the computer can do this, it can enter any frequency, press the enter key, etc. In short, the computer can enter anything you could manually.

Now the only thing left to do is figure a way to let. the computer know when a transmission is detected and then pass the frequency of the detected transmission to the computer. Normally, the scanner will lockup on the frequency being received and display the frequency being received in the scanner display.

So all we have to do is convert the disply signals into a digital form that can be transmitted to the computer. I am currently looking into some converter chips that will recognize when a display segment is activated and output a digital signal.

Since the difference between an activated segment and a non-activated segment is about 0.8 volts and is not referenced to ground, converting such a signal to a digital level can be tricky.

With the receiver wired to receive digital signals to push keys and pass frequencies to the computer, all that remains is to add a small amount of TTL logic to defeat the circuitry just added.

This circuitry is wired to a toggle switch that allows normal receiver operation and, at the flip of the switch, enables the computer to take over the operation of the receiver.

All of the circuitry is constructed on one circuit Con

Page 32 BITS cont'd

board which is added to the receiver and fitted with the appropriate multi-pin connector. Sometimes finding a place for the added board is a challenge in itself!

The above description of receiver modification is very general in nature and is intended only to outline the steps needed to do a conversion. I cannot give detailed information in this column because there are many home computer models in use and many receivers of various brands.

The easier models are the earlier solid state receivers and, of course, most home computers use the TTL (digital) signals on the interface. This interface is referred to by many names.

On a Commodore VIC-20 it is called the user port. On an IBM PC it can be a parallel port, a serial port, or a game adapter card, to name a few. The VIC-20 also supports an RS-232 cartridge. There are as many adapters for as many computer models as there are fish in the ocean.

In most cases, however, if a device to be controlled can be set up for TTL level input and output for the required function, half the battle is won. Most computers can be made to handle such an interface.

Next month we will take a look at the other end of the hookup and see what a typical computer port looks like. Later, perhaps, we might even take a look at a control program, how the logging might be achieved, and so forth.

Should anyone have a question on this or any other BITS column, I will

VHF SKIP from p.12

radio astronomy, and no base or mobile operations will be assigned to these band segments. If you hear Spanish on any of these frequencies, it won't be coming from Argentina or Uruguay.)

38.03 National Research Council, Experimental Station; 500 watts, AM emissions; VE9 BAS; Churchill, Manitoba

I'm not sure what sort of experimental station this is. Maybe some of our Canadian readers will shed some light on this high powered operation.

The National Research Council is also in charge of radio astronomy assignments for Canada. I wonder if the experimental station at Churchill could be an observatory involved in radar astronomy, beaming strong signals at objects

try to answer if possible. Please do not ask me to do a complete design or conversion as the time alone would make it impossible. I will try to answer any technical question, provided it is accompanied by a stamped self-addressed envelope.

Ernie Rice of Hamilton, Ohio, surrounds himself with vintage gear including a Bearcat 210XL, Radio Shack DX160, CB SSB rig, CR2021 receiver, GE World Monit.or, Grove TUN-3 MiniTuner, surplus BC-342 receivers, and his TI 99/4A computer to log his intercepts.

Neal Perdue of Falkville, Alabama, has his very own "radio shack."



within our solar system, then switching off the power and listening for the echo. Details about meteors, moons, planets and gas clouds can be gained, details which visual astronomy cannot provide.

Oddly enough, the sun has proven the most difficult target for radar astronomy. It produces intense radio noise over a wide range of frequencies and the solar atmosphere is highly ionized, thus reflecting most radar beams before they can penetrate to the solar surface.

- 38.08 Thibodeau-Finch Express, Ltd; 22 mobiles and base, 50 watts, X00516; Montreal, Quebec; both French and English languages used
- 38.08 McMullens Refrigeration and Heating, Ltd; 5 mobiles and base, 50 watts, XOX254; Red Deer, Alberta (Note: The frequencie 38.08 is also monitored at Ft. Davis, TX, for radio astronomy observations.)
- 38.10 National Veterinary Clinic, Ltd; 2 mobiles and base, 100 watts, XOW544; Nanton, Alberta
- 38.10 U.S. military, Ft. Drum, Watertown, NY;

mobile and occasionally base units on range are heard; wideband FM.

- 38.15 U.S. military, mobile units heard loading and unloading materials; location unknown; wideband FM.
- 38.20 Allen Carduner; 3 mobiles, 5 watts; Swiftcurrent, Saskatchewan
- 38.22 Department of Commerce; some telemetry reported in the past; a base/mobile operation at Rockville, MD, KCU 727, is licensed for 5 watts.
- 38.22 Department of Health and Human Services; 1 watt paging

AMATEUR RADIO ASTRONOMY

There are several radio sources the amateur radio astronomer can monitor with only a minimum of equipment.

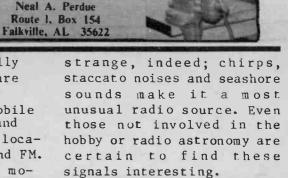
JUPITER

www.americanradiohistory.com

listening to Jupiter have to do with VHF skip? Not much, but it certainly is long distance propagation!

Jupiter emits powerful bursts of radio waves from about 10 to 38 MHz, but mainly between 18 to 21 MHz. Emissions usually take place on several frequencies at once.

Through a loudspeaker, the Jovian broadcasts sound



MONITORING POST

The emissions are less intense during the sunspot maximum, indicating that the Jovian ionosphere becomes more ionized and so reflects the radio emissions back to the planet's surface. This makes the next few years the best time to monitor these signals, since we are now in the low point of the 21st solar cycle.

The Jovian moon Io also enhances these radio emissions as it passes through Jupiter's "Van Allen" radiation belts once every seven days.

The origin of the radio source is unknown, but What, you may ask, does it appears to be coming from an area less than onethirtieth (1/30) of the visible disk of Jupiter; therefore, signal intensities vary roughly with Jupiter's ten-hour rotation rate.

> If you don't hear the Jovian emissions the first time you try wait a couple days and try again. It may be that the radio source is Cop

on the far side of the planet. To monitor these Jovian broadcasts, point your antenna skyward toward the signal source.

Jupiter follows the same general path across the sky as the sun and at night it is one of the brightest objects in the sky. Refer to astronomy periodicals for the position of Jupiter on any given day or night.

THE SUN

Many DX'ers are aware of the 2800 MHz solar flux numbers recorded at Ottawa, Canada, and the significance they play in predicting F_2 skip openings. But the sun produces radio emissions over a wide range of frequencies, thus allowing the amateur astronomer to record sunspot activity and the progress of solar flares with very simple equipment.

Sunspots produce Type 1 radio bursts, short-lived intense pips lasting only a fraction of a second. When a series of these occurs over a period of hours or days it is called a noise storm and is very easy to monitor over a wide range of frequencies.

Occasionally, solar flares occur on the surface of the sun, mostly at sunspot maximum. These solar explosions shoot clouds of particles upward into the outer atmosphere of the sun, the corona, generating radio waves of successively longer wavelengths (see figure 1.)

As these expelled particles move through the layers of the corona, they disturb the electrons in that region in such a way as to cause the electrons to oscillate at a rate determined by the density of the region. Since the density of the sun's atmosphere decreases with distance from the surface, progressively lower frequencies are generated.

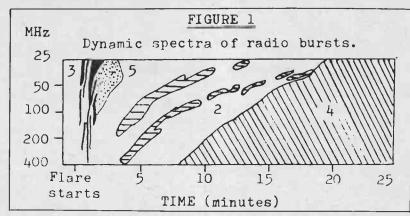
Type 3 radio bursts are produced at the commencement of most flares and occur as a series of spikes, each lasting a few seconds.

Type 5 bursts occur next and last much longer than the Type 3.

Type 2 bursts last even longer, usually five to thirty minutes.

Type 4 radio bursts occur after the maximum of the flare and cover frequencies from microwave to HF.

(Note: The numbering of these bursts was derived from the order in which they were originally discovered and have no other significance.)



such antennas are quite

large. Several yagis, quads

or circular quads can be

stacked to form an array of

sources like the sun or

Jupiter, simple directional

antennas such as the single

element circular quad can be

lar element one wave length

in circumference, mounted

1/4 wavelength from the

reflector. For frequencies

below 100 MHz, the loop can

be made from any sort of

metal tubing between 3/8 to

3/4 inches in diameter. The

reflector is made of screen

wire, aluminum foil or sheet

metal. Reflector dimensions

tions, impedance matching of

the antenna to the feed line

is not critical. The actual

impedance of the antenna is

200 ohms. Fifty or 75 ohm

coax may be used, and 300

ohm twin lead is even

better. A standard TV balun

transformer between the

antenna and coax will pro-

antenna is quite large. It.

may be better to use a 1/2

or 1/4 wave element mounted

1/8 or 1/16 wave away from

theoreflector, respectively.

The reflector can also be

reduced accordingly, from

1/2 wave to 1/4 or 1/8 wave,

built in photo B is 1/2 wave

at 38 MHz. The element has a

circumference of 12-1/2

feet, and is adjusted for a

velocity factor of 97%. The

element is mounted 39 inches

antenna is also resonant at

19 MHz (1/4 wave) and is

from the reflector.

The circular quad I

Coincidentally, this

At low frequencies this

vide best matching.

respectively.

For monitoring applica-

are 1/2 wave by 1/2 wave.

For strong radio

It consists of a circu-

adequate gain.

used (see photo B).

OTHER RADIO SOURCES

Other radio sources with emissions in and around the 38 MHz band include Cassiopeia A (Tycho's Star) and Taurus A (the Crab Nebula). Both are supernova remnants--stars which exploded.

Cygnus A is an exploding galaxy called a radio galaxy because of the intense radio emissions occuring in two lobes around its center. Cygnus A is a strong radio source even though it's over 550 million light years (3 quintillion miles) away!

Galactic radio noise from the Milky Way is easily monitored by pointing the antenna toward its center, known as Sagittarius A.


Detection of radio emissions from the Milky Way might be said to have marked the beginning of radio astronomy. In 1932, Karl Jansky, a Bell Telephone Laboratory technician, found that an increase in his receiver noise occurred when he pointed his antenna toward the Milky Way. Jansky was also the first to detect radio emissions from the sun (see photo A).

RECE IVERS

Receivers used for amateur radio astronomy can be off-the-shelf short-wave radios and scanners with AM ability. A sensitivity of at least 1 microvolt is considered necessary, easily met by most of today's radios. Preamps can be used for receivers with poor sensitivity.

ANTENNAS

For the "serious" amateur radio astronomer, the antenna used should have a minimum of 10 dB gain. At frequencies below 100 MHz



Bell Laboratories) Frequency range, 15-30 MHz

76 MHz which is very close to the 73-74.6 MHz radio astronomy band!

For details on how to add director elements to this antenna for increased gain, see Reference 7.




Photo B KEEP LOOKING UP!

For the serious amateur radio astronomer, there are new discoveries to be made! Much of the sky is still "unmapped" at certain frequencies, usually because professional observatories don't have the time or equipment to do it all.

For those who are patient and hardworking, there is a very real chance of finding new radio sources in the depths of our universe! "Space, the final frontier."

NEXT MONTH: Back to earth! I've discovered several more German language VHF channels in use and another <u>pirate</u> taxi cab operation in New York--Spanish, no less! And several Canadian fishing fleet channels have been netted; speech inversion scrambling is used on some of the frequencies.

Sporadic E ionization should be very intense and widespread in July. Set your scanner on "search" and reel in the catches. See you next month!

REFERENCES

- 1.Radio Astronomy for the Amateur, by Dave Heiserman
- 2. Introduction to Radio
- Astronomy, by John Potter Shields
- 3.Radio Universe, Second Edition, by J.S. Hey
- 4. The Invisible Universe, by Gerrit L. Verschuur
- 5.Our Changing Universe, The New Astronomy, by John Gribbin
- 6.The Evolution of Radio Astronomy, by J.S. Hey
- 7.VHF Antenna Handbook, edited by Alex Barvicks, a
 - 73 publication.

TECHNICAL TOPICS by Bob Grove

Q I just heard on the radio today that a bill is under consideration in California declaring cellular telephone conversations "private" and making it illegal to listen to their conversations. The bill also makes it illegal to manufacture, sell or buy equipment capable of receiving cellular telephone frequencies!

What can be done or is being done on our behalf? What privileges are next? (John R. Freeman, Rancho Palos Verdes, CA)

A Although I am not experienced in law, I do believe that such a bill is doomed. First, it would appear to be in violation of the new section 705 (the Goldwater Amendment--formerly 605) of the 1934 Communications Act.

Secondly, state laws are not allowed to take precedence over federal laws which presently allow the monitoring of any communications.

Q I have a Bearcat 160 scanner which just isn't loud enough to be heard in the next room. Is there a simple modification to make it louder?

A Generally speaking, it is inadvisable to change circuit components which increase power levels of receivers; this can cause them to run above their ratings and self destruct.

It is a better idea to add an extension speaker. This could be on a long cord to the adjacent room if

HELPFUL HINTS

Extension Speakers Help

A note from MT reader Terry Harbough prompted this hint to MT readers. Generally, the speakers built into short-wave and scanner radios are not of the highest quality. They commonly have a tinny sound which frequently degrades into distortion as the audio level is raised to overcome background noise.

Nowhere is the problem more acute than in mobile situations, and if a handheld scanner is the radio in question, the condition is often unbearable.

The fix is simple: Acquire an extension speaker from Radio Shack or the electronics department of a discount store and, with an appropriate plug (usually a 1/8"--35 mm.--earphone plug) hook it to the radio's external speaker jack which necessary, but a large, enclosed speaker should add considerable audio clout!

Q What is "Trenton Military"? I have heard weather reports from them on 6755 (AM) and 6753 (USB) kHz at 30 minutes after the hour. (Don Hoos, Evanston, IL)

A Trenton, Ontario, is home for many Canadian Air Force operations; their regular broadcast of flight weather conditions is intended for aircraft in flight.

VOLMET (A French acronym) means "flight weather," and it's commonly used by civilian and military agencies around the globe. A comprehensive list of these frequencies can be found in Grove's Shortwave Directory.

My Regency HX1000 hand-0 held scanner works great except for one problem: When turned on again after charging, it reads 1.233 and emits a steady whistle. I can reset it with the lower switch, but it will eventually give me a problem again. Regency fixed it once, but does anyone have any suggestions? I also have a bad hum on 460.500 when it is in the charger. (A.C. Hall, Jr.; Wake Forest, NC)

A Since neither problem is normal you should get back to Regency for warranty reservice immediately. Microprocessors are complex integrated circuits and are common failure points in programmable scanners.

was provided for Phis eventuality.

In a vehicle this speaker may be placed near the driver's head, above the corner of the windshield, for example, for greatest efficiency. You will be surprised at just how much reserve sound is waiting to be unleashed!

More On The R71A Frequency Extension

....

In an article by Bob Parnass (April '85 MT) a simple series of commands was detailed to get the ICOM R71A receiver to tune below 100 kHz. In that procedure, however, only upward tuning from 0 kHz could be accommodated; an attempt to tune downward would immediately revert the receiver back to its normal range.

Now MT reader Herman Plew has a fix for that. The procedure is as follows: l.Switch power on; select USB mode; Press VFO/M to M-CH; rotate MEMORY-CH switch to channel 1 or 2; set TS to slow speed.

2. With left hand on tuning dial and right hand on MEMORY-CH switch, rapidly jiggle memory switch between channels 1 and 2 while simultaneously jiggling tuning dial back and forth; stop when 0.000.0 display shows and whistle is heard from speaker (heterodyne from 1.5 kHz USB).

3.Press WRITE, M-VFO, then VFO/M to display VFO.

4.Rotate manual tuning dial upwards in frequency (clockwise) and press SCAN to reverse autotune direction downward in frequency.

If you accidentally turn the tuning knob counterclockwise 29.999.9 will appear; simply press M-VFO to restore 0.000.0.

The downward SCAN sequence may be stopped at any time either by pressing the SCAN button again or by moving the tuning dial.

Any frequency tuned may be placed into memory by rotating the MEMORY-CH switch to the desired channel and pressing "WRITE."

ACC Looking For Surplus Gear?

Although progress in electronics has left much military surplus equipment-once revered--high and dry, many hobbyists still enjoy tinkering with radio and electronic equipment obsoleted by the military.

An illustrated catalog for \$2 is available from the Davilyn Coporation, 13406 Saticoy St., Dept. MT., North Hollywood, CA 91605-3475. A free illustrated catalog is available from Fair Radio Sales, P.O. Box 1105, Dept. MT., Lima, OH 45802.

Free Color Spectrum Chart scrub oak and sand of Long

We commonly receive requests for a wall chart showing the primary users of the spectrum. Until MT produces a chart of its own, we like to direct inquiries to similar charts already on the market.

Recently, we received the 1985 Land Mobile Frequency Chart from International Thomson Communications Company, P.O. Box 5208 TA, Dept. MT, Denver, Colorado 80217-85208.

The full-color wall chart measures approximately 32" x 20" and shows VHF/UHF land mobile allocations in the 25-54, 150-216, 450-470, and 614-960 MHz ranges.

Although there is no

charge for the chart, we would recommend that you enclose \$.37 in postage as a courtesy.

SCA Kits Available

Previous articles MT has presented on monitoring subsidiary carrier authorization (SCA) services on the FM broadcast band have always brought inquiries from interested readers and experimenters as to where adaptors might be found.

We are aware of at least one source, FM ATLAS (Dept. MT, Adolph, MN 55701-0024); send for their catalog of kits, wired units and even FM radios which owner Bruce Elving makes available to his customers.



Anyone who investigates DX antennas for any length of time is sure to hear of the famous "Beverage," or "wave" antenna. In the 1920s and '30s this antenna was popular for its ability to dig transoceanic signals out of the static and other interference. L. J. Chu, writing in 1962, tells us that: "The most significant discovery of the capability of the wave antenna was made by Beverage. With a no. 14 rubber-covered wire, six miles long, laid in the Island, he observed a significant increase in the signal-to-noise ratio from Europe..."1

Paul Godley used a wave antenna in the well-known first transatlantic amateur radio contact. This was one of the feats which first showed the value of the short-wave bands. Prior to Godley's feat, the short waves were thought to be useless for any serious communication and had been "given" to the amateurs.²

The DXing capabilities of this antenna are so extraordinary that it was used by both the United States and her enemies in the second world war to

EX. WORKSHOP cont'd

"eavesdrop" across the oceans. German intelligence agencies used it to monitor U.S. east coast medium wave stations, and the U.S. used it in Hawaii and Guam to monitor low-powered Japanese broadcast stations, thus keeping informed of that country's internal affairs.³

The most extensive use of Beverage antennas was in . an array of four units for overseas reception on the first transatlantic radiotelephone system operating at 50 and 60 kHz."4

This antenna has had a very productive history indeed!

The Beverage is still used today, by those who have the necessary minimum half-wavelength span to run it at 'its moderate three-totwelve feet (one-to-four meters) above the ground. Actually, you can even lay it directly on the ground with some loss of signal and still have a very usable, highly directional antenna.

Although the Beverage antenna has less gain that an ordinary dipole or a ground-plane antenna, it has a high degree of directionality which gives it such a good signal-to-noise ratio. With the signals from the preferred direction brought above the noise level, this antenna can routinely outperform many higher-gain antennas.

The Beverage is primarily a receiving antenna and is seldom used for transmitting where its high directionality does not. compensate for its very low gain. Its main application nowadays seems to be in the area of broadcast band DXing, although serious amateur radio operators sometimes use a Beverage for their long-haul contacts on the lower frequency shortwave bands. I would suppose that it is still occasionally used in commercial installations for-some receiving applications also. Perhaps you'd like to

give a Beverage a try but feel that you don't have the necessary real estate; well, you don't need the six-mile path which Beverage used for his first antenna! A functional wave antenna can be constructed with a length as short as one-half wavelength at your operating frequency. Of course, the longer the better, up to perhaps three wavelengths long.

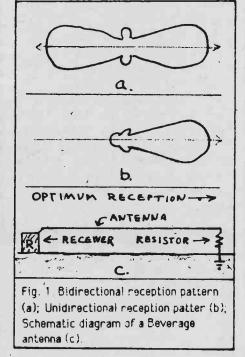
You can use a run as short as 260 ft. (60 m.) on the-160 meter amateur band, as short as 312 ft. (95 m.) at 1500 kHz near the high end of the broadcast band,

or as short as 850 ft. (260 m.) at the lower frequency end of that band. And you don't have to have an ideal location either; I once ran a Beverage down a hill into a small canyon, with good results.

To quote the International Radio Club of America's <u>A</u> <u>DXer's</u> <u>Technical</u> <u>Guide</u>, <u>"...in</u> <u>spite</u> of theory, the Beverage antenna is very forgiving. You can string out wire at varying heights over a conductive ground, let it zigzag slightly and leave it unterminated and you will probably still get some pleasant surprises in stations heard."6

Speaking of termination of the antenna, you need not. terminate it if you want a bidirectional receptionpattern of the sort shown in figure 1-a, but if you want your antenna to be unidirectional like the pattern in figure 1-b, you must terminate the antenna to ground at the end nearest the station you wish to receive (with the receiver at the other end of the wire). The value of resistance needed is determined by trial and error; start with 500 ohms and vary it up and down until you get the best reduction of signals off the nondesired direction consistent with good strength of stations from the desired direction.

Figure 1-c shows a unidirectional Beverage installation. To make the antenna in figure l-c bidirectional, just remove the terminating resistor.



"The natural continuation of the development of wave antennas was carried out by RCA, Bell Laboratories, and the International Telephone and Telegraph Company, in the forms of V and rhombic antennas."1 The nonresonant V* and the rhombic antennas are, like the Beverage antenna, well-known

for their high degree of directivity. Unlike the Beverage, however, they also offer considerable gain. But, as the saying goes: "You never get something for nothing," and these two antennas require considerably more area than the Beverage to construct.

So maybe it would be a good idea to keep the Beverage in mind, even if you don't have the necessary real estate to mount one. The next trip to the woods, mountains, or even to the farm, carry along a coil of wire and keep an eye out for a row of trees, bushes or supports of any sort, and don't forget the "no-tower technique" of laying the antenna directly on the ground (Do take care not to put the wire where someone will trip, or "break their neck" by running into it!).

The best location is said to be where the wire runs over a desert (poor soil conductivity) with the terminating resistor grounded in a swamp (good soil conductivity)! However, at the medium frequencies, the soil conductivity under the antenna is 'not as important as it was during the early days when much lower frequencies were in use.

* Not to be confused with the popular "inverted V" antenna which is neither high gain nor highly directional.

REFERENCES

- 1.Chu, L.J. "Growth of the Antenna and Propagation Fields Between World War II: Part One; Antennas, Proceedings of the Institute of Radio Engineers, May, 1962, v.50, no. 5, pp. 685 & 686.
- 2.DeSoto, Clinton B. Two Hundred Meters and Down: The Story of Amateur Radio, American Radio Relay League, West Hartford, CT, 1936, pp. 31.
- 3.Nelson, George P. "The BCB DX'ers Beverage," in NRC Antenna Reference Manual, v. 1, 4th ed., National Radio Club, Cambridge, WI, 1982, pp. 26.

This is a handy little manual for broadcast band DX (BCB DX) buffs. Available from NRC Publications Center, P.O. Box 164, Mannsville, NY, 13661.

- 4.Laport, Edmund A. "Long Wire Antennas," Antenna Engineering Handbook, 2nd ed., Johnson, Richard C. & Jasik, Henry. McGraw-Hill Co., New York, 1984, pp. 11-17.
- 5.Hutton, Chuck. "More thoughts on Beverage antennas," NCR Antenna Reference Manual, v. 2, body.

The second state of the second state of the second state of Page 35 lst ed., National Radio Club, Cambridge, MA, 1982, pp. 27.

- Another handy manual, see referènce 3 above for source.
- 6.A DX'ers Technical Guide, Nick Patch-Hall, Ed., The International Radio Club of America, 1980, pp. 70. Available from International Radio Club of America, P.O. Box 21074, Seattle, WA 98111.



ANY PORT IN A STORM, or... If an antenna works, use it!

by Kenneth Hand, WB2EUF

About two years ago. I got a job as a security guard at a construction *** project in a nearby town and, being a ham radio operator, I though it would be nice to have my radio transceiver with me on the job. There were many lonely night hours between making rounds at the construction site so I brought my rig with me. But there was no way to put up an effective antenna.

Next to the trailer office where I was stationed was a large tractor trailer truck; could this large metal body act as an antenna? The truck body was insulated from the ground by its large rubber tires, so I attached a wire from the metal part of the truck to my antenna tuner which was, in turn, connected to my radio transceiver.

After adjusting the tuner for the lowest SWR on 80 meters, (I am located on eastern Long Island) I heard a station calling "CQ" from Florida. / I reached for my hand key and tapped out a call, still thinking he would not hear me because of the weird antenna I was using. Much to my surprise he came right back to me with a solid 579 signal report from Tampa! You can imagine his reaction when I described my antenna--a large tractor trailer truck

Page 36

STOCK EXCHANGE

PERSONAL

NOTE: Monitoring Times assumes no responsibility for misrepresented merchandise.

SUBSCRIBER RATES: \$.10 per word, paid in advance. All merchandise must be noncommercial and radiorelated. Ads for Stock Exchange must be received 45 days prior to the publication date.

DRAKE R7 receiver w/noise blanker \$700 . INFOTECH-M200E RTTY/MORSE decoder \$150. JIL SX200 scanner \$100. John Washburn, 2008 Dimond Drive, Anchorage, AK 99507-1312. Phone 907-563-7356.

>>>>><<<<<

The latest gear--like new! ICOM R71A (no mods) with Yaesu FRT7700 antenna tuner. \$575. REGENCY HX1000 portable scanner (excellent rig). \$175. YAESU FRT720-R 2 meter rig complete with remote cables and manual. \$175. Certified check or money order gets UPS next day. Charles Miller, 326 Washington Blvd., Oak Park, IL 60302 (312-524-0061).

>>>><<<<<

COMMERCIAL

\$25 payment must accompany ad. Send 2 1/4" wide x 2" long camera-ready copy or we will type copy (35 words maximum).

KENWOOD R-2000, almost new. Manual and original carton. \$270. I pay UPS. Mark Johnson, 714-825-7596 (evenings). No collect calls.

FOR SALE:

DRAKE SPR-4 Communications receiver. Has all original crystals plus some extras. Excellent condition, complete with original manual, parts list, and schematics. Original cost over \$600. Sell for \$195.00 + shipping.

Complete TEKTRONIX electronics dev. lab. Includes 5403/D40 mainframe, 2 dual trace plugins, one delaying/delayed timebase. 10 ns/div fastest sweep. TM506 mainframe, DC505A 2 ch. counter timer, FG 502 function generator, AM 502 differential amp. P6042 current probe, 131 current probe. Price negotiable.

One set only: INTEL 80286 microprocessor chip,

LET US KNOW

Every so often we at Grove Enterprises and Monitoring Times reassess our products and services so that we can continue to provide exactly what you want. It's that time again. Would you like your

wishes to be heard? If so, please take the time to respond to the questionnaire shown below and either tear it out to mail in, or reproduce your responses on another sheet and send it to us.

While we can't promise to provide products of everyone's dreams, we can promise you that every response will be carefully weighed and considered.

Thank you for helping us to help you.

Bob Grove RATE "1", "2", ETC. IN ORDER OF DECREASING INTEREST

LIST	ENING FREQUENCIES:
	BELOW 500 KHZ 500 KHZ-2 MHZ 2 MHZ-30 MHZ
	30 MHZ-1000 MHZ ABOVE 1000 MHZ
MODE	:S:
	VOICE CW RTTY FAX ALL MODES
TYPE	S:
	SHIPPING AIR WEATHER ARMED FORCES
	PRESSBROADCASTPOLICE
	FIRE SPACE COMMUNICATIONS HAM
	GOVERNMENT NUMBERS OTHER (INDICATE)
WHAT	RECEIVERS DO YOU USE FOR LISTENING?
	PRODUCTS WOULD YOU LIKE TO SEE GROVE ENTERPRISES MANUFACTURE?
ARE	YOU A HAM? WHAT CLASS?
DO Y	OU OWN A PERSONAL COMPUTER? IF SO, WHAT BRAND/ MODEL?



Monitoring Times will print at no charge (as space permits) announcements and questions of a non-commercial service nature.

WANTED: GROVE SCANVERTER. Please, only good workable one! Drop me a price quote. M. J. Hatten, 2721 Riverview Ave., Huntington, WV 25702.

WANTED: SCANVERTER made by Grove Enterprises to receive the 225-420 MHz band. Write to: Terry Harbaugh, 8149 Grail, Wichita, KS 67207. >>>>><<<<

WANTED: Manual and schematic (whole) for S-40 HALLI-CRAFTERS. I will gladly pay for copying costs and postage. Jim Morgan, 1343 Ohio St., Lot 56, Bangor, ME 04401.

with 82730 text coprocessor, 8207 memory controller, 82062 winchester disk controller, all in original factory packaging. \$295.00 pp. All have spec sheets.

Electronics, 13 Public Ave., Montrose, PA 18801.

FCC Frequency Updates

Delayed Again

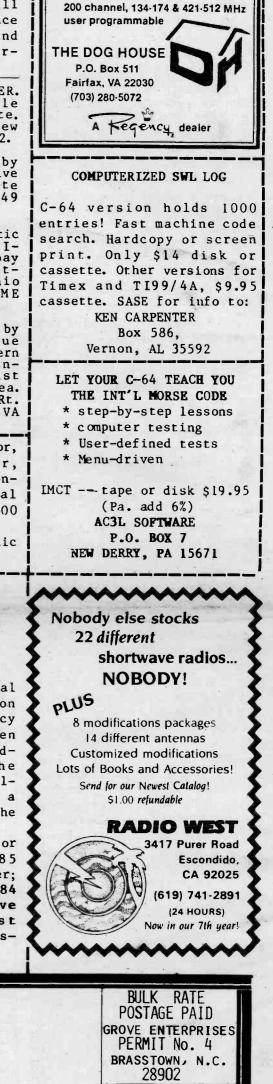
Ordinarily, the Federal Communications Commission reissues their frequency data base each spring, often providing updates at midyear. But this year the schedule has been drastically delayed because of a massive reformatting of the computerized records.

The latest estimate for the release of the 1985 frequency file is September; in the mean time, the 1984 microfiche in the Grove catalog are the latest available from the Commission.

GROVE ENTERPRISES

BRASSTOWN, NC 28902

P.O. Box 98



Scanner Memory Expansion Units

Scanner Signal Strength Meters

Scanner Direction Finders

Scanning Transceivers

GOODMAN, DAVID J. * 31870 HIRAM TRAIL

MORELAND HILLS

OH 44022

1/ 1/86

SEE MAILING LABEL FOR SUB. EXPIRATION MONTH/DAY/YEAR