MONITORING THE AWACS NET

By Robert J. Lewallyn

"DEMON 14, DRAGNET BRAVO paints triple bogies southwest your position at level 050. DRAGNET BATTLESTAFF is requesting you make ELINT sweep from level 200 and rotate to terminate at Nellis. Be advised BATTLESTAFF is requesting you say your tac comms freq on UNIFORM, and will be monitoring UNIFORM 376.2 with your flight vectors. How copy me?

"DEMON 14 has charlie copy, BRAVO. My UNIFORM ops will be 391.8 - repeat 391.8 on UNIFORM. Beginning descent to level 200 at high-Mach. Will maintain 6800 upper on HOTEL as our primary with you, with 15091 as secondary. Switching to BATTLESTAFF ops now. DEMON 14 out."


The carrier drops with a pop, but other strange-sounding ID's soon pop up on frequency.

Don't look so bewildered. If you have
ever intercepted signals similar to these
on your HF receiver,
you have gained a brief
glance into one of the
most interesting aspects of USAF communications monitoring -the flight operations
of Tactical Air Command
E-3A Sentry AWACS aircraft.

Actually, AWACS are not a new development, counter to what the American media might lead you to believe. The acronymitself refers to Airborne Warning and Control

System", and denotes any aircraft capable of tracking airborne vehicles via radar, and to relay these tracking/vectoring data to combat units and vehicles

In its essence, AWACS is an airborne tactical battlefield



AWACS aircraft like this E-2C Hawkeye provide long- distance vision to the U.S. strike force.

command center. One of the first was the Grumman E-1B Tracer, a twin-piston engined machine in service with US Navy carrier task groups since 1958. The UK and USSR also have several AWACS types in service, both shipboard and land based.

The history of the E-3A Sentry began July 8, 1971 with the eventual selection of 24 Boeing 707-720/382B Intercontinental basic airframes for conversion to AWACS configuration.

The most obvious physical characteristic of the airframe is a 30-foot diameter rotating radome mounted on twin struts above the rear of the aircraft forward of the vertical stabilizer. It is this radome which houses the "eyes" and "ears" of the Sentry, a Westinghouse AN/APY-1 S-band pulsed Doppler Surveillance radar and an IFF/TADIL-C fighter control/data

While exact specifications of the West-inghouse unit are highly classified, it is known that maximum acquisition range is in excess of 250 miles.

The inside of the Sentry is an electronic buff's heaven, to say the least. An IBM 4Pi CC-1 mainframe handles data from the radars

and all console stations, making information available at all terminals. Seven UHF military/government, three VHF AM civil aviation, a VHF FM, and

aviation, a VHF FM, and two HF SSB transceivers are operable from the fuselage section (aside from standard cockpit avionics), all capable of handling either clear or encrypted voice.

In spite of its weight (325,000 lbs unserviced), the E-3A may orbit a station point 1000 miles from base for up to 6 hours at altitudes in excess of 29,000 feet, retaining sufficient fuel for a return home at 530 mph...without refueling!

NATO E-3As and all subsequently produced USAF models are equipped with RTTY terminals and an extra Collins HF radio to better cope with a largely maritime environment.

A11 model Sentries fitted are with the IBM CC-2 having quadcomputer, ruple the capacity of its older brother, along with an underwing hardpoint just inside each turbofan for attachment of defensive munitions.

A major improvement is the JTIDS transceiver (Joint Tactical Information Dis-

tribution System), a digital data transfer system capable of simultaneous accommodation of up to 98,000 users.

If you are ready to give AWACS monitoring a try, read on. Easiest of AWACS communications to hear are those from various 552nd AWACW E-3As on training flights over the North American continent.

These E-3As will identify as EDGY ##, and are often monitored running phone patches via the Scott AFB Airways station in Belleville, IL, with the following Airways stations serving as secondary guards: McClellan AFB, CA; MacDill AFB, FL; and Loring AFB, ME.

Frequencies in the 11 MHz range are heavily used, including USAF Airways channels 11176, 11179, 11180, and 11182 kHz USB. The frequency of 11214 kHz USB is often used for direct links RAYMOND 24 (TAC Command Post at Tinker AFB), in addition to serving as an intership channel between multiple E-3A flights.

(CONTINUED ON PAGE 2)

MT NOW ON COMPUTER

If you have noticed the new format of Monitoring Times, we have just installed an elaborate computer system with hard disk storage at headquarters.

This modern facility will allow us to enter newsbreaking stories, up-to-date frequency information and other subjects of interest as soon as they are received.

Is the print too large? too small? too light? too heavy?

Readers are invited to send in criticisms and suggestions so that we may implement this powerful system in the ways that are most useful to you.

Page 2 Monitoring Times July/August, 1983

MONITORING TIMES

is a bimonthly tabloid published by Grove Enterprises, Inc., 140 Dog Branch, Brasstown, NC 28902.

Bob Grove Editor

Judy Grove Advertising Manager

Mitzi McCoy Circulation Manager

Rachel Thomas Subscriber Services

Table of Contents

AWACS Net Editorials Viewpoint 3 Propagation Survival Communications Beating the BC-160 5 Pioneer New Antennas 5 Visual Monitoring 6 SSTV 6 Broadcasting 8 New Arrivals 9 VHF Satellites 11 UHF Military Aircraft 11 Arctic DX 12 Cosmonaut Communication 12 Military Encrypted RTTY 13 Experimenters Workshop 14 Behind the Dials 15 15 Listeners Log Lowdown on ELF 16 US Propaganda and RTTY 17 NOAA Weather Radio 18 Tune in Canada 19 20 Canada Scan 20 RITS Los Numeros 21 Library Shelf 22 23 Profiles Shortwave on a Portable 24 Japanese Code Network 24 Spy Log '83 25 Drug Smuggler Update 26 27 Technical Topics 27 Helpful Hints 28 Stock Exchange Information Please


Monitoring Times is a bimonthly newspaper published by Grove Enterprises, Inc., 140 Dog Branch Road, Brasstown, NC 28902. Phone 704-837-2216. Copyright 1983. Subscription rate: \$9.50 for one year, \$18 for two years, \$25 for three years. Canada and Mexico add \$3 per year. Foreign subscribers: surface mail add \$3.00 per year. or air mail add \$9.00 per year.

SPECIAL BONUS!

This month, in order to bring you several late-breaking articles of importance, Grove Enterprises advertising has been deleted from the pages of Monitoring Times.

The popular Grove merchandise will appear in full in your new PRODUCT SHOW-CASE, now being mailed to you separately.

FROM THE EDITOR 552nd follow



Possibly no requests come through our offices as often as those for MONIT-ORING TIMES to be issued monthly. While our files of stories and features burgeon with exciting information, the cost to you of doubling our output has been the deterrent.

For MT to be issued in its present tabloid form 12 times a year, we would have to double our subscription rate from \$9.50 to \$19, assuming all costs remain the same...which they won't.

Many of you have requested MT change its format to a magazine style, 8-1/2" x 11". While this would be desirable, the cost would double again to \$38!

There is, however, one very tantalizing possibility: If readers would be willing to accept bulk rate mailing a possible one week's delay-MONITORING TIMES could be sent monthly at very little increase in annual subscription!

That's right; 12 issues for hardly more than the present cost of only 6 issues. And, for those of you who would like more permanent printing for your favorite articles, a reprint service could be offered. Back articles no longer available could be reprinted by request.

Let us know how you feel about some of these exciting possibilities to improve our service to you. I'm sure there are other ideas we haven't even thought of; won't you share them with us?"

S.A.S.E.

We at Monitoring Times constantly receive letters from readers which begin, "Please send me everything you have on...".

As much as we would like to help, we are not a public library service.

Letters received with an SASE will be answered.

And as always, my telephone line is open for prepaid calls weekdays 8-5 Eastern (704-837-2216)...Bob. Amateur

Monitoring

Network

In a previous issue we suggested the possibility that readers of Monitoring Times who are also active amateur radio operators might be interested in starting an on-air net to exchange monitoring information.

Such a net could also provide a great deal of useful information for SWL's who could listen in, participating with their own receivers.

Let's try Wednesday evenings for starters, 0100 (9 PM EDT) on 14316 (+-5) kHz beginning July 13, 1983.

Alternate dates, times and frequencies will be discussed at that time and announced in MT.

Net control will be Bob Grove, WA4PYQ.

- AWACS con't from p.l-

On overseas operational missions, E-3As will run patches to involved support stations and units, usually via any one of a number of USAF Airways stations For a located abroad. very complete list of USAF Airways stations and frequencies, refer 14-16 of to pages Shortwaye Grove's Frequency Directory.

Note that AWACS a/c on operational flights do not use EDGY-series callsigns, instead sporting single word IDers sometimes followed by a digit, such as ALLIGATOR, CONCAVE, ICE CAKE, etc.

When attempting to verify a particular ID as being that of an E-3A, listen for patches to either the 965th or 966th AWACS (the two squadrons composing the

552nd AWACW) or the following support units: 960th AWAC/SS, NAS'Keflavik, Iceland; 961st AWAC/SS, Kadena AB, Okinawa; and the 962nd AWAC/SS, Elmendorf AFB, Alaska.

The exchange of technical lingo between Sentry personnel and their maintenance unit is unmistakable, especially if it deals with the extremely sophisticated radar equipment!

Hobbyists listening in for E-3A tactical comms will do well to keep watch over common TAC channels, listed in full on page 11 of Grove's SWFD.

When on flights NORAD command, under Sentry aircraft will often use 4872, 6708, 9023, 9793, 11441, 14894, and 20855 kHz USB for direct comms with FERTILE, the NORAD Defense Air System Network Center at Fort Lee AFS, VA.


E-3As on NORAD missions will most often DRAGNETuse series IDers, with suffixes such as SUR-VEILLANCE, BRAVO, and BATTLESTAFF denoting specific onboard console stations.

The

intriguing and hardest to hear of all E-3A mission types are war games: conducted on the USAF TAC Weapons Ranges at Fort Irwin, CA and Nellis AFB, NV. Nellis reservation alone covers some 3 million acres and above it abound military aircraft; of every description from most NATO forces, participating "RED in the FLAG" combat exercises. initial paragraphs of this article were just a sample of what on during a day's fun and games on the range. Communications similar to these have heard on 5700. 7460, 9568, and 11610 kHz USB, not to mention several' common freqs and a myriad onetime-only __ discrete channels.

Familiarize yourself with USAF radio procedure by monitoring regular Airways traffic. Don't be afraid to let a radio sit on a channel for a time if a burst of chatter is heard and above all, be patient and keep your ears open!"

www.americamradiohistorv.com



I don't have much time at the present but I want to tell you that your paper MONITORING TIMES is the best thing for all types of radios that I have ever seen. Keep up the good work. also do a great business for anyone connected with any type of communications.

> M. F. Rockefeller Lexington, KY

Not being one to resist wading into a controversy, here are my thoughts:

1-Radio direction finding techniques are legal.

2-Mysterious numbers stations, beacons, illegal communication and sources of interference are not using the airwaves for the purposes for which they were intended.

3-What is the reasoning behind Section 605 of the 1934 Communication Act? it not to protect only the licit users of the radio waves?

4-Would the President and other Government officials give unscrambled or uncoded important information over the air? I hope

5-As far as I am concerned, criminal transmissions are fair game. Why protect them? If Hams and SWLers can aid law enforcement groups do we not have the responsibility as well as the right to do so?

Ruth Hesch White Plains, NY

Dear Bob, "Those Spy Stations" I have been picking up one of those mysterious "num-

bers" stations here in New Zealand. Transmitting on 9.435 between 2130-2140 UTC (GMT)

it consists of: (i) A female voice with American accent (ii) Numbers in groups

of three

(iii) A consistency in delivery that suggests to me that the transmission was pre-taped and then the tape was transmitted

(iv) Received at Readability 3, Strength 3

(v) Antenna position suggests point of origin Central/South America.

I enjoy MONITORING TIMES and look forward to each issue.

> Brian D. Strong Wellington, NZ

A 59.25% reduction of your MONITORING TIMES gives me 8-1/2" x 11" copies that I file in regular binders. Newspapers have always been difficult to file.

Rene Borde Sunnyvale, CA (Good idea, Rene! Thanks for sharing it with our readers...Bob)

Dear Bob:

THANK YOU, THANK YOU, THANK YOU....just got the Mar/Apr issue of MT in my mail box (despite the efforts of the APO mailing system to deny me of my simple pleasures while serving overseas with the U.S.A.F.). Enclosed is a check for a year's subscription to MT. I am VERY impressed with the issue that It is about I received. time that someone took the nint and gave us SWLs/DXers periodical that wasn't overpriced, filled with ads, news that's 4 months old, etc.. etc.

I have a comment to make about the proposal to start a home brewing magazine. I must disagree with Mr. Ken Greenberg's letter in the Mar/Apr MT. I find now that the supply of parts and parts suppliers are darn near unlimited. Home brew is NOT dead. Far from it...it's very much alive and kicking. Computers and hobby electronics is responsible for a lot of this parts bonanza that we have available to us today. I do not like computers (I have owned two and find that they are very STUPID) but we must give some credit where credit is due. Along with MT in todays mail, I received three electronics parts catalogs from three different dealers, namely:

Circuit Specialists, JameCo, and DIgi-Key. That isn't even the tip of the iceberg. Parts abound. Granted you may not find the 455KHz IF cans used in a Hallicrafters RX 40 years ago, but who wants or needs those IF cans except people trying to restore old radios?

I belong to the G-QRP-Club here in the UK. This is a home-brew-aholics dream come true. The majority of the membership (slightly over 2000) builds regularly. Granted it is an amateur radio type club, but we

and that's build things. home brewing. The UK ham radio rallies (hamfests) have a multitude of parts suppliers that help us out with those hard to find articles. Buying resistors and capacitors in bulk (10 or 20 of preselected common values) help out a lot. Transistors, filters, LEDs, etc. are everywhere. I find that the "one-of-a-kind" type project (early Ham Radio Mag) isn't worth building anvwav.

The fun in building is being innovative. Most beginners (and some advanced builders, too) are afraid to substitute component values or try what they have on hand in the junque box or on an old printed circuit board that is laying around the shop. I find that my greatest source of parts is from old radios, scanners, CB sets (and Hygain boards), tape recorders, etc., that I've acquired over the months and years. I 2.4 believe that if a project works the first time it's fired up, I did something I have learned more wrong. electronics , pa about troubleshooting my own mistakes (and those of others) than I ever did in my 3 years of college or the A.F. tech schools.

Home brewing should be The beginner should have the first few projects work the first time (it builds confidence). Being fun doesn't mean forgoing the challenges of trying to figure out what went wrong if the project doesn't work. That is where the builder LEARNS about electronic theory and sound troubleshooting techniques. Logic is not only for computers. It takes logic to understand what is not working right in a project and why.

I personally feel, Bob, that a home brew magazine is really what's needed to fill the void created by the Ham magazines and the computer type drivel that abounds I for one, will today. subscribe upon receipt by word-of-mouth that you are going to launch a home-brew Congratulations on mag. MT, it's really good. Rich Arland.

(The following letter re-Reader Mike McCloskey has getting into satellite, some excellent suggestions. cles Mike recommends!) ·

When I sent for sample copy of MT I had no intention of subscribing, as I figured it was probably just another ripoff on the SWLer. Boy was I wrong!

Please enter my subscription for two years!

Like many others, I've become disenchanted with several magazines because they changed their format to computers. But, I also recognize that computers have their place in DXing, such as keeping logs, antenna directions, as well as using them for Morse and teletype readers. I even went out and bought a TI99/4A. if I can figure out how to program the chrome-plated hoopty-do, and interface it to my receivers. I'll have it made.

In response to several readers mention of monthly sublication, and to including home projects in MT, may I make a suggestion? First, keep the every other month publication (at least for the next year or so), and go to a magazine format. Along with the usual DX comments and articles, add in one computer article (How interface Your Computer To Your Receiver, or How To Program Your Computer For DX Log, Reading Morse or RTTY (baudot, ASCII 1 & 2 etc.) and two or three home brew projects, complete with part lists and suppliers. Maybe make one of those projects an old tube type for those who want this type of article (re: Ken Greenberg's letter Mar/Apr MT). I believe that in one year, your readership would increase by leaps and bounds, and you could go to a monthly mag. Put the issue to a vote with your readers. Heck, I'd even be willing to increase my subscription fee.

Whatever you do, don't decrease the number of articles on DXing. I am real glad to see that you picked up Hank Bennett. I've enjoyed reading his articles in PE for many years.

Incidentally, another reason I'd suggest a magazine, periodically I clean out the shack, and dispose of old mags. First though, I go through each one and remove those items I'd like to keep. It's a great deal easier to xerox a mag page and store it than it is to xerox a newspaper article. Also, colored articles show better on mag print (and copy better) than newsprint.

Incidentally, I'm an produced in its entirety. LW, HF fan, and I'm just building my own LNA, mixer, What do the rest of you IF strip etc. I'd like to think? Prospective authors: see articles about uplink Let's see some of the arti- and downlink for military and commercial satellites.

> Anyway, whatever you might do, I'll be an avid reader of MT for years to come.

Mike McCloskey, Placerville. CA. (continued on page 27) Page 4 Monitoring Times July/August, 1983

Propagation Forecasts And The Shortwave Listener

By Philip E. Humes

Solar storms and flareselectromagnetic eruptions on the sun's surface--often have profound effects on earth communications.

Within 5-10 minutes of the event X-rays bombard the upper ionosphere (D layer) creating sudden ionospheric disturbances (SID's) which may last for hours.

The results include abrupt shifts in radio wave paths which produce shortwave fadeouts (SWF's).

Geomagnetic storms may cause power surges in long-distance power lines, disorient homing pigeons, decay satellite orbits, affect aerial magnetic surveys and induce the aurorae (northern and southern lights).

But by monitoring the propagation forecasts on time and frequency standard WWV, Boulder, Co. (5, 10, 15 and 20 MHz) at 16 and 18 minutes past each hour, you can be right on top of things.

Conditions are stable if you hear, "No adverse propagation in existence at this time". However, a polar cap anomaly (PCA) caused by a solar-flare induced proton storm might elicit an announcement like this: "Solar terrestrial indices for 10 July 1983 follow. Solar flux 140, estimated A index 15 (repeated). The Boulder K index 1200 UTC on 11 July is 3; repeat, 3".

The announcement might continue, "Solar terrestrial conditions for last 24 hours: solar activity was low; the geomagnetic field was active to occasionally unsettled. The forecast for the next 24 hours: The solar activity will continue to be low; the geomagnetic field will be unsettled."

How do we interpret the technical vernacular? Simple, once we define the terms.

SOLAR FLUX: Intensity of arriving energy ("solar wind")

A INDEX: Average of 24 hour K Indices; updated at 0000 UTC (see table)

K INDEX: Scale of 0-9, updated every 3 hours starting 0000 UTC

(See Table)

SOLAR ACTIVITY: Proton, gamma ray or X-ray solar emission

GEOMAGNETIC FIELD: Effects on the earth's magnetic field.

FORECAST: Predictions for further solar and geomagnetic events.

As a general rule, when the A index reaches 30 (K of 4 or greater) minor solar activity is occuring. As these indices rise, so will the solar influence on terrestrial communications.

SOLAR INDICES AND THEIR INTERPRETATION

K 0 1 2 3 4 5 6 7 8 9 A 0 3 7 15 27 48 80 140-240 400

A 0-7, K 0-2 equals QUIET A 7-15, K 3-4 equals UNSETTLED A 15-30, K4 equals ACTIVE

A 30-50, K 4-5 equals MINOR STORM

A 50-400, K 6-9 equals MAJOR STORM

Solar activity will be announced by levels "very low" through "very high". A solar flare announcement at 18 minutes past the hour on WWV might report, "A X5/2B flare occured at 15 July at 1620 UT".

Flare intensities are rated according to the following scale:

C Great M Greater

X Greatest

1-12 Typical Range

F Faint

N Normal

B Brilliant

1-5 Importance (solar surface affected)

Solar flares produce shock waves which travel at speeds of 500-1500 kilometers per second, reaching the earth 24-50 hours later.

Proton events travel much faster, reaching the earth in 3 to 10 hours. Due to the concentration of magnetic lines of force at the earth's poles, the polar caps see far more electromagnetic disruption. The aurora is one visible effect of a proton storm.

Solar influences at the poles will have far more profound effects on communications than at the mid latitudes. "Aurora" is a popular communications medium for amateurs reflecting VHF signals over greater-than-normal distances.

Still, HF signals may be seriously altered or absorbed by the energized upper layers of the earth's ionosphere and magnetosphere. With the information you now have at your fingertips you may be able to predict when worldwide communications may be disrupted, affecting your listening to shortwave signals.

For a more thorough understanding, readers may wish to consult the following: The Handbook of Solar Flare Monitoring And Propagation Forecasting by Carl M. Chernan (TAB Books); Introduction to Solar Terrestrial Phenomena by Stelphen J. Mangis (NOAA Technical

Report ERL-SEL32, January 1975); Preliminary Report and Forecast of Solar Geophysical Data (weekly publication by NOAA/USAF SESC.).

- SCANNING-

SURVIVAL COMMUNICATIONS...

What Should I Monitor?

By Mark Johnson

One of the first problems facing every newcomer to survival communications monitoring is knowing what to listen to and where to find it.

Fortunately a number of excellent frequency directories are available which will help in locating the frequencies used by civilian, federal and military agencies during an emergency. Notable among these are the FREQUENCY FEDERAL DIRECTORY and SHORTWAVE FREQUENCY DIRECTORY, both edited by Bob Grove; the POLICE CALL series edited by Gene Hughes; and the CON-FIDENTIAL FREQUENCY LIST by Oliver P. Ferrell.

A new publication by Tom Kneitel, the NATIONAL DIRECTORY OF SURVIVAL RADIO FREQUENCIES, is especially useful in locating the frequencies used in each state by the various agencies that would be activated during an emergency.

Accurate weather information is a must during any survival endeavor so the survivalist should begin his communications monitoring with the various agencies and services that provide this

information.

There are several sources but the most common are, in order of importance, NOAA Weather Radio, Transcribed Weather Broadcasts (TWEBs), VOLMET and coastal stations.

Of the foregoing sources NOAA Weather Radio is the most well-known. This service of the Department of Commerce provides continuous broadcasts of the latest weather information available from National Weather Service offices around the country.

NOAA broadcasts are revised every one to three hours, or more often if conditions warrant. Most of the stations operate on a 24 hour basis and can be heard on either 162.400, 162.475 or 162.500 MHz.

NOAA Weather Radio is important for another reason. In 1975 a White House policy statement designated this service as the sole government-operated radio system to provide direct warnings of natural disasters and nuclear attack into homes equipped to receive the broadcasts.

If the NOAA broadcasts are unavailable or reception is poor, the survivalist can try tuning the low frequency band between 190 and 400 kHz for stations offering TWEBs. These broadcasts are aimed primarily at aviators and differ from the NOAA broadcasts in the language used to describe the weather conditions.

Examples of stations offering such broadcasts are listed below.

A more comprehensive list of

these stations is found in Kneitel's survival directory.

Pittsburgh, PA 254 kHz
Atlanta, GA 266
Seattle, WA 362
Denver, CO 379
Boston, MA 382
Detroit, MI 388

The shortwave bands offer another source of weather information to the survivalist in the form of the VOLMET broadcast. These broadcasts are used by ground stations to transmit weather information for cities along airline routes to aircraft aloft. Much of this information will be of little use to the survivalist unless he is located in or near one of the cities on the airline route.

Two VOLMET stations, Oakland Radio and New York Radio, are easily heard throughout the U.S. The schedules for these two stations are given below.

New York Radio - 3485, 6604, 10051, 1327 kHz on the hour and half hour.

Oakland Radio - 2863, 6679, 8828, 13282 kHz at five and thirty-

five minutes past the hour. Coastal stations operated by the U.S. Navy, the U.S. Coast Guard and private corporations such as AT&T also operate on the shortwave bands and provide weather information. However, much of the information contained in these broadcasts is aimed at ships at sea and will be of little use to the survivalist. More information on these stations, for those who are interested, can be found in the CONFIDENTIAL FRE-QUENCY LIST by Oliver P. Ferrell and the SHORTWAVE FRE-QUENCY DIRECTORY by Bob Grove.

After weather information the survivalist will want to keep track of the activities of the various public safety agencies that will be operating during an emergency. This includes law enforcement personnel, fire departments, medical services and highway maintenance crews.

In emergencies law enforcement personnel are usually the first to become involved so the survivalist will want to monitor as much as possible. In addition to the channels used for routine communications the survivalist should monitor those used by detectives, narcotics teams and tactical units such as SWAT.

Channels used for intersystem or intercity communications (often 155.370 MHz) as well as those used by county and state police should also be checked on a regular basis. Those living in small or rural communities may find that only one or two frequencies are needed.

(continued on page 5)

According to the December 1982 issue of the JOURNAL OF CIVIL DEFENSE, fire departments and firefighters are the backbone of civil defense. This probably comes as no surprise to fire buffs, but it may be something of a shock to the survivalist who is trying to figure out what services to monitor.

Since firefighters are trained to handle situations ranging from chemical spills to drownings to radioactive emergencies, it is important to monitor their communications.

The survivalist should pay particular attention to the channel used for dispatching fire equipment as well as any frequencies used at the scene to coordinate the activities of the firefighters.

The intercity frequency (often 154.370 MHz) should also be monitored from time to time if one is used.

Medical services including hospitals, ambulances and paramedics, always become involved in emergencies and should be monitored. In some areas the ambulance personnel also perform resuce duties as well.

Frequencies to note are 155.280, 155.340 and the Med 1-10 channels on 462.950, 462.975, 463.000 to 463.150 (base) and 468.000 to 468.150 MHz (Mobile).

Related to medical services are search and rescue units which become involved in certain emergencies. These units may be specially trained groups that specialize in search and rescue, members of a ski patrol or simply a group of volunteers with no formal training. A frequency widely used for search and rescue operations and hospitals is 155.160MHz.

Highway maintenance crews are also important during emergencies. In the winter the local and state highway departments are excellent sources of information about current weather and road conditions. Also since most state highway departments are tied into the state and federal civil defense agencies, they should be monitored closely in the event of a widespread disaster.

It would be impossible to list the frequencies used by every public safety agency in the U.S. It is recommended that the survivalist consult the appropriate POLICE CALL directory for his state as well as other publications such as Kneitel's survival directory for the frequencies used in his area.

Civil defense communications are notoriously difficult to monitor since the frequencies are hard to find and are infrequently used unless there is an emergency. Once again Kneitel comes through by listing the frequencies used by state civil defense agencies in those states that have such organizations.

The Federal Emergency Management Agency (FEMA) maintains an extensive HF network that can be easily monitored on a communications receiver. Basically, FEMA is a civil defense organizations and is responsible for maintaining communications during an emergency.

Typical frequencies are 4604, 5211, 10493 (primary), 12216, 12909 and 20026 kHz (USB).

More HF listings are in Grove's SHORTWAVE FRE-QUENCY DIRECTORY.

The Red Cross, while not primarily a civil defense organization, is involved in a variety of disaster relief work. The primary frequency used by the American National Red Cross is 47.420 MHz with backups on 47.580 and 47.660 MHz.

Additionally, the International Red Cross maintains an emergency radio network from its headquarters in Versoix, Switzerland. The primary frequency is 20753 kHz (USB).

Depending on the type and severity of the emergency certain federal agencies will become involved. The survivalist should pay particular attention to the socalled 'fire control' agencies such as the Bureau of Land Management (BLM), the Department of the Interior fire crews and the Interagency National Emergency Fire Cache (BIFC) headquartered in Boise, Idaho. The frequencies for each of these agencies can be found in Kneitel's survival directory and the last pages of Hughes' POLICE CALL DIRECTORY. It should be noted that those listed for the BLM and the Department of the Interior may vary in some areas.

The Environmental Protection Agency (EPA) and Nuclear Regulatory Commission(NRC) are important for the survivalist to monitor in the event of environmental emergencies. Accidents involving toxic chemicals, hazardous wastes or nuclear plants create serious health hazards and prompt a quick response from these agencies. Frequencies used by the EPA are 41.630, 163.4375 and 165.4125 MHz. The NRC uses 168.050, 168.200, 168.600, 168.625, 169.100 and 170.000 MHz.

Survivalists may also wish to tune the new Disaster Service communications frequencies, all upper sideband (kHz).

2326 2411 2414 2419 2422 2439 2463 2466

2471 2474 2487 2511 2535 2569 2587 2801

2804 2812 5135 5140 5192 5195 7477 7480

7802 7805 7932 7935

Rounding out the survivalist's list of what to monitor are the special units of the U.S. Air Force.

These are the Civil Air Patrol (CAP), the North American Aerospace Defense Command (NORAD) (as during satellite reentries), the Strategic Air Command (SAC) and the Tactical Air Command (TAC).

Exhaustive lists of frequencies for all these agencies and more are found in Grove's directory.

The CAP is involved in search and rescue operations, civil

defense and disaster relief missions. During floods, fires, tornados or other natural disasters the CAP may augment the communications of other services.

While each CAP region uses its own frequency for daily net operation, all regions use 2371, 2372.5, 2374, 4582, 4585 and 26620 kHz as well as repeater outputs on 148.150 and 149.925 MHz. For communications with the USAF all regions use 7635, 7918.5 or 14905 kHz.

NORAD is primarily responsible for aerospace surveillance and warning of enemy attack. The Cheyenne Mountain complex houses surveillance and warning systems as well as the U.S. civil defense National Warning System.

The primary frequency for NORAD is 14894 kHz with 9023, 9793, 11411 and 20855 kHz also being used. A UHF channel, 364.200 MHz, is also listed. Most communications are routine and hourly radio checks can be heard on the hour duing the day on the primary frequency.

The mission of SAC is training for aerospace combat reconnaissance and other tasks including aerial refueling. A variety of frequencies are used by SAC so it is impossible to list them all. Those carrying the coded FOXTROT Broadcasts, heard on the hour and at 15 minute intervals thereafter, are 4725, 6761, 9027, 11243, 13241, 15041 and 17975 kHz. SAC also uses 311.000, 321.000, 372.200 and 375.700 MHz. The last frequency is used during aerial refueling operations.

TAC is concerned more with actical air operations and support of ground troops than with retaliatory operations. The primary HF channels used are 6753, 8711, 13204 and 18019 kHz while the secondary channels are 3032, 4746, 5703, 15091 and 23206 kHz. The primary UHF channel is 381.3 MHz and is designated as 'Golden.'

Other military groups such as National Guard and Reserve units, Army, Navy, Coast Guard and Army Corps of Engineers may also be monitored in some situations. Frequencies for these are found in Kneitel's and Grove's books.

This list is by no means comprehensive. As the survivalist becomes more familiar with his needs, more frequencies will undoubtedly be added for a variety of other services. The selection of frequencies and services is virtually endless and the final choice of what to monitor will come with experience.

Beating The Bearcat 160

Une of the most popular of scanner sports is beating the frequency limits. The latest out-of-band program comes to use from reader Lyndel Thiesen, of Bozeman, MT and he claims it works with his BC-160.

Page 5 Monitoring Times July/August, 1983

Press: MANUAL

Press: Lowest frequency published for any of the bands

Press: LIMIT LIMIT SEARCH HOLD LIMIT

The receiver may now be stepped down manually below the normal lowest frequency for the band chosen.

Lyndell adds that the cumbersome procedure also uncovers a lot of images, but it works! \sim

Let's Pioneer Some New Antennas

Over the years, antennas have remained virtually stagnant; enormous numbers of "me too" products copy previously-successful competitors' items. One needs only consult ads from accessory manufacturers to see this.

Sadly, one of the most promising areas for aggressive experimentation, the one most often ignored, is antennas.

Few articles which have appeared in Monitoring Times have drawn attention like the Grove all-band dipole described on Page 24 of the May/June 1983 issue.

Incidentally, for listening only, builders may ignore the 300 ohm twin lead, and may also substitute an inexpensive TV-type 'balun transformer (Radio Shack 15-1140 or similar) for the high-power transmitting balun specified. The coax would be attached directly to the balum which would be mounted right at the insulator separating the two dipole sections (yes, those funny little ovals are egg insulators!). And the dimensions may be halved (22 and 45 feet).

Substituting the TV balun transformer (for impedance-matching purposes), the response of the antenna will now be extended well into the VHF/UHF range. But how will its reception

Frankly, I don't know. Its pattern will be less predictable; higher harmonics of fundamental frequencies (such as using a 40 MHz dipole on 80, 160, 320 MHz, etc.) tend to favor more and more the ends of the antenna than the sides. rather Also, communications in the VHF/UHF range use vertically-polarized antennas; try to mount the 134-footlong Grove dipole vertically!

However, skip signals are of mixed polarity; the antenna should work very well on low band skip and higher when the skip is active.

Additionally, TV sig-

(continued on page 7)

Visual Monitoring --

The World Of Amateur Television (part* III) **

By John Edwards

In Parts I and II we learned some basic facts about amateur television; now it's time to find out what there is to see.

As with every other: amateur radio mode, the most popular activity ranchewing. Perhaps watching the participants chew a rap is a more accurate description. In any event, the added dimension of sight certainly gives the art of radio conversation a new twist.

For instance, many ATV'ers have patched videotape players and film chains (devices that convert motion images into video) into their With systems. the exception of music, all sorts of--ah--informational programs are aired. One word of warning: beware of ATV operators who have just returned from vacations, since you may end up being a captive audience for hours of family-travel films. Unfortunately, birthday party films are a hazard at any time.

REPEATERS

The history of ATV repeaters (which because of their strong signals are the easiest way to monitor ATV) is closely linked to that of FM voice machines. Like FMers, ATVers needed to expand the coverage possible through direct transmissions. They also wanted the side benefits of having a common frequency to experiment on and, by paying dues, to help the development of a local ATV club. Also, like FM repeaters, ATV machines have played an important public service role. A good example is Cherryville, New Jersey's ATV repeater.

Trustee Charles
Kosman, WB2NQV, explains how his machine
helped officials keep
watch on a local marathon: "With a mobile
unit ahead of the runners, we televised pictures of the leaders
back to the starting
point. Also, with the
help of a "minicam"

backpack unit, we assisted officials and police in coordinating crowd control."

Of course, east coast isn't the only place where ATV is performing valuable public service. ATV repeater in San Jose, California, provides annual television coverage for the Bay Area March of Dimes Walk-a-thon. By placing cameras at strategic points throughout the walk, the repeater is able to beam pictures of lost children back to nervous parents at the finish line.

But repeater user Werner Vavken, WB6RAW, notes that the San Francisco area's full-color repeater isn't used for public service alone. He calls attention to the fact that local activities include playing home computer games over the air and even monitoring (for security) the repeater site.

Back in Cherryville, even more interesting technical features are being used. Besides visually flashing its call sign on viewer's screens for identification, machine keeps club members informed of the latest ham news by running it across the bottom of the screen in news bulletin true fashion.

CONCLUSION

All of these video pyrotechnics bring out the point that ATVers experimenters in the true sense of the While only a word. 1 i -Technician-class cense is required. Advanced and Extra-class holders are far more common on ATV. Most of this, of course, is due to the fact that originally you had to be pretty smart to get on mode. That's the changing now, to the regret of some. But, if anything, most ATVers are now glad that the availability of components is bringing more activity.

As one west coast ham summed up the situation, "It seems that we old timers have just about solved all the problems for the new-

Shortwave Viewing With SSTV

Monitoring Times is pleased to present this guest article by Dave Ingram, popular columnist for CQ Magazine.

As we all know, shortwave monitoring offers something for everyone. There's foreign broadcasting, government communications, law enforcement, survivalists, hobbyists, clandestine, RTTY monitoring, and much more.

One special interest involves watching long distances visual communications by the concept known as "slow scan television".

Present SSTV activity is primarily centered around amateur radio operations on the 80, 20 and 10 meter bands. The majority of these personalized and quite impressive video operations are conducted around 3,845,14,230 and 28,680 kHz, with 14,230 kHz being a hotbed of activity evenings and weekends.

During a typical evening's activity one might see pictures of an Alaskan sunset from the window of an amateur in that area, views of the Mexican pyramids or streets in quaint Mexican villages, scenes of a party at an amateur's home in the Bahamas, plus many views of equipment setups.

The activity becomes most profound when SSTV'rs arrive home for the evening, and continues until one by one they fall asleep or trek off for family activities!

The unique aspect of these visual communications is their worldwide range--television pictures are transmitted and received over thousands of miles via regular (HF) shortwave bands rather than via VHF channels or satellites.

The exciting news concerning SSTV for readers of MONITORING TIMES is you can "look

comers. About the only thing we haven't been able to fix is the problem of looking presentable on television during a 3 AM QSO.

Knowing ATVers, they're probably work-ing on it.~

in" on this action with the aid of an SSTV scan converter and your existing HF receiver.

HOW IT'S DONE

The concepts of slow scan TV involve storing a conventional type TV picture, slowing it down approximately 1000 times and transmitting the resultant tones via conventional single sideband equipment. As a result of this "decelleration process", the television's normal 4 MHz bandwidth decreases significantly.

Another change, employing frequency shifted tones, then allows the TV pictures to encompass the range of 1200 to 2300 Hz.

When heard on the shortwave bands, these SSTV pictures sound similar in nature to RTTY transmissions. SSTV, however, can be recognized by its slightly more "musical" nature and an obvious "blip" of 1200 Hz approximately each 8 seconds.

One of the most profound trade-offs in SSTV's voice band pictures is the exclusion of movement. means the views are transmitted as a group of "stills" (similar to a slide show) rather than moving images. even with this trade-off, SSTV is unique in the fact it permits worldwide visual communications without the aid of wideband satellite relays.

HOW YOU CAN WATCH

Reception of SSTV signals today is best accomplished with the aid of a digital scan converter. New, these units vary in price from about \$450 to \$900 and are available from such companies as Microcraft and Robot Research (both of which advertise monthly in amateur radio magazines).

The Robot Research model 400 unit and its color equivalent are outstanding and reliable performers which are used by radio amateurs around the world.

(continued on page 25)

ICOM R-70 You have read the details on this revolutionary

Pass Band Tuning

Fully Synthesized

*Now EEB offers an EXCLUSIVE upgraded R-70 SWL with AM bandwidth of

6 and 23 KHz giving you that sharp filter for crowded band conditions.
*EEB now provides an extended 90-day warranty, effectively doubling

Best Buy under \$250

value in its class.

NOW\$209.95HURRY! LIMITED SUPPLY

ALL WAVE RECEIVER ANTENNA

DA-100 D MCKAY DYMEK

• 6 Bands 3.5 to 31 MHz-SWL-MW-FM

DC operation from internal batteries

• EEB test results show this receiver to be

superior to many selling up to \$250. Physical

layout and electrical specifications similar

Microcomputer and Synthesizer offer best

Features quartz crystal locked PLL frequency

synthesizer and dual conversion super-

heterodyne circuitry plus "standby-recep-

tion" capability. The microcomputer gives

you four tuning methods: direct access,

memory, autoscan, and manual tone. Much,

World Power 120/220 V 50/60 Hz

to the popular Panasonic RF-2900.

your warranty. 6 months parts and labor AT NO COST TO YOU.

R-70 SWL AM Wide/Narrow \$50 with purchase/\$75 after SALE
FL-63 CW Narrow Filter (250 Hz) [call for quote]-installed (call for quote)

* EEB is ICOM's mid-Atlantic authorized service center

• FL-44 SSB 455 KHz Crystal Filter \$159—Installed \$179

G.E. WORLD MONITOR II

Computer Compatible

Noise Blanker Wide/Narrow

Notch Fitter

receiver. It's getting rave reviews

• Frequency Range 100 KHz-30MHz

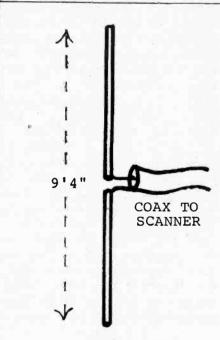
(New Antennas from pg. 5) nals and FM broadcast signals are often circularlypolarized, readily-receivable on horizontal antennas.

But what if we trim the antenna down somewhat for VHF/UHF communications applications? To establish the fundamental frequency for the dipole simply divide 468 by the lowest frequency of interest. Thus, a 50 MHz antenna would be 9.36 feet long. Using aluminum tubing or other thick diameter conductor like pipe, the antenna will show excellent bandwidth of probably 20% or so.

Now here's where the trick comes in. Odd harmonics of the fundamental frequency will also be closely matched by the antenna. That's right: use the 50 MHz design, connected directly to low-loss coax, for reception of low band, high band, military aircraft and UHF as well (50, 150, 250, 350, 450 MHz)!

In this direct-feed configuration, the dipole is center-fed and no balun transformer is needed. Simple? You bet! Will it work? I don't know. Let's try it!

What if we bend the dipole into a loop (without joining the ends)? Will we have an all-band directional scanner antenna? I don't know. Let's hear from our incurable experimenters out there with their favorite antenna designs!



Experimental antenna

for scanners

SWL HEADQUARTERS

ELECTRONIC EQUIPMENT BANK THE NAME IN SHORTWAVE LISTENING

LIST

SALE

\$669

The Best just got Better

ANOTHER EEB EXCLUSIVE!

SALE \$169.96

SONY ICF 2001

\$349.00

SALE \$299.00

• DC-70 13.8 DC option—Installed \$15

KENWOOD R-2000



- 150 Hz to 30 MHz
- All mode AM-CW-SSB-FM
- 10 Memories (Memorizes Mode)
- Memory Backup

\$549.00

- Memory Scan Programmable Band Scan
- 24 Hour Clock-Time

Optional filters—call for a quote. Optional RIT to be announced. EEB now provides an extended 90-day warranty.

YAESU FRG-7700*

Our Best Seiler!

- 150 KHz-30MHz
- All mode AM-CW-SSB-FM
- Digital Frequency and clock

\$ 59

\$135

\$ 59

\$ 20

\$135

Options: • FRA-7700 Active Antenna • MU-7700 12 Channel Memory

> FRT-7700 Antenna Tuner • FF-5-VLF Low Pass Fifter \$439 ● DC-7700 12 VDC Kit FRV-7700 VHF Converted

*EEB now provides an extended 90-day warranty, effectively doubling your warranty. 6 months parts and labor at NO COST TO YOU.

KENWOOD R-1000 & R-600

COMMUNICATIONS RECEIVERS



R-600 Sale \$329

R-1000 Sale \$429

SALE

AM, SSB, and CW modes Built-in noise blanker. PLL synthesizer covers 30 bands between 200 kHz to 30 MHz. Ideal 3-stage. IF filters for receiver mode. Power requirements 100, 120, 220, 240 VAC, 50/60 Hz-12 VDC option.

WORLD RADIO TV HANDBOOK 1983



Now in the 37th edition! The Shortwave listeners' Bible. A MUST! Over 70 pages listing the long and medium wave stations throughout the world. Over 30 pages devoted to a listing of all the shortwave stations throughout the world. Over 45 pages listing worldwide television stations with addresses and names of key personnel. Annual review of shortwave receivers. Listing of English shortwave broadcasts.

\$17.50 postpaid (USA) (Book Rate)

Money order or cashiers check will expedite your shipment.



 SASE for FREE Catalog Foreign 3IRC's Air Mail

· We ship world-wide

 Shipping charges not included Prices & specifications subject to change without notice



10 Miles West of Washington, D.C. Sorry-No COD's

10-5 Tues., Wed., Fri. 10-9 Thursday 10-4 Saturday

LIST

Closed Sunday and Monday

Electronic Equipment Bank

516 Mill Street, N.E. Vienna, Virginia 22180

\$50 off (\$109.00) when purchased with any radio from EEB.

LIST

Order Toll Free 800-368-3270 Virginia 703-938-3350



\$159 \$139

to the Census Machine which had a pin for every possible hole, the

(BITS con't from pg 20)

handle of the machine was then pulled down. Wherever there was a hole, the pin (which was spring loaded) passed through to make electrical contact with a cup of mercury. This caused a counter connected to that cup to add one

There were 40 counters like

clocks (printing was not yet in use 22' 45" TV BALUN COAX TO RECEIVER The Grove dipole configured for reception only

for "computer output.") That electrical impulse also opened the lid of the sorting box so that the operators could hand place the cards in the box and resume their duties--a crude form of sorting.

In time for the 1890 census, Hollerith had improved upon the conductor's punch and was using a decktop punch. Some people felt that the machines undercounted. but members of the scientific community stated (and proved) that the 1890 census was the most accurate to date. Now it took less than 3 years to count 62 million Americans, while the 1880 census took over 7 years to complete!

Next, Hollerith improved the punched cards used to give us the present standards of 80 columns. in 1894. In 1896 he founded the COMPUTING TABULATING RECORDING MACHINE Co. Later, he helped the Russian government establish their census as well as helping other businesses with his sytems.

By 1900 the census machine was improved still further, but the cards needed to be hand-fed. He solved this problem in 1910 when his machines became hopperfed.

All this time his business had been growing to the point where one person could not handle it alone, so Hollerith sold his business. In 1917 it merged with other smaller firms and entered the Canadian market as the International Business Machines Co., Ltd., known today as IBM.

Until this time most applications were of a business nature, but in 1927 the British National Almanac office used a Hollerith machine to process lunar position information at noon and midnight for all dates between 1935 and 2000 A.D. ~

(To be concluded next issue)

Page 8 Monitoring Times July/August, 1983

RED FACES AT

Shortwave listeners worldwide could hardly believe their ears Monday night, May 30 as Englishlanguage announcer Vladimir Dancheve announced, "The population of Afghanistan plays an increasing role in defending the country's territory against Voliet occupants."

RADIO MOSCOW

Subsequent news bulletins throughout the evening referred to "bands infiltrated from the Soviet Union" and "struggle against Soviet Invaders."

While official news releases from the service described the bulletins as a "personal mistake," privately, insiders called the startling accusations "an act of sabotage."

Experts at the BBC monitoring station revealed that a similar "mistake" had been made a week earlier. Danchev no longer works for Radio Moscow.~

VOA FEEDER SCHEDULE



How do international broadcasters get newsbreaking features from their offices to worldwide transmitters in time? By radio, of course!

Nearly all broadcasters use suppressed carrier double sideband (independent sideband or ISB), often running separate program feeds on each sideband simultaneously.

Reproduced here is the schedule for Voice of America feeds used in early summer 1983.

VOA FIXED FREQUENCY SCHEDULE

Station Freq. Time (UTC)

Station !	req.	lime	(010)
Bethany	19480	11	30-1400
		16	00-2300
	19261.	5 11	.00-2230
	10869	02	200-0815
Greenvle	20125	.11	30-1400
	20060	12	45-2000
	19505	14	100-2000
		23	800-0015
	18782.	5 14	100-2000
	18605	13	800-1430
		14	45-1500
		15	45-1600
	18275	10	000-1100
	15752	23	315-0815
		10	000-1100
-	15650	23	330-0100
	10869	19	000-2030
	10454	10	00-1100

1900-2300

BROADCASTING

	10380	2300-2400
	7768.5	0100-0715
		2300-2400
	7651	0100-0300
		0400-0600
	6873	0000-0430
Delano	13860	0945-1045
Monrovia	13995	1000-1100 1130-1400

Additionally, reader Michael Prosise sent us the following interesting fact list about the VOA, released by the U.S. Information Agency and appearing in USA Today.

USA's voice

"More than 100 million people around the world hear 957 hours on Voice of America each week.

~VOA broadcasts in 42 languages on a regular basis with other languages for specific programs.

The first broadcast, in German, was 79 days after Pearl Harbor, Feb. 24, 1942.

~VOA. has 2,307 employees, 1,571 in the U.S. and 736 abroad.

~The projected operating budget for fiscal year 1983 is \$141,767,000.

~VOA has developed an integrated network of 105 transmitters around the world, representing an investment of \$139 million.

A QSL is a QSL(?)

by Hank Bennett
P. O. Box 3333
Cherry Hill, NJ 08034



Have you received a QSL from Radio Canada International as yet? The station has begun a new verifying policy which is original, to say the least. Your Editor isn't sure exactly why RCI instituted this new policy, nor do I feel that it is going to serve the needs of the SWL to any great degree, but it is what they are presently offering and I quess we must learn to live with it. Here's how it works:

The station will send you, upon request, their schedule of programs and frequencies and a copy of their station QSL card with none of the blanks filled in. At this point you have a QSL (the word is on the front) with none of the pertinent data (on the re-

verse) filled in, such as date, time, frequency.

Now you have a QSL that you can hang in your shack for the world to admire. But wait, it isn't a QSL...yet. You must complete the reverse side yourself, filling in all of the necessary elements, including program details, and return it to RCI. If they find your report to be correct, it will be returned to you.

I assume that someone actually have to will authenticate the QSL with a station signature although | this was not mentioned in their information sheet. One more thing - the only time, according to the station, that this QSL card will be available will be with the mailing of the summer/fall program schedule. It will "not be available at any other time" according to RCI.

Get yours today. Send your request for their schedule and QSL card to Audience and Public Relations, Radio Canada International, P. O. Box 6000, Montreal, Quebec, Canada H3C 3A8.

In our last column we mentioned that Radio Baghdad, Iraq, was requesting reception reports on cassette tape and that the tapes would be returned with recordings of Iraqi music. Now we learn from a European source that the import and export of audio cassettes to and from Iraq has been forbidden and is only permitted in bulk quantities by official state organizations.

Radio Sweden reports that this seems to have had something to do with Ayatollah Khomeiny's successful use of cassettes smuggled from his exile in France in overthrowing the Shah of Iran. However, music from all parts of the world is sold in Baghdad shops. For the present, send your reception reports to Iraq in writing.

Lawrence Cotariu (8041 North Hamlin Avenue, Skokie, IL 60076) is interested in having a lot of publicity given to the shortwave listening hobby since this year, 1983, has been declared as World Communications Year by an act of the United Nations. Larry states that to the best of his knowledge, no manufacturer or dealer of SWL equipment is offering any promotions on the hobby.

Shortwave listening is

big business in many parts of the world but right here at home many people are totally unaware that they can tune in such far-away places as Moscow, Melbourne, Tel Aviv, Johannesburg, Tokyo, and Rio de Janeiro. If any of our readers would like to possibly work with Larry on a project of this type, please contact him directly.

John Kapino, WDX1AM (86 South Quinsigamond Avenue, Shrewsbury, MA 01545) has begun a new Swaps Newsletter on an experimental basis, to see if the need and desire for such a publication is warranted.

If you have radiorelated items that you'd like to trade for other items, write to John with your list and your desires. For the present there is no charge but please send John return postage.

Radio ham operators try to work every state, and to obtain QSLs proving that fact. SWLs try to verify every country in the world. Here's a new twist.

The other day we noticed a boxcar on a passing Conrail train with the call letters of a ham operator and "Pse QSL" under it. Now that is a novel way to verify uh - wonder what his goal really is?

Do we have any readers that are interested in the long-wave band? We've been eavesdropping on the aero beacons that inhabit the 170-400 kHz band. There are lots of beacons to be heard and it's a great place for you code-learners to get some slow-speed practice.

With only a makeshift apartment antenna, your editor has only been able to hear up and down the East Coast from the Maritimes to the Caribbean, but hopefully, if we can get away to our favorite spot in the New York Adirondacks this summer, we'll get some longwires up and really do some serious DXing on that band.

TEN WATTS?? A short-wave broadcast station that runs only 10 watts? Honest, it's true. Don Paul of Mesa, Arizona, reports good reception of 10-watter CKFX in Vancouver, British Columbia, at 0700 on 6080 kHz.

. . .

East Coasters will find this one a real challenge. Your editor has never logged it. But DXers in the western half of our country should stand an even chance to get it.


(Continued on page 10)

NEW ARRIVALS!

A BEVY OF BEARCATS

Electra Company of Cumberland, Indiana has unleashed a barrage of new products in time for the summer Consumer Electronic Show (CES) in Chicago. A brief rundown follows:

BC-151 Sixteen-channel programmable scanner; 30-50, 138-144, 406-512 MHz: scan delay, lockout, direct chan-




BC-260 Compact mobile programmable ten-channel scanner, all-metal cabinet with mounting bracket, 3 watts audio, memory backout during power outage, bright fluorescent display with dim switch, electro-luminescent keyboard backlighting for night viewing, audible "chirp" key commands, priority, weather key, search, lockout, direct channel access; \$399.95.




DX-1000 General coverage receiver, 10 kHz-30 MHz, direct keyboard entry plus knob tuning, 10 memory frequencies; AM, FM, USB, LSB, CW; selectable filters. 12/24 hour clock; multifrequency/multi-time automatic record control; up/down frequency stepping in any increments 1-99 kHz; \$599.95. Made overseas for Electra; big competition for the R-2000!

BC-5/6 Hand-held crystal scanner; six channels; low, high, UHF and aircraft bands; 300 mw. audio; acan delay, LED channel markers; lockout; comes with rubber ducky antenna and BNC connector for external antenna; belt clip. AC adaptor included for NICAD batteries (also included). \$179.95.



Freedom Phone Cordless telephone with ten memory numbers and extended 500 foot range; no external amtenna on handset; redial feature; selectable volume; mouthpiece mute switch; wall or deak mount. \$159.95.



RE-INTRODUCES UNIDEN

A new release from Uniden Corporation of America (6345 Castleway Court, Indianapolis, IN 46250) looks remarkably similar to the discontinued Sony ICF-2001.

Designated the CR-2021, the radio features LCD readout, digital frequency entry, 150-29999 kHz AM/CW/SSB and 76-108 MHz FM bands, step tuning, LED tuning strength indicator, antenna tuning, RF gain switch and an SSB/CW fine tune control.

An improvement over its predecessor, however, is the inclusion of narrow/wide IF filter switching, 12 memory channels and rotary volume and tone controls.

The receiver has triple conversion and a built-on whip. \$299.95.

IS THE CR-2021 MERELY A SONY LOOKALIKE? WE'LL HAVE A COMPLETE PRODUCT REVIEW IN



Page 9 Monitoring Times July/August, 1983 OHRA WALKPHONE

SONY ICF-2002

long-awaited re-The placement for the popular Sony ICF-2001 has been formally announced by that manufacturer.

Due for an August release, the ICF-2002 will be even more of a bargain than its popular predecessor.

With the 6/memory channels of direct-entry frequency synthesis, the new entry is the same size as the miniature ICF-7600 and is packaged in a handsome brushed chrome decor.

Battery consumption is much better than the previous model, with 20 hours expected on the inexpensive AA cells (6 required; 4 for the circuitry and 2 for the memory). An optional 4.5 V AC adaptor is available.

A special "Band Select" memory for scanning international broadcast bands, with 3 kHz separation on longwave, 10 kHz on medium wave and 5 kHz on shortwave.

Additionally, a tunable BFO allows for fine tuning SSB and CW signals. Dual purpose presets on the keyboard provide an additional level function ofconvenience not found on earlier models.

The new ICF-2002 includes a 12/24 hour LCD quartz clock as part of its frequency display. A dualfunction timer acts as a sleep switch and alarm as well as a recording activa-

Frequency range for the new Sony is 153 kHz-30 MHz (AM/CW/SSB) and 76-108 MHz (FM). Sensitivity is specified as 1 microvolt for 6 dB signal-to-noise ratio at 10 MHz; image ratio at that frequency is 72 dB, with selectivity of 3 kHz @ -6 dB and 6 kHz @ -60 dB.

Perhaps most impressive is the low price of the new pocket marvel, expected to list for only \$249.

Recently, a new generation of short-distance personal communications has appeared on the market: headset transceivers.

Operating in the 49 MHz license-free band (49.83-49.89 MHz), these low power transceivers afford reliable short-range communication for hikers, athletic events. antenna installers and other users who depend upon keeping in touch.

We decided to take a look at one of the most recent entries, the Walk-Phone from OHRA. Unlike the other units, the Walk-Phone features full duplex operation.

Just like a telephone, units simultaneously transmit and receive -- no missed words, no noisy VOX circuits.

Our field tests verified reliable communications in excess of 1/4 mile, even around a mountain bend. While car-to-car contacts would be expected to be reduced somewhat because of metallic shielding, still the units provided excellent hands-free operation in a caravan or typical traffic pattern.

For battery conservation, a standby mode permits monitoring for calls with the transmitter shut down. Current drain is typically 25 ma. on receive, 60 ma. on transmit.

The headsets are extremely lightweight and comfortable; the compact body unit is conveniently attached to a belt by a secure

Disadvantages include, of course, the restriction of the system to two units; more than that and you would . receive interference from two units transmitting on the same frequency.

But for the vast majority of applications where a pair of reliable, shortrange transceiving headsets are required, the OHRA units will provide excellent performance.

(Walk-Phone, \$159.90 per pair from OHRA Corporation, Dept. MT, 3555 Lomita Blvd., Torrance, CA 90505.)~



(Broadcasting from pg. 8)

The Falkland Islands Broadcasting Station Stanley is operating on 3958 kHz where it has been for years. It is now rated at 3500 watts and is being widely reported in Australia, New Zealand, and in many areas of the U.S., including both coasts. You may have to fight ham radio CRM, though.

They reportedly have a Breakfast Show at 0845-0900, a BBC news relay at 0900, a British Press review at 0910, and weather at 0915 along with the latest in British pop music. This is primarily for British forces and local residents.

* * * Harold Ort, Jr., of Fort Wadsworth, Staten Is-New York, inquires about a station that he has been hearing on 5000 kHz around 0949 with a male announcer in English giving weather for Hokkaido. We show a listing for JJY in Koganei, Japan, which is a likely candidate.

Harold also reports good reception of Radio Tahiti, Papeete, on 15,170 kHz with French, Tahitian, and Polynesian music and even a few call-in telephone conversations. The usual fast drum beats and flute can also be heard around 0300.

Canada is represented in our mailbag in the person of James Howlett of Hamilton, Ontario. He has been DX'ing for 14 years and has over 60 countries verified without counting any relays. James reports hearing Radio Cameroon on 5010 kHz at 0530-0545 with home news and editorials in French.

He'd also like information on "The Voice of the Socialist Libyan Arab Republic" that he has been hearing in the 25 meter band at 2339 with station ID and Arab music. If you can help James, please drop him a note at 340 East 42nd St., Hamilton, and his ZIP there is L8T-3A7.

Radio Norway reports that their two new 500 kW transmitters will be in final test stages this summer and that they hope to place them in service in September. Work is now underway for yet another shortwave station to be located in Sveio, just north of Kvitsoy. The target date here is 1986-1987 with three 500 kW transmitters.

European listeners are being advised to listen for the new medium wave outlet on 1314 kHz at 2300-0000. The power is said to be

1,200,000 watts! East Coasters might also be able to hear this one during early evening hours in the coming fall and winter months.

* *

A United Press report states that a group of German radio amateurs has disappeared in the South China Sea after reporting that they were under attack. Amateur operators in Hong Kong say they received an SOS from the group, who said that their yacht was under attack and afire off the Spratly Islands.

The islands are between the Philippines and Vietnam and disputed by China and Vietnam. This could have been an attempted "DXpedition" to the islands.

* * *

Marshall Somers of New Jersey, Cherry Hill, gave his mailman a QSL card. So what's the story? The mailman is your editor; Mr. Somers is one of my 'customers.' He spotted my first column and left a QSL in his letter box indicating his approval of the column.

At my age, you gets your QSLs any way that you can get them!

In addition to those. persons whom we have already mentioned in this column, we would like to credit Sweden Calling DXers, the Association of DX Reporters, and Radio Canada for their contributions. We would also like to remind other clubs that you are welcome to write in to us with newsnotes that you'd like to have in print. We're here to serve everyone.

DX'ING THE FM BAND

By Danny Buntin

Ever heard "92 CITY-FM" from Winnipeg, Manitoba, or "Crystal FM Estereo" from Mexico City, or perhaps more likely KABL of San Francisco, the FM station named after the famous cable cars?

For those who never believed the FM broadcast could offer much serious potential for DXing compared to other bands, such questioning may sound absurd. Actually, there is a lot of FM DX to be heard, and it has some advantages unique to it.

For instance, FM monitoring is freer from interference and noise while letting you hear your DX in stereo, often fully quieted. Also, during the warmer months when the medium and shortwave DX is in a slump, FM DX becomes active.

While it's true that most normal FM reception

does not range much over 100 mid-morning and late aftermiles, when atmospheric conditions become favorable most vacant FM channels can become alive with strange stations from many hundreds of miles away.

FM DX most commonly results from two major modes of propagation. The most impressive distant reception is by sporadic E-skip. Es materializes when a "patch" in the E-layer of the upper atmosphere, about 60 miles up, through circumstances not well understood and much theorized, becomes ionized (electrically charged) to the point where normallypenetrating FM signals bounce off and land back to earth 450 to 1500 miles from the original source. Signals may be weak or strong and rapid fading is typical. Sometimes several stations will fight for dominance on the same channel.

Es usually first affects the 30 to 50 MHz low VHF band, then TV channels 2-6 as it builds upwards to a maximum useable frequency (MUF). Therefore, it is wise to monitor the lower TV channels for horizontal bars and flashing that typifies Es interference to clue you in on FM Es.

Keep in mind not all TV Es builds to FM. Es can occur any time of the year with June and July most prominent by far.

The best time of day to check for it is early to

noon to early evening. Most Es -- lasts several hours. Some very rare events have lasted up to a full day.

Since Es tends to be mobile, it is not unusual to hear from more than a dozen states as the opening progresses.

The other major mode of propagation, tropospheric bending (trop), is directly related to weather developments in the lower atmosphere. Trop may occur when the circulation of a low pressure center on a slowing advancing cold front attracts a northward flowing band of warm, moist, stable

Directly above the warm air a dry, sharply-contrasting air layer can be found. Along the boundary line FM signals will be made to flow along it as if in a duct, remaining close enough to earth to be picked up as DX. Trop can also form along the front if the weather there is settled.

Air inversions also play a role in trop development, most readily recognized by calm air and hazy skies. Be sure to check the band when such weather is observed. distances heard from most often are in the 200 to 700 mile range with 1000 miles and somewhat beyond possible.

Unlike Es, trop signal quality is stable. Any fading usually stays gentle.

CON



Hampshire House University of Massachusetts Amherst, MA 01003-0015

3 August 1982

Mr. Danny Buntin 1312 N. Skyline Stillwater, OK 74074

Dear Danny:

Thank you very much for writing to WFCR. In regards to your reception report, you are absolutely correct with your data.

Nearly every summer WFCR receives reports from listeners in distant areas. Mostly from Florida etc. Yours is the first skip report from Oklahoma. Congratulations and keep up the good work.

> Sincerely, Chief Engineer

CF:dw Encl.

An FM DX QSL is likely to be a letterhead from the chief engineer.

- www.americanradiohistory.com

The best times of the year for trop to occur is May-June and September-October. Any time of day is possible with afternoons least likely.

The most favorable parts of the country for trop are the Great Plains, around the Great Lakes and along the Gulf and Atlantic coasts. A classic Gulf trop opening will have the Texas DX'ers catching the Florida FM stations. West of the Rockies produces the least trop because of the arid, mountainous terrain. Since conditions have to be just right, not all likely-looking weather systems form trop.

There are two other forms of FM DX; they are not as prominent as the previous two. One is meteor scatter. A briefly-ionized trail of debris is left behind when meteors enter the earth's atmosphere. FM DX signals that result are weak, brief and choppy. Most only last a second or two. Exceptional events last up to a minute or somewhat longer, making station identification more likely. Distances receivable are similar to

The other form is aurora reception. DX'ers in the North are naturally more likely to receive it. Signals are weak, often garbled because usually more than one station tries to dominate a channel. Most likely times for reception are March-April and September-October.

FM DX equipment need not be elaborate, though it stands to reason that quality sets will achieve the best results. There is nothing better than a stereo receiver or tuner hooked up to an outdoor FM beam antenna with a rotator.

If your living arrangements do not permit an outdoor antenna, don't despair. Simply bring the beam indoors and install it at ceiling level while making it hand-rotatable.

One Oklahoma DX'er who did this experienced trop reception out to 1000 miles--and only a 10 watter --via Es!

For those on a budget, inexpensive portables with no means to attach an external antenna should be avoided. A good choice would be Radio Shack's Mini-Tuner TM-102 and FM rabbit ears.

Good transmission lines to choose from are fully-shielded 75 ohm types such as RG-11 (lowest loss), RG-6, RG-59 and shielded twin lead, 300 ohm. Common flat twin lead should be avoided because of signal loss when

near metal and when wet. It also is not as durable as coax.

For those interested in further pursuing FM DX, membership in the Worldwide TV-FM DX Association is a great aid. The club puts out a monthly publication. More information is available by writing: WTFDA, P. O. Box 514, Buffalo, NY 14205. Yearly dues are \$15.~

☆☆☆ VHF SATELLITES

by Bob Grove

Readers often ask, 'Is it possible to hear satellites without special equipment?' The answer is a resounding 'Yes!'

Many listeners have reported tones in the 149.98-150.03 MHz range of their scanners. In most cases, this is actually the US Navy 'Transit' (NAVSAT) navigational satellite sending its telemetry to military vessels for accurate bearings.

Russian COSMOS and navigational satellites are also reported to be using this part of the spectrum.

Another spot to look is 161.99-162 MHz for similar data transmissions. And we have discussed the ATS-1 and ATS-3 NASA communications satellite with voice and data reported on 135.575 and 135.600 MHz (see adjacent article).

Listeners with 136-138 MHz coverage may wish to search those ranges for any number of data and telemetry transmissions from mapping and weather satellites. Here in Brasstown, North Carolina using only a Scanner Beam, PRE-1 preamp and an out-of-band programmed Bearcat 300 we have heard satellite signals on the following frequencies (MHz):

136.080 136.110 136.200 136.230 136.320

136.380 136.440 136.500 136.620 136.650

136.695 136.725 136.750 136.770 136.800

136.840 136.860 136.920 136.980 137.080 137.100 137.100 137.170

137.180 137.195 137.205 137.220 137.300 137.325

137.420 137.440 137.460 137.480 137.500

137.620 137.760 137.780 137.850
Satelllites may be from many technological countries of the world but most often U.S.

world, but most often U.S., Canada, Russia, Japan, Great Britain and France.

Some signals are very faint while others (137.500) seem strong enough to knock your scanner off the table!

A directional antenna is not necessary; in fact, when the satellites are nearly overhead where they are strongest--a directional antenna is no longer directional!

Page 11 Monitoring Times July/August, 1983 Listening To 225-400MHz Military Aircraft

Newcomers to the fascinating military UHF aeronautical band are often initially disappointed at the lack of activity there. After all, their scanners explode with activity when monitoring the civilian 118-136 aircraft band.

Several factors are responsible for the diminished returns, including: there are fewer military aircraft than civilian; UHF signals are more line-ofsight and attenuate more quickly; conventional scanner antennas don't work well in the 225-400 MHz range; coax lines are more lossy at UHF than at VHF; military transmissions are likely to be brief, evading interception; fewer frequencies are in use in a given geographical area making search unproductive.

So what does the insatiable hobby listener do to hear these fleeting signals?

Use an outside antenna designed for 225-400 MHz reception. A ground plane with 10" elements works fine such as a converted Radio Shack 20-176 (although it will not work well on other ranges); a good discone like the Grove ANT-6; or the Grove ANT-1 Scanner Beam. The two Grove products will work on all other normal scanner ranges as well as the 225-400 MHz

An excellent omni-directional antenna is the discone; they provide not only out-of-band coverage, but normal scanner bands as well. Discones are available from several manufacturers including Grove Enterprises (ANT-6).

While most of these signals are indecipherable to us, rest assured that someone out there is copying them! For the most part they are benign--weather reconnaissance, geological exploration, c o m m u n i c a t i o n s

experimentation--but some are undoubtedly of a tactical nature.

Finally, American and Russian hams have put their own satellites in orbit. Listen for OSCAR'S (U.S.) beacons on 145.825 and 435.025 MHz. If you have a shortwave receiver, you can hear the hams' downlink frequencies between 29.4 and 29.5 MHz. Phase III is operational; listen for beacons at 145.812 and 145.990 and downlink communications around 145.900.

Interested listeners may wish to tune in on the AMSAT ham network: Wednesday 2100-2300 Eastern on 3850 kHz LSB; Sunday 1800 UTC on 14282 kHz USB and 1900 UTC on 21280 kHz USB. 2. Acquire lists of frequencies used by nearby military bases and airport control towers. If not obtainable from the agencies, try publications like Tom Kneitel's "Top Secret Registry" or locate a copy of Grove's "Federal Frequency Directory."

3. Try programming the following frequencies, in use over most of the United States (conversion frequencies included in parentheses for those of you using the Grove Scanverter): 241.0 (128.6);(133.0): 243.0 (135.0);255.4 (129.4);257.8 (131.8):272.7 (128.7);311.0 (131.0); 321.0 (123.0); (129.3); 381.3 381.8 (129.8).

4. If you encounter a "birdie" (spurious signal) on one of the frequencies, add or subtract .005 to the entry (123.0 could be either 122.995 or 123.005); signals may be slightly weaker, 'but at least receivable.

5. Add an external preamplifier to increase the apparent strength of incoming signals.

6. Use only low-loss coaxial cable like RG-8/U, RG-8/M, RG-6/U or RG-59/U foam dielectric, well-shielded. ~

KNOCK OUT IMAGE INTERFERENCE

Now you can tune out strong interfering signals such as mobile phone, aircraft, FM, ham radio or weather band broadcasts and avoid front end overload in your scanner.

The Capri Electronics RF Notch Filter can be used with any scanner that has a Motorola type external antenna jack. No modifications to your scanner are necessary. Works with outside antenna systems as well as with the whip that comes with your scanner.

The easy tune, calibrated dial lets you move the notch to any interfering signal from 70 MHz to 200 MHz. The notch depth is 40 dB at 162 MHz and the VHF insertion loss is less than 1 dB (0.5 dB typical).



Your complete satisfaction is guaranteed. Order your RF Notch Filter today for only \$19.50 plus \$2.00 shipping and handling.

Mail and phone orders are welcome. Send check or money order or we can ship UPS COD. We also accept VISA and MASTERCARD. Please include your card number and expiration date. FREE CATALOG of scanner accessories will be sent on requires.

CAPRI ELECTRONICS
Route 1-M
Canon, GA 30520
(404) 376-3712

EASTERN ARCTIC

During the summer months, the weather warms up enough for ships to get into the northern ports, particularly those on Hudson's Bay. This activity allows SWL's a chance to hear some of the coast stations and ships in the arctic.

Starting in the east, around Hudson's Bay, one will find Killineck, N.W.T. (VAW), Frobisher Bay, N.W.T. (VFF), Coral Harbour, N. W. T. (VFU), Inoucdjouac, P.Q. (VAL) Poste-de-la-Baleine, P.Q. (VAV), and Churchill, Man. (VAP), northernmost the station is that at Resolute, N.W.T. (VFR).

All of these stations are equipped to handle messages, and all but Killineck, Inoucdjouac, and Postede-la-Baleine have facilities for duplex telephone calls. A11 of the stations have 2182 kHz, and Coral Harbour is equipped with 2514 kHz, while the rest have 2582 kHz. Due to the limited amount of traffic which handle, Inoucdjouac and Postede-la-Baleine do not have any other frequen-

The remaining stations, for longer range communications, do have other frequencies, including some cw channels. For the moment only voice frequencies will be discussed.

All of the stations (save those with only 2 MHz frequencies) have 4376.0 kHz. Resolute is also equipped with 8793.3 kHz, and Frobisher Bay has four frequencies: 6512.6. 8753.0, 13100.8, and 17335.2 kHz. Frobisher Bay is' the major communications station in the eastern arctic.

For those proficient in code, the tefrequencies legraphy will be of interest. Churchill, Coral Har-Cambridge Bay, bour, Killineck, and Resolute all have 500 kHz as well as one other LF frequency: VAP Churchill 420 VFU Coral Harbour 416 VFF Frobisher Bay 430 VAW Killineck 484 VFR Resolute 474 In addition, Frobisher Bay also has 4236.5, 6493, 8443, 12671 kHz.

DX'ING THE ARCTIC COSMONAUT COMMUNICAT

By James R. Hay

The Port of Churchill uses VHF frequencies of 156.400, 156.550, and 156.600 MHz for Port Operations. WESTERN ARCTIC

In, the western arctic, information about the various oil company frequencies is quite hard to come by, however, two frequencies on which bases and/or oil rigs have been heard are 16377 and 13420 kHz upper sideband.

In the Athabasca-

McKenzie River area

there are five stations which operate on the frequency 5803 kHz usb. These are: VFF 7 Fort Chipewyan, Alta. VFF 6 Fort Simpson, N. W. T. VFH 3 Hay River, N.W.T. VFN 8 Norman Wells. N.W.T. NYO 21 Tuktoyaktuk,

N. W. T. ' Hay River is also equipped with 156.800 and 161.800 MHz. Canadian Coast Guard operates three other coast stations in the arctic: VFC Cambridge Bay, VFU 6 Coppermine, and VFA Inuvik, N.W.T... Each of these stations is equipped with 2182 kHz and 4363.6 kHz. Inuvik and Cambridge Bay also have 2598 kHz and 5803 kHz. Inuvik, in addition, has 6335.5 kHz, and the same two VHF frequencies as Hay River. Two telegraphy frequencies are in use at Cambridge Bay: 6351.5 and 12671 kHz. ALASKA

Alaska offers something to those who: interested in are northern DX, and who live on the west coast. Along with communications stations, there are also several Naval and Coast Guard stations. For those in 161.900 and Alaska, 162.000 MHz will offer public correspondence from several traffic stations, too numei to mention here.

On the 'MF there are some stations which can be heard in the southern areas when conditions are right. All of these stations will have 2182 kHz in addition to their working frequency; WKR Nome and WGG 58 Juneau are both using 2400 kHz,

WGG 53 Cold Bay and WDU 29 Sitka are both on 2312, WDU 26 Cordova and WGG 56 Ketchikan are both on 2397, and WDU 23 Kodiak uses 2309 kHz usb.

On HF, 8802.6 and 6509.5 are shared by KWL 43 King Salmon, KLW 39 Port Walter, and KWL 21 Juneau, and 4125 is shared by WBH 29 Kodiak, KGB 91 Yakute, KGD 58 Anette, and KGI 95 Cold Bay.

Station KXW Anchorage operates on 8291.1 The U.S. Naval kHz. station at Adak (NOX) can be heard on 500 and 450 kHz, and Kodiak (NOJ) on 500 and 470 kHz, both in cw, as well as on the following frequencies for Kodiak:

4143.6 4428.7 6218.6 6518.8 6521.9 8294.2 8718.9 8765.4 8768.5 kHz. ~

(DX'ing Ships on pg 13)

COMMUNICATIONS



'Just as with US space missions, the Russians have a communications network mission support.

Most frequently reported by listeners are transmissions in 19900-19998 kHz the range, just below 20 MHz WWV.

Occasionally, transmission just above 20 MHz will also be heard, most notably from 20003-20084 kHz., with considerable activity previously reported on 20005 and 20008 kHz, often CW and telemetry data.

Scanner enthusiasts|may srike paydirt listening to 121.75, 142.417, 142.40, 142.60, 143.144 and particularly 143.625, widely reported with FM voice on previous missions.

A detailed list of frequencies used for space communications is found in the Shortwave Frequency Directory by Bob Grove. ~



Coast Stations in Western Arctic and at Resolute



Coast Stations in the Eastern Canadian Arctic

DX' ING SHIPS IN THE ARCTIC By James R. Hay

In addition to the many coast stations which are in the arcit is also quite possible to hear ships in the arctic. The Canadian Coast Guard uses a fleet of heavy icebreakers in the Arctic during the navigation season to help commercial ships.

One frequency which is likely to see lot of activity is While this 6292.5 kHz. frequency is for code traffic, one can usually identify the callsign of the stations heard.

Other ships which may be heard include:

Arctic Surveyor, Unimo, Crosbie. Explorer II, Gjoa, Eastern Shell, Freedom Irving Birch, Service, Irving Cedar, Pacnorse, Pioneer Pelerin, Service, and Charles de Vanier. These are some of the ships which have been to the arctic in the past few years; is while there no that these quarantee ships will be in the north this year, many them make trips regularly each year.

Other than the icebreakers, the ships are either involved in the oil industry, supnorthern vilplying lages, or picking up grain from Churchill to take to Europe, or ore from some of the northern mines such as that at Nanisivik.

From now until November is the arctic shipping season, there's no time like the present to try for arctic DX.

For those interested in reading regulararctic about antarctic DX, the Canadian International Club has an Arctic DX column in its monthnewsletter. For information about CIDX. issue, and a sample send \$1 to CIDX, 6815-12 Ave., Edmonton, Alberta, Canada, T6R 3J6. My thanks to Bob Curtis, editor of Arctic DX for providing

some of the information

used in this article. '

Coast Guard Icebreakother ships and which you might hear this summer.

CCGS Camsell CGCW CCGS Des Groseillers CGDX CCGS J.E. Bernier CGBT CGGM CCGS Labrador **CGBB** CCGS Montcalm

CCGS Norman McLeod Rogers **CGBZ** CCGS Simon Fraser CGSJ CCGS Sir John A. MacDonald CGBK CCGS Sir John Franklin CGDT

CCGS Tupper **CGCV** CSS Hudson CGCG

The following Swedish Icebreakers ships to listen also for in northern Europe: SHPQ Ale

SBPQ Ejord SCYN Tor SHPR Atle SBXQ Oden

SDIA Ymer SBPT Frej SCKD Thule U.S.

Coast Guard ships which can likely be heard from Alaska include:

NRPN USCG Ironwood NLBH USCGC Cape Romain NODL USCGC Firebush NRUC USCGC Storis NHKW USCGC Confidence NRFY USCGC Flametree

NODU USCGC Sedge NRFJ USCGC Northwind USCGC Sand Tracker

USCGC Cape Coral Among the cruise ships which visit the

arctic are: GCCG Cunard Princess SKMW Lindblad Explorer PJSU Rotterdam

PJSF Statendam LFSA Sagafjord ELBM9Tropicale

> Daphne Island Princess Sun Princess

Pacific Princess (Yes, this is the "Love Boat").

Other ships which may be heard include:

VY7841 Robert LeMeur VOBJ Fred J. Agnich VCLM M/V Arctic VXMM Arctic Trader VYBL . A. C. Crosbie Chesley Crosbie simulkey broadcasts: VGQB VOTE Sir John Crosbie Irving Eskimo **VCRJ** VCTG Irving Ocean VYWD Edgar Jourdain **VGLN** Irving Arctic M/V Mesange VCLW

Neddrill II PGEF CZ3946 Pandora II VOPV Polar Prince **VGXZ** Jos. Simard Ludgar Simard VYZJ LAPH Skauvann

VGZX Lefrene **HPFO** Texaco Alaska OXKT Arctic Skou

Petrel

Coming in September--

HIGH SEAS RADIO

MILITARY **ENCRYPTED RADIOTELETYPE**

by R. F. Heard

yielded some interesting data con- success: cerning encrypted FSK RTTY from military bases.

The primary encrypted RT-TY mode used by the US Navy is 75 baud with a unit code of 7.00; thus, it is 106 words per minute.

If it were not cryptocovered, 106 WPM would be readily copyable with a standard 100 WPM reader or demodulator.

In the encrypted mode, the start and stop bits are not encrypted, and every 15th character is commonly a complete pause without a start/stop bit.

When idling, however, blanks separated by pauses one bit in length are transmitted. The usual shift is 850 Hz, sometimes 170 Hz.

When a channel comes up as a fleet MULCAST (Multiple Channel Broadcast) transmission, the shift is 85 Hz. These modes are common on many HF frequencies

The U.S. Navy also uses encrypted 50 baud/71.4 WPM (7.00 unit code); in this mode, even the start/stop bits are encrypted. Similar to the 106 WPM transmis-

sions, if it were not for encryption, this baud rate could be copied by a standard 67 WPM machine.

When heard in the HF spectrum, shift is usually 850 Hz; examples are often simulkeyed (simultaneously transmitted) on 7455, 10130 and 11689 kHz.

Canadian military station CFH in Halifax (actually Mill Cove) also uses 75 baud (7.00 unit code), 106 WPM, 850 Hz RTTY, and they also encrypt their start/stop bits.

CFH makes two encrypted

(1) 4347, 6425, 8542, 12814, 17084 and 73.6 kHz; and

(2) 4225, 6450, 8662, 12985, 16880, 22337 and 133.15 kHz.

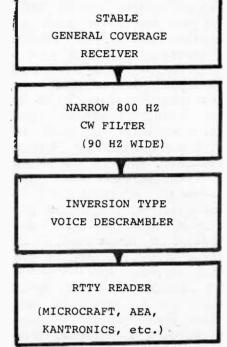
(NOTE: the two longwave frequencies utilize narrow shift keying)

Navy MULCAST U.S. generally consists of 16 channels, employing 85 Hz shift and another 85 channel spacing. HF MULCAST is actually a backup system for the primary satellite broadcast mode.

Although most MULCAST transmissions are 75 baud encrypted, UPI/AP news is often sent in the clear at 50 or 75 baud, and some weather is also sent in the clear at 75 baud.

But is it possible to extract copyable data from the multiplex-

ed channels? The system shown Recent computer analysis has below has been used with some



The CW filter selects the discrete channel desired, while inversion-type voice descrambler, commonly available to scanner listeners, is tuned to convert the tones from $\mathbf{C}\mathbf{W}$ filter sharp (approximately 800 Hz) back to tones near 2 kHz for the RTTY reader or demodulator.

The system shown here was used with an inexpensive Microcraft reader set for 170 Hz (85 Hz is internally adjustable if preferred).

This bare-bones approach to extracting readable copy from sophisticated military MULCAST broadcasts works suprisingly well. ~

CIA GRADUATES TO SATELLITE AGE

Sources close to Washington have informthe Central Intelligence Agency is keeping touch with field agents via satellite relays.

In one installation, a home TVRO dish is equipped to transmit as well as receive, using a 3M "Whisper 1000" portable terminal/printer 128K. RAM. ~

EXPERIMENTERS



WORKSHOP

ASSEMBLE THIS SIMPLE INDOOR SCANNER ANTENNA

By Bob Grove

Many apartment dwellers would like to improve their scanner reception but are unable to erect outside antennas.

While the little collapsible whip provided with scanners do a remarkable job for local reception, some improvement may be realized with a specially-designed extension antenna system.

Recently, two solid weekends were devoted to experimentally developing a simple, inexpensive indoor scanner antenna which offered some improvement over that little whip.

While the reception will not be anywhere near that provided by a fullsized outside antenna, some improvement may be offered, especially if the antenna is hung or taped high on an outside wall or against a window.

Mount with the appropriate elements vertical and horizontal as shown, running the coax away horizontally for at least 2-3 feet.

Try to stay, away from electrical wiring, heat and air ducting, and other large metallic surfaces.

Experiment with several alternate locations while listening on various frequencies to weak signals of interest for best compromise reception.

There are no tricks; absolutely any kind of wire may be used, insulated, stranded, solid, thick or thin....it doesn't matter.

Coax may be any variety because the run will be short -- a few feet at most. If you can find attic space,

BUILD A VOICE UNSCRAMBLER

by Jon E. Zalac

Have you ever listened to your scanner and all of a sudden the clear voice that you've been used to hearing now sounds like Donald Duck? If this has happened, you are now listening to a mode voice scrambling call speech inversion. The circuit shown here will enable you to "unscramble" those unintelligible voices. It will not work on digital voice scramblers or frequency hopping.

To determine if this circuit will work in your area, the first thing you must do is listen to the voice coming from your scanner and if it sounds like the voice is backwards, mixed up, or has a Donald Duck sound to it, this circuit will unscramble the voice.

About the Circuit

This circuit inverts the voice back to its normal sound. As shown in the circuit, the inverted audio from the scanner passes through the DPDT switch into IC1 which is a balanced IC2 is a phase locked loop oscillator which injects reference frequency into IC1. The sum and difference frequencies appear at pin 12 of IC1, are filtered, then passed to audio amp IC3.

The circuit was designed to operate from 9 to 13.8 VDC. Since the output of IC2 (reference frequency) can be affected by fluctuat-D1 are used to hold the operating supply around 9 volts. circuit operates on 12V.

R16 determines the reference frequency to be in-Jected and mixed with IC1 to unscramble the inverted

216

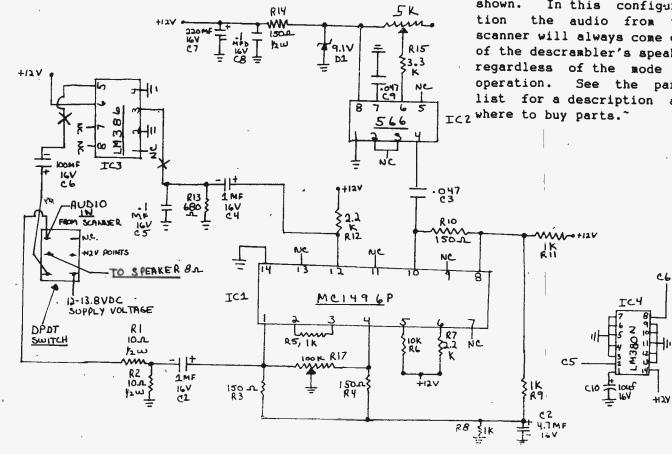
opeech. 1C3 is a 1/4 watt audio amp. If more audio is desired, an alternate method is also given.

IC4 is a 2 watt audio amp. Simply remove IC3 at the X's shown in the circuit (pins 3 and 5 ofIC3) and substitute IC4 in place, connecting IC4 as shown. On IC4 pin 2 is audio in (connect at the X which is near C5) and pin 8 is the output which is connected to the minus of C6.

Construction

Try to keep all leads as short as possible due to the high gain of these chips; a circuit board is ideal. R1, R2, and R14 are ing supply voltages, R14 and 1/2 watt resistors, the rest are 1/4 watt. Construction is straighforward The rest of the simple. R17 is a small trimpot and R16 is an ordinary carbon pot. Observe polarities of all parts (IC's, capacitors, and diode).

> Wire the DPDT switch as shown. In this configuration the audio from the scanner will always come out of the descrambler's speaker regardless of the mode of operation. See the parts list for a description and



then go for a full-sized antenna and good coax.

Give the little Grove indoor scanner antenna try, and let us hear of your successes and improvements so that we can pass the information on to our readers in Monitoring Times!~

(CONNECT TO CENTER CONDUCTOR)

20" (CONNECT TO SHIELD BRAID)

IMPROVING THE BEARCATS

by Art Kimball

RECORDING OFF THE AIR

While the easiest method to record is to place the tape recorder microphone near the speaker of the scanner, quality is often unacceptable...not mention the inconvenience of picking up room noises along with the scanner audio.

The following device not only allows direct coupling of the line output to the recorder, but also isolates the recorder from scanner ground on the audioline thereby eliminating hum and the need for the uncoupling capacitors suggested by Electra.

The solution is a simple audio output or audio driver transformer in the record line. The specifications are not at all critical. In tests, I have used one with 10K Primary and 2K Secondary and one with 1K Primary and 500 Ohm Secondary. The main consideration is size.

Radio Shack has one that is nearly "perfect (Part No. 273-1380) for \$1.29. A Calectro Model D1-728 or D1-722 also works fine and can be found at most electronics stores. Just ask for the smallest audio driver transformer they carry with a 1K to 10K Primary.

Connection is extremely simple. First cut off the center tap leads (if there are any) from both sides of

Cu

ELECTRICAL PROTECTION AND FILTERING FROM ESP

Of increasing importance in this solid state age is protection of vulnerable electronic equipment from AC-line-carried high voltage spikes.

Perhaps of equal importance with the widening distribution of computer equipment is relief from radio frequency interference (RFI).

One company which specializes in such add-on devices is Electronic Specialists, Incorporated (171 S. Main St., Dept. MT, Natick, MA 01760).

Their free catalog lists an extensive depth of products for CB, ham, short-wave and scanner and computer protection. These products include equipment isolators, AC power line filters and suppressors and antenna filters.

We recently sampled two of those products, the models SFK33M and SFK33S, for a lab test here at MT headquarters.

the transformer. Connect the Secondary side to the scanner record output, and the Primary to the microphone input of the tape recorder.

If both sides of the transformer have one wire that is the same color, consider them isolated ground returns to the cable shields.

You may wish to attach a mini phone plug to one side of the transformer and a mini phone jack to the other. (If you want to make this an integral part of the patch cord, you can, instead, attach the one side to one end of a patch cord with a plug on the other end.)

If the recorder you are using has only a microphone input, you will probably need some attenuation. Experiment with various values of resistors in series on the "hot" side of the output of the transformer, until you find one that gives you the best level. If your

The SFK33M (\$82.30) is a quad relanced-pi section filter with internal spike protection (Pañasonic metal oxide varistors) featuring up to 65 dB attenuation of noise in the 10 kHz-200MHz range.

Spike protection of up to 9000 amps instantaneous is provided with ten amps (1250 watts) circuit load.

The SFK33S (\$62.95) provides dual pi section filtering and no MOV transient clamping.

PUTTING THEM TO THE TEST

Several separate experiments were performed to test the noise filtering capability of the two units.


We found that the filters worked best when installed on the AC cord of the offending appliance rather than on the affected receiver (although some relief was noted that way, too).

This is no doubt due to the early prevention of the RFI from reaching the power lines where it can be radiated (an ounce of pre-

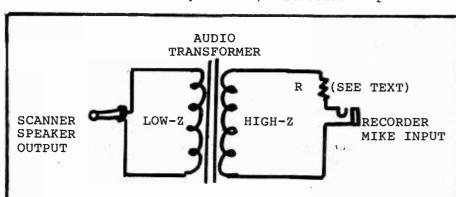
recorder has a line input, you won't have to bother with this.

The entire device can be wrapped in electrician's tape to prevent shorting, or with a little ingenuity, you can find a small plastic jewelry box (such as the kind a very small tie tack or pin comes in) and install the transformer in it with a plug attached to the box and a jack on the other end.

This neat package allows you to use any patch cord with it. I stole such a box from my wife for my installation. (See photo!)



The hum-immune scanner recorder coupler



Schematic diagram of recorder coupler


vention...).

Brush-type motors (hand drills, sweepers) are particularly troublesome, and the ESP filters installed on their cords were quite effective in reducing their interference, especially when the cords were wrapped up tightly to provide additional trapping.

Page 15 Monitoring

Oddly enough, the filters seemed to be more effective when used on twowire appliances than those with a third wire ground.

Computer-generated RFI was considerably reduced, especially when compared to another brand selling at greater cost.





listener's log

CW INTRIGUE

Freq.

Reader Don Schimmel shares a recent logsheet of interesting intercepts he has heard on the shortwave bands.

Can any of our readers identify some of these phantom CW communicators?

repeated
ed tape
sh govt
ure grps;
at end of
10 groups
ter grps
pecial
AA, OE,
Γ
per/fig.
ter grps.
guese
text
repeated;
nar grps
very slow;
4 & 6 sent
normal
on; rest
cut; pos-
match up

is as follows:

A-1, U-2, V-3,

4-4, E-5, 6-6,

Times	July	August, 1983
		B-7, D-8, N-9,
		T-0.
6602	0105	5 fig. groups
13429	2214	HRL4 DE HRL2.
		Honduran govt.
6614	0059	"28 DE 83"
7600	0106	"83 DE 28" &
		"45 DE 28"
13479	0141	other end of
		13487 link
		(below)
13487	0145	5 letter grps
1010,	V-15	(prev. 13439)
13439	2126	2/3/4 letter
13437		groups
7601	0331	5 letter grps
7601	0331	as on 13487
6600	0228	
8800	0220	as on 13487
6623	0239	other end of
6623	0233	6600 link
12422	1733	
13422	1/33	navy
7421	0300	
7431	1222	Port. traff.
13546		•
7492	1402	
7492	1800	
		CSA IMI (also
		heard on 10140)
7487	1757	other end of
		7492 link
		NUCLEAR POWER
		ocated near Oak
	, Ohio	
Contr	buted	by Kevin Trickey
		Delta, OH
Active	Freg	During Emergency
		awa Co. Fire
39.56	5 Ott	tawa Co. Sheriff

111111	and period considerate
33.86	Ottawa Co. Fire
39.56	Ottawa Co. Sheriff
39.58	••
39.72	89
47.22	OH Dept. of Trans.,
	Cak Harbor&Ott. Co.
151.025	Ottawa Co. Eng.
	(KAR962 & 3)
155.805	Ottawa Co. Disaster
	Serv. Agency
Official	ls/Davis-Besse Siren
451.425	Toledo Edison -
	Emerg. Control Ctr.
461.50	Davis-Besse Secur-
	ity (KXC216)

Kevin advises us of several errors which crept into his frequency lists on p. 16 of the May/June MT.

Onondaga Co. Sheriff should be 154.74.

Auto Club should be 150.935-150.965.

Onondaga Co. Fire should be 155.715 and 155.775.

Phoenix PD should be 45.40. ~

NEXT MONTH: A Comprehensive listing of central California scanner frequencies!

GROVE TO SPEAK AT ASHEVILLE HAMFEST

Bob Grove, editor of Monitoring Times and president of Grove Enterprises, will be a featured forum speaker at the Asheville, N.C. hamfest July 30, 1983 at 2 PM at the Civic Center. Bob's topic will be his

favorite, "Listening Intrigue". New equipment available to the listener will also be highlighted.

mm

The Low Down On Elf

By Larry L. Ledlow, Jr.

In Part 1 we introduced the unique characteristics of the extremely low frequency (ELF) band, including abilities to penetrate earth and water and to propagate over very long distances relatively unattenuated.

We also discussed some of its disadvantages including noise from lightning and ionospheric phenomena. Further, the bandwidth available for communicating at ELF is extremely limited. The Navy feels that despite its disadvantages, ELF may serve a useful role in maintaining communications with its submarines, allowing them to remain submerged at safe depths.

In Part 2 we are concerned with how to transmit ELF signals, with special consideration of antennas. fore describing particular types of antennas, a review of certain ELF antenna fundamentals is necessary, because many concepts familiar to the antenna designer working with higher frequency ranges must be handled differently. Antenna gain antenna pattern, for example, need special consideration at ELF.

Any radio frequen-· cy signal is sent via electromagnetic waves. There are BOTH electric and magnetic field components, to the waves, each at right angles to the other. Familiar receiving antennas (half wave dipole, yagi, etc.) take advantage of the electric field in order to induce a current in the antenna.

At ELF it is sometimes advantageous to detect the magnetic field; a commonly-used magnetic field antenna is the loop antenna. Broadcast band and LFDXers are familiar with this type of antenna.

Far (i.e., many wavelengths) from the source of an electromagnetic signal, the wavefronts are essentially flat; we call these electromagnetic waves plane waves. When detecting plane waves a receiving antenna, whether electric

or magnetic. should be aligned such that it is sensitive to the appropriate field component. In other words, if we to use a yagi ("beam") antenna to receive, we should align our antenna so that it lies in the same plane as the electric field component.

By convention, we say that if the electric field of the e-m wave is vertical with respect to the surface of the earth, then the wave is vertically polarized.

Closer to the source, however, the relationship between the field components and the direction of propagation is no longer so simple. This is the case with ELF, because wavelengths are on the order of 1000 miles, and the receiver will never be very many wavelengths from the transmitter. Thus, the choice between a magnetic or electric type of antenna may be different, and its alignment for maximum effectiveness would be different.

We also have to consider that the anused may tennas within conducting medium--a submarine's antenna is surrounded by seawater, for ex-Then, amole. terms used in conventional systems such as antenna pattern, effective length, gain, and radiated power become misleading.

In order to distense are of constant and performance to designers of characteristics in systems. Even at conducting media it is high radiating necessary to go back to ciencies and high very basic concepts. Capacities can only doing so, scientists achieved with have come up with the structures. For following definitions ple, a VLF facili for describing antennas.

Receiving antenna sensitivity is expressed as the equivalent noise field (ENF), the root mean square (RMS) open circuit noise voltage of the antenna divided by the effective length of the antenna. In principle, the LOWER the ENF the HIGHER the sensitivity. The effective length of the antenna is the ratio between the output voltage and the arriving electric

field strength of the signal, considering both direction and polarization of that wave.

Does this read like a physics text so far? Do not despair, we are just getting to the good part!

With regard antenna efficiency, a general rule of thumb is that the greater the physical size, the more efficient an antenna will be. Since ELF wavelengths range from 1000 to 10000 km, it is unreasonable to expect practical-size ELF antennas to be very inefficient. Simple power inefficiency does not make an antenna unusable, however. Other factors such as cost of construction and space availability may make an antenna acceptable even without much power efficiency.

Furthermore, power efficiency is not, a consideration in receiving antennas. Ιf an antenna is sensitive enough (i.e., the ENF is low enough) for atmospheric noise to be received, then it is generally acceptable for receiving communications. However, ELF receiving antennas of this sort would be unsuitable for transmission, because an antenna current high enough for transmitting would probably melt the antenna conductors or, at the very least, lead to voltage breakdown of the insulating material.

Many problems encountered with VLF antennas are of concern ELF systems. Even at VLF, high radiating efficiencies and high power capacities can only be achieved with huge For examstructures. ple, a VLF facility at Cutler, Maine, is in form of two umbrella-shaped. toploaded vertical monopoles, each about 2 km in diameter and 250 meters high! Its grounding system uses 3000 km of copper wire. At 20 kHz its radiating efficiency is about 86% has a voltagebreakdown-limited radiated power of nearly 2 megawatts.

At ELF, where the wavelength is 100 times greater, it can be seen that construction prob-

lems become almost insurmountable. Calculations have been done to show that at 100 Hz the Cutler antenna would radiate a maximum of only 15.6 milliwatts! The radiation efficiency drops from 86% at kHz to approximately 0.1% at 100 Hz!

Vertical antennas, such as those constructed at the Cutler, Maine facility, are clearly unacceptable for ELF transmission.

One type of antenna does, however, appear to be favored over others for ELF transmission--the horizontal electric antenna. Basically, this antenna consists of a very long, insulated wire running parallel to the earth's surface. Each end is grounded, and at the center of the wire the transmitter is connected.

The advantages of a horizontal electric antenna over others depend on its use of the ground to provide a return path for the current.

Airborne transmitting antennas are at a disadvantage because no grounding is possible. The choice for an ELF antenna to be used in an aircraft is limited to a vertical and a horizontal magnetic Both pose severe size and weight problems for anything other than very short range communications, as we shall see later.

A rather interestidea proposed by M.G. Morgan in 1960 was the use of an island as a natural ELF/VLF antenna. Microwave TV enthusiasts may be familiar with slot antennas. A microwave slot antenna consists of narrow holes, or slots, cut into a large sheet of metal which serves as a ground plane for the antenna. Because there is a great difference , between conductivity of slots (0 conductivity) and the ground plane (very high conductivity), the slots will tend to radiate if they are the correct size.

Morgan's idea is that an island is of much lower conductivity than the surrounding seawater and can therefore be used as a slot in a large ground plane. If the island

is long and narrow, it begins to behave very much like a conventional slot. By placing a transmitter in the middle of the island with terminals grounded in the ocean at both ends, the island can radiate a signal!

Unfortunately, it has been demonstrated that this method offers no more power than a transmitter grounded with the same length of cable on a very large area of soil with the conductivity as same the island. And there is no island on earth which meets the required conductivity difference between the island and the ocean!

А 1000 antenna . comes to mind. With all practical considerations, the distance a loop antenna may be used to transmit over is considerably less than that of a large, fixed array (100 km 10,000 versus km). This is because of the necessary antenna dimensions and/or current values required to generate relatively high strengths field great distances.

In order to be competitive with a large ELF array, a loop would have to have a moment magnetic about 400, 000, 000, 000 ampere-square meters. What does this mean? significance is better demonstrated through example.

Suppose an aircraft loop antenna encircled an area of 10 square meters (approximately the maximum we might expect an airplane to accomodate). The current required for the loop would be 4,000,000,000 am-And even if peres!!! the area of the loop were increased to million square meters, the current would still have to be 400,000 amperes!

There are two kinds of loops to consider--the air core loop and the ferromagnetic core loop. One "practical" design suggested by one researcher involves an air core loop some 2 meters in diameter weighing almost 5000 pounds. This loop would dissipate more than 8.5 kW.

A ferromagnetic core loop with the same

signal strength would require a cylinder 2.5 meters in diameter and 0.5 meters long. This antenna would weigh as much as 6500 pounds and at 60 Hz would dissipate approximately 6.5 bu

There are other problems associated with ELF loop antennas in mobile applications. In particular, interference problems with the other electrical systems in a vehicle would be extremely difficult to solve.

Earlier we discussed a horizontal electric dipole. Conceivably, we could have VERTICAL electric dipole suspended, say, from a helicopter or a It turns out balloon. that the power, weight, and maximum voltage of a vertical dipole are well within practical limits.

But, it would be necessary to have the antenna hang vertically, and with vehicular motion this would be unlikely. If the antenna were to remain motionless it would be better to have a horizontal electric dipole Other on the ground. problems, such as establishing a feedpoint in the center of the wire far away from the aircraft may degrade system performance even further.

One additional concern with ELF transmitting design is that It is posof safety. sible to generate electric horizontal field at the surface of the earth of sufficient intensity to be dangerous. Even a much smaller field can be danif a person gerous touches a long metal conductor (e.g., a wire fence) running parallel to the antenna wire. the maximum Therefore, electric horizontal field must be limited to a small enough value so that relatively few near the structures antenna would be long establish to enough dangerous potentials.

To a certain extent, the large scale ELF facility is very much like an electric power distribution system. One significant difference, though, is that the ELF antenna is a one way conductor of current with the return path via the ground.

A power system is balanced with respect to ground, consisting of parallel conductors with a net current flow very much less than that in an ELF transmission system.

Interference, from such a system may affect power distribution systems, telephone networks, railway signalsystems, ling lines, and any other system where long conductors are an integral Installation of part. appropriate isolation transformers may considerably reduce, not eliminate, interference with these sys-

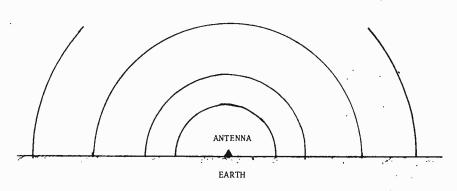
But what about the magnetic fields induced by a large ELF antenna? It has NOT been demonstrated that there are detrimental effects of strong magnetic fields on plants, animals, or people. Further, in-

terference should only effect sensitive electrical instruments.

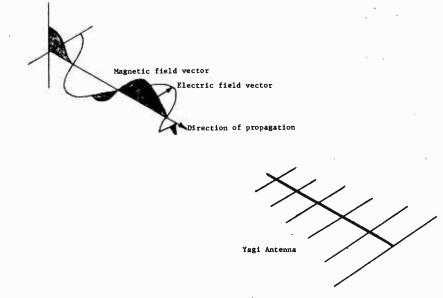
The US Navy has been very concerned with these problems and their solutions for many years because of their development of their SANGUINE/SEAFARER systems.

ELF transmitting antennas, then, have to problems special overcome. In particular, size, weight, and requirements current their principle are disadvantages. The ELF receiving antennas also have special problems, but these are generally not the same as with transmitting antennas. ELF receiving antennas do require certain design considerations and therefore deserve detailed look. In Part 3 we will study these considerations. ^

IONOSPHERE



This figure illustrates that as distance from an antenna increases to many wavelengths, the wavefronts change from spherical to planar in shape. In many calculations, considerations are simplified with plane waves. Unfortunately, with terrestrial ELF propagation we are never very many wavelengths away and so have more complex problems.



An electromagnetic field consists of two components- an electric field and a magnetic field-- which oscillate in a particular way. If we use an electric field antenna, then for optimum reception the elements must be aligned with the electric field vector.

U.S. PROPAGANDA:

FANNING THE HOT FLAMES OF THE COLD WAR

Shortwave listeners who have RTTY equipment are missing quite an eyeful if they haven't tuned into the strongly-editorialized news transmissions of the United States Information Agency (USIA) and the Voice of America (VOA).

These hotly-worded broadcasts are intended for reception by embassies, State Department installations and other pro-west sources of news information.

Transmissions are 100 WPM 425 Hz shift. Look for them at 5460, 10880, 10992, 12223.5, 13770, 13995 and 18542 kHz. ~

NOAA WEATHER RADIO

by Lawrence I. Cotariu

"A Tornado Warning has been issued for LaSalle and Putnam Counties in Illinois. At 5:00 P.M. a tornado was sighted 35 miles north of Peoria moving northeast at 25 MPH. Radar has confirmed this storm."

"Heavy rain will continue to move into east-central Mississippi and a flash flood warning has been issued." "A few tornadoes are possible from the Gulf Coast of the state to 100 miles inland."

"An earthquake of magnitude 7.3 has occurred in Tokyo, Japan. A possible Tsunami (tidal wave) may develop within the next 12 hours and head towards Hawaii."

....Such are some of the bulletins issued from various National Weather Service Offices in the United States. Storms and other natural phenomena can cause numerous injuries and extensive property damage. Since the late 1940's it has been the goal of the Weather Bureau to provide enough warning to the public so that people may take necessary precautions to protect themselves and their property.

While tornadoes have been known to occur in near-

ly every part of the world, they are most numerous in the Great Plains of the United States. One reason is the proximity of the Gulf of Mexico to the Great Plains.

The Gulf supplies abundant moisture that feeds the developing storm over the middle of the country. Giant cumulonimbus clouds, spawner of the tornado, achieve heights of 50,000 in the Plains. The Rocky Mountains help channel the Gulf moisture into the Central Plains. Additionally, the jet stream provides the spinning motion necessary for the funnel cloud.

Tornadoes can occur any time of the night or day, but in the Midwest, most occur just before the time of the highest temperature: between 4:00 P.M. and 8:00 P.M.

On the average, 625 tornadoes are reported each year in the United States, but the figure continues to rise.

Hurricane Betsy, which occured between August 27th and September 12th, 1965, will long be remembered for the destruction it brought to Louisiana. Betsy passed through the Bahamas, but modest tides and adequate precautionary measure prevented serious damage. As it crossed the Florida Keys,

flooding and high winds hit areas south of Ft. Lauder-dale. Wind gusts in the Keys were estimated to be about 160 MPH.

On moving into the Gulf of Mexico, Betsy changed course to a more northdirection westerly and accelerated its forward The storm reached speed. the New Orleans area in the afternoon of September 9th with an eye 40 miles in diameter. Damage from Betsy in Louisiana alone amounted to over one billion dollars!

BE PREPARED

The National Weather Radio Service is operated by the National Oceanic and Atmospheric Administration (NOAA) of the United States Department of Commerce. It provides continuous broadcasts of the latest weather information directly from National Weather Service Offices.

Taped weather messages are repeated every 4 to 6 minutes and routinely revised 1 to 3 hours, or more frequently if needed. Most stations operate 24 hours daily.

The broadcasts are written to cater to the needs of the people within the receiving area. For example: stations along the sea coast and Great Lakes include special weather information for boaters, fishermen and others engaged in marine activities.

Inland broadcasts often provide information for farmers.

During severe weather, National Weather Forecasters interrupt routine weather forecasts and substitute special warning messages.

Such receivers sound an alarm indicating an emergency exists, alerting the listener to turn the receiver up to an audible volume or, when operated in a muted mode, are automatically turned on so that the warning message is heard.

NOAA Weather Radio

Broadcasts are made on one of seven VHF FM frequencies: 162.400, 162.425, 162.450, 162.475, 162.500, 162.525 and 162.550 MHz.

The National Weather Service operates more than 350 stations; approximately 90% of the nation's population is within listening range.

Weather radio receivers, both crystal-controlled and tuneable, are available in a variety of styles and prices. Recommended receivers with a 0.5 to 1.0 Microvolt sensitivity for 20 Decibel quieting, selectivity of 45 to 80 db down + 25 kHz, tuneable or switchable to all frequencies, warning alarm features, dual power source of AC/battery (with automatic switch-over to battery during commercial AC power outages) and collapsible or fixed indoor telescoping antenna with provision for external input connection.

When the receiving antenna is inside the building, some of the signal will be absorbed or reflected by the material which makes up the building.

In fringe areas, placing the radio and attached antenna close to a window on the side of the building from which the broadcast comes will often substantially improve reception.

The use of a properly matched outside antenna will improve the reception of the broadcast. The range and clarity of the reception is dependent upon the antenna height and its orientation.

Weather radio transmits a vertically-polarized signal; therefore, a matching receiving antenna (elements up and down, perpendicular to the ground) that will receive signals in the 130-175 MHz range will give best reception.



Baudot or ASCII for hard copy

Morse Reception: 6-55 wpm standard (simple user adjustment for higher speeds). Automatic speed tracking & word space adjustment.

RTTY/ASCII Operation: Decodes RTTY (45, 50, 57, 74, 100 Baud) and ASCII (110 & 300 Baud), Auto CR/LF, automatic threshold control, selectable unshift on space, limiter is switch selectable, solid state tuning "meter". Demodulator has 3 fixed shifts and 1 tunable shift, user selectable printer outputs in ASCII or Baudot for all modes with crystal controlled baud rate generator. RS232, TTL & isolated loop outputs. User adjustable autostart.

Video Display Formats
(User Selectable)

16 lines x 32 characters, 16 lines x 72 characters. 25 lines x 32 characters, 25 lines x 72 characters 50 or 60 Hz operation. Cursor, on or off

Price \$49500

FOB factory

We accept

Mastercharge, Visa

Built-in 115/230v power supply

ALL INFO-TECH EQUIPMENT IS MADE in the U.S.A.

Order direct or from these dealers

Colmay Products 14903 Beachview Ave. White Rock, BC Canada V4B 1N8 (604) 536-3058

INFO-TECH ELECTRONIC

Manufactured by:
DIGITAL ELECTRONIC SYSTEMS, INC.
1633 Wisteria Court • Englewood, Florida 33533

Dialta Supply 212 48th Street Rapid City, SD 57701 (605) 343-6127

Electronic Equipment Bani 516 Mill Street Vienna, VA 22180 (1-800) 368-3270

(1-800) 368-3270 **Gilfer Associates** 52 Park Avenue Park Ridge, NJ 07656 (201) 391-7887

Park Ridge, NJ 07656 (201) 391-7887 Global Communication 606 Cocoa Isles Blvd. Cocoa Beach, FL 32931 ~(305) 783-3624 8342 Olive Blvd. St. Louis, MO 63132 (1-800) 325-3636 **Michigan Radio** 35628 Jefferson Mt. Clemens, MI 48045

Ham Radio Center

(313) 469-4656 Universal Amateur Radio 1280 Aida Drive Reynoldsburg, OH 43068 (614) 866-4267

Grove Enterprises, Inc. Brasstown, NC 28902 (1-800) 438-8155



Tune In Canada

by Norman H. Schrei..

The first edition of the "Tune in Canada" column brought in a fair amount of response, and surprisingly, not all of it from Canada.

From Melocheville, Quebec, a reader informs me that the Saint Lawrence Seaway Authority uses 156.700 MHz and call sign VDX 20 in The microthat area. fiche reveals the company code of 200040 and other frequencies licensed to the same agency: 141.735/139.095 VDX 20; also call 156.800 MHz call sign VDX 20.

In Iroquois, Ontario the agency is licensed for the following frequencies and calls: 141.735/139.095 call VDX 21, also 156.450 call VDX 21, VDX 21, 156.550 call VDX 21, 156.800 call VDX 21, 170.730 call 465.1625 call VDX 21.

Another reader writes with information on the RCMP which in the Windsor, Ontario area has a simplex operation on the fol-**Powing** frequencies: 140.190 MHz, 140.310 MHz, 141.400 MHz and 140.490 MHz. All stations use the call sign XJO 45 and the associated company code is 800428.

He also reports that CBET TV (Channel 9) uses the frequency of 163.380 MHz. I did find a frequency in Windsor, and suppose that is the station in question, but like verification. The call letters there are VCY 920 and the company code is 600055.

Speaking of Windsor, I was there lately doing research on an upcoming directory. While there I tuned 455.350 across This frequency is used by radio station CKLW to send the programming from their studios in downtown Windsor out to transmitter site.

Ву way of the state of Illinois comes information concerning frequencies in various areas of Canada. reported fre- / first quency comes from Keling, Sask. And that is 46.060 MHz and call sign XNL 576. This station is supposed to be

ter, Ltd. . (1

One listing which did send me was located on the microfiche: Station XLK 471 operating on 40.060 MHz in Lundy, NS. This station is supposedly operated by the Atmospheric Environment Service and the company code is 821971. That same call letter and company code comes along with another frequency in Lundy, that being the freauericv pair

Here are a few mysterious frequencies that I have not identified as of yet in the

used by Adams Argo Cen-

451.2875/456.2875.

Callsign Co. Code Frequency MHz 600064 CBLFM 94.100 CF 346 500010 401.7279 800745 CGD 364 166.080/163.050 463.3625/468.3525 800745 CGD 697 800745 CGD 704 463.175/468.1875 900074 CGD 273 152.350 900074 152.480/157.740 CGG 273 900074 152.510/157.700 CGG 273 152.525/157.785 CGG 273 900074 CGG 273 900074 152.540/157.800 900074 CGG 273 152.550/157.815 CGG 273 900074 152.570/157.830 CGG 273 900074 152.585/157.845

CGG 273

CGG 273

CGG 278

CGG 278

XJK 787

XJK 774

CGG 278 454.650/459.650 CGG 279 452.600/457.600 CGG 501 453.550/458.450 142.800/138.780 153.905 I do believe that the majority of the above (especially company codes 900074 and

800745) are mobile tel-

company related and I

telephone

or

ephone

152.615/157.785

152.630/157.890

454.600/459.600.

454.625/459.625

believe that a couple are police frequencies. Now for information that can be identified: this list comes out of the Chatham, Ontario

900074

900074

800745

800745

800745

800745

900074

854264

836281

FREQ	CLSGN	USER
42.060/42.220	XJB 76	Ontario Provincial PD
46.680	XLN 408	Ontario Natural Resour.
46.700	XLN 408	Ontario Natural Resour.
46.760	XLN 408	Ontario Natural Resour.
46.860	XLN 408	Ontario Natural Resour.
140.190	XJL 214	RCMP
140.310	XJL 214	RCMP
140.400	XJL 214	RCMP
140.490	XJL 214	RCMP
140.970	XJP 202	Ontario Provincial PD
141.435/139.155	XJP 202	Ontario Provincial PD
141.690/139.455	XJP 202	Ontario Provincial PD
142.770/138.750	XJP 202	Ontario Provincial PD
142.770/148.750	XJL 496	Chatham Police Dept.
143.655/139.065	XJP 202	Ontario Provincial PD
153.770	XJH 384	Chatham Fire Dept.
154.070	XJL 511	Chatham Fire Dept.
154. 325	XJH 307	Chatham Fire Dept.
154.550	XJH 307	Chatham Fire Dept.
154.680	XJH 307	Chatham Fire Dept.
160.665	CHB 635	Canadian National RR
160.785	CHB 635	Canadian National RR
160.935	CHB 635	Canadian National RR
161.115	CZA 507	Canadian Pacific RR
161.415	CAZ 345	Canadian National RR

(Continued on page 20)

www.americanradiobistory.com

National Radio

Club Convention

Labor Day weekend is slated for the 1983 National Radio Club convention to be held in Enfield, Connecti-

NRC is one of the oldest listening clubs in the country, specializing in AM broadcast band DX'ing. Interested members and readers may learn more about the club and its convention by writing: National Radio Club, 1983 Convention, P.O. Box 118, Poquonock, CT 06064.

Toronto area, and again reader input would be most helpful.




THE ULTIMATE Coverage 100 kHz to 30.0 MHz NRD-515 RECEIVER \$995 NRD-518 96 channel Memory

The Japan Radio NRD-515 offers more features than any other receiver in its class. JRC has earned a reputation for outstanding quality and unexcelled performance. Key features in-

- # Digital VFO with Phase Lock Loop synthesizer combined with a phototype rotary encoder results in tuning totally free of backlash, reading error and secular variation. The frequency is controlled by pulses that are generated by rotation of the tuning dial so that one rotation covers 10 kHz in 100 Hz steps. A rapid UP/DOWN switch is provided.
- * Continuous coverage from 100 kHz to 38 mHz in the AM, LSB, USB, CW and RTTY modes. The NRD-515 utilizes an up-conversion double superheterodyne circuit that virtually eliminates images.
- # All solid-state design using the newest semiconductors including low-power Schottky TTL ICs and CMOS ICs. *Extremely stable ... great for RTTY.
- # Effective Pass-Band tuning is provided to eliminate adjacent channel interference during CW and SSB reception. #ONE YEAR limited warranty!
- * Selectivity can be controlled independent of mode. Any filter can be used in any mode. 6 kHz and 2.4 kHz provided, .6 kHz and others available.
- # Delta Tune for fine adjustment of receiving frequency.
- # Three position Automatic Gain Control. *Noise Blanker.
- * External VFO input. *Three position attenuator. *AF and RF controls.
- # A wide selection of outputs for RTTY demodulator, recorders, etc.

For more information on this or other SWL products write to:



Universal Amateur Radio - Osterman - SWL Dept. 1280 Aida Drive Reynoldsburg, OH 43068 Phone: 614 866-4267 Thio residents add 5.5% sales tax. Master Card & Visa Accepted. Prices do not include shipping.

(Canada con't from pg 19)

		·
161.475	CZA 507	Canadian Pacific RR
162.120	CJP 87	Union Gas Company
162.690	CJP 87	Union Gas Company
163.950	XNC 42	Courtesy Cab Co.
164.370/168.390	CHC 213	Essex Communications
165.495	CGE 231	Bell Canada, LTD.
166.740	XJP 76	Ontario Provincial PD
460.560/465.560	VCZ 69	Chatham Coach Lines
406.706/407.706	ACT 03	Chaviam Coach Lines

That should conclude this edition of "Tune In Canada", but remember that with your assistance in providing frequencies, locations and call letters, I will be able to expand the information you to more fresupply

quencies in your area. Once again you can contact me by mail by writing to: Norman H. Schrein, 1107 Sharewood Court, Kettering, OH) 45429, or if you wish to call, you can call | me at 513-298-5746. ~

MONITORING is pleased to present a riew column to be inaugurated soon. Thibodeau, Gilles a bilingual listening enthusiast in Quebec, will host the column.

French-speaking radio hobbyists are invited to write directly to Gilles, enclosing a self-addressed, stamped envelope for personal replies and for contributing material for emergency the Canadian column.

Naturally,

TIMES in English are also appreciated!

> Readers may write directly to: Gilles Thibodeau, 3653 Montcalm, Lac Megantic, Quebec, Canada G6B 2H8.

Gilles would like to expand his collection of airport aircraft frequencies and is looking particularly for airport posecurity, cuslice. toms. maintenance, (ground only), fuel companies and aircraft companies Canadian contributions (ground communications).

A sampling of active aeronautical frequencies for the Montreal area is shown here

DORYAL INT'L AIRPORT (all frequencies MHz): Communication: Montreal Radio 122.2, 126.7 Montreal arrival: 125.15, 118.9, 287.2

Dorval Tower: 119.3 Ground: 121.9, 275.8

Montreal Departure: 124.650, 323.2

Clearance Delivery: 125.6

VFR Advisory Service: 125.4, 268.3

International Air Carrier: 126.9

ATIS: 120.2

Shell Aero Center: 122.85

Esso Aviation: 129.3

Texaco: 122.95 Customs: 162.180

MONTREAL MIRABEL INTERNATIONAL AIRPORT

Communication: Montreal Approach 125.15, 287.2

Mirabel Tower: 119.1

Ground: 121.8 Apron: 122.4 De-ice: 123.45

Montreal Departure: 124.65, 125.15, 323.2

Clearance Delivery: 120.5

VFR Advisory Service: 125.4, 268.3

ATIS: 125.7

Montreal Centre: 132.35, 133.225, 134.4, 229.2,

245.0, 294.0

AIR CANADA

Base nationwide: 460.700, 462.425

Mobile nationwide: 468.28


467.4375, Base/mobile Dorval Airport: 462.425, 167.850

En route aircraft: 128.050, 130.175, 130.375, 130.975, 131.000, 131.900, 133.225, 135.050

Additionally, Gilles reports reception of US skip on the following frequencies late afternoons: 30.58 (page), 30.695, 30.70, 30.74 (Morgan City), 31.35 (page), 35.22 33.78, (page),

All right, Canadian listeners, the column is

(telephone) and 35.58 (page/telephone).



A Brief History Of Computing

By Mike Edelson

Many people think computing began with IBM or Apple (maybe UNIVAC). In truth, those clever Chinese (along with the Egyptians and Romans) invented the abacus, a device for calculation that had beads on parallel rods. This device, invented over 5000 years ago, is still in use after 3000 years.

In 1617 a Scotsman, John Napier, published a paper on how to use specially-marked rods of ivory (he called them "Napier's Bones") to multiply or divide. This laid the groundwork for the development of the modern slide

The first mechanical desk calculator was called the Arithmetic Machine. It was invented in 1642 by a Frenchman, Blaise Pascal, to help his father reckon the tax records in Rouen, France.

In Germany, Gottfried Leibnitz proposed (1672) and built (1694) a machine called the "Stepped Reckoner" which performed multiplication by repeated addition. Unfortuantely the Stepped Reckoner was far from dependable.

Many years later, in 1820, the stepped reckoner was improved upon by C.X. Thomas of Alsace, France. He made it possible for the machine to perform all 4 arithmetic operations. He named it the Arithmometer.

That device was placed into commercial use. It won Thomas the Legion of Chevalier of the Legion on Honor by the French government. Unfortunately, only a few were built.

Other areas of endeavor have helped to advance the art of computing. Jacques de Vaucanson invented a delicate automatic loom to weave figured silks in 1741. Thread selection was made using metal drums.

In 1804 Joseph Marie Jacquard expanded this idea and built the "Jacquard Loom", designed for larger-scale weaving. What makes it significant to computing was that it used punched, still paper sneets or cards instead of the drum as used on Vaucanson's machine.

The Jacquard Loom was capable of repetitive loops by stringing the cards in a continuous loop. The most famous product of this system was a portrait of Jacquard done on the loom. It required 2400 cards. This demonstrated a method of semiautomatic action (programming).

Within 8 years 11,000 Jacquard Looms were in operation in

Some men of vision thought of devices but they were far in advance of the technology of the day. Charles Babbage talked to the British government in 1823 about financing a project of his called the Different Engine. This Engine was never completed because England withdrew support in 1833.

In that same year he conceived of a device he began to build in 1835 called the Analytical Engine. This machine incorporated Jacquard's punched card system for input. Babbage worked on this machine until his death in 1871.

It is thought that he would have succeeded if not for 3 problems: (1) the parts could not be manufactured to necessary percision; (2) he refused to scale down a working prototype; and (3) if his detractors had not been as forceful, he could have gotten all the help he needed.

American ingenuity played a part in the elderly development of computing. In 1885, the Felt and Tarrant Manufacturing CO. (later the Victor Comptometer Corp.) invented an experimental keydriven calculating machine built from a wooden macaroni box with meat skewers for keys, staples for key guides, and rubber bands for springs!

A refined version in a metal box was manufactured in 1886. It was the forerunner of the comptometer.

One of the major names in computers today is Burroughs Corp. founded by William S. Burroughs as the Burroughs Adding Machine Co.

In 1889 Mr. Burroughs built a calculator called the Listing Accountant, similar to the FELT machine discussed previously, but it had one advantage in that it used the carrying mechanism similar to that of Pascal's machine. This was supposedly the first commerical adding machine. designed for production in quanti-

The 1880 U.S. Census took over 7½ years to complete. The Census, which is taken every 10 years by the Bureau of the Census of the Department of Interior, needed a faster way to prepare the results of the census.

Herman Hollerith, who had graduated from Columbia University in 1879 at age 19, was hired by the Census Bureau. In 1882 while an instructor at M.I.T. he began experimenting with ideas that would make up his census machine.

For his machine he decided to use standardized cards about the size of the large dollar bills in use at the time. This card was divided into 240 areas with each square having a separate distinct meaning. The holes were punched using a train conductor's hand punch.

After the cards were punched they were inserted, one by one, in-

(continued on page 7)

"Los Numeros'

32444 69213 88816 52196 63811 94216

Havana Moon



CORRECTION

Page 4 -- MT May/June, 1983. The first full paragraph of column 2 should have read:

"There has been, for the past' several months, 4-digit a "Spanish" transmission at 0000Z on 11532 kHz with a parallel transmission on 9075 kHz. Is "it possible that this 11532 kHz transmission began on the This wrong frequency? has happened on numerous occasions with 5digit "Spanish" transmissions." ******

THE VOICE SPEAKS OUT

By Havana Moon

"... It's a lengthy series of <u>questions</u> that have been presented to the YOICE. Perhaps the answers will be revealing."

Sound familiar? It should! This was the terminator of RE-QUIEM FOR A QSL in the May/June edition of MT.

Some of those questions have now been answered. Here's what the VOICE has to say:

Do you have an explanation for the morse code, heard on 11895 kHz?

VOA uses 11895 kHz from 0000-0300 UTC for Spanish broadcasts to Latin America. transmission in question was observed approximately one hour after our sign-off and has no connection with the VOA. It should be noted that Radio Portugal has had an assignment on this frequency from 0400-0700 UTC effective March 6. It is possible that this station was checking out equipment and/or operating staff early on a Friday morning in anticipation of a new broadcast to begin the following Sunday morn-

Would it be poss-Q: ible to activate a VOA transmitter in a "downtime" state from a remote site?

Although to-No. day's technology can be utilized to operate "unmanned" transmitter sites, there is no such facility within the VOA broadcasting system.

Would it be possible to inject extraneous audio signals, into a VOA circuit from a remote site?

VOA provides pro-A: gram material from the Washington studios to domestic and overseas relay stations in sev-These ineral ways. clude commercial satellite circuits, commencial terrestrial circuits, a VDA microwave system, and by short wave feeds. Since these are not secure circuits, it is con-ceivable but extremely unlikely that extraneous audio signals could be injected.

Does VOA have an intruder or encroachment watch in regards to frequencies used by the VOA?

VOA does not have A: intruder or encroachment watch in the sense of your question. In view of the existing international procedure for assigning frequencies and the congestion in the shortwave broadbands, casting no broadcaster is afforded (the) luxury of exclusive use of any fre-VOA does have quency. a worldwide network of monitors who regularly report on the reception quality of VOA broadcasts. When interference from another broadcaster is reported, the merits of the specific case are evaluated. VOA might adjust its schedule if possible or we might request the other broadcaster to make a <u>AROUND AND ABOUT...</u> schedule adjustment.

Q: What actions are taken when unusual infrequencies?

have exclusive rights to the frequencies we use. Thus, an incident that appears unusual to

a layman is not necessarily unusual to organizations that regularly transmit in the shortwave bands. VOA is concerned about interference to our When inbroadcasts. terference and/or its source is identified, actions such as those described above can be undertaken.

There is no basis for concern when another organization uses a "VOA frequency" while we are not using it. VOA uses 11895 kHz from UTC for a 0000-0300 Spanish broadcast to Latin America. We have indications that prior to March 6, 1983, Radio Moscow used this frequency from 0330 to 0700 UTC for an African We also know Service. that Radio Free Europe this frequency used from 0400 to 0600 UTC.

Effective March 6, Radio Portugal scheduled to use 11895 kHz from 0400-0700 UTC. Either of these organizations could have been Source of the the transmitter tune up that you heard.

Can you provide a list of all VOA relay and/or feeder frequencies?

A: Enclosed are lists of the VOA broadcasting frequencies and fixed (feeder) frequencies for the summer broadcasting season, (March 6, 1983 to September 24, 1983). (reprinted herewith on page 22.

Q: Are all VOA frequencies registered with the ITU?

A: All VOA transmissions are notified or registered with the ITU in accordance with the relevant Radio Regulations.

And what about the strange incident involving an "English numbers" transmission and a VOA(?) news broad-

As stated in the May/June issue of Monitoring Times, we're still waiting for a ; reply on that one.

It would appear that the frequencies of 3090 and 4200 kHz are cidents occur on VOA now the most active 5digit Spanish frequen-A: One must bear in cies. Usage of 4044 mind that VOA does not and 5135 kHz has been terminated. Perhaps 3090 kHz is not as dead as first reported.

NEW LISTENING ADVENTURES



HEAR MORE THAN EVER BEFORE WITH THE NEW M-600A MULTI-MODE DECODER

\$779,95

Simple connections to your shortwave receiver and video monitor or printer will let you monitor thousands of Morse and Radioteletype signals in Marine, Com-Government, mercial, Military and Press Services. Converts standard CW and RTTY plus low and high speed ASCII, non-standard shift RTTY, bit-inverted RTTY and TOR (Telex Over Radio FEC & ARQ). Isolated loop MIL-188 or RS232 provided: optional parallel printer port available.

Phone: 614-866-4267

MC and VISA accepted.

UNIVERSAL AMATEUR RADIO 1280 Aida Drive Reynoldsburg, OH 43068

Thanks Contributors

On occasion, Bob Grove, editor of Monitoring Times, receives informative material for which the sender does not want to be identified.

Most often (and desirable) are identifications of federal frequencies restricted from public access. While all federal government frequencies are now "Confidential" classified (including those previously released as "Unclassified"), dissemination among individuals once they are obtained is not unlawful.

Perhaps most coveted of all would be a recent run of the IRAC GMF, the unexpurgated Government Master File, in any form-microfiche, computer tape or printout.

We appreciate these gestures and assure such sources that their anonymity will be protected.

CRYPTO ALPHABET ...

Rumors circulate at some of you are attempting to recover the CW crypto alphabet in regards the CW transmissions monitored first on 3060 and 3090 kHz and now on 3090 and 4100 kHz. CW and number groups equate as follows: A/1, N/2, D/3, U/4, W/5, R/6, I/7, G/8, M/9 and T/0.

Adios, Havana Moon ~ Page 22 Monitoring Times July/August, 1983 LIBRARY SHELF NEW BOOKS

SPEEDX REFERENCE GUIDE TO THE UTILITIES edited by Mike Chabak (6" x 9" looseleaf bound). Available from SPEEDX, Dept. MT, PO Box E, Lake Elsinore, CA 92330.

Gradually evolving a section at a time, the perennial SRGU is a cornucopia of well-researched, comprehensive information dealing with shortwave utilities communicators.

At this writing chapon allocations and callsigns, propagation and modes, Morse code monitoring, commercial aeronautical monitoring, automatic letter beacons and US Coast Guard operations are included.

Future transmittals are planned to include military, numbers stations, government, radiotelephone, maritime, INTERPOL, and embassies.

Cost for the present volume including binder is \$12 bookrate, \$14 first class. Foreign listeners should inquire as to their respective postage.

SCANNER MASTER (Edited by Barnett and Rick Richard Prelinger)

This series of softcovered frequency directories are regionally organized to meet the needs of major metropolitan areas of the Northeast.

Presently published in volumes for Massachusetts, Connecticut and Rhode Isand New York Metro/Northeast New Jersey, the guides are cross-referenced by service, frequency and location.

The Connecticut and Rhode Island Guide is available as two publications, one for frequency and the other for codes and unit designators.

Price at \$9.95-\$12.95, the soft-cover 8-1/2" x 11" directories are well written and provide in-depth profiles of communications systems used by business, public safety, local and federal government installations.

For more information write Scanner Master Company, Dept. MT., PO Box 428, Newton Highlands, MA 02161. THE COMPLETE BOOK OF OSCIL-LOSCOPES by Stan Prentiss (Tab 1532P, 5" x 8-1/4", 230 pages, softbound. \$10.95 from TAB Books, Dept. MT Blue Ride Summit, PA 17214).

For many of us the oscilloscope remains a mystery in spite of its wellearned reputation as the most useful test instrument ever developed.

Prentiss' new publication helps clear up some of that mystery in a straightforward, step-by-step manner, starting with the basics and advancing through spectrum analysis and timedomain reflectometry.

Chapters include waveforms and analysis, vectorscopes, sampling and storage, digital and signature analysis, video, patterns and many other aspects of visual identification.

"Oscilloscopes" is authoritatively written and profusely-illustrated. NORTHERN CALIFORNIA GOVERN-

MENT RADIO SYSTEMS DIRECTORY edited by Robert Kelty

(8-1/2" X 11", 64 pages, softbound; \$15 from Mobile Radio Resources, 2661 Carol Drive, San Jose, CA 95125).

Containing approximately 3400 entries, "Systems" is divided into three distinct sections: local government by county, state of California, and U.S. government.

0100-0300, 0400-0600

1000-1100, 1130-1400

0000-0430

0945-1045

Assembled through the

cooperation of official administrators, NTIA/IRAC microfiche reserach and on-site inspection, "Systems" is one of the most accurate frequency listings we have seen.

Future publications for the same region will home in on business and utilities. THE SOUNDS OF FRENCH PIRATE RADIO (cassette) (90 minutes; \$5 postpaid from Magic Media, Dept. MT, PO Box 695, Amherst, MA 01004).

For french-speaking enthusiasts of free radio, this new high-quality tape is a goldmine of avant-garde radio. Recorded on Maxell tape and mastered in Paris, a wide array of original programming is presented.

Listen to Radio Libertaire, Radio Renaud, Radio Solidarite, Frequency Gaie (yes, that's right!), Radio Riposte and Radio Arabie-Belize.

A unique collection for your cassette player...if you understand French! INSIDE YOUR COMPUTER by I.R. Sinclair (5-1/2" x 8-1/2", 108 pages, softbound; \$12.97 from Wayne Green, Inc., Dept. MT, Peterborough, NH 03458)

Intended as a tutorial introduction for the beginner, "Inside" takes a comprehensive look at the inner workings of the home compu-

For the novice, glossary will prove helpful in understanding terms like overflow, matrix, binary codė. operating system. Chapters on software, microprocessor functions, program ATTENTION ALL NORTHWEST OHIO & writing and hardware des- SE MICHIGAN SCANNER OWNERS: criptions will greater FOX SCANNER RADIO LISTINGS features as last years edition edited by Norman H. Schrein (8-1/2" x 11", 80-100+ pages, softbound; ordering Now FULL COUNTY COVERAGE for: information 1-800-543-7892).

Scanner enthusiasts will be pleased to hear that MT columnist Norm Schrein is MICH: Hillsdale-Lenawee-Monroe now affiliated with Fox Marketing and is expanding his prolific collection of frequency directories.

Columbus, Ohio area edition Utilities-Aircraft-Railroads (RL003-1) and Detroit/Wind-Medical-Amateur- and more !! sor edition (RL00801).

directories (reviewed earlier in previous MT sections) the new publications are up-to-date and cross referenced by agency, callsign and frequency.

It is Schrein's intent to systematically collect and publish scanner data for all major metropolitan areas in the country, and his editions so far are an excellent start.

DOMESTIC LOG STATE-CITY IN-<u>DEX</u> edited by Michael G. Knitter and John Clements (8-1/2" x 11", 54 pages, softbound; \$5 postpaid USA from the National Radio Club, Dept. MT, PO Box 24, Cambridge, WI 53523.

Although designed to stand alone, the Index makes an ideal supplement to the successful NRC Domestic Log, listed by frequency (\$9.50, same address).

The Index is a compilation by state of AM broadcasters of the US and Canada, 540-1610 kHz. It is organized in sequential order by state, city, callsign and frequency.

SCANNER FREQUENCY DIRECTORY for NW OH and SE MI (5-1/2" x 8-1/2", 83 pages, softbound; \$5.95 from Midwest Software Services, PO Box 399, Holland, OH 43528).

Approximately 5000 entries covering business, public safety, railroads, aircraft, marine, ham and federal government are included.

The handy directory concentrates on signals to be heard in the 9 Ohio and 7 Michigan counties which surround the Detroit metropolitan area.

Two cross-reference sections in order of frequency and callsign are included for all services except business (available separately). ~ See ad this page.

SCANNER FREQUENCY DIRECTORY

provide Our 1983-84 Edition is ready!! user familiarity Greatly expanded and improved, with this complex equipment. From 3+ times as many entries &

** OVER 5000 FREQUENCIES **

OHIO: Lucas-Sandusky-Williams Fulton-Henry-Defiance Ottawa-Erie & Wood Co. Washtenaw-Wayne- & also

COVERS: Police-Fire-Local Govt Recently added are the Federal-Business-Mobile Phone

Oakland & Macomb to 14 Mi

As with Schrein's other Selected Police & Fire codes ** SPECIAL FEATURES ** and unit assignments. book >Callsign & Frequency Indexes for Public Service categories (A Business Index is offered) OHelpful hints & information.

> ORDER YOURS TODAY !! All orders shipped same day Only \$5.95 postpaid from:

MIDWEST SOFTWARE SERVICES Box 399 Holland, OH 43528

Dealer Inquiries Invited

1 .		
VOA FIXED FRE		
Station	<u>Ereg(kHz)</u>	Time(UTC)
P-45		:
Bethany	19480	1130-1400,1600-2300
1	19261.5	1100-2230
[10869	
Greenville	20125	1130-1400
	20060	1245-2000
ĺ	19505	1400-2000, 2300-0015
	18782.5	
	18605	1300-1430, 1445-1500
		and 1545-1600
[.	18275	1000-1100
	15752	2315-0815, 1000-1100
	15650	2330-0100
	10869	1900-2030
	10454	1000-1100, 1900-2300
	10380	2300-2400
•	7768.5	0100-0715, 2300-2400

7651

6873

13860

13995

Delano

Monrovia

(from Los Numeros on pg 21)

PROFILES

READERS will disturbed -- and saddened -- to learn that one of our regular writers, John Demmitt, is a prison inmate.

John accepts his incarceration philosophically. not look for does sympathy. But he does hope to be accepted for what he can offer MT readers. This special article is a sample of his commendable openness.

A TIME TO REFLECT

By John H. Demmitt

Many DX'ers and SWL's know that my QTH is a state prison. I have been asked to tell what prison life is like so potential newcomers will have second thoughts about doing things which may put them in the same position I am in now.

I feel I can do this because of the genuine and sincere friendship I enjoy from the many DX'ers and SWL ers who have accepted me for the person I am and not for what I was. From Maine to Florida, California to Idaho, points in between and around the world, many of you have touched my heart with your warm friendship.

It is in appreciation of this that I dedicate this article to my very dear and special friends.

Upon entering prison gates for the first time in my life I saw huge stone buildings with bars rounded by a tall fence topped with barbed wire. Even though it was a warm day in June, I felt cold and empty.

The first thing I received was a number replace my name. Not only is that number impersonal, it stigmatizes a person to a dogmatic state. To further remind me that I was an inmate, I was issued prison

clothing: a brown hat, a brown shirt, a brown pair of pants, a brown pair of socks and a brown pair of shoes. I hate brown!

I was then assigned a cell with a commode which leaked, a sink with green water marks, a rusty cabinet, a bed with stretched springs and a thin mattress. The floor was covered with dust and dirt which served as hiding places for roaches and waterbugs. I could stand in the center of the room and touch all four walls.

Along with the cold and emptiness came loneliness. When you go to prison you learn who your true friends are, You don't have many and the longer you're behind bars, the fewer friends you

You lose family members Some will be too also. ashamed and embarrassed to write or visit. Some will simply want to have nothing to do with you anymore. Letters will get fewer and fewer as time goes on.


Loneliness soon changes to depression when the letters stop coming. The letters are the only contact you have with the outside world but no one out there seems to realize just how important that correspondence is to an inmate.

Suicide comes after severe depression. It's more common than the public is led to believe. Prison officials keep such things under wraps in the name of security so that embarrassing investigations aren't launched. Prison officials do not want the public to learn of the corruption and violence which is very common in the prison system.

Overcrowding has an effect on all prisoners, even those not celling with another inmate. The food budget designed for a population last year must now feed twice as many inmates.



Stark and foreboding, the Rockview State Penitentiary is now home for author John Demmitt.



"Almost anyone can go to prison, for a wide variety of What happens there today is that everyone sinks to the lowest common denominator, and no one is raised to his potential of productivity" --- Sydney Harris, syndicated columnist.

Starchy foods are often ing of the law. served to keep the weight on inmates.

Food has a different taste in prison. Pork patties taste like sawdust; mashed potatoes taste like air and sand; vegetables are over-cooked to the point where they seldom have any taste at all.

There is no privacy in prison - none at all. Doors are designed so anyone passing by can see the entire room. There are no closed areas to be alone. There is always noise--noise from inmates shouting threats and obscenities across the cell block fills the ears day and night.

You may wake up to hear two cellmates fighting over whether the light should be on or off. Some nights are so noisy you might not even get to sleep.

Every night at least once an hour a powerful beam of light hits your eyes as the guard takes inventory of the prison warehouse.

There is nothing private in prison. Letters are opened to check for contraband and sometimes read even though it's against the law. simple message on the envelope saying "opened by mistake" excuses the breakprison officials know what the attorney wrote prisoner.

There are telephones in prison to call those who are willing to accept a collect call. These phones are believed to be monitored, so personal messages to a loved one cannot always be said.

When prison officials do anything against the law it's done, in the name of "security" which justifies the illegal actions.

Newspapers, magazines and books are sent to a book review committee which decides if the inmate should have the publication. have been refused many electronic publications simply because the committee understand what not was being discussed in the materials.

Security is always the reason for not permitting a publication; never the word "ignorance".

Ignorance in the name of security plays an important part in deciding what is to be allowed in the form personal belongings. of Prison officials will not permit cameras, tape players, video games or short-

(continued on page 24)

GALAXY ELECTRONICS

BOX 1202-67 EBER AVE., AKRON, OHIO 44309





BC 100 8 band, 16 channel, programmable pocket scanner, ac adapter/battery charger, case, rubber antenna earplug and [6] AA nicad batteries included, jacks for earphone, ac adapter/batterycharger

288.49

SHORTWAVE RADIO

-600 150 khz-30 mhz digital Rcvr	339.95
-1000 200 khz-30 mhz digital Rcvr	414.95
-2000 150 khz-30 mhz digital/Memory	
AESU	
RG-7700 150 khz-30 mhz digital Rcvr	429.95
SPECIAL* Purchase a FRG-7700 with the memor	
et FREE Installation-MEM/UNIT.	
H-55 Headphones for shortwave Royrs	
COM	
C-R70 100 khz-30 mhz digital Rcvr	669.95
C-R70 FL-44 optional SSB filter.	
ANASONIC	
F-2200 - 8 band portable receiver.	179.95
F-2600 — 6 band digital receiver.	
F-2900 - 5 band digital receiver	
F-3100 — 31 band digital Rcvr "SPECIAL"	
F-4900 — 10 band digital receiver	
ONY	
CF-2002 — "NEW-NEW" Call for price quote	'CALL'
F-6500W portable shortwave Rcvr.	
FREE UPS SHIPPING TO 48 STATES ON ALL	
THEE UPS SHIFTING IU 40 STATES UN ALL	IIEM2

KENWOOD R-1000 General Coverage Receiver. 200 KHz-30 MHz; 30 bands, each 1 Mhz wide 5-digit frequency display and analog dial. 12-hour quartz digital clock & on/off timer. Three I.F. filters. 2.7 KHz (SSB/CW), 6.0 KHz (AM narrow) & 12 KHz AM (wide), Noise blanker, built-in speaker, three antenna terminals, RF attenuator, tone control, recording terminal. Remote terminal, for access to timer on/off circuit & muting 120/240vac or 13.8 vdc with optional DC kit. 12"w = 4.6"h = 8.7"d, 12 lbs.

YAESU FRG-7700 429.95

SCANNERS	
BEARCAT	
BC-100 16 ch programmable hand held	288.49
BC-150 10 ch programmable scanner.	
BC-160 16 ch programmable scanner	
BC-200 16 ch programmable scanner	
BC-210XL 18 ch programmable scanner	
BC20/20 40 ch scanner w/aircraft	
BC-250 50 ch programmable scanner	
BC-220 20 ch w/aircraft "SPECIAL"	239.49
BC-300 50 ch scanner w/aircraft	344.49
REGENCY	
D-100 10 ch programmable scanner	164.95
D-300 30 ch programmable scanner	
D-810 50 ch scanner w/aircraft	259.95
R-1040 10 ch programmable scanner	135.95
K-100 10 ch programmable scanner	144.95
"SPECIAL" digital flight scan, 16 ch	149.95
M-100 10 ch scanner, base or mobile	199.95
M-400 30 ch scanner, base or mobile	229.95
JIL SX-200 16 ch programmable, base-mobile,	
26-88 mhz, 108-180 mhz, 380-514 mhz	324.95
FREE UPS SHIPPING TO 48 STATES ON ALL	ITEMS.

Cordless Phones • CB Radios • Radar Detectors • Frequency Directories
• True Discount Prices & Free UPS Shipping To 48 States Picture Catalog \$1.00 Refundable.

(Profiles con't from pg. 23) wave receivers in the name security. They are afraid a tape player can be converted into a recorder and used with a camera to record acts of corruption and violence.

No one has even figured out the reasoning for restricting video games; we are told that to tell us would be a breach of security. Shortwave receivers are restricted because prison officials fear it can receive police calls transmit.

These are well known misconceptions, but offered evidence to provie that shortwave receivers are not a threat to the security of the institution, the officials again Cry. "security!".

Any attempt to change the system from within is usually met with harassment. Mail is censored, delayed and sometimes disappears. Word is put out for staff members and guards to watch for the slightest infraction. Some guards take this to mean that they can harass the inmate.

The work area is place where there is usually no meaningful work which will prepare an inmate for a vocation once he's released. Where there is work, it is often an area with unsafe working conditions which contribute ` to frequent accidents. All this earns the inmate 13¢ an hour.

Health conditions are very poor in a prison setting. Sickness and disease are often widespread. Sometimes health problems go untreated for months at a time. I can attest to a personal experience.

I came down with active tuberculosis, but treated for it four months later. The first two months I was given cold medication. The second two months the medical department gave me antibiotics for a lung infection which had no effect on the TB. Finally, after four months when my weight dropped from 165 lbs. to a mere 105 lbs., I was referred to a doctor. The doctor immediately sent me to a hospital so I could receive · treatment for the active TB.

I spent several months under heavy medication until my health was partially restored. The result of being denied proper medical atten-, tion at the beginning has shortened my life expectancy and has made breathing sometimes painful and difficult.

My only happiness in prison outside of corresponding with friends is going out to the TV repair shop where I sometimes re-

Hear Shortwave On A Portable Radio

By John H. Demmitt

How many times have you been unable to listen to your favorite shortwave programs because your communications receiver was too large and bulky to take with you? Have you ever gone hunting, fishing or traveled a long distance in your car only to wish you could be listening to the shortwave

Now there is a way you can have a shortwave receiver and you won't have to pay a penny for it! You do not need a background in electronics to have a handy portable shortwave receiver you can take wherever you

All you need is an old pocket portable radio, a length of wire and a screwdriver. With these items you will soon be listening to shortwave.

After performing this simple operation your AM radio will receive little if any medium wave broadcast stations; however, once the procedure 18 reversed, reception will be back to normal.

Most people have extra radio or two around the house which is no longer used so I urge you to use the receiver you no longer need!

We begin by placing a fresh battery in the transistor radio so we know that the radio is fully operational.

Remove the back of the radio so the screws of the main tuning capacitor is exposed. Step One

Locate the strongest station on the high end of the AM band and adjust the tuning knob slightly to the lower side of the frequency so that it can still be heard, even though it is now weaker.

Now look at the screws of the tuning capacitor. If the radio is an AM/FM, it

pair radios and TV's for staff members and guards. While there I can hook up a piece of test equipment to a TV set and rig my own homebrew shortwave set.

The few precious moments I spend listening shortwave stations from around the world frees my mind from the ugly bars, barbed wire, stone buildings, harassment, violence and noise.

These moments are not long enough. I am soon shocked back into the reality of the cold, cruel, lonely and violent place I'm in.

have four screws. Avoid the two closest to the coils.

With a small screwdriver carefully turn one of the screws of the tuning capacitor and adjust slightly, remembering the position so you may return to it should this not be the correct screw.

Listen for the station to get very loud and with further tuning the station should disappear completely. louder or weaker as the screw is being adjusted, go to the other screw. When you are adjusting the correct screw (oscillator) the station will be found ·lower and lower on the dial.

Keep adjusting slowly, remembering to keep resetting the dial lower each time. At one point the station will start to rise. Back up and take the station to its lowest frequency.

Now go to the other screw (R.F.) on the AM side of the tuning capacitor and adjust it until the station can be heard strongest. You will have to turn the volume up as the frequency is lowered.

Near the tuning capacitor is a can (mixer coil) with an adjustment which will allow the receiver to go even lower in frequency. Locate this through trial and error remembering to reset the adjustment back to where you started should the adjustment have no effect. When you find the correct can, turn the adjustment all the way in the direction which lowers the frequency. Step Two

Take a length of insulated solid bell wire and wrap several turns around the coil of ferrite antenna rod starting at one end and run the excess out through the hole in the back of the radio cover and bare the end.

For the next and most important adjustment, wait until the hours of darkness, ideally from 7:00 P.M. until 11:00 P.M. local time. Propagation is good and many stations are on the air and you will be able to identify the stations you hear.

Step Three

Without using an external antenna, tune the dial of your new shortwave receiver to the upper portion of the band. Turn the volume up and tune very slowly until you hear a group of broadcast stations.

When you hear these, tune back and forth until you have a rough idea where the center of this group of

frequencies is. Now go back to the R.F. screw on the tuning capacitor. Tune the screw for the loudest volume level. Reception will be better on the higher end of the dial so stay with this group of frequencies. Chances are that most radios will pick up either the 31 or 49 meter bands. Depending on the receiver you use, you may be able to pick up lots more.

To improve reception If the station only gets you can connect a 25-100 foot wire antenna to the length of wire which extends from the radio. Another method which can be used if an antenna is not available is to place the radio near the telephone, telephone wire, or other large metal objects. You may even want to experiment by placing a length of wire around the radio until the radio is covered. This inductor antenna works very well.

Your shortwave new radio will not work as well as an expensive communications receiver, but it will pull in those high-powered stations such as VOA, AFRTS, BBC, Voice of Germany, R. Nederlands, Moscow, Albania, Cuba, WWV, CHU and many, many more.

. It may surprise you to know that at times you can even find good DX signals on this type of shortwave radio. Now you may take shortwave with you wherever you go.

(For those readers who may have questions or who additional nay require information, please feel free to write this author.)~

mun JAPANESE CODE NETWORK REPORTED

Reader Dave Shite W1SZJ reports hearing several networks using Kana (Japanese characters). The common fre-3700 kHz quency used, right at the bottom end of the amateur 80-meter Novice band.

Dave says that the nets can be copied evenings between 0045-0215 UTC following at least distinct schedules.

Could these be illegal fishing whaling nets? They appear to be from fixed locations rather than mobile.

Listeners additional information are invited to share their findings in the pages of Monitoring Times.

Thanks, Dave, for sending this interesting item in.~

The Rock of the About the All the State of the State of

(SSTV con't from page 6)

Owners of Apple II home computers can-also join the SSTV viewing action with the aid of hardware/software package available from Commsoft, Inc., which also advertises in amaradio magazines. teur "converter and This package" programming takes only a few minutes to install in the Apple, and results are outstanding.

Through close monitoring of the intercall-SSTV national ing/working frequency of 14,230 kHz/(USB) one may learn of other comprograms and puter software for his particular computer. Since this field changes quite rapidly, for others using a computer in which you're interested and then write them directly for details.

are, for There example, SSTV packages available for the TRS-80C from K6AEP, `there's talk someone is on a similar working for Commodore package VIC-64 computers.

interesting It's to note some shortwave broadcasters are investigating SSTV for use conjunction with international their The Voice of programs. in Jerusalem, Israel for example, has transmitted views of their city, the statue of David, their famed city wall and so forth, during Ben Dalfin's weekend "DX corner". quencies have been in the 49, 40 and 31 meter bands.

Assembling and using an SSTV setup for picture reception is relatively simple, usually allowing the SWL

VIDEO

enthusiast to move from carton to viewing in less than 30 minutes time. The shortwave receiver's audio output is connected to the scan converter's input jack.

RCA Conventional phono plugs and jacks are used in most cases. The scan converter outputs "raw video", similar to that of simple home computers and video games. That signal is directed to a simple TV modulator which, connects to the antenna terminals of a conventional TV set.

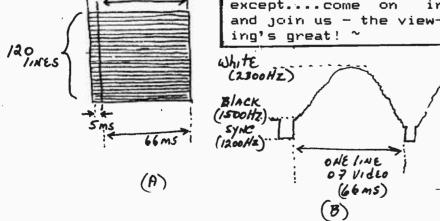
The TV is tuned to channel 2 or 3 for displaying the received SSTV pictures.

Most scan converters include built-in gray scale test pattern generators for system checkout and alignment when an incoming SSTV signal is not present.

Tuning SSTV signals is easier done than said. We suggest beginning ЬУ tuning some of the action on 14,230 kHz during week Remember SSTV nights. signals sound like RTTY", "musical and whenever possible, tune natural for the most sounding voices from SSTV operators (they will occasionally break video transmissions to describe views and compare notes with other on-frequency amateurs).

Alternately, you can <u>slowly</u> tune across incoming SSTV signals pictures begin until TV rolling down the monitor screen. As with RTTY, tuning SSTV signals takes a bit of experience. Be patient and note which tuning actions work best for you personally.

The results will truly be worthwhile, when views from distant lands begin rolling down your TV screen. What else can we say except....come on and join us - the view-



Composition of Slow Scan TV signals, illustrating scan rates and frequencies. Horizontal sweep rate is 15 Hz. Vertical scan takes 8 seconds to produce a single 120 line picture.

PY LOG

By Lani Pettit

(Spy Centre editor for A*C*E*)

Writing an article for a respected publication like Monitoring Times is indeed an honor; pirate and utilities buffs find it a necessary part of their DX libraries. And, of course, those of us into "spy-chasing", are great fans of the mysterious Havana Moon! (Thanks for the nice comments about A*C*E*, H.M.

The following guide to spy numbers broadcasts has been compiled from loggings by A*C*E* members, with some gleanings from Spence Naylor's fine utilities column in ASWLC.

Special recognition goes to David Markwick, A*C*E*'s spy expert in the U.K. for his regular reports of GG (German) and RR (Russian)-type broadcasts that are not so easily heard in this country.

Most transmissions are full carrier AM, although some SSB is reported.

There are different formats and voices within a language, yet there are striking similarities between broadcasts of differing languages. Sometimes the spy makes a mistake, and we learn from that.

It is all very intriguing for would-be detectives who wonder: "Why does the YL (female) of GG 5-digit broadcasts on 9266 sometimes transmit in English (EE)? Or, "Why are the clicks heard with one the SS/5 spies at about the rate of 78 rpm's? Don't they have a tape recorder?"

The common 4-digit Spanish (SS/4) spy has revealed some interesting facts in recent weeks. Transmissions are on the following frequencies, often with two in parallel: 4305, 4670, 5810, 6840, 8417, 9072, 10700, 11532, 13450, 15650 and 16450...give or take a few kHz.

There are two other spies definitely related to the SS/4. One is the SS/3 on 10570//13808, which comes on with time pips at 0125, almost every day. At 0130 there is a longer tone, and the YL of SS/4 fame comes on with 3 or 4 groups

there are the same identical pips and format, but with CW from 0330-40. The CW is very slow, and gives the 2 to 4 groups of 4 letters and numbers over and over. This CW spy uses only 8 different letters and 2 different numbers in

all its broadcasts. That makes 10

figures....exactly the same as any

of 3 digits, repeating them over

and over until 0140. And at 0325,

voice spy uses! While working on this article, I made an interesting new discovery. CW/4 was heard on 9266, at 0208, with traffic; and the next day at 0308 a different CW/4 spy was busy for at least an hour

on 14441, also with traffic. They both used the same 10 figures that the 6840's CW spy uses, and in the same too-slow manner. Does this make the GG/5 a cousin to the SS/4???

Now it's your turn to look for spies! Transmissions usually begin on the hour, fifteen after the hour and sometimes the halfhour. If you use an ICF 2001 like I do, you can put the frequencies in memory and then check them periodically.

XXXXXXXXX

CC-Chinese, EE-English, GG-German, RR-Russian, SS-Spanish, CW-Morse Code, and PH-phonetic alphabet used by any language broadcaster (such as "Kilo Papa Alpha 2" or "Papa November"). An item followed by * has been reported more than once this year. Those marked ** are heard often, and likely to be found again if you check regularly. A triple *** indicates a very regular, almost daily spy transmission.

Remember, these listings are only as accurate as the listener reported them. Some were heard in Europe and will not be receivable in the U.S.

All are subject to change and some will be obsolete by the time you read this.

Happy hunting!

0000 UTC 0200 UTC 4670 SS/4** 5015 GG/5* 5810 SS/4** 9040 SS/5 6825 ??/? 9050 SS/5 7445 PH/x 9074 SS/4** 9050 GG/5 9972 GG/5 11532 SS/4** 9074 SS/4* 9265 GG/5* 9972 GG/5 0100 UTC 11532 SS/4* 4010 GG/5 4015 SS/5 0230 UTC 9052 EE/5 9074 SS/4** 7750 GG/ 9265 GG/5* 9972 GG/5 0300 UTC 11532 SS/4** 3445 SS/5 4305 SS/4* 12315 SS/5* 4670 SS/4* 13450 SS/4* 6214 EE/5 0130 UTC 6572 SS/5 4670 SS/4 8173 PH/x

4670 PH/x

8173 GG/5*

10570 SS/3***

13808 SS/3***

(continued on page 26)

8225 PH/5

9050 GG/5

9072 SS/4*

9265 GG/5*



This SSTV view of Saturn's multiring structure was received from Voyager II and relayed to radio amateurs and SWLs around the world by W6V10 at J.P.L. in Pasadena. The "ringside seat activity" was conducted on 14,230 kHz.

(Spy Log con	't from pg. 25	T		1 - 1 - 1 -	
9265 EE/5	0800 UTC	The Dr	ug SmugglersAn U	pdate	
9435 EE/4	6455 GG/5*				
11420 SS/5	6780 RR/5	A year ago, Monitoring	ENGLISH	MARS	SPANISH
11518 SS/5	6855 GG/5*	Times was the first publica-	6355 6910	7301 7312	6953 6980
11532 SS/4* 11540 SS/5	7380 RR/5* 7410 GG/5	tion to expose the elaborate		7345 USB	6983 LSB
13442 EE/5	1110 00/0	drug smuggler radio net-		7366 USB (USN) 7371 USB	6988 LSB
14410 GG/5	0830 UTC	works. The feature caused quite a stir among federal		7373 USB	6995 7335
14441 CW/x	6455 GG/5	officials and outlaws alike.		7383.5 USB	7355
	7404 GG/5*	In the year following,		7391.5 (USN) 7407 USB	7410
0330 UTC	0000 LITC	was there any change worth			7415 LSB
4706 SS/5 6840 CW/4***	0900 UTC 7375 GG/5	noting? Yes. The increas-		7432.5 USB	7430
0010 CW/1	1313 44/3	ing availability of general- coverage transmitters such		1102.0 000	7432 7450
0400 UTC	1000 UTC	as the ICOM 720 and Kenwood	· ·		7453
3240 SS/5	5923 SS/5	TS930 provided ample oppor-			7457 7460
3435 SS/5	1000 77770	tunity for evasive frequency			7471.5
4780 SS/5 4825 SS/5	1030 UTC 5410 GG/5	jumping.			7476 7492
5812 SS/4*	6226 SS/5	The notorious "Black		95.40 1105 (110.5)	7516
6226 SS/5*	6410 GG/5	Tuna" gang, a subsidiary of the mob, no longer concen-		7540 USB (USAF)	7517 7550
6235 SS/3?	11465 GG/5	trates its communications			7560
6240 ?EE/x		just below the 20 meter band	(3280.5 USB Sat 2230	7635 (CAP)	7645 10085
6500 PH/5	1100 UTC	(13964 and 13979 kHz) or	13333.5 LSB Cap, Charles,		10000
7375 EE/4 8418 SS/4*	11450 GG/5	just above (14505-14515	Grease; Sat 2200 13240 USB 7 pm net		
9074 SS/4 ★	1200 UTC	kHz), but may be found throughout the HF spectrum.	13700 USB/LSB "CQDX" "Bruce		
11054 SS/5*	6410 GG/5	Other rival traffickers	calling Nigel"	13826	13370.5
11532 SS/4*	7407 GG/5	also populate the mid and	13933 "Airplane" "ETA" "Go		13840 13903
12415 PH/x	1900 LITTO	upper part of the HF spec-	Green" then scrambling	13971 (Canada)	13917
0430 UTC	1300 UTC 12950 PH/5	trum with daily contacts to		13974	13964 13983
3220 GG/5	12000 1 11/ 0	coordinate shipments, arrange payoffs, alert boats		13977	13989
6875 SS/5	1330 UTC	of Coast Guard positions and		13993	13990 13993 LSB
oroo LIMO	5476 CW/x	apprise fellow gangsters of		13996 (USA	13994
0500 UTC 3240 SS/5	1400 UTC	the latest busts!			13995 13998
3445 SS/5	6855 GG/5	It is sometimes difficult to tell the good guys	14360 6:50 am also 8 pm Sun phone patch "PE1"		14001
5175 SS/5	7375 GG/5*	from the bad (you can't see			14349 14352
6780 SS/5*	7407 GG/5*	their white and black	14362.5 (7 pm Sun.) 14374 LSB (P-P telephone French)		14360
6870 SS/5 7375 EE/3	9830 CW/4* 14935 GG/5	hats!), so Monitoring Times	the response French)		14363 14365
7885 SS/5*	14000 0070	presents the following frequency update resulting from		14382 (USN)	14368.5 14382
8119 SS/5*	1500 UTC	extensive listening.			14380 callup Sun 8 pm
8418 SS/4*	4010 GG/5	Military Affiliate Ra-	14391.5 14400 1pm Mon (AAROU 14404 LSB	(SB)	14390 tractical middle Eas 14396
8870 SS/5 9074 SS/4	7407 GG/5	dio System (MARS) frequen-	14407.5 1 pm/2 pm Monday		14400
9450 SS/5	1600 UTC	cies commonly encountered	14410 (sec) 2 pm	14402	14402
10610 EE/4*	3380 GG/5	are included to avoid confusion of identification. Not	14425 (pri) 8-9 pm 14422 Sun 11:20 am "DZT"		14410 8 pm Sunday 14419
11532 SS/4	4010 GG/5*	all English and Spanish-			14421 14430 call up Sun. 7 pm
11630 SS/5*	4730 GG/5* 7830 GG/5	speaking entries are neces-			14432 call up Sun 8 pm
0530 UTC	7030 GG/3	sarily smugglers, but con-		14441.5	14437 14440 call up Sun 8 pm
6780 SS/5*	1630 UTC	tent of their communications was suspicious.		14445	14445 call up Sun 7:30 pm
	4010 GG/5*		14450.5 USB "Big Brother" "Little B	rother" 2nm	14448 14450 call up Sun 7pm 8pm
0600 UTC 4025 SS/5*	1700 LIDO	1930 UTC 7445 PH/x 14945 GG/5 4010 GG/5 8078 EE/5 15560 SS/4	14450 USB	Totaler opin	14452
5015 GG/5	1700 UTC 3260 GG/5	7605 PH/x 8925 PH/5			14454 14455
5760 SS/5	3370 GG/5*	8925 PH/5 10500 EE/5 2230 UTC			14457 Sun 7:30 pm
6780 SS/5	3380 GG/5	11532 SS/4 3260 GG/5*			14460 (major pool at 7 pm) 14462
7404 GG/5* 7854 SS/5	4010 GG/5*	2000 UTC 14845 SS/5 3370 GG/5* 3820 GG/5		14467	14465 call up 7pm Sun
8110 SS/5	5440 GG/5 9465 CW/4	3380 GG/5 2130 UTC 4010 GG/5*	14470	14470.5 14477	14470 14475
11034 EE/4	11215 CW/4	3820 GG/5 3260 GG/5 4670 PH/x		1111	14480
12315 SS/5	ī	4010 GG/5 4010 GG/5 8871 CC/x	14485 7 & 5 Sun	*	14482 1 pm Mon callup 14484 7 pm
ocao Lima	1800 UTC	4022 GG/5 10460 GG/5 5230 PH/5* 2300 UTC			14487.5
0630 UTC 3820 GG/5*	3220 GG/5 3380 GG/5	5230 PH/5* 7445 PH/5* 2200 UTC 2300 UTC 3260 GG/5*	14493 "C6A4" "C6B1" Sun 11 am 14495 7 pm "AAL" "RFQ" "	mobile to bace'	14490 14493 Sun 8 pm
5015 GG/5	4010 GG/5	8450 ??/? 3150 PH/x 3365 RR/x	14455 7 pm AAL RI'Q	illoone to base	14500
6780 SS/5	1	8925 PH/5 3230 GG/5** 3370 GG/5			14501.5 14503
6870 SS/5	1830 UTC	3240 RR/x 3820 GG/5*	14510 "J7" "A9" 1800 callup	,	14506 Sun 8 pm
6875 SS/5* 7407 GG/5*	GEO GIGI	2100 UTC 3260 GG/5* 4010 GG/5 3062 PH/x 3370 GG/5* 4545 GG/5*	1		14510 callup 6 pm Sun 14512
9360 SS/5		3220 GG/5* 3380 GG/5* 5015 GG/5	14516 USB		14515 LSB
10015 SS/5	6373 GG/5	3240 RR/x 3416 PH/x 7445 SS/x*	14519 LSB		14518 14525
OROO LING	8925 PH/5*	3260 GG/5* 3820 GG/5* 11532 SS/4*			14527
0700 UTC 4835 SS/5		3370 GG/5* 3852 GG/5 13450 SS/4* 3380 GG/5 4010 GG/5* 14419 SS/5	14563 LSB		14530 14533
4835 SS/5 6748 SS/5		3808 GG/5 4010 GG/5" 14419 SS/5 4022 GG/5	14626 USB "V2T48" "K9C81"		14543 LSB
7845 CW/5	3370 GG/5	3820 GG/5* 4545 GG/5 2330 UTC	1/010 E / HIGHL	14606	14587 14615
17410 PH/5	3380 GG/5	3852 GG/5 4790 GG/5 8425 PH/x	14818.5 (USN) 14889 USB	14640	14650
OZZO LITIC	1010 00,0	4010 GG/5* 4990 GG/5 9446 SS/x*		19937 20886	18923 20961 LSB
0730 UTC 3260 GG/5		4022 GG/5 5016 GG/5 12160 CW/4 4780 SS/5 8925 PH/5 12315 SS/5	l	20936	25231
6315 SS/5		5230 PH/5 12415 PH/ 15650 SS/4	1	20970 (Canada) 20987	
6735 SS/5		5440 GG/5 14420 SS/4* 16450 SS/4		20987 20991 20994 5 20997	(USN)

TECHNICAL TOPICS

Do you know the new UHF frequencies in use by the Nassau County, NY sheriff's office?

John J. Moran Bethpage, NY

The new frequencies in use in your area are: 477.2375 Precincts 1 and 7

477.3875 Precincts 1 and 7 477.3875 Precincts 2 and 8 478.9125 Precincts 3 and 6 477.2125 Precincts 4 and 5

477.2625 Highway Patrol 477.1875 Northside Admin.

477.2875 Southside Admin. 478.7125 Detectives

478.7375 Tactical 478.9375 Special Details

Notch filters and tuned coax stubs have failed to improve my problems with intermed and aircraft images on my Bearcat 250.

Are there other devices which I can make or purchase to help with the problem?

Brent Basinger Alta Loma, CA

Sounds like you have problems with those aircraft images. Since all notch filters are narrowbandwidth devices, it's quite possible that you need to remove much of the entire aircraft band. There are two possibilities: 1) Design a band-reject filter; 2) Design a high-pass filter which will remove everything below about 150 MHz or so, including low band.

Another possibility which is used on occasion is the use of two cascaded (in series) Scanner Filters. Each is adjusted to a slightly different frequency from the other like 125 and 130 MHz.

That technique works quite well in high signal level areas like yours.

There is the possibility that what you are hearing is intermod resulting from a strong local signal (FM, TV, mobile phone, weather) beating with the aircraft signals producing output on high band. If this were the case, you would hear the modulation from that other station as well.

Can you use a Bearcat 210XL as a frequency counter for a DX-200 Radio Shack Shortwave radio?

Pat Eckenrode Ormond Beach, FL

To my knowledge you can not use any digital-display scanner for a frequency counter because the display is controlled by an algorithm program from the microprocessor, not by measuring the oscillator frequency.

Would you know of any CB publications on the market now that I may subscribe

to such or similar to the old S-9 or CB Times?

David J. Sage Boston, MA

Both CB Magazine and S9 Magazine folded about a year ago after an attempt to merge. At present no magazine has picked up the pieces, although Tom Kneitel's new venture with CQ Magazine, Popular Communications, touches upon the CB scene somewhat.

Which scanners can be used with the Grove Scanverter?

Walter F. Ahern Fayetteville, PA

The 225-400 MHz military aircraft band is almost exclusively AM, just like the domestic commercial 118-136 MHz aircraft band. For that reason, the conversion must be into a scanner that has an AM band...the 118-136 MHz band.

Could you please let me know if one must have an outside antenna to have a Globescan Shortwave Converter. I have a Bearcat 350 with aircraft reception. Will it work with built in antenna on scanner?

Betty Curran Clifton Springs, NY

While you can not use the built-on whip which came with your scanner for short-wave reception, a random (10-20 feet long) wire strung around the ceiling, between rooms or through an attic crawl space will provide worldwide reception.

Incidentally, the Bearcat 350 will work quite well with the CVR-2 Globescan. ~

(Viewpoint, con't from pg 3)

Bob, I want to say once more how much I appreciate the chance to get some articles published in MT Thanks to the experience I've gotten from writing for you I managed to sell an article to Survive magazine that will be published in October. The fact that I had been published in your magazine helped them in their decision to purchase my article. (Name withheld).

Thanks for putting together a great publication. I have purchased books and accessories from you and enjoy them all. Your ideas are great, your publication was needed and above all your thoughtfulness to your readers is appreciated. Don Bernard, Milwaukee, WI.

Keep up the great job on MT - last issue sure was dynamite! John Henault, Abington, MA.~

Books for the Ham Shack from WAYNE GREEN BOOKS



Behind the Dial by Bob Grove

This book explains, in detail, what's happening on all the frequencies, from shortwave up to microwave, including some of the secret stations of the CIA and FBI Surveillance, station layout considerations, antenna systems, interfacing, and the electromagnetic spectrum are included.

BK7307 \$4.95

The New Weather Satellite Handbook by Dr. Ralph E. Taggart WB8DOT

This revised edition contains all the information on the most sophisticated and effective spaceraft now in orbit. The book is also an introduction to satellite watching, providing all the information required to construct a complete and highly effective ground station. Not just ideas, but solid hardware designs and all the instructions necessary to operate the equipment are included.

BK7383 \$8.95

The Magic of Ham Radio by Jerry Swank W8HXR

Under various callsigns. W8HXR has been heard on the ham bands since 1919. He has watched amateur radio grow from the days of Model A spark coils to an era of microprocessors and satellite communications. Drawing on his own colorful experiences and those of many other hams. Jerry has compiled this word-picture of ham radio during the past six decades.

BK7312 **\$4.95**

World Repeater Atlas

2000 repeater listings are indexed by location and frequency, pinpointed on more than 50 maps covering the USA. Foreign listings include Europe, the Middle East, South America, and Africa. In addition to covering the popular two-meter repeaters, the World Repeater Atlas lists repeaters for six meters, 220 MHz, and the other bands.

Special price \$2.00

WE BOOKS

CALL TOLL-FREE 1-800-258-5473

Ask for FREE retail catalogue of over 100 ham and microcomputer titles.

ORDERING INFORMATION

Please enclose \$1.50 first book, \$1 each additional book. Allow 4-6 weeks for shipment. No C.O.D.'s please. We accept VISA, MC and AMEX.

DEALER INQUIRIES INVITED

Wayne Green • Book Sales • Peterborough NH 03458

→ HELPFUL HINTS

ANTENNA CONNECTOR FOR HAND-HELDS

by Art Kimball

Study Guide

N8RK

by Timothy M. Daniel

Learning rather than memorizing

is the secret. This is not a question-

and-answer guide that will gather dust when the FCC issues a new test. Instead, this book will be a

helpful reference, useful long after a ham upgrades to General. In-

cludes up-to-date FCC rules and an application form. SG7358 **\$6.95**

A brand new product from Radio Shack, just put on the shelves in the past couple of weeks, is made to order for owners of Bearcat Hand Held crystal scanners, but not the BC-100.

Catalog Number 20-020 (\$2.95) External Antenna Adapter, which is made for Realistic Pocket Scanners, allows connection of a Motorola-type antenna plug to

the unit. It also has spade lug attached so you can use a base-station antenna with it by attaching the center conductor with an alligator clip.

I have used the adapter with my Bearcat 4-6 in the car, and it works fantastically well. A machine shop can turn down the screw threads to fit the Bearcat 100 (10-32 thread) or an adapter could be made to fit the 100. You may have to ask your nearest dealer to reserve one for you; they have been hard to come by.

MODIFYING

A number of electronic specialists offer modification services for popular brands of shortwave receivers. These include Electronic Equipment Bank (EEB), Radio West and others.

For the adventurous hobbyist, component kits are available for home refurbishing. Two outstanding sources for Kenwood and Yaesu improvements are well known.

The Fox Tango Corporation (PO Box 15944, West Palm Beach, FL 33406; ph. 305-683-9587; also 3977 Sedgwick Avenue, Box 274, Bronx, NY 10463; ph. 212-

RECEIVERS

796-6200) specializes in Yaesu equipment parts, filters and articles. Some Heath, Drake and Collins are available.

The Users International Radio Club (Newsletter: 364 Kilpatrick Avenue, Port St. Lucie, FL 33452; ph. 305-878-7296; technical information: Suite N, 1532 SE Village Green Drive, Port St. Lucie, FL 33462; ph. 305-335-5545) centers on Kenwood product improvements.

these reputable companies to see what they have to offer for your rig, mentioning that you saw their names in Monitoring Times. Page 28 Monitoring Times July/August, 1983

STOCK **EXCHANGE**

Note: Monitoring Times assumes no responsibility for misrepresented merchandise.

SUBSCRIBER RATES: \$.10 per word, paid in advance. All merchandise must be listening related. Ada for Stock Exchange must be received 30 days prior to publication date.

ONE-ONLY SPECIALS FROM BOB GROVE:

Bearcat 100 pocket synthesized scanner, updated recently and in perfect new condition with accressories and charger. Centilities terna denta aceptor, centurion flex whip and special telescopic whip. \$260 post-

Spectrum Analyzer, Singer/Polarad UPM/84-A, 10-64,000 MHz, see the entire spectrum on video display! Manual and accessories included; excellent condition. See top photo on P.3 Sept/Oct 83 MT, left side. Original cost approx. \$15,000; yours for only \$495 shipped!

Oscilloscope. dualtrace Hickock OS-121IC/USM-140. DC-22 MHz usable to 50 MHz; includes manual, probe. Excellent. See same photo (above), right side. \$395 postpaid.

Bob Grove, 140 Dog Branch Rd., Brasstown, NC 28902, or call 1-800-438-8155.

SP-600-JX1 Hammarlund receiver, 0.55-54 MHz, complete manual and RL-259 adaptor. Very clean. \$200 plus shipping. Tom Swanson, 919-782-0791.

Thin-Scan Bearcat Aircraft/UHF, 4-channel \$75. Braun T-1000 (Gold Tuner Contacts) \$250. Bearcat 100, charger, screw in whip \$250. Rod Bourne, 4500 S. Four #204, Mile Run Arlington, VA 22204. 703-379-0388 evenings. Bearcat 100 with two antennas, two sets nicads, charger, etc. 1 year old with manual and original carton. condition. Excellent \$250 firm. David Gness, 16 Dow St., Salem, MA <u>01970.</u>

Sell Yaesu 7700 and MFJ 722 CW/SSB notch filter both mint condition. Elcan, Longfellow Ave., Bronx, NY 10474. (212-542-9300 day) (212-548-1444 night).

HEAR FRENCH "FREE" RADIO! 90 min. cassette samples six "pirate" FM stations in Paris. High-fidelity

recording. Fascinating!. \$5 postpaid, Magic Media, 695, Box

Amherst, MA 01004. Listen to Ohio work--RR's, aero. business, federal government PLUS MORE! Sample newsletter \$1 or SASE for details. All Ohio Scanner Club, 10 Avalon Rd., Mt. Vernon, DH 43050

Yaesu FRG-7700 with FRT-7700 antenna, tuner and FRV-7700 VHF converter. All units in condition. Used very few hours. \$375 complete. Will ship UPS prepaid. Call 201-743-0600.

Yaesu FRG-7000 receiver in mint condition. Will ship UPS in original carton. Make offer. B. Thunman, 616-731-5600. Collins 51S1 receiver (0.1-30 MHz), winged, mint, manual, \$750. I ship. Dan 816-331-6959. "World-Wide" Panasonic Sony and multi-band portables. Good for emergency use, parts for projects. Together \$45. GE 3 ch WT, CH 9, 10. 19 incl. Two watts. New! \$30. Sears 40 ch CB - NEW! \$70. Money order. Harold Ort, 335-Lasher RD., Ft. Wadsworth, Staten Island, NY 10305. Shipping USPS included. WANTED: Monitoring Times vol. 1 Issues 1,2,3 and Fred Childs, 2257 Fairmount Ave., St. Paul, MN 55105.

Pirate broadcasters, stations, numbers clandestines, mystery transmissions, drug smugglers, and Europirates are some of our interests. Ιf you share them, Join the Association of Clandestine Radio Enthusiasts, an ANARC associate club. Information for SASE. Sample of our monthly bulletin, \$1. Yearly membership, \$8.50. PO Box A*C*E, 452, Moorhead. MN 56560. Or

Sell trade Hallicrafters SX-71 completely restored receiver. Need DX302 or FG7. H.C. Ponder, Rt 1 Lawndale, NC 28090. 04-538-8364

FOR SALE: 24 channel memory unit "NDH-515" for use with JRC NRD-Excellent condition. I bought the newer 96 channel memory unit and so I have no use for it. \$100. Ed Flynn, PO Box 138, Ft. Meade. MD 20755.

Realistic DX-302 for sale. 2 years old, just got realigned, excellent condition. Digital frequency readout, covers 10 kHz to 30 MHz, USB, LSB and AM. Narrow and wide bandwidth selectors, adjustable RF attenuator and much more! Will take best offer! Contact Kevin John, 216 Park St., NE, Vienna, VA 22180. Phone: (703)938-4502. FOR SALE: AN-UR-35C receiver. Tuneable for 225-400 MHz. manual, antenna connector included.

Operation power cord and **\$90** plus shipping. Contact Joe Thornton, 3230 B. Carey Rd., Kinston, NC 28501. FOR SALE: ACTIVE

ANTENNA Preamp and Coupler boards with JFET (no other parts), as described in RADIO-ELECTRONICS Feb, Mar, April, 1983. \$10 check or MO, no COD, Ohio add 5.5% res. tax. BURHANS ELECTRONICS, 161 Grosvenor St.

Athens, OH 45701. Wanted tobuy any police working type radar unit. Also any non-working Motorola handy talkey for parts. Send description and asking price to O.L. Beaver, 904 San Felipe, Angleton, TX 77515. ~

Information Please

MONITORING TIMES WILL PRINT AT NO CHARGE (AS SPACE PER-ANNOUNCEMENTS AND QUESTIONS OF A NON-COMMER-CIAL SERVICE NATURE.

would like to hear from everyone interested in NASA A11 communications. letters will be answered. Bruce Μ. Boston, 815 East Third Street, Beardstown, IL <u>62618.</u>

The following equipment was stolen from my home in May: Kenwood R-2000 (SN 18502375), ICOM **R70** (SN1080058). Any information please forward to Melvin Pratt, 312 Randall Drive, Apt. 115, Midwest City, OK 73110.

I am interested in DXing but have been unable to find company that verification sheets which can simply be filled out and sent in for QSL cards. Dori Green, Sr., 27631 Cliffwood Ave., Hayward, CA 94545.

like

to

would

I

exchange frequencies with people in or near the following cities/counties that have unlimited knowledge of these areas: Battle Creek, MI (Calhoun County), Miami, FL (Dade County), Quincy, IL (Adams County), Watertown, NY (Jefferson County). Please call me at 1-419-822-5587 and ask for Kevin or write: Kevin Trickey, 312 Jackson, Delta, OH <u>43515.</u> WANTED: Any state of Emergency (OES) also

Office Services frequencies: federal frequencies. Kenneth Jillson, PO Box 462, Coulterville, CA <u>95311.</u>

Are there any repair companies who can service: my Tennelec MCP-1? Eugene D. Krolak, Jr., 173 West Labo Rd., Carleton, MI 48117.

I am having trouble verifying such countries Algeria, as Mauritania, Tunisia, and Somalia even after follow-up reports and additional IRC's. Any suggestions? Bob Brossell, 274 Meadowside Ct. <u>Pewaukee. WI. 53072.</u>

Would like to swap California area scanner frequencies, especially LA SWAT, movie studios. Dick Ferreira, 2200 N. Parmalee, Compton, CA 90222. ~

> 1st Class Postage **PAID** Grove Enterprises PERMIT No. 4 Brasstown, NC 28902

MILLER, H. E. 11205 1ST ST. N. E.

3/ 1/84

SEATTLE

WA 98125