

"RAWHIDE" TO "FADEAWAY"

by Robert Leary

A cowboy talking to a basketball player about his jump shot? No, not on your life! This was the most influential person in the United States talking to a trusted advisor.

I had been waiting and searching on that day -- April the 9th --, my Yaesu FRG-7700 receiver pouring its heart out, through the bands, just as I had done so many times before. But they could not hide forever.

I first checked all the usual "hot spots": 23.265, 18.027, 13.247 -- nothing. I went to 13.215, 11.176. Again I drew a blank. 10.881, 10.530, 9.018, 8.967. My S-meter stood lifeless.

I rallied forward, 6.756, 5.710: again, nothing to hear except myself grumbling unprintables! They say, "When the going gets tough - the tough get going". I had

checked all the most likely frequencies, now it was time for a run through the unlikely.

I moved on to 29.899 where -behold -- I caught the tail end of a message from 'SAM-86972'' (Special Air Mission) to "Candlestick"!

I sat glued to my chair, playing the waiting game. Mention was made of "FOX-215" which I knew from experience was a code name for the frequency 17.990 MHz

Although I can't reveal the contents of the message between "Rawhide" and "Fadeaway" (lest section 605 cut my coax), I can tell you that the conversation I heard would never make it to the newspapers. It is safe to assume that I wasn't the only "outside ears" to have listened in on this conversation, either!

> For those of you who don't

know who "Rawhide" and "Fadeaway" are, check the listing below. If you are a newcomer to shortwave listening, the accompanying table can be of great help to you in identifying code names and frequencies.

Secret Service callsigns and their probably identifications

Acrobat.....Andrews Air Force Base Angel.....Air Force One Cactus.....Camp David Cement Mixer..... White House Situation Room Coach House.....Dulles Airport Crown......White House **Communications Agency** Curbside ... Washington National Airport Fadeaway....Secretary of State, Alexander Haig Finley.....Secretary of Defense, la de la companya de

Flag DaySpeaker of the House
Nighthawk President's Helicoper
when president not on board
Punch Bowl. US Capital Building
RadiantDoria P. Reagan
RainbowNancy Reagan
Rawhide Ronald Reagan
Reliant Ronald P. Reagan
Ridgeline Reagan Residence.
(California)
RoadrunnerWHCA Mobile Van
SkymasterAndrews AFB
Command Post (Secret Service)
Timberwolf George Bush
Treasure ShipVice-President's
Plane
A List of "FOX" Frequencies
Heard On Shortwave

Casper Weinberger

neara	Un Snor	twave
Freq.	kHz	
5700	6683	6715
10583	11182	11249
12317	13212	18027
29899		

#### **Robert Leary Of Akron, Ohio: A Serious Listener Profiles:**

This month we are privileged to show you the listening post of a longtime listener from Akron, Ohio. Robert enjoys all aspects of the hobby from the lowest frequencies clear through UHF. Military communications are his forte

A brief glance at Robert's listening log over the last few

months reveals some good catches (all frequencies kHz): 13201 USB Military Air Command

returning from Cairo, Egypt

4746 USB NOAA weather reconnaissance aircraft WP-3 Orion

9018 USB Special Air Mission (SAM 12493) working



Robert's busy listening post features surplus military and commercial radio equipment, as well as one or two modern receivers. QSL cards (as well as Star Trek posters!) adorn the walls of his shack.

Mac Dill AFB (FL.) 11177 LSB Air Force 2 (Vice Presidential flight) to

Andrews AFB 8922 USB "Windsong" tactical aircraft; mission

- unknown 12343 USB Coast Guard cutter Hamilton working Port-
- smouth NAS 6769 USB Ohio Army Reserves, Columbus to Canton, OH

8967 USB SAM-27000 (Air Force One) taking ex-

presidents to Sadat's funeral

- 8239 USB FCC on air tests
- 11246 USB US Navy weather reconnaissance aircraft
- 6712 LSB Air Force One (Reagan on board) to "Crown" (White House)
- 6693 **USB** Halifax Military (Canadian military aircraft)
- 5696 USB US Coast Guard primary channel
- 8984 USB US Coast Guard tracking manned balloon "Double Eagle 5"
- USB "Speedbird": 8568 Australian military
- USB Air Force One 18027 (SAM-27000) working Crown
- 6723 USB US Navy to aircraft
- 6715 USB Air Force Two

(SAM-26000) Vice Presidential flight

Robert also has some advice for listeners puzzled by jamming signals:

#### RADIO JAMMING

The Russians call it their "Over The Horizon Radar" most short wave listeners refer to it as the "Wood Chopper" or "Wood Pecker", but what really is jamming?

The military's definitions should help you to recognize jamming more easily.

RADIO JAMMING: JAMM-ING is the enemy's intentional intrusion of unwanted electronic signals in our communications networks. The enemy's purpose in jamming may be to annoy or confuse us, or he may attempt to completely deny us the use of our radio capability by broadcasting a jamming signal too strong for us to override.

TYPES OF JAMMING: Two types of jamming are widely used. (A) BARRAGE: Barrage jamming is similiar to an artilliary barrage. It covers a broad bank of frequences. (B) SPOT: Spot jamming is similiar to rifle

# FROM THE EDITOR

#### BOB GROVE

With this third issue of MONITORING TIMES, we enjoy a continued expansion of informational content -- 16 pages worth! With the larger publication, coupled with a substantial increase in printing costs, our subscription rates have increased slightly: \$9.50 for one year, \$18 for two years and \$25 for three years.

As with our introductory rates last month, our readers may subscribe at these rates with the guarantee to hold up to three years at no increase. We strongly urge our readers to subscribe early, avoiding another increase in rates. As MONITORING TIMES grows, so does its printing costs! SEVEN DOLLARS FOR

HOW MANY ISSUES? Apparently some confusion

arose among our readers as to the special introductory subscription rate (now expired).

Although the subscription form clearly showed the rate -- 6 issues for \$7, 12 issues for \$14 and 18 issues for \$21 -- the confusion apparently came from the editorial invitation.

The editorial read, "...you may receive up to 18 issues...for the low early-subscribers rate of only \$7.00 per year". Some of our readers mistook that to mean 18 issues for \$7, overlooking the "per year". ... AND GROWTH CONTINUES

We apologize for the unintentional confusion. In any case, quite a few of our readers took advantage of the early-bird special. Our mailing list now swells at approximately 20,000 and there seems to be no end in sight.

We warmly appreciate the trust and support our readers have shown. We hope we continue to deserve that trust, responding to the needs of our readers.

We are privileged to inaugurate a number of guest columnists this month. Our "call for authors" resulted in a number of excellent articles by qualified writers. We know that you will enjoy reading them and will benefit by their insights.

AN S.A.S.E. MIGHT GET A REPLY With hundreds of letters crossing my desk each week, the cost of postage is horrendous. A typical request may begin, "Please send me everything you have on ....". Obviously, such a request is unreasonable. Even more unreasonable is the fact that such extravagant requests rarely are accompanied by a self-addressed stamped envelope!

If I can be of help, I will. But please try to meet me halfway.

### THEIR RIGHT TO LISTEN

Few areas of communications stir up such a hornet's nest of controversy as the privacy provision of the 1934 Communications Act.

A bill has been introduced into the Florida House of Representatives (House Bill 129, authored by Rep. Mary Ellen Hawkings of Naples, Fl) prohibiting licensed amateur radio operators from possessing any receiver capable of tuning in law enforcement agencies!

The intended bill does not refer merely to mobile police receivers, but to any receiver...even in the private home of the user! If passed, House Bill 129 would outlaw scanners in the state of Florida.

According to Billy Williams, N5UF, Section Communications Manager for North Florida (American Radio Relay League) one ham has already been jailed because a policeman witnessed his use of a 2-meter ham rig and thought he was using a police radio.

It's only two more years till 1984. Was George Orwell right?

Another bitter area of controversy is the "theft of services" contention by the pay TV industry concerning direct reception ("piracy") of satellite signals.

By law, any transmissions of a broadcast nature are excluded from the privacy regulations of section 605. Is there a difference between watching the Monday night movie direct from the satellite instead of via your local TV station? Is it the material or the transmission that is considered private? Why?

It might be pointed out that these signals propagate through your own private property, through your body, without permission by the TV industry. Does this constitute trespassing?

For years, TV poll-takers have monitored your listening habits by tuning in the oscillator leakage from your TV antenna, thus accumulating a file on your personal entertainment habits without your permission. Is this not invasion of privacy?

When was the last time you drove past the screen of an outdoor movie, catching a glimpse of the action over your shoulder? By analogy, even though the screen is illuminated for all to see, you are disallowed from viewing it because you haven't paid the gate admission! After all, the light spectrum is simply a higherfrequency extension of the radio spectrum and your eyes become the antennas and receivers.

Clearly, only the groundwork has been set and court battle scenes loom on the horizon. No one is predicting the winner, but high stakes are involved both by the TV boradcasting industry and the home TV market as well.

I thought you would like to know that you can copy RTTY from a scanner. I use a Kantronics Signal Enforcer. I use the demodulated signal jack output to a Kantronics Field Day 2 key input jack. (William Forbey, Flint. MI). (Very interesting!...ed.)

Just wanted to tell you how much I enjoyed my new Scanverter. I received it in time to use it during the launch of STS-3 and heard some interesting talk.

On 294.6 I monitored "Variety 1" who directed the Coast Guard cutters.... I did hear some chatter on 393.0 MHz between some (aircraft) and NASA.

Bob Edinunds, Merriti Island, FL

It was with much amusement that I read your reply to EM, Hillsboro, Oh, request for information on the poor preforming Bearcat 300 (March/April 1982 Technical Topics). I think you have done a disservice to EB, by not telling him, "like it is".

We have tried since the Bearcat 300 has been released to the market to make this unit perform to very minimal standards. We were not able to accomplish this until we completed some modifications in our shop. In case you might think that this is just one isolated case, this just "ain't so". We have eleven of these units at the present time, and all have been modified.

Of course the Electra Company has been invited to reveiw our complaints which have been documunted by police departments, fire departments, ambulance services, as well as other user's.

It is our opinion that the Bearcat 300 is a very poor investment, and certainly not up to the standards of other Bearcat equipment that we are familiar with.

Now, could it be that you have not done your home-work, or could your reply to EB be biased by the full page advertisement on page 5 of your March issue? Robert T. Schmidt

(Electra has a competent and responsive service department. Why are you modifying 11 BC-300 scanners? What are the modifications? EB complained of low signal strengths; our BC-300 has sensitivity better than that stated by the manufacturer, exceeding scanners to which it has been compared.

So far as protecting our advertisers, we do not accept advertising from manufacturers who do not deliver quality merchandise. The BC-300 remains, in our estimation, a good investment.

The BC-100 hand-held programmable has had a rough introduction. Engineers at Electra have been making significant improvements in the performance of the little unit. A complete product review is scheduled to appear in July Monitoring Times, ed.). I have heard that you may offer some shortwave program schedule listings. How may I obtain these? (Bryan Geyer, Manhattan Beach, CA)

(Several timely publications from clubs and other newsletters specialize in international broadcasting program schedules. Check Books and Publications.

I would encourage you to develop a column in your publication dealing with spy stations, decryption of coded messages and contributions from readers who are or may have been professionals in the area of codes and cyphers.

I am a member of the American Cryptogram Association and have been an interested student of items of history related to intelligence, codes, coded communications, etc. I believe items of interest could be explained and discussed in such a column without breaking any laws and without being unpatriotic.

(Zel Eaton, Kirksville, MO) You would be surprised (at) the vast amount of hobbyists who are interested in (spy) transmissions but never got together just because they had no idea of the amount of people who were interested. Yes, please go ahead and start a column by all means!!!

(Ken Bryant, Hialeah, Fl).

(We are pleased to announce the appearance of several new writers in MT. One of whom, John Santosuosso, is well known for his expertise in pirate, clandestine and "spy" numbers stations. John is tentatively scheduled to appear in the July issue.

In the mean time, does ANYONE out there KNOW FOR SURE the identity of these tantalizing numbers stations?...ed.).

# SEVERE WEATHER COMMUNICATIONS

With spring evolving rapidly into summer, turbulent weather has become commonplace. In an effort to collect data regarding storm systems, the National Weather Service sustains an HF network to coordinate weather offices.

Frequencies (kHz) commonly used by the NWS include: 2776 AM/SSB training

5923 SSB/FAX regional fire network

5937 SSB/FAX regional fire network

6976 SSB/FAX regional fire network

6979 SSB/FAX regional fire network

6977 AM/SSB training 9947 AM/SSB training

Morning check-ins are reported by listeners, especially on the 6977 kHz frequency. During storm season, these could be real hot spots on your shortwave dial!

# Listen In On The World's News--As It Happens!

#### By Ralf F. Munster

"Argentina Invades Falklands", "UN demands Argentina Withdraw", "Lord Carrington Resigns", "British Fleet Sails" - so the headlines shout and the 7 p.m. TV news elaborates.

But suppose you want to hear what the BBC has to say about these developments; which are the best frequencies, and at what times? Maybe you want to go one step further and try to hear Argentina's side of the story directly. Do they broadcast in English and can they be received in North America? If you twirl the dials on a shortwave receiver fairly assiduously, you are almost bound to run into the BBC; but R.ARG is a horse of a rather different color altogether. They broadcast with only a fraction of the power (50 kW) of the BBC and only at certain hours on weekdays. Try 2200-2230 (beamed to Europe and Africa) and 0100-0130 (beamed to So. Ce. and No. America) all on 11710 kHz. With SW broadcasters changing frequencies and times at least four times a year, how does a listener keep up with them? One answer is found in an unpretentious, forty page, offset printed monthly: the Review of International Broadcasting (RIB), published and edited by Glenn Hauser (P.O. Box 6287, Knoxville, TN 37914). A sample issue is available for \$1.25 (twelve issues by 1st class mail in No. Am. \$15).

RIB's cycle of center features, lists up to eight pages of "Broadcasts in English', times and frequencies by country; "Shows We Like", recommended programs by time; "News in English" and "DX Programs in English".

RIB regularly reproduces several pages from the BBC's "London Calling", including reading comments on programs, it has a variety of other features, too numerous to mention. There are any number of DX pxs (distant programs) on the air. One is Radio Canada International's (RCI's) "SWL Digest,' produced by Ian McFarland, an essential part of which is Glenn Hauser's own "DX nx" (news), the complete text of which is regularly reproduced in RIB. It is beamed to Africa Saturday, approx. 2130-2157.

For an overall view of what is to be found on the airwaves, you will sooner rather than later want to acquire a copy of the current edition of the World Radio TV Handbook (WRTVH) in effect, "bible" of the SWL and MWL (medium wave listeners), the 1982 edition is available from Grove Enterprises for \$16.50.

A bonus of the annual volumes is the "Special Feature Section", most important of which is the receive survey by Larry Magne. The publication is, however, not without its limita-



HALT LEVE LESPRIT REVOLUTIONAIRE:



tions. With few exceptions the schedules it contains are those of the D-season which extends from Nov. 1 through March 6 whereas the J-season (May 3 - Sept. 5) is almost upon us. Though my copy was ordered well in advance of publication, it did not arrive until Feb. 9. This sort of thing is unfortunately apt to continue until its editor, F.M. Frost, takes some concerted steps to have it computerized and insists on an absolute deadline with the publisher, Billboard Ltd.

Another reference work is

## New Tuner For Shortwave Listeners

A new low-cost tuner for shortwave and longwave listeners has been announced by Grove Enterprises.

The TUN-3 MINITUNER is a helpful accessory for modern consumer communications receivers such as those from Kenwood, Yaesu, Sony, Panasonic, Radio Shack and other popular manufacturers.

Providing both frequency preselection and antenna matching from 100 kHz through 30 MHz, characteristics are said to be as good as its more expensive predecessor, the Signa Match.

The all-new Minituner is housed in a compact 4"W x 2"H x 3"D aluminum cabinet. It is connected between the antenna (standard coaxial connector provided) and the receiver via a coaxial cable (also provided).

The listener merely selects the frequency range of interest on a bandswitch knob, then adjusts the tuning control for maximum signal.

The circuit is passive; no power is needed. Designed to suppress out-of-band images, intermod and dynamic distortion from strong signal overload, the handy Minituner carries an attractive price: only \$54.95 plus \$2 UPS shipping or \$5 via U.S. Postal Service.

Delivery is expected on or before June 1st, 1982. To order your new Minituner, call Grove Enterprises toll-free at 1-800-438-8155. Monitoring Times, May/June, 1982–Page 3

The Complete Shortwave Listener's Handbook (2nd edit., 1980) by Hank Bennett and Harry L. Helms (\$8.95), also obtainable from Grove Enterprises, Inc. Though not as up to date by now as one might wish, this 306-page book includes eighteen chapters plus an appendix, dealing with terminology, receivers, antennas, frequencies, propagation, reception by areas and frequency, amateur radio, monitoring, FM/TV ding, utility stations, logbooks, and much more.

Frequencies for RCI's Saturday SWL Digest: 17875, 17820, 15150, 11945. Having trouble finding the BBC? Try 21710 (2000-2245 and sun-up to 1830), 15260 (2000-0230), 15070 (0300-0230), 9510 (to 0430; 2200-0915), 6175 (2000-0730); 5975 (2245-0630).

Listeners may wish to tune in Radio Norway; try their English broadcasts—Sundays and Mondays. Underscored freqs use 250 kW transmitters, others 100 kWs: 15125 (at 1400), 15125/15195 (1600), 15175 (2000), 17840 and 15175(2200), 15205 and 11870 (0000 GMT Mons), 11740 and 11840 (0200), 11895 and 11870 (0400), 11895(0600).

Just a sampling of the international flavor of broadcast reception. Give them a try—you'll probably get hooked!





# Feel Like Writing ?

MONITORING TIMES would like to encourage our talented readers who feel they would like to write an authoritative article. Any budding authors (or publishing giants) out there?

We are willing to pay \$25 and throw in a free subscription for any article accepted, 500-1000 words. Reproducible artwork or photos (black and white) are welcome.

Simply send a brief resume of your qualifications along with an outline of your subject.

Need some suggestions for topics? How about these:

Frequency allocations, assignments, locations and callsigns

Computers and listening Antennas and feedlines International Broadcasting Spy numbers stations

Utilities monitoring VLF... who's out there?

Pirates and clandestine

broadcasters Radio propagation Radio systems Scrambling techniques Simple do-it-yourself projects Hints for better listening Radio astronomy Controversial subjects FCC rules and regulations Satellite TV

Communications satellites Videotext/Information explo-+ sion

.

-

This is just a smattering of subjects being requested by our readers. Now, let's hear it from our writers!

# **Profiles:** ROBERT LEARY

(Continued from page 1)

fire. It covers a single frequency or a narrow band of frequencies. More powerful and sophisticated equipment is required to accomplish barrage jamming effectively. If the same amount of power is used in spot jamming, the jamming signal becomes virtually impossible to override.

TYPES OF JAMMING SIGNALS: There are five types of jamming signals. A jamming signal is the actual sound you would hear on your radio receiver if you were being jammed by the enemy.

THE FIVE TYPES OF JAM-MING SIGNALS: (1) Sparr (2) Sweepthrough (3) Random Keying (4) Stepped Tones (5) Random Noise

Of the five types of jamming signals, RANDOM NOISE is the most dangerous because it is the most difficult to detect. It sounds like the normal rushing noise you would hear when your radio receiver is turned on. Regardless of the type of jamming signals used, if the enemy is successful in jamming you, he can effectively deny you the use of your radio communications.

# **Product Review**

By Bob Grove AEA MBA-RO MORSE/RITTY READER

For those of use addicted to monitoring the shortwave spectrum, the accessories can provide the endless, hours of fascination as a Morse/RTTY reader.

Plugged into the external speaker or headphone jack, the present genre of readers may provide dependable copy, faithfully spelling out messages from Morse code or radioteletype messages, newscasts and weather reports worldwide.

One of the most recent entries is the MBA-RO from Advanced Electronic Applications (PO box 2160, Lynnwood, WA 98036). Since I was already familiar with competitive instruments, I was eager to get my hands on the newcomer.

The MBA is housed in a durable aluminum cabinet, measuring  $8\frac{3}{4}$ " W x 5-7/8" H x 2" D. Weight is approximately 2 pounds. A DC power supply (model AC-1, 13 volts @ 500 ma.; available at extra cost) is required.

Input impedance is universal, matching virtually any audio impedance normally encountered on receiving equipment.

All controls are panelmounted, clearly-marked rotary switches. Morse speeds of 3-99 wpm track automatically. RTTY speeds of 60, 67, 75 and 100 wpm are accomodated by the MBA. Even ASCII 110/300 baud/sec. sampling is possible.

Audio passband filters are factory adjusted for 170 or 425 Hz shift (narrow and wide shift RT-TY). Other shifts are internally adjustable.

Best of all, the MBA sports 32 bright fluorescent characters, the longest segmented display presently available. The circuit houses 17 integrated circuits plus one microprocessor chip. But how does the unit perform in actual field use? I decided to find out. Acquiring the optional AC adaptor and plugging the unit into a Kenwood R-1000 general coverage receiver. I began to explore the RTTY/CW domain.

It seemed that the ham bands would be a good place to start; after all. I could expect 60 wpm speed and practice the proper tuning procedures of the MBA. Carefully tuning the dial through the 20 meter band I came across the familiar "diddley-diddley" sound of radioteletype. Adjusting the dial slowly to illuminate the LED indicators on the MBA audio filters, I was immediately rewarded by perfect RTTY copy rolling across the display window.

Feeling reassured that I must be doing something right, I dialed up a few more 20 meter RTTY signals; all were copies with no effort. Clearly, it was time to move on to bigger quarry!

Tuning up considerably higher in the spectrum (it was late afternoon), I encountered a faster RTTY signal (100 wpm) at about 25517 kHz. Sure enough, with a little propitious tuning, A Spanish language test tape revealed itself.

Next I decided to try the MBA on CW. Switching to Morse, I moved through the spectrum. On 12546 kHz I found CLA, a Cuban coastal station endlessly repeating its callsign to hold the frequency. Sure enough, the MBA endlessly showed "CLA" on its display. Curious as to the speed of the CW signal, I switched the MBA to "speed": after a brief sampling time, "30" came up on the display. Thirty words per minute. I wish I could copy cw as fast as that!

Although my initial experience with the MBA was successful, it must be remembered that any RTTY/Morse reader will take some getting used to. Other attempts to copy radioteletype were often futile, sometimes because of weak signals, sometimes because of nonstandard baud rate or bit inversion.

I found that the actual tuning procedure was a little cumbersome; my success came from a slightly different method than that indicated in the instructions sheets which accompanied the unit.

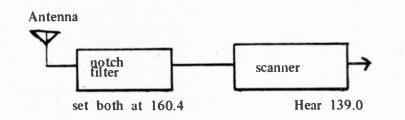
And, as with any Morse reader, CW signals will be copied

faultlessly only if the keying is perfect, without fading.

With these limitations in mind, the new owner will enjoy hours of intrigue on the airwaves, but only after a thorough familiarization period.

(MBA Morse/RTTY reader, \$299.95; AC-1, \$14.95. From dealerships or contact AEA, PO box 2160, Lynnwood, WA 98036)

# A "Passive Converter" For 135 - 144, 406 - 420 MHz



Although most of us are plagued by images of unwanted out-of-band signals on our scanners, especially in busy metropolitan areas, few listeners are aware of a golden opportunity to turn this shortcoming into an advantage!

Images are produced in all scanners in the mixer stage of the superheterodyne circuitry. Two frequencies are produced for each single frequency we want to hear. These two signals will be separated by either 21.4 MHz (Radio Shack, Regency, and Fox) or 21.6 MHz (Bearcats).

For example, when you are listening to your favorite highway patrol channel on 154.695 MHz and suddenly an aircraft comes blaring in, you are actually hearing an image from 133.295 (133.3) MHz on your Radio Shack, Regency or Fox scanner. Similarly, it could be from 133.095 (133.1) on your Bearcat.

Let's put this dilemma to work for us. Suppose you would like to hear a local US Army base on 139.000 MHz. Adding 21.4 MHz, you would punch up 160.4 MHz (add 21.6--160.6--on your Bearcat) on your programmable scanner (see diagram).

Since both of these frequencies belong to the railroads, they are not likely to be busy all of the time. And if the image signal is strong enough (generally a few dB lower in intensity than the actual programmed frequency due to the scanners selective tracking circuitry) you will hear the military base.

But suppose you want to hear an image which plops down right in the middle of a busy high band channel? What then? Easy. You use a simple external notch filter to remove the busy channel.

True, there will be some loss of signal strength. If the loss is too great, an external preamplifier may be used to beef up the desired signal.

This method of "image enhancement" has been used quite satisfactorily at Grove Enterprises using the Scanner Filter and Power Ant combination. Similar filter/preamp combinations should work satisfactorily.

# MBA READER<sup>™</sup>, A NAME YOU SHOULD KNOW



What does MBA mean? It stands for Morse-Baudot and ASCII. What does the MBA Reader do? The RO model (reader only) uses a 32 character alphanumeric vacuum fluorescent display and takes cw or tty audio from a receiver or tape recorder and visually presents it on the display.

The copy moves from right to left across the screen, much like the Times Square reader board. Is the AEA model MBA Reader different from other readers? It certainly is! It is the first to give the user 32 characters of copy (without a CRT), up to five words at one time. It can copy cw up to 99 wpm and Baudot at 60-67-75 and 100 wpm. Speeds in the ASCII mode are 110 and hand typed 300

baud. The expanded display allows easy copy even during high speed reception.
The AEA model MBA has an exclusive automatic speed tracking feature. If you are copying a signal at 3-5 wpm and tune to a new signal at 90 wpm, the MBA catches the increased speed without loss of copy.

The MBA Reader allows a visual display of your fist and improves your code proficiency. It is compact in size, and has an easily read vacuum fluorescent display. The Reader operates from an external 12 VDC source. This allows for portable/mobile or fixed

operation.

Check the AEA model MBA Reader at your favorite dealer and see all the features in this new equipment. If your dealer cannot supply you, contact

Advanced Electronic Applications, Inc. P.O. Box 2160, Lynnwood, WA 98036 Call 206/775-7373 Prices and specifications subject to change without notice or obligation



.

# Anti-Submarine Warfare Practice

### **Thrills Listeners**

A US Navy anti-submarine warfare (ASW) network during mid April resulted in a barrage of phone calls here at the Monitoring Times/Grove Enterprises monitoring station.

Frequencies of 11212 and 11214 kHz (USB) were busy, with encoded references common. The "playground" (operations area) was in the Atlantic Ocean off the southeast coast of the United States. Magnetic anomaly detectors (MAD) were carried by P-3 aircraft to detect "alligators" (submerged subs).

Many thanks to an anonymous contributor for this in formation.

. . . .

,

# SPECIAL SCANVERTER SECTION

USING SCANVERTER WITH A SHORTWAVE RECEIVER. Yes, it can be done. Cover the entire 225-400 MHz range when tuning 10-27 MHz on a generalcoverage receiver!

The same bandstacking technique is used with this procedure. The table below shows the whole-MHz frequency points. Add decimals as needed between whole MHz intervals.

SW					UH					
10	225	244	262	200	298	716	334	352	370	388
11	227	245	263	281	299	317	335	353	371	389
12	22 <sup>R</sup>	246	264	282	300	318	335	354	372	390
13	229	247	265	293	301	319	337	355	373	391
14	230	249	266	284	302	320	338	355	374	392
15	231	249	267	285	202	321	339	357	375	393
16	232	250	269	296	304	322	340	358	374	394
17	233	251	269	287	305	323	341	359	377	395
18	234	252	270	298	306	324	342	360	379	396
19	235	253	271	299	307	325	343	361	379	397
20	236	254	272	290	308	326	344	352	380	198
21	237	255	273	291	309	327	345	363	381	399
22	238	256	274	292	310	328	346	364	392	400
23	239	2.57	275	293	311	329	347	365	383	
24	240	258	276	294	312	330	348	366	384	
25	241	259	277	295	131	331	349	367	385	
25	242	260	278	295	314	332	350	368	386	
27	243					333		269	387	225

Shortwave bandstacking conversion scheme. Receiver dial frequency on left will receive any

### SIMULTANEOUS VHF/UHF AIRCRAFT RECEPTION

frequency in row to right.

It is possible for your scanner to receive normal 118-136 MHz signals at the same time you are using the 225-400 MHz Scanverter. Simply utilize the scanner's attachable whip. This way, local aircraft signals will bypass the Scanverter which has been connected to an outside antenna.

The Scanverter will continue to work normally, converting UHF signals to VHF as described in the instructions.

# SCANVERTER: HINTS FOR BETTER RECEPTION

ANTENNAS: An antenna designed for 225-400 MHz operation must be used. Common single-band or multiband scanner antennas are inadequate as they are designed for low, high and UHF scanner frequencies, not the 225-400 MHz band.

Examples of usable antennas include: discones like the Hustler DCX, log-periodic beams like the Scanner Beam, and home-brew ground planes with elements approximately 9-10 inches long. A Radio Shack 20-176 with elements cut is an example of the latter antenna.

COAXIAL CABLE: The selection of appropriate coax is as important as the antenna. Best choice is RG-8/U low-loss foamdielectric. Next, RG-59/U or RG-6/U low-loss foam dielectric. Donot use RG-58/U or any cable that is not low-loss.

**PREAMPLIFIERS:** Since military aircraft fly very high and use low power UHF transmitters, the use of an external preamplifier is recommended. Although this might encourage out-of-band interference in some cases, a filter would probably solve that problem. TIGHT CONNECTORS: A common cause of poor sensitivity and interference is loose Motorola plugs. Be sure that the expanded shells of both plugs rub snugly against the jacks when they are inserted.

IMAGE INTERFERENCE: The presence of FM and TV broadcasters, FM land mobile signals or commercial VHF aircraft communications on the CVR-1 is a sign of image interference. This is generally due to the close proximity of these users in a metropolitan area.

Such signals may be drastically reduced...or even removed...by a good tunable filter like the Scanner Filter.

USE WITH PORTABLE RADIOS: While it is possible to use Scanverter with plasticcabinet tunable aircraft radios, these receivers tend to be vulnerable to out-of-band interference. Aircraft band scanners are recommended for Scanverter use.

# FCC AUTHORIZES

With FM dominating the VHF/UHF land mobile spectrum, it will be interesting to see what results from a series of experiments to take place in the 151.635-152.000 MHz band.

The new mode is called amplitude-compandered single sideband, and is ostensibly capable of compressing the speech spectrum into a much narrower swath than now used by FM transmitters. It is incompatible with present-day scanners.

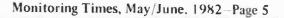
Applicants who desire to test the new technique may choose among eleven channels with ten kilohertz bandwidth and no geographical restrictions. These channels are: 151.640, 151.670, 151.700, 151.730, 171.760, 151.790, 151.820, 151.850, 151.880, 151.940 MHz. Two additional channels are available: 151.970 MHz (telephone maintenance) and 152.000 (Special Emergency Radio Service).

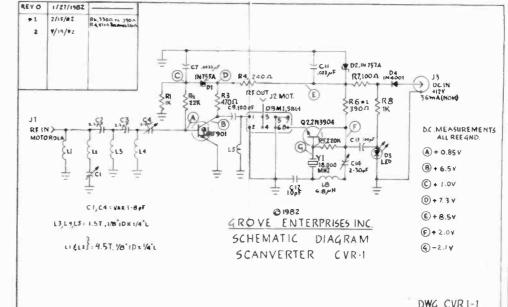
Other discrete frequencies throughout the high band are expected to become available under special authorization.

# Glenn Hauser Heard On Shortwave

Noted international broadcasting authority Glenn Hauser may now be heard on shortwave station WRNO. His popular program, "World of Radio" presents station profiles, listener comments, developments in communications and other topics of timely interest.

At this writing, Glenn's program is slated to be heard Sundays at 2330 UTC on 11955 kHz, and Tuesdays at 1900 UTC on 15420 kHz.





### SCANVERTER:

#### Making A Good Converter Even Better

Our competitors said it couldn't be done; no one could design a frequency converter 175 MHz wide and expect decent rejection of out-of-band interference. Surely not for under \$100!

Obviously, a challenge like that couldn't be ignored. We examined every conceivable approach, building mock-ups in the lab. Most didn't work; one did!

Scanverter is the world's first broadband frequency converter featuring "bandstacking", a proprietary Grove Enterprises concept which allows a wide frequency range to be overlapped within the smaller range of the mating receiver.

But as with any radical new product, improvements are made along the way. We would like to take this opportunity to present these improvements for those of our readers who are technicallyinclined. These modifications should not be attempted by anyone not familiar with electronic circuitry.

The accompanying schematic diagram is a recent representation, differing in several respects from that which came with your unit. The modification list to follow refers to the original diagram in the CVR-1 instruction manual. Starred items improve sensitivity.

(1) C2 and C3 (trimmers) have been replaced by 2.2 pF disc ceramic capacitors.

\*(2) IN754A zener diode has been changed to IN755A. Same result (better sensitivity) may be observed by inserting a IN914 signal diode in series with the original IN754A, but must be connected with reversed polarity (cathode to cathode).

\*(3) C5, L5, C6 and L6 are deleted, C4 connects directly to point "A".

(4) C13 shown incorrectly; actually connected from point "F" to ground.

\*(5)  $1^{1}_{2}$  turn coil now added between pin 2 and ground (pin 2) of DBM.

(6) D4 is deleted.

(7) C7 is changed to .0022 uF.

(8) C11 is changed to .022 uF.(9) C8 and C10 are deleted.

\*(10) L1 and L2  $(3^{1}_{2} T_{.})$  are squeezed together, or replaced by  $4^{1}_{2} T_{.}$  Be sure turns do not touch, and coil does not touch copper foil board.

(11) C4 is peaked near 240 MHz; C1 is peaked near 380 MHz.

SDS and TacSatCom series.

The present FLTSATCOM

Downlink communications are in the 243-270 MHz band.

satellites are parked in orbit at

100W, 72.5E, 23W, 172E and 93W

Twelve solid-state transmitters

are capable of 33-46 watts of out

put power on 23 channels

designated as follows:

## FLTSATCOM: UHF Military Communications Satelite

Parked in a geostationary orbit and controlled by the Department of Defense at Sunnyvale, California, five US Navy communications satellites provide worldwide air-to-ground coverage in the UHF aircraft band.

Several previous satellites have utilized UHF communications, including the LES, GPS,

Quantity	Function	User	Bandwidth kHz	Bits/sec.
1	Fleet broadcast	USN	25	1200
1				
9	Fleet relay	USN	25	1200 - 32,000
12	AF commun.	USAF	5	75
1	Wideband data	USAF	500	various

Very little clear voice will be heard on any of the FLTSATCOM channels; most is data and much is encrypted.

#### By Rick Ferranti WA6NCX/1

Spread Spectrum is one of the most recent developments in communications modern technology. This unusual mode of communication gets its name from its method of smearing voice or data signals over a much broader bandwidth than they would normally occupy with conventional AM, SSB, or RTTY forms of modulation. The result is a signal virtually undetectable by the usual general coverage receiver or scanner -- and which has important advantages over AM or SSB when it comes to interference and noise.

Spread spectrum's two advantages -- immunity from detection and immunity from interference (intentional or not) -have made it a technology of great interest to the military and to various rf communications users. In fact, much of the military's communication is already carried by spread spectrum modulation via satellite links, with its use slowly infiltrating the hf, vhf, and uhf bands as well. With so much of this technology already in place, and more to come in the future, it would be good for those monitoring the airwaves to understand the basics of spread spectrum (SS) communications.

Normally, your voice has frequency components from about 300-2800 Hz or so, and, if you send your voice over a conventional SSB transmitter, you will occupy a 2.5 kHz slice of the RF spectrum. This is the same amount of bandwidth your voice originally had. Not so with spread spectrum -- the same 2.5 kHz wide voice signal could cover 2.5 MHz or even 250 MHz in a typical SS transmission!

There are basically two ways to do this. First, you can hook your transmitter to a fast-hopping frequency synthesizer (as in a scanner, but much faster) which pseudo-randomly hops over a very wide band of frequencies, dwelling on only one frequency for a short while (as shown in figure A). The receiver that's supposed to be hearing you also has a fastswitching synthesizer in it that tracks your transmitter's signal in perfect synchronization. This is a pseudo-random hopping pattern -- both you and your intended receiver know where you'll go next, but someone without that knowledge wouldn't hear a thing. To him, the transmitter's output looks like noise -- it appears as noise spikes all up and down the spectrum.

If any interference is present on some channel that you've happened to hop onto, it may destroy your message for that brief instant, but all is well again as soon as you flit off to another frequency. This is the basis of SS's inherent interference rejection -you may get clobbered on one channel for a moment, but your radio hops to hundreds or even thousands of channels, so the net effect is that the interference



hurts you only one hundredth or one thousandth as much!

The second method of generating SS is to "direct spread'' the original modulation with another wideband signal, also pseudo-random (see figure B). Here you could modulate your 2.5 kHz wide voice signal with a 250 kHz wide pseudo-random pulse train, and in turn use that VOICE wideband composite signal to modulate a transmitter. Your voice looks like a bunch of noise splattered up and down a wide bandwidth; the energy is spread so thin that a conventional narrowband receiver won't even hear it. But if you have a wideband receiver, and use the same pseudo-random pulse train for demodulation as the transmitter used, you recover the original voice signal -- even though it appeared to be buried in the noise. The trick is, of course, that you know where to look at the right time. This bit of transmitterreceiver correlation is what makes spread spectrum tick.

There are also hybrid systems which combine both frequency hopping and direct spreading, very complicated communications technology.

The obvious question is how you, a communications monitor. can tap into these sophisticated transmissions. Unfortunately, there's not much hope here. If you're very close to the transmitter signal levels may be high enough to raise the noise level of your receiver. You may be able to detect the presence of a direct spread system with a panoramic adaptor or spectrum analyzer. This would look like a noise "hump" -- perhaps a megaHertz wide -- on the display. If you're contending with a frequency hopper, look for occasionally recurrent spikes on the display and try to tune to one of them with the receiver. If it's not a hybrid system you may catch a syllable before it hops away from you.

Remember: these systems are designed to avoid detection and demodulation; unless you already know the long and complicated spreading sequence you won't crack the transmission. A real challenge for amateur crypto-analysts!

Despite difficulties in receiving them, spread spectrum communications are here to stay. Whether frequency-hopping, direct spread, or hybrid system, the noise immunity and low profile of these transmissions continue to attract more users. And we, as monitors, will continue to seek ways to hear what they're up to!

Reference: R.C. Dixon, Spread Spectrum Systems. New York: Wiley, 1976.

(Rick Ferranti is a specialist in VHF/UHF measurement and cryptanalysis. He is presently completing his technical training at M.I.T.).

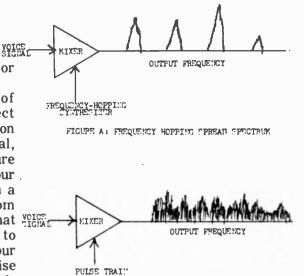


FIGURE B: DIRECT SPREAD TRANSMISSION

**NOTE:** Authorization has recently been extended to amateurs who wish to experiment using spread spectrum techniques. A special temporary authority (STA) has been granted to AMRAD, a research and development oriented ham club in Washington, D.C.

Four experiments are to be carried out by the group:

(1) Frequency hopping using military radio equipment in a 3-way link

(2) Frequency hopping for voice/data transmission in the 10 meter band

(3) Direct sequence spread spectrum in the 420 MHz band using amateur TV gear

(4) Moonbounce experiments in the 420 MHz band.

The signals may be hidden because authorization to intercept the signals may be made only by a "key", a random-like code or cipher.

The hams will be using frequency spreads of at least 2 MHz, thus spreading the power over a very wide bandwidth. As a result, potential interference on any one frequency is inconsequential.

With frequency hopping, channels may change 20 times a second or more; military hopping may be as often as 100 times a second! A fast binary stream ("gold code") is used to trigger the synthesizer. A receiver needs a copy of this stream to track the transmitter.

We would like to give special thanks to progressive radio amateurs like Hal Feinstein WB3KDU, chairman of the AMRAD group, for his professional dedication to the evolution of modern communications.

Interested readers may wish to contact AMRAD by writing to them at 1310 Courthouse Rd. N., Arlington, VA 22201.

# **New Computer Book Catalog** From Hayden

Hayden Book Company (50 Essex St., Rochelle Park, NJ 07662) has released their 1982 Computer Science Catalog. Interested readers may request a copy by writing direct, or by calling 1-800-631-0856.

# **New From The Publishers**



While the Grove bookstore does not yet stock the following titles, we thought that our readers would be interested in some recent publications from TAB Books (Blue Ridge Summit, PA 17214), McGraw Hill (1221 Avenue of the Americas, New York, NY 10020) and Radio Shack (available locally)

HOW TO BUY AND CON-**VERT SURPLUS ELECTRONIC EQUIPMENT** by Mark S. Starin (TAB 1388, 480 pp., 5<sup>1</sup>/<sub>4</sub>" x 8<sup>1</sup>/<sub>4</sub>" hardback, \$23.95)

It has been at least 20 years since the editors of CQ Magazine put together their popular surplus conversion handbooks, and no one--until now--has taken on the job.

Starin has chosen for his projects several of the most popular surplus radios currently on the market: AN/TRC-77 receivertransmitter, AN/GRC-9 receiver, AN/PRC-6 transceiver, AN/FRR-36 receiver, RT-66/67/68/69/70 receivertransmitters and even the Motorola H-series handie-talkies.

An introductory chapter suggests sources of surplus gear and briefly describes ancillary surplus test equipment available for repair and alignment.

A chapter on antennas provides instructions on building appropriate skywires, dipoles, vertical radiators and dummy loads as well as a transmatch.

All projects are meticulously detailed and lavishly illustrated for the home experimenter who wishes to try his hand at refurbishing for use several fine pieces of surplus gear now being sold at a fraction of their original costs.

AMATEUR RADIO THEORY AND PRACTICE by Robert L. Shrader W6BNB (McGraw Hill, 340 pp., 7¼" x 9¼")

Intended for the serious hobbyist who wishes to pursue an amateur radio license, Shrader's book progresses from basic introductory theory and practice all the way through more advanced information. At the close of each chapter, a series of questions and answers provide a handy checklist of progress.

Judicious students of this text should glean considerable insight into amateur radio in preparation for Novice, Technician, General, Advanced and even Extra class licenses. Subjects are keyed to reveal which classes of licenses are covered by the material being presented.

The book is not a crash course for immediate licensing; rather, it contains meaty material intended for digestion by the serious

hobbyist who takes pride in learning the basics about radio communications.

Virtually every aspect of amateur communications theory is examined, replete with illustrations. Components, antennas. receivers and transmitters. digital circuitry, advanced systems, interference, learning the code, rules and regulations. even a valuable appendix of data tables and graphs is included.

A compact, yet informationpacked, guide.

ELECTRONIC ENGINEERS' HANDBOOK by Donald G. Fink and Donald Christiansen (McGraw Hill, 2253 pp., 6<sup>1</sup>/<sub>2</sub>" x 9<sup>1</sup>/<sub>2</sub>" hardbound, \$75)

Intended for the professional electronics engineer, this new second edition of the handbook is an awesome collection of valuable data, circuit design parameters, component engineering considerations, and systems and applications.

Also covered in comprehensive detail are data processing, telecommunications, sound reproduction and recording, radar and electronic navigation, data processing and computers, even visible and near-visible light sources.

The handbook evolves through four major realms of electronics: Principles Employed in Electronics Engineering (particle theory, steady-state phenomena, human engineering. units, symbols, formulas, principles); MATERIALS, DEVICES, **COMPONENTS** AND ASSEMBLIES(materials and properties, discrete and integrated components, UHF/microwave devices, transducers and sensors); ELECTRONIC CIRCUITS AND FUNCTIONS (filters, attenuators, amplifiers, oscillators, modulators, demodulators, converters, waveform generation. measurements and control, antennas and wave propagation); and ELECTRONICS SYSTEMS APPLICATIONS AND (broadcasting and recording, fixed/mobile telecommunications, data, radionavigation, bioelectronics, reliability).

This exhaustive compendium is an invaluable asset as a reference tool for any electrical or electronic engineer, and provides deep insight into electronics for the serious hobbyist.

**ELECTRONIC** COM-MUNICATION by Robert L. Shrader (McGraw Hill, 801 pp.,  $7\frac{1}{2}$ " x  $9\frac{1}{2}$ ", hardback)

This fourth edition of a classic textbook covering all phases of electronic communication continues in the tradition of educational excellence from McGraw Hill.

Intended for classroom instruction at the community college or technical school level, the language is within the grasp of high school students as well.

Shrader's work is divided into 35 chapters, conveniently grouped by topic: DC and AC theory, inductance and capacitance, vacuum tube and semiconductor

theory, measurement, oscillators and amplifiers, receivers and transmitters, modulation, antennas, power generation, broadcasting, radionavigation, digital circuitry, licenses and laws, even amateur radio -- all are treated in meticulous detail.

Because it is a textbook, Electronic Communication is copiously illustrated; each section closes with a list of questions to test the understanding of the student for the material previously covered. Major chapters conclude with a list of typical questions encountered on an FCC commercial radiotelephone examination related to the topics in that chapter. Typical amateur radio exam questions are included in an addendum at the end of the book.

Appendices include standard component values, trig tables, log tables, emission designators and a list of Q signals commonly used for CW communications.

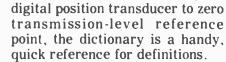
A special addendum clusters amateur radio examination questions, indicating page numbers on which the answers may be found. An extensive alphabetized index is included.

For formal instruction, Electronic Communication is a textbook well worth serious consideration.

**MODERN DICTIONARY OF** ELECTRONICS by Rudulf F. Graf (Radio Shack 62-2310, 832 pp., 5<sup>1</sup>/<sub>2</sub>" x 8<sup>1</sup>/<sub>2</sub>", \$8.95.)

It has been ten years since the immensely popular fourth edition of Radio Shack's dictionary was published. Now, the enlarged fifth edition has been released.

Containing nearly 20,000 entries, the new edition is a fountain of concise information. From abampere to zoom lens, absolute



Monitoring Times, May/June, 1982–Page 7

The final pages of the compendium include tables of units and equivalents, schematic symbols and even the Greek alphabet with its symbolic applications.

MICROCOMPUTER DIC-TIONARY by Charles J. Sippi (Radio Shack 62-2311, 606 pp., 512" \$7.95) x 8<sup>1</sup>2

Timed for release along with the Modern Dictionary of Electronics (described above), the new Microcomputer Dictionary couldn't have come at a better time

With computer language spewing out of digital factories with the speed of light, most of sentient civilization is staggering under the burden of unfamiliar vocabulary.

More than 5000 terms and definitions are included in this new release from Radio Shack. Language of definitions is written easy-to-understand in vocabulary; the Microcomputer Dictionary would make an excellent addition to a high school library shelf.

Unlike the companion electronics dictionary, the Microcomputer Dictionary contains an extensive appendix -- a minicourse -microprocessors on and microcomputers. Surprisingly, only one of the illustrations is of Radio Shack merchandise, a fact which lends a great deal to the credibility of the publication.

Far from a commercial ploy, the new Microcomputer Dictionary is a serious entry into the world of technical literature for the layman.




CALL TOLL FREE 1-800-258-5473 Ask for FREE retail catalogue of over 100 ham and microcomputer titles FT ORDERING INFORMATION TO enclose \$1.50 first book, \$1 each additional book Allow 4-6 weeks for shipment. No C O D 's please. We accept VISA, MC and AMEX. DEALER INQUIRIES INVITED Wayne Green Inc. • Book Sales • Peterborough NH 03488

# 



#### Dual Range Highband/ **UHF Scanner Filter**

FTR-3 '39' plus '200 UPS or '500 USPS. An effective interference filter for scanner receivers! Tune out TV and FM broadcast interference, aircraft images, repeater intermod and front-end overload. Connect between outside antenna and scanner. Adjust to reject interference. 4"W x 2"H x 3"D.



### Shortwave Frequency Directory BOK-13 '12'' plus '1'' UPS or '1'' bookrate USPS. The most exhaustive directory of agencies and frequencies

using the HF spectrum ever published Thousands of listings - more than 200 pages-worldwide in 8½ × 11" spiral bound book. US Air Force, Novy, Coost Guard, Army, foreign military, Energy Department, Emergency Management. Stote Deportment, Embassies, FCC, Deportment of Interior, Spy numbers, beacons, pirotes and clondestines, Red Cross, international aircraft, NASA, ships, RTTY, FAX, and much, much more



#### **BOK-14**

World-Wide

Radioteletype

Call Sign List

of Utility Stations

RTTY Calisign Directory , <sup>5</sup>6 plus <sup>5</sup>1<sup>50</sup> UPS, or '1°° bookrate. For those of us who delight in tracking down those elusive radioteletype signals with our RTTY readers, the new Call Sign List of Utility Stations by Joerg Klingenfuss is a godsend. Some 3000 entries from all over the world fill in those puzzling holes in listener logs. In oddition to callsign identifications, the list includes general callsign block allocations, common abbreviations and ITU identification regulations.

Six Outlet Power Strip PWR-2, 121" plus 12" UPS or 15" USPS Designed for serious listeners. Six 3-wire outlets with rocker switch, pilot light and circuit breaker. Rugged, heavy duty 6-foat coble. For 120 VAC at 15 A. 1212"L x 2"H x 2"D. Fully shielded allmetal enclosure.

World Press Services Exponded 3rd Edition BOK-5 '7's plus '1's UPS or '1°° bookrate USPS. by Thomas Harrington, 82 pages,81/2 "x11". An up to date comprehensive monuol covering the field of rodioteletype news monitoring. Contains three different moster lists of worldwide rodio teletype frequencies used for transmitting news services in the English language, plus oll needed information on antennas, receivers, terminal units, monitors and how-toreceive hints. Master lists include: Transmission times, frequency, shift ond speed, service (AP, UPI, TASS, REUTERS and other) location and reception ratings. Highly recommended for all those interested in RTTY monitoring



FI

#### Scanverter

CVR-1 5995 plus 200 UPS or 5500 USPS. AC adaptor \$800 with CVR-1.

NOW! Total 225-400 MHz military/federal government aircraft band when used with an aircraft band scanner and suitable antenna. Hear Space Shuttle, military aircraft, Coast Guard search and rescue missions, military satellites, federal agencies in flight and more. Exclusive Grove Enterprises "bandstacking" allows the entire UHF aircraft band to be compressed into 118-136 MHz. Complete with interconnect cable and full instructions. Requires 12 VDC power



The Giant Book Of Electronics Projects by the editors of 73 Magazine BOK-15, 12\*5 plus 130 UPS or 100 USPS bookrate. More than 100 home projects: antennas filters, receivers, transmitters, test equipment, clocks, power supplies and more. For both beginners and advanced experimenters. 498 páges, 51/4" x 81/4" Liberally illustrated.



### \$2000 plus \$150 UPS or 325 USPS.

Reg. \$22\*5 (HST-1). Top quality headset

from Telex. 3-200 ahm impedonce. 5-foot flex ible cord. 1. plug. miniature odaptor in cluded.

#### Federal Frequency Directory 510% plus 5150 UPS or 5100 USPS. Reg. 514% (BOK-1).

by Robert Grove. 268 pages 8'zx'11. A mossive information source of 100,000 fre quencies, agencies, and locotions of active U.S. Federal Government Communication assignments in the 2-420 MHz spectrum

This has become "the bible for oll serious communications monitors. This publication is the most comprehensive, oc curate list of U.S. federal com municotions stations ever released

#### Porcelain Antenna Insulators

Highest auality U.S.-made insulators. Ideal for homebrew wire antenna systems. Length 21/2", diameter 1". 3/51 plus \$100 shipping: 10/5250 plus 5150 shipping; 100/52000 (plus 450 shipping).



FEDER4L

FREQUENCY

DIRECTORY

420 MHT INCLUSIVE

All-Wave Antenna Kit



5600 plus \$150 UPS or \$325 USPS, Reg. \$800. Developed for optimum 10 kHz-30 MHz reception. Kit consists of 100 feet of stronded, insulated wire; two porceloin insulators; feed-through tubing. Support cord and instructions.



Code Breaker DSC-2 AC Adapter availoble for \$800

\$7500 plus \$200 UPS or \$500 USPS, Reg. \$8955. This speech inversion decoder includes a self-contained speaker and an adjustable 800-4000 Hz audio notch filter Designed to operate on 12 VDC. An ideal addition for mobile or base station monitoring posts. CODE BREAKER plugs into the external speaker jack of your receiver acting as a high quality extension speaker. When speech inversion is detected, the CODE BREAKER is adjusted for clear speech reception. Used with a shortwave communications receiver. the notch filter con remove heterodyne interference or may be used as a CW\_RTTY tone processor. 7"Wx3"Hx5"D.

\*ALL CLEARANCE SALES ARE FINAL. PRODUCTS CARRY THE STANDARD ONE YEAR WARRANTY. WHILE SUPPLIES LAST.

#### COSMETIC REJECTS

We have a few POWER-ANT units which have slight cosmetic flaws. The units are in perfect working condition. First come-first serve. \$45.00.



#### **KANTRONICS MINI-READER** NEW RFI SHIELDED MODEL RDR- 1

# NOW! \$289<sup>95</sup> Postpaid Via UPS Includes World Press Services, AC Adapter, Display Stand.

5¾ "Wx3 and 5/8" Hx1¼ "D. Read the latest teletype news before the newspapers and broadcasters report it! Check the stock market and weather reports, monitor ship-to-shore messages, government transmissions. One of the most flexible digital accessories ever invented! It's: • A radioteletype reader (60, 67, 75 and 100 words<sup>\*</sup>per minute...any shift!) •A Morse code reader (3-80 words per minute, automatic speed adjust!) • A digital 24 hour clock (displays hours, minutes and seconds!) •A code practice display (plug in a key and watch what you say!). Simply plug the Mini-reader into the external speaker jack of your shortwave receiver.


le o ye N

c



CLEARANCE

Skywire®



ANT-2



Monitoring Times, May/June, 1982 - Page 9

WORLD

HANDBOD

WORLD RADIO TV HAND

BOOK (1982 Edition; 595

pages, 6x9. An international

reputation as the standard

reference for broadcast

longwave, FM and TV stations

warldwide are all listed.

Schedules, frequencies, pro-

grams, languages and even

musical scores of interval

signals are presented. Addi-

tionally, the WRTVH provides

beam headings, addresses of

broadcasters, band plans fre-

quency allocations and or

ticles of interest written by

world-reknawn authorities

THE COMPLETE ACTION

GUIDE JO SCANNERS &

MONITORS, by Louis A. Smith

II. 256 pages, 6x9. A thorough

down-ta-earth handbook on

public service band monitor-

ing practices and accesories.

Explains frequency alloca

tions, scramblers, speakers

antennas and more. Rules and

regulations are stressed to

help you understand the law.

All the answers on scanners

THE SECRET

**REGISTRY** 

120 Pages, 25-600 MHz, Sta-

tion locations, callsians, code

names, info on surveillance

monitoring in the 1930s. pic-

tures of federal QSL cards.

Frequencies used by govern-

ment contractors aerospace, missiles, ship building, etc. BOK-11 '9''.

"bugs", scramblers.

and monitors. BOK-9 '9'

listeners.

BOK-3 1650

Shortwave





ANT-4 569\*5 With AC 577\*5 plus 5200 UPS or 5500 USPS. The Power-Ant allows the user to "control" the level of incoming signals. Use as active antenna or antenna pre-amplifier. (Not recommended in metro area when used with external antenna). The Power-Ant gain: 25 dB on low and high band, 15 dB at UHF, 8 dB at 900 MHz! Low noise (1.8 dB nominal). Operates from 12 VDC. 2¾ "Hx3½ "Wx5"D.

Scanner

Multicoupler

CPL-1 \$18\*5 plus \$150 UPS

or 300 USPS. Feed two

scanners from one

antenna lead-in. Com-


bine two rooftop anten-

nas into one down lead.

3-960 MHz. Complete

with instructions.

The Power-Ant





ANT-5 39\*5 plus 300 UPS or \$750 USPS (Shipped in U.S. only). A low-cost, high-performance outside scanner antenna for 30-54, 108-174, 406-512 and 806-960 MHz. Includes 65 feet of low-loss RG-59/U cable, all connectors and weather boot. Max. length 8 ft.



HOW TO TUNE THE SECRET SHORTWAVE SPECTRUM, by Harry L. Helms, 182 pages 6x9. If your curiosity is peaked by the subject of unusual signals, this is the book for you. Take a tour through the world's secret broadcast spectrum: pirate broadcasting, espionage, mystery beacons, long-delayed echoes, diplomatic and military channels, space communications. BOK-6 '7". COMMUNICATIONS

DOK S

HOW TO BUILD HIDDEN.

LIMITED SPACE ATENNAS

THAT WORK, by Robert J.

Traister, 308 pages, 6x9.

Here's help for hams, SWLs or

anyone with a receiver or

transmitter, but no place for

canventional antennas.

Special projects for apartment

and high-rise dwellers. Pro-

jects include a suspended

multi-band vertical, window

antenna, attic dipole; devise

antennas from existing

downspouts, fences, TV

antennas or window screens.

HOME-BREW HE/VHE ANTEN-NA HANDBOOK, by William

Hood, 210 pages, 6x9. Down-

to-earth talk includes

everything you wanted to

know about antennas: full-

wave, half-wave and quarterwave long wires, half-wave

dipoles, phased and direc-

tional antennas. Dummy

antennas, SWR meters, dip wave meters, impedance

bridges and more! BOK-10

BOK-8, 19"1.

1611

MONITORING, by Robert Grove. 117 pages, 51/4 x81/4. Written far the shortwave and scanner monitor, this bestselling book describes all facets of radio listening from Well-VLF through UHF. illustrated. Faging, telementry, voice scrambling, bugging devices, antennas and feedline, choosing receivers and accessories, listening tips, clubs and publications, frequency allacations and more! And a special home projects section! Build your own antennas, omplifier, power supplies, receivers and converters, interference filters and more. BOK-2 \*650.

RTTY FREQUENCY GUIDE. The 7th edition of the famaus LIST OF RADIO-TELETYPE STA-TIONS IN FREQUENCY ORDER by Joerg Klingenfuss. News agencies, weather broadcasts, military communicatians, embassies and telegrams. Abbreviations explained. Over 2000 frequencies, 3-30 MHz, identified by location, agency, callsign and schedule. 50 pages, 81/2"x11 BOK-11 '11'

GENERAL COVERAGE RECEIVERS


CALL OUR TOLL FREE NUMBER FOR PRICING

JRC — YAESU

KENWOOD -- SONY

PANASONIC





THE COMPLETE SHORTWAVE LISTENER'S HANDBOOK, by Bennett and Helms (2nd edition). 306 pages, 6x9. The basics of shortwave listening: receivers, antennas, frequencies, radio wave propagation, harmonics, how to keep a log book and how to prepare and send reception reports. Fascinating and rewarding reading. BOK-7 10".



Book shipping charges VIA UPS - \$1.50 for first book - plus \$1.00 for each additional book. Bookrate VIA USPS \$1.00 per book



Coax Cable CBL-1 \$14\*5 plus \$2\*\* UPS or \$425 USPS. 65-feet of low-loss, foamdielectric, coppershielded RG-59/U with standard F-59 connector (weather boot included), and Motorola antenna plug.



#### ANT-1 \$49\*5 plus \$300 UPS or \$750 USPS (Shipped in U.S. only)

Designed exclusively for scanner reception. Gain as high as 8 dB over other outside monitor antennas, plus an additional 15 dB front-to-back ratio! Continuous-coverage reception from 108-512 MHz. Also receives 30-50 MHz. Scanner beam is a rugged, seven-element, log-periodic dipole array. Only 51" long x 42" wide. Use with low-loss coaxial cable such as our CBL-1 assembly. Impedance-matching transformer, weather boot, universal mount and instructions included

#### **TO PLACE YOUR ORDER:**

all toll-free 1-800-438-8155 within the continential U.S. — N.C. residents call colict 704-837-2216. Phone hours: 9-5 weekdays. Mastercard and Visa accepted for rders of \$1500 or more. No C.O.D.'s . . . or mail your order stating which products ou wish along with your check or money order for the total, including shipping. . C. residents add 4% sales tax. Foreign orders: Call or write for shipping harges.

### **TECHNICAL QUESTIONS?**

Call 704-837-2216 weekdays between 4 and 5 PM EST. roducts manufactured by Grove Ent. carry a 1 year warranty against defects. rove Enterprises Products returned for refund (must be within 30 days of shipping date) will be isessed a \$10.00 restocking charge





VISA



World Wide Radioteletype Stations In **Frequency Order** 

### **Product Review...**

Low profile, the Fox scanner is a natural for mobile applications as well as inobtrusive desktop installations. A battery pack (\$39.95) is also available for portable use.

60 pre-programmed police, fire, marine and mobile telephone frequencies are factory-selected metropolitan action. for Manually-programmable and searchable ranges include 32-50, 144-174 and 420-512 MHz. Ten memory channels may be entered from these ranges.

The keyboard is of the touchsensitivity kind; an audible "beep" verifies the receipt of a keyboard command. Frequency readout is provided by an LED display.

Audio output is two watts, giving it a slight edge over some competitive models when used in a noisy environment. A mobile mounting bracket is available for \$9.95.

Weighing in at a slight 1-1/2 pounds, the compact Fox measures 6 1/2''W x 1-5/8''Hx9''D. Other functions include "skip" (lockout), ''pause'

(delay) and "action" (priority).

Sensitivity of the Fox is certainly as good as competitive units: 0.5 microvolts on low and high bands, 1.0 microvolts on UHF.

A swivel whip permits the user to customize the configuration of the built-on antenna for maximum signal interception.

Since the BMP 10/60 is Fox's first entry into the synthesized scanner market there is bound to be room for some improvements.

**COMPUTERS** AND **AMATEUR RADIO A bimonthly** tabloid, Computers and Amateur Radio is produced by Kantronics, well-known innovator of amateur and listening accessories. The inaugural issue contained an informative interview with Phil Anderson WØXI, president of Kantronics. A product display was also included.

For your sample copy, send \$.75 to Computers and Amateur Radio, 1202-E. 23rd St., Lawrence, KS 66044.

**INTERNATIONAL LISTEN-**ING GUIDE The name Rob Harrington is well known among broadcast DX'ers. He is the North American representative of the informative International Listening Guide.

For a sample copy (if not sold out) of this quarterly publication, send \$1.50 to Rob Harrington, PO box 3434, Littleton, CO 80161.

**REVIEW OF INTERNA-TIONAL BROADCASTING Glenn** Hauser's expertly-written journal is one of the foremost international broadcasting publications. His program highlights provide an informative insight into shortwave listening fare.

For your sample copy, send >95 to RIB, Box 6287, Knoxville,

# The Fox BMP 10/60 Programmable Scanner



Our observations which we forwarded back to Fox include:

-Prominent synthesizer or multiplexer whine on many frequencies

-Erratic squelch near tight threshold

-Marine pre-programmed bank unusable due to prominent 156.800 MHz birdie and everpresent weather service broadcasts

-Can't program frequency on channel stopped during "auto" scan; must manually step though all ten channels to get back to that channel

-Squelch adjustment too slow; rotated rapidly while monitoring signal, audio will drop out, then reappear

-"Auto" (scan) always starts on channel 1; resuming scan from another channel being received not possible. Therefore if a signal is being received on channel 1, auto scan cannot be resumed

-"Step" function skips the next higher channel when pressed -"Seek" (search) function extremely slow, approximately 1 increment per second. Function requires holding key depressed, not automatic

-Large number of birdies (spurious signals) on low band

-Keyboard vocabulary nonstandard: ''skip''-lockout; ''action''-priority; ''control''-manual; ''pause''-delay; ''auto''-scan;

"seek"-search.

In spite of the shortcomings indicated, the BMP 10/60 performed well under normal casual listening assignments. Considering the initial entries into the programmable scanners market by its competitors, The Fox is a worthy contender.

The critique offered in this review has been forwarded to Fox engineers. It will be interesting to see how seriously they are taken in the next generation of Fox products

(Fox BMP 10/60 programmable scanner, \$349.95 from dealers or write direct: Fox Marketing, Inc., 4518 Taylorsville Rd, Dayton, OH 45424. Call tollfree (1-800-543-7892).





Fox BMP 10/60 Scan

# **Publications Of Interest....**

TN 37914-0287.

SCHREIN'S SCANNER **RADIO LISTINGS--COLUMBUS, OHIO** Centered on the Columbus (and southern Ohio) area, Schrein's list comprises thousands of discrete listings for the public safety and business band users of the VHF/UHF spectrum. Also included are aircraft and federal government listings. Several ten-codes are assembled for handy reference.

A convenient alphabetical cross reference is included. Unfortunately, no address is given to order the book, published by Norman H. Schrein, Chillicothe Communications.

**NEW YORK CITY METRO** FREQUENCY PROFILE This second edition by Michael Esposito, of Firecom Communications is an in-depth look at VHF/UHF New York City metro users. Listings include public safety, transportation, press, aircraft, security services, marine, mobile telephone and many federal law enforcement agencies as well.

Over 600 listings on 19 8<sup>1</sup>/<sub>2</sub>" x 11" pages. \$9 plus \$1 postage from Michael Esposito, Firecom Communications, Dept. R, PO box 61 New York, NY 10011.

LIST OF PUBLICATIONS: **INTERNATIONAL TELECOM-MUNICATIONS UNION (ITU)** The ITU serves as an international registry of frequency allocations for broadcast and utilities stations. Copious quantities of information unavailable through normal channels are published by the ITU including master frequency lists of many agencies.

For your free catalog, write ITU General Secretariat, Sales Service, Place des Nations, Ch-1211 Geneva 20, Switzerland.

**MEDIANETWORK BOOKLIST** Published by Radio Netherlands, this comprehensive list of publications and tapes available to listeners is just one of the free services of the progressive Medianetwork service. For your information-packed packet, write: Jonathan Marks, Producer Medianetwork, English Section, Radio Netherland Wereldomroep, PO box 222, 1200 JG Hilversum, Holland.

SACRAMENTO COUNTY FREQUENCY OUTLINE--1982 EDITION The Sacramento, California area verily burgeons with radio activity. For scanner buffs, this spiral-bound collection of data will be a fountain of useful information.

Public safety, news media, forestry, utilities, marine and aeronautical, even federal law enforcement frequencies are included. \$6.95 from Frequency Outline, PO box 567, Roseville, CA 95661.

# "Dits And Bits" The W5YI Report

While predominantly ham oriented, a semi-monthly publication by Fred Maia W5YI is worth mentioning to our readers.

Dits and Bits is a snappy, tenpage newsletter which includes all manner of fascinating tidbits from the world of radio communications. A recent issue contained articles on the drugsmuggling networks, changes in FCC license tests, the New Jersey scanner bill, pirate TV controversy, new radio control frequencies, cable TV interference restrictions and more.

For a sample copy, send \$1 to Fred Maia W5YI, PO Box 10101. Dallas, TX. 75207.

\_\_\_\_

# The Anti-Castro Clandestines After Alpha 66

#### By John Santosuosso

On Thursday evening March 25 (EST) agents of the FCC raided three homes in the Miami area which were used by the Cuban exile group Alpha 66 for clandestine broadcasts to Cuba. After discovering a transmitter in one house and a shortwave antenna in another, the FCC said each of the homeowners would be issued a notice of liability and fined \$750.00. La Voz de Alpha 66, which had been broadcasting almost nightly in the vicinity of 7040 at 9 p.m. Eastern Time, has been silent ever since.

In addition to Alpha 66, other groups in the Miami Cuban exile community made vehement protests. Among these were Brigade 2506 Bay of Pigs Veterans Association and the old established and widely respected organization, Abdala. Neither group is currently broadcasting on a regular basis, but in the past Abdala has been one of the most active in conducting a radio war against Castro, and there have been rumors that it was getting ready to do it again from a new transmitter site. Brigade 2506 has been suspected of being a sponsor of the now defunct Radio Trinchera (Radio Foxhole). Interestingly enough, although Brigade 2506 would not admit to having transmitted from American soil, the spokesman for Abdala openly declared that, like Alpha 66, his group had indeed made clandestine broadcasts from the USA.

What makes this raid of particular interest is that it appears to indicate a major change in attitude on the part of the Reagan administration toward the exile groups. When Ronald Reagan was campaigning for the Republican Presidential primary election in Florida during March of 1980, he strongly criticized the Carter administration for permitting an FCC bust of an anti-Castro station.

In reality that administration intervened to prevent the FCC from permanently closing down the operation, and it actually returned to the air the next evening. However, there was little chance that Mr. Reagan could have known that at the time. The exiles considered him a close friend, and after his inaugeration they frequently made comments about having received 'the green light' from Washington. There was even talk about some of the groups possibly being involved in a Washington-sponsored plot to overthrow the Castro regime.

So why the apparent change? There is no way to kown for certain. However, there are several possibilities. It is no secret that Alpha 66 was considered "uncooperative" by some of the other exile groups. They also complained about some of the information it released to the press. While protesting the closing of La Voz de Alpha 66, some rival groups may have actually welcomed it as a move which would foster cooperation and security in the future. This does not mean that they encouraged or participated in the bust but only that they did nothing to discourage or prevent it.

Another possibility is that the Reagan forces may have seen this as a way to avoid a serious conflict with Castro. The Cuban government has threatened to put a number of high-powered transmitters on the medium wave band, including two 500 kilowatters. Rumor has it that those two may have been designed in a manner to deliberately cause interference over a number of frequencies. Castro has long protested the presence of the clandestines on American soil and has even taken his case to the United Nations. He may have been on the verge of retaliation. The result would have been hovoc for a number of medium wave broadcasters in Florida and the Southeast.

However, while the above it true, Castro's chief complaint has not been the exile stations. Rather it has been the present administration's plans to put a government-sponsored station, Radio Marti, on 1040 kHz with the sole purpose of broadcasting to Cuba. The administration even announced vague plans for an entire network of stations to broadcast to Central America and the Caribbean. Naturally, the Castro regime would be a frequent target of the network's programming. If Habana planned to retaliate it seems more likely that it would reserve its best punches for Radio Marti. So perhaps Reagan did not care what steps Castro might decide to take. Maybe the closing of La Voz de Alpha 66 was a warning to the exiles that Washington would be taking over the broadcasting activities in the near future and did not want any competition. In any case it seems highly unlikely that after its embarrassment in 1980 the FCC would have acted without administration approval. Perhaps no single reason, but several, are needed to explain why approval was given for the raid, including continued protests by irate South Florida amateurs who frequently complain about interference from the clandestines.

Whatever the reasons for the closing, anti-Castro broadcasts have declined considerably since it took place. In this instance what you do not hear is almost as significant as what you do manage to log. It does appear that some broadcasters at least temporarily have decided it would be best for their health to leave the air. One notable exception is La Voz de Cuba Independiente y Democratica, or La Voz del CID, as it also identifies itself.

Head of Cuba Independiente y Democratica is Comandante Huber Matos. Because of his onceclose association with Castro, many of the other exile groups do not trust or like Matos, but it is Monitoring Times, May/June, 1982–Page 11 said that he has good relations

with the CIA, and that may ac-

count for his organization's will-

ingness to continue transmitting.

Look for La Voz del CID programs

on the approximate frequencies of

5105 and 7350 around 9 p.m.

Eastern Time (most exile broad-

casters observe DST). La Voz del

CID's 'Musica Libre'' program,

which includes some music in

English, is carried on 5105 as ear-

ly as 8 p.m. This organization also

buys time on the Dominican

Radio Clarin, and you may hear

its program on 11700 around 8 or 9

p.m. Eastern time. According to

clandestine expert Steve Reins-

tein, it is also announcing

transmissions on Tuesdays and

Thursdays on 4980. Steve suggests

that the group has purchased time

on the Venezuelan Ecos del

Torbes. In addition to the above,

about the only other anti-Castro

clandestine broadcaster which

has been heard since the bust is

La Juventud Progresista Cubana

(The Progressive Cuban Youth),

which Steve reports has been

transmitting some mornings

around 7 a.m. on 7000 kiloHertz. In

the past this one has been a fre-

quent evening broadcaster. Sun-

day afternoons are also a good

time to look for it, having been

heard April 11 on 6990 kiloHertz.

activity, it may pay you to

monitor the frequencies favored

by the Cuban clandestines,

especially those between 6980 and

7100. In the past such stations

have come and gone only to return

again. Washington's "light" has

often flashed from green to red

and then turned green once more.

Nor should the exiles be con-

sidered puppets of any ad-

ministration. If they feel it is

essential to broadcast they will

find a way. It seems most unlikely

that we have heard the last from

ENDS: My grateful thanks to

Steve Reinstein and Havana Moon

for some of the information in the

above article. The theories, opi-

nions, and errors are strictly my

own. The anti-Salvadorean

government clandestine Radio

Venceremos continues to be ac-

tive in the general vicinity of 6980

kiloHerta. Morning broadcasts

may also be heard, and other fre-

quencies are reportedly in use at

times. So it may pay to look

around for this one. The anti-

Sandinista clandestine Radio

Quince de Septiembre has recent-

ly been broadcasting evenings on

the new frequency of approx-

imately 6897 kiloHertz. An Italian

pirate, Radio Pace (Pronounced pache and meaning peace) can be

heard evenings after 2200 GMT on

15475 with a repeated, recorded

announcement in Italian. It

ly with 3.5 kilowatts.

transmits from Verona, reported-

John Santosuosso served as the

editor of the Pirate, Numbers and

Clandestines column for the

Newark News Radio Club before

that club's recent demise)

CREDITS AND ODDS AND

the Cuban clandestines

Despite the decline in recent

MT Reader Helps Coast Guard Save Lives

Jim Bazzell of Hawaii deserves congratulations. Recently, two private vessels near the Hawaiian coast lost power and were drifting out of control.

Picking up the distress signals from the vessels, Jim could tell that the Coast Guard had incorrect bearings on the two vessels.


Fortunately, Jim was using a Scanner Beam and was able to take a fix on the two crafts. Notifying the Coast Guard of the proper bearings, all persons on board both vessels were rescued safely.

## FCC To Allow Reduced Channel Spacing At UHF

The FCC has decided to allow "off-set" (12.5 kHz) channel spacing in the 450-470 MHz portion of the UHF land mobile band. This contrasts with the previous 25 kHz spacing formerly mandatory in that part of the spectrum.

To avoid possible interference with adjacent-channel users, power will be limited to two watts or less, and the 12.5 kHz users will be awarded secondary status on a non-interference basis.

SIRSA (Special Industrial Radio Service) users will benefit perhaps the most, now able to use the new frequencies in mining and land construction projects formerly limited in channel capacity.



### SONY ICF- 2001 \$239.95 plus \$7.00 shpg.& handling

#### -SONY-ICF 7600 ......\$129.95

	D\$179.95	
	0\$549.95 0\$369.95	
ICF 003		
	-PANASONIC-	

RF 085	\$89.95
RF 1403	\$59.95
RF 1405	\$64.95
RF 1149	\$99.95
RF 2200	\$189.95
RF 2600	\$249.95
RF 2900	\$289.95
RF 3100	\$309.95
RF 4900	\$399.95

We carry the full SONY

and Panasonic lines at substantial discounts!

ELECTRONIC DISCOUNT SERVICES

P.O. Box 70, Lehman, Pa. 18627 We accept cash, check or mo... 3 weeks delivery.

#### Page 12–Monitoring Times, May/June, 1982

LISTENERS LOG ST. JOHNS,

NEW FOUNDLAND (contributed by Wayne Norman)

ROYAL CANADIAN MOUNTED POLICE (RCMP) 155.700 MHz CH-1 "A" Repeater "B" Repeater 155.640 MHz CH-2 155.580 MHz "C" Repeater CH-3 "D" Repeater 155.820 MH? CH-4 "Local" CH-5 155.670 MHz ROYAL NELD, CONSTABULARY (CITY POLICE) 153.890 MHz. CH-1 154.010 MHz. CH-2 CH-3 154.190 MHz. 154.620 MHz. CH-4 ST. JOHN'S FIRE DEPT. CH4 153,770 MHz. CH-2 154.370 MHz. EMERGENCY AMBULANCE 151.145 MHz. CANADIAN COAST GUARD 156,800 MHz. ST. JOHN'S HARBOUR OPERATIONS (56,550 MHz, (Primary Freq.) 156,300 MHz. 156,350 MHz. 156,600 MHz. ST. JOHN'S CITY COUNCIL CH-1 170.070 MHz. CH-2469.350 MHz CH-3 469.650 MHz CH-4 469,110 MHz NEWS MEDEA Radio Sta. VOCM 153,990 MHz 153,530 MHz CBS TV & Radio + 152,870 MHz. NBC TV & FM Radio 153.290 MHz. CN RAILROAD 161 415 MHz NELD HYDRO. 168.840 MHz. CH-1 CH-2 167,430 MHz. 166,830 MHz. CH-3 DEPT. OF FORESTRY FOREST RANGER STAD

Tx 172.140 (H-1)Rx 171 210 CH-2 Tx 171/210 Rx 471.210 Tx 172/200 CH-3 Rx 172/390 TN 172.390 CH-4 Rx 172.390

FERRA NOVA TEL 173.370 MHz.

HAM - 2M. 146-940 MHz - REPTR. 147.060 MHz. REPTR. 146-520 MHZ, DIRECT 146 790 MHZ DIRECT

SEJOIN'S TRANSPORTATION METROBUS) 169-440 MHz

> COASTAL STATIONS By Michael Cournover, Sr. Watervliet, NY

KH77 Location USCG Nantucket, Mass. 2414.5 2582 Dept\_of Transport, Hahlax, Nova Scotia 1,514 3 SCG Portsmouth, Va 1312 High Seas Oper Miami, Fla WOM Miami Radio Teleoni 97,90 428 USCG San Francisco, Cabt. 47.22 WLO Marine Radio Alabama WOM Mianu Radio FLA. 10116 Cape Town Radio, RSA 1,69-8 3652 New York Aeradio NY

> **Contributed By** Robert Skwirsk. Wayne, ML

Maritime Mobile	Freq. kHz
WJG Memphis, TN	4087.8 USB
Numenus	4141 USB
WOM Miami Radio, FL	4363.6 USB
WGK St. Louis, MO	4410.7 USB
Fugs & barges	6220 USB, 12432.2
KMB Houston, TX	6522 USB

982			
Time Signals - VNG L	vndhurst. Au	stralia	
4500 k Hz	<i>y</i>		N
Beacon (K) 11.154.5 k			
Beacon (K) 14.970 KH Beacon (W) 15.700 kH			
Gander Aeradio, New		nada	
56521 and 13.288	iounulunu, ca	mada	G
USAF			F
Shaw AFB, SC - C			1.
Fireside 3 5703 kH SAC: 6761, 9027, 89			
11226, 13241, 1			
			Λ
•			
International Broa	denoting of	otione	. c
recently logged by I			
view, NY.			
STATION	FREQ. kHz		А
Radio Netherlands	()715	E.S.T.	
BBC	9715 11860, 9410	05:30 06:30	
Kol Israel	9015	01:00	
Spain	9630	01:15	
Radio Sweden	21615	14:00	
Radio Moscow	9685	02:30	
Cuba	9525	06:30	N
Egypt West Germany	9475 6085, 9545	02:00	
Radio Japan	17825	01:30	
Radio Australia	17795	02:30	
Vietnam	10040	20;30	
Radio Finland	21475	14:30	
Portugal South Korea	11225		
Nigeria	15575 15120		
North Korea	9977		
Bonaire	9755		
Vatican	601 <u>5</u>		R
Norway	11850		
Peking (China) Turkey	15120 7215		
Brazil	17830 ,	02:00	R
Radio Ada Dhabi	11755	03:30	
Voice of Free China	5985	03:00	
Uganda	15325	03:00	s
PORTLA	AND. MAINE		
	acies (MHz)		_
	by Dave Mel	len	
PORTLAND P.D.			
155,490 Primar 154,695 Statewi		IP 1	
155,535 County			R
PORTLAND FIRE			
154.205 Primar			
154,190 County 154,310 State F			C
154,510 State r Mutual A			
			С
MEDCO (RESCUE	D		
155,175			P
1			
PORTLAND MET 453-875	RO (BUSES)		E E
			e ez
PORTLAND PUBI	AC WORKS		.,
159,975			- E
DANDING A STREET, SHO	2D Distances	e.	М
PORTLAND WAT 48-180	NA DISTRIC	•	N
			,
PORTLAND JET I			
119.750 Approa			
128,200 Approa 118 150 Departi			
. 121 900 Ground			A
120/900 Tower			1

120/900 Tower: 123/000 Unicom CUMBERLAND COUNTY SHERIFF 155.625 Primary 154 875 Alternate (Mobile) 154.695 Statewide (Car to ear) 155,535 State Net 39 (20 Statewide Shoriff Low Rand Detectives Administration Only 39,540 Alternate LOCAL TAXIS 152,450LOCAL HOSPITALS

TRAINS 160.620 161/250 161.205

155 325

CIVIL DEFENSE (MAINE) 45.640 45 560

MAINE STATE POLICE 154.695 Statewide 154.665 Zone 1 154.935 Car to Car GAME WARDENS 155.730 FORESTRY 159.450 159.330 AAA AUTO CLUB 150.935**TVIL AIR PATROL** 148.150 143.750 143.900 **MATEUR RADIO** 146.880 147.060 146,700 146.355 146.985 146,880 **JOBILE PHONE** 152.630 152.750 152.810 152.570 152.600 152.030 152.090 152.060 152.720 RADIO PAGING 152.150 152.240 REPORTERS 173.225 453,000 STATE FIRE MARSHALLS 453.700 BUENOS AIRES, ARGENTINA **Contributed By** Jorge Eduardo Cattaneo RADIO PAGING<sup>14</sup> 148.055 148.355 148.475 148.995 149.435 149,555 149,675 AR EMERGENCY 148,555 Remolques Libertad 149.215, 153.055, 153.395 - Automobile lub of Argentina PUBLIC SERVICE 159.785 RPT, 160.085 RPT - CIPEC Centro Informacion Permanente Emergencias y Catastrofes) - Municipaliv Ambulances. 160.330 RPT, 161.940 RPT - PAMI Proteccion Asistencia Medica Integral) dedical Assistance for retired persons. **IMINTENANCE** 154.075-154.315 - (Gas escape) 165.095 Electricity 168.055 RPT (162.055 input) 168.955 RPT (162.955 input) MANLIBA (Mantenga Limpia Buenos ires. RADIO & TV MOBILE UNITS 450.975-LS4 R. Continental 157.795, 162.655 LS5 R. Rivadavia 151.195-TV Ch. 41, LS84 162.210, 162.910 TV Ch. 7, LS82 463.735-TV Ch. 9, LS83 NEWSPAPERS 163.050-163.075 (Editorial-reporters mobiles) NEWS AGENCY

161.170 (Central and reporters mobiles)

PREFECTURA NAVAL 154,435 Circulars and Meteorologic. 154,465 Prefectura Buenos Aires

POLICE

151.675 RPT Seguridad Metropolitana (RTTY and Phone circulars)

153.535 Policia Federal, Dept. Central (Transit Control-Motorcycles)

154.675 Policia Federal, Dept. Central (Patrols) 154.615 Local Frequency between patrols. 155.575 Policia Federal, Dept. Central (RTTY and Phone circulars) 158.315 Policia Federal, Dept. Central (Commisaries) 158.915 RPT Policia Provincia de Buenos Aires. 164.215 Central Radioelectrica. 444.100(+5MHz) HAM 454.025/454.075/454.100/454.125/454.175-(all +5MHz) Govt. Mobile Telephone. 457.775/457.875 Prefectura Naval Mobile Telephone. AIRCRAFT - Buenos Aires 118.3 Aeroparque Metropolitano (Tower) 118.5 Aerodromo Moron 118.7 Aerodromo Don Torcuato 118.9 Aerodromo Palomar 119.1 Ezeiza, Aeropuerto Internacional (Approach) 119.3 La Plata 119.7 Aerodromo Moreno 120.0 Air to Air Comm. 121.7 Ezeiza (Ground Control) 121.9 Aeroparque (Ground Control) 123.9 Ezeiza (Baires Control, radar South) 125.3 Ezeiza (Baires Control, radar North) 125.6 Ezeiza (Alternative 8826 kHz) 131.2 Coordination 131.8 Aeroparque, operaciones. MILITARY AIRCRAFT SHAW AFB MYRTLE BEACH AFB, N.C. **Contributed** by **Rick Tharrington** Wilmington, N.C. 32.450 - Shaw/Myrtle - Air 34.200 - Myrtle - Air 34.600 - Myrtle - Air 36.450 - Myrtle - Air 36.800 - Myrtle - Air 41.90 - Shaw - Ground to Air 38.700 - Myrtle 40.550 - Myrtle - Air 41.700 - Myrtle - Air 46.650 - Myrtle - Air 46.850 - Shaw 46.950 - Myrtle - Air 49.750 - Myrtle - Air 49.850 - Shaw - Air 49.900 - Myrtle - Air 49.950 - Shaw - Air 156.300 · Atlantic - Air 118.850 - Shaw - Air Ground 119.200 - Myrtle - Air Ground 119.350 - Cherry Pt. - Air Ground 119.500 - Bogue - Air Ground 119.700 - Shaw/Symjhnsn - Air Ground 120.000 - N. River - Air Ground 120.050 - Myrtle - Air Ground 120.150 - Cherry Pt. 120.800 - Ft. Brags 121.050 - Shaw 34.150 - McEntire, S.C.

#### EDMONTON, ALBERTA FIRE DEPARTMENT Promonay

Ch	Frequency		cy Use
	Base	Mobile	
1	413.1125	418,1125	Northern dispatch
2	413.1625	418.1625	Southern dispatch
3	413.7875	418.7875	Tactical
4	413.8375	418.8375	Tactical
5	413,8625	418.8625	Tactical
6	413.9625	418,9625	Tactical

LAS VEGAS CASINOS	
Jockey Club	31.040
Mint Hotel	31.240
Rivieria Hotel	151.745
Circus-Circus Hotel	151.925
Aladdin Hotel	154.515
Hilton Hotel	154.540
Aladdin Hotel	154.570
Flamingo Hotel	461.325
Landmark Hotel	461.550
Caesar's Palace	461.950
Golden Nugget Hotel	462.000
Sands Hotel	462.050
MGM	462.825
Sands Hotel	462,900
Aladdin Casino	462.925
Hilton Hotel	463.325

# **LISTENERSLOG**

(CONTINUED)			
Hilton Hotel		463.375	
Silver Slipper		463.775	
Sahara Hotel		464.525	
Dunes Hotel		464.625	
Stardust Hotel		464.725	
Maxim Hotel		464.850	
Landmark Hotel		465.000	
CONNETICUT STATEWIDE			

Contributed by Allan Nesternuk, Ansonia, CT **CIVIL DEFENSE** 33.87 33.78 FORESTRY 44.68 44.72 44.76 44.92 **BOARD OF EDUCATION** Greenwich 158.94 Stamford 45.32 155.025 Fairfield 155.865 Stratford UTILITIES United Illuminating 48.26, 48.36, 48.46 153.53 S. Conn. Gas Noroton Water 153.56 **Greenwich Gas** 37.56 Conn. Light & Power 37.80 Bridgeport Water 48.18 BUS COMPANY 155.175 Dunn Bus Co. AMATEUR REPEATERS

2 M out	147,175	
Bridgeport	146.895	
New Fairfiel	d 147.12	
Norwalk	147.39	
Stamford	146.655	
RAILROAD		
Amtrac Frt.	Switchers	161.070
Metropolitar	l	161.28
Penn Ĉentra	160.98, 161.07	7/.13/.16
Providence &	& Worcester	161.10
Grand Trunk	L. C.	161.04
TAXI COMPAN	IES	
Bridgeport Y	ellow Cab	152.270
City Cab Co.	Bridgeport	152.33
City Cab of N		152.36
Darien Taxi	& Trucking	152.27
Davenport T	axi Stamford	152.45
	Service Milford	152.45
Greenwich T	axi	152.33
Hickey Cab (	Co. Bridgeport	152.39
New Canaan	Taxi	152.42
Royal Cab C	o, Ansonia	152.33
Stamford Tr	ansit	152.39
Stamford Tr	ansit Greenwich	152.39
Star Taxi Co	. Bridgeport	152.45
Teddy's Wes	tport Taxi	
Westpor	t	152.27
Wilton Taxi		152.45
Metropolita	1	161.28
MISCELLANEO	ous	
Stata Compos		154 06

# State Correction Dept.154.86University of Bridgeport151.865United Aircraft Crash53.38

### Radio Shack Gets Bearcat Patent Rights

Electra Company, manufacturer of Bearcat scanning receivers, has granted Tandy Corporation, the giant magnate which owns Radio Shack, the right to use basic Electra patents.

Electra introduced the first scanning receiver to the consumer market in 1968. An advanced microprocessor-controlled scanning circuit invented by Electra's William Baker, coupled with frequency-synthesized scanning, are the main contenders in the patent awards.

It should be interesting to see what new concepts develop now that these two arch-rivals share basic circuitry. Q. Where can I get a schematic diagram or instruction manual for an old Hallicrafters SX-99 I picked up at an auction? (F.B., Grafton, OH)

A. Try Don Erickson at the Century Print Shop, 6059 Essex St., Riverside, CA 92504-1599 (see related article elsewhere in this issue).

Q. Every time the CB'er in the adjacent apartment keys her mike, I hear her voice coming through every frequency on my Panasonic RF-2900 receiver. Choice of receiving antenna makes no difference and her rig is properly installed and filtered. What gives? (Peter R., Buffalo, NY)

A. Sounds like a classical case of audio rectification. Your receiver has a plastic cabinet and is vulnerable to saturation from loud signals. Have you tried grounding the receiver? You may wish to try an in-line CB interference trap with your external antenna. If all else fails, try a shunt capacitor from the volume control (clockwise soldering lug) to ground. It may be just as accessible (or more effective) to place the shunt capacitor from base to ground or collector to ground (or both) on the audio preamplifier transistor as shown in figure 1:

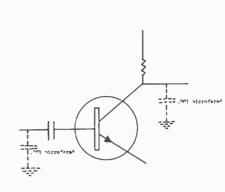
Q. Would a Grove Enterprises Power-Ant or an audio filter be the better choice as an accessory for my Panasonic RF-2800 shortwave multiband radio? (Walter W., APO NY)

A. I would definitely opt for the audio filter. It will reduce or eliminate heterodyne interference from adjacentfreq A. Always use a cable with foam dielectric, clearly designated as "low loss" cable. RG-8/U is the best, although the cable vended by a prominent hobby chain is a poor choice. Stick with a well-known brand like Belden (and others). Make sure that it has plenty of copper braid so that it is difficult to see the inner insulation through it. Next to RG-8/U, RG-59/U/(home TV coax) low-loss form is a good choice, as is RG-6/U (cable TV coax). Be sure it is easy to affix the appropriate connectors before you buy. Do not be concerned with impedance; either 50 or 72 (75) ohm cable will work just fine. No scanner, and no antenna presents a constant 50 ohm impedance throughout its usable frequency range.

Do not use RG-58/U for any purpose other than short patch cords; it is extremely lossy at VHF and even worse at UHF.

Q. Rather than a question, I have a suggestion for a product: a plug-in adaptor for crystal scanners that would allow the use of additional crystals for more channels. It would plug into an internal crystal socket and have a switch to select external crystals. Possible? (Vernon H., Bronx, NY)

A. An excellent idea, Vernon. What do our readers think? Would you buy it?



#### FIGURE 1 CULT CARACITUME AND TO AUTE PRAITLI THE INAUTER OF THE CULT AUDIC CULTERCATIC STREE FARES OF STO

Q. How can I mount two CB or scanner antennas on the same mast without interference to one another? (Calvin C. Davis, CA)

A. Simply mount one above the other. As a rule of thumb, it is best to separate them by at least ¼ wavelength to avoid interaction when operated on the same frequency. From a prac Q. Why don't manufacturers install S-meters on their scanners?

A. Good question. Probably because scanners were originally intended for lowcost hobby use, and an S-meter is a sizable cost factor. There is no technical problem with designing one in.

Q. Why are there no scanner receivers which cover the entire 1-1000 MHz range? (Gene B., Chester, VA)

A. Different circuit layouts, choice of component values and design approaches are required for different portions of the radio spectrum. Consequently, scanner manufacturers traditionally chose the three most active (and sought-after) frequency ranges for their research and development efforts. Multi-band scanners automatically switch among completely different front end (RF) stages when they change ranges.

Q. Can I use my CB ground plane antenna for scanner reception?

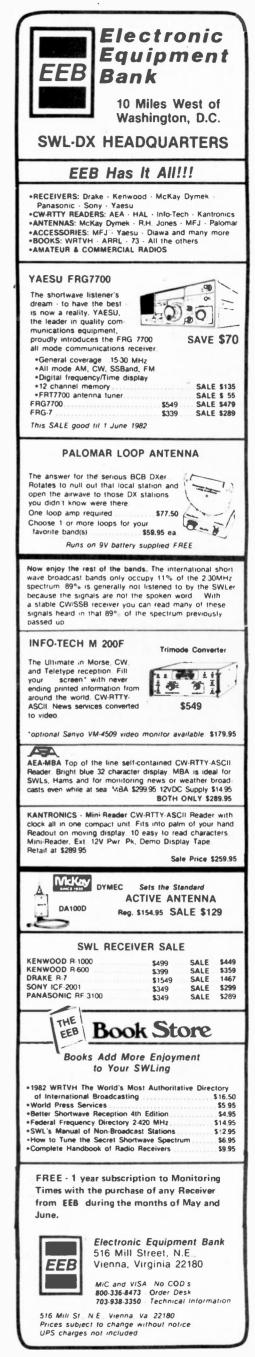
A. Yes, for low band only. Simply reduce all element lengths 36% (multiply the present lengths by .64). CB beam antennas may be similarly refurbished, but the spacings between the elements will have to be proportionately reduced as well.

Q. I notice that some accessories marked to operate on 12 volts work best when my AC adaptor is set at 9 volts. How come?

A. AC adaptors are not voltage regulated. Typically, under low current drain, a 12 volt adaptor may be putting out 16-18 volts; a 9 volt adaptor, 12 volts. For this reason it is often beneficial to switch to lower ranges when using a selectablevoltage adaptor.

Q. Does anyone have a list of those states which do not permitscanners in automobiles? (Jack Ross, 646 5th St., Wyandotte, MI. 48192).

Jack also pointed out that Michigan is one of those states. Has any of our readers and up-todate list of states forbidding mobile scanners? Monitoring Times would also appreciate a copy to publish for our readers!



# **HF Broadcasting Via Satellite**

#### By Robert Horvitz

The Reagan administration has formed a multi-agency task force to study the possiblity of launching a Direct Broadcasting Satellite (DBS) to serve the Voice of America, Radio Free Europe/Radio Liberty, and possibly other nations engaged in international broadcasting. Testimony on this subject was heard last October 23rd by the House Subcommittee on Government Information and Individual **Rights.** Several experts estimated that a minimum of 6 years would be required to develop an international DBS system, and major political and technical obstacles would have to be overcome in the meantime.

Thomas F. Rogers, who, in his own words, "was responsible for the overall design, development and deployment of the first global satellite communications system" while working for the Defense Department, has spent most of the past year and a half studying and promoting the idea of a high frequency DBS system for international audio broadcasting among increasinglyreceptive government agencies. He was apparently inspired by an article published in 1978 by two BBC engineers, which asserted that although the new 26-MHz band for international broadcasting was only marginally useful to terrestrial stations because of poor ionospheric reflection, a transmitter orbiting above the ionosphere could use

this band effectively nearly all of the time.

"If a conventional HF receiver with a 5-kHz bandwidth were used, a 39-dB signal-to-noise ratio could be achieved with a geostationary satellite having a transmitter power of 5 kW. The same result could be achieved with a transmitter power of 1.5 kW. The same result could be achieved with a transmitter power of 1.5 kW if a satellite in an 8-hour orbit were used."

Adding further impetus, the General Accounting Office recommended last March that RFE/RL study the possibility of using satellites to beam their programs into the Soviet Union and Eastern Europe. According to George Jacobs, former Director of Engineering for RFE/RL, this idea was taken to James Buckley, the Under Secretary of State for Security Assistance. Buckley's Senior Science Advisor, William Salmon, testified that "Under Secretary Buckley raised this issue at the July meeting of the Interagency Group on International **Communication and Information** Policy. The Group agreed to creating an interagency team to make a review of the possible use of DBS by the US for international broadcasting. The International DBS Panel will proceed in three major areas of study. The first concerns the identification of potential US requirements and objectives, to be led by ICA/VOA. NASA will take the lead in the second study area, which deals with



73 Magazine is a virtual encyclopedia for radio amateur communications, covering a complete range of topics from A to Z

Antennas	Information	Receivers	
Broadcasting	Jamming	Satellites	
Construction	Keys	TVRO	
Detection	Listening	UHF	
Electronics	Microwaves	VHF	
FCC	New Products	Wayne Green's editorials	
Globe-trotting	Oscillators	X-array	
Hams	Police Freqs	Year-end indexes	
	Questions and Answers	Zepps	
Yet, unlike typical ency	clonedias 75 never becomes		

ret, unite typical encyclopedias 75 never becomes outdated because it is updated every month. And not only does 75 offer you the practical information you need, it.addresses the pertinent questions you want answered: questions about satellite TV, about state of the art listening, about the increasing role of computers in digital comunications.

And when it comes to answering these kinds of questions, no amateur radio magazine has a better track record than **75**. Just ask our readers, and they'll tell you—**75** keeps them ''in the know.'' And now you can be in the know by subscribing to **75 Magazine**. 12 monthly issues are only \$19.97, a small price to pay when you consider the wealth of information you'll be receiving in return. Fill in the coupon and mail it to **75**. Or call 1-800-258-5473. You'll be glad you did. And so will we.

Yes, I want 1	year of 73 I	Magazine	at \$19.9	7.	
Check Enclosed	🗆 Bill Me		□ MC		
Interbank # Signature		Exp. date			
Canadian \$22.97 yr Foreign \$39.97. 786RMT one yr. only US funds drawn on a US bank only. please allow 4-6 weeks for delivery					
name					
address					
city 73 Magazine •		_		NH 03458	

the technical and financial aspects. The third area of study, coordinated by State, will deal with the international policy implications..."

William Conkling, VOA's new Director, added that "we are encouraging also Armed Forces Radio and Television Service (AFRTS) to join with us in these further negotiations."

Most previous discussions of DBS systems had focussed on the use of the super high frequency band, 3-30 GHz. But the 1977 WARC for Broadcasting-Satellites adopted the rules that preclude the use of this band by any nation to broadcast into the territory of any other nation in Europe, Asia or Africa. The HF band, however, has long been used for international broadcasting, without even requiring that the sending nation get permission from the "target" nation. It is possible, then, that less controversy would be aroused by offering an already-existing service, in an already-used band, by means of a satellite, than by attempting to get a new service allocation in a higher band.

HF has other appeals. Perhaps most important, millions of existing shortwave receivers would be capable of tuning an HF/DBS signal, without even a special antenna. Also, the 25.6-26.1 MHz band is currently underutilized, so a satellite would not interfere with many terrestrial stations.

However, George Jacobs presented a list of serious obstacles to the creation of an HF/DBS system: "There appears to be state-of-the-art limitations in space-borne power supplies, radio frequency generation devices, and antenna configurations which could substantially curtail or constrain techological development, unless very substantial funds and resources are made available in an attempt to solve these novel problems. The satellite would likely have to be extremely heavy, heavier than anything we have launched into space for communications up until now. The cost for construction, launch into orbit, and annual operating costs would require an initial congressional appropriation roughly on the order of \$300 to \$500 million, and possibly considerably more. With an expected life of from 3 to 5 years, this amount would have to be appropriated on a periodic basis. The satellite cost would thus be...nearly five times as great as terrestrial transmission costs at the present time."

Thomas Rogers' answer to the problems of high costs and political controversy is ingenious, even revolutionary. He proposes that the satellite be developed as "an international common carrier for international audio broadcasting... I don't want to overstress this--but I do think there are ways by which obtaining this capacity can be approached in which the United States doesn't

just go it alone, but embraces the interests...and desires of a large number of countries as well. My understanding is that there are over 100 countries broadcasting internationally on HF, and if we...encourage the widest participation of international interests in it, this would reduce the likelihood of its disruption at least somewhat, and probably to a great extent. The experience of the Intelsat space communications system/service is instructive and encouraging in this regard... If one imagines, for the moment, using all 50 channels in the 26-MHz region for satellite audio broadcast communications, the cost per channel would come down markedly. I am working on a paper right now that indicates...(that) if we are able to imagine a system that would effectively replace the present country-by-country retail, if I may, transmission plant by an international wholesale transmission plant, I would not be surprised if we could see the basic cost per audio channel, per million square miles of selectable service area, per year being commensurate with the cost of owning and operating the technical plant of a local high-powered AM station, perhaps, roughly, a few hundred thousand dollars a year."

The witnesses who reported to the Subcommittee on October 23rd indicated that proliminary findings of the International DBS Panel might be available by mid-1982.



# Did You Miss January Or March<sup>\*</sup> Monitoring Times?

If so, just send us a selfaddressed #10 envelope with \$.37 postage for one or \$.54 for both issues. A free copy of each will be on its way!



# Radio Netherlands Inaugurates **Computer Experiment**

On January 28th, 1982, Radio Netherlands carried the second phase in a series of tests involving home computers. The popular Commodore PET, Sinclair ZX-81 and Atari terminals were chosen for this experiment.

Judging from initial results of the first experiment performed a few months earlier, best results are obtained from receivers within one "hop" of the rebounding shortwave skip wave. Tone frequencies chosen for the interface as well as baud rate also seem to be critical.

Apparently, phase distortion produced by multipath can cause destructive interference to the digital bit rate, resulting in rejection of data by many computers.

The programs transmitted during the tests included a sunrise/sunset computation and a range/bearing calculation. A free copy of the programs is included in an informative booklet available from Jonathan Marks, Producer of Media Network, Radio Netherland, PO Box 222, 1200 JG Hilversum, The Netherlands.

# New Air To Ground **Telephone System**

Western Union is pioneering the amplitude compandered sideband technology (ACSB) with a new microwave air-to-ground radiotelephone system.

Using 899-901 MHz downlink and 944-946 MHz uplink, final testing of the new system is expected to be concluded this summer

Twenty-four aircraft are equipped at present from American Airlines and Republic Airlines. Pan American, United, TransWorld, Continental, Altair, Northwest Orient, Air One, Delta, Braniff and Eastern have signed to follow.

### CABLE TV THREAT TO AERO NAVIGA-TION

The FCC has recently amended its rules to require cable television companies to obtain formal authorization before using frequencies in the 108-136 and 225-400 MHz bands.

It is common for cable TV systems to use a wide array of VHF bands to distribute programs to home subscribers, converting the incoming frequency bands back to standard TV channels at the user's sets.

The recent ruling came in light of several appeals to the Commission regarding the safety of airborne instrumentation and communications due to leakage of CATV signals from the extensive cable network.

# **Notice To International Broadcasting**

**10NITORING TIMES readers would like to learn more** your services. We would be delighted to publish iniul, behind-the-scene looks at your broadcasting stations. lease send glossy photos and copy which you would like to 1 the pages of MONITORING TIMES. We are pleased to 's service to you and to our readers.

#### SUBSCRIBE NOW! DON'T MISS A SINGLE ISSUE OF **MONITORING TIMES!**

YES! enter my subscription for:

1 year for \$9.50	(6 issues)	* Foreign
2 years for \$18.00	(12 issues)	subscribers please add
3 years for \$25.00	(18 issues)	\$6.00 per year

MONITORING TIMES IS A BI-MONTLY TABLOID mailed first class within the U.S., Canada and Mexico, and surface rate to foreign countries. All mail is sealed within an envelope to insure undamaged delivery.

NAME (PLEASE PRINT CLEARLY)

MAILING ADDRESS

STATE

Monitoring Times, May/June, 1982 -Page 15

# **Frequency Readouts For Inexpensive Receivers**

Reader David O'Neil (4241 Centurian Circle, Greenacres, FL 33463) has suggested hooking up a frequency counter to an inexpensive receiver for more accurate frequency readout.

John's favorite radios for this project are both from Radio Shack: the perrenial CB-60 (now on clearance) and the newer DX-200 other similar radios should work.

As for frequency counters, John recommends an inexpensive kit such as the CT-90 from Ramsey Electronics (2575 Baird Rd, Penfield, NY 14526), selling for \$110-\$130 wired plus shipping at this writing.

Keep in mind that the oscillator of a receiver (to which the counter is connected) is not on the same frequency as the received signal. That frequency will be displaced by the IF (intermediate frequency).

In the case of the DX-200 and similar receivers with an IF of 455 kHz, that frequency must be subtracted from the received frequency. For example, if the digital display is showing 1655 kHz, you would actually be monitoring a 1200 kHz signal.

A similar process is used in computing VHF or UHF frequen cies with a frequency counter. If the IF of the receiver is 10.7 MHz. that amount must be subtracted from the display. Thus, a 42.56 MHz police signal will actually read 53.26 MHz on a frequency counter attached to the receiver's oscillator.

Remember, you must choose a frequency counter capable of responding to a signal at the highest frequency of interest. You could not use a 100 MHz counter with a UHF receiver!

The two illustrations shown here will help you understand better the technique of tapping into the receiver's oscillator.

\*\*\*\*\*\*

# Radio Monitoring Without Going Broke

#### By Jack McLaughlin Vernon, N.J.

There are many people that would enjoy monitoring the various radio frequencies were it not for the impression that to be successful your equipment must be expensive. I have been involved in radio monitoring for just over a year and a half and found that this is not necessarily the case. Of course I dream of owning one of the top of the line programable scanners and a 500 dollar plus general coverage receiver. In these times of inflation, it is difficult for the average family member to spend \$1000 or more on a hobby.

I became interested in hobby radio with a \$39.95 Citizen's Band mobile transceiver. Soon a Multiband VHF/UHF portable receiver was added for \$50 and a Base C.B. for \$80. Then came a general coverage receiver from Radio Shack. A multi-band trap antenna was constructed from an article in Popular Electronics with wire that was given to me. I added a 100' long wire antenna and a matcher that was built from plans found in

ZIP

Communications Monitoring by Bob Grove. The parts were taken from a discarded TV set. My total expenditure to date is less than that of a medium-priced general coverage receiver!

One might think that with this kind of equipment, my success would be quite limited. On the contrary, I have been very successful. I have identified over 30 shortwave broadcast stations in more than 25 countries, numerous amateur stations and several other utility stations. The 2 meter amateur band is regulalry monitored on the multi-band portable as is the VHF aero band. Broadcast band QSL's are displayed from 45 stations in 28 states and 5 countries. Most of all, I have become fascinated with radio of all kinds and find monitoring enjoyable and relaxl ing.

Someday a Kenwood R-1000 will turn up at my monitoring post as will a Bearcat BC-350. Until then my modest equipment will have to suffice ... but I won't be without the excitement, drama and pure joy of radio monitoring.

# **Operation Tiburon Concluded By DEA**

A successful anti-smuggling campaign against South and Central American marijuana traffickers has concluded, according to a report from the Drug Enforcement Administration of the Department of Justice.

#### **Century Print Shop:** If It Was Ever Printed, You'll Find It Here!

For years, Don Erickson has been expanding his unusual service to radio hobbyists. I first learned of Don years ago when he offered to send me copies of some obscure articles which I thought no longer existed.

Since that first encounter, I have discovered that Don offers an extraordinary assortment of reference materials dealing with radio communications, including an extensive collection of Howard W. Sams Photofacts, revered among stalwart hams and radio repair shops. Sams Photofacts contain schematic diagrams, parts layouts and alignment instructions on just about anything ever made for the consumer radio field: Hallicrafters, National, Hammarlund, Gonset...all the oldies but goodies are listed in Sams.

Since I frequently receive correspondence from readers looking for such historical (hysterical?) material, I bring this unusual source of information to our readers.

For a catalog of just what Don does have to offer, write him directly at the Century Print Shop, 6059 Essex Street, Riverside, CA 92504-1599.

"Operation Tiburon", named after the Spanish word for shark, netted over six million pounds of Colombian pot, accompanied by the arrest of some 500 individuals and the confiscation of nearly 100 vessels.

The street value of the contraband was estimated to be some 4 billion dollars.

The net tightened around the illicit smugglers, aided by an extensive communications network involving DEA, Customs and the US Coast Guard. Many local and state law enforcement agencies helped as well.

U.S. Attorney General William French Smith admitted that the US and Colombia are cooperating to strengthen efforts to combat the enormous smuggling network. Nearly 200 more agents from the FBI, Customs and DEA have been added to thwart the illicit traffic in Florida.

# BORDER PATROL **ASSISTED** BY "LEAKY COAX"

A new system of intrusion alarm is being tested in the US southwest borders by the Immigration and Naturalization Service (Border Patrol).

Two ported coaxial cables are buried just beneath the ground, setting up a radio frequency field overhead. If the balanced field is disrupted by someone stepping through it, an alarm alerts the monitoring office.

The system was developed jointly by the US Air Force and the Canadian government.

# Stock Exchange

As a special service to our subscribers, MONITORING TIMES will publish each month short, non-commercial classified ads. Cost of this service is \$.10 a word: payment must accompany the ad for publication. All merchandise must be related to the listening hobby.

NOTE: MONITORING TIMES TAKES NO RESPON-SIBILITY FOR THE ACCURACY OF THE DESCRIPTIONS OF ITEMS OFFERED FOR SALE. NOR DOES IT VOUCH FOR THE INTEGRITY OF THE ADVER-TISERS, CAVEAT EMPTOR!

#### FOR SALE

SP-600/JX general coverage receiver in good condition. Any reasonable offer. Glen Card, 602 W. Highland Drive, Middlebury, IN 46540.

Realistic 16-channel microprocessor scanner. Range: 30-50, 144-174 and 420-512 MHz. Excellent condition. Cost \$400 in the store: yours for only \$300. Call: Chip Coon (704) 542-9399 or write: 4213 Oldfield Rd., Charlotte, NC 28211.

#### WANTED

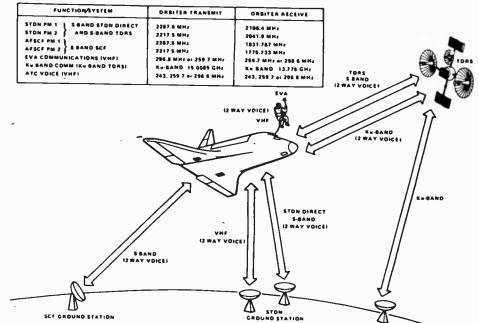
Wide range spectrum analyzer like TS 1011/UPM-84. Must be sensitive and reasonably priced. Call 704-837-2216 between 4 and 5 PM EST or write Bob Grove at Grove Enterprises.

### A Message To Advertisers

At the request of our readers, all future advertising will be restricted to merchandisc relating specifically to communications. Prospective advertisers are invited to con-

tact our Brasstown, NC offices directly at our corporate address, or by calling 704-837-2216 9-5 EST weekdays to reserve space in the July issue.

#### SPACE SHUTTLE VOICE FREQUENCIES



# SPACE SHUTTLE RADIO TO BE ENCRYPTED

With the severe budget cuts facing our space program, it is not surprising that the fat has been trimmed from many systems. The enormous HF (high frequency or "shortwave") single sideband radio support so widely heard during Gemini and Apollo flights is virtually extinct. Only a small handfull of these frequencies came up during the STS-3 shuttle flight.

Monitoring Times spoke with several communications officials at NASA during that last flight and learned that the worst is yet to come.

An increasing number of mission payloads will be allocated to the Department of Defense. STS-9 will be a DOD practice mission; STS-10 will be the real thing.

To provide security during

# Army Exercises Show **Frequency Diversity**

The recent "Gallant Eagle" exercises by the US Army in the Mojave Desert region of California illustrate the wide frequency distribution used by the military.

With "victor" (VHF) radios operating on low band (34.65 and 41.50 MHz) and aircraft on 134.6 and 263.2 MHz, an unusual frequency--62.4 MHz--was also called up.

Modern scanner radios cover common ranges: 30-50; 118-136, 144-174 and 420-512 MHz. Other ranges are in widespread use for two-way communications, especially by military agencies.

In the European theater, the 50-80 MHz range is frequently used by occupational forces, and even in the United States occasional discrete frequencies in that range are utilized.

Army National Guard units often communicate on "out of band" frequencies during military aneuvers, with the sixmeter ham band (50-54 MHz) one of the most popular.

Much wasted spectrum is found between the TV channels. another popular hangout för military radios operating on a non-interference basis.

Thanks to Rick Tharrington for his contribution of "Gallant Eagle'' frequencies.


these military assignments, primary s-band voice and data channels will be digitally encrypted. UHF backup will not be used during this DOD traffic.

It was estimated by the NASA officials that approximately 1/3 of the Space Shuttle missions will be DOD controlled.

Frequencies reportedly to be used for command voice and ranging are shown below (all frequencies MHz).

GROUND SHUTTLE DOWNLINK UPLINK 296.8 (Pri. UHF voice)\*\* 296.8 259.4 (Backup UHF/RTTY) 239.4 259.7 (Astronaut EVA/shuttle) 2205.0 (s-band) 1831.0 2217.5 (s-band) 2041.9479 2250.0 (s-band) 2106.4063 2287.5 (s-band)

+22



ENTIRE CONTENTS COPYRIGHTED 1982 BY GROVE ENTERPRISES INCORPORATED BRASSTOWN, NORTH CAROLINA 28902